



FEDERAL RECORDER PR12

With built-in radio. Complete with \$25.00 Mike and Heavy duty recording turn table

Formerly\$249.00.\$**110**00

PRESTO RECORDER 5J

Complete with Capacity Mike

Formerly\$149.00. \$8900 Our Price

ACCESSORIES

Nationally k n o w n \$1.10 earphones, Reg. \$1.49 Our Price

Nationally k n o w n \$2.95 erystal pick-ups Reg. \$3.81 Our Price

Nationally k n o w n doublet antennas Reg. \$5.00 Our Price

Spectacular Values in **USED RECEIVERS**

Limited quantities, subject to prior sale

National NC 100 XA \$79.00 with speaker.... National NC 100 N \$65.00 with speaker....

Paterson PR 10...... \$39.50

Paterson Preselector.

McMurdo 10 Tube Model 5D..... \$39.50 McMurdo 8 Tube \$29.50

Hallicrafter Sky \$19.50

RCA MODEL ACR 111

2 Stages Preselection Electrical Bandspread Crystal Control

Formerly \$189.50. Our Price **\$94**50

HALLICRAFTER Sky Challenger II

9 Tubes with speaker

HALLICRAFTER DUAL DIVERSITY

Rea. Price \$750.00.OurPrice

Public Address Systems all types in stock. All types microphones including astatic amperite American Electrovoice and brush.

Lowest Prices on **Garrard Motors and** Record - Changers

DAVEGA

Celebrate their 60th Anniversary by Smashing Prices on Everything You Need...

Almost ½ Price! McMURDO SILVER 15-17



Regular Price \$205.00

SALE PRICE

New r.f. amplifier equalizes gain at all wave lengths and provides in single stage, selectivity and gain heretofore available only in best two-stage r.f. amplifiers. Four bands. Special Jenson-Silver 15" Giant electro-dy-namic speaker. 30 to 8,000 cycles. Heavy welded one-piece chassis, 20" by 12 3/4".

McMURDO SILVER **MASTERPIECE VI**

Regular Price \$355 SALE PRICE

Hammarlund HQ 120X, Complete \$129.00 \$138.00 RME 70, Complete..... \$29.50 Howard No. 430, Complete... Hallicrafter Defiant, Complete \$81.50 Howard No. 436, Complete.... \$39.50 NEW HAMMARLUND SUPER PRO-IN STOCK

AMATEUR DIVISION—63 CORTLANDT ST., NEW YORK, N.Y. "World's Largest Retail Radio Dealer"



BILL YOU'RE ALWAYS FOOLING WITH RADIO -OUR SET WON'T WORK - WILL YOU FIX IT ?





HELLO, BILL - GOT A TOUGH ONE TO FIX? LET ME HELP YOU

HELLO JOE - WHERE'VE YOU BEEN LATELY-AND WHERE DID YOU

LEARN ANYTHING ABOUT RADIO?

I'VE BEEN STUDYING RADIO AT HOME. BILL WITH THE NATIONAL RADIO INSTITUTE, YOU OUGHT TO TAKE THEIR COURSE. I'VE GOT A GOOD RADIO JOB NOW. LET'S MAKE A

THE AUDIO OUTPUT STAGE AND TESTING EVERY STAGE RIGHT BACK TO THE ANTENNA. LISTEN FOR THE CLICKS WHEN I TAP THE GRID LEADS

SAY - WHERE DID YOU LEARN THAT TEST? IT'S A GOOD ONE



HERE'S THE TROUBLE BILL. IN THE FIRST I.F. AMPLIFICATION STAGE. 1 LEARNED THAT TEST EVEN BEFORE 1 STARTED TAKING THE COURSE. BILL. IT'S DESCRIBED IN A FREE LESSON WHICH THE NATIONAL RADIO INSTITUTE

他为

SENDS YOU WHEN YOU MAIL A COUPON FROM ONE OF THEIR ADS

I'VE SEEN THEIR ADS BUT I NEVER THOUGHT I COULD LEARN RADIO AT HOME -- I'LL MAIL THEIR COUPON RIGHT

AWAY

COURSE IS PRACTICAL AND COMPLETE, I'LL ENROLL NOW

I'M CONVINCED NOW THAT THIS

AND THEN I CAN MAKE REAL MONEY FIXING RADIO SETS

OR INSTALL AND SERVICE LOUD SPEAKER SYSTEMS

OR GET A JOB WITH A RADIO BROADCASTING OR TRANSMITTING

YOU CERTAINLY KNOW

I BOUGHT IT.

AVIATION RAPIO, POLICE RADIO, TELEVISION ELECTRONIC CONTROLS RADIO IS SURELY GOING PLACES. AND THE NATIONAL RADIO INSTITUTE HAS TRAINED HUNDREDS OF MEN FOR JOBS IN RADIO



I will send you a Lesson on Radio Servicing Tips FREE

TO SHOW HOW PRACTICAL IT IS TO TRAIN AT HOME FOR

GOOD JOBS IN RADIO

Clip the coupon and mail it. I'm so certain I can train you at home in your spare time to be a Radio Technician that I will send you my first lesson free. Examine it, read it, see how clear and easy it is to understand. See how my course is planned to help you get a good job in Radio, a young, growing field with a future. You don't need to give up your present job, or spend a lot of money to become a Radio Technician. I train you at home in your spare time.

Jobs Like These Go to Men Who Know Radio

Who Know Radio

Radio broadcasting stations employ engineers, operators, technicians and pay well for trained men. Radio manufacturers employ testers, inspectors, foremen, servicemen in good-pay jobs with opportunities for advancement. Radio jobbers and dealers employ enstallation and servicemen. Many Radio Technicians open their own Radio sales and repair businesses and make \$30, \$41, \$50 at week. Others hold their regular jobs and make \$5 to \$10 a week fixing Radios in spare time. Automobile, police, aviation, commercial Radio; loudspeaker systems, dectronic devices, as newer fields offering good opportunities to guilfied men. And good opportunities to general good opportunities to general good opportunities to general good opportunities to general good opportunities of guilfied men. And good opportunities to general good opportunities to general good opportunities to general good opportunities of guilfied men. And good opportunities to general good opportunities of guilfied men. And good opportunities to general good opportunities of guilfied men. And good opportunities to good opportunities of guilfied men. And good opportunities guilfied men.

Many Make \$5 to \$10 a Week Extra in Spare Time While Learning

The day you enroll, in addition to my regular course, I start sending you Extra Money Job Sheets which start showing you how to do actual Radio repair jobs. Throughout your course I send plans and directions which have helped many make \$200 to \$500 a year in spare time while learning. I

send special Radio equipment; show you how to conduct experiments, build circuits. This 50-50 training method makes learning at home interesting, fascinating, practical. I devote more than 10 Lesson Texts exclusively to Television and Television fundamentals thoroughly in my Course.



1 Also Give You This Professional Servicing Instrument

Here is the type of instrument Radio Technicians use—an All-Wave Set Servicing Instrument, It contains everything necessary to measure A.C. and D.C. voltages and current; to check resistances; adjust and align any set, old or new. It satisfies your needs for professional servicing after you graduate—an help you make extra money fixing sets while learning.

white learning.

Get Sample Lesson and 64-page Book
Free—Mail Coupon

Act today. Mail coupon now for Sample
Lesson and 64-page Book. They're FREE.
They point out Radio's spare time and full
time opportunities and those coming in
the comportunities and those coming in
and Television; show many letters from
men I trained, telling what they are doing
and carning. Read my money back agree,
output in envelvable Radio offers you. Mail
coupon in envelvable Radio offers you. Mail
card—NOW!

J. S. MITH Providers

J. S. MITH Providers

They was a server of the serve

J. E. SMITH, President
Dept. OAR, National Radio Institute
Washington, D. C.



J. E. SMITH, President National Radio Institute Established 25 years

He has directed the training of more men for the Radio Industry than any-



THANKS! IT CERTAINLY IS EASY TO LEARN RADIO THE N.R.I. WAY. I STARTED ONLY A FEW MONTHS AGO, AND I'M ALREADY MAKING GOOD MONEY. THIS SPARE TIME WORK IS GREAT FUN AND PRETTY SOON I'LL BE READY FOR A FULL

TIME JOB

OH BILL- I'M SO GLAD I ASKED YOU TO FIX OUR RADIO. IT GOT YOU STARTED THINKING ABOUT

OUR WORRIES ARE OVER I HAVE A GOOD JOB NOW, AND THERE'S A BIG FUTURE AHEAD FOR US IN




J. E. SMITH, President Dept. OAR, National Radio Institute, Washington, D. C.

Dear Mr. Smith: Send me FREE, without obligation, your Sample Lesson and 64-page book "Rich Rewards in Radio" which tells about Radio's spare time and full-time opportunities and explains your 50-50 method of training men at home to be Radio Technicians. (Write Plainly.)

Name..... Age.....Address

City..... State.....



OF THE EDITOR

OW far the War has gone to make the public shortwave conscious, can be seen from a cursory inspection of our daily newspapers. We find that a custom of over 15 years ago has been revived, and columnists are digesting and advising where and what the belligerents are saying over the ether. Makes interesting reading, too. If the warring nations have been remiss in carrying on the actual fighting along the front, they have been that much more ambitious in their war of words. When it comes to words, what a pity that the Silver Tongued Orator, William Jennings Bryan, is no longer on this coil. He would have been able to spot the belligerents 24 hours of broadcasts, and still be able to swing the people his way.

SOME of the newer developments of our office include a system of modulation without the use of a modulation transformer of any sort. Another thing that has us steamed up, is a new 1940 VOX System of voice operated transmitter control without the use of any extraneous tubes nor a separate amplifier. And the third and probably the best of all, is the complete ham station that can be remotely operated, both transmitter as well as receiver, without the use of wires or connections between the operating point and the location of the rig itself. It will have all the latest gadgets too, and will be a 'phone-cw rig of about 100 watts power. Some of the lesser developments include a ham's frequency modulated rig such as Major Armstrong uses, and a converter for use with any superhet so as to make frequency modulation reception possible for owners of the older sets. It looks like a very interesting year. Certainly it will be one full of surprises for the reader . . . and for us!

WITH this issue we have a debate of particular interest to the serviceman reader. The outstanding exponents of the signal-tracing method of servicing and the catch-as-catch-can method will lock horns in furious battle. We do not expect either to win, since they each have their good points, (More Earshot on page 56)





Including Articles on POPULAR TELEVISION

The Magazine for the radio amateur experimenter, serviceman & dealer VOL. 23, NO. 1

Contents for January, 1940

FEATURES


<u> </u>				
A Radioman of the U. S. A	6			
As I See It:	10			
A Simple Vacuum Tube VoltmeterSamuel Procter An instrument which every serviceman should have.	11			
RADIO NEWS 1940 Full-Range Amplifier	12			
Signal-Tracing vs. "Catch-as-Catch-Can"	16			
Chassis Analyzer	25			
The How & Why of the Oscilloscope Edward Lovick, Jr. A symposium of information on this valuable instrument.	29			
The RADIO NEWS Cross-HaulerRaymond P. Adams A nice low-power 160 meter transmitter; fine for QRR situations.	31			
Short Wave Asiatic Log for the West Coast	64			
DEPARTMENTS				
Book Review	20			

Copyright, 1939
ZIFF-DAVIS PUBLISHING COMPANY
Member of the Audit Bureau of Circulations

Ringing the Bell..... 27

RADIO NEWS is published monthly by the Ziff-Davis Publishing Company at 608 S. Dearborn St., Chicago, Ill., William B. Ziff, Publisher; B. G. Davis, Editor; Karl A. Kopetzky W9QEA, Managing Editor; Oliver Read, W9EI, Technical Editor; Raymond B. Frank, W9JU, Laboratory Technican; Herman R. Bollin, Art Director; John H. Reardon, Circulation Director; S. L. Cahn, Advertising Manager. New York Office, 381 Fourth Ave. Subscription \$1.50 per year; single copies, 95 cents; foreign postage \$1.00 per year addditional except Canada. Entered as second class matter, March 9, 1938, at the Post Office, Chicago, Illinois, under the Act of March 3, 1879. Contributors should retain a copy of contributions. All submitted material must contain return postage. Contributions will be handled with reasonable care, but this magazine assume no responsibility for their safety, Accepted material is subject to whatever adaptations, and revisions, including "by-line" changes, necessary to meet requirements. Payment will be made at our current rates upon acceptance and, unless otherwise specified by contributor, all photographs and drawings will be considered as constituting a part of the manuscript in making payment.

Which of these 3 GHIRARDI RADIO "CLASSICS" do You Need Most?



YOU CAN LEARN AT HOME the Basic Fundamentals of RADIO and TELEVISION from this # GREAT BOOK

Fit yourself for a radio job quickly, easily, economically—with Ghirardi's famous home-training Course, complete in this handy, one-volume edition. You will be absolutely amazed at the speed and using Ghirardi's popular short-cut method. The whole fascinating Science of Radio and Electricity just seems to unroll before your cyes as your progression of the course o

Complete Self-Study Course

Complete Self-Study Course
Ghirardi's Course gives you practical
self-instruction, for you get a thorough
hosic education in not just Radio alone,
but also in Electricity, Sound, Television,
Cathoder Ray Tubes,
Cathoder Ray Tu

GHIRARDI makes it Crystal-CLEAR

Each and every point is made so plain and precise, each description and explanation so simple and easy to understand that you will find no rate problem too the control of the control of

36 VOLUMES IN 1-

RADIO, ELECTRICITY and SOUND Complete Plus Many Other Valuable Special Features are covered in these 36 Big Chapter-Sections. 972 Pages, 508 Schematic Diagrams, Charts and Photos. 856 Review Questions. ing Coils. 24. Audio Amplifica.

Radio Broadcasting System.

2. Sound, Speech and Music as Related to Broadcasting.

3. Electron Theory, Electric Current, 4. Elec. Units, Ohm's Law. Resistance, 5. Electrical Circuits, Batteries.

5. Electrical Circuits, Batteries.
6. Magnetism.
7. Electromagnetism.
8. Electromagnetism.
9. Induction.
10. Capacitance and Condensers.
11. A.C. Circuits.
12. Electrical Measuring Instruments.

972

508

ILLUS.

and

MAIL

HOW

14. Electrical Measuring Instruments.
15. Radio Transmission, the Broadcasting

11. S. Add. T. Tentanis, sion, the Broadcasting System.
16. The Receiving Station, Detection Station, Detection Tentanis, and the Vacuum Tube.
17. Elementary Study of the Vacuum Tube.
18. Vacuum Tube Detaire of Paguera de Amplification.
21. Radio Frequency Amplification.
22. Superheterodyne 73. Design of R.F. Amplifiers and Tun-

24. Audio Amplification of the control speakers.
25. Battery Operated Receivers.
27. Power Supply Units.
28. Electric Receivers.
29. Automobile and Aircraft Receivers.
Publicand Pickups;
Publicand Pickup

runte Address Systems.
31. Short Wave.
32. Vacuum Tube Applications and Photoelectric Celevision.
34. Antennas and Grounds.
35. Testing and Servicing.

Sound Films.

Used by Radio Schools Everywhere

Because it explains everything so clearly. Ghirardi's RADIO PHYSICS COURSE is used and praised by more radio schools and students than any other radio textbook in the world. Used by Army and Navy, too. Thousands of successful radio men today owe their start to Ghirardi. He helped them to get into this good-paying profession of the casty way. Today the same opportant of the casty way. Today the same opportant of the casty way.

Get Started—Rush Coupon Now!

There's no need to put off your Radio training another day. For not only is the famous Chirardi course the most economical you can find, but you don't have to risk a penny to find out if this is what you've been looking for! Here's what you do: fill out the coupon and get it mailed at once. Then, when you get the book, keep it and read it five whole days at our risk. If not fully satisfied, return the book undamaged and your lost. The satisfied return the book undamaged and your lost. You'r new Radio Career is about to begin the moment you mail that coupon. Don't delay it — MAIL IT!

RADIO & TECH	NICAL PU	JBLISHII	NG CO.,
45 Astor Place,	New York	, Dept. R	
Enclosed find	\$4 (\$4.50	foreign)	for my
copy of Ghirar	di's 'RAD	IO PHY	SICS
COURSE." with	your 5 -	day Mone	y Back

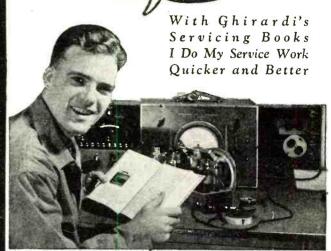
ADDRESS

☐ Please send me free descriptive literature about "RADIO PHYSICS COURSE."

USEIT 5 DAYS -OUR RISK Money-Back

Guarantee

NOW I KNOW WHAT IM DOING!



The "JOB DATA

Mr. Serviceman — here's that "dope" you've been wasting hours of precious time trying to dig out of your old tipfiles—all compactly compiled, classified and indexed in 1 handy source—the only book of its kind anywhere.

3,313 Case Histories

What a goldmine! Just imagine—one section of the book contains thousands of "Case Histories" clearly outlined tight here at your anger tips for split-second use. If your time is worth second use. If your time is worth second use. If your time is worth alone is the most valuable piece of "must" equipment for your shop. Cut out ruess-work . Get smart and use fairned is speed demon time saver! Use it once—and you'll use it profitably on every job. Get your copy today!

Practical Data of All Kinds

■ Case Histories — Trouble Symptoms and Remedies for 3,313 sets, compiled from actual Service Records—a world's record for quantity and authority!
■ 1-F Peaks—15,000 Listings for Alignment of all Superfiets, old and new.

ment of all Supernets, old and hew.

• Auto-Radio - Gear Ratios and Dial
Directions of Tuning Controls of all
sets: Installation and Car Ignition
Systems Data for all cars; Special Interference Elimination Instructions;
Electrical Wiring Diagrams, etc.

• Other Data—Over 100 more pages of data, including quick Trouble-Shooting Charts; Servicing Home Recorders; Servicing Intercommunicators; Trade Directories; Charts and Tables on Tubes, Filters, Transformers, etc.

18 PAGES • 134 Illustrations • tandard Manual Size (8½ x 11) • abrikoid-bound • \$3.00.

MODERN Radio SERVICING

And here's the companion book—a great thick source-book that gives you 1300 pages full of practical up-to-date in-struction and information about radio service work—how it's done and why.

All About Test Instruments

How to use all kinds of test instru-ments. how to build them. how to make repairs on all types of sets, etc., etc. Refresh and clavify sets, etc., etc. Refresh and clavify at the same time bring your test and repair work into line with the most successful "factory methods as used the same time bring your test and repair work into line with the most successful "factory methods as used the property of the same test and everything essential boiled down, clearly explained, fully illustrated and conveniently arranged for quick refer-ence. Here's with you get:

Basic Course from A to Z:

• Test Equipment—420 pages of The-ory, Descriptions, Diagrams of all Com-mercial Instruments. How They Work, Construction Data, etc.

• Trouble • Shooting — 254 pages of short-cut methods for tracking down all types of different receiver troubles. • Repairing—184 pages of advanced "Factory-Methods" for Superhet Alignment, Interference Elimination, Repairing of Receiver Parts, etc.

Special Problems — 442 pages on Auto-Radio Installation and Servicing: Servicing: All-Wave Sets, High Fidelity Sets, AVC and QAVC circuits; Selling and Advertising, etc.

1300 PAGES a 706 Illustrations 720 Review Questions 766 Topics





An Army radioman is also taught everything about field telephones. Here we see the Signal Corps company of the 26th Div. in peace-time maneuvers during the fall of '35.

ADIOMAN OF THE U. S. A.

by CHAS. E. CHAPEL, 1st Lt., U.S.M.C. Ret. San Leandro, California

Our Army offers every young man who can make the grade an education, a chance to see the world, a nice living, and above all, a career in any part of the radio field.

HE Signal Corps of the United States Army offers qualified young men an opportunity to learn radio by practical, modern methods, and at the same time receive pay, clothing, living quarters, medical attention, and retirement privileges. Let us follow Joe Jones, a typical young American, from the time he enlists until he completes his first three years, and judge for ourselves whether or not our Army presents the most attractive radio proposition for those who are ambitious to advance.

who are ambitious to advance.

Our typical "Joe" is a farm lad and does not know where to apply for enlistment, but he writes "Army Recruiting Officer" on the face of a penny postal-card, with the name of the nearest big town, and on the other side of the card simply states that he wants to find out more about his chances for radio training in the Army. Back comes the answer, in less than three days time, with illustrated literature and an invitation for Joe to call in person.

Joe is only eighteen, so he takes with him the written consent of his parents, and letters from leading citizens in his community which certify that Joe's moral character and habits are good, and that his reputation in the community is an excellent one. These papers are important, for no one under



A horse's saddle for an operating desk, and a man to turn the generator; these are some of the appurtenances of Army radio work. The set has a power of 15 watts,

the age of 21 can enlist without the consent of his parents, and only the highest type of young Americans are desired in the Army.


Just to be sure about it, Joe takes along his birth certificate, and a statement of his school record, because he has read in the recruiting literature that American citizenship is essential, and the extent of his education is important in determining his qualifications for enlistment, especially in a technical branch like the Signal Corps, which is his goal.

At the recruiting office, Joe's papers are all in good order and the recruiting officer greets him with enthusiasm when he finds that Joe is a High School graduate, and that he passes the Army doctor's physical examination with flying colors. Joe is enlisted as a private, takes the oath of allegiance, and is given transportation to the nearest Army post with a Signal Corps complement.

From the time he takes the oath, Joe is entitled to his clothing, living quarters, medical attention, technical training, and his pay of \$21 per month. At first thought this might seem small, but out of that \$21 Joe's only legitimate expenses are \$1 a month for laundry, 50c a month to cover a haircut every two weeks, and a few cents for toilet articles. Everything else is

One of the tanks used by the mechanized First Cavalry, which gets all of its orders while under way by means of uhf radio.





furnished by the government, so he can easily save ten or fifteen dollars per month, and if he deposits his savings with the Finance Officer, it draws interest at 4%. By qualifying as a marksman on the rifle range, Joe can look forward to several dollars extra each month.

For the first few weeks, Joe is busy learning the rudiments of soldiering. He is up with the bugle at 6 o'clock in the morning, dresses and accompanies his new comrades in 15 minutes of calisthenics. This gives him a big appetite for breakfast, which comes at 6:30. He is through eating by 7 o'clock, returns to his quarters and cleans up his room for inspection which comes at 8 o'clock.

Inspection is completed by 8:30, giving Joe half an hour in which to get ready for his training classes which begin at 9 o'clock. When he has mastered the elementary routine of military life, this will be a course in his chosen subject of radio, but for the present Joe is busy learning closeorder drill, tent pitching, horse-back riding, visual signaling, first aid, marksmanship, and a dozen other subjects which are so varied in scope that none become monotonous.

The discipline of the Army is the big surprise to Joe. The stories of old war veterans had given him the false idea that all sergeants were "hard-boiled," but instead he finds that as long as he obeys the few simple rules necessary when any large number of people are living together, the sergeants are like big brothers, with the officers exercising the firm but kind supervision that he had received at home from his own father.

With the first few weeks of military training behind him, Joe finds that the Army has kept faith with him, that the promise of a free education in radio made at the recruiting station is being carried out to the letter. As an enlisted man of the Signal Corps, he finds that he can specialize in radio, telephony, telegraphy, submarine cables, meteorology, photography, and the care of messenger pigeons.

Joe has no trouble in making his choice. Radio communication is his whole life, and that is exactly what he gets. Each Army post has its own schools and although Joe looks forward to eventually going to the famous Army Signal School, at Ft. Monmouth, New Jersey, no time is lost in day-dreaming. Less than two months from the day of his enlistment, Joe begins to receive practical training with modern equipment under skilled instructors.

To Joe, radio was radio, and that's all there was to it. He had a typical "ham" station back in his farm home, and it had never entered his head that radio is today highly specialized, but in the Signal Corps Joe finds that radio communication training splits up into five specialized courses. These are: Field radio operator, Field radio repairman, Radio Operator, Radio Repairman, and Intercept radio operator.

"Field" operators and repairmen specialize in the operation and repair of "field" or "portable" equipment, while the radio operators and repairmen who are not "Field" men, concentrate on the operation and repair of permanent and semi-permanent installations. The "Intercept radio operator," on the other hand, learns to transmit with hand key and automatic key, using the "Universal code," with tone and sounder for receiving messages which he takes down on the special-keyboard telegraph typewriter, and this intercept operator also learns to take care of his own special equip-

ment as well as operating it.
Some of Joe's "buddies" prefer wire communication to radio, and even

Field radio stations are set up in cars and manned by trained specialists. Sets used, are the latest in the art.

these men find that specialization is the order of the day, with duties divided among the Field Telephone Electrician, Outside Plant Telephone Man, Inside Plant Telephone Man, and the Teletype Maintenance Man. These "wire" courses do not appeal to Joe, but at least he is glad to know that the choice was there if a man wanted to take advantage of it.

Joe wants the "Radio Operator" experience, since that will give him the training necessary for securing a position in a commercial, civilian station if he decides not to re-enlist at the end of his three years, but there is a present vacancy among the Field Radio Operators, so he volunteers for that duty.

As a Field Radio Operator, Joe must learn to transmit and receive signals correctly in the Continental Morse Code. He knows the code already, having learned it to get his Amateur License, but under the modern teaching methods of the Army his speed increases rapidly, and he begins to feel like a veteran operator.

Along with his code practice, Joe is given practical experience installing and adjusting portable or "field" sets, the proper procedure for handling actual messages, and the disposition of "traffic," which includes among other things the routing of messages where several stations are involved.

Six busy, happy months have passed. Joe is sitting at a folding table in a tent beside a lake, "pounding brass," when the tent fly is thrown back, and Sergeant Sullivan enters. Sullivan waits for Joe to finish transmitting, and then announces his mission:

"Report over to the Repair Shop tomorrow, Jones; you're doing OK here, but we're going to make a repairman out of you!"

Joe takes the phones off and looks up anxiously.

"Anything gone wrong?", he asks.

Sullivan chuckles, and turns to leave, but as he walks off he says: "It takes all kinds of experience to make a real radio man. You're on the way up!"

Joe expects to lose some of his code speed on the repair job, but even with the repair group there is daily practice, under the supervision of expert operators, the main difference being that he now studies the basic principles of radio. He gets enough instruction in electricity and magnetism to lay a foundation for an intelligent understanding of radio circuits and associated electrical equipment, — not theoretical teaching, but practical laboratory work involving standard equipment. From this he advances to the elementary principles of radio theory, taught by constructing different types of basic circuit sets, and then he proceeds to learn how to build advanced equipment and how to repair The stringing of field telephones is one of the most important duties of the Signal Corps company.

it with a few tools. Drawing and reading diagrams; inspecting, dismantling, wiring, assembly, cleaning, painting and adjusting equipment is taught. He spends hours in the machine shop, and even masters the servicing of motor and generator units.

When Joe finishes his training as a Field Radio Repairman, he is sent back to duty with troops on maneuvers. Here his balanced experience in both operation and repair of portable sets comes in handy and he attracts the attention of his non-coms and officers. Soon we hear that Joseph Jones, Signal Corps, United States Army, is no longer a private, but a Private First Class, with an advance in pay and responsibilities.

A year has passed swiftly. Joe is entitled to one month's furlough. He gets it, and goes back to see the old folks on the farm. His old "ham" set needs a little adjusting, but soon his call goes out over the air-waves and his school-day friends flock in to admire his uniform and hear of Joe's experiences as an Army "brass-pounder." There is even a strong wave of interest on the part of the young women in the neighboring village, but Joe has put his radio career first, so he returns to the Army, leaving behind a trail of broken hearts.


[The author does not guarantee the "broken hearts."—ED.]

Back at the Post, there's a call for volunteers for duty with the Signal Detachment of the Fifteenth Infantry in Tientsin, China. Joe's record is as clean as the bore of his pistol; his request is granted, and since his is an East Coast Army Post, he travels by an Army Transport sailing from New York harbor.

The Transport transits the Panama Canal, stops long enough for Joe to see the sights of old Panama City, and then steams on to San Francisco, where he spends five glorious days and nights visiting Chinatown, the Mission district, and the new Bay Bridge.

From San Francisco the Transport sails westward, with stops at Honolulu; Guam; Manila; Nagasaki, Japan; and finally reaches Chinwangtao, China, where Joe and his buddies take a train for Tientsin.

In China, Joe finds himself in a strange new world of adventure, romance, and radio experience. A vacancy in the staff of operators for the semi-permanent radio installation in the barracks at Tientsin gives Joe his long desired opportunity to master the intricacies of radio equipment closely similar to that used by the big commercial stations in the United States. He had been somewhat impatient during his training with the field sets, but now he finds that he has built solidly, that all of his past practice in operating and repairing the portable sets has laid a sure foundation for his present



work with advanced equipment.

A year and a half pass quickly. Joe is sent back to the United States to receive his Honorable Discharge, and again he has the opportunity to visit strange ports beyond the fondest dreams of his old companions back in the farm country.

Back in America, Joe finds that he can take his Honorable Discharge and seek civilian employment, or re-enlist and receive a number of professional and financial advantages. A number of representatives from commercial radio stations are at the Post, and they offer him attractive jobs, but with them go no clothing allowance, no

food, medical attention, or retirement privileges, and he must pay for his own lodging out of his salary.

By re-enlisting, Joe receives a bonus of \$75. He has not been quite as thrifty as he had hoped to be; instead of saving the fifteen dollars each month, he only saved \$10, but even at that he has accumulated \$360, not counting the interest at 4%. He has two months furlough coming to him, so he re-enlists and goes home for another visit.

The first visit home had been a lot of fun, and Joe had felt at ease with his school-day friends, but this time (Follow the career on page 43)

The cavalry is now motorized with armored trucks and cars. These are equipped with shortwave radio transmitters and receivers as shown here.



AS I SEE IT!

by JOHN F. RIDER

Dean of the Servicemen

Signal-Tracing data from set manufacturers are showing the trend.

OW that a number of test equipment manufacturers are offering equipment intended for signal tracing, there can be no complaint if we speak about such a system of trouble localization. What we are going to say makes us very happy indeed. While away on the nationwide tour we mentioned some time ago, we received a telegraphic communication from our office concerning the contents of a certain General Electric service manual.

The wire stated that the service manual in question contained data intended for signal tracing along the lines we had outlined many moons ago. That was one manual; how about the rest? Upon our return to the office

rest? Upon our return to the office late in October a feast greeted our eyes. Yes sir, every one of the new G.E. service manuals contained the information we dreamed about and fer-

vently hoped would appear.

It does not replace the regular service data because it is not supposed to. For after all, operating voltage measurements, although comprising supplementary tests of lesser importance, nevertheless are tests which find application after signal tracing locates the defect. However, these new bulletins state the gain (or amplification) per stage with tolerance limits of plus 10 percent and minus 20 percent. In other words the type of information which will enable a man to find out what is wrong with a stage.

Such gain data embraces the entire system inclusive of the antenna trans-

Such gain data embraces the entire system inclusive of the antenna transformer where used and even the Beam-A-Scope in the receivers which use it. The gain for each stage up to the second detector is given at certain test frequencies. For example in the H-116 and 118, the test frequency in the broadcast band is 1000 kc. The Beam-a-Scope is connected and the gain between the antenna transformer and the converter control grid is —3, that is the gain is down 3 times. Similar figures are given for tests on the two other bands.

Beyond the converter, we find the following information. Between the converter grid and the 1st i.f. tube, that is the gain in the converter as an amplifier at 455 kc. is 30. The gain between the 1st i.f. grid and the 2nd i.f. grid is given as 6 and the gain between the 2nd i.f. grid and the diode

plate is 70.

Then we find audio gain data in terms of a certain value of a.f. voltage across the volume control and with the control set at maximum, a certain a.f. output is stated at the speaker. This also is subject to a tolerance of minus 10 percent and plus 20 percent.

In the receiver oscillator system we

In the receiver oscillator system we find information of extreme value, the kind of data we needed for years; information which will enable identifica-

tion of the condition of the oscillator system. In other words, the voltage developed by the grid current across the oscillator grid leak is specified on all three bands, each time at that frequency which prevails when the gang condenser is fully meshed. For example, on the "B" band, the voltage is 6.5; on the "C" band it is 7 volts and on the "D" band it is 2.8 volts. Of course, this voltage must be measured with such meters as will not interfere with the operation of the oscillator.

Now we can only hope that many other receiver manufacturers will do likewise, because it means much to the general advancement of the entire radio servicing industry. From information gathered during recent months, we feel confident that other manufacturers will publish such data. G.E. has had time to check the value of such information and it is really gratifying to witness the publication of such data because it means that other manufacturers will realize that such information is used for good purposes and not for a comparison of performance so as to influence receiver sales.

Motorola has published sensitivity data for quite some time and we hope that they will alter their presentation from so many microvolts input per stage to the gain per stage. It is true that signal input per stage for uniform output is the equivalent of gain and can so be interpreted, but we feel that gain per stage is preferable for a number of reasons. First, because there is a more abundant supply of equipment intended for gain measurement per stage than that which will furnish known values of signal output. Secondly, because measurement of gain per stage is more in line with signal tracing. Third, we feel that gain per stage will become standard in the future, because signal tracing will become standard.

Stating a known value of a.f. signal across the input to the audio system is preferable to stating a known r.f. signal at the antenna and a certain a.f. signal at the speaker, because it eliminates possible mistakes due to difference in percent modulation. If by chance the manufacturer's data is based upon 30 percent modulation and the test oscillator used as a signal source is 50 percent modulated, a variation of 66 percent is introduced immediately by the test equipment.

Much standardization already has

been accomplished in service notes. Let us hope and trust that further standardization will continue and that among the standardized items will be information intended to further signal tracing and thereby make it possible for the radio service industry to service all radio receivers with identical ease and thereby enable the set manufacturers to give forth with the full



John F. Rider

talents of their engineering laboratories.

Prejudice

PREJUDICE is a terrible thing. We had the opportunity during the past thirty days to witness a few examples of the most unwarranted and unjustified hatred you can imagine to exist in the servicing business.

In one particular city where we addressed a number of servicemen one man in particular felt that he was right when he said that he preferred to lose a sale, therefore a profit, because he had a grievance against one particular set manufacturer. And what was the grievance? As we understood his explanation it was because this set manufacturer did not maintain an adequate stock of replacement parts at the jobbers and on one occasion a certain replacement part had been ordered from the factory and delivery was delayed for an unduly long time.

Now, it is not our intention to criticize this man, for after all he is entitled to his opinion, also to his feelings; but somehow or other we do not feel that he is warranted in feeling so badly towards this company as to refuse to accept a profit, because he does not wish to further the sale of particular manufacturer's product. Maybe the wisest thing to do is to buy replacement parts instead of exact duplicates, if the exact duplicates cannot be procured. Maybe he should buy from the local parts jobber if the set manufacturer's jobber cannot provide the parts in time, but why be down on the manufacturer and incur personal losses. There being nothing basically wrong with the manufacturer's receivers, it does not make business sense to feel as this man does.

And if by chance this one manufacturer's receivers are popular in this man's territory, it most certainly is an unnecessary waste of energy and brain matter to unsell a customer on one set, a standard well known receiver and to try to sell him another. And to cap the climax, the part incident in question took place a long time ago... Why not let bygones be bygones? What set manufacturer is perfect? For that matter what serviceman is perfect? What man is perfect???

Tolerance

SPEAKING about perfect things reminds us about tolerance. In this (Continued on page 50)

A Simple Vacuum Tube Voltmeter

By SAMUEL PROCTOR

Serviceman, Louisville, Ky.

The uses for the vacuum tube voltmeter are as varied as they are many. This one can be built, easily.

ANY versions of a vacuum tube voltmeter have appeared in print using various combinations of tubes and component parts to accomplish the reading of voltages without upsetting the circuit under test. One very simple method of obtaining the desired results is described in the following paragraphs. Many of the needed parts will be found in the workshop which may be used to good advantage in the construction of the VTVM and it is only necessary that the builder follow the values of all parts in order to duplicate the results had on the original model.

The complete unit may be housed in most any type of carrying case so that portability may be enjoyed. A unit of this kind may be either complicated or simple in design and it has been the intention of the writer to simplify this unit as much as possible.

Many measurements can be made with this VTVM and we shall set forth some of the more common applications. We may do the following:

1. Measure electrical pressure, either a.c. or d.c. without any current consumption whatever.

2. Extend voltage ranges in a unique manner, making it possible to measure easily to within ½100th of a volt any voltage within its range. This is achieved by measuring a section of the voltage under test, with this sectional voltage spread over the entire meter scale. This advantage is found only in the more complex version as shown in schematic No. 2. For instance if a voltage is known to be between 450-500v. the meter works with a 50-volt range and the balancing voltage varies from 450-500v. The meter would register 17v. were the voltage under test 467 volts.

One volt, above or below this value

would be as easily read as though the meter was being used alone to check a voltage under 50v. The sectional voltage may be of any value, making it possible, where desired, to measure to a minute fraction the pressure in a high voltage circuit. This arrangement makes the meter's accuracy additive; if its accuracy is 2% at 50v., under the arrangement described it would be .2% at 500v.

This type meter makes possible closer measurement of voltage, with inexpensive equipment, than is possible with any but the most expensive laboratory equipment.

3. Measures pos. or neg. voltage without connecting tube grid to chassis



Back panel view showing the construction and the placement of the various essential component parts.


of radio or instrument under test, thereby eliminating inaccuracies due to strays.

4. Measures a.c. voltage. The frequency limit being determined by the capacity of test leads and tube grid.

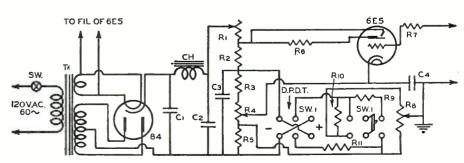
5. Simple construction, self-calibrating (assuring continuous accuracy), inexpensive to build and cannot be damaged by mis-use.

Operation

In measuring voltage, the instrument ground lead is connected to chassis and the control grid lead to point under test. The polarity switch is thrown to pos. or neg. depending upon polarity of voltage under test. (Build further on page 59)



The panel looks something like this.



-10,000 ohms, wire-wound pot. Yaxley
-10,000 ohms, 10 w. Ohmite
-18,500 ohms, 1 w. Aerovox
-1,000 ohms, wire-wound pot. Yaxley
-20,000 ohms, 1 w. Aerovox
-600,000 ohms, ½ w. Aerovox
-1 megohm, ¼ w. Aerovox
-20,000 ohms, wire-wound pot. Yaxley





WINGY MANONE, (with hat), orchestra leader and musician, said, "It has been a long time since I have gotten any enjoyment out of listening to any kind of an amplifier or recorder. As a usual fact, they are so flat and so distorted that they do not bring forth the music as it is played. Today I have been able to hear my own music played through this amplifier, and it leaves me amazed by the fact that it seems to come out of the loud speaker the same way I put it in at the record-ing studio. I know I have worked for years to acquire my own style and this is the first time that I have been able to hear it accurately reproduced for me. I think this amplifier is going to be 'going places.' It certainly will be an addition to the equipment of any student who wishes to study how musicians actually interpreted and played their

Jhe 1940 FULL-RANGE AMPLIFIER

By OLIVER READ, W9ETI, & KARL A. KOPETZKY, W9QEA.
Technical Editor Managing Editor

How we worked from an original idea furnished us by the musicians, and how it led us into some very unusual circuits is found in this final article.

S was explained last month, the RADIO NEWS 1940 FULL-RANGE amplifier was designed from the musicians' standpoint. That is, we felt that a musical instrument was best designed to the specs laid down by the man who knew the most about the field—the musician. When we started the series of conferences with these worthies, we despaired of ever accomplishing what they said was an absolute necessity. There were new terms to be learned and we actually took a short, but interesting course in music. The results, as we licked the "bugs" one by one—often

with much hard and long drawn out work—more than justify our confidence in our original premise.

One of the first things that we were asked to do, was to be able to replace that which the recording companies take from the artist's interpretation when he walks into the recording studio. That was easy, we thought. Just install the old "expander." The musicians reactions to our amplifier with ordinary expansion was curt, short, and to the point. "It smells!", they said with their usual directness. We found out that the real trouble lay in the fact that when the expander was

used, say for a bass passage, the treble expanded with it. This was not, we were told, the way the music had been played in the first place, and hence the reference to the odor of our efforts. What was needed, we were advised, was expansion not only "when" it was wanted, but "where" it was wanted. The amount of the expansion was also requested to be variable. That was a "horse of a different garage," we found out.

The solution finally worked out provided for two separate channels, one for the bass and one for the treble. Then the expansion was introducedvariable at will—in each channel and we were able to give the boys, for the first time, exactly what they wanted. While it is easy to write it, the work was another thing entirely, and many months of heartbreaking sweating over the books, soldering iron and the like made us grouchy before our efforts were crowned with success. But when it was over, we had a new type of P.A. that promised to revolutionize the recording market—at least from the listeners angle.

Of course, we had to have an amplifier to start with and this involved the consideration of various circuits.

Fundamentally, all amplifiers consist of a series of tubes arranged so as to give a certain amount of voltage gain from the microphone or input circuit to the output load. Since we were going to mix a microphone of low output and a phonograph pickup of high output, we had to have an extra stage for the microphone. The level of the microphone, therefore, dictated the number of stages if the output power was already determined to be 15 watts. These 15 watts were to be entirely un-



JOHNNY "SCAT" DAVIS, or-Bros. moving picture star said, "This is the first time that I have been able to hear an amplifier which replaced in a record that which the recording companies must, of necessity, eliminate when making their recordings. It is well-known that musicians study for years in order to acquire a style and an interpretation of music which identifies them. With this amplifier, it is now possible to reproduce for the ear, interpretation and style for which the musician has labored. In my humble opinion, this amplifier represents a substantial step forward in the reproduction of music. It should prove invaluable to students as well as to music lovers, since with its use they will be able to hear accurately music played exactly the way the originators wanted to have it done."

distorted, or as close to that state as the art would permit. Therefore, our circuit was a 6C5 microphone input, a 6C5 phono input, a 6L7 expandermixer, a 6C5 mixer, another 6C5 driver and a pair of 6A3's in Class AB in the final. Power was to be obtained from a 5Z3 rectifier and also an 80 bias rectifier. This was the fundamental circuit with which we started; however, the considerations of distortion, expansion and individual channels for bass and treble changed this to a 6C5 microphone input followed by a 6C5 phono input, a 1612 mixer-expander, a 6F8G dual channel bass-treble discriminator, a 6F8 mixer-driver, and a pair of 6A3 Class AB1 output power tubes. Expansion was taken care of by a 6F8G amplifier and a 6H6 rectifier. Power supplies were furnished through a 5Z3 power rectifier and an

As the circuit now stood, the phonoinput was fed directly from a 6C5 into a 1612 mixer-expander tube and from there into a 6F8G where the bass and treble were separated by means of networks in the cathode circuits. The cathode circuits were then fed into a second 6F8G expander amplifier and from there to the 6H6 rectifier. This latter tube rectified part of the audio presented at the grid of the 6F8G amplifier and applied this rectified current as bias to the 1612. This alters the fixed bias at the 1612 cathode and sets the voltage gain (up or down), thereby accomplishing the expansion of the frequency being expanded. The output of the 6F8G discriminator tube was mixed by another 6F8G driver and fed in the conventional manner into a pair of 6A3 push-pull output tubes. This then was the final circuit which




met all of the requirements of the musicians.

Some of the basic considerations which led to the development of the circuit just described, were: a circuit would have to have a basic range of from 30 to 15,000 cycles per second with a harmonic distortion not to exceed 2%; dual control capable of accentuating or attenuating both treble and bass has already been discussed. Naturally the selection of either of these two frequency ranges would have to be at will. The rate of expansion of the bass and treble frequencies was also provided for in the 6F8G amplifier tube. 15 watts was picked as an output level and though this output was fed into a 30-watt speaker, it was felt that the entire output was sufficient to allow for a reserve so that the low level bass would come through with excellent fidelity. The hum level, always an important item in the design of amplifiers, was kept at minus 53 db.


Designing the output stage, we had a choice of Class A, Class B, or Class AB1. Frankly, Class A presented the finest degree of fidelity, while Class B represented the greatest amount of power output for a given power input. However, Class A is an extremely difficult circuit with which to work, especially where 15 watts are required; and Class B-on the other hand-presents such a varied load to the speakers as to make the distortion content undesirable. For the final choice Class AB1 was picked. In addition to this, in order to have the least amount of distortion, low mu triodes, such as 6A3's, were used. In the idling current position these 6A3's draw 42 mils. at 340 volts. Extreme peaks will kick the current of these tubes up to approximately 60 mils. at the same voltage. That the voltage remain constant is one of the most important considerations in the design of the amplifier. If the voltage should shift with the increase in plate current, the distortion and overloading will immediately become apparent to the ear.

While on the subject of distortion it may be wise to note that the distortion of the order of 2% or less is not discernible to the ear; whereas it rapidly increases in detection from that figure up, and distortions of 5, 10 and 15%, while not at all uncommon, are very easily detected by trained ear of a musician. Since this amplifier was designed for that class of service, we had to meet the requirements which that type of profession demands.

In order to limit the distortion still further, the inverse feed-back of the most simple type was resorted to. This consisted of a 15,000 ohm, 1 watt, resistor in series with a .1 microfarad



One of the most important things is to see that the various transformers are properly placed on the chassis. By following the parts layout as is shown, any AC hum will be eliminated.

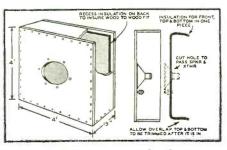


The construction of the home-made speaker baffle can be fully understood by following the detailed data and by watching the diagram below and these two clear illustrations.

condenser shunted from the plate of each 6A3 to its grid input circuit. This resistor-condenser-series-circuit takes a small amount of the audio from the plate and introduces it into the grid This causes the 180° out of phase. harmonic content to be diminished.

Frequency Discrimination

Probably the most fascinating thing that we got into was the matter of frequency discrimination. A great deal on this subject has been written and we managed to dig up as much on the matter as we could. The indications on what we read were that bass and treble discriminations were to take place in the cathode or the plate circuit of a single tube. Unfortunately, we wished to add expansion, and this would mean that the expansion could not be controlled with regard to the frequency range, so we had to design our frequency discriminator from scratch. The final choice can be seen on the diagram. Actually, the action of the 6F8G is as follows: The mixed bass and treble is presented at the grid of the tubes, which are connected in parallel. In the cathode circuit of the



Baffle construction details.

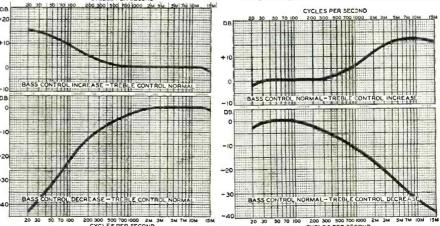
first section of the tube, the treble is accentuated and in the second cathode section the bass is accentuated. The accentuation, in the case of the bass, is accomplished by a 40,000 ohms potentiometer in series with a 500,000 ohms potentiometer in such a manner that in one position they may act with the greatest amount of resistance in the circuit, and at the opposite end of the control both resistors are shorted out. The arms of the potentiometer are connected in series through a special choke, such as is manufactured by Thordarson Electric Mfg. Co. The treble circuit presented the same type of potentiometers, but instead of the choke being in series with the potentiometer arms, a .03 microfarad condenser was used. As the slider moves up and down the two resistances, the

amount of bass or treble is accentuated, or attenuated, depending upon the position. This bass and treble accentuation or attenuation is presented from the cathodes of the 6F8G frequency discriminator tube jointly to the 6F8G driver and the last 6F8G expander amplifier tube.

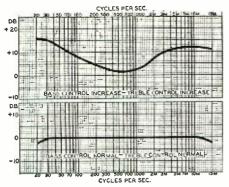
Construction

The amplifier is built on a Par-Metal 17"x12"x3" chassis, and the layout of the various component parts is clearly shown in the illustrations. This should be followed so as to eliminate all hum and feed-back. Whenever shielding is shown in the diagram, it must be closely followed and sometimes shielding will have to be run over condensers and resistors in order to eliminate any interaction between the stages as well as outside a.c. hum pick-up.

Originally, our first laboratory model




The amplifier response curves with certain control settings.



Amplifier response curves.

made use of a type 6L7 in the expander-mixer stage. This type of tube is very microphonic and we found that it picked up hum to an unusual degree. By substituting the 1612, as we did in the final model, these bad features were eliminated and the latter tube acted quietly and efficiently, providing only that the cathode to ground voltage is adjusted to a potential of exactly 15 volts. In running the shielding over the condensers and resistors, remember that insulation must be introduced between the shielding itself and the unit over which it is being run. Ordinary scotch tape and in some cases, spaghetti, if it is large enough, can be used to great advantage in this work. Be sure to tie every unit of the construction down tight; and also make sure that the connection is adequately and completely soldered, be-

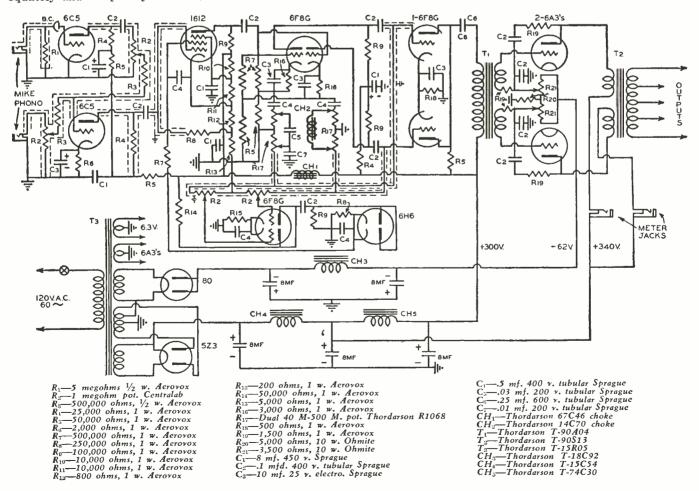


The completed amplifier, compact and easy to operate, includes power supply.

cause a rosin-core joint is one of the evils with which amplifier men have had to contend since amplifiers have been built. In the case of amplifier construction, the usual shortest-lead-possible construction is not followed and turns are made so as to be neat and to allow efficient and rapid servicing of the unit should the occasion arise. In order to adjust the current of the 6A3's, two potentiometers were introduced in the grid circuit. These are adjusted with a screw driver from the top of the chassis so that each tube

draws the proper plate current of 42 mils., idling. It will be found that in adjusting these tubes, when one tube is raised the other tube will lower and accordingly, adjustments should be made with each tube separately until the plate current in both is exactly alike. In the metal covering case of the amplifier we mounted a 0-100 milliameter. By means of a switch located directly beneath it and a series of phone jacks it was possible to insert it in either plate circuit at will.

(Construct further on page 55)



"Signal Tracing" vs.

HAVE been asked a question:
"Is Signal Tracing any good to
the 'catch-as-catch-can' serviceman?" The answer is: "Yes," very
definitely so and there are sound reasons why. However, before starting
the story, why not establish the status
of this type of servicemen.

Strange as it may seem you will find him to be an experienced individual, a worker who after years of practice can

service any receiver. After all, you must give the fellow his just due. He has developed a servicing technique all his own, although it is also used by less experienced people. What does this man do? His operations are a combination of things. He has developed the art of guessing to a fine degree and in many instances, if he guesses correctly, can work rapidly. His guesses are founded upon experienceexperience with certain types of receivers and the interpretation of certain audible symptoms.

As a rule, he is not a proponent of modern test equipment. He feels that his knowledge of radio theory compensates for the lack of equipment; that he can improvise and in fact has in the past established the condition of certain portions of receivers and amplifiers by moistening his finger and touching various portions of the receiver, listening for clicks in the speaker and tapping tubes and listening to the ring in the speaker.

Without any attempt at flattery, we are going to say that he actually repaired radio receivers. But suppose that we investigate this subject of repair. What do we mean, "repair?" In

the first place since the man is earning his livelihood as a radio serviceman, the first requirement is to repair the receiver at a profit. This means that the time element is involved. Any man can repair any receiver if he is given sufficient time, but sufficient time is not always available. After all, the customer desires that receiver as soon as possible and lack of servicing capabilities reflected in an excessive amount of time required for a job is something for which the customer is not responsible and should not be penalized by loss of utility of his receiver or amplifier. Profitable servicing can be accomplished in two ways:

by JOHN F. RIDER



The leading exponent of Signal-Tracing takes on an oldtimer in a heated debate on this question.

namely, by repairing the receiver in a proper amount of time and charging a fair profitable price or by charging for the unnecessary long period of time required for a service job when proper servicing capabilities are not available. It stands to reason that the former represents a solid foundation for earning a livelihood whereas the latter is a pretty risky gamble, if not a very tough thing to sell.

In the second place repair of a receiver or amplifier is really restoration of that receiver to its proper level of efficient operation. This is far removed from a receiver which operates and produces a signal. We can say

without fear of contradiction that every receiver which has been serviced and which is operating and producing a signal at the speaker is not necessarily functioning at the proper level of efficiency and as it really should. Primarily, this is so because certain tests must be made to establish certain defects which may be present, yet which will not interfere with the presence of some sort of a signal at the

output.

With the above in mind, let us check the weaknesses in "catchas-catch-can" servicing and see what signal tracing can do. Suppose we start with a receiver which is not entirely dead. Some sort of a signal is available in the output. The type of trouble is at the moment of no consequence. Where is the trouble? What is the defect? A man can guess, but there are two kinds of guesses, right and wrong, so that immediately there is a chance for a 50 per cent errora 50 per cent waste of time. If it were only a matter of a mental operation, it would not be so bad, but a guess is of no use unless it is accompanied by some sort of a manual operation to substantiate or disprove the guess. Just how extensive this operation may be depends entirely upon the nature of the guess, the part or portion of the receiver or amplifier suspected, and last, but by far not the least, the type of defect.

In certain cases this manual operation might be the removal and replacement of a part, with an even chance of being wrong. And recognizing that myriad defects can cause the same type of

symptoms, a man must really be a super-man, of which there are few, to guess right the first time. Some of the parts which may have to be removed are oftentimes very inaccessible and troublesome to take out.

Signal tracing on the other hand affords certain operating capabilities which are unparalleled if only to prove or disprove a guess, if a man wishes to continue guessing, which he does not have to do. Signal tracing enables proving a guess without the manual operation of removing and replacing. Hence there is a tremendous saving in time, even if the man guesses and

(Continued on page 18)

"Catch as Catch can"

IFTEEN years ago, when the sole difference between a set owner and a serviceman was often the ability to sprint on short notice, friend Hank used to "soup up" his sales spiels something like this:

"You touched that wire? Why, man—it runs directly to the feather coil—you're lucky if the syzygy isn't shot too!"

shot, too!"

It worked. The customer's teeth chattered; he fell back in awe, pulling at his collar with one hand, and at his pocketbook with the other. Hank wasn't exactly dishonest — he was merely abiding by current custom. It was during this lush period when the utterance of "radio frequency" was quoted at twelve dollars and fifty cents, cash on console.

Hank continued his technical twaddle until all set owners came to associate abstruse words with exorbitant charges. Then he stopped talking and bought fourteen pieces of test equipment, hoping to continue his terrifying tactics tacitly.


This time, it didn't work. His customers were suspicious, started rumors, and fell away from him in groups, like rows of dominoes.

I have no desire to accuse Hank of gyppery—for we spent many a happy day together, before he went back to work for the ice company — but I do know his former customers were resentful. His was a borderline case. While they didn't think Hank was the sort who'd steal pennies off a dead man's eyes, they suspected he might have tried to swing a deal with the fellow who had put them there.

Hank's failure taught me the risk of customer offense in trick test gear. I have enough other troubles as I fight my way to the front of the eight-ball without cluttering up my technique with a bunch of shiny boxes. It is, of course, a matter of opinion—but I have found it to be a good working rule to limit one's self to test equipment less than four times the weight of the chassis under treatment.

Long before our sixteenth president split his first rail, it had been commonly accepted that simplicity is to honesty as complexity to phenagling. I find that if I run into a customer's

by"TESTER" BRADLEY



"Tester" undertakes the defense of the usual way by which the serviceman has been testing his sets.

home with three tools, a few common tube types, and a combination voltand ohm-meter, he is favorably impressed. It is obvious to him I plan to restore his set quickly and with a minimum of ceremony and expense. If subsequent findings prove 'I have been too optimistic, the set owner sympathizes with me in my disappointment; when I reluctantly announce the chassis must take a trip to the shop, he helps me carry it.

But if I'd climbed upstairs in a struggle to make eighty pounds of test equipment portable, he'd think I was trying to build up a loose wire into an overhaul job.

The one objective I plan when I get a call is to see the customer smile as he pays me—the hall-mark of a completely successful job. I try not to out-engineer the people who pay my salary, and take care not to arouse needless suspicion with instruments.

Unlike those in the 'phone company, radio service calls are all person-to-person. This relation plays a 90% part in a successful repair transaction;

instruments, the remaining 10%. When I see a competitor with elaborate equipment, I know he gives the technical side 90% of his attention, and that the customer won't be satisfied with what's left.

The technical tenth is, of course, essential. In my shop, I tolerate an oscillator—which I use whenever my work calls for it. I also have a tube checker which looks and operates somewhat like a slot-machine. I use it as a lead for set repairs, but never depend on it for a jack-pot in tubes alone. I have no oscillograph; still I eat.

When a call comes in, the customer tells me the model and complaint over the 'phone. Before I leave the shop I know the socket layout and two or three significant voltages. Common models form the bulk of my business, and-by an admixture of common sense, experience, and instinct-I usually analyze eight of ten chassis correctly before I reach the door-bell. Such pre-analysis, because it shortens the home examination period, is valuable. If I announce the set trouble within five minutes

after I walk in, the customer is pleased; if I stay half a day with fancy paraphernalia, he expects me to pay rent.

My call is made to get confirming evidence, and to find out where I stand before I quote a price. During this time, I operate simply. No customer has ever mistaken my visit for a scientific expedition.

I learn by 'phone the set is a *Colonial 32*; complaint, hum. Do I need a meter to tell me the 8-8-8 electrolytic is probably acting up? When I enter the house, what test is better than the substitution of a single-8 section be-

(Continued on page 19)

Mr. Rider continues his argument on signal tracing from page 16.

maximum saving in time if he decides not to spend time guessing but makes a routine test. And by the way, it certainly does not seem to make sense to do service work for many years so as to gain experience for the sole purpose of being able to guess.

Interpretation of visible symptoms has been of aid to the "c-a-c-c" operation, for example in connection with possible shorts in power supply circuits, such as various indications upon the plates of the rectifier tubes. You know, red dot on rectifier tube plate,

deeper glow, etc. Modern development of metal tubes kills this off, because nothing is visible and rectifiers are hot with and without short circuits.

The "c-a-c-c" operator can improvise tests such as moving the antenna to various places in some of the older sets, but he is quite limited in the modern receiver, where the antenna feeds into the mixer, beyond which point it is i.f. and a.f. Shifting the antenna lead has helped localize, but it also helped confuse because of detuning, coupling to other circuits, etc. Shifting the test oscillator, if the "c-a-c-c" operation used such signal generator method of probing proved satisfactory at times, but was of use only in establishing conditions in coupling units, invariably shorts and opens. And in many receivers where imperfect shielding existed and leakage took place between stages, open circuits would pass undetected because a fairly good signal would be passed from a good winding to another good winding, both properly tuned and around an open winding. Interpretation of indications so

gained requires much time because further isolation is required.

Signal tracing eliminates all of the uncertainties because each circuit is checked, and all of the components in each tube circuit are tested in accordance with its function—with positive indications of signal conditions—without involving more work—in fact less work than is required by the "c-a-c-c" method. The functional test of every component in every circuit cannot be accomplished by any other method but signal tracing.

Alignment discrepancies in r.f. systems are proved with signal tracing without involving any unnecessary work. The "c-a-c-c" operation cannot isolate alignment. If any one circuit is aligned in a modern receiver, all of the circuits must be readjusted. In signal tracing alignment conditions are instantly checked without involving the r.f. with the i.f. or with the oscillator.

Defects in the operation of the re-

ceiver oscillator are beyond discovery by "c-a-c-c" methods unless the oscillator is dead and even this requires improvising tests. Signal tracing enables instantaneous identification of not only a dead oscillator, but errors in frequency, erratic operation, insufficient output, each indication being positive and definite. Signal tracing can complete a full test upon the receiver oscillator in less time than is required by a "c-a-c-c" operator to connect an oscillator to replace the one in the receiver. And if we think in terms of modern receivers with automatic frequency control "catch-ascatch-can" operation is beset with tremendous limitations, each one of which is overcome by signal tracing.

Such defects as hum and distortion, regeneration and inverse feedback, all of which require testing with the sig-



"Say, Mr. Rider, I wonder if I ought to learn something about signal-tracing?"

nal present lend themselves to rapid isolation by signal tracing, but not by the other method. Sure it is possible to guess at the various reasons which might cause hum and distortion, but establishing where the hum is introduced, particularly when it is not a commonplace condition requires freedom of operation—without in any way altering or impairing the conditions existing in the receiver. Signal tracing does not guess. It identifies conditions every place in the circuit. No wasted effort; information at every move without requiring the removal of parts, resoldering and other manual operations at every point suspected.

There are altogether too many possible defects which require the presence of the signal so as to identify the fault to permit "catch-as-catch-can" operation to survive in this modern day. Such items as partial rectification or overloading in r.f., i.f. and a.f. amplifier tubes, the transfer of interfering signals through the ave circuit

from the antenna to the second detector, hum due to modulation of the receiver oscillator, coupling between input and output circuits through other and not associated leads, the presence of i.f. in a.f. systems, improper distribution of avc voltages, low "Q" coupling units, the presence of interfering signals in power supply circuits, high resistance grounds at radio frequencies, improper rectification in control circuits and very many others represent the confusing, time consuming problems which contribute to profitless servicing unless signal tracing is used. They are responsible for the increased difficulty in attempting to service receivers without utilizing the signal as the indicator of the defect.

Touching different points in a receiver or amplifier so as to identify which portion of the circuit is alive is

all right as far as it goes, but the information gathered has only partial significance. It might show that an impulse can pass through the system, put that is no indication of the system. Since it is used primarily with receivers or amplifiers classified as being "dead," the possibility of more than one fault being present exists and in some receivers with intricate a.f. systems contained rectifier type control circuits which might lock the a.f. system unless an r.f. signal exists, the presence of a click in the speaker most certainly is an antiquated method of rendering judgment. It might have been satisfactory in days gone by many years ago, when circuits were very simple.

Signal tracing is just as embracing, permitting a man to encompass a complete section of the receiver or amplifier, but he secured positive identification of conditions with just as few operations as are used by the "c-a-c-c" man. "C-a-c-c"

operation calls for the measurement of operating voltages. Such measurements are satisfactory, but are not always indicative of signal conditions because all operating voltages may be perfect yet the signal can be absent. This has been a commonplace experience among many thousands of radio servicemen, both practical men of long standing and theoretical men of high calibre.

Signal tracing makes operating voltage measurement a secondary test, required in the minimum of cases, only when signal conditions cast suspicion upon a circuit. It stands to reason that if signal tracing shows the signal to be normal in an amplifier stage, operating voltages must be normal, hence need not be checked.

The measurement of control voltages, so vital to the proper operation of a modern radio receiver is a function of signal tracing, an operation entirely beyond the realm of "c-a-c-c"

(Concluded on page 59)

"Tester" Bradley continues his debate with John Rider from page 17.

tween each opened tap and ground? Isn't the owner impressed by my wish to help him, as evidenced by the addition of a temporary part? Isn't he prejudiced in my favor before I tell him shop work is necessary, and aren't my chances of selling tubes and accessories increased when I arrange a prehearing of set performance even before cost is mentioned? Is he convinced of my technical ability?

You bet!—and I've done it all without beautiful looking instruments!

On "noise" calls, I check the antenna first. If a good one isn't up. I install one. The best instruments in the world connected to an uninspected antenna couldn't give me more valuable data than that from a visual inspection. I always, I might mention, carry my eyes. Even if I did use instruments to measure signalnoise ratio, I'd probably derive data which told me to string a new antenna, anyway -so why isn't it logical to strike at the commonest cause of trouble first?

If the fault is "house" noise — usually from an obscure source—I side-step the work as gracefully as possible; not because I can't eventually find the trouble, but because,

even though I do, the set owner thinks I should have located it in five minutes, and that any parts charge higher than \$1.15 is banditry. There's no use working at a loss of either good-will or money; and the fancier my gadgets are, the more ludicrous my actions become when I finally locate the noise source in an electric bulb which burns out by itself as I reach up to unscrew it.

The continuous fade is a cinch. After checking the antenna, I run a substitution test of tubes in the house. If it's still there, I pull the chassis and continue the substitution test in the shop.

The "intermittent," or underhanded fade, is different. Here the problem is to make the set fade before I start work on it. Although this is tough prerequisite in the trade, I have yet to come across a catalogue listing an

instrument which causes a set to fade. Often, as we know, the waiting period is prolonged; if I assemble a circle of instruments about me in the customer's living-room, and wait, crouched for the kill, the customer usually gets impatient and fades out before the signal.

How, you may ask, do I treat the exceptional cases which do not yield to conventional methods of attack? Well, I'm going to let down what's left of my hair and confess: I jolly well take the stubborn thing over to a distributor, pay him three bucks, and thereby clear my test bench for the more profitable work. The expedient

they are located—are simple. Usually, after I have repaired a time-killer, I am left with the foolish feeling that I should have ferreted the fault in a fifth of the time. On the next job, I do; the more I add to my experience, the less I rely on instruments to do my thinking for me.

I do not need exact standards to

I do not need exact standards to find resistor and condenser values. If my experience, data sheets, or the manufacturer's markings do not disclose them, a substitution soon does.

Sure—I'll admit intricate test apparatus is fun—so is a musical show—but I'm running a business, not a laboratory. I like to play with shiny

dials as well as the next fellow; in fact, my problem has been to discipline myself away from the fascinating accouterments of science. I let the long-haired boys alone with their basement experiments. As far as I'm concerned, finding a good window display is more important to my store than discovering the best bait for a wavetrap.

If I ever buy a new test instrument, it will be because I have been shown proof of its value in terms of customer appeal, I never could understand why manufacturers deny servicemen this dials as well as the next fellow; in fact, my problem has been to discipline myself away from the fascinating accouter-

s to make money. ments of science. I let the long-haired boys alone with their basement experiments. As far as I'm concerned, finding a good window display is more important to my store than discovering the best bait for a wave-trap.

If I ever buy a new test instrument, it will be because I have been shown proof of its value in terms of customer appeal. I never could understand why manufacturers deny servicemen this important information. If I plan to buy a car, the maker lets me drive one under conditions of its intended use. If my wife asks about a vacuum cleaner, salesmen fall over each other to show her how well it cleans two rooms of my home. But when I want to improve my customer appeal, equipment manufacturers offer me dry details to prove how accurate and wonderful their meters are in a laboratory. I'd

(Concluded on page 59)



"Tester" Bradley says that you can do this if you don't spend too much time with "signal tracing." This will give you time to think out new ways to make money.

is seldom necessary, and when it is used I usually come out of an unseasonal business flurry which leaves me with unexpected profit, and with no delays in my delivery schedule.

Most tough jobs are more difficult than they should be. Think back: Couldn't you have cleared out your last annoying chassis much more quickly if you'd drawn more on your experience, and less on your meters? I know if I look at a tough job calmly and remember that only one thing is wrong with it, the work is simpler. We all know that a charred resistor in series with a bypass indicates both are shot; and that, when a filter is grounded, the power transformer often gives its ruinous all; but failures usually come singly, and, in the sets which give off no odorous indication of trouble, only one component needs to be replaced. All causes of trouble-after

Serviceman's Experiences

by LEE SHELDON

Chicago, Illinois

Not all big deals are made in the service shop. Sometimes it will pay to go out and meet the customer at his play.

T the beginning of every summer season, Nick O'Demus hires us to haul his p-a system to Wet Lake. He runs Inferno—a dance-floor entirely surrounded by water—six months a year. In the autumn, just before hell freezes over, he moves his floor show and dim bulbs into town, and sets up a night club called Land of N.O'D. Four purists from the neon sign company called for confirmation before construction was authorized.

Nick is one of our best customers. He pays us well to shuttle his mike

equipment each spring and autumn, and usually is good for several maintenance jobs at each location. At the present writing, no data is available concerning the connection between jitterbug vibration and class B amplifier components, but I know—from a repairman's standpoint—that the relation is very profitable.

Al insists we attend each semi-annual opening. I disagree. Why should a serviceman who has been paid for work be called on to throw money back at the customer?

"One hand washes the other," Al said, corning a phrase. "Tonight, you are going to the Land of N.O'D!"

"I go there every night," I replied.

"I mean the night club," Al explained. "Overtime."

"After I punch out of Salutary Sales & Service at ten p.m.," I affirmed, "my time is my own!"

"Run home," my partner ordered. "Change into your full dress socks and cutaway cane. Your daily job isn't finished until you drop off to sleep. Continual alertness is one of the penalties for owning your own business. Meet you in front of Nick's place at tenthirty. If the doorman screams, go home and change again!"

"I never try to hide dissipation and wasted time under the cloak of legitimate business," I stated, "and I firmly insist—"

Nick gave us a floor-side table. The occasion and surroundings were festive, but *I* wasn't. Al, whose perverse moods contrast mine, was gay.

"Does you good to get out once in a while," he said, "and it won't do the business any harm to meet our customers socially, either!"

"Foolishness!" I retorted. "Mrs. Lamb would never again trust me with her i-f coils if she knew we were finishing our third drink in a place like this. Go easy on those highballs—don't forget we have to turn in the expense account to ourselves tomorrow!"

That, of course, was Al's cue to call the waiter

"Bring us another round," he said, raising his eyebrows with a tremendous effort, "and ask Nick to step over here for a moment."

"Nick," my partner told him, "I don't like to complain to an old friend, but there's something wrong with your

"Do you mind awfully if I turn it on while you are looking it over?"

Scotch. The hangover seems to come before the lift!"

The boss sighed, pulled out a chair, and sat down.

"It's not the Scotch," he said sadly, "it's that orchestra. Had them five years, and they picked out a morning before opening for their first argument. Just listen—isn't it terrible?"

Some were playing Sunny Side of the Street; the others were protesting with Lost in the Fog. "A dissonant dissidence," Al hissed reflectively. "What's the trouble?"

"Labor tiff—some claim Mozart favored Hired Help of America, and the rest say he leaned toward Willing Workers of the World. I plug my ears—I close my eyes—and still I know how they sound. It's getting beyond the control of the air conditioning system. Look, boys—I like you—please go home!"

"We'll wait for the next number," Al said. "What's it called?"

"The Colonel's Lady & Judy O'Grady—the Sisters That Get Under Your Skin," Nick answered, "but they insist

Mozart was non-union. It'll be a duel, not a duet!"

"There must be some way out," Al replied. "I'll think about it—maybe I can help you."

"Keep on drinking," I warned, "and some one will have to help you."

"Before the sun rises," Al promised, "the night will be well spent."

"So will you," I forecast.

A most interesting phenomenon occurred at three a.m. I had been sitting quietly with my chin in my hand, and was roused by a very peculiar con-

dition across the table. Al, who had eased up somewhat after the fifth, was moving slowlydownward! He had been dozing; his face was relaxed. The passage was not jerky, but slow, gradually accelerating. He was like a new ship, which -after being smacked on the stem with a bottle of champagne — slides sedately down the ways and launches itself. I studied him dispassionately, objectively, as his vest buttons disappeared from view seriatim. Then, after a short pause at ear level, his curly hair passed out of sight in a quick final plunge.

"Spurlos versenkt," I murmured, with a philosophical shrug, and went home alone, thoroughly enraged at the ex-

travagance of a business partner who pays a cover charge just for the privilege of sliding under the table. Continual alertness, indeed!

I beat Al into the shop by two hours the next morning, and busied myself by dusting out the tube bins, which is one way to move a large stock quickly. When Al came in, he said:

"Stop fooling around," he said, "we've got work to do. Go out to *United;* pick up that 50-watt amplifier, the best mike in the place, and four speakers. They've got to be installed before seven p.m.!"

"I don't think you slept late enough," I said, with grade four sarcasm. "Where did you get that order—while you were under the table?"

"That I did," he replied. "Even then—while you deserted me—I remembered our business. After the orchestra knocked off, I said to them: 'Boys, I don't want to get into your argument—but honestly, haven't you some sympathy for the customers? They love music—and I'll bet you do, too!

(More Experiences on page 58)



by LEE WARD

Service Manager, San Francisco, California

Odds & Ends and the awards of the November "Problem of Conduct" take up the column this month. What to charge, is another item.

ARK TWAIN said: "Everyone talks about the weather, but no one ever does anything about it." I quote this merely because custom demands its use once under every title, and because I don't want you to dread coming across it later.

More important business is at hand: contest winners renegade radio waves, and a horror story. Who cares about the weather in these swift days of science, that bring with them more tubes than you can shake a stick at? And who of us wouldn't enjoy doing it?

Weird Wireless N a way, it is deplorable that radio rushes so madly ahead, especially while some of the past mysteries of the art remain unsolved.

For example, how do you explain the travels of that radio signal ten years ago, which took four minutes and twenty seconds (Proc. I.R.E., Oct. 1929) for its trip from transmitter to receiver? Although catching it was immediately acclaimed as a signal victory, no explanation of its absence has been accepted as final.

The observations were made by Professor P. O. Pedersen, of Copenhagen, who, after waiting tensely for the return of the slow wave, probably muffed the proper greeting to the prodigal signal simply because there

is no Danish equivalent to "Long time no hear!"

Of course, one can easily toss the occurrence aside by saying the signal stopped off for a beer; but those of us with unearthly ideas are not satisfied with such an excuse. According to the closest estimate allowed by my warped slide rule, it travelled 48 million miles. If it circled the earth under the Heaviside Layer, it must have made two thousand trips around the addled apple. A likely—as Groucho Marx would say-story! But-where was it?

Flash!

FROM such things we may conclude the soldering business is in a state of flux. Each day brings new puzzles, new confusions.

Only one clear, simple reassuring fact stands forth to encourage us. Perhaps I violate professional ethics

in disclosing it to the trade, but I am willing to take that risk in the hope it will help my colleagues face the future without flinching.

This inside information, you understand, comes straight from the fuse-From an unusually reliable box.

Say, can't you fix this radio? It lets the police calls interfere with the football scores!"

source, I learn that—at least while the eternal verities remain in power —there is little danger Ohm's Law will be repealed.

Ward's Awards

*HE November Problem of Conduct propounded: "A rich eccentric, proud of his set, calls you ten miles from your shop to service his receiver. The trouble is caused by an 80-cent second detector tube. What would vou

All sorts of interesting answers were received. Most of them, stressing the point of honesty, show the average repairman is hampered because he is over-conscienced. One entry gave me, as if in horrified protest, a biblical reference. I must remember to look it up the next time I stop in a hotel.

The answers also indicated, after they assured me crime doesn't pay, that repairmen are charging too little. Many prices were quoted; I averaged them. \$2.64!

Fellows, I don't want to have to be ugly about this thing—but that isn't enough. The car traveled twenty miles, at a cost of about five cents per;

the tube, at forty and triple-ten off, cost thirty-five cents. The elapsed time—unless there were some sharp corners concerned — was two hours, at, say a dollar an hour. Figure it out-you'd have to borrow seventy-one cents from someone when you got back to the shop to break even on parts.

These costs do not figure in things like depreciation, obsolescence, and the other discomfiting items accounting experts pile up when they prove how closely your business has approached 77-b.

Soc Et Tuum!

F any of us were C.P.A.'s, I suppose, we wouldn't be servicing; but you can try this: Estimate your year's store costs in round figures. Add ten per cent for getting old, and another ten per cent for the items you forgot. Strike this total, and divide by the number of calls you got that year. This quotient is what it costs you to walk into a customer's home; the amount of cold cash you must get on the job before you begin to show profit!

I tried this system out on my own shop once, and got a result that frightened me so much I nearly went to work on my 'phone line with a pair of diagonals. After I thought on it for a while, I charged more for my work. You can do this easily—once you prove to yourself higher rates are justified. After that, you stop being consciencestricken when a job comes to more than one digit west of the decimal point.

If anyone accuses me of being mercenary, I must admit the charge is true. Is it so unnatural for a businessman to be mercenary? Should not pecuniary thoughts be evidenced in everything a serviceman doe\$, think\$, or write\$? Try calling in a plumber, carpenter, or electrician—you'll be surprised how quickly he walks out on a

(More Bench Notes on page 54)

What's EW in Radio

Especially appropriate for the den or recreation room is the Lafayette Model BB-27, one of the latest offerings of Radio Wire Television Inc. (formerly Wholesale Radio Service Co.), 100 Sixth Avenue, New York City. Such appropriateness is indicated by the sturdy, frill-less cabinet of modernized mission design, 14½ x 6¾ x 8½ inches in

size.

No antenna is required for operating in the broadcast band but terminals for an external antenna are provided for use when tuning its short-wave band of 4.6 to 12.2 mc. Six buttons provide for instant selec-tion of any one of six stations. These are set in a few minutes, and the setting can be



changed at will. Other stations, including the short waves are tuned in by means of a conventional knob and slide-rule type calibrated dial with inset tuning "eye." Tone control is continuously variable and the built-in speaker is carefully matched. The circuit is a superheterodyne of high sensitivity, the is a superheterodyne of high sensitivity, the audio portion of which may be used for phono or television sound reproduction by means of terminals and switch provided at the rear. Operating power is drawn from either a.c. or d.c. lines.

The complement of 6 tubes includes: 12SA7, 12SK7, 12SQ7, 35L6GT, 35Z5GT rectifier and a 6AB5 tuning "eye."

Westinghouse Elect. announce several new model receivers. The last application is the model receivers. The last application is the addition of loop antennas to six of the most popular Westinghouse 1940 models. These are WR-166, the small, plastic sets in six colors; WR-468, the low-priced combination radio and record player table model; WR-474, the highest priced Westinghouse com-



bination console (photograph herewith), and three console models, WR-372, WR-373 and WR-374 which cover the low and medium price brackets.

In the consoles the domestic loop, of unusually large size, can be turned to permit clearest reception. Foreign band short-wave broadcasts are received on a separate loop properly constructed and located for this service. Reception of foreign broadcasts is sharp with ample volume.

With the addition of loop antennas no ex-ternal connection to the radios is necessary and they can be placed anywhere the user desires.

Illustrated herewith is one of the big Resistors recently introduced by the Ohmite Manufacturing Company of Chicago for heavy-duty service. It is 12" long, 2½" in diameter, and is rated at 500 watts. But it is second in size to the 2½" x 20" 1000 Watt Ohmite resistor, the largest vitreous-enameled porcelain resistor made. These are two of more than 50 Ohmite resistor sizes which of more than 50 Ohmite resistor sizes which of more than 50 Onmite resistor sizes which range from 1 to 1000 watts in a single unit, from 5/16" diameter x 1" long to 2½" diameter x 20" long. These big Ohmite Resistors are also furnished in Corrib Type with corrugated ribbon winding.


The resistance wire is accurately, uniformly wound on a porcelain core. Special



Ohmite Vitreous Enamel permanently locks, insulates and protects each turn of wire on the porcelain core—prevents shorts, efficiently conducts away generated heat, insures continuous trouble-free service. The resistance wire is both mechanically locked and brazed to the terminal lugs to assure good contact at all times.

These Resistors are available in Fixed, Adjustable, and Tapped, Regular and Non-Inductive, General-Purpose and Precision types. Hermetically-Glass-Sealed Precision Resistors are also available.

test instruments announced by Cornell-Dubilier will find a warm welcome among servicemen who undertake the replacement of capacitors in motor-starting circuits. In this type of service the original



capacitor oftentimes gives no indication of the required replacement value in which case it is necessary to try different values (ranging anywhere from 20 to 150 mfd.) until the one is found that provides maximum starting torque. Not only is appreciable time required in connecting these capacitors, one after another in making this test, but the service kit is cluttered up with perhaps a dozen individual capacitors. The two instruments mentioned simplify this proceeding. The "Test-Mike" is a multiple-capacitor unit of the a.c. electrolytic type, with six toggle switches which in different position combinations provide twelve capacity values ranging from 18.75 to 150 mfd. In addition it includes a pilot lamp for checking operation of the mechanism which cuts out the starting capacitor when running speed has been reached. This instrument is enclosed in a case, $3V_2''x5''x3''$. The "Service-Mike" gains even greater compactness through the elimination of the case, switches and pilot lamp. It provides the same ca-pacity range as the "Test-Mike" but the twelve variations are obtained through different interconnections of its four terminals. It is cylindrical in shape with a diameter of 1 13/16" and over all length of 3%".

The Hickok Elect. Inst. Co. announce a new instrument, equipped with a Hickok 4" rectangular meter having 334" scale length. It provides highly accurate measurements at low values of resistance on two ranges—0-6 and 6-600. The special feature of the scale is the non-overlapping of the two ranges—thus permitting battery adjustment at the logarithmic center of the accurate section of the scale. Overall accuracy is approximately



plus or minus one degree of scale deflection,

plus or minus one degree of scale deflection, the scale being 100 degrees.

The instrument is completely self-contained, utilizing 3, easily replaceable, flash-light cells, connected in parallel to prevent frequent replacing of batteries. Change in battery voltage does not affect the accuracy.

Special low resistance leads of No. 8 stranded, rubber insulated wire are provided with large surface clips at each end

with large surface clips at each end.

Hickok Meter 4975-S Ohmmeter may be used for accurate measurements in any very low resistance circuit.

Smaller than a cradle phone yet giving six-tube performance, the Air Pal midget radio developed by Stewart Warner Corp., Chicago, Ill. was selected by the Judges of the Fourth Annual Modern Plastics Competition, conducted by Modern Plastics magazine, to receive Honorable Mention in the Decorative Molded group of entries.

This tiny plastic radio, weighing only 334 pounds, stands out in radio design during the past year, especially as far as entries in the annual Modern Plastics Competition was concerned. It has an interesting contour, occupies exceedingly small space and exhibits

occupies exceedingly small space and exhibits

an entirely new plan of dialing knobs which permit it to fit snugly into a compact case

for carrying.

Designed by Barnes & Reinecke, Chicago, Illinois, the Air Pal radio has an ivory colored housing with recessed coral colored dialing knobs at each end. It is molded by General Industries, Elyria, Ohio, from



Permo, manufactured by the same company. The dies for the piece were also made by General Industries and the press on which the molding is done was built by French Oil Mill Machinery Co.. Piqua, Ohio.

A new Table Model Receiver is introduced Majestic for Foreign and Standard

Broadcast reception.
This unit, Majestic Model 2D60, is a 6-Tube superheterodyne including ballast tube and by dual purpose tubes is equivalent to 7 tube performance. It operates on AC or DC.

A large dial, distinctive in gold and silver finish provides full visibility for station se-lection. Standard American broadcasts are



tuned on the upper half of the dial. and with equal ease. England, France, Germany and other foreign broadcasts can be selected by the large aeroplane pointer on the lower half of the dial.

The cabinet is plastic, ivory or walnut finish, gracefully moulded in design.

A new portable Pick-Me-Up radio of radically different design which operates either on batteries or any house current,



has been announced by RCA Victor. turing the Current-Cutter, a battery-saving

circuit development which cuts drain on the "B" batteries up to 30%, this low-cost in-strument features operating economy for all-

purpose portables.

The new Pick-Me-Up is easily adjusted to The new Pick-Me-Up is easily adjusted to current-saving battery operation by means of the on-off switch. When the switch is set for Current-Cutter operation, the "B" battery power output is reduced without affecting the instrument's tone or selectivity in any way. Further operating economy is provided by five low-drain RCA Victor tubes used in the powerful superheterodyne chassis which has six tuned circuits.

which has six tuned circuits.

Housed in a cabinet only a little larger than a briefcase, the Pick-Me-Up is also protected against battery power loss through heat generated during 110-volt AC-DC operation. Complete ventilation of the cabinet interior is provided by small metal-grilled vents located in the end panels. All controls are conveniently located at the inset dial panel beneath the carrying handle which is set atop the perfectly balanced, easy-to-carry cabinet.


carry cabinet.

Meissner Manufacturing Company of Mt. Carmel, Illinois, announces that a new unit is now available under the name "Signal

Introduction of the "Signal Booster" follows extensive field and Laboratory research. The suggestions and ideas of outstanding DX operators were incorporated and the instrument designed for both Amateur and Commercial communications service.

Maximum selectivity and image attenua-

tion are obtained through the action of three



tuned circuits utilizing the new 1852 "television" tubes. Complete coverage from 1,600 to 21,000 kc. is available in four bands with an average gain of 40 DB.

Sensitivity and signal-to-noise ratio are controlled by a front panel knob. Any type antenna may be connected to the "Signal Booster" since provision is made for standard or doublet feed lines.

A front panel change-over switch permits the operator to connect the antenna to either the "Signal Booster" or directly to the receiver. Input and output impedances are designed to match average values of antennas and receivers. A manual gain con-

The Meissner "Signal Booster" is housed in a black crackle-finished steel cabinet, 9" x 11½" x 11½" deep. The front panel is nickel plated, providing an attractive background for the block scales and sealed and sealed and sealed and sealed and sealed attractive background for the block scales and sealed and ground for the black scales and control designations.

Wattage ratings of inexpensive and handy flexible resistors are now being stepped up several hundred per cent through the use of fibre-glass cores and braided coverings of the same material. Appropriately named Glasohms, these tiny power resistors are now announced by Clarostat Mfg. Co., Inc., 285-7 N. 6th St., Brooklyn, N. Y.
Glasohms make use of fibre-glass filaments 0.0002 (two ten-thousandths) inch in diam-

0.0002 (two ten-thousandths) inch in diameter, as the basis for the threads subsequently worked into cores and braided coverings. The result is extreme flexibility, since the fibre-glass mass has pliable characteristics comparable with silk or cotton. Due to the high melting point of the glass, these units may be operated at temperatures up to 1000 deg. F., or glowing red, without charring, burning or deterioration. This means a 300%

burning or deterioration. This mount overload at usual ratings.

The units are handsome in appearance. The fibre-glass braid has a rich silky tan appearance for maximum eye appeal. Braided pearance for maximum eye appeal. Braided sleeves and metal ferrule ends are colored in accordance with R.M.A. resistance code. Pigtail or other terminals are available. The units are self-supporting, and especially

units are self-supporting, and especially suited to point-to-point wiring.
Glasohms are available in two sizes: 1/16" dia. core, rated at 1 watt per body inch; and ½" dia. core, 2 watts. Resistance values run as low as ¼ ohm or less per body inch, and as high as 700 ohms, and 750 ohms, respectively, per body inch. Units may be made up to 500 feet long.

The Model 311P Tube Tester of Radio City Products Co., Inc., 88 Park Place, New York City, is a counter instrument which aids the dealer to engender customer confidence by providing direct-reading tests of all old and new tubes, and of condensers, re-sistors, pilot lamps, miniature lamps and ballast tubes as well.

This model occupies bench or counter space 10" x. 15" and is 7" high, overall. Its controls are mounted on a sloping panel but



the meter is horizontal to make it visible to both salesman and customer. This meter has scale, fully calibrated in four multi-43/1 colored ranges.

colored ranges.

Test circuits are in accordance with the latest R.M.A. standards with a smooth 25-watt line control and special 6H6 circuit to insure high accuracy. Test features include provision for "hot" interclement short and leakage tests; checks of cold-cathode rectifiers; testing individual sections and elements of multi-purpose tubes due diedes and full of multi-purpose tubes, duo-diodes and full-wave rectifiers; full floating filament tests with any voltage available at any two prongs of all sockets, etc.

The direct-reading ohmmeter (power supply self-contained) provides ranges of 0-10,-000 and 0-1 megohm. Direct-reading capacity ranges are .001-.4 and .4-16 mfd. Neon indicator provides condenser leakage

Bud Radio, Inc., of Cleveland, Ohio, has recently announced a very neat Code Prac-tice Oscillator operating on 115 yolts A.C. recently announced a very neat Code Practice Oscillator operating on 115 volts A.C. or D.C. and suitable for either individual or group code instruction. This oscillator is housed in a handsome grey-crackled case measuring 3½" x 4½" x 6" and is sold completly wired with built-in dynamic speaker and tube. The pitch of the note emitted by this unit may be changed by means of a switch on the panel, and a handsome etched nameplate it attached for identifying the controls. Provision is also included on the rear of the oscillator chassis for an additional rear of the oscillator chassis for an additional speaker (available in matched case) and extra key for two-way communication.

In addition to its usefulness in teaching and learning the code, this oscillator is handy

for furnishing a constant tone source for checking modulation percentage or P.A. cov-erage, and may also be used as a keying monitor for a transmitter.

A compact unit, known as the "Mystic Mike," broadcasts to any receiver in the same

building without connecting wires. sists of a modulated oscillator with variable frequency, and radiates a signal within the

tuning range of all types of radio sets.

Operation is quite simple: the unit is merely plugged in to any AC or DC light-

line.

The manufacturers suggest numerous ways to use the Mystic Mike in the home, school, or office. This device is easily adaptable for entertaining, rehearsing, auditioning, and as a public address system. Many other ideas will occur to the professional or amateur operator who becomes accustomed to the versatility of the Mystic Mike.

Hygrade Sylvania Corporation announces a new electric sign for its dealers and servicemen which was made up from suggestions received from the field for an impressive sign

at an inexpensive price.

It is a clean cut, eye-catching sign. The sturdy, metal frame is finished in green crackle. Chrome plated trim edges the glass panel which is printed in green, black and white. The words "Complete Radio Service" occupy two thirds of the illuminated front.

Two practical feature are a flat base for



standing and an adjustable metal chain for Holes punched in the bottom edge hanging. receive the personalized nameplate hanger which up to now has been distributed only in connection with the Sylvania outdoor metal flange sign. The nameplate hanger is offered separately, imprinted with the dealer or serv-iceman's name. Thus the sign is personalized

giving extra advertising value.

Two forty watt bulbs light the glass panel and throw a shaft of light downward illuminating the nameplate and the window. sign measures 22½ x 8¾ x 3¾".

Modifications in the Consolidated Model 9000 Dynamic Conductance Tube Tester which accommodate the testing of the latest which accommodate the testing of the latest type tubes have been announced by Consolidated Wire & Associated Corps., 526 S. Peoria Street, Chicago, Ill. This new construction permits extremely accurate testing of the new 117 volt tubes as well as the newest single-ended loktals.

This counter or portable tester permits

This counter or portable tester permits simple, fool-proof testing with the easy-readsimple, 1001-proof testing with the easy-reading tube chart indicating tester settings. It compensates line variation for the spread between 90 and 130 volts. A special feature of this unit is that it tests Christmas tree bulbs and pilot lamps.

The highly sensitive meter—with English reading distances on special "Diode O.K."

The highly sensitive meter—with English reading dial—needs no special "Diode O.K." marking. A slip-hinge cover on the beautiful, natural finish, solid oak case permits easy conversion from portable to counter use.

A new set tester, a foremost feature of which is the large 9-inch meter, has recently been introduced by Simpson Electric Co., been introduced by Simpson Electric Co., 5216 Kinzie Street, Chicago. This new tester, known as the Model 320 Giant Set Tester, incorporates fifty ranges. There are nine voltage ranges, both A.C. and D.C., from 0—to 3000 volts with a resistance of 1,000 ohms per volt. The ampere scale is from 0—15 Amps., and there are six D.C. milliampere ranges from 0—to 750. The five resistance ranges cover 0 ohms to 50 megohms. Four capacity ranges are included, and seven decibel ranges from —20 to +48DB. All of the A.C. ranges may be used for output measthe A.C. ranges may be used for output measurement.

The instrument is indirectly illuminated by two 6-volt bulbs. The panel is particularly attractive, and arranged for quick selection

of all ranges. Test leads, insulated for 3,000 volts, are furnished with each instrument. Wings are available, as illustrated, so that




the Model 320 may be rack mounted. The Model 320 is described in the new Simpson Catalog which may be obtained by writing to the manufacturer.

Instead of making car radios in three separate units—speaker, chassis and antenna—Ford engineers this year have developed a method of combining the three into a single unit. These new style radios are being produced for the 1940 Ford and Mercury cars.

Radio engineers consider this to be one of the rest inverted education and the control of the rest inverted education in the control of the rest inverted education.

the most important advances in the car radio field in a number of years. The assembly of both speaker cone and antenna directly to the chassis reduces the number of wire connections to a minimum and gives vastly improved reception.

Particular attention has been paid to the location of the radio controls and to mak-



ing operation as simple as possible. Adjust-

ing operation as simple as possible. Adjustment of the radio is possible without diverting the driver's attention from the operation of the car. The control panel is just above the radio grille in the center of the instrument panel for split-second visibility.

A "Roto-Matic" selector operated by a push-button gives instant choice of five pretuned local stations. These are not indicated by the usual call letters. Each station is identified by a large numeral as easily and quickly read as a speedometer dial.


Three new Spade Bolt type Tubular Cardboard Dry Electrolytic Condensers recently

announced by the Sprague Products Company are designed to serve as universal replace-



ments for the many condensers of this type ments for the many condensers of this type now used in many popular radio receivers. Known as the Sprague Type SB Condensers, these units are equipped with spade bolt mounting and are of the standard Sprague sealed type construction. They include an 8-8mfd. 450 working volts unit capable of withstanding a surge of 525 volts; and 8-16 mfd. 450 unit with a surge of 525 volts; and a 12-16 unit of 200 working volts and handling a surge voltage of 225 volts.

This smartly styled battery-powered table model (Model BT-41) is the latest addition to RCA Victor's line of radios for farm homes. Combining high quality performance homes. Combining high quality performance with low operating costs, the powerful instrument is equipped with the exclusive "Economy Blinker" on-off warning signal which has proved so popular in other RCA Victor battery receivers. Its four-tube superheterodyne of unusual sensitivity uses six tuned circuits and may be easily converted for 110-volt AC operation. Only a single AB battery pack is required for battery operation, and battery life under normal operation, and battery life under normal operations.



ing conditions is approximately 1000 hours.
Other features of the BT-41 include an casy-to-see clock type dial, magnetite core transformer for increased sensitivity, 5-inch permanent magnet speaker, moisture proof coils, automatic volume control, 1.4-volt low-drain tubes, and complete coverage of standard broadcast band and police band over tun-

ing range of 540-1720 kilocycles.

The cabinet sets a striking new note in functional design and is finished in selected the theoret walnut veneer with a band of Zebra-wood across the front and sides. It provides storage space for the entire battery comple-ment. Dimensions are height, 131/4"; width, 173/4"; depth, 73/4".

James Millen Mfg. Co., Inc., Malden, Mass., announce a complete line of amateur transmitter and receiver parts and accessories. Among the many items made by this concern are: Transmitting condensers, Dials, Drives, Scales, Knobs, Transmitting coils, Forms, Neutralizing condensers, Receiving condensers, Flexible couplings, Exciter tanks. RF Chokes etc. Illustrated herewith is one of the many sizes of transmitting condensers which incorporates several outstanding feawhich incorporates several outstanding fea-tures, among them being more compact as-sembly and construction, center-fed rotors. isolantite insulation, and a highly efficient worm dial mechanism.

Other models of this condenser are made with provision for mounting the tank con-denser directly on the condenser assembly and this includes a mounted r.f. choke. Shortest possible leads may then be used and a symmetrical layout will result. Condenser plates are semi-circular and will provide essentially straight-line tuning.

Amperex Electronic Products, Inc., Brooklyn, New York, announce a new 5 KW Air Radiation cooled tube of the 1½" anode diameter size. Same type is available in 2 inch and 3 inch anode sizes developing higher power output. Literature available on re--30auest.

CHASSIS ANALYZER

by ROBERT J. CARTWRIGHT

Menomonie, Wisconsin

This interesting gadget can be cheaply built and used to test radio chassis.


THEN the writer was in need need of a good accurate analyzer, he set about the construction of his own unit to include many applications. The analyzer uses the new circuit-breaking jacks and an eight prong plug with adapters to fit all other sockets. A connection to the chassis of the set being tested without removing the leads from the analyzer

Connections back of the panel.

is one feature. The other features are that meter ranges are all under one knob and an internally lighted fiveinch meter is used. The multimeter is a 50 ohm, 1 mil movement with the following ranges: 0-1-10-50-100-500 mils d.c.; 0-10-50-100-500 volts a.c. and d.c.; 0-500-200,000 ohms; and a continuously variable output range. The nineteen point-four deck switch makes simple operation possible and provides three extra points for future ranges.

The hard rubber panel was drilled for all parts before any were mounted. The meter was put on after all wiring was completed. Rubber covered hook-up wire is best to use for its high dielectric. The wiring of the switch was done first, great care being taken not to short any of the switch points with solder. The high voltage circuit especially must be wired accurately. A fuse protects the meter on the voltage and output ranges. The analyzer section was wired after the multimeter part was working. To lessen the cost of parts the same voltage multipliers were used on both a.c. and d.c. ranges. The rectifier makes it necessary to add an error of about ten per cent to the meter reading.

The meter shunts were all hand made, using a 50 mil factory made pre-



The unit is mounted in a box.

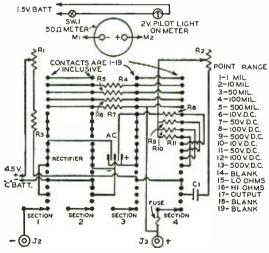
cision shunt as a standard. The advance wire shunts were soldered directly to the switch points to eliminate long leads. The meter is illuminated by a pilot light through a hole drilled in the back of the meter. Aluminum paint inside the meter housing helps reflect the light over the dial.

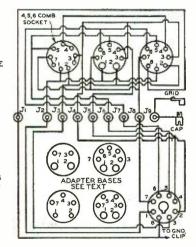
A combination 4-5-6 prong socket was used on the analyzer to eliminate parts. As this socket has a common plate connection, all plate terminals were tied togeter to jack number eight. The common cathode terminals were then connected to jack number four.

The plug is a standard octal base with adapters that are wired to the corresponding terminals as numbered in the diagram. The adapters were made by first soldering the lead wires to the adapter top. Then the wires were pulled down through the base prongs and soldered.

As no engraver was available, a card was made for the switch to avoid confusion among the points. Engraving would add a professional touch. The case was made of plywood, glued and nailed, making a solid box that was sawed in two to form the case and

(Build further on page 60)





MULTIMETER PARTS:

MULTIMETER PARTS:

M—O-1 mil. 50 ohm, Beedc 5-inch fan type meter
4-deck. 19-point switch. Mallory
2 volt pilot lamp and socket. Mallory
5W;—Toggle switch. H. & H.
R;—IM ohmmeter adjustment rheostat. Mallory
R;—100M output adjustment potentiometer.
R;—3.500 ohm, I. R. C. insulated resistor. I. R. C.
R;—50 mil. meter shunt. I. R. C.
R;—100 mil. meter shunt. I. R. C.
R;—10M precision resistor. I. R. C.
R;—500 m precision resis

4½ rolt ohmmeter battery. Burgess 1 pr.—phono needle test prods with 7-foot, heavy-duty leads

ANALYZER PARTS:

NALYZER PARTS:

-combination 4-5-6 socket. Amphenol
-combination 7 large and small socket. Amphenol
-octal socket. Amphenol
-insulated phone tip jack. Mallory
to 10-circuit breaking jacks. Mallory
ft.—9-wire analyzer cable
-combination metal glass grid cap
-octal analyzer plug. Amphenol
-octal adapter tops. Amphenol
-tprong adapter base. Amphenol
-5-prong adapter base. Amphenol
-small 7-prong adapter base. Amphenol
-small 7-prong adapter base. Amphenol
-large 7-prong adapter base. Amphenol




by SAMUEL C. MILBOURNE

Expert Serviceman, Greenwood, Miss.

N this department, we are trying to help you increase your service business by the application of sound business methods and effective modern advertising.

This month we will consider local broadcast stations as a means for increasing radio repair sales.

I am not going to bore you with a fist-full of statistics which prove beyond a shadow of a doubt the effectiveness of radio broadcast advertising. If it were not effective, you wouldn't be in business today. It is a surpris-



A coast-to-coast hook-up is not the only broadcast advertising.

ing fact that though some 40,000 of us make a partial or total living as a direct result of radio advertising, few of us use it in our own business.

Many servicemen are confused as to the cost of time on the air. We read so much about this company spending a million dollars and that company shooting two million dollars for radio time and talent that we get the impression that such an advertising means is far beyond our feeble purses. Yet, spot announcements are available on more than one local station at as low as fifty-cents a throw if taken on contract for a month's time! Certainly this is not expensive advertising.

Of course, you can't walk into NBC, slap four-bits on the counter and demand a coast-to-coast hook-up. But, a wide-awake serviceman can usually find a way effectively to advertise his services by means of the radio, without permanently crippling his bank-account.

First, obtain a station rate-card from each radio station serving the locality you wish to reach. If you were located in New York, you wouldn't put advertising in a Chicago newspaper, so don't bother stations

which serve the wrong locality. If you were located in a small town, one hundred miles from a large city, you would not advertise in the large city's newspaper because only a fraction of its readers live in your locality. Therefore, a small local station serving your own town and immediate vicinity is a better advertising means than a radio station in a large city some distance away.

As you study these station ratecards, have available the advertising rates for a comparative newspaper in your vicinity. Sometimes you will find that one or the other type of advertising will give you more for your money-in such a case, by all means use the better one. However, you must consider the number of people who buy the newspaper as compared to the number of people who listen to the radio station. If you can't get what you feel is accurate information about radio listener's habits in your locality, make a small survey yourself. Remember, a few hours spent in getting the facts may save you money which can be spent to better advan-

Pick 50 houses in different sections of your community and ask the lady:

- (1) If she takes the local paper
- (2) If she has a radio receiver

_		
LI:	STNER SURVEY BY JOHN DOE RADIO SERVICE CO.	1A
ŧ	DO YOU TAKE THE LOCAL PAPER ?	
2	DO YOU HAVE A RADIO RECEIVER?	
3	HOW MANY HOURS A DAY IS IT IN USE ?	Г
4A	DOES YOUR FAMILY LISTEN TO THE LOCAL STATION ?	Г
4 B	AT WHAT PERIODS DURING THE DAY ?	Г
5	IS YOUR RADIO OPERATING CORRECTLY ?	Г

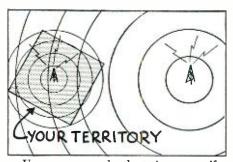
A listener survey will help decide the station and the hour to use.

- (3) How many hours a day it is in
- (4) If her family listens to the local station and at what periods of the day
- (5) Whether her radio is operating correctly.

Question No. 5 is purely a feeler question for new repair business. So long as you are spending the time on this survey, you may be pleasantly surprised with a few radio repair jobs that will pay for your time and effort.

Tabulate the results from replies to each of the first four questions and then compare them with the station rate-card and newspaper rates. The proper interpretation of these replies, plus common-sense will steer you past the rocks of wasted ad dollars.

Let us assume that you have found it worth taking a shot at radio advertising. The next step is to determine the *time* during the broadcast day that you want your announcement broadcast. Often you are limited by the time the radio station has available. Also, because listener's habits are such that they are more likely to listen to a particular station at certain times of the day more than other times, that time is more valuable and may bring



Use your own local station even if it's small; support your own township.

a premium rate. On larger stations (those connected to the networks), evening time is more expensive than morning or afternoon time, the cheapest time usually being early ayem.

Local stations not tied-in with the networks are less likely to be effective after 6 P.M. as most listeners prefer the better programs served by larger stations during the evening hours.

People are most likely to listen to the smaller stations during:

- (1) News periods
- (2) Local events programs such as local football, baseball, or other games, parades, etc.
- (3) Civic programs such as banquets, the greeting of visiting delegations, programs by local organizations such as the Rotary, Kiwanis, Chamber of Commerce, etc.
- (4) When local talent of interest to the community is used.

I might also add that certain music periods such as "Jitter-Bug" time or "Recorded Classics" have their faithful following as well as even the "Mountain Music" folks and those who pine to be "Buried on the Lone Pray-

Thus, you can get added listeners to

your advertisement if you are able to place it immediately preceding or following a popular program.

Another point to be considered is what is going on over *rival* radio stations during the times open for your advertisement. Radio listeners are a



You will find that local broadcasting advertising hits the spot.

fickle group. 70% may be listening to the finish of a favorite program on Radio Station A. This is then immediately followed by your spot announcement. In the meantime, if a particularly good program is then available on Radio Station B, a wholesale dial-twisting will result, leaving the announcer at Station A smack in the middle of your "plug." When this happens, you have lost the effectiveness of your advertising and it is exactly the same as printing 1000 handbills and throwing 750 away.

You can now see that choosing the *correct time* for your spot announcements is most important and will contribute greatly to its success or failure.

Next, how long should your announcement be? On this will depend the price asked by the radio station, or, putting it another way, the price you can afford to pay for this advertising will determine the length of the announcement.

Most radio stations have rates for:

- (1) 50-word spot commercials
- (2) 100-word spot commercials
- (3) 1-minute spot commercials
- (4) 5, 15, 30, 45 and 60-minute periods.

For most radio servicemen, the 50 or 100-word spot announcement will suffice. Other types are a little rich for the blood and mighty hard on the pocket-book.

Remember, seven short announcements are better than one long one for the same money. Hit 'em often and regularly! As seven days make one week, seven short commercials have the same effect on the customer's sales resistance.

Now that you have decided what station to use, the period during the day, and the length and frequency of your announcements, the next thing to decide is *what to say*.

There are five important points you must get over to each listener. These are:

- (1) Your name. (John Doe Radio Service)
- (2) Your business. (Radio repairs)
- (3) Your location. (1234 5th Avenue)
- (4) Your telephone number. (Main 9876)
- (5) What you offer. (Expert, prompt

and reasonable radio service.)
Also, you must start your announcement with a sentence or phrase which creates interest such as:

- (1) "Are you getting full enjoyment from your radio?"
- (2) "If your radio is noisy, weak or distorted—"
- (3) "Does your radio sound as good as new? If not—"

Here are two examples of sample announcements which you can change to fit your particular needs.


ANNOUNCER—Are you getting full enjoyment from your radio? Is it noisy, weak or distorted sounding? If so, phone Main 9-8-7-6 right now and John Doe's Radio Service of 1-2-3-4 5th Avenue will send an expert serviceman to your home. Our radio repair service is prompt, efficient and reasonable. An estimate is always given. Phone John Doe's Radio Service, Main 9-8-7-6 today!

ANNOUNCER-The use of your ra-



Be sure and state your name, your business, your location, your telephone number and what you offer. Customers must know where and what.

dio is the most inexpensive way to spend your entertainment dollar. Don't be satisfied with half-way radio enjoyment caused by faulty tubes or a noisy, weak or distorted receiver. Call John Doe's Radio Service, Main 9-8-7-6 today for a free estimate of your radio troubles. We guarantee our work. We offer prompt and efficient radio



DON'T! . ." and the gimmick located right here. Can I sell you an iron?"

repairing at a reasonable price. Remember John Doe's Radio Service, 1-2-3-4 5th Avenue, telephone Main 9-8-7-6.

The use of sound effects or dialogue heightens the effect if sufficient time is available. A possible script follows:

ANNOUNCER—Let us listen-in on a telephone conversation between Mrs. Smith and her radio serviceman, John Doe: (Sound effect of telephone ring-

ing and phone being lifted from cradle.)

MRS. SMITH—Hello.

JOHN DOE — Good morning, Mrs. Smith. This is the John Doe Radio



Always change your "plug" for each broadcast so as to stay interesting.

Service. How is that radio of yours playing that we repaired last week?

MRS. SMITH—Mr. Doe, I'm really thrilled at how well I can get my favorite radio programs. It sounds like a new radio since you repaired it. No more distorted or noisy, crackling sounds that used to spoil my set.

JOHN DOE—That's fine, Mrs. Smith. We follow-up this way with all our customers to make sure that their radios are operating correctly and that we have given satisfaction.

MRS. SMITH—Indeed you have, Mr. Doe. And by the way, Mrs. Blanks and Mrs. White were visiting me this morning and they want you to give them an estimate to fix their radios as well as you repaired mine. I was glad to recommend you.

JOHN DOE—Thank you, Mrs. Smith. I'll call them right away. Satisfied customers are our best advertisement!

ANNOUNCER—Yes, sir! The news is spreading from one satisfied customer to another. John Doe Radio Service repairs radios quickly, efficiently and at a reasonable charge. Phone Main 9-8-7-6 or visit the John Doe Radio Service shop at 1-2-3-4 5th Avenue TODAY.

With the above examples and the help of the local radio station's script writer, any serviceman can whip together a number of good radio commercials. Remember that you should never use the same "plug" twice. Always vary your commercials because listeners expect new material even in spot advertising.

Now, we might well consider several ways to pay for these broadcasts without putting out all the necessary "Government Lettuce."

First, don't take the station's rate-card too literally. This is their "asking" price and if you do not think it is a fair price for the services, you have a right to make them a counter-offer. Understand, I do not advocate "chiseling," but it has been known to happen that a rate-card has been cut or ribbons when radio advertisers become scarce. Determine what you feel the service is worth to you and try to obtain it for that price.

Some radio servicemen help around the station with repairs or spell the announcer or engineer (if the serviceman has a broadcast ticket). Others

(Ring it further on page 57)

TECHNICAL BOOK & BULLETIN REVIEW

TELEVISION and SHORT-WAVE HANDBOOK, written by F. J. Camm, and published by Fortuny's, New York City, contains 271 pages and 130 illustrations. This book has been written for the radio newcomer or student and is the fourth edition which has been completely revised to include many new chapters on television and receivers. This book does not only deal with television proper, but the many secondary applications of television prin-It includes the list of terms ciples. agreed by the television committee of the Radio Manufacturers Association. All of the information relating to disc receivers has been deleted, for lowdefinition television has ceased to ex-Now that regular transmissions of at least two hours a day are taking place, and in view of the great developments likely to ensue in connection with the erection of other television transmitters throughout the country, it is necessary for every listener to become acquainted with the elementary principles of television transmission and reception. The book is priced at \$2.50.

One of the most colorful books ever published about radio has been written by Lowell Thomas, himself one of the best known figures in radio, and illustrated by Anton Bruehl, internationally famous photographer. Entitled "Magic Dials," the book tells and depicts a spectacularly different story of the history of radio and television.

Designed to appeal to young and old alike, "Magic Dials" includes 62 full-page photos, including 16 in natural colors, in its 144 pages. The text begins with Marconi's first wireless message in 1896, traces the development of radio and television up to the present day. Thomas takes the reader behind the scenes into the factory, the broadcasting control booth and the television studio, while Mr. Bruehl's brilliant photography paints each scene for the reader.

Many of the photographs were taken in the RCA Manufacturing Company's radio and television factory at Camden, in its tube manufacturing plant at Harrison, N. J., and in the Radio City studios of the National Broadcasting Company. Development of a number of phases of both the radio and television arts is shown in pictures taken at the RCA Victor research laboratories. "Magic Dials" is published by the

"Magic Dials" is published by the Polygraphic Company of America, Inc., located at 310 East 45th Street, New York. A hard paper cover edition is available at a dollar, direct from the Polygraphic Company. A two dollar, cloth-bound edition is obtainable at bookstores.

PICK-UPS, published by Western Electric Co., 195 Broadway, New York, is a periodical devoted to the development in sound transmission. The July issue has an interesting article giving a description of Ameri(Further review on page 58)



FTER reading through a maze of committee reports, agreements, whereases and wherefores contained in the publications recently issued by the CTU-Mardiv and the ACA-Mardiv, formerly known as the ARTA, we stopped wondering why so many of their members are so ill informed of their activities and negotiations. Their dryness is not conducive to avid absorption by the average radiop who doesn't aspire to any executive position. Whyinell don't they hire someone with a sense of humor to edit their resports and bring tears of hilarious laughter to otherwise dull statements? We are sure that if this were done the long-faced, worried expressions of radiops on the beach would disappear. Oh, Lord, save our sense of humor, for with it we save ourselves from ridicule. Even a state department, finding that its lengthy reports were not being read, petitioned a publicity man to rewrite and revise them. Now they are thinking of selling them to pay for the upkeep of the department. So it is. Life is too short for the average radiop to separate the wheat from the chaff to make a decision.

T seems that shipowners are leaning on the much discussed Neutrality Law for their seeming indifference to negotiate with ARTA for contractual agreements. Furthermore, the shipowners do not like the war bonus demands of the unions and are using the neutrality debate as a screen. So it looks like the sixty-day extension agreement, which can be terminated by either the union or the shipowners, will remain in force until something final breaks in Congress. Therefore, old contracts will be in force until future negotiations make them better or worse. Incidentally, the shipowners have raised their rates from 20% to 50% whenever their ships must go through waters considered to be dangerous, but they are forgetting to make provision for the men who sail these ships by providing war risk insurance. In other words, a mine-bomb to the ship's hide is of greater importance than the men's hides.

THE ARRL has advised all Hamops not to discuss the war news while shooting the breeze. The Hamops may think this ruling entirely too drastic, but the ARRL means business and is continually checking the various freq bands. First, there is the possibility of spies using the shortwaves to pass information to their friends without even using codes. Furthermore, hamops opinions flying about loosely and haphazardly might give foreign observers an insight into American war opinions. So the ARRL'S ruling is not to be taken lightly and should be observed to the letter.

W PREBLE, who just recently returned to these shores from faroff Alaska where he operated the 'phone equipment for the Red Salmon Canning Company, tells us that although the apparatus was of the best, there was quite a bit of trouble continually cropping up. Condensers blowing up and by-pass condensers burning out caused brother Preble no end of grief. This should deter a lot of lake shippers and coastwise vessels from installing the same type of equipment, or else to legislate for the final climination of radiops. This latter kind of thought' would be knocked into a cocked hat if ships' crews would flatly refuse to sail unless a licensed radiop were aboard to take care of the 'phone apparatus. Progress cannot be stopped—phone equipment will be installed more and more—but a licensed radiop must

accompany and wet-nurse said equipment if all is to be for the Safety of Life at Sea.

NCIDENTALLY, we learned from Brother Preble of a new wrinkle in this radiop husiness which is the extra job of tally-man. This means counting the fish as they are thrown aboard. We always thought fish were counted by weight, but this is one more thing we have learned. It looks like the radio schools ought to add to their curriculum the subject of fishing and tallying. One can never tell what new duties will be thrust upon the unwary radiop.

ROTHER CJ Bolvin sends us this wire quote . . . what youse guys doing—trying to outguess me? Questionnaire comes out last month—I suggest some dope on new commercial rigs (operating, constants, performance, etc.) and by golly next issue I get has full dope on a new airport rig. . . . Hi! Let's have lots more of same—most of us need it. We get off in the woods somewhere with a jaloppy converted spark and mebbe don't see anything else for four or five years . . . then have to go look for a new job and find ourselves bogged down with a lot of buttons, dial tuning, etc. that we dunno anything about. Left KMIJ (Seven Seas) last fall. Went and got a BC ticket, learned a lil morse, and ended up riding this floating carbarn around Lake Mich as pursur/opr. Wuz to be relief op but been wkg so steady since April that I can't even be sure of getting off long cnuf to sign articles with the YL next month. Railroad biz better . . . 73 . . . unquote. Tnx CJ and good luck if the YL signs articles, but take a word of advice from an old domesticated side-winder. "Let her be the Navigator but never the Skipper. No, never."

ROTHER Don Hekking, he who was on the "sought" list some time ago, is advising all and sundry that he's now holding down WAD for the Lorain County Radiotelephone Corp. He's still working his 20 meter phone job and ew on 80, 40 and 10 mtrs with his old call ltrs W8OZT, just in case youse guys and YLs want to know.

URING the recent convention of the CTU-Mardiv at Chicago, President Rathborne of the ACA-ARTA addressed a letter to it in which he pleaded for unity between the two organizations. According to CTU, the letter's contents were not even discussed by the assembled delegates, but were flatly turned down. CTU stated that unity could not be discussed until and unless certain high executives in the ACA organization were summarily removed from office. The matter stands thusly with the radiop movement still progressing—but slowly. We have always said that there can be only one voice for radiops and our glass-gazing proclivitics believe that it won't be long before such will come to pass.

ATT MURRAY, W60JL (Old John Law, now that he's the nursemaid for a bunch of police phone equipment of the Los Angeles Police Department) went to work recently when a terrific storm which fell across the phone cables broke the power lines, putting the whole works out of business. For almost 24 hours the City of Los Angeles was completely without communications but the City Hall had to have its ear to the ground. So Murray, Russel Camp and Supervisor John McGarry installed an ultra hi-freq xmtr-recyr in the City Hall and (More QRD? on page 59)

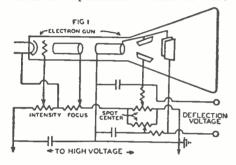
THE HOW & WHY OF THE OSCILLOSCOPE

by EDWARDS LOVICK, Jr.

Falls City, Nebraska

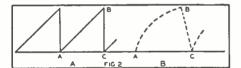
The 'Scope is one of the most useful pieces of equipment yet devised—providing you can both use it and interpret its tracings.

IIE cathode ray oscilloscope should be considered and used as a special type voltmeter. Beside the usual voltmeter function of indicating amplitude, the cathode ray oscilloscope is unique in that it also describes a potential in terms of wave

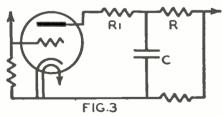


form. phase and frequency.

Cathode ray tubes, the heart of any oscilloscope, are basically all alike. All contain an electron source and an electron gun and all have provision for beam deflection. Fig. 1 illustrates the parts and operation of a typical cathode ray tube. A sturdy heater type cathode supplies electrons, the number regulated by the control grid,



which are attracted by the accelerating electrode. In the smaller tubes the accelerating and focusing functions are combined in one cylindrical electrode. Because this open cylinder presents minimum surface which can be hit by electrons, most of them overshoot and are attracted further by the high voltage electrode which is also cylindrical and also allows electrons (by now traveling at tremendous



speed) to overshoot and pass on through the deflecting system to the fluorescent screen.

Ordinarily the smaller cathode ray tubes employ electrostatic deflecting systems, small metal plates which can

be made to assume various potentials and, therefore, attract or repel the electrons comprising the beam, thereby causing the beam to shift. Larger tubes (in the 3" to 9" or larger sizes) may utilize electrostatic, electromagnetic or combinations of these sys-

tems. Design of electromagnets for the electromagnetic system is quite critical and hence is not used unless good isolation of the high voltage system must be obtained. Therefore, electrostatic deflection is much more common.

Because the 3" and the 1" tubes seem to be the most popular sizes design data will be presented for these tubes. The RCA 906, a 3" tube designed to operate from a 1000 volt d.c. supply, may be used at lower voltages with some increase in sensitivity but a loss in brilliancy. Similarly, the 913 may be operated at reduced voltage with the same results.

Ordinarily the voltage applied to the focusing electrode is about one fifth of the total voltage supplied to

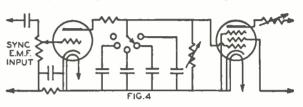
the high voltage electrode. This is true of large and small tubes. Bias for the control grid sufficient to cut off the plate current should be available. Spot centering can be readily accomplished by application of d.c. to the free deflection plates. Fig. 1 will make the method clear. Size and brilliancy of the spot can be controlled by reg-

ulating the focusing electrode's voltage and/or the grid bias. The control grid bias determines the spot brilliancy while the focusing electrode voltage determines the spot size. The table contains essential data, other characteristics can be found in the tube manuals.

The RCA 913 is unusual in that it is the only tube at present that is enclosed in a metal envelope. Two deflection plates, one of each set, are connected internally to the high voltage electrode which is in turn connected to the metal envelope. This feature alone makes grounding the positive side of the high voltage (the common practice) desirable. Other factors leading to such a connection are decrease of the danger from the high voltage

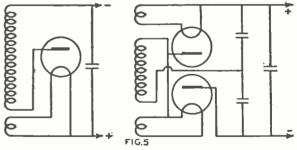
through the deflecting circuits (sometimes used without amplifiers) and elimination of voltages built up on the deflection plates by electrostatic induction.

In order that an incoming signal may be seen it must be spread across



the fluorescent screen. Such is the function of a "sweep" voltage. Several types of sweep voltages must be available so that full versatility of application may be realized. Most important, perhaps, is the "linear" sweep voltage which is simply a voltage of "saw-tooth" wave form. See Fig. 2. During the portion A B, the beam is shifted horizontally across the screen and during the portion B C, the beam is returned to the original starting point.

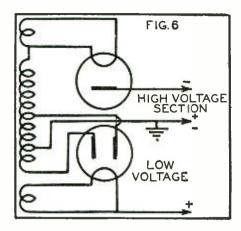
Fig. 3 illustrates the circuit used to



generate the linear sweep voltage. When plate voltage is applied to the tube (commonly the gas filled triode 885) through resistor R, condenser C is charged, also through resistor R, and the voltage across it rises. At a certain critical voltage the gas in the tube ionizes and the grid loses control over the plate current flow. Not until the plate voltage is reduced below the ignition point of the gas can the grid regain its control, which ordinarily amounts to plate current cut off. The ratio of the plate voltage to the grid voltage at which ionization occurs is the control ratio which is usually about 10 to 1. While plate current flows the plate resistance of the tube is very low and the condenser C discharges through it. Thus a cycle of

the sweep voltage is completed. Resistor R 1 serves to limit the plate current to a safe value for the tube (.5 ma. for the 885).

If the charging rate of condenser C



is too great (C too large or R too small) the plate voltage may rise to a value sufficient to cause a new surge of plate current before the tube has had time to deionize. This new surge would be a higher frequency oscillation which would cause a shift of the beam starting point. Properly designed sweep circuits must, therefore, have condensers of such size that result of too large a condenser, nor unstable operation, the result of too small a condenser, will occur.

Although the sweep circuit just described will give good results the wave form developed is not that shown in Fig. 2, but is curved upward in the portion A B (the charging current is not constant but is greater in the middle of the charging cycle than at either end.) Such a condition causes the beam to be swung across the screen unevenly, its travel being more rapid in the center of the screen than at either side of the screen. Flattened and distorted images result from this defect.

Since the cause for the distorted sweep wave is the non-uniformity of the condenser charging current a compensating circuit designed to correct this fault is employed. A so called "constant current" device is used, a pentode being most satisfactory because it allows a sweep voltage of good wave form amounting to about 80% of the plate voltage to be generated. The tube, used in series with the 885 tube and condenser C, is operated in the region of the lower bend in its plate voltage-plate current The decreasing rate of plate curve. current increase is matched to the period of increasing rate of charging of the condenser so that very nearly constant current flows to the condenser, resulting in a uniform rise of plate voltage on the 885 and a generated sweep voltage of good wave form.

Synchronization of the timing sweep and the incoming signal to hold the image steady on the screen can be readily done by introducing some of the incoming signal into the control grid of the 885 tube. Usually a volt or less will produce a steady image. Larger sync. voltages than necessary to just steady the pattern will cause

distortion of the sweep voltage and possibly unstable operation.

Cathode r a y t u b e s used without amplifiers may have a deflection sensitivity of perhaps .3 mm/volt to .5 mm/volt or even less (the 913 has .10 to .20 mm/volt sensitivity). Obviously a large voltage would be

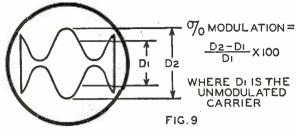
required to obtain useful deflection and often this is impossible unless amplifiers are used. Such tubes as the 57,6J7 and 6C6 used in resistance-capacity coupled circuits provide gains of 50 or more with good frequency response and small distortion. Short leads, sufficient filtering and shielding are all necessary for that smoothness of operation that is so desirable.

Power supply for the entire instrument should be incorporated into the unit for the maximum dependability and ease of operation. High voltage may be obtained by means of half wave rectification of a high voltage a.c. or by means of a voltage doubler circuit. Both systems have advantages and disadvantages which must be weighed against each other. High voltage rectifiers cost more than low voltage tubes while the half wave circuit is less complex and only one filament power source is necessary. On the other hand the voltage doubler system offers cheap rectifier tubes and full wave rectification with its smaller filter requirements. Fig. 5 indicates both systems. Low voltage requirements for the sweep generator and ampliflers can be easily met by use of a conventional circuit, by use of the high voltage source, or by combining the two as depicted in Fig. 6.

Certain construction hints not often mentioned can be used to advantage

by the home constructor. An iron case which is completely demagnetized (by heating, jarring or exposure to a strong a.c. field) should be used to shield the oscilloscope from stray fields which might influence the beam deflection. Both ends of the cathode ray tube should be firmly supported to minimize the danger of vibration damage and axis shift. Provision should be made to rotate the cathode ray tube so that the horizontal and vertical axles can be made horizontal and vertical. Safety glass over the tube screen represents an economy from the standpoint of tube replacement costs; and protection from high

voltage circuits in event of accidental breakage. If the vertical and horizontal amplifiers are mounted horizontally exceptionally short leads to the controls can be had and the





chassis can be used as part of the shielding.

Once one has mastered the theory and practice attendant to the operation of an oscilloscope many uses become apparent. And the mastery of the oscilloscope is easy.

Peak voltages and currents can be measured easily after the instrument has been calibrated with the aid of accurately known voltages or other instruments. If the instruments used give r. m. s. values multiply the reading by 1.4 to obtain the peak value (sine wave assumed). After voltage calibration has been effected current calibration can be obtained by measuring the voltage drop produced by the unknown current across a known resistance and using Ohm's law to find the current. Alternating currents and voltages will produce a line (no sweep being used) while d.c. will merely cause the spot to shift from the resting position to some other spot and remain steady. Combinations of the two will cause an apparent shift of (Continued on page 52)

MISTUNED FLAT
TOPPED CURVE

A.C.


PERFECTLY

TUNED

WELL TUNED

FLAT TOPPED CURVE

FLAT TOPPED CURVE



The Cross-Hauler is mounted in a cabinet with a handle so that it may be carried easily around for QRR work.

The Radio News CROSSHAULER

by RAYMOND P. ADAMS
Hollywood, California

This is the ideal rig for short distance transmissions. It should be used to alleviate the QRM on the u.h.f. bands.

OT every amateur has had occasion to construct a portable-emergency transmitter suitable for strictly cross-town or limited range QSO's, or to use such equipment in irregular operating conditions encountered in field and emergency applications. Perhaps I should begin this writing with a brief discussion of the design and service considerations involved.

In the first place, it is logical to assume that the type of 'phone I have in mind will not be used as the main station transmitter except by the amateur newcomer for whom it might work out as a very practical low-power job. It will, rather, supplement the regular rig so as to afford the operator a means of effecting restricted or local area contact with fellow hams when power lines fail, when portable operation is desirable, or when apparatus for dependable communication must be set up without delay in temporary camps.

Therefore, the 'phone for the average user must suggest low first (construction) cost, operating economy, immediate application under either a.c. line or storage battery powering

Note the mounting of the tube, coils.

(whichever circumstances permit or make imperative), portability—which involves small physical size within limits prescribed by proper parts layout conducive to maximum operating efficiency, and, rigid physical construction. That last is something which must be considered when one remembers that the instrument may be subject to considerable rough handling.

Completeness is essential. While the powering devices may be separate units, it doesn't seem sensible to end the story so far as the main piece of apparatus goes with the L and C components in the final's plate circuit. The antenna coil and tapping switch, if any, and the antenna tuning condenser should logically be installed within the cabinet proper—along with any antenna power indicator (pilot light, neon bulb, h.w. ammeter or whatever it may be) desired or required.

Power output must be sufficient to guarantee full area-coverage regardless of time or of atmospheric and field conditions; but it should not be greater than is actually necessarynot because reserve power isn't a good thing to have on hand for occasional tapping, but because such power generally involves the use of the larger, costly tubes, considerable limitation upon a desirable compactness, and voltage and current demands well beyond the supply-capacity of the typical vibrapack or dynamotor powering device found in present amateur application.


Experience has frankly indicated that a 'phone transmitter (low power emergency portable) operating at maximum possible efficiency and at a plate voltage of from 250 to 300 and with a plate drain not exceeding 100 ma., will produce ample output when the input to the final amplifier is approximately 12 watts—providing, of course, that the equipment is not called upon to make contact with stations beyond emergency or cross-town or comparable limited-area range.

Of course we all know what a low

powered rig will do at times; many miracle miles may be covered. But normal, functional operation suggests simply sure-fire, day-and-night, all-weather transmission to points within average large metropolitan city limits, and that sort of operation is all that we're really interested in here.

The carrier must be modulated, of course—and plate modulated if possible. Grid modulation may be quite all right for certain higher powered rigs, but in the low power affair it would put efficiency in considerable question as any amateur knows. After all, anyway, 6 watts of audio power (really much less than six, for that matter, with complex speech waveforms) for the 100% modulation of 12 watts input to the final isn't a terrible lot of a.f. "soup." Any well designed receiver-type audio layout will provide it with no trouble whatsoever.

Lastly, we have the question of the proper operating band; and we think that 160 becomes the most logical, as it calls for relatively simple design, involves the use of no costly u.h.f. transmitter components, provides for maximum r.f. output with a given gen-



The front panel opened up.

eral layout, and suggests both ease of adjustment and ease of antenna connection.

General Design

The *Cross Hauler*, so-called, does a pretty good job as a mobile-portable-emergency rig. In general, physical and electrical design meets these suggested requirements very well.

R.f. input to the final averages around 12 watts, 100% modulated by an a.f. system which might—I will agree— be simplified but which is quite in line with functional operation, mike output, required gain, output level, and power supply limitations all considered. A single 6C5 in a surefire Pierce oscillator circuit provides plenty of excitation for the 6V6G final in the r.f. circuit and simplifies tuning considerably.

All components except the 100ma. Vibrapack and the alternate a.c. power supply are installed within the cabinet proper. A heavy, sturdy steel box with removable front and rear panels and built to stand up and protect the works whatever the jolt, knock, stress, strain, and general manhandling to which it is subjected is used. The necessary controls — merely four — are mounted on the front cover: amplifier plate tuning condenser dial; antenna series condenser dial; antenna loading inductance tapping switch knob; and the knob for the a.f. gain control.

I like the idea of a crystal mike for use with a portable assembly. It's a diaphram unit, swivel-mounted on an *Amphenol* shielded plug which fits directly into a matching receptacle on the cabinet panel. Output is — 70 d.b., and as it features an approximately 200-cycle cut-off and a rising frequency characteristic, a somewhat higher audio level may be maintained than would be the case were the response really wide range. Boominess in the transmission is excluded, by the way, and speech is clear-cut and sharp.

Other front-panel components are: the tuning indicator (a small flashlight lamp), and the transmitter-on pilot. The receptacle for the power cable plug and the jack for r.f. amplifier cathode current reading are on the back cover or panel. Antenna and ground posts are positioned on the cabinet top.

The chassis is installed vertically, forward components (a.f. transformers, metal tubes, tuning condensers) positioned as shown. Modulation and driver transformers, note, are at the top-tank and antenna tuning condensers above and supported by them. Both transformers, by the way, are high quality, shielded affairs—and not the open midgets usually found in compact, portable assemblies; and though they cost a little more and take up slightly more room they stand recommended for reasons patent enough to require no mention here.

As we have said, the 6C5 Pierce oscillator provides plenty of excitation for the Class C final. It requires no tuned circuit and is ideal for use in a 160-meter porto-emergency job, due

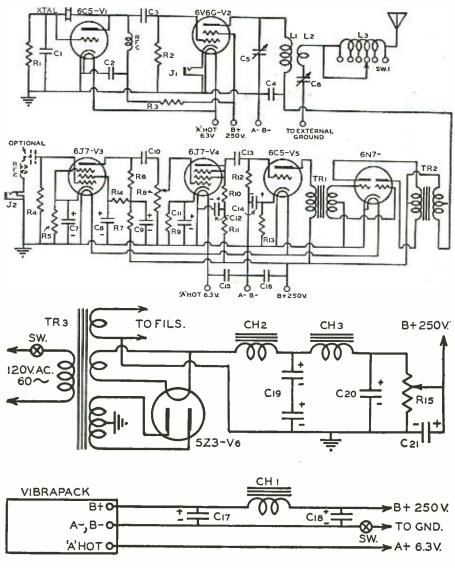
both to the simplification of transmitter tuning which it effects and to its operating dependability.

The circuit is quite conventional except that a shielded choke of 10 m.h. inductance and particularly effective at frequencies within the 160-meter band replaces the usual resistor in the 6C5 plate circuit. R3 drops the voltage down to a safe value. This is a fixed 5-watt resistor with adjustable tap so that it's value may be increased or decreased to effectively decrease or increase final amplifier grid excitation

Similarly, the 6V6G layout is more

or less conventional. The tube is used as a straight un-neutralized screengrid amplifier, operating with 250 volts of plate-screen supply, and drawing approximately 50 ma. under normal transmitting conditions. A standard receiver-type coil and a 350 mmfd max. tank condenser tune the plate circuit—slightly more than half the capacity being required to effect resonance at the high frequency end of the 160-meter band.

The a.f. circuit as shown is a fourstage affair—6J7 screen grid input, 6J7 triode voltage amplifier, 6C5 driv-(Pse QSY to page 47)




C1--.0001 mf. mica Aerovox
C2--.01 mf. mica Aerovox
C3--.0001 mf. mica Aerovox
C3--.0001 mf. mica Aerovox
C4--.002 mf. mica Aerovox
C5-.0002 mf. mica Aerovox
C5-.000 mf. Mica Aerovox
C5-.000 mf. Planmarlund MTC-350C
C5-.10 mf. 25 v. electro. Aerovox PR25
C6--4mf. 450 v. electro. Aerovox PR2
C1--4mf. 450 v. electro. Aerovox PR3
C1--4mf. 450 v. electro. Aerovox PR5
C1--4mf. 450 v. Aerovox PR5
C1--5 mf. Aerovox 1467
C1--5 mf. Aerovox PR5
C1--5 mf. Aerovox PR5
C1--5 mf. Aerovox PR5
C1--7 mf. Aerovox PR5
C1--8 mf. 450 v. Aerovox PR5
Ampheno
C1--9 m

R_S—3000 ohms 1 w. Continental
R_S—250,000 ohms 1 w. Continental
R_S—50,000 ohms, 1 w. Continental
R_S—50,000 ohms, 1 w. Continental
R_S—30,000 ohms, 1 w. Continental
R₁₀—50,000 ohms, 1 w. Continental
R₁₁—20,000 ohms, 1 w. Continental
R₁₂—250,000 ohms, 1 w. Continental
R₁₃—2,000 ohms, 1 w. Continental
R₁₄—1 negohm, 1 w. Continental
R₁₅—30,000 ohms, 50 w. adj. Tru-volt
Xtal.—Bliley LD-2 mounted
CH₁—20 hy. 75 ma. filter choke Kenyon
CH₂—input choke Kenyon T-515
CH₃—Filter choke. Kenyon T-154
TR₃—Plate & fil. trans. Kenyon T-212
Vibrapack—Mallory—VP-552
Amphenol sockets and connectors
Yakley pilots and jacks
L₁—Hammarlund No. 43 coil
L₂—See text
L₃—Hammarlund No. 43 coil. "tap every 6 turns"
Continental

HAT about sponsored telecasts? That's a question men in the industry have constantly avoided answering because it represents a sensitive phase of the new art's development.

It's not a sensitive topic, though, because they wish it to be. Rather, it's because they hesitate to be so bold as to assert themselves on commercial programs before the *FCC* has done something officially about removing television from the experimental classification it is now hampered by.

Telecasters, like manufacturers, make no bones about the fact that television will eventually have to be supported by advertising fees just as radio broadcasting has been for almost since its inception.



Something a little different in receivers, the RCA "Flask" televisor.

One of the chief obstacles in television's progress is the lack of funds to carry on extensive program schedules which, regardless of caliber, are experimental in the eyes of the FCC and therefore can't produce any revenue. Why not have commercial programs right now?

right now?

True, sponsors won't be too eager to spend sums anywhere near what they are spending on sound broadcasts. The very small number of television sets in use gives video advertising a very small circulation, indeed. But it's distinctly a class circulation and, with sponsors paying at least part of the cost of program production, the presentations could be made consist-



by SAMUEL KAUFMAN

ently better and would in themselves be instrumental in selling receivers and increasing the potential audience. We've heard it said that some financial aid from the Company that

We've heard it said that some financial aid from the Government would be welcomed by television interests. After all telecasters are not philanthropists and, even though they're building program services that will probably bring substantial profits in the future, it can't be expected that they can provide free programs for an indefinite period. And that, perhaps, is the chief reason experimental stations outside of the New York area are not any too eager to rush into regularly-scheduled programs. Once they start such a service, it's difficult to stop without injuring the good-will they originally set out to obtain.

The New York set up is not a typical one because the first regularly-scheduled video service launched last spring by NBC also assists the network's parent firm—the Radio Corporation of America—in selling television receivers. So, to an extent, NBC is helping its parent if not itself. But, at the very same time, W2XBS is of equal value to other makers of video equipment who bear no part of the television program expense.

Telecasts of football games were quite common this fall from NBC.

In England, television programs reached a very high level through a Government appropriation. But, of course, the money actually comes from the license fees paid by listeners. Television, like radio, is tax-free in this country and permits for competitive privately-operated services. Hence, television should be given the identical opportunity of being self-supporting.


Granting television stations to be commercial right at the start won't be doing things prematurely. Unlike other brand new industries, television has grown up considerably in the laboratory before it was let loose publicly. It certainly has lots to learn and there's plenty of room for improve-

ment—in both equipment and programs. But there's still no reason to shelf the idea of sponsored programs which would actually help bringing on sooner the desired gains in the industry.

THE suspension of television program service in London has brought about quite a few problems to the trade and public alike.

The average Britisher is a very patriotic fellow, indeed, and, judging by the high standard of character the Video Reporter observed in Englishmen he met here and abroad, the elimination of television programs should be a very easy thing for them to accept in time of war. And we believe this holds true in the majority of cases despite the fact that each home television receiver represents a fairly substantial investment on which no entertainment return can be expected until telecasting once again resumes from Alexandra Palace.


Video sets purchased on the installment plan, though, have brought up the problem of whether purchasers must continue payments when the receivers are no longer serviceable. But inasmuch as the fault for the ab-





The airliner telecast from the ground was received in the plane.

sence of programs lies beyond the jurisdiction of the manufacturers and dealers, it seems that the purchasers (Please turn to page 49)



No, Pal, it is NOT a broadcast station. This is W6ITH himself. Small place, eh? Hi!



CT3AD sports this cozy corner ham shack from which he works the DX.

CHATTER HAM

A permanent record of hamdom from coast-to-coast compiled by hams. The largest single ham-gossip column in the country.

FOOL THERE WAS . . . In one of our larger cities there was a serviceman who pined away to advertise on the radio. He did not have the money. Sooooo he built himself one of those home recorders which we all know about. You know, the type that features an oscillator and you tune in the record on your radio receiver around 1200 KC. Only this serviceman fixed it so that he tuned in his phonorecorder around 650 KC. Added power to it, too. Got himself a mike, also. Then went to town. "Buy your P.A. from me," or "How's your radio working tonight?" he would broadcast. Then he'd sign his name, phone number, and address.

Came the F.C.C. man—came the dawn—came

address.

Came the F.C.C. man—came the dawn—came a fine and a warning—came the day when the serviceman was outta business!

Then, of course, you all know about the ham who was hauled up before the R.I. for being "disneutral" on the airwaves. "You can't say that about me," he squawked, "I'm strictly neutral. I don't care who kills that blankety blankunch over there!" Yah got something. Brother, yah got something there!

AM ALPHABET SOUP sent in by VE3AHS.

A—is for action, we work like the deuce
When we hook our antennae to tall poles of
spruce.
B—is for bottle, a tube big or small,
You should know how they work if you're seeking a call.
C—for C.W. squeaks, dot'n dashes
Mixed up in bad weather with goshawful crashes.
D—for detuning, it happens at times
To the best of receivers in all sorts of climes.
E—for efficiency, just what we lack.
If you don't like our methods, go sit on a tack.
F—is for frequency, low end or high.
If we don't like your signal we'll sure pass you
by.

G—stands for ground in most circuits you see. But it means something else if it's followed by

D!
H—is for Ham, the ozone slayer.
He's always assaulting the heavyside layer.
I—for inductance in all coils of wire.
The stuff that makes Henry a choke under fire.
J—is for juice, an X marks the spot of those who placed hands where the power was "hot."
K—is for Kentucky, where gals are aloof And hams are called pork and are found on the boof.

And hams are called pork and are found on the hoof.

List for letter, and also a word which at times you're sure to have heard.

Mind and for meter, on panels they shine.

I have room for six more on this old rig of mine.

Nie for number, those things convicts wear.

To a serviceman, sets without numbers "ain't' fair.

O—is for "Op" with unreadable fist, Been shot 'steen times, but doggonit, always missed.

P—is for 'phone, the microphone game.

Since cussin' is barred it's really quite tame.

Q—is most used in the Old QRA.

Especially by "booties" who must move every day.

capeciany oy "boodes" who must move every day.

R—is for radio, like in RADIO NEWS.
Which expressed redoubtable, extraordinary, imperturbable views. [Thank—Ed.]

S—is for station, that hay wire shack, That contains the rig in black panel and rack.
T—is for transformer, the heart of the set.
To buy one of you'd sure get in debt.
U—is for Union, which our club represents.
They pass motions in spite of my "2c."
V—is for Canada, when joined with an "E,"
Our rigs are dismantled, at War we do be.
W—is for U.S., who's old Unca San,
The home of the first 'n last transmitting ham.
X. Y. & Z—is for hard language. I fear,
Not fir to impress a "YL's" shell-like ear.
[For Goshsakes!!!!!Ed.]

FROM the Mail-bag:

Thought I would drop you a line or two to let you know that my Dad's yacht, the "California" is now in the south seas on an eighten months' trip around the world, if war conditions do not change their plans.

The call letters of the "California" are WLFK. They contact an amateur in San Francisco, W6BIP, every morning—7 a.m. PCT.

WLFK's frequency at present is 12,452 KC on c.w. as they have not much power on board for phone. At 7:30 a.m. Sunday mornings, W6BIP talks to them by phone, they answer in code.

code.

Thought this would be an interesting bit of news for some c.w. fans and amateurs. Signed—Wm. T. Polkinghorne, Oakland, California.

ACCORDING to Don Hull of Youngstown, Ohio.


Erma W92OY Graver, is one of the consistent YL ops on 20M fone. By the time you will be reading this, she will have changed her OTH.

W8TAD was suddenly QRT with a burnt out appendix, but is back QSO'ing on 160. His signal lacks that something! Must be the appendix!


J50W is being copied over here as late as 8 am. EST.

F8GO had half the 20M fone band calling him to bid him Godspeed when he left the air suddenly a/c war on Oct. 27. GudluckGO!


W2GFH. the "ole" Hillside "Winchell," bangs with the following:
W2KYG, with two kissable young girls, is now using a National FB-7 receiver instead of his Pro-9. Sam's in the market for some bandspread coils because tuning is too touchy with the general coverage coils that he has.
W2HIT missed his antenna tank coil all summer, and just found it in the College Radio Shack this fall. Bob has enough ham operating




This is J8CD, one of the most consistent sigs hrd in these parts.



'Nuther "J." This time its J8CA who pounds in regularly these cold ayems.



G6UX, closed a/c war, will probably have hisself a bigger shack later.



W7HPH who seems to have a tape recorder, has gone over, now, to phone.

what with being chief on at school and keeping his own rig going on week-ends.

W2JSX is nearly finished with his new homegrown superhet. He wonders how the Hankmarland people could have made such a swell job repairing the LF. transformers he sent them. They sure were sad cases. Now they look like new! hi.

W2MHJ is a brand new station on c.w (This correspondent cannot read his notes and thus doesn't know what band or what line-up.)

W2KBS has been getting out fb on 10-meter fone. John's antenna must be doing the work for his low-powered rig.

W2IWY is rebuilding W2JPK's rig. The new line-up will be 61.6—61.6—809 for the exciter, also to be used as a low-powered fone ring. Alden's own rig is still on 20-meter fone.

W2JKH has his 200 watts on 20-meter c.w. at the present time. But wait until the next Sweepstakes or ARRL-QSO Contest and he'll be all over in less time than it takes to say it. Henry was hi man in last year's contest, in Northern Jersey.

W2IYU has recently switched from a new crystal mike to his ol single-button (not 'nuif gain). He hasn't worked too much DX lately on 10-meter fone, but wait til the band opens up wide! W2JBI was last seen with a new Antenna Handbook. Seymour is interested in some sort of a fixed beam for 20-meter fone.

W2GD's thoughts are again turning to ham radio. After about four years off the air. Walt wants to get a small c.w. rig going on ten meters. He was one of the first of the gang to get on ten when the band was first experimented with.

W2AMS said, in a QSO with us, that he likes to come home at night and work his little 750-watt rig. (Oh, yes! before that, he mentioned the three 25,000 watt short-wave xmttrs that he runs for NBC, hi.)

W2AMS said, in a QSO with us, that he likes to come home at night and work his little 750-watt rig. (Oh, yes! before that, he mentioned the three 25,000 watt short-wave xmttrs that he runs for NBC, hi.)

W2AMS has been getting into places where they never heard him before with his new rotary beam. Andy says he hears a lot of new stuff,

W9EMX, the GE X-ray man has a new 3 element close spaced beam on 10 with a beer stein coupling to the tank. Ivar has also incorporated many novel ideas in his new xmtr. W9WOG is on a six weeks' business trip thru the northwest.

W9MZY and W9ZYL were recently rushed to the hospital to have the sawbones remove a turn from their final tank coils. The MD's said something about an appendix.

W91MB thinks he might be on 30 meters since be broke about one-fourth of his 40 meter goels.

W91MB thinks he might be on 30 meters since he broke about one-fourth of his 40 meter rock off.

W9CEY is increasing power. From 3 watts to

W9CEY is increasing power.

26 waits.

W9J00 is on 20 meters, and has a xtal that has seven frequencies, but has no way of controlling it.

W9NCJ is rebuilding. The new ether buster will be 47-10-10.

W9WDY out Argo way, has left 40 meters for "one sissie,"

WiWDY out Argo way, has left 40 meters for "one sissie,"
WiNTW is heard on 2½ meters and W9AFF and W9CLH are heard regularly on the South Side of Chicago on 5 meters.
W9LUS and W9MFL recently center-aisled-it.
W9MUZ reports 1500 contacts on 10 and 40 meters the last 12 months.
W9VSX has received photographic proof of who rewired the Packard, at the Hamfesters Picnic, replacing the spark plugs with beer cans, and filling the radiator with the amber fluid.
W9MIL is still engineering that 10 meter rotary beam. It should be a pip when the Skipber gets her completed.
HAM-GAB, Official Publication of the Hamfesters Radio Club. Chicago, recently made its appearance Planographed instead of mimeographed.

Almost three hundred HAMFESTERS claim that they can identify the attractive young lady that graced the front cover of the Oct. RADIO NEWS.

NEWS.

October 15th, 1939, proved to be the day that Al Knodell, W9TLQ, Chairman of the Inter-Club Activity Committee, of the Chicago Area Radio Club Council selected for the Simulated Emergency Field Day. Shortly after a member of the club was notified of the day of the contest the land wires started to buzz and some twenty members were notified, and a QST put on the air.




America's Orneriest Ham, W5AOH, runs servi-station when not ham QSO'g.

America's Urneriest Hain, woadin, ruins a servi-station when not ham-QSO'g.

Promptly at 8 a.m. on the 15th, eight members of the various ED gaugs of the club left their homes, proceeded to the designated meeting place which happened to be the W9YZY garage, and then took off for 67th and Crawford Ave, where the equipment was set up, and the key station was called at 9.03 a.m., just three minutes after the contest opened. Our call was not acknowledged for some time, and we received the OK to go ahead some half hour later. Despite an antenna that all agreed seemed to be almost perfect great difficulty was had in getting out. Almost immediately old man trouble paid us a long, unwelcome vigit. A small gas generator refused to run because of stale gasoline. The carburator dismantled for over-haul, when the large generator failed, because of a small spring releasing one of the brushes. The rig on the air was immediately switched over for battery operation, and it was then discovered that the service station had given us a dud, in plaze of a battery that had been rented for just such an emergency. Both of the generators were repaired about the same time, and the key station called for permission to change bands. Not contacting the key station, different antennas were tried, but still no answer from the key station, altho they were being called continuously. At 2 p.m. the receiver that was monitoring the key station, blasted out the order for dismantling the station, and moving at least a mile, and gat back on the air, asking for all stations in the contest to OK receipt of instructions. Our OK was heard Q5, R7-8. From that time on things happened in true HAMFESTER fashion.

The antenna was taken down, the mast dropped, all equipment moved, set up at 57th Place, near Crawford, and the key station was being called in just 16 minutes, which was the fastest time made by any group in the contest. Contact with the key station requested us to change frequencies, as our powerful little 12 watter was QRM their 500 at the key s

at the key station in monitor-ing the stations in the contest. As in all previous Field Day



where the 866's make heat. W9SKR.

Tests some very valuable experience was obtained by all who participated, both those in the field, and at the key station. Due to the type of the contest it showed up our weakness more than other Field Days.

In closing we would like to tell the most amusing incident that occurred. One powerful station was on beat frequency with the key station, and when he was contacted, he was asked to QSY. When he came back he proved quite long winded telling us all about his rig, and his work at the steel mills, and stated that he could QSY, but didn't think it worth while. It made the op on duty at the time pretty hot, but being a sticker for rules and regulations, he came back something like this. W9TEA/9 back to W9—. OK if you don't care to QSY, but if you have ever seen melted iron runnin' out of the furnaces out where you work, you know it is white hot, sizzling, and hissin'. Well, they use that stuff for ice cream in de place the gang here think you ought to go. 73."

Mathis, W4ARX!

From Savannah, Georgia-W4FOL is on 160

Phone.
W4FEC operated portable at the Savannah
Fair and reports nice public interest in Amateur

Fair and reports mee passes.

radio.

W4DZK on Wilmington island near Savannah is on 160 and 40 with 200 watts.

W4EIJ and W4CYN of Wetumpka, Ala., have both increased power and using 160 and 10 for their hamming. their hamming. W4FDJ of Lyons, Georgia, reports that his leg



This gorgeous layout belongs to a YL ham who is known all over the "Tall Corn" state of "Ioway."



Another furriner, ES4D whose shack looks like this. It's all homebuilt. looks like this.

is improving and that he has increased power, also has a new antenna that helps him get out on 40. S0, and 160.

W4FCW says to advise his reading public that he is back in Cordele, Georgia, from Rochester, Minn., and ready for sum rag chewing on 160.

W4AJI writes us from Yale University and says that it is plenty cold in the North. Plans to use 40 and 80 c. w. there soon.

Interest in the five meter band in the fourth district is on the increase with reports of activity from Atlanta, Jacksonville, Miama, and Wayeross, Georgia. We would like to hear of some of the contacts made on five fellows.

Thanx to the West Florida gang inviting us down for a personal visit. Mebbe so some time fellows but it takes do-re-mi and we ain't got sum at present writing. However a post card will get you in RN.

"Doc" W4DHM Buchannan, Jaw-guh is on 10 at present. Wat is the XYL on Doc?

W4EPP. Newcastle, Ala., is on 160

W4EPP. Newcastle, Ala., is on 160

eter phone.
W4DIM, Greenville, S. C., is active

meter phone.
W+DIM, Greenville, S. C., is active on 160.
Boy—the Valdosta. Georgia gang are getting very active with W4BWQ on 75 meter phone. W4DVK, C. C. Alderman on 40, 20, and 80 to a pair of tens. W4FDH. Luther and Red Harrell on 40 and 20 CW, W46BT a new ham there on 40 CW, with ditto W4GCD and W4AAZ formerly of Tallahassee. Fla., getting a permanent QTH at Valdosta and will be on 75 meter phone. Nice work, fellows and keep up the good work.
W4FBN advises us that he is active in Tallahassee, Fla., Tnx OM.
John Fowke. W4GEO, Atlanta, advises us that his rectifiers went west but is back on now wid 55 watts to a pr of 6L6s.
We know a ham in Brunswick, Georgia, that don't like the word transponders of the contractions.

vises us that his rectiners went west out is back on now wid 55 watts to a pr of 6L6s.

We know a ham in Brunswick, Georgia, that don't like the word transformer. It seems that he bought one for sixty nine cents and his XYL has given him one hundred dollars worth of grm about it. Well, all we said was that it cost \$8.95 and we are plum innocent. Hi.

Our XYL says that our english in writing up the fourth ain't what it orter be. We have never known a ham who knew what english was Hi. Any way mebbe we have one reader hi.

Cathode modulation is being argued back and forth and seems all the fellows are going to try it. Wish somebody would settle the argument so we can get back to normal QSO's Hi. Some how or not, something for nothing is not our idea of modulation.

W4CVC, Phoenix City, Ala., is being heard on 75 meter phone, and is going to school at Auburn.

W4CVC, Phoenix City, Ala., is being heard of a watt on five meters and contacted W4BAC 14 miles away 100 per cent.

Incidentally W4BAC is rebuilding his 20 meter phone rig and expects to be very active shortly. If the rest of you hams appreciate the efforts of RN to give you hamchatter, why not help the OM out by letting us know what you are doing, if anything.

OM out by if anything.

OM out by letting us know what you are doing, if anything.

A ham recently said to us that advertising plenty of beer as an inducement for a ham fest was not very good publicity for hamdom. I sorter agree on that but then maybe the rest of the gang don't so it seems that we will just have to put up with it. Hi. Being a amateur though it orter be that we could at times be dignified enough to keep up a good name with the public.

W4GJR of Monroe A&M College in Monroe, Georgia, is now on 160 fone wid 675 watts input. Robert says that he is teaching radio operating at the school and instilling the ole amateur spirit into the pupils. FB Robert.

W4GHW at Damascus, Georgia, after rambling on 20 and 40 advises that he is on 160. He is another school teacher Hi.

W4FRQ of Panama City, Florida, lets us know that he is on 160, 40 and 20. Thanks OM about the nice words in regards to RN.

W4PBW is operating also on 160 from Pensacola and reports much activity down his way.

We missed, according to advice from RN. our usual space in Hamchatter for the December issue due to lateness of mailing in news but from now on we will try to mail in earlier as we have

received several letters of protest from W4s wanting to know why we are getting lazy. Not exactly our fault gang and if forgiven this time will try to do better from now on.

EITH MATHIS' 4th Dist. Ramblings fer

ATTH MATHIS' 4th Dist. Ramblings fer Dec.

After those kind words from the Editor of RN last month we are glad to say that at least we have ONE reader. The Mister and may our efforts be better.


FCD (Fried Chicken Dinner) at Midville, Ga., says that he appreciates our efforts also. Thanks Ernest.

AHT at Columbus says that he is on 80 and 40 CW.

AHT at Columbus says that he is on 80 and 40 CW.

The XYL and the writer had a nice visit with ERS at Waycross recently. The South Georgia boys are very active and always trying to build up Amateur Radio in the South. Keep up the good work fellers.

RADIO NEWS always having the interest of the American Amateur at heart certainly hits the nail on the head with the assertion that we licensed hams should at all times operate with idea that what has recently taken place in Canada could happen to us. Let's all get together regardless of whether a phone or CW man and forget district lines and work for the advancement Amateur radio in the United States. After all RN can't do much if we don't help . . . I for one believe that we do have a definite place in the future developments of the art and now is the time to show that we intend to do our part . . . Let's be fraternal, help each other out, cooperate and we will have nothing to worry about. about.



Next month we hope to have several visits with some of the Ala. gang and will reprt on what they are doing.
That to that W4 who offered us a receiver but nope, we think SC will give us one Hi.

ON W6AM WALLACE writes in: W6RPY just landed on the air with 160

WGRPY just landed on the air with 100 meters.

W6ZM has a fine American Legion net working on 1825.

W6PLC is planning a trip around the world with a 10 meter rig.

The bedsprings, rotated within the Hotel room will be found to have directional effects says w6MRQ, who has no permanent station, but does operate portable all over the coast.

The fine towers on the Whitcomb Hotel formerly used by visiting hams as antenna supports, have finally come down. They were 200 feet high.

have finally come down. They were 200 feet high.

W6lCW is coming back to the Oakland Radio Club meetings again.

W6BOO was aboard the Pan-American plane flying West, when it contacted KLRR by radio.

W6AU was married but a couple months ago, and is still a very active ham.

W6TT worked 18 South Africans on the day they folded up.

W6DUB hopes to become active as of yore.

W6DWR is on the job.

W6ISH arranged a special Sacramento club meeting to show the colored movies of W6XEJ's trip to Hawaii.

W6AXT has one of the most beautiful ham rigs, we've seen.

W6AXT has one of the most beautiful ham rigs we've seen.
What has become of W6BYB?
W6BVK uses three DB-20's ahead of his receiver because of tremendous power leaks. Cross, an old time ship operator, is running a broadcast station these days.
W6FLR is a draughtsman.
W6KQQ moved from Sacramento and bewails the necessity of having to operate with a small rig in an apartment house until the new 1 acre ham location and residence in Oakland is done.
W6QPT is secretary of the Oakland Radio Club.



We cannot guarantee that this rig has not been "drowned" in the attempt by the Dutch to enforce neutrality, but when it was on the air, as PAOLD its sigs were vy fb here.

W60BJ handled 20 messages per day with the Wanderbird this summer, as the Wanderbird

W6OBJ handled 20 messages per day with the Wanderbird this summer, as the Wanderbird cruised about the south sea islands.

W7LT has a new slogan for his power and bands, "40 on 160," and "160 on 40."

W7RT finally lost his Alaska call K7RT.

10 meter DX was rolling into the West Coast Last week.

One ham worked all continents 3 times on 20 meter in spite of the number of foreign hams shut down, so it isn't really so bad as first thought.

W6EKU is a 20 meter hound.

W6UM still keeps track of the Sacramento Radio Club.

W6CKY is finishing his course at the University of California.

W6KKE is a mobile transmitter hound.

Wiskme is a mobile transmitter hound.
Wiskme is a mobile transmitter hound.
Wiskme is getting ready for the March DX contest.
Esther, Wiskme and Shurley, Wiskme Akameda. Shurley does not have so much time on the air since he works for the bus company.
The LA Gang are holding their DX roundup under the able direction of Wiskme Akameda. Swight hopes to win the Sacto Section DX Certificate again this year.
Wiskme Apparently has left the Beer business for good—ham radio is much more fun.
Wiskme Akameda and a quarter of a century of ham radio.
Wiskme Akameda at the stay home from club Halloween.

Halloween.
W6MVR is planning a marvelous new

rotary antenna.
W6HS manages to keep interested in

W6HS manages to keep interested in ham radio by decades.

Horace, W6TI still runs the most efficient QSL bureau we know of.

The Radio DX Contest will take place as planned, on the last week-end of November, and the first week-end in December.

vember, and the first week-end in December.
VESRV is radio operator on a 100 watt transmitter in a new bomber. He also shoots the rear machine gun (worst spot on the plane).
W7JN has a compact outfit in his apartment.
W7GAE ex W9CYU is making a name for himself in Portland.
W7ADE manages to keep in the air.
Gordon Sloat is radio operator aboard the Portland Disaster Service Unit.
Tom W7AEK seems to have given up radio for a while.

Tom W7AEK seems to have given up radio for a while. W7IP plans to get on the air with a good rig. W7DNP does not have so much time on the

air as before. W7JK, still longs for the good old 40 meter

W7JK, 8th Magedays.
W7DZL was recently married.
W7EAF keeps expanding.
W6BIP keeps a 1½ hour schedule with the
Yacht California each morning.
W6CIT has rid himself of key clicks.
W6NYQ sure knocks off the Hawaiians on 20

W9BDO writes in abt Nebraska "White Spot"

Hams.

"Aimee" had a small get-to-gether for neighbor hams and aviators in late Oct.

BAE qsyd back to his original QRA of Huron,
S. Dak., and sorri to lose you Elmer.

ARE the old C-A-A op moved into North Platte and is upped to Sup't of Maintenance of several of the beacon stations in the "White Spot."

BBS. Clyde with his two lots already covered with "ants" heists another rotary atop a 75 ft.

with "ants" heists another rotary arop a 73 1t. pole.
PGA is shaking his fist from Lexington now; his Dad. WZB. Bill. is deputy sheriff thr.
EKP—every kinda people—visited hams. SF fair, Sally Rand, etc. on a vacation last summer. ½ KW on 75 at Don's.
HYR married last spring, blares forth wid FB sig on 75; as duz UZE the be op thr, in the capitol city.
Lincoln must hv a heluva lotta noise as it "seems necessary for the OM's thr to use about a KW to talk around town to each other in the evenings—whilst the outstate hams cuss the QRM they cause. To bad, they and sum in Omaha, can't ape Rapid City hams who either use junk-box xmtrs wid vy lo-pwr on 160 or



The smile belongs to W9BDO and the rig goes with the smile. Nice shack!

QSY to 10 for their local QSO's.

VIG—vinegar in grease—pops up on 160 wid his usual gud sig, but sew-furr nary a peep outa "Willie's Blue Underwear???"
Recently hitched, but not to "his-Juliet" of last year, is the muchly-listened-to "Radio-Romeo" when BCL's, SWL's, etc. deserted the SC band by the thousands to cavesdrop nightly on their verbal passionate utterances when their impetuous and whirlwind radio romance was going R9 plus til its abrupt termination.

GBB flitters around from band to band but still takes greatest pride in his very large number of Nebraska contacts. IVW must mean "I Von't Wash mi ears," as he sure takes prize for being unable to hear anything but extremely loud sigs.

ears, as ne sure takes bitze for being unable to hear anything but extremely loud sigs.

OED has been hopping around a bit but is holed up at Fremont now, QVJ on 40; but does anione know which band Adeline the YL op of AUD is on now? Wuz on 80 last yr.

Also whr ir ol' Loie "In the land of hard water and beautiful women??" ND on him this fall,

TKK shook a blonde off each arm es got outa the etheral moth balls this Oct.—my watta mellow bellowtone with romantic inflection ol' Jerry has!

BYH on 80 and LCS on 40 represent their QRA consistently.

PDH still packs the mail for the BCL's and a lil female for himself as he is a new-pop since last spring, as is neighbor MJY with a ir. op.

RAM has a new rig, likewise yes on YL.

RAM has a new rig, likewise yes on YL.

QWD—quarter's worth doughnuts—
new 10 M rotary gg FB.
YLC—young lady's choice—wuz vy
QRL punching holes in terra firms so
the aqua pura wud gush forth for the
rancher's bovines, but is now squirting
forth FB on 160 agn.

FXN es OW BJU visited TIF-BDO on
Friday the 13th es while thr. their
house es contents burned down. BJU has
"divorced" him temporarily, taking the
"harmonics" to town to skool. FXNBJU will b back on 80 es 160 as sn
as can replace burned equipment.
ZQZ the romantic YL skoolmar'm is
teaching at Comstock this yr.
ERW having FB luck wid his 10
Watts inp on 80.

HNP—his new pants—soldering joints
mainly 75 sum.

HNP—his new pants—soldering joints mainly 75 sum.

TIF—the independent farmer—"Voice from the sod shanty on the Kow Kamp" using 3 w inp on 160 to keep up with family gossp.

EYE an old timer may b hrd on 40 CW wid

EYE an old timer may b hrd on 40 cw widnew rig.

YUM—young unmarried man—wid his 90 foot pole again jumps out a backyard vy FB on 160 wid 10 W inp; fairly gud on 80 es 40.

MEJ spends most of his time es money on new car; vy ill on 40.

MGV—mustard garlic vinegar—qrt Mr. Farley es qsyd to Hemingford whr his biz is "elevated" igrain).

His Bro KQX may b hrd any band any time.

LWS on 80 es sum 160 F.

INR ads to occupancy on 40.



ZL1GI, no more a/c war used to be hrd fm this QTH. Gud luck to u!

"Wild Bill" QQS ex-W7FLO operates his filling stations if customers cum, if not, the-rig! Muchly same, wid RGK es auto repairing. VRT has bn hrd on 80 es 160.
QPY bilt new home—rig next for main bands. UHT the molar-man likes his CW on 80, and uses 75 but lil bit.
BDO—blonde dames only—mainly spouts off his 500 WPM on 75 "arguing" with any and all on any band or subject—just, arguing!
GTG still oping beacon station and now back on 75 again.
NXQ heard spasmodically on 160.
IYN—innocent young nut—who last year courted and won a bride by radio on 160 is reported to have taken Mary his radio-bride PH and moved back to So. Dakota. Sorry to lose you Hank!

 $oldsymbol{\mathbb{Q}}^{ ext{RM}}$ from the 5th District by Windy W5HMV Enclosed find Pix of R5AT ZL1GI es shots W5HMV.

of W5HMV.

K5AT's lay out is as follows 6L6-Xtal-6L6.

first doubler to 20 6L6 doubler to 10 into a pair of T40's in shove grab the ant. is a three element rotary beam, recvr is an Sx-17 there are five ops (were) Don Hal Pete Jim es Mack all of them RN fans hi.

ZL1GT's Pix is of the rf section of his 28 Mc rig 6L6-6L6-6L6 PP T20's (also a RN fan hi).



A sure cure for "burnt ham"!

W5HMV's Pix just show that I blieve in ad-

W5HMV's Pix just show that I blieve in advertising.
W5HMV is caretaker of a GRAVEYARD in Baton Rouge, La.
W5HVI really has a swell sig on 75 fone now.
W5HMA NCRS net control station is also on 75 fone at last.
W4AV/5 was in QSO with a W6 the other day es signed his call as portable 5 the 6 came back and wanted to know what he meant by the portable 5 business and could he do that to and work out better. Hi!
W5IIR by becoming a ham makes the technical staff of WJBO Baton Rouge, La., 100% ham radio ops there being 4AV 5FVK 4BGO Corny (5IIR) couldn't resist so now he's one of the boys.

ham radio ops there being 4AV of ABOU Corny (5IIR) couldn't resist so now he's one of the boys.

W5FVK who is experminting with cathode modulation on 20 says he will not be responsible for burned out ant. coils when he works you so be sure es grd. your ant. when U work him.

W5BJZ is vy active on 75 fone.

W5HBY has finally stepped up his modulation so that he doesn't sound like the whispering baritone any more. Hi, Sparks.

W5GUX after sending 4 203A's west gave up the net control for AARS to W5ADJ who really works out on 1925 with a KW es a 127 ft. vertical ant.

W5GXO is really getting out on 10 with his new rig. Hello. Jake.

W5AKZ es W5DAN are missing a good bet by not making recordings of some of the classic QSO's they have had on asbestos records.

W5DAN used to blow the busle in the army. W5BIJ es W5FXF are sister es brother ops. W5GIZ is the proud possessor of a vy fancy signal shifter es a brand new shack. Hi, Mack.



Windy W5HMV Bill who believes in publicity sent in this self-pix.

W5WN 160 fone is crowding 70 es still go-

W5WN 160 fone is crowding to es strong.

W5AFW is having receiver trouble.
W5GXQ has bought a record player es a bunch of classical records es given up ham radio uhn uh. Some stuff, Ralph.
W5HEZ is still holding down 40.

W5BRR is not vy active with his RW as new rotary he says it works so well it's not any fun working them any more it's too easy hi.

Well I guess that's abt all fer nw until I work some one with a wide spaced beam 73.

spaced beam 73.

W 7HPH reports:
W7HOV at Diversion Dam.
Boise, Ida., has a fine biz phone rig
20P kit and is now building a hi power
final and modulator. T240 mod. T55
final. Gud luck, Bill.
W7BZT will have a new QRA. Moving to Weiser soon.
W7GPM puts out a wicked sig. on
160 Phone works lots of DX. Is up in
mountains, reports juice 9c kilowatt but
still works till wee hours.
W7HOV and W7BZT visited W7HPH
sometime ago. W7GPM works Chicago
R8-9 but gets R3-4 in Boise about 40
miles. Hi, Hi!
W7HPX is said to have a portable
rig in his car that is really fine biz.

rig in his car that is really fine biz.

1JOM reports from Boston:
4EEM was able to speak to his
Mother and Dad through W1JOM who
contacted W4FMN, a next door neighbor of Harry's (4EEM).
The Boston Hamfest went over big.
1,300 tickets sold.
LBO, and XYL, won a Howard 460
at the hamfest, but has not taken it
out of the carton as yet. They just
came down on ten. The OM, not having a call, paraded around the hall, at
the hamfest with "WPA" on his lapel.
Many of the local ten meter boys
have purchased new receivers and have
put new rigs on the air.
GOU, DNL and LDR have new HQ120.

120.
AJA, using 100 watts and a beam on ten has worked 120 stations in three week-ends.

ten has worked 1:20 stations in three week-ends.

The boys in and around Boston have organized a ten meter "wind bag" net. Just a general get together, with no special purpose except to get acquainted.


DRL has acquired a 1st harmonic. Congratulations, Woody and Lil. Woody, as everyone knows (or should know) is quite an expert on ten meters.

IPA and GOU are heard until the wee hours in the morning discussing the rigs they plan on huilding. The boys seem to change the plans every time they have a QSO.

LPX. who should know better, tried to put 800 volts on a 2.45 amplifier on 40. It seems they aren't making them so good nowadays, because it wouldn't take it fer more than a few hours.

cause it wouldn't take it is.

JTG just got back from Hanover, N. H., where he and a few other boys installed a KW. phone rig. Charlie says he didn't get a kick out of working the rig, because every time he finished (More HC on page 44)



K5AT has this near-broadcast station and it sure puts out a fb sig.

Reprinted with permission, from RADIO Trouble Shooters Handbook. Copyright, 1939, Radio & Technical Publishing Copyright in Canada and Great Britain, and all countries subscribing to the Berne Convention, by Radio & Technical Publishing Co. All rights reserved.

CORONADO 850, 850B (Battery Operated) Intermittent re- 1) ception

check all tubes cherry operated check all tubes intermittent "open" in coupling condensers, coil terminals or switch contacts loose connection in any of the wiring including antenna and ground lead-in corroded socket or tube-pin contacts.

Weak reception 1)

contacts check all tubes check batteries check antenna or ground con-

check antenna and pections extinos "shorted" lightning arrester check resistors, coils, af transformer, condensers and loudspeaker check alignment of receiver i-f amplifier out of align-

check alignment of i-f amplifier out Poor selectivity 1)

ment antenna too long speaker voice coil out of cen-Distortion1)

6)

antenna too long speaker voice coil out of center check tubes—especially the "30 and 950 tubes AVC I in e "shorted" or "open"—evidenced by overloading of i-f or r-f stages on strong signals one side of a-f transformer "open" faulty output transformer on loudspeaker "shorted" or "open resistor in audio circuit "shorted" or open resistor in audio circuit check the "A" drain with a meter—it should not be over 10 to 22 milliamperes on "low" volume. Excessive drain may usually be traced to "shorted" or "leaky" condensers, or a defective switch or tubes idler spring too loose belt worn or stretched condenser thrust bearing too tight, or not lubricated faulty gear on condenser if belt slips only slightly, apply a small amount of "belt dressing" or powdered rosin, to it Excessive bat-.1) tery drain, Batteries run down too fre-quently

Tuning belt ...1) slipping 2

ply a small amount of "belt dressing" or powdered rosin, to it of the spring so that greater tension may be increased by forming the long end of the spring so that greater tension will be placed on the lever. Should the belt tend to slip "off" the lærge pulley, it is an indication that the pulleys are not in line. The set-screw in the hub of the lærge pulley may be loosened, and the pulley moved on the shaft until it is in line with the lower pulley (had letter "T" marked on back of chassis and on carton) are equipped with a wave-trap No. 17736 to eliminate this trouble. This same wave-trap may be connected (with its coil end to the ant. terminal of the receiver) and its condenser end to the ground terminal of the receiver) to all receivers not bearing this mark "T". After installation, it must be tuned to minimum response to a 456-kc signal applied to the antenna lead (or to minimum reception of the code interference)

CORONADO 7700

defective speaker defective input transformer. Replace with new unit Distortion \ldots 1)

COURIER (see Peerless receivers)

CRANE 5

Intermittent re- 1) check the value of the 50, ception, Distortion

Distortion

Noisy ... 1) CHANE 8

CHANE 8

CHANE 9

CHANE 1

CROSLEY See also "De FOREST CROSLEY" receivers

CROSLEY RECEIVERS-General Service Notes Speaker1) remove speaker diaphragm assembly and dip the voice coil in thinned shellac or varnish (should be very thin (should be very thin good penetration). Al-

SERVICEMAN'S CASE HISTORIES

by ALFRED A. GHIRARDI, B.S., E.E.

Author of "The Radio Physics Course," "Modern Radio Servicing"; member Radio Servicemen of America, New York Electrical Society, Institute of Radio Engineers.

low to harden, and repeat for a second coat

Repairing1)
"Musicones" if cone is crushed, iron out the crushed cone with an ordinary hot flat-iron. Iron out only a small portion of the cone at a time, pivoting the point of the iron at the cone vertex. Place a resilient newspaper or magazine untenament, apply a drop of oil to the adjusting screw. Center the armature accurately, (screw in until the cone rasps or rattles, then serew out until it rattles again . . . count the number of turns between these two points, and screw in exactly half that number of turns)
Slipping of dial 1 remove the spring together with the back piece of brass. If a shoulder has worn into the brass piece, file or grind it off, replace and rehead the washer into the slot into which the dial edge fits. It should be cut to the control of the cone in the control of the cone in the cone at the cone at a time, pivoting the cone at time, pivoting the cone is exceeded on the crushed cone with an ordinary hot flat-iron. Iron out only a small portion out the crushed cone with an ordinary hot flat-iron. Iron out only a small portion out the crushed cone with an ordinary hot flat-iron. Iron out only a small portion out the crushed cone with an ordinary hot flat-iron. Iron out only a small portion out the crushed cone with a time, pivoting the cone at time, pivoting the cone is a time, pivoting the cone at a time, pivoting the cone at time, pivoting the cone at a time, pivoting the cone at a time, pivoting the cone at time, pivoting the cone at a time, pivoting the cone at a time, pivoting the cone at time, pivoting the cone at time, pivoting the cone at a tim

friction part and fit a piece of stove pipe wire into the slot into which the dial edge fits. It should be cut to fit snugly and be forced in tightly.

Hum in certain 1) if it is desired to save the Mershon condenser models

Cost of a replacement electrolytic condenser, first discharge the condenser by shorting it with a wire.

Drill a 4-inch hole in the bakelite top of the electrolytic unit, being careful not to damage the "insides." Fill with distilled water to a point about 4 inch from the top, and close up the hole with sealing wax

Hum1) "shorting" of the filament center-tapped resistors of the filament center-tapped resistors of the resistors are wound will cause this trouble. Use 20-ohm replacement units

Inoperative ...1) if blue haze appears in receivers)

(early receivers) ages are low, look for "shorted" r-f by-pass condenser

2) examine to see if receiver has fuses connected in series with the primary. If fuse is blown, first check to see what caused the overload. Look for "shorted" r-f by-pass condensers—possibly by substituting another electrolytic unit. Sometimes corrosion develops between the condenser terminals, resulting in excessive leakage. Remove this corrosion with a stiff wire brush, or scrape it away. After cause of trouble has been located, install new fuses. Noisy volume 1) noises often develop in those receivers using carbon-strip controls. Replace with wirewound units.

Volume poor ..1) in the receivers which use an autodyne first-detector circuit, volume is often poor at certain portions of the dial. If it persists after the tuning condenser tracking has been checked, try another "24 tube in the det-osc. socket. As before a suitable one is found

1933 CROSLEY RECEIVERS

check O.K.)

Inoperative after 1)
about ½ hour
of operation,
(tubes and
voltages
check OK)

CROSLEY "BAND-BOX"

Case History listings under Crosley 601 "Band-Box" receiver

CROSLEY "BUDDY", "CHUM"

Inoperative ...1) open-circuited 10,000-ohm screen-grid circuit voltage-dropping resistor (wire-wound). Replace with a carbon unit even though the above resistor may test O.K.

Hum1) check the electrolytic condensers for excessive leakage. A quick method is to do this by substitution

(See Crosley 132 "Chief" receiver)

CROSLEY D-5

Noisy reception .1) defective type '42 tube

Inoperative ...1) defective electrolytic fi condenser in power pack

CROSLEY "FIVER"

Volume control 1 inoperative
Intermittent re- 1 ception,
Erratic oscillator operation
Jarred
Noisy when ...1)

Jarred
Noisy when ...1

CROSLEY "GEMBOX"

(See Crosley 608 and 610 "Gembox" receivers)

CROSLEY "GEMCHEST"

(See Crosley 609 "Gemchest" receiver)

CROSLEY "JEWELBOX" (See Crosley 804 "Jewelbox" receiver)

CROSLEY "ROAMIO"

Insensitive over 1) examine small choke-type first detector, antenna, and grid coils for reversal

CROSLEY "SHOWBOX"

(See Crosley 706 "Showbox" receiver)

CROSLEY "TOTEM"

Smoking, odor .1) heat developed by filament resistor melts insulating compound in filter condenser.

Re-mount the resistor and the plate choke so this will not happen

CROSLEY "WASHINGTON"

Inoperative, . . 1), volume control burnt out.
No voltage on
r-f tubes 2) r-f voltage resistor burnt out

Inoperative ...1) "shorted" section of electrolytic condenser in can above chassis

CROSLEY 7

High-frequency 1) on No. 7 receiver, clip the audio response "poor" timed bare wire which goes from the end of the condenser nearest the tone control to the plate of the '2A5 twise coming out of the end of the condenser nearest the tone control Hissing 1) connect a 2- or 3-meg. resistor in series with the screen of the '58 first detector tube. By-pass this with a 0.01-mfd. 400-volt condenser

Poor reception, 1)
Volume control
does not operate properly

CROSLEY 7H2

1) "open" 11,000-ohm section in Candohm resistor (the section connected from screens to ground)

CROSLEY 7H3

Motorboating . . 1) high-resistance ground connection in the shielded wire going to the grid cap of the 6B7 tube

CROSLEY 8H1

CROSLEY 10

Same Case History as that listed for Crosley 7 CROSLEY 27, 28

CROSLEY 30-S

See also Case Histories listed for Crosley 31-S, 33-S, 34-S

be cut way down when replacement vol. control is installed Noisy. Volume cannot .1)

short-circuit the 3,500-ohm resistor (which is in series with this control) completely out of the circuit

Noisy.1) Unstable if detector plate current is above normal, check the 0.05-mfd, condenser by-pass-ing the det, cathode-bias re-

sistor, check the 55,000-ohm detec tor plate resistor for drop in

tor plate resistor for drop in value. check the mica 0.001-mfd. det. plate by-pass condenser check the 0.5-mfd. audio coupling condenser check the two paralleled 11.000-ohm stabilizing resistors between the first audio plate feeder and ground if rectifier plate current is very high, check the electrolytic filter condenser and replace any units found faulty

CROSLEY 31-S, 33-S, 34-S

Inoperative ...1) terminals of tube sockets short-circuiting to chassis, as holes admitting them are too small for safety. Enlarge the holes

Low volume. . . 1) Lack of sensitiv-ity

holes leaky electrolytic condensers. Replace decrease in value of 11,000-ohm resistors connected in parallel in the bleeder cir-cuit. Replace with 5-watt units check each electrolytic con-

cuit. Replace with 5-wait units check each electrolytic condensor and replace all units drawing more than 5 ma, check the tuning condensor bearing for excessive wear. Make sure that the condenser plates are well centered. Wear in the bearings may be compensated for somewhat by installing a pig-tail from each rotor to chassis replace the coupling condenser between detector and first audio tube.

CROSLEY 40-S

See also the Case Histories listed under Crosley
41-S receiver

Intermittent operation operation operation (1) loosened rivets on the bias resistor for the screen-grid tubes. Solder cach end to the supporting rivet. Frequently, it is necessary to unwind one or two resistance wire to make proper Distortion. (1) if analyses

ume Low volume, ..1) Noisy reception

Intermittent re- 1) ception

intermittent "short" high-resistance connection between the tuning condenser rotor and the frame. Solder rotor and the frame. Solder fexible pixtails from the rotor shaft to the frame defective 0.5-mfd, r.f cathode by-pass condenser. Replace with new unit defective coupling condenser between the plate of type "27 detector tube and the control-grid of the first a-f tube. Replace with new unit broken solid-wire leads running from the voice coil to the connecting lugs. Replace

Poor tone1)
(positive bias
on first-a-f
tube)

with flexible leads replace the by pass condenser connected between the de-tector and first audio grid

CROSLEY 42 (Using 45-mil. "Dynacoil" Speaker)

ow volume, Poor sensitivity change in value of large 6,000-ohm carbon resistor. Replace with 6,000-ohm 10in value of large watt wire-wound unit

CR08LEY 42, 42A

reception. . . 1) short-circuited r-f by-pass condenser voltage) 2) open-circuited 1,400-ohm r-f No reception.

Poor quality, ...1) Low volume

open-circuited 1,400-ohm r-fresistor replace the coupling condenser between the detector plate and first-audio grid—even if it tests O.K. defective Mershon condenser readjust balancing condenser clean variable condenser plates and solder a pigtail lead from rotor to chassis clean volume control contacts and strip Hum1)
Oscillation1)
Irregular noises 1)
when tuning Fading1)

CROSLEY 42-8

See also all Case Histories listed for Crosley 40-S receiver

CROSLEY 53

Inoperative ... (type '45 tube grid-bias resistor smoking)

Noise and dis- .1)

Overheating . . . 1) and smoking

(ROSLEY 53

1) defective 0.5-mfd, condenser oc connected between the speaker voice coil and the type '45' tube grid-bias resistor terminal. Replace with new unit.

1) check coupling condenser between detector plate and '45 grid. Replace with a unit that will stand 300 volts.

1) make sure that the 1.650-ohm bias resistor for the '45' tube has not been burned out replace the 0.5-mfd, condenser between the speaker voice coil and a terminal of the ser between the speaker voice coil and a terminal of the grid-bias resistor

CROSLEY 54

See also Case Histories listed for Crosley 53 receiver

Audio "howl" (normal operation restor-ed when the analyzer ca-ble is plug-ged into the circuit

receiver change in value of the 150.000-ohm coupling resistor connected between the detector plate choke and the audio coupling condenser, and one side of the a-f choke. Replace with new unit change in value of the 1-megohm type '45 tube grid resistor. Replace with new unit

Intermittent oscillation when analyzer is plugged into power tube socket (plate voltage decreases and grid-bias increases when this condition occurs)

Intermittent .1) if accompanied by increased grid-bias increases when this condition occurs?

Intermittent .1) if accompanied by increased '45 tube plate current and noise, check the 0.1-mfd, detector to power tube grid leaks; and the 0.5-mfd, condenser connected between the voice coil and centertap of the 2.5-volt filament winding of the '45 tubes. Use 600-volt type condensers for any condenser replacements necessary

Raspy, harsh, .1) in models using the Dynacoments necessary

Raspy, harsh, .1) in models using the Dynacome speaker, harsh, raspy or fluzzy tone is usually due to hardened rubber damping of the armature in the unit. Replace these with new ones cut from thin, live rubber. Reassemble unit and adjust properly. Low volume, .1) leaky 0.1-mfd, condenser between the plate of the detector tube and grid of the audio tube. Replace with a new unit if the leakage resistance is more than 50- or 75-megohms

Poor sensitivity 1) replace the 150,000-ohm detector plate resistor with a 300,000- or 400,000-ohm unit

CROSLEY 57

Noise and distriction

tortion

tortion

check coupling condenser between detector plate and '45 grid. Replace with a unit that will stand 300 volts

CROSLEY 58

Distortion ...1) grounded check the two detector plate-dropping should be 25,000 and 150,000 ohns respectively 2) disconnect the detector screen-grid from the r-f screen grids. connecting it to resistor, and by-passing it to ground with a 0.25-mfd. condenser Hum. ...1) replace 1-more than the detector screen grids.

replace 1-megohm resistor in '47 grid circuit, connecting to high-voltage secondary tap (not traceable to filter trouble)

trouble)
Internittent reception, Ception, Noise
Improving the .1)
receiver 2.1

Solder the loudspeaker plug to its socket connections uncer the chassis, so the plug will not work loose replace the '24 tubes with 58's by installing 6-hole sockets and connecting the suppressors to the cathodes replace the volume control with a 10,000-ohm unit with same connections. If the new volume control has an A.C. line switch, the space left from the original switch may be used to install a tone control

CROSLEY 59

Hum1) replace 1-megohm resistor in (not traceable to filter trouble) 47 grid circuit, connecting to high-voltage secondary tap

CROSLEY 72AF

Oscillator does .1) mica condenser connected across oscillator trimmer is "open" or making poor contact. Replace it if faulty

CROSLEY 77

.1) replacement of one or more faulty 0.1-mfd, condensers which couple the r-f coil sec-tions to ground. Check by substitution Fading (intermittent-

CROSLEY 82-8

Same Case Histories as those listed for Crosley 40-S receiver CROSLEY 84

Same Case Histories as those listed for Crosley 77 receiver

CROSLEY 95 "Roamio" Auto Radio

Failure of tuned stares to track grid coils and detector coils reversed. Reverse the connections to these coils one at a time until normal sensitivity is obtained. Then realign

the receiver

check the tuning condensers
for mechanical alignment

often caused by speaker field
coils being reversed due to
the polarity of the car battery. Reverse these leads Weak reception, 1) Poor tone quality

CROSLEY 102 Auto Radio

metal cover touches terminal of the lead from the i-f tube grid. Bend terminal so it clears the cover break in the flexible lead from the r-f transformer to the rubber-mounted gang condenser. Intermittent re- 1)

(More Case Histories on page 60)



By Charles A. Morrison

Time is Eastern Standard

Prequency in megacycles Time is Eastern Standard

DX Transmissions

VER YN3DG (13.9), Leon, Nicaragua: on Sun., Dec. 10, 12:30 to 1 a.m., dedicated to tw 23USA Radio Club; on Sun., Dec. 17, 1 to 1:30 a.m., dedicated to the International Dx'ers Alliance: on Sun., Dec. 24, 12:30 to 1 a.m., dedicated to Dx'ers International Exchange Club; on Sun., Jan. 14, 12:30 to 1:30 a.m., dedicated to all radio clubs and the Spatari Language Foundation . . Over TG2 (6.195), Guatemala, Guatemala; on Sun., Dec. 17, 1 to 3 a.m., dedicated to all radio clubs: on Sun., Dec. 24, 1 to 3 a.m., special Christmas DX concert, dedicated to all radio clubs.

News Bulletins in English

News Bulletins in English from the Warring Countries
(Note: Times and frequencies given are those in effect as we go to press on this issue.)
1:15 a.m.—London GSB (9:51).
3:00 a.m.—Moscow RV96 (15:18).
6:30 a.m.—London GSG (17:79).
8:15 a.m.—London GSG (17:79).
8:30 a.m.—Berlin DJB (15:20).
11:00 a.m.—London GSG (17:79).
12:30 p.m.—London GSG (17:79).
12:30 p.m.—Paris TPA2 (15:243).
4:15 p.m.—Paris TPA2 (15:243).
4:15 p.m.—Berlin DXB (9:61).
4:45 p.m.—Berlin DXB (9:61).
7:00 p.m.—Moscow RNE (12:00), RAN (9:60) RV96 (6:03).
7:30 p.m. (ex. Sat.)—Budapest HAT4 (9:125).

p.m.-Rome 2RO3 (9.63), 2RO4

11.81).
7:30 p.m.—London GSD (11.75), GSB (9.51),
7:45 p.m.—Madrid EAQ (9.86).
8:05 p.m.—Paris (9.68), TPB11 (11.885).
8:15 p.m.—Berlin DJD (11.77), DXB (9.61),
10:30 p.m.—Berlin DJD (11.77), DXB (9.61),
11:00 p.m.—London GSB (9.51), GSC (9.58),
11:30 p.m.—Paris (9.68), TPB11 (11.885).

New Short-Wave Stations

New Short-Wave Stations

(On the Air)

ROLIVIA—According to International Radio Monitors the following new stations are reported: CP5 (6.20), relays CP4 at La Paz, from 9 to 11 p.m.; CP7 (15.300), La Paz; CP1 (9.89), Sucre, and CP9 (6.00), Oruro.

CHINA**—The programs of the Central Broadcasting Administration at Chungking, are now being broadcast over a powerful short-wave transmitter at Szechwan, as follows: over XGOY (11.9), from 5:30 to 11:30 a.m. and from 2 to 6:20 p.m.; over XGOX (15.20), from 9 to 10:40 p.m. for North America. News bulletins in English are radiated at 6:15 and 9 a.m. and at 9:50 p.m. Each transmission opens with the Chinese National Anthem and closes down with the Song in Memory of Dr. Sun Yat-sen. Both men and women announcers give frequent station amnouncements in English.

CUBA**—A second transmitter on 6:36 mcs., now relays the programs of COCQ (8.85), nightly from 7 p.m. to midnight . . . COX7 (4.29), an Army station at Ciudad Militar, Havana, may be heard relaying CMZ from about 6 to 10:30 p.m. with loud signals. The interval signal is three strokes on a gong.

EGYPT**—The Egyptian State Broadcasting Service at Cairo, is now making experimental transmissions almost daily from 1:30 to 3:30 p.m. on various frequencies, including 11.78 and 6.01 mcs.. preparatory to inaugurating a regular short-wave service.

GERMANY*—The anti-Nazi short-wave "German Freedom Station," located at some unknown site in German Austria is being heard in the evenings on various frequencies between 10 and 11 mcs.

GUATEMALA**—TG5JG, P.O. Box 12, Guatemala, Guatemala, an amateur station recently heard broadcasting experimentally on 11.75 mcs., may soon receive a regular broadcast license.

TANGIERS**—According to the Newark News Radio Club, CNW2 (5.884), Tangler, is now in operation on both phone and telegraph. A new 125,000 watts station, "Radio Tangeri," may soon be broadcasting regular short-wave programs.

URUGUAY*—According to the Newark News Radio Club, CNW2 (5.884), Tangler, is now in operation on b

Under Construction

Under Construction

BRAZIL—A 20.000 watt station under construction at Rio de Janeiro will operate on the following frequencies when completed: 17.835, 15.37, 15.45, 11.89, 11.825, 11.71, 9.60, 9.585, 9.505 and 6.20 mcs.

BURMA—A new station being planned by the Government at Rangoon will operate on 6.002, 6.047 and 9.59 mcs.

COCOS AND TURKS ISLANDS—Earl Roberts of Indianapolis, Indiana, writes that two 20 watt phone transmitters to work on 5.795 mcs., will be put into operation next year.

BENMARK—International Radio Monitors state that the Danish Short-wave Station will soon be operating on the following new frequencies: as OZI2 (17.835): as OZI2 (17.81); as OXY3 (6.17) and as OXY2 (6.045)

GREECE—According to notification from the Berne Intertelecommunications Bureau, the new 10,000 watt international station at Sparta, will be in operation soon. The following calls and frequencies have been assigned the station: SVD (6.885). SVL (7.226), SVG (7.805), SVH (9.03), SVI (10.705), SVP (12.195), SVQ (13.64) and SVT (15.015).

NICARAGUA—The Newark News Radio Club states that Tropical Radio Telegraph Co. at Managua plans to construct a 500 watt station, YNAA, to operate on 6.035, 9.53 and 11.89 mcs. The National Government at Managua, plans to construct a 500 watts station, YNAA, power 500 watts, on 6.14, 9.57 and 11.75 mcs.

URUGUAY—The following stations are under construction at Money Station, CXA19 (11.695), 2500 watts; CXA19 (11.895), 2500 watts; CXA19 (11.895), 2500 watts; CXA11 (11.895), 2500 watts; CXA16 (11.895), 2500 watts; CXA17 (17.800), 2500 watts; and CXA21 (26.50), 2500 watts.

Frequency Changes

COLOMBIA—HJCD moved to 6.205 for a couple of nights and then disappeared.
CUBA—COBC to approximately 9.37 mcs. . . . COCA back to 9.100 . . . COCO to 8.703 . . . COCG to 8.83 . . . COCX to 9.155 . . . COGF to 11.805 . . . COHI to 6.455 . . . COJK to 8.665.
ECUADOR—HC2CW to 9.143.
GUATEMALA—TGWB to 6.415.
NICARAGUA—YNOP on 6.847 at present.
UNITED STATES—W9XA, Kansas City, Mo., to 26.00 mcs.

Interesting Short-Wave Programs

Interesting Short-Wave Programs

Mondays—at 7 p.m., study course in radio and television, over WRUL (6.04) and WRUW (11.73) of Boston, Mass.; at 7:15 p.m., 'Background to the News,' over GSD (11.75) and GSB (9.51) of London.

Tuesdays—at 6 a.m., English Mail Bag, over 'Radio Saigon' (11.78) of Saigon, French Indo-China; at 4:30 p.m., 'Listeners' Postbox,' over WRUL (11.79) of Boston, Mass.

Tuesdays and Fridays—at 5:45 p.m., timely talk, 'In England Now,' over GSP (15.31) and GSD (11.75) of London.

Wednesdays—at 5:45 p.m., timely talk, 'Matters of Moment,' over GSP (15.31) and GSD (11.75) of London.

Thursdays and Saturdays—at 9 p.m., letter in English to home folks back in Iowa, over DJD (11.77) and DXB (9.61) of Berlin.

Fridays—(alternate Fridays)—at In p.m., messages and greetings to members of Byrd's Antarctic Expedition enroute to, and at Little America, over WGEO (9.53) of Schenectady, N.Y.

Saturdays—at 5:15 p.m., Newark News Radio Club program, over W2XJI (25.3) of New York City; at 5:45 p.m., timely talk, 'London Log,' over GSP (15.31) and GSD (11.75) of London. London.

Revised Schedules

Revised Schedules

ALBANIA—ZAA (7.85), Tirana, operates daily from 6:30 to 8 a.m. and from 12:20 to 4:30 p.m.

JAPAN—Overseas broadcasts of the Broadcasting Corp. of Japan, are now being radiated as follows: 12 midnight to 1:30 a.m., to Western North America, over JZI (9.535); 7 to 9:30 a.m., to China and the South Seas, over JZJ (11.8) and JZI (9.535); 2 to 4 p.m., to Europe, over JZJ (11.8) and JVW (7.257); 4:30 to 5:30 p.m., to South America, over JZK (15.16) and JZJ (11.8), and 8 to 9 p.m. to Eastern North America, over JZK (15.16).

MANCHOUKUO—MTCY (11.775), Hsinking, is now operating from 1:30 to 2:20 a.m. to

North America; from 9:50 to 10:50 a.m. to China, Australia and the South Seas, and from 4 to 4:50 p.m. to Europe.

TURKEY—The correct operating schedule for TAP/TAQ of Ankara, follows: over TAQ (15.195), daily except Saturdays from 5:30 to 7 a.m. and on Saturdays from 6:30 to 8:30 a.m.; over TAP (9.465), weekdays from 1:20 noon to 5 p.m. and on Sundays from 11:30 a.m. to 4 p.m.

7 a.m. and on Saturdays from 6:30 to 8:30 a.m.: over TAP (9.465), weekdays from 12 noon to 5 p.m. and on Sundays from 11:30 a.m. to 4 p.m.
UNITED STATES—KGEI, San Francisco, Calif., now operates on 9.53, daily from 12 midnight to 3 a.m. and from 7 a.m. to 12 noon, and on 15.33, daily from 6:30 to 11:15 p.m. WCBX, New York City, N. Y., operates on 21.57, daily from 8 a.m. to 12:30 p.m.; on 15.27, weekdays except Saturdays from 1 to 3:30 p.m. and on Sundays from 1 to 2:30 p.m.; on 11.83, Mondays from 1 to 6 p.m., Sundays from 3 to 6 p.m. and daily from 6:30 to 10 p.m.; on 9.65, daily 10:30 to 11:30 p.m. and on 6.12, daily from 12 midnight to 2 a.m. WCAB, Philadelphia, Pa., operates on 21.52, weekdays except Saturdays from 12 noon to 3:45 p.m. and on Sundays from 12 noon to 3:45 p.m. and on Sundays from 12 noon to 2:30 p.m.; on 15.27, weekdays except Saturdays, 4 to 6 p.m., Saturdays 12 noon to 6 p.m. and Sundays 3 to 6 p.m.; on 9.59, Mondays and Thursdays 6:30 p.m. to 2 a.m. and Wednesdays 9 p.m. to 2 a.m., on 6.06, Tuesdays, Fridays and Sundays from 6:30 to 11 p.m. and on Wednesdays from 6:30 to 8:30 p.m. WNB1 of New York City, N. Y., operates on 17.78, daily from 9 a.m. to 4 p.m. to Europe; from 4 to 11 p.m. to South America, and on 6.10, from 12 midnight to 1 a.m. for South America. WKCA of New York City, N. Y., operates on 21.63, from 12 noon to 3:30 p.m. and on 9.67, from 4 p.m. to 1 a.m. to South America.

VATICAN CITY—HVJ, "Radio Vaticano," is at present operating as follows: on 15.12, Sundays frm 1 to 1:30 p.m., Tuesdays from 10:30 to 11 a.m. and wednesdays from 8:30 to 9 a.m. and on 6.19, weekdays from 2 to 3 p.m.

Notes and Data of Interest

Notes and Data of Interest ARGENTINA.—LRA1 (9.69), operates 10:30 a.m. to 1 p.m.; LRA1 (9.69) and LRA2 (6.18), operate Mondays through Fridays from 5:30 to 9 p.m. and on Saturdays and Sundays from 7 to 9 p.m.; LRA5 (17.83), operates Fridays from 4 to 4:30 p.m. (Place of the Compania de Seguros de Vida," P.O. Box 1-B, Santiago, operates evenings from 8 to 11:30 p.m.

cano. Compania de Seguros de Vida," P.O. Box 1-B, Santiago, operates evenings from 8 to 11:30 p.m.

CHINA—The Chinese station heterodyning JZJ (11.8), from 7 a.m. on, is believed by Desmond Callan of Readville, Mass., to be XGOK, Canton.

CUBA—COHI, P.O. Box 376, Santa Clara, is a new station, that relays COCH and the Cadena Azul (Blue network), nightly from 7 p.m. to 12 midnight or 12:30 a.m.

ENGLAND—A continuous program service for Europe is now being radiated over the Daventry stations as follows: from 12:57 a.m. to noon, over GSE (11.86) and GSW (7.23), and from 12:17 to 9:15 p.m., over GSA (6.05) and GRX (9.69). Special transmissions for Latin America, are broadcast from 3:50 to 6 and from 6:22 to 9:15 p.m., over GSF (15.140) and GSB (9.51).

FRANCE—"Paris Mondial" broadcasts to North America nightly from 8 to 12:30 a.m., on 9.68 and 11.885 mcs. News-bulletins in English are read at 8:03, 11:30 p.m. and 12:30 a.m. A talk in English on current topics is radiated at 8:15 p.m. A feature presentation consisting of a concert, drama or sketch is broadcast nightly at 9:15 p.m.

FRENCH INDO-CHINA—"Radio Saigon"

talk in English on current topics is radiated at 8:15 p.m. A feature presentation consisting of a concert, drama or sketch is broadcast nightly at 9:15 p.m.

FRENCH INDO-CHINA—"R a dio Saigon" (11.78 and 6:116), broadcasts in English from 6:30 to 6:45 a.m., news in English from 6:30 to 6:45 a.m., august Balbi of Los Angeles, Calif., reports the station is also being heard from 10:30 to 11:30 a.m. irregularly ground for Development of Development of Cateman, Announcements are made in German, French, Spanish, English and Spatari. Worthwhile prizes are awarded for the best and most distant reports received on each one of these programs. Unusual verifications are sent free of charge.

INDIA—VUD2 (9.59), Delhi, broadcasts an all-English program each morning from 7 to 7:30 a.m. with the news in English from 7:30 to 7:45 a.m.

ITALIAN EAST AFRICA—I2AA (formerly IABA) of Addis Abeba, is assigned the following channels: 4.89, 4.915, 4.965, 9.61, 9.65, 9.70.

ITALY—The "American Hour from Rome," broadcast nightly for North America, from 7:30 to 9 p.m., over 2RO3 (9.63), 2RO4 (11.81), 2RO6 (15.30) and IRF (9.83), is ushered in with a twittering bird signal, followed by the chimes of St. Peter's Cathedral. August Balbi of Los Angeles, Calif., writes he is hearing 2RO8 17:82) and 2RO4 (11.81), daily from 8 to 9 a.m.

JAPAN—The Federal Communications Commission is investigating a press report from Shanghai that Japan is broadcasting on the frequency assigned to RGEI (9.53) of San Francisco. JZK verifies with a new card.

MADAGASCAR—According to August Balbi of Los Angeles, Calif., "Radio Tananarive" (9.87), is being heard daily from 10 to 11 a.m.

MARTINIQUE—"Radio Martinique, "Fort-de-France, will only verify reports that enclose an international reply coupon. Operating on approximately 9.70, this station badly interferes with GRX (9.69). London, at times.

MEXICO—A Mexico City station, call un

a.m., is badly interfering with "Paris Mondial" on 9.68 mcs.

on 9.68 mcs.

NEWFOUNDLAND—Desmond Callan of Readville. Mass., writes that VONG (5.98), St.

Johns, signs-off along with broadcast station VONF (640 kcs.) at 8:30 p.m. The signal strength is good but modulation poor.

PARAGUAY—ZP8 (most recently reported near 9.64), "Radio Nacional," Coronel Martinez 274. Asuncion, operates nightly from 6 to 9:30 p.m.

PHILIPPINES WAYNERS

near 9.64). "Radio Nacional," Coronel Martinez 274. Asuncion, operates nightly from 6 to 9:30 p.m.

I'HLIPPINES—KZRH (9.635 and 6.10). "The Voice of the Philippines," Manila, is being heard from 5 to 11:30 a.m.; best near 6 a.m., according to C. H. Hodge of Longbaech, California. Who is the Manila station on 6.14 mcs., KZRM or KZEG?

POLAND—The Polish station heard on 11.99 mcs., during the early days of the war was HFC, a portable operated by Polskie Radio, whose location was known only to high officials.

PORTUGAL—"Radio Nacional," Lisbon, is believed to be operating as follows: on CSW4 (15.215), 7 to 9 a.m. to India and 12 noon to 1:30 p.m. to Angola; on CSW6 (11.04), 1:35 to 5:45 p.m. to Angola; on CSW6 (11.04), 1:35 to 5:45 p.m. to Angola; on CSW6 (12.04), 6:45 to 9 p.m. to North America.

PUERTO RICO—Broadcast station WKAQ. San Juan, relays sustaining programs of WCAB and WCBX, while WNEL of San Juan, relays well as with the Spanish National Anthem, and a clock chiming the quarter hour, followed by the news in Engish, read by a woman announcer.

SWEIDEN—The program for North America, is broadcast over EAQ (9.86), from 5BP (11.705), Wednesdays and Salurdays from 8BP (11.705), Wednesdays and Salurdays from 11.505 and 11.505 and 11

and over, is transmitted as an aid in tuning in the stations.

SWITZERLAND—The regular broadcasts for North America are now being radiated by HBL (9.34) as follows: Mondays and Wednesdays from 8:45 to 10:15 p.m.

U. S. S. R.—RV96 (15.41), Moscow, is being heard after 6 a.m. almost daily. RV96 (6.03), is being heard from 8 to 9:30 a.m. and RV96 (9.52), is being heard irregularly from 9:30 to 10:15 p.m.

The North American transmission from Moscow, is heard best over RNE (12), nightly from 7 to 8:50 p.m. RNE also operates from 9 p.m. to 1:30 a.m.

UNITED STATES—Watch for short-wave broadcasts direct from the front lines. NBC's reporter on the Allies side is General Henry J. Reilly; on the German side is Warren Irwin.

The American Telephone and Telegraph Company are operating two new 400 watt short-wave telephone transmitters at Hialeah, Florida. One operates on 10.79 and 14.51, the other on 10.197 mcs.

10.197 mcs.

YUGOSLAVIA—The new 10.000 watt transmitter at Belgrade is transmitting nightly to North America, from 7 to 9:05 p.m. on either 15:24 or 11.74 mcs. A horn signal of about 12 notes is repeated several times before the station signs-off with the National Anthem. The same transmitter broadcasts daily from 3:40 to 4:15 p.m. in English, on a frequency of 9.505 mcs.

VENEZUELA—Earl Roberts of Indianapolis, Indiana, reports reception of YV3RF (3.49) and YV5RV (3.50) on the tropical band, near 8 p.m.

Television

Television

Perry Ferrel of Linwood, New Jersey, informs me that W2XAB, the new CBS television transmitter in the Chrysler Tower in New York City, went on the air for initial tests on October 12. Sound transmissions are made on October 12. Sound transmissions are made on a frequency of 55.75 mcs.: visual transmissions on 52.25 mcs. . . W2XBS, the NBC television transmitter in the Empire State Building, New York City, is now telecasting afternoons, Wednesdays through Sundays at 2.30 p.m. and evenings, Wednesdays, through Fridays at 8.30 p.m. and on Saturdays at 9 p.m. . . Very good visual reception of W2XBS was recently had on a television receiver mounted in a plane 21,600 feet above Washington. D. C. The airline distance between the two points is more than 200 miles.

Last Minute Notes

FREQUENCY CHANGES - D.R.-HIIS back

GUATEMALA-TGWB to 6.42.

GLATEMALA—TGWB to 6.42.

HANTI—HH3W to 9.78.

NEWFOUNDLAND—VONG to 9.475 mcs.

GENERAL NOTES—No Colombian or Venezuelan stations will be allowed to make English
announcements during the duration of the war.

CUBA—According to John Larsen of Geneva, New York, stations COCA and COBX have not been heard recently.

BRITISH HONDURAS—ZIK2 (10.6) has replaced ZIK3 (5.3).

SOUTH AFRICA—South African amateurs left the air on Sunday, October 29, for the duration of the war.

tion of the war. YUGOSLAVIA—According to Earl Roberts of Indianapolis, Indiana, the official calls for the new 10.000 watt Belgrade, Yugoslavia, station are: YUA/YUB (6.100), YUC.YUD (9.505), YUE (11.735) and YUF/YUG (15.24).

SHORT WAVES IN THE WEST By John D. Clark

(All Times Listed Are Pacific Standard)

China

China

Station XGX (formerly XGOX and XGOY) has shifted frequency from 17.8 to 15.2 meg. for the daily 6 to 7:40 p.m. transmission to North America. News in English is released from 6:50 to 7 p.m., followed by comments in English on current topics from 7:05 to 7:15.

XPSA, KWEICHOW—Still being received daily on approximately 6.98 meg. from 2:30 to 8 a.m., despite the fact that verifications received from the station list frequency as 7.14 meg. Relays news in English from XGX (11.9 meg.) at 6 a.m.

Relays news in English from XGX (11.9 meg.) at 6 a.m. XMHA, SHANGHAI—Jumping around on the dial between 11.85 and 11.91 meg., but still maintaining regular 4 to 8 a.m. schedule. Verification gives frequency as 11.85, but often heard on high frequency side of XGX. Broadcasts American news commentary at 6:15 a.m. XOJD, HANKOW—Seems to have shifted frequency from 6.85 to 6.88 meg. to avoid code interference. Now being reported as early as 2 a.m., although schedule should be 3 to 5:30 a.m.

interference. Now being reported as call, and 2 a.m., although schedule should be 3 to 5:30 a.m.

CRY9, MACAO—Again being received on the Pacific Coast with fair volume on 6.08 meg. Announced schedule is Tuesday only from 5:30 to 7 a.m. Announcements are in Portuguese, English, and Chinese.

XGOK, CANTON—Now operated by the Japanese and on the air from 2:30 to 5:40 a.m., using 11.81 meg. Special program of news and comments in English at 5 o'clock.

XGAP, PEKING—Also in the hands of Japanese. Reported irregularly near 6:45 a.m. on about 9.56 meg., sometimes blocked by KZRM, XOY, CHENGTU—Again reported by several listeners on 9.37 meg. from 6:45 to 7:30 a.m. after being off the air for a short period. Still no reports on XOZ which is scheduled to be on 15.51 meg. at the same time.

UNIDENTIFIED—A powerful new Oriental has appeared on 9:51 meg. near 5:30 a.m. as we are going to press. This may be XGX. Chungking, using this assigned frequency in place of 11.90 meg. during the winter months.

Another new Chinese broadcaster is on approximately 7.95 meg. at 5:30 a.m.

Philippines

... Another new Chinese broadcaster is on approximately 7.95 meg. at 5:30 a.m.

Philippines

KZIB, MANILA—Latest verification gives schedule as 3 to 6:05 a.m. and 5:30 to 11:40 p.m. on 9.50 meg. The morning transmission is received with excellent volume on America's west coast, and the evening broadcast is fair after 10:30.

KDB, MANILA—Phone station heard regularly on 17.95 meg. at 4 p.m.

KZIKH, MANILA—Now broadcasting simultaneously on 6.13 and 9.57 meg. from 1 to 7 a.m., although reception on the lower frequency is often interfered with by other Oriental stations.

KZIB, MANILA—Now using an additional frequency of 6.04 meg. from 3 to 6:05 a.m. Do not confuse this with the new KZRB on 6.00 meg. which is on the air at the same time.

KZRH, MANILA—Now announcing as "Voice of the Philippines." Has shifted frequency to approximately 6.11 meg. to avoid interference with code stations.

Australasia

with code stations.

Australasia

VLW2, PERTH—Several listeners have reported reception of a new Australian broadcaster on approximately 9.56 meg. near 4 a.m. This may possibly be the new Perth station VLW2 which was scheduled to begin operations soon with 5,000 watts on 9.56 meg.

VLR3, MELBOURNE—Has been remaining on the air until 6 a.m. since the war started in order to relay news from London at 5:30 foilowed by local news. The 11.88 meg. frequency is only used until 4:15 p.m., PST, and a change-over is then made to 9.58 meg. Excellent reception is now available on the lower frequency from 10 p.m. to 6 a.m.

ZL1, ZL2, WELLINGTON—A last-minute unconfirmed report states that another new Australian is broadcasting simultaneously on 6.09 and 9.54 meg. near 3 a.m., the later frequency heterodyning VPD2 in the Fiji Islands which is on the air at the same time. It is possible that this is the new New Zealand National Station which has been assigned frequencies of 6.08 and 9.54 meg.

VK9M1, M.V. "KANIMBLA"—Again being heard irregularly after a silence of several months. Usually signs off with "God Save the King" on 6.05 meg, near 4:15 a.m.

2ZB, WELLINGTON—Three listeners report reception of this one on 6.96 meg. signing off one Saturday morning at 4 a.m., but not heard again.

Japan

Japan

OVERSEAS PROGRAMS — Although the Broadcasting Corporation of Japan states that JZK (15.16 meg.) and JZI (9.535 meg.) are both carrying the 9 to 10.30 p.m. and 4 to 6:30 a.m. transmissions, only the latter is audible on the Pacific Coast as we go to press. It is possible that a changeover from JZK to JZJ (11.8 meg.) may be in process but JZJ has not been reported as yet. . . JZK (15.16 meg.) has been heard with good volume from 5 to 6 p.m., since replacing JZL (17.78 meg.). JVH, NAZAKI—Back on the air again relaying the regular Nippones network programs in the carly evening. May be heard on 14.6 meg. with gongs for time signals at 7 p.m. nightly.

meg. with goings for time organic at , p.m. nightly.

JVA, NAZAKI—Phones on 18.91 meg. near 5 and 10 p.m. irregularly.

JIE, TYUREKI, TAIWAN — Stations JIE (7.295 meg.) and JIE2 (9.695 meg.) located in Tyrucki, Taiwan, and relay the programs of JFO (9.63 meg. from 6.05 to 7:20 a.m. Both are heard in all parts of Western America with excellent volume.

UNIDENTIFIED—A powerful new Japanese broadcaster has been logged on about 6.09 meg. near 1 a.m.

East Indies

VPB, COLOMBO, CEYLON—After returning to the air for a few brief test transmissions, this transmitter has now closed down its short wave relay and operates only in the broadcast band.

YDD, BANDOENG, JAVA—Heard irregularly on 6.06 meg. from 2:30 to 5:30 a.m. with programs of native music. This station does not relay programs of the regular Javanese network.

YDN, MEDAN, SUMATRA—Now working on 7:.22 meg. from 7:30 to 11 p.m., and from 2:30 to 6 a.m. As yet only reports on morning reception have been noted.

PLE, BANDOENG, JAVA—Operating on phone daily at 4 p.m., and often at 11 p.m., using announced frequency of 18.83 meg. Received with tremendous volume on Pacific Coast. Uses inverted speech almost continuously, but may be identified by waving carrier which is poculiar to all Javanese Government, phone stations.

YHF, MEDAN, SUMATRA—Another phone station which works on about 9.93 meg. and is usually heard near 3 a.m. with good volume. When poor reception conditions prevail on this frequency, YBG (10.425 meg.) is used in the circuit.

UNIDENTIFIED—A new and unidentified Java station has been reported on appropriented.

circuit.

INIDENTIFIED—A new and unidentified Java station has been reported on approximately 4.85 meg. (just above Calcutta's VUC2 on the dial) near 5 a.m. Signals of the newcomer are slightly weaker than those of YDE2. Solo, Java. which is on 4.81 meg. at the same hour.

PLV, BANDOENG, JAVA—Heard on phone using plain voice with tremendous strength on 9.42 meg. about 6.50 a.m.

India

PLV, BANDOENG, JAVA—Heard on phone using plain voice with tremendous strength on 9.42 meg. about 6:50 a.m.

India

VUD2, DELHI—Now being heard on a new frequency of 5.995 meg. from 4:30 a.m. until it fades out shortly after 6:30.

VTD4, DELHI—A late and unconfirmed report indicates that this transmitter is again being received on 15.29 meg. from 6 to 7 p.m., with English news bulletins at 6:50.

VUB2, BOMBAY—This one is consistently reported from 1 to 3 a.m. on 9.55 meg., although scheduled to work only from 6:30 to 8:30 p.m. and 10:30 p.m. to 12:30 a.m.

VIC'2, CALCUTTA—Verification gives schedule as 11:06 p.m. to 1:06 a.m. on 9.53 meg., and 3:30 to 9 a.m. on 4.84 meg. Many fans have logsed the morning broadcast near 5 a.m. but so far as we know there are no reports of actual reception on the higher frequency.

VVM2, MADRAS—Announcement heard on 4.92 meg. near 5 a.m. indicates that this station is also on 11.87 meg. from 12:30 to 1 a.m. every Monday. Wednesday, and Friday.

VVD3, DELHI—Probably the most reliable Indian station now being heard in this country. Way be picked up with excellent volume on 9.59 meg. from 3:30 a.m. until it begins to fade out shortly after 7 a.m. News in English is broadcast daily at 4:30. and the newscast from London is relayed at 5:30.

Indo-China

"RABIO SAIGON"—Seems to have again altered its schedule. Now heard on 11.78 and 6.13 meg. simultaneously, signing off at 7:50 a.m. with good signal. A woman announcer states in English that "this is a special broadcast for the United States. We do not expect that many listeners in that country will hear this transmission, but we would appreciate reports to be addressed to P. O. Box 412. Saigon." Programs in English are released on 6.13 meg. from 3 to 3:45 a.m. several fans report reception of "Radio Saigon" on 11.78 meg. near 11 p.m., but we believe this is really MTCY of Hsingking, Manchukuo, which has lately been heard with excellent volume on that frequency.

Siam

HS4PJ, BANKOK—Pome station working on 17.74 meg. near 4 p.m.

Miscella

HSP, BANAO... 17.74 meg. near 4 p.m. Miscellaneous

p.m.
that Moscow's RV96 (15.18 meg.) is now reaching the Pacific Coast from 8:15 to 11 p.m. that VIG of Port Moresby. Papua, is on the air second and fourth Saturdays of each month from midnight to 2 a.m., according to verification. However, actual reception has been reported only on the second Saturday.

MANUFACTURER'S LITERATURE

James Millen Manufacturing Co., Malden, Mass., have issued their first catalog. Many new ideas are incorporated within the design of many of the parts. Among the transmitting equipment will be found an assortment of variable condensers having several outstanding features, such as compact assembly and the provision for the tank coil to be mounted directly on the condenser assembly. This catalog also contains many other items used in construction of both transmitting and receiving equipment. A new phenolic bearing the name QuartzQ is used in many of the parts to afford excellent insulation quality at low loss. Coil forms using this material are available with special mountings, and the constructor may wind his own coils and use these lo-loss forms for rigid support. A new type flexible shaft is also shown which features a ball-andsocket arrangement for least possible waste motion and to gain a maximum transfer of power to the condenser being driven. (RADIO NEWS No. 1-106.)

Chicago Wheel & Manufacturing Co., Chicago, makers of the popular HANDEES tools have recently published a new catalog describing all of the products of their manufacturer. Many of these are to be found in a radio shop and in industrial plants engaged in this, and allied fields. Many of our readers are engaged in metal or woodworking as a hobby or profession, and many of the items illustrated and described will find application for making work more easy and more efficiently accomplished. A copy is available on request. (RADIO NEWS No. 1-107.)

The General Cement Mfg. Co., Rockford, Illinois, have released their new catalog, No. 140, which contains a complete listing of all products manufactured by this concern. Many different varieties of solvents for use in radio manufacture are listed, together with a large assortment of accessory items. Description is also given on Cements, coil dopes, compounds, crayons, dial-cables, enamels, grille cloth, grommets, knobs, record cleaners and solvents, rotary switches, polishes, repair kits, tools and various other items too numerous to mention. Many of the items are especially designed to aid the radio serviceman in the care and repair of consoles. These will appeal to those servicemen who make a practice of keeping a customer's set in good condition and exercise proper care in handling the property. (RADIO News No. 1-103.)

Shure Brothers, 225 W. Huron St., Chicago, Ill., announce their new catalog, No. 152, which is just off the press. A complete listing and description of all of the products of their manufacture are given, together with a complete explanation of "Stop Feedback." This tells in everyday terms how this may be accomplished by using the proper microphone. All types are covered and the features of each discussed. Special types for amateur applications are also shown. These make use of a built-in r.f. choke to offset the tendency of the mike to pick up extraneous currents present in close proximity to the unit.

Many phono-pickups and associated units are described, as well as a selection of replacement cartridges for use in servicing present pickups. (RADIO NEWS NO. 1-104.)

A new 160-page catalog has been issued by the Burstein-Applebee Co., Kansas City, Mo. This contains hundreds of new items in both the radio and electrical fields. Up-to-the-minute PA equipment is completely described and illustrated. All the latest test equipment is shown, together with a complete assortment of microphones and accessories for use in conjunction with modern installations. Many new model receivers in both communication and broadcast types are described. The book is arranged for ease in locating any particular part with a minimum of time and effort. (RADIO News No. 1-105.)

National Union Radio Corporation released from its Newark headquarters this month a service equipment encyclopedia for use by N.U. distributors throughout the country.

The compilation is 8½ by 11 page size and includes, in addition to listings of National Union tubes, condensers and panel lamps, and information on N.U. gift merchandise, the complete catalogs of leading instrument manufacturers, such as, Jackson, Precision, Supreme, Triplett, Webber, and Weston.

The book is provided with tabbed index sheets for ready reference.

The N.U. service equipment encyclopedia is said to be the only publication of its kind in the field which carries under one cover complete specifications, illustrations and technical data on more than 150 radio service instruments and shop accessories.

National Union state that, while copies cannot be supplied directly to retailers, all distributor salesmen handling the National Union line are provided with one of the books so that dealers may see it. (RADIO NEWS No. 1-108.)

Radio City Products Company has just issued the new 1939-40 edition of its catalog. The book encompasses the complete RCP line of test equipment—tube testers, combination tube and set testers, analyzer units, signal gen-

erator and special instruments. Under each model illustrated the performance specifications and price are listed. Inquiries are invited for special industrial electrical test units and production line testers. In a Foreword to the book appears this statement: "The R.C.P. trade-mark is just as much an assurance of confidence on printed page (advertisement, correspondence or catalog) as it is on every company product."

Copy of new 12-page Catalog, No. 121, can be obtained on request from Radio City Products Company, Inc., 88 Park Place, New York City. (RADIO NEWS No. 1-102.)

The new Majestic Catalog is off the press, incorporating illustrations and descriptions of the forty-one models of Majestic Radios that comprise the Majestic 1940 line.

The latest Majestic models which have made their bows to the radio trade and public appear for the first time in the pages of this new catalog. Push-Button controlled portable; 2-Wave Band Aeroplane Dial Table Model, the new type Majestic Rotoscope Antenna on the new Majestic Console, and many other Majestic "firsts" are illustrated.

The color scheme of the catalog is blue and gold. The front cover illustrates a swooping Monarch of the Air over a world of cities. The first inside pages introduce the Majestic personnel and following is the impressive array of Majestic receivers. Orange background brings out the darker tones of cabinets in artistic manner.

The back pages of the catalog show the different dealer helps. Newcomers in this series are complete newspaper mats and advertising helps, a Neon sign and a new console display. (RADIO NEWS No. 1-101.)

Just off the press is an eight-page booklet, completely illustrated in color, describing the unique process of molten-welding copper to steel in the manufacture of Copperweld. The booklet describes the rolling, drawing, and stranding of Copperweld wire and strand, and also describes the manufacture of Copperweld ground rods. Write to the Advertising Department of Copperweld Steel Company, Glassport, Pa., for a free copy. (RADIO NEWS No. 1-100.)

Hipower Crystal Co., Chicago, are featuring their new Hipower "Emeralds" and at reasonable price. The manufacturers claim exclusive grinding methods and large production has made possible a better crystal at lower prices for the amateur operator. The revised regulations covering amateur transmitter stability have made the selection of accurate crystals more important than ever before. Catalog "E"

is available from the Hipower Crystal Co., 2035 Charleston St., Chicago, on request or from this publication (RADIO NEWS No. 1-109.)

NTRODUCING a new service to RADIO NEWS readers. Each month we will print short reviews of the leading manufacturers' literature. Under each review will appear a reference number (for instance, the Hipower Catalog number this month is, RADIO News No. 1-110). All you have to do is to fill out the coupon at the end of the page indicating by number the catalogs you wish to receive, and we will do the rest. There is no charge, unless the review says that there is, and then that is charged by the manufacturer, not us. Each coupon is good for the time limit stated thereon, and no guarantee is made by us that the manu-(Continued at top of next column)

U. S. Army Radioman

(Continued from page 9)

there is a strange gulf between them. At first he cannot account for it, but gradually it dawns on him that he has been acquiring a technical education, he has traveled over much of the world; he has boxed, wrestled, ridden horseback, swam in the beach at Waikaki, and done a hundred other things that are beyond the imagination of even the most successful of his pals.

In town, the difference is even more marked, for Joe walks erect, with military bearing. There is a gulf between him and his former friends. By the time the two months are up, Joe is glad to get back to the Army.

During his second enlistment, Joe is promoted to the rank of Corporal, and receives \$42 a month, all clear, the first year; the following two years he gets \$2.10 more each month as an extended service "fogey" or bonus. His extra pay for marksmanship continues, and on passing an examination he is sent to the Army Signal School at Ft. Monmouth, New Jersey. Here he is taught all of the subjects he received at his first Post schools, but in addition to these subjects he is trained in advanced methods for operating and repairing the latest and finest of radio equipment, both civilian and military.

Joe is by no means "tied down" in the Army. Every three years his contract of enlistment expires, and in the mean time he can always request a "discharge by purchase." The amount he must pay to receive this "purchase discharge" depends on whether he is on duty in the United States or in a foreign country, and on the length of his service, but in any case the amount is not great, the maximum being \$120 for soldiers who are in America, and have served only one year.

If Joe stays with the colors for 30 years, he can retire at the age of 48 at a rate of pay based on three-fourths of his active duty pay, plus \$15.75 per month added for quarters allowance.

facturer will send out catalogs to all who ask for them, though they usually

have done so in the past. We merely forward your request to them.

RADIO NEWS, Catalog Dept 608 South Dearborn Street, Gentlemen: I have checked the literature I st an article for which I must pay, I e	Chicago, Illinois.	acturers send me. If I have checked
an arricle for which i must pay, i e	•	
I-100 I-101 I-102	FREE LIST I-103 I-104 I-105 I-109	1-106 1-107 1-108
Name		
Address	• · · · · · · · · · · · · · · · · · · ·	
Occupation	• • • • • • • • • • • • • • • • • • • •	
Call letters, if any		This offer expires February 8, 1940.



THERE'S a good reason for the high signal-to-noise ratio in the "HQ-120-X." The first tuned circuit of any receiver controls the signal-to-noise ratio. When an antenna is coupled to this very important circuit, there is usually a detuning effect. This detuning effect lowers the signal-to-noise ratio. The antenna compensator on the "HQ-120-X" provides a control for restoring resonance, regardless of the effects of the antenna system. In high gain, highly selective circuits this control becomes a necessity if peak performance is to be had. Try an "HQ-120-X" and note its superior signal-to-noise ratio.

An improved highly efficient noise limiter; accurately calibrated main

dial; band spread dial calibrated for 80, 40, 20 and 10 meter amateur bands; sensitive "S-Meter" and variable selectivity crystal filter are a few of the other features which have made the "HQ-120-X" one of amateur radio's most popular receivers.

WRITE FOR BOOKLET

RN-104

HAMMARLUND MFG. CO., INC. 424-438 W. 33rd Street, New York City

Please send 16-page booklet.

Name....

Address....

City.....State.....



Canadian Office: 41 West Ave. No., Ilamilton, Ont.

HAMMARLUND



Centralab

UNIVERSAL SPLIT-KNURL CONTROL

Sh! It's a dark dank secret . . . known only to several thousand service men . . . it takes a special shaft to fit the knobs on many of the new (1938-39-40) sets.

So, instead of tearing your heart out think ing up new cuss words, get in touch with your nearest Centralab jobber for a Uni-versal Split-Knurl control with the shaft that cuts as easily as butter.

Shaft is brass—3%" long from mounting surface. For switch type add Midget Radiohm switch covers K155, K156, K157, or K158. Be sure you say "Centralab."



NEW TURNER 44X CRYSTAL Selective Directional

Selective Directional
Choose the sound you want
to amplify! Handsome
satin-chrome finish; trouble free operation. 13-15
DB differential between
front and rear pick-up eliminates audience and background noises. Moistureproof crystal; blast and mechanical shock proof; Level
-58 D.B. with 25 Fi.
cable set. Range 30-10,000
cycles. 90° Tilting head.
Free wiring diagrams.
Write for Free Catalon

Write for Free Catalog
The TURNER CO.

With 25 Ft. Cable \$2750 Set 908 17th St. N.E. CEDAR RAPIDS, IOWA

icensed Under Patents of The Brush Development Co.



The smallest retired pay he could receive, even if he were only a private, is \$35.43 per month; the largest is \$133.87, in the case of a Master Sergeant. If Joe continues to advance at his present rate he is certain to reach the grade of Technical Sergeant before he retires, and this will pay him nearly \$100 per month for the rest of his life. If we figure interest at 3%, this means the same thing as having \$40,000 in the bank. What civilian radio jobs can guarantee that a man can retire at the age of 48 with that income?

Sounds almost too good to be true, doesn't it? That isn't all, either. Joe, or any other soldier who has had more than 20 years of good conduct service, can live, free of cost, at the United States Soldiers' Home, in Washington, D. C., where the veterans have all the recreational and entertainment features of a rich man's club, and in addition have their own Soldiers' Home Band to play stirring marches reminiscent of their active service days under the flag.

Joe is only 48 years old when he retires—much younger for his years because of his active, outdoor life and exercise than most men who spend their lives in the drudgery of inside work. He has his \$100 a month, and with that as a back-log, he can start a new career in civilian life in any number of radio specialties that he learned while he earned,-following the flag in the Signal Corps of the United States Army!

Hamchatter

(Continued from page 37)

working a YV, on 20, a K6 or K7 would call him. He says it's not ham radio, more like commercial stuff.

Herbie, GEJ, says that the auto qrm is so bad on ten, that if he ever gets back on five, he'll never agn mention those squishing receivers.

GOU worked a W6 on ten who said he was in a submarine, 90 feet under water. Ernie is waiting for his card. Incidentally the boy on the sub is using a three element beam and 720 watts. [Ilmmmmm! Ed.]

The five meter band is practically deserted, but 2½ meters is pretty active. Almost as many on as there were on 5, a year ago.

DRL has a new recording outfit and is going to make records of the gang.

CAV is back on ten after a long absence. Using 420 watts.

ISC is rebuilding and is going to increase pwr to a KW.

LYH has built a new beam which really beams. Almost every station around Boston has or is planning on having a beam.

WV has his new 10-20 Mims up and it is working f.b.

FBX purchased a UHX-10 for use on the boat on which he is radio operator (probably be on ten).

GNWQ is back in town agn. He is attending Harvard Business School.

CIB put up a GOU "special variety Y match antenna" and thinks it's pretty punk. Most of the boys who use it think it's the nuts, though. He'll have a 3 element beam soon.

EHV who has a Collins 500 watt job is working for his special 1 kW, outfit from the same

his harmonic.

LEV who has a Collins 500 watt job is working for his special 1 KW, outfit from the same firm.

KZD after trying out 20 fone for one week is back on ten.

RELIABLE" Ed (Michigan City) Lewis posts us:
Announcing a newcomer in our midst—Theodore "Ted" Emmons. W9AEO. Ted has a very schnozzy lookin' rig running 200 watts to a pair of T40's. Fortunately he has a lot of room in the back yard for a ½ wave sky wire, a 250 ft. doublet fed by a twisted pair. Guess all thocal boys helped Ted iron out the bugs before he went on the air. Even the Army Net gave an opinion on harmonics. Ted's XYL sez she's not converted yet but we're givin' odds that she will

soon be an enthusiast. We all have our fingers crossed fer ol' man BCL Trouble. Understand Ted received a mysterious phone call threatening dire consequences. Teh, tch, to what ends these practical jokers will go. It's all in fun, Ted!

these practical jokers will go. It's all in fun, Ted!
WIVML has acquired his class A ticket and a new crystal mike but still maintains that he prefers CW. Ken's old sky wire useta light up the neighbors' garage light so he put up a new one which not only lights up the garage but also the front porch. Fevvensake, Ken, don't put one up that lights the bedroom!
WHOZZ has been assisting WHLNH and WHNKB in their plating shop. It's nice that the hams help each other thataway. Joe sez he has been makin' so many changes in the ol' rig that he don't know where he's gonna put all the parts.

he don't know where he's gonna put all the parts.

That sure was a nasty crack that Steve Early, the President's secretary, made about the hams deciphering government code messages and divulging their contents. Hope he gets a flood of protests!

Fred R. Allen, W9ETE of Gosport, Ind., is the new 2nd trick op, for the Monon Ry, at Michigan City. Fred is strictly a CW man. Doesn't get enuf key work on the job, apparently. He called on 90ZZ and wanted to see the boy that was a ham. Fred, don't you remember, he calls himself "Old Black Joe?"

w210P burns in with:
The neighbor of an amateur, with some personal grievance, has instigated a law suit against the ham. Samuel Ellner, W2TC, erected a fourteen foot tower on his one story house to support a twenty meter rotary beam. When it appeared one of his eighteen neighbors objected to the structure W2TC applied for a building permit to avoid any legal complications. The original application was denied by the Building Commissioner. The appeal was immediately filed; and Mr. Ellner hired an attorney, Robert Birkhann of Lawrence, Long Island, to represent him. Birkhann argued that W2TC should be permitted his beam because it was a usual accessory necessary for the operation of his amateur transmitter Further report on the case will appear here. Meanwhile W2TC has an injunction for the time being, and the beam is still up. Hi!

snould be permitted his beam because it was a usual accessory necessary for the operation of his amateur transmitter Further report on the case will appear here. Meanwhile W2TC has an injunction for the time being, and the beam is still up. Hi!

DX isn't what it used to be, but it could be lots worse. Twenty meters, as usual, is supplying most of the meat. Morning DX is by far the best. Japanese stations are coming through fairly well, among them J2OV, J3DG, and J8PG. Recently KA1HR has broken through at 7PM Eastern Standard Time. Among those to work him were W2IOP, W3QP, and W9VDQ.

In the morning KA's are the most consistent DX with KA1ME; KA1HR; KA1FG; KA1AF; KA1FF; KA1LFF; WA1LZ; and KA1LB all coming in quite well.

Asians are well represented, although XU8MI; XU6K; XU6DX; J2OV; J3DG; and J8PG seem to be the best of the lot.

Some of the other things to be worked are U1AD: UK3DO; XE1PL; XE1D; XX1M; K4FCV; CX1CX; CX1BC; XSV1SM; P17B; CE3DG; PY2CO; U5AH; EA5A, XE1CM; OA5L; OA4I; PY5BF; I1MH; I1KN; CX2AJ; EA7AV; PY2HT; XE3W; XE1AM; LU2CW; K7BAQ; TG9BA; CE3BF; CE3AJ; KA1HS; TISAB; ES6G; VP7NA.

XSV1SIM is operating in the South Pacific, at the present time.

CX2AJ lost about 500 QSL cards sent to him. Exactly how, we don't know, but the second district QSL manager is certainly showing the real amateur spirit in getting some of them back. Hank printed up forms which requested a duplicate card and sent them to most of the second district extations he's worked (Are there any that CX2AJ hasn't:) The results so far are only fair, but it is a mighty fine gesture on the part of W2SN.

While on the subject of QSL's; all of us could afford to at least co-operate with the QSL managers who are doing such a fine piece of work. Many hams don't even claim their cards which pile up at the bureau. A recent visit to a W2SN just sent out tracers to a list of over 125 W2's whose call begins with A—who have unclaimed cards. Just multiply 125 by the letters in the alphabet and you see what they are up against!

W8AU is still workin

bands; and last but not least, conditions got good!

The reports previously circulated that W3BES would be out is evidently unfounded, if the ORS Party is an indicator.

There is a movement afoot to cut the time of the ORS parties from 20 hours to 15 hours. It sounds logical enough. There are not nearly as

many ORS stations active in a party as amateurs in the SS, yet the contest is one half as long. The move to limit the time to 15 hours would eliminate the endurance element and make it a pure test of operating skill.

W?HMJ and WSOFN are canvassing the ORS stations, and if sufficient interest is shown, the change will be formally proposed to the ARRL. East Coast ORS stations are asked to drop a card to W2HMJ; others to W8OFN. W3DUK and W8AU were heard conjuring up a KA for the SS.

and WSAU were neare constant the SS.

W9UTB, always a threat in Illini, is only going to work 7 MC.

W9VES has been using W9VFZ's bug; he'll probably keep it until the SS is over, hi. The super W2 club did not materialize. The New York gang was just too busy to organize.

probably keep it until the SS is super W2 club did not materia York gang was just too busy to organize.
Odds are that the Frankford Club of Philadelphia repeats its SS triumph.
There should be a handicap to fellows with a QTH like Togganoxie; Shaneateless; Chateaugay: Damariscotta; Ishpeming; or Szentgotthard. A handy trick the SS'ers use is to ignore the local town name and send the most convenient one nearby. For example—Upper Darby, a suburb of Philadelphia, becomes plain Phila during the contest. Strictly speaking it is legal and within the rules, since technically Upper Darby is a part of Philadelphia proper.
Poorest represented large town in the SS is New York City. State-expected - to - be - rare - which never-is-department: North Dakota. W9ZOP and W9ZOU can usually be counted on. W9EIG/9 is also there.
Two and a half meters has produced no amazing occurrences on Long Island. W2LJJ of East Rockaway reports W2BZB from Palisades. N. J. a consistent R7/8 and W2JND at Syosset, the North Shore, a good Rs/9.
W2JND has worked several W1's, but being only across water, it represents only fair DX. W2JND and W2EZB have worked each other, a distance of 30 miles.

BZB has a 5 element beam; JND a 3 element beam.
W2MLO is using a fixed beam 70 ft. high.

JND a 3 element beam.

W2MLO is using a fixed beam
70 ft. high.

W2KTW is still being heard
on the Island.

W2LJJ is using an RK34, as
is W2LJJ is using an RK34, as
is W2LJJ is still quite inactive.

W2JZX is still quite inactive.
There's a hig blank in East
Rockaway where W2AZ's three
85 ft. masts used to start.

W9RJM, whose last name is
Ham, has a fine portable mobile
rig in his automobile. On the
East Coast, where he is operating, Charlie has received R9 from
all districts and Hawaii.

W9RJM uses a second hand
airplane generator for power.
The receiver is an automobile
suber with a converier; the
transmitter runs around 50 watts
input.

transmitter runs around 50 watts input.

Brooklyn Technical High School's Radio Club has probably got the largest amateur staff of any high school radio club in the country. Hams in the club include: WYRZP; W2LBC: W2LDY; W2LJU; W2LOE: W2LOR; W2LDY; W2LYP; W2LWC: W2LVE; W2LZU; W2MQP; W2LVE; W2LZU; W2MQP; W2MN; W2MNM; W2MIV; W2KNE; and two teachers. W2GWK and W2MST. The school, besides housing W2CXN, is headquarters for WYNE as well as the emergency station of WNYC. The radio club transmitter ends up in a pair of T55's. Receiver is an RME.

W2LOE is President of the club which holds television meetings Monday; code classes Tuesday; and elementary theory on Friday.

Brooklyn Tech boasts of several hundred amateur alumni.

on Friday.

Brooklyn Tech boasts of several hundred amateur alumni.

WYKZP is trying cathode modulation on ten. To date he has had not QSO's because he doesn't trust the quality. Incidentally he is using a plate transformer for audio work.

The Nassau Communications
Association continues operation with WZHR as the helm.

WZHO and WZTC are first and second vice-President respectively.

and second vice-President respectively.
W3EVA, the man with the tape transmitter told us that he built the entire thing from the scrap heap. Bob has a piece of equipment that cost almost four hundred dollars without the

tape puncher. The entire outfit is worth nearly seven hundred dollars and represents ham ingenuity at its best.

We should have gotten out an extra for this one. OY2C has been reported on 7 MC in the early morning. On November fifth around 6 P.M., a tone modulated signal broke up the low frequency end of 40 meters. For some time it sounded like a pipe organ, then two voices, on different frequencies, but comparatively close, started working break-in talking a foreign tongue. Many stations noted it, and reports concerning the incident would be appreciated.

W.O.T., the "old timer" from Oceanside, is working on a new rotary beam. Kirk just treated himself to a HQ120 and now spends all his time thinking about the stuff he missed when the

band was good. W2OT worked his first ZS on phone just before they left the air.

W2HLJ is going in for some rebuilding.

W2MET with a mice shiny new HQ120 and has started work on a transmitter that will match. W2IYI, off the air for two years, threatens to come on again. The 40 meter crowd that we spoke of in the last issue must have been embarrassed by the publicity because they don't seem to be together much. Did the QSO's get too involved?

SA4AB, heard on 14 MC. in the morning claims to be "somewhere in Europe."

LX1SS may be all right, but for the time being we won't classify him as DX.

(Please turn the page)



All Hytron transmitting tubes are economically priced and have been designed for extremely efficient operation with low-cost radio parts. Thus the omateur makes a dual saving. Further advantage is that Hytron tubes require no voltages in excess of 1000 for full output.

Hytron transmitting and special purpose tubes are backed

exclusive manufacture of radio tubes. The Hytran Corporation, the originator of the now popular Bantame "GT" series tubes as well as the pioneer of the ultra-small low-drain Bantam Junior* pentodes for wearable hearing aids.

\$4.50 net

HY5.IZ

* Trade-mark registered.

HY51B

Hytron tubes available at leading distributors.

131 watts

HYTRONIC LABS


25 New Derby St., Salem, Mass.

Manufacturers of Radio Tubes Since 1921

Class C output at max. input (75% eff.).

HY51A

A DIVISION OF THE HYTRON CORP.




* NEW *

More efficient compact layouts are possible with newly designed modern parts. TRANSMITTING CONDENSERS, SOCK-ETS, QUARTZQ COIL FORMS, STAND-OFFS, DIALS, I. F. TRANSFORMERS, RF CHOKES, SAFETY TERMINALS, etc.,

Catalogue Upon Request

TO YOUR OWN PARTS **JOBBER**





Model 426 . . . Four-Inch Square Case

· Volume Unit meters for measurement of sound or noise levels. New design based on carefully determined dynamic, electrical and other characteristics. Steady state reference of I milliwatt. Impedance of circuit across which instrument is calibrated 600 ohms. Has 0-100% scale. Also reads minus 20 V.U. to Zero Level in black numerals. From Zero to Plus 3 V.U. in red numerals.

> WRITE FOR CATALOG Section 151, Harmon Drive

TRIPLETT ELECTRICAL INSTRUMENT CO. Bluffton, Ohio

(Hamchatter continued from page 45)

EXCERPTS FROM THE VARIOUS HAM PUBLICATIONS:

PUBLICATIONS:

HAMGAB (Chicago, Ill.): The two "D" stations on the air are really German government agency stations. They ask all they work about the war, pump for information on public reactions, feelings, etc. In other words, they are asking us to violate our neutrality code. We must watch and have nil to do with any such. We must not give information to a belligerent—and had best keep entirely clear of 'em.

WYZFH calling QRR. He won a voltage divider at the pienic, haywired it into the rig, it falls off the chair and breaks his four 866's. Reason for the QRR. What shall he tell the XYL when she finds the pay envelope \$6.18 short?

It is rumored that several of the Field Day groups are reorganizing and are really going to

ort; It is rumored that several of the Field Day oups are reorganizing and are really going to ow up that W9VSX gang uext year. W9HWN admits "fooling around" trying to groups

with Wa admits flooling around trying to get on 10 meters.

Rolly Long, W9NLP, is the last call added to the membership list.
Did you notice Karl Miles and his new (to us) bride out on October 20: Karl paid his dues,

Did you notice RAFI Miles and his new its dues, too.

W9ULY and Marion Renner center-aisled it, They are living in Whiting, Ind., and working 10 meters. Cupid has sure been busy in the club of late. Better hurry. Millie.

W9WF6 had the misfortune to have his new General Rotary Beam fall when he was raising it. Tuff!!!!

W9KF0, W9ZGN, W9BBZ went on a wee fishing trip up around Hastings, Michigan. Upon his return, W9KF sent 'em a HT6 xmtr., and had regular skeds wid 'em, hoping that they would broadcast the eye witness report of the catching of a whopper. They are home now telling how good the bacon and eggs were. Congrats to Ray Franke, RADIO NEWS Technical Lab. Chief, W9JU, on being a swell little fillerinner. With but a couple of hours notice, he took over the program when the skeded program was cancelled, and did a swell job of it.

Has anyone ever seen W9MTW skin up a pole with a pair of climbers?

W9JZY is new Asst. Radio Aide, and has charge of all CW nets in the Sixth Corps AARS Area, which includes Wisconsin, Michigan, and Illinois.

Area, which includes Wisconsin, Michigan, and Illinois.

W9ZCH is new state net control station.

W9QIL has replaced W9MRQ as net control of net ILB. He really must know how to pound brass. Over 1,000 QSP's in 30 days.

Last meeting finds our ex-seey. Rus Eby and his wife, of Syracuse, New York, renewing old acquaintances. The new piece of man-made static at the Evy's is a bouncing boy.

Do you know which of our crack CW men eluded the traffic cops, and broke all speed laws to get home to keep a sked with the Kansas YL, and after calling her several times, it finally dawned upon him that daylight savings time is a thing of the past?

W9EDS and W9YZV have been appointed to assist W9TLB with the Membership Committee.

Ops that have just signed up include W90IM and W9FAY.

The Coast Guard is looking for 4300 radio operators for regular duty. If interested, apply to the local Coast Guard.

S.R.C. Ham News (Spokane, Wash.): "It being Sunday, and a very hot day at the same time, I decided to take the family out for a picnic a few miles out on the Milk River. We drove for quite a few miles and due to the heat and unusual number of grasshoppers, the trees seemed to have lost their foliage and we couldn't find any shade for our pienic. One of the kids noticed a mice grove of trees on the other side of the river from us.

Rather than go many miles back to cross the river on the bridge at Havre, we set to work and built a small bridge out of cottonwood trees that grew on our side of the river. We were soon able to cross it and had a swell picnic in the protection of the shaded groves on the other side. It began to get late and we packed up and headed for our homemade bridge, intending to cross the river and drive home on the road. Til be darned if we didn't find that the hungry grasshoppers had eaten up the bridge, right down to the last stick. We had one deuce of a time in fording the river to get home.

It just goes to show you that almost anything is possible in these times.

—Bill C. Roper, W7DPK, Havre, Mont.

[Can anyone beat this? Ed.]

M.V.A.R.C. News (Lawrence, Mass.): We have rec'd a letter from W1KTO of South Newbury, Vt., that someone has been using his call illegally, so be on the watch.

With the new Jr., the new Qra, it's no wonder that we don't hear Leo. W1DXR, on the air now. I suppose all his junk is stored away in the cellar, or maybe he has had to hock it.

Ted, W1HZB, is so busy, that even Sundays is no more holidays for him, asks his Xy1, she knows.

knows.

Henry, WIIGO, has completed his loop portable QRM shooter, so watch out you bootleggers, he also has his modulation and c. w. monitor, combined, and it sure works beautiful. Fb Henry

ob.
Bud. WIBMO, our newly appointed President, called Paul. WIHXE on 40 meters, till he was blue in the face, Paul sez, he can't hear Bud. We all would like to hear why.

We see by a recent issue of Radio, that Jerry, WILSN, has gone out and worked himself sum Fb DX on 5 meters. Congratulations Jerry. While the rest of the gang on 5 are smouldering, you are out shouldering.

We understand that New York is behind Greenwich time because America was not discovered until a little later. [Hmmmm! Ed.]
Johnny, WIBLO, has completely revamped his shack and we understand he did a Fb job.

We understand that Joe Remick will be taking that long expected trip to pay old man RI a visit, very shortly, we got our fingers crossed.

crossed.
W1GQM-W1JTP-W1JXO have allowed their

WIGOM-WIJTP-WIJXO have allowed their tickets to expire.
Russ, WIJDU, is now taking up music, and as we understand is quite a swing master, who know but wat we have a second Bene Bernie in our midst.
WIAHE-Elmer. finally on 10 meter fone wid Fb sig, while WILEA-Ray, on 10 c. w., wid a wallop.
WIIWR-Fred, now has a new directional antennea stuck on the horizon and they say it's the berries.

berries.

Radio News Magazine, is looking for our magazine, so you fellows want to get in plenty of stuff and such for your paper, let's give these big magazines an eyeful. Dig in fellows. [Well???? Ed.]

Army Amateur Radio Bulletin (New York, N. Y.): Your State Radio Aide had the pleasure of working into the N. J. State Net direct from the 1st Army Field Maneuvers near Plattsburg Area W3ZI/I was operated from Group Aviation, 1st Army located at Fort Ethan Allen, Vermont just across the Lake from Plattsburgh Barracks, Skeds were kept with W3FSI, W3BZX and W3HVO (W3ZI'S YX) as many times as possible. Due to the fact we were using the regular Army air Corps ground station, which stood 24 hour watches on many frequencies, it was impractical to work many other stations except these in the maneuver.

Congratulations to Pat Jessup, W2GVZ.WLNI who was just recently appointed Section Communications Mgr. for Northern N. J. Section, ARRL. Give Pat your honest support in Section matters, he is a good man and well deserves it. Pat also reports that he will be able to give more time to AARS matters this season due to a curtailment of DX stations on the air, at the present time. He will take over Alternate NCS for Saturday night hereafter. W3F SI will be alternate NCS for Thursday and W3ZI on Tuesday. There still are two nights which have not been assigned as yet. It will probably be up to W3VE and W3EFM, as each State Alternate is expected to take at least one other night per week besides regular drill on Mondays.

[Aside to W2GVZ: Didn't I know you at 3XM in '24f Ed.]

Amateur radio operators—proudly rejoicing in the nickname "hams"—from the United States. Panama, and the Philippines recently sent shortwave air greetings to Amateur Radio Station K6PLX, owned and maintained by Headquarters Battery, 2nd Battalion, 13th Field Artillery's Schofield Barracks, Hawaii. The greetings were sent complimenting Staff Sergeant John Hopkins, under whose name the station is licensed, upon the occasion of the 13th Field Artillery's recent Organization Day. Most of the messages came from other Field Artillery "DX-ers" also operating amateur radio stations as a hobby. ARS K6PLX operates on the 40-meter band, at 350 watts and is a unit of the

K6PLX operates on the 40-meter band, at 350 watts and is a unit of the U.S.-Hawaii-Philippines Net.

The 75 meter phone net is having its ups and downs, mostly downs. With three members having resigned, including the NCS, that leaves only two regular members, W2CHK and W2IRC, plus W2JVP, who is a new Acting member and as yet unheard from. The vacancy of NCS must be filled and the finger can be pointed at W2CHK who should fill this position due to seniority in AARS affairs. W2CHK might appear as a new member but let it be said that Gil has been a member of the AARS since Hector was a pup. Reminiscing, we fondle the memory of the days when Gil was NCS2 of the SNY State Net to yours truly and operating under the call of WLNM! Which brings to mind the predictions of Pop Jones.

The 5 meter net still consists of W2HF, sole and loyal member. Herb is now a Captain of the N.Y.N.G. and still trying to find some five meter boys to join him in forming a network on that band. With the improved conditions down there these days it should prove more interesting to operate in net fashion than in the days of self-excited splatter rigs. Try to help W2HF in his difficult task.

The 40 meter net is going full blast under the able direction of W2HMJ with W2AXZ, the old standby, acting as NC2. The season has only started and they already have a few new members, which looks pretty promising.

AND that about winds up the longest Hamchatter we have edited to date. May we take this opportunity to thank each and every contributor who has gone out of his or her way to see that this column has "gone over." We are proud to report that we now have the largest ham chatter column in the country. Let's keep it that way. You may be sure that you will always find the news of hams here. Yrs wid 73, Ye Ed.

Hamchatter is paid for at our usual rates. Why not send in yours?

Cross-Hauler

(Continued from page 32)

er, and 6N7 modulator-capable of 100% modulation of the final with plenty of reserve power when used with crystal mikes of medium output; and it may be considerably simplified through the exclusion of the second or triode 6J7 providing a mike similar to that we ourselves have employed is used.

For that matter, low Mu triodes may replace both J's when the mike is a high-output carbon job-the triodes being separate tubes or simply cascaded sections of a 6N7, 6A6, 6C8G, or 6F8G (a popular layout employs two 6N7s, one with sections in cascade for both pre-amplification and last stage driving, one as modulator). Really, there is considerable range of choice for the individual builder who for any reason cannot or does not desire to follow lab. model design in its entirety; but it is anyway suggested that the modulating tube itself remain the recommended 6N7.

The r.f. amplifier draws 50 mils or so in normal operation, the oscillating 6C5 around 4 mils, the 6C5 driver 8 ma., pre-amplifier tubes less than 10 mils collectively. The resting Ip for the 6N7 modulator is 17 ma., so that the total remains less than 90 ma. with zero modulation. As the 6N7 is driven to only slightly more than half its maximum possible output of 10 watts, drain under modulation infrequently goes up beyond Vibrapack capacity (100 ma.) for the whole transmitter, and then only on peaks which the 30%overload rating for the pack safely

Construction

Construction won't be difficult. The photos show the positioning of major parts, and wiring procedure is conventional. Be that as it may, however, a few pointers may be helpful to the man contemplating a more or less precise duplication of our original design.

1. Fit the chassis snugly into the cabinet and secure it in place in. such position that horizontal tubes particularly the 6J7 mike amplifier will clear the front panel. At the same time see to it that the space between chassis and back panel becomes as great as possible—if only to assure minimum contingency of chassis and panel to the amplifier plate coil and antenna loading inductance. Then position the two coils along a center line between chassis and cabinet.

2. The tank coil socket is elevated from the chassis side drop sufficiently far for prong clearance and is placed high enough within the cabinet to permit easy removal of the 6V6G, whose socket is supported from the front panel by means of angles. The antenna series or loading coil mounts rigidly at the other side and may be a plug-in inductance or simply a fixed coil of about 2" diameter having 60 turns, tapped for six points switching.

3. The tank condenser, which mounts over and on the modulation transformer, and should make good contact with the transformer shield, which in turn should be well grounded to chassis. Though the antenna series condenser, which is in similar position, may be grounded in this same manner-better practice is to insulate the frame completely from the transmitter chassis and connect it by means of a separate lead to the terminal for external ground connection.

4. The receptacle for the power supply cable is installed on the rear panel, lower center. The meter jack in the final's cathode circuit goes like-

(Please turn the page)


HOW TO CODE LEARN

whether you wish to enter radio as a career or merely add another valuable and fascinating accomplishment to your archievements, the All Electric Master Teleplex Code Teaching Machine will show you how. Teleplex Code Teaching Machine will show you how. Teleplex Code Teaching Machine will show you how. Teleplex records your sending in visible dots and dashes on a Shecially brebared waxed paper rape and then sends back to you at any speed you desire. It does not merely show you code. It is cole. No experience needed. While not designated as standard continuent, Teleplex is used at many U.S. Army Posts, Naval Training Stations as well as by the American Tel. & Tel. Co. Also by practically cory private school in the U.S. teaching code; an admy foreign governments. We furnish you complete course, including practice messages, the All Electric Master Teleplex, plus a person all service on a MONEY BACK GUMRANTEE. Low cost, Easy terms. Without obligation write for booklet "RNL"."

TELEPLEX CO. 67-69-PACK PLACE

TELEPLEX CO. 67-69-PACK PLACE New York City In Canada write: CANADIAN ELECTRONIC INST., TORONTO, ONT.

AT YOUR SERVICE: Mr. Jobber,



Dealer, Manufacturer, and Reader!

During the past two years RADIO NEWS has presented transmitters, receivers, gadgets, and units designed by their staff of experts. Undoubtedly there have been times when you wanted to have this equipment built for you.

Here's how to do it! Take the issue of RADIO NEWS in which the unit appeared to your source of radio parts supply and have them write to us for information. If you do not have a regular source of supply, write any manufacturer of any one part listed in unit in which you are interested and have them write us. As a last resort, if you can't do either of these, write directly to us.

SOME OF THE UNITS DESIGNED BY OR FOR RADIO NEWS INCLUDE:

- RADIO NEWS "VOX" SYSTEM
- RADIO NEWS 56MC PRESELECTOR
- RADIO NEWS CONTROL CONSOLE
- RADIO NEWS D. F. LOOP
- RADIO NEWS FIVE-BAND PORT-ABLE TRANSMITTER-RECEIVER

... and the RADIO NEWS 1940 All-Purpose Transmitter-Receiver pictured at the left. We are prepared to quote on these.

ZIFF-DAVIS ELECTRONIC LABORATORIES

608 S. DEARBORN ST. CHICAGO, ILL.

CATH-O-DRIVE MODULATION

Again KENYON leads the way with a series of three low price CATH-O-DRIVE modulation transformers. These new and extremely flexible units are designed to match 6V6's, 2A3's, 6L6's, etc., to various class "C" loads between 40 and 3,000 ohms. Impedance matching is not critical and a rather wide variation from the above values will give satisfactory results. This new method of economical modulation was described in the October issue of RADIO and should be attractive to those amateurs who have long wished to operate on phone but who have been held back because of the high cost of plate modulation.

TYPE MAX. SEC. AUDIO AMATEUR NET PRICE


T-47I 200 M.A. Single 6F6 \$2.40 T-472 300 M.A. PP 6V6 or 2A3 3.00 T-473 450 M.A. PP 6L6's-AB₁ or AB₂ 3.60

Complete technical data, list of Kenyon Cath-O-Drive Transformers and other valuable information is now available at most Jobbers . . . or write us direct. Catalog free upon request.

KENYON TRANSFORMER CO., Inc.

840 Barry St., Dept. R-1, New York, N.Y.

Meissner Analyst \$60 Net. Complete Kit



AUDIO 50—50,000 CYCLES VOLTMETER 5, 15, 50, 150, 500 VOLTS

OSCILLATOR 0.6 to 15.0 MC

RF-1F 95 to 1700 KC.

LINE CURRENT 0.1 to 3.0 AMP.

THE MEISSNER ANALYST is a highly efficient new "trouble shooter," easy to read and operate. It will take the kinks out of your toughest servicing problems... save valuable time... increase your profits.

See the ANALYST at your Parts Jobber's—or mail coupon for FREE FOLDER. It tells the whole story. Ask about time payments.

(/ Vleiss	ner History
A FAMOUS NAME FOI	R TWO DECADES
MEISSNER MFG. CO. Mt. Carmel, Ill.	Dept. N-1
☐ Send Folder on the Mei	

Name

wise on this panel, about half way up toward the top.

5. Ground the gain control shell carefully. Shield the lead (through chassis) from this control to the grid of the second 6J7 (or to the driver if the second "J" is eliminated). Few other shielding precautions will be necessary if connections are made short and direct, by-pass and resistor units are grouped near associated stage sockets, and the general layout as indicated is followed.

6. Build up the a.c. supply (it's conventional enough) and, with the transmitter wiring OK and all tubes in place, cable it up to the main cabinet, turn it on, and adjust R14 for approximately 250 volts output. Check the a.f. system for hum and feedback at all gain levels. Test the Pierce circuit to make sure that it oscillates, and the r.f. amplifier for proper stability whether excited or no.

7. Build up the Vibrapack supply, following the printed installation instructions carefully. Remember that the Vibrapack itself, though a complete factory-made unit, is not filtered for a.f. The usual input and output filter capacitors will be required, along with a choke whose resistance should not exceed 200 ohms. Remember, too, that leads from the pack to the energizing battery must be as heavy and as short as you can get them—in any event of such cross-sectional area as to prevent any possible voltage drop.

Check the pack for filter wiring, substitute it for the a.c. job, then adjust the switching (on the Vibrapack unit) until the measured output (filtered B plus to ground) is the required 250 volts.

8. Check for vibrator "hash," which is due to r.f. effects and not to insufficient a.f. filtering. Generally the condensers C15 and C16 at the transmitter will prevent noisy operation—but experiment a little with their values and with r.f. choking here and there if trouble arises. Distinguish, by the way, between noise of this type and that introduced by inadequate values of CH1, C18, C17.

This transmitter is designed for use with a single-wire $Marcon\overline{i}$ antenna of any suitable length from 20 to 130 feet, worked against a good water-pipe or emergency ground. When the antenna is of the longest length mentioned (quarter wave grounded, series tuned) no loading coil (L3) will be required; otherwise it must be loaded up to proper effective length through proper coil tapping. As the antenna coil is installed within the transmitter cabinet, and the series tuning condenser with it, and as the six-place tapping switch is right on the front panel, it is simple enough business to tune any old antenna to resonance. No external apparatus of any type whatsoever will be required.

Before using the transmitter, however, the set-up should first be adjusted properly. Most hams know well enough how such adjustment is effected. They know that it can be done more quickly than a word description of the operation can be read. But for the beginner who may not know how really simple the business becomes we'll close with a few pointers on proper procedure.

Usually, with a Class C amplifier, it is customary to bias the tube beyond cutoff so that with given and maximum possible grid excitation or oscillator output the d.c. grid current runs around 25% of normal, grid measurement made with plate voltage off. In this simple set-up, however, with 250 volts fixed screen-plate supply applied to a 6V6G, and with no bias resistor required, our only variable is the excitation itself, which is adjusted through the simple expedient of varying the oscillator output.

A grid current reading for the final will really not be necessary, and our first move would be simply to vary the resistance of R3 until the r.f. excitation is as high as possible up to the overload limit, remembering at the same time that the oscillator stage will provide ample output to drive the amplifier hard enough for Class C operation well before any such overload limit is reached.

Now couple the antenna, which may be from 20 to 130 feet long, *loosely* to the plate coil by means of the link. This may have from 5 to 10 turns, which should be of rigid, untinned, spaghetti-insulated copper wire. Positioned at the cold or B Plus end of L1. Connect the link to C6 and L3, apply plate-screen voltage to the 6V6G, note the cathode reading (which will be 50 ma. approximately), then tune C5 for plate circuit resonance as indicated by maximum dip in this reading. Add the external ground.

The antenna circuit should now be tuned to resonance through adjustment of the loading coil switch SW1 and variation of C6 to resonance as indicated by maximum brilliancy of a low-voltage flashlight lamp and link coupled to L3 or to a few turns made in the external ground lead.

The next job is to load the tank circuit back up to 50 ma. reading by either increasing the number of L2 link turns, moving the link farther up toward the hot or plate end of L1, or in other ways increasing the coupling, re-tuning the plate condenser with each change in load coupling to compensate for the slight detuning which will be effected.

Check for quality minimum carrier shift, and proper modulation on such monitoring equipment as is available, bring up the a.f. gain control to proper position.

If downward, instead of upward modulation is indicated, which is to say if the meter reading drops instead of rises on the sustained whistle, decrease the excitation by increasing the value of R3, then increase the antenna coupling until proper load reading of 50 ma. is restored—repeating the process until the desired upward modulation is obtained.

Video Reporter

(Continued from page 33)

will have to continue their payments according to original agreements.

Manufacturers, too, are bearing their share of television investment that must remain dormant until telecasting starts anew. It is understood that the set makers were reaching an advanced production stage when the video market snapped completely and the completed models on hand must remain on hand with no financial return in sight, perhaps, until the war is over.

The suggestion has been made that a skeleton program service be presented to ease the situation for dealers who have many sets sold on the installment plan.

WE are in receipt of an exceptionally attractive promotional booklet entitled Television for Everybody published in England for distribution through trade channels as part of an intelligent video merchandising campaign. Unfortunately, the suspension of television programs in London has deleved trade programs but the high delayed trade progress, but the high initiative reflected in the merchandising of video receivers indicates that the British manufacturers will quickly catch up on their selling once the programs are resumed.

The booklet plays up in words and

pictures the vast scope of material available from Alexandra Palace. Particularly impressive from the trade angle are the clever advertising lines of set makers. Here are a few samples:

"Worth looking into."

"You can't shut your eyes to it."
"Look into it now."

"You can see the difference—"
"Clearly' the best!"

THE twentieth anniversary of the Radio Corporation of America was the occasion of a television stunt that achieved one of the best newspaper publicity breaks to date. But it was a stunt that, clever as it was, won't do much to advance the art of sight tone. much to advance the art of sight transmission beyond the exploitation results achieved in getting television in the headlines.

Flying in a United Air Lines plane in the substratosphere 200 miles south of New York, a group of *NBC* technicians and New York journalists saw and heard David Sarnoff, RCA president, and W. A. Patterson, president of United Air Lines, as they conversed before a *Radio City* iconoscope. To achieve television reception in the plane this great video distance from New York, a flying height of 21,600 feet had to be reached to keep in a line-of-sight position with the $\hat{E}mpire$

State Building transmitting antenna.

An interesting highlight of the stunt was the manner in which the plane's occupants were able to watch their own ship land at North Beach Airport. NBC had dispatched its mobile television unit to the airport and the passengers had the rare thrill of seeing the manner in which their plane approached the field and landed.

All indications point to a long series of television stunting. The quest of publicity was true of radio's early days and it is true of television today. The real stunting stage will first start

when CBS starts telecasting in the New York area. It takes competition to bring out the best—or worst—of stunt ideas. And the desire to register with the public with all sorts of stunts as long as they are "firsts" is considered a trait of good showmanship.

An important thing to consider, though is "Will such stunts call tologous the stunts and the sent to the sent to the sent tologous the sent to the sent tologous the s

though, is "Will such stunts sell television sets?"

SHERMAN GREGORY, general manager of *KDKA*, Pittsburgh, recently told us of the enthusiastic reception accorded *KDKA*'s *Temple* of Television at the Allegheny County

The demonstration consisting of an RCA "jeep" transmitter and sixteen receivers drew the attention of over 1,000,000 persons during a seven-day

Pittsburgh went wild over television and this enthusiasm has been dupli-cated in other big cities where "jeep" demonstrations have been held.

All of which points to the fact that the public wants television. But in view of the disappointing number of receivers sold in the New York area during the first half-year of regularly scheduled television programs, what chances are there for smaller cities?

For our own answer to that question, we must reiterate our stand that set prices are too high-much too high —for mass sales. Lower prices, plus better merchandising, would put television on the map in the New York area in no time at all. And we are basing our opinion on the skeleton type of program schedule now available. When the second and third New York York stations start operating, the video art could reach boom proportions that would stimulate the launching of regular services in other American cities.

A S a service to television set owners in the New York area serviced by Station W2XBS, NBC has launched the distribution of a free weekly schedule. The printed piece lists each week's video presentations in detail and, in addition, contains a question-naire to obtain the televiewers' com-

ments on the programs.

Distribution of the weekly program cards should prove invaluable to NBC in many ways. Aside from the goodwill angle and the promotional merits involved, the network can compile a fairly complete list of television set owners and, in time, this data can represent a strong selling point for the network when it pursues television sponsors. The cards, an *NBC* spokesman tells us, will be offered at frequent intervals during telecasts.

W2XBS is attaching great importance to the public's comment on these early telecasts. And that is as it should be. But it seems that more specific criticism should be invited than the simple checking arrangement under the questionnaire headings of "excellent," "good," "fair" and "poor." NBC should prompt reasons for their opinions, not merely the opinions themselves.

CBS executives haven't got much to say these days on television topics. The long-anticipated launching of W2XAX atop the *Chrysler Building* is still being delayed at the time these lines are written and one network spokesman says it's pretty certain that it won't be until January, 1940. -30-



MALLORY

Vibrapacks are on

24 hour patrol duty with the Baltimore Police Department

Forty-two Mallory Vibrapacks are in service in the Patrol Cars of the Baltimore Police Department. Powering police receivers on a 24-hour-a-day schedule, these vibrator power supplies are making new records for dependability, economy and efficiency. This performance is not an isolated instance, but is a duplication of the satisfactory operation of thousands of other installations.

It is not hard to understand why Vibrapacks are so popular. They provide:

1. Maximum dependability.

Maximum dependantity.
Indispensable in police, sheriff, fire department and government applications; valuable in amateur and non-commercial installations; the conservative design careful workmanship and fine materials of Mallory Vibrapacks insure their reliable, consistent performance.

2. Low service cost, minimum time out for service. The only part of a Vibrapack which normally ever wears out or requires replacement is the long-life, heavy-duty vibrator. When required after an extended period of service, vibrator replacement can be made in a moment—no tools required.

3. High efficiency.

This means lower drain on the storage battery, longer battery life, less battery servicing, longer periods of operation between charges and a lower charging rate for the ear generator.

4. Lower first cost.

An important consideration in this day of restricted budgets.

Mallory Vibrapacks are made in 6, 12, and 32 volt models, with outputs up to 60 watts. Get your free copy of the Vibrapack Technical Data Sheet Form E-555-B. Ask your Mallory-Yaxley distributor, or write

P. R. MALLORY & CO., Inc. INDIANAPOLIS INDIANA

Cable Address—PELMALLO





Here is proof that Consolidated offers QUALITY at LOW PRICE. The Model 9000 tests all the newest tubes, as well as the older ones, and yet is priced to dealers at only \$47.50.

No. 100.00 See Your Jobber Today!



526 S. Peoria St.

Chicago, III.

Using the **1940 RADIO NEWS AMPLIFIER** for recording!

High-fidelity recording requires an amplifier possessing the characteristics such as are found in the 1940 RADIO NEWS Full-Range Amplifier. Complete, easy-to-understand information on using this new full-range amplifier in making recordings is just one of the many outstanding features of the

February Issue



ON SALE JANUARY 10 ★

As I See It!

(Continued from page 10)

case tolerance is associated in instances with radio parts, measure-Moving around ments and the like. the country as we have been doing during the past thirty days and speaking before about 10,000 men during 23 meetings, we have found opportunity to answer many questions and discuss many subjects, lots after each meeting was officially over. One of these related to tolerance in replacement parts and adjustments of various

Essentially there are two kinds of lerances, namely "absolute" and tolerances, namely "absolute" and "percentage." The former expresses a numerical quantity irrespective of the basis of comparison, whereas the latter expresses a numerical quantity which is dependent upon the basis of comparison. Confusion between the two is what has given rise to criticism of some replacement parts. Also the fact that many men fail to recognize the practical side of things.

Let us for a moment consider some replacement parts. We know that many men check volume controls before using them for replacement and many such controls have been unjustly rejected. Assuming that the controls are satisfactory from the noise view-point, a control marked 500,000 ohms measures 700,000 ohms upon an ohm-meter, and is rejected as being unsatisfactory. In fact the manufacturer of the control is condemned as making a poor product. Is that product really poor? Is a 700,000 ohm volume control satisfactory in place of a 500,000 ohm control? How accurate is "accurate?" What should the tolerance be? These are some questions to be answered.

The 700,000 ohm volume control represents a plus tolerance of 40 percent and actually is satisfactory for use in practically every place we can think practically every place we can think of. There is no need for absolute accuracy in the majority of places where volume controls are not specifically identified as requiring a certain tolerance. This does not mean that any plus tolerance is satisfactory, but 40 percent will page in practically every percent will pass in practically every place without any change in operation. This percentage tolerance is by all means satisfactory in all places where it is used as a shunt across a signal voltage circuit. In fact in such positions, one should worry about the "minus" side rather than the "plus" side. It is of course also true that we must concern ourselves about the plus side, as well as the minus side in diode circuits where the volume control is the load, but even here a 40 percent tolerance above the rated figure is not subject to a great deal of criticism. This is particularly true when we consider that there is no particular need for extreme accuracy in most places where the usual run of volume controls are used.

Very seldom, if ever, do we find occasion or need for the declaration of absolute values of tolerance with such variable volume controls. Invariably percentage values are employed, although some service men have confused these two values and have felt that a resistance variation of 50,000 ohms is sufficiently high so that a control rated at 500,000 ohms or even

1,000,000 should not be off by more than 50,000 ohms. They forget that while 50,000 ohms is a high figure as sums go, it is only 10 percent in the case of a .5 meg resistor and 5 percent in the case of a 1.0 megohm resistor. Volume control units with plus tolerances of 5 or 10 percent are special and not the kind which find their way into commercial radio receivers.

The fact that such tolerances, as have been named, exist in radio receivers and in replacement parts do not mean that all volume controls employ such high plus tolerance. Many are much less and more closely approach the rated figure. But when a plus 20, 30 or even 40 percent tolerance is found, it should not be considered as a reflection upon the manufacturer. It by no means indicates the inability to produce accurate controls. It simply conforms with the standard practice of employing fairly liberal tolerance in circuits which are not critical with respect to accuracy and in that way keep costs down. Those costs are of interest to the public of well as the interest to the public as well as the manufacturer of the receiver, his jobber, the dealer, the parts producer and the serviceman and once more the customer.

The same applies to fixed condensers of the usual bypass variety. Once more we find tolerances which run as high as plus 40 percent, although as a general rule, the tolerance is about 20 percent. The tolerance that can be permitted depends upon the manner in which the condenser is used, that is its location and function in the circuits. At any rate, the item of importance as far as servicemen are concerned is that a bypass condenser to be used across a cathode bias resistor is perfectly okay if it plus 20 percent or even higher. By and large the thing to do is to worry about minus tolerances, although even on the negative side, we find instances where a 10 or even 20 percent variation does not interfere with the operation of the system. Usually, fixed condensers run towards the plus side rather than the minus side.

Invariably, receiver manufacturers specify the tolerance in those condensers which are critical, usually in the high frequency circuits and in such cases tolerance is something to be concerned with. But even here, it is a matter of percentage tolerance rather than absolute. In other words even in such critical capacities the tolerance will be quoted in a certain percentage of the total capacity instead of a specified number of micromicrofarads.

Practical experience has shown

servicemen that a 20 percent or even 30 or 40 percent plus tolerance means very little in normal bypass work. In many instances when .1 mfd. condensers are not available a .2 mfd. of proper working voltage is used, providing that it will fit into the allotted space. Under the circumstances, what harm is there if a .1 mfd. condenser when measured indicates .121 mfd. or

even .138 mfd.?

As in the case of volume controls, the fact that a replacement condenser purchased at a jobber's store does not measure "on the nose" does not mean that the condenser manufacturer cannot make an accurate condenser. no reflection on his ability. All can make accurate condensers, but the more accurate they are, the more do they cost. It is common practice to

identify condensers accurate to within 5 to 10 percent "special" and those which approach 1.0 percent are coming close on to being "standards." After all a .001 condenser accurate to 1.0 percent is from 990 micromicrofarads to 1010 micromicrofarads or .00099 to .00101 mfd. and in a higher value, say .1 mfd., it means a top of .101 mfd.

What does all of this mean to the serviceman? It means greater peace of mind; more friendly relations between the jobber and the serviceman, the serviceman and the manufacturer and consequently, the jobber and the manufacturer. It means that the cost of a service job is less because the serviceman has less work checking capacities, making returns, etc. Recognizing such tolerances means less criticism and the application of practical considerations.

Our Trip

OU remember we spoke about a prospective trip. Elsewhere in Prospective trip. this issue we mention having spoken in 23 cities before about 10,000 servicemen. We would like to tell you about a few impressions on this trip.

First of all, we doubt if there are any salmon in Puget Sound. Four of us spent 12 hours one Sunday hunting the so called abundant salmon. saw blackfish cavorting, but no salm-on. In fact we believe that a conspiracy was afoot, between the blackfish and the salmon. Where we went the blackfish were ahead of us. In fact they left certain spots before we did and went to where we talked about going.

Remember four of us fished and finally caught one salmon. I blush to think of its size. In fact I think that it ran away from the herring, usually its food. I think that it felt safer on Andy Nash's hook than in Puget Sound among its prey. Of course, there were plenty of fish the day before we got there and no doubt the day after, but not that Sunday. For those in the know, we left Seattle and fished Possession Head and Hat Island, otherwise known as Gedney Island. And by the way don't malign the fishing ability of the people in the party. For the sake of those in the Pacific Northwest, one of the men was Lloyd Marsh -and that boy knows how to fish!

Maybe the next time we go to Seattle someone will be kind enough to dump a small shipload of canned salmon into Puget Sound and we'll fish with a magnet instead of herring.

DON'T know who is responsible for the picking of the stewardesses on the various plane lines, but they certainly do make a journey more pleasant. And believe it or not, they can play knock rummy, make up a berth, And believe it or not, they can serve a meal, administer oxygen, pacify babies, be charming and, when the occasion arises, be stern. If ever there was, they are a group of accomplished young ladies—and pretty to the bargain. From what we hear, they usually marry within a year after taking to the air, either to a pilot or to one of the passengers. Gentlemen, it's a pleasure to fly.

N Frisco we met a ham, I think it was W6BIP. He had been on contact with a friend of mine, who, with a few others had bought or chartered a yacht and in this troublesome and

turbulent time was cruising the South Seas, seeking who knows what. any rate, we had not heard from this friend of ours for quite some time. When the San Francisco (never say "Frisco" in San Francisco) meeting was over, W6BIP came over and gave us the message from the Marquess Islands, wherever they are beneath the Equator. I think the call letters of the yacht California are WLKP or WLKB, I'm not sure.

Says we, if this bird can talk to the Marquess Islands, certainly he should be able to talk to New York-so we gave him a message for Mrs. R. Believe it or not, he got through the QRM, avoided the skip (or "made" the skip) whichever took place the following morning and we received additional blankets for the tent when we got to Texas. Ham radio sure did make a good showing in San Francis-co. Maybe it's the California KW's.

NCIDENTLY, there is a lot of land between Chicago and Salt Lake City. Maybe the nation could use a few more Coulee and Boulder Dams. mean to become involved in politics, but I think there is room for a few more, particularly after looking at what grows in some of the irrigated portions of the West.

12,000 feet is high but it sure is a fine place to look down upon good old American grandeur. Snow on mountain tops—pines just blanketing mountain sides. Let Europe have its Alps. I'll take the Rockies, the Cascades and Peace.

AMPHENOL

CARDWELL

CORNELL-

DURILIER

KENYON

OHMITE

BROWNING BANDSWITCH **ELECTRON-COUPLED EXCITER**

RAPID BANDSWITCHING PLUS THE ABILITY TO SHIFT FREQUENCY WITHIN ANY ONE BAND IS NOW POSSIBLE

ANY ONE BAND IS NOW POSSIBLE Glem Browning has called upon seven of the greatest names in Radio to supply barts for this truly fine Exciter which provides a long term investment at low initial cost. Note some of the features: 1. Power enough to drive a 200-watt final. 2. Output on 5 bands—160 to 10M. 3. Crystal or E.C.O. at will.




PAR - METAL RAYTHEON The Exciter Foundation Kit in-

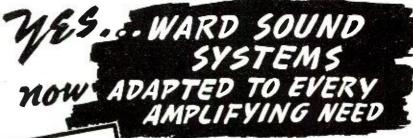
rne Exciter Foundation Kit includes Parnetal front panel, 2 partition shields and back shield, Kenyon filament transformer, 3 Browning Tuners, dials, escutcheons, 5 R.F. Chokes, 2 DPDT switches, etc., etc. Net to Amateur \$36.90. Your jobber can supply circuit diagrams, parts lists, construction data, etc. If not, write to Browning Laboratories, Winchester, Mass.

SPONSORED CHARGE REGULATER POWER SUPPLY KIT FEATURING LOW RIPPLE, EXTREME ECONOMY PLUS FILAMENT & PLATE

A worthy companion to the Browning Exciter, The complete kit comprises l'armetal chassis and front panel. I Kenyon T-232 lower Trans-tamer and 2 Kenyon T-156 Chokes. Get prices from your jobber or direct.

FOR SPEECH





When You Deal With WARDS You Get-TIME PAYMENTS 15-DAY TRIAL MONEY- BACK GUARANTEE EASE OF INSTALLATION (Everything plugs together)

Wherever sound should be amplified, whether indoors or outdoors, WARD Sound Systems offer new standards of performance, new simplicity of installation, new economy of purchase and maintenance. That's because WARD Inventers and Engineers are leaders in the development of sound system equipment.

Many New Inventions

The brand new patented Speaker Matching and Selecting Device is an example. Now, for the first time, one or more speakers may be plugged into the amplifier and matched merely by the turning of an indicator switch. WARD'S newly patented 4-way I ke Stand is another outstanding new product. Makes possible a mike for (1) the hand; (2) desk; (3) large programs for theaters, churches, etc.; and (4) regular floor stand... All combined in one instrument.

These and all WARD products at record low prices due to big volume sales. New Sound System Catalog explains everything. Mail coupon for your FREE copy!

MONTGOMERY WARD 9 GREAT MAIL ORDER HOUSES-MORE THAN 600 RETAIL STORES

MONTGOMERY WARD & CO. Dept. RN - 34 Chicago, Illinois

Please RUSH to me AT ONCE your FREE catalog of Sound System Equipment.

City _____ State____



Here's the New BUD CODE Practice Oscillator



MAKES
LEARNING
THE
CODE
A
PLEASURE

Time was when learning the code was a real task. Now—with this neat and inexpensive Practice Oscillator, learning the code is no more a burden.

Two pleasing tones are available, and each unit comes in Grey Crackle cabinet completely wired with tube and dynamic speaker. Provision included for extra speaker (in matched case) and key for two-way communication. Volume is sufficient for class room use and unit operates on 115 volts A.C. or D.C.

No. CPO-120 Code Oscillator...\$7.95 Net
No. CPS-121 Extra Matched Speaker
....\$1.90 Net

Write Today for FREE Catalogue No. RN-10





UNDER FIRE with the SIGNAL CORPS PHOTOGRAPHERS!

The camera has become one of the most important items of military equipment! In the hands of the Army Pictorial Service, a branch of the Signal Corps, it is a powerful instrument in both peace and war! Don't fail to read this timely article on how the camera serves the role of publicity agent, teacher, blunt historian, liaison officer, and espionage agent extraordinary!...Just one of the many fascinating features in the

JANUARY ISSUE



RADIO PHYSICS COURSE by Alfred A. Ghirardi

(Continued from December issue)

Necessity for tuning: Up to this point in our discussion, we have assumed for simplicity that the only voltage induced in our receiving antenna is that caused by the action of the radiated fields of the one station we desire to receive. Although it may seem surprising at first, it is nevertheless true that practically every radio station in the entire world which is broadcasting radiations of any frequency (whether the transmission be that of code messages or sound programs), will induce voltages of corresponding frequency in our antenna circuit and therefore cause currents to flow up and down in it. The radiated fields from a 5-watt station located 1,000 miles away are impinging on our antenna just as sure as those of a local 50,000 watt broadcasting station (unless they have been greatly weakened by some material obstruction on the earth causing a shielding or screening effect; or are affected by skipping or fading). Although the induced voltages and currents caused by comparatively weak or distant stations will be very much weaker than those induced by powerful or local stations, nevertheless they are there just the same. Of course, we do not hear all of these stations with present day receivers because many of these signals are so weak when received, that the receiver does not amplify them enough to make them heard. Nevertheless, there will be enough comparatively strong signals set up in any antenna which we might erect, to cause several of the stations to affect our receiving equipment strongly enough so they will all be heard at once, and thereby interfere with the clear reception of any one of them at a time. Therefore, since we want to hear only one station at a time, we must in some way weaken the signal currents of all of the stations it is not designed to hear and allow the currents of the station it is desired to hear to flow through the receiving equipment with as little loss of strength as possible; in fact in modern radio receivers we even amplify the signal we desire to hear by means of vacuum tube amplifiers. nately, this can be accomplished by employing the principles of electrical resonance previously studied. All radio transmitting stations in the same vicinity send out their signals at different carrier current frequencies. We know from our previous work, that a series-tuned circuit offers a very low impedance (actually equal to its resistance) to the flow of current of the frequency to which it happens to be tuned to resonance, and offers a much higher impedance, in varying degrees, to the flow of currents of all other frequencies above and below this. Conversely, a parallel-tuned circuit offers a very high impedance to the flow of current of the frequency to

which it happens to be tuned to resonance, through the circuit in which it is connected. It offers a much lower impedance, in varying degrees, to the flow of currents of all other frequencies above or below this value.

Antenna resistance and selectivity: Since the resistance of the entire antenna and ground wire and that of the contact between the earth and the water pipe, (or whatever is used for actual connection to the earth), is directly in the tuned circuit in the single-circuit system just described, the tuning is rather broad, that is, there is no great difference between the strength of the current set up by the signal of the wanted station and the currents set up by the signals of all the other unwanted stations.

Since the current flowing in the circuit at resonance is equal to the signal e.m.f. induced in the antenna divided by the high-frequency resistance of the total antenna circuit, it is evident that if this resistance is high we may not gain very much by tuning, for even at resonance the high-frequency ohmic resistance of the circuit might be high enough to keep the current set up by the wanted station from being very much stronger than that set up by the unwanted stations. In order to obtain sharp tuning therefore, it is evident that the ratio of the reactance to the resistance of the tuned circuit must be made high.

(To be continued next month)

Oscilloscope Explained

(Continued from page 30)

the a.c. line away from the resting position.

Null indication in connection with a.c. bridges is an important function which can be done conveniently by an oscilloscope. Generally at balance the second harmonic of the bridge voltage becomes prominent while the fundamental drops out. Some indicators do not give sharp null points because the second harmonic comes through to excite them. The oscilloscope screen will show a rapid decay of the fundamental and its replacement by the second harmonic (unless the exciting voltage is absolutely sinusoidal) indicated by the sudden doubling of the number of cycles of the bridge voltage seen on the screen. Linear sweep is used in this application.

Receiver alignment by cathode ray oscilloscope and frequency modulated signal generator has received much publicity and rightly so because it is very positive and accurate and has a very good customer impression value. The oscilloscope should be connected to the output of the detector in tuned. radio frequency receivers or the second detector in superheterodyne receivers. Then the i.f. and r.f. can be readily adjusted to produce the desired curves. Several manufacturers have been supplying these curves in their service data for several years. See drawings for several samples and expla-





MASON, FENWICK AND LAWRENCE Registered Attorneys

Patent and Trade Mark Lawyers Suite 726 Woodward Bldg. Washington, D. C. (Established 78 years)

Chemical, electrical and engineering inventions patented.

HE'S COMING BACK!

... the author of the most famous character in science fiction.

10 years ago BUCK ROGERS made his bow to the world! This character was destined to become almost an idol in the eyes of young and old alike.

Now a great new character springs from the pen of

LET PRECEDENT BE YOUR GUIDE Don't. Miss :

PRINCE OF MARS RETURNS

... the story of Dan Hanley who lands on Mars . . . meets a warrior girl . . . and fulfills a fantastic legend!

February Issue



At All Newsstands December 20

Tops Technically! RADIO NEWS 25c

nations. Here too linear sweep is used

Measurement of modulation percentage is easily done with an oscilloscope. The linear sweep may or may not be used, giving rise to two methods of measuring modulation percentage. Perhaps the most accurate method is the so called trapizoid system. This shows the essentials of this system. Voltage from the transmitter output is introduced into one set of deflecting plates while the corresponding voltage from the modulator output is fed into the other set. More convenient is the second method employing a linear sweep to reveal the audio voltage on the carrier. Since the output of the transmitter is all that is required wiring to the oscilloscope is much more simple, a pickup coil often sufficing. Again consult drawings.

Tube testing can be performed by introducing a signal (sine wave) into both the control grid of the tube under test and the horizontal deflection plates and similarly introducing the tube's amplified output into the vertical deflecting plates. Under standardized conditions all tubes of a type give very similar curves. Incidentally this setup offers a rapid means of obtaining curves of tubes operated under non - standard conditions. Furthermore, it is entirely practical to test amplifier stages in this same way.

Frequency determination is relatively easy with an oscilloscope. Low frequencies may be measured using the linear sweep as one deflecting voltage. If the sweep frequency is known the unknown frequency can be measured by counting the waves seen on the screen and multiplying the sweep frequency by this number to get the unknown frequency. For fairly high frequencies Lissajou's figures should be used. A standard voltage of known frequency should be impressed on one set of plates while the unknown is applied to the other set. Lissajou's figures, which are different for each ratio of frequencies, appear on the screen. The study of these figures can occupy many pages or even books so it has been deemed inadvisable to more than touch the subject. References included below provide plenty of information on this interesting subiect.

RCA Cathode Ray Tube Manual.

Theory and practice of cathode ray tubes and circuits.

QST, December, 1936, pp. 37; January, 1937, pp. 22.

Construction data on 913 oscilloscope. The Cathode Ray Tube at Work. Rider.

RCA Service Manuals.

Receiver alignment and service data.

Figure 2a illustrates the ideal wave shape for a linear sweep. Figure 2b presents the wave shape commonly found when no compensation is used.

The pentode effectively takes the place of resistor R in Fig. 3. Variation of the tube's plate resistance by changing its control grid bias provides a means for controling the frequency generated. -30-



SAVE ON EVERYTHING IN RADIO

60 NEW SETS!

60 NEW SETS!

New "Knight" sets for every purpose, 4 to 12 tubes, newest features, "Air-Magnet," Gemloid Dials, etc.—latest portables, phono-radios, low-cost electric phonographs, complete phono accessories—sensational values!



New, "Economy," "Standard" and "De luxe" lines ——14 new systems (with built-in phono!), 6 to 70 watts, new beauty, utility and performance! Complete accessory listing, recording equipment, etc., all at lowest prices.

NEW HAM GEAR

Most complete amateur listing in all radio!—one big section showing all latest communication receivers, Rotary Beam, Television equipment, all standard lines at lowest prices—and a New lower-cost Time Payment Plan!

15,000 PARTS

Parts for every purpose, tubes for all radios, latest books, tools, etc., at lowest prices! Complete Test Equipment: Dozens of new Kits, diagrams and projects! Free Parts Lists—and a SPECIAL 8-PAGE SECTION OF RADIO'S BIGGEST BARGAINS!







FREE! - SEND COUPON FOR 204-PAGE CATALOG-Save and Profit!

	STATE OF THE PARTY OF	THE PART OF	5.000	Sec. of Land		155-510
Ŗ		-		R	П	
		S 65 -4				H.U

833	w.	Jackson	Blvd.,	Dept.	1-A-0
Chi	cago	o, Illinois			

RUSH	me your	FREE	204-Page	Radio	Catalog

ı																		
•	Name.	• • •	٠.,	٠.	٠.	٠.	•	٠.	٠.	 	 	•			•	•		 ,

Address..... City.....State.....



MILLION

GIVES YOU OVER 40 IN. OF SCALE IN THIS DIRECT READING . . .

SIGNAL GENERATOR ACCURATE and DEPENDABLE \$

- Six Bands, 100-25,000 KC on Fundamentals
- Direct Reading Scale
- Buffer Stage
- Separate Audio Oscillator

NET CASH EACH ■

- Improved Attenuation
- Variable A.F. Output and Modulation
- Four Tubes-Operates on 110 V AC or DC
- · Attractive Bronze Panel with Pearl Grey Case

If your Jobber cannot supply you. Write us direct.

MILLION RADIO and TELEVISION Chicago, III. 577 N. Union St.



AIR WAR PHOTOS!

Here's an outstanding collection of authentic air war pictures taken right at the scenes of action! Bombing operations against a Nazi submarine ... British bomber shot down the Wilhelmshaven ... German Messerschmitt at Wilhelmshaven ... Brench anti-aircraft fighter brought down by French anti-aircraft ighter brought down bombers in battle forgunners ... Swastikaed war-bird downed in Scotland! Don't miss this brilliant camera coverage of Europe's air war in the

JANUARY ISSUE

Now on Sale At All Newsstands!

Bench Notes

(Continued from page 21)

job when he is asked to throw away seventy-one cents!

None of the entries, unfortunately, conformed with my intentions when I presented the problem. In some quarters this will undoubtedly be taken to mean that my ideas aren't the only good ones in the profession. There is a bare possibility this is so. I am put into a spot somewhat similiar to the one the old-time broadcast sponsor found himself when-after presenting the first four lines of a contest limerick-it was discovered the only possible fifth line was unbroadcastible.

The point I was trying to bring out was that the serviceman is not a moral When an eccentric wants arhiter. someone to fan his vanity, and is willing to pay him, why should the repairman deprive him of the privilege? Honesty and competent work are taken for granted; few customers think a serviceman is dishonest-unless the serviceman first thinks he thinks so.

I would have suggested item after item of work to the customer, telling him at the same time the work was not the sort usually accorded an ordinary set. No matter what I did, or what I charged, I would remember I was selling satisfaction, and would be determined not to let the fact I was a serviceman hamper me in my work. No matter what happened between me and the set, the important factor would be what the customer thought of me when I left the house. If he thinks more of his conceit than of his set, why shouldn't I be paid for facing the fact, and selling him what he wants to buy? The alternative is a low price and a dissatisfied customer. The Winnahs!

AVID GNESSIN (W8SQM) of Ashland, Ohio, takes first prize with some very practical philosophy. Second prize goes to Eugene M. Beck of West Los Angeles, California.

John Stine of Winchester, Indiana, runner-up with: "Since it is the customer's second detector tube, why sell him a third? Put the first one back and leave the house-the job isn't worth-while, anyway. Do I win?"

You do not, John. But, because you came so near, I am sending you a close-pin, which I hope you will use to keep up your courage.

Problem No. 4 will appear in the next issue. Hope you like it!

They Shall Not Pass 'M the boss in my family, but when the wife asks me to take a walk with her, I go. The other night we found ourselves in front of an auto accessory store, looking at the washing machines, tail lights, and oddly-shaped midgets. The senior partner discovered an electric mantel clock of pleasing line. Unthinkingly, I examined the trade mark and announced it was of good manufacture.

"I want one," she announced.

"I can," I said, "get it for you wholesale."

She was so pleased when the clerk showed it to her she bought three: one for a wedding present, one for a sister being launched on a career, and one with a greediness I forgave because it involved really good merchandise-for our living-room.

Walking home, with so much time on my hands, I fell to wondering why I couldn't implant ideas and snare sales from persons who weren't even shopping. I had previously thought of my window as something which must be kept bright and clean so the store wouldn't be mistaken for a speakeasy.

The next day I commissioned Cliffwho has had no special training in window-dressing—to work on our "sidewalk salesman." He did an admirable job. In one lower corner, a frilly wad of crepe. From there, stretched diagonally upward to the opposite corner, a one-inch strip of paper leading the eye to the screen of our 'scope, which was connected across the output of a receiver we play through the day. From the screen, a short strip of paper led to a sign:

You now see a voice. When television receivers are on sale, we will let you hear a picture!

Well, it stopped pedestrian traffic twice during the first day. Persons who formerly passed our familiar

Statement of the ownership. management, circulation, etc., required by the Acts of Congress of August 24, 1912, and March 3, 1933. of Radio News, published monthly at Chicago, Illinois, for January, 1940. State of Illinois. County of Cook, ss. Before me, a notary public in and for the State and county aforesaid, personally appeared A. T. Pullen, who, having been duly sworn according to law, deposes and says that he is the business manager of Radio News and that the following is, to the best of his knowledge and belier, a true statement of the ownership, management (and if a daily paper, the circulation), etc., of the aforesaid publication for the date shown in the above caption, required by the Act of March 3, 1933, embodied in section 537, Postal Laws and Regulations, printed on the reverse of this form, to wit: 1. That the names and addresses of the publisher, editor, managing editor, and business managers are: Publisher, W. B. Ziff, 608 S. Dearborn St., Chicago, Ill.; Editor, B. G. Davis, 608 S. Dearborn St., Chicago, Ill.; S. That the owner is: (If owned by a corporation, its name and address must be stated and also immediately thereunder the names and addresses of stockholders owning or holding one per cent or more of total amount of stock. If not owned by a corporation, the names and addresses of the individual owners must be given. If owned by a firm, company, or other unincorporated concern, its name and address, as well as those of each individual member, must be given.) Ziff-Davis Publishing Company, 608 S. Dearborn St., Chicago, Ill.; W. B. Ziff, 608 S. Dearborn St., Chicago, Ill.; W. B. Ziff, 608 S. Dearborn St., Chicago, Ill.; W. B. Ziff, 608 S. Dearborn St., Chicago, Ill.; B. G. Davis, 608 S. Dearborn St., Chicago, Ill.; S. G. Davis, 608 S. Dearborn St., Chicago, Ill.; B. G. Davis, 608 S. Dearborn St., Chicago, Ill.; S. Dearborn St., Chicago, Ill.; S. Dearborn St., Chicago, Ill.; S. G. Davis, 608 S. Dearborn St., Chicago, Ill.; S. G. Davis, 608 S. Dearborn St., Chicago, Ill.; S. G. Davis, 608 S. D

Sworn to and subscribed before me this 27th day of September, 1939. [Seal.] M. Gnass, Notary Public. (My commission expires February 26, 1940.) facade suddenly realized we were still in business. A few started a conversation to ask questions. It is probable that no more than two of every ten stoppers knew what it was all about—but what difference did that make? They sensed a successful attempt to entertain them, and it didn't do us any harm.

The display was topical, arresting, and—appropriately for a radio store—the greenish pattern danced mysteriously. Cost, \$1.30.

Of course, we have been deprived of the use of the 'scope on the test bench—but I've seen it lie idle there for days. It's going to work a twelvehour shift in the window until passersby again pass!

-30-

Full-Range Amplifier

(Continued from page 15)

When the amplifier has finally been adjusted, it will be possible to switch from one plate to the other plate without the meter showing the slightest difference in current. After the wiring has been completed, it is best to check the potentials at the various tubes. They are as follows, measured from ground, with the unit "on" but the gain controls set in the "off" position. 6C5 mixer input plate, plus 140 volts; 1612 plate, plus 200 volts; 1612 screen, plus 100 volts; 1612 cathode, plus 15 volts; first 6F8G plate, plus 125 volts;

An Epidemic OF TRUTH!

Can you imagine a city in which, on an instant's notice no one could tell a lie! Can you picture the turmoil that sheer, naked truth would cause, if it were unfettered, loosed by some powerful means impossible to avoid? Would you yourself like to admit without your wilful consent the truth about every bit of your daily life, for just one day? Then don't fail to read Truth Is a Plague! Its dramatic tenseness will hold you spellbound! . . . just one of the many thrilling stories in the

BIG FEBRUARY ISSUE



Now On Sale—Get YOUR Copy!

second 6F8G driver plate, plus 125 volts; third 6F8G plate, plus 150 volts; 6A3 grid, minus 62 volts; 6A3 plate, plus 340 volts. All of these readings are with a source line voltage of 115 volts AC.

One of the most important things in the construction of an amplifier is the construction of the unit to which the ear listens, namely, the loud speaker. Much has been written on the construction of loud speakers and of baffles, and the constructor has a choice either of buying a unit similar to the *Cinaudagraph SU 18*, which we used, or in building a similar type unit, such as we did in our laboratory. For those who want to build their own baffle construction, the following information will be extremely valuable.

Infinite Baffle Construction
The ability to reproduce the extreme low notes will depend upon the range of the amplifier, the size and characteristics of the speaker, and the dimensions of the baffle. One of the best types to use is known as an "Infinite baffle" and is of the completely enclosed, variety with a sound-proofing material within the enclosure. The size of speaker used will, to a great extent, govern the size of the baffle needed to reproduce all of the frequencies.

A choice of speaker was made that would enable us to reproduce all frequencies down to 30 cycles and this dictated that the baffle be at least four feet square and about 16" deep. The method of construction is clearly shown. The speaker is a 15" *Utah* model *H15P*. The line-to-voice coil transformer is securely bolted to the baffle directly under the bottom edge of the speaker shell.

The speaker must be mounted with at least eight bolts in order that no vibration take place which would be very annoying to the ear. The entire inside of the baffle is covered with a blanket of 1" hair felt and is tacked in place with regular shingle nails that have a large head and are about $1\frac{1}{2}$ " long. The back is also lined with the same material with an uncovered border all around of $\frac{3}{4}$ " to allow for the back piece to fit snugly in place.

Finally a half-inch hole is drilled in the exact center of the back cover to allow free motion of air caused by the back - and - forth movement of the speaker cone. As a finishing touch—a heavy coat of grey deck enamel was applied and left to dry.

Conclusion

Charts are shown to indicate what actually takes place within the tone control tube and its effect upon the response of the amplifier. Note that it is possible to boost either the highs or lows as well as to attenuate them. Furthermore, we may expand any combination as we please and this can only be appreciated after once using this new system. May we again stress the importance of using the very best parts available for construction of this amplifier.

(Continued on next page)

Is That Rider's New Book?



Yes, Servicing by Signal Tracing.

What d'ya think of Rider's new system of radio servicing?

It's the only true method of dynamic testing.

So what? I can find out what's wrong with a receiver by the same method I've used for ten years.

Sure you can, but the sets we're getting in here right now are so complicated that it takes too long to diagnose the troubles by old style methods. Take my word for it, you better read up on Servicing by Signal Tracing today, because you'll use it tomorrow if you're gonna keep up with competition.

How's servicing by signal tracing make it easier?

By tracing the signal!—the one thing that's fundamental in any make receiver.—Find out where **that** departs from normal and you've found the trouble.

Then that method could be applied to any receiver, and to servicing P. A. systems, Television or most anything.

Sure, any type of electrical equipment through which a signal passes. The first part of this book tells about the behavior of a normal signal from the antenna post to the loud-speaker, and the signal characteristics. The second part explains the signal tracing method step by step. Why don't you get a copy, it only costs \$2.00.

Is that all? Why it's got 360 pages! I will get my own copy.—And, thanks a lot for a darn good tip.

Believe Me The
Ten Rider Manuals

combined with the system of Servicing by Signal Tracing make servicing faster, easier and more profitable.



JOHN F. RIDER, Publisher 404 FOURTH AVE

Export Div.: Rocke Int. Elec. Corp., 100 Varick St., N.Y.C. Cable: ARLAB

We have attempted to give the reader a musical instrument that he may build and from which much enjoyment may be realized. There should be many prospects for such a layout from schools, churches, auditoriums, band shells, and from musicians who want the finest reproduction possible.



Moreover, this amplifier has everything to offer for use as a recording amplifier. It is only necessary to include some type of volume indicator between the output and the cutting head. A 10 db loss pad will improve the response of the head-particularly if this be of the magnetic variety.

One more thought - use a phono turntable that runs steady and smoothly and use a good high-impedance pickup. Change needles often and keep the records clean and free from dust accumulation. If an automatic record player is used, do not leave the unplayed records on their holder arms as this will cause warping and spoil the results. Always lay the records on a flat surface or stand them up in a vertical position in holders.

It will take considerable time for the P. A. man to become thoroughly familiar with the new type of construction and operation described herein, but once he has mastered the controls he will find that he will have an instrument which will far surpass anything which he might have built previously.

-30-

Within Earshot

(Continued from page 4)

and the only reason that we are running the articles, is because we felt that here was such a controversial subject-such a vital issue for the man who makes his money at radio repair, that you would all be interested in the material that the two opponents had to say. We invite comment on the debate, and promise to print the best letters which we receive, regardless of which side they side with.

(Continued on next column)

NE of the most unusual broadcasts that we have ever heard was one on one of the big networks recently. A gentleman, described as the inventor of the "death ray," was introduced. He claimed to have been able to destroy pigeons at a thousand yards, as well as rabbits, and other small game. He went on to say that he had destroyed the machine and had refused to build another because it was too horrible or some such sort of thing. What a pity! In the first place this gentleman set himself up as a judge of the only use to which the machine could be put-destruction. Secondly, he did not mention that he had offered it to the U.S. Government, although he did say that he had thought of it, but had refrained, fearing that some other nation might get through the usual espionage channels. Had he ever considered that there are other things equally as dangerous as a death ray,—carbolic acid, for instance? But the beneficial uses of that chemical are innumerable in the medical field. We only hope that the

so-called "death ray" was not the answer for the cure of cancer, since by

withholding it from the world, this

gentleman has prolonged its suffering-something which, from his voice, we just can't get ourselves to believe. If he would care to do something

about this, we offer our services, free, as a go-between a number of repu-

table research workers in the field of cancer and himself, to see if the "death ray" has any medical value at all. He may get in touch with us by

just dropping us a line.

E received so many requests

Army radio system, that we finally

got around to it. You will find the

story as fascinating as it is instruc-

tive. For your information, we un-

derstand that there are vacancies

right now with the armed forces of

our country. There could not be any

finer way for you young fellows to get properly started in radio, see the

world, earn a living, get free medical

attention, and be patriotic at the same

time than to join the government

radio services by enlisting. Why not

investigate?

to run an article on the U.S.

F you like good music, well-played, do not miss the opportunity to build yourself the amplifier described in this issue. The life-like reproduction will amaze and please you to an extent never before possible with an ordinary record. The unit is fine for the Holiday season, too, and will serve in the place of an orchestra at small gatherings. We were most flattered when a well-known music teacher said that he was having his local serviceman build him up one of these 3 dimensional amplifiers, to be used in the instruction of classes in music appreciation. It seems that we have more closely approached the music as it is actually played, rather than how it comes from the recording studios.

(Continued on next page)

SERVICEMEN

How to make more money!



Sell Records

Why stock your shelves with slow moving records? Down Beat magazine gives advance information on newest releases. Price \$1 for 4 months (8 issues); or \$3 per year.

Service Orchestra P.A. Systems

Orchestra P.A. systems need plenty of servicing. Down Beat magazine tells where the bands are playing in your territory. Send \$1 for trial subscription (8 issues).

Sell DOWN BEAT

Record customers will come in twice a month for Down Beat magazine. Then you sell 'em the latest records. Send postcard asking how to become a Down Beat dealer.

Down Beat, Dept. SRN 608 S. Dearborn, Chicago

PDITING has its amusing side, too. Recently we came across a letter requesting information as to what the "C.P." meant after the call-letters of a station in the Federal Communications Commission's reports. Not thinking on it too hard, we told our secretary to answer, figuring that she must of necessity know the correct answer. We barely had time to stop the mail clerk from letting the answer get into Uncle Sam's mail.

"C.P.," our efficient office worker wrote, "means 'Candle Power'."

Of course everyone knows it means, "Construction Permit" . . . or are we presuming?

ROR those of us who might be supercurious, the transmitter in the forground of the picture of our Army's radio equipment shown on page 7 of this issue, is one manufactured by Cardwell with a power output of about 15 watts. The gentleman with the two cranks is the power supply. He turns a generator which furnishes the high voltage for the B plus. The men in the back-ground are known as "horse-holders" and that's what they are doing. We thought you might want to know.

 $\mathbf{A}^{ ext{ND}}$ that about winds up another column and another issue. We promise that the new year will find R.N. further out in front in the subject of technical articles than ever before. Some of our serviceman items will also find their "first" here. We expect to have a number of construction articles on units that cannot be bought, and we certainly expect to be able to point with pride to the fact that, as heretofore, "If it's News, its in Radio News." So watch the future issues carefully, the answer to your problem will surely appear here. Eventually we get around to all of them . . . and solve them.—KAK.

Ringing the Bell

(Continued from page 27)

furnish tubes or parts to small stations for time on the air—usually getting about twice the time normally indicated on the rate-card by "swapping" in this manner.

Another possibility is to help sell other merchants air ads on commis-



sion. In some cases stations offer time on the air to the salesman equal to the time he sells on contract. In this way, for every 24 spot announcement contract the serviceman sold, he would get 24 free spot announcements of his own in lieu of a cash commis-

Still another way to earn air time is to sell the station manager on your ability to work up a series of interesting programs such as an amateur hour, a Quiz hour, etc., taking all the work of auditions and rehearsals off his shoulders for a few "plugs" whenever the time is available.

The possibility of hooking-up with a local radio station on P.A. rentals is always good. Offer to furnish the equipment and split 50-50 on the profits if they will plug the service during the broadcast day on unsold spots. Point out that the more plugs you get, the more profit they will make.

Many servicemen object to the use of the phrase "Free Estimate" in radio advertising. This is particularly true in the large cities where "shopping around" for radio repairs is prevalent. However, I, personally, offer a free estimate and my percentage of lost repair sales is almost negligible.

The main point to remember when making this offer is that it constitutes your willingness to tell the customer how much it will cost to have the set repaired, NOT what is specifically wrong with the set.

So many servicemen curse the "Free Estimate" idea when the trouble lies with their use of it-not the idea. Never tell a prospective customer that, for instance, he needs a 12SA7, a 12SQ7 and a new I.F. transformer ("That one"—pointing to the defunct unit). No wonder the "slick" customer takes you for an easy mark. Merely tell him that two tubes and a coil are required and the price of each plus your labor charge. If he asks you what tubes and what transformer, tell him a Pentagrid Converter, a Duodiode High-Mu Triode and an Intermediate Frequency Transformer. If you feel that this is too much of a giveaway or he still comes back for more specific information, remind him that the estimate is free. If he wants a detailed diagnosis of what is wrong with the receiver, there will be a charge. If he objects, tell him that if the repair is not made by you, your diagnosis will be of no value to him. On the other hand, if he decides to have you do the work, all parts used will be itemized on his bill for his complete protection.

Next month we will continue to expand our ideas regarding effective advertising. In the meantime, keep those two accounts growing; we'll need 'em.—

Servicemen! There's money in recordings. Don't fail to read February issue of RADIO NEWS.

EASY TO LEARN CODE

modern way—with an Instructofraph Code Teacher, Ideal for the beginner or advanced student. **Many tapes available ranging from alphabet for beginners to typical messages on all subjects. Speed range 5 to 40 WPM. **Always ready, no QRM, beats having someone send to you.

beats having someone send to you.

FOR SALE OR RENT
STANDARD with 10 tapes, book of instructions, A.C. motor, \$24,50
with spring-woulnd motor. \$18.50
JUNIOR with 5 tapes and book of instructions (not rented), \$12.00
RENTAL Standard with 10 tapes and book of instructions \$3.00 first month, \$2.25 each additional month. References or \$10 deposit required All rental payments may be applied on the purchase price should you decide to huy the equipment.

Write for details today


INSTRUCTOGRAPH COMPANY

Dept. NR, 912 Lakeside Place, Chicago, Illinois Representatives for Canada:

Radio College of Canada, 54 Bloor St., West, Toronto

Keep up with Radio. Read RADIO NEWS






SAVE #50% 30 DAYS TRIAL EASY PAY PLAN

4. IUBE

MIDWEST RADIO CORPORATION

	Circiniati, C	m
PASTE COUPO	W ON IS POSTCARD OR WRITE TODAY!	
MIDWEST RADIO CORPORATION Cincinnati, Ohio	Name	
Dept. 11-C		
Send me your new FREE catalog.	Address	
complete details of your liberal 80- dayTrial offer, fac-	TownState	
tory-to-you whole- sale prices.	User-Agents Make Easy Extra Money. Check here [] for details.	



Nazi Bombers Over Scotland

Swiftly the Nazi bomber roared toward its objective, the Spitfire in close pursuit! Whitey Trail dove grimly down . . . his motor thundering a promise of death to the bomber! In a moment the great bridge below would be blown to bits, unless Trail stopped the Nazi raider! Down . . . down . . . down, like a flashing comet . . . then Whitey Trail sobbed, broke, whirled the plane viciously away. Before his eyes loomed the upthrust pylons of the bridge. Pylons! Always pylons! Trail couldn't stand pylons. They made him remember something . . . something that threw utter terror into his soul! An unreasoning, resistless terror that made a coward of him. Dimly through his fear-clouded brain he heard the roar of exploding bombs. The Nazi bomber had reached his objective! And he, Whitey Trail, could have prevented it. Why hadn't he? Why did he go into a blue funk at the mere sight of the pylons? Don't fail to read the answer in

SPITFIRE SQUADRON

IT'S JUST ONE OF THE MANY MODERN AIR STORIES IN THE THRILL-PACKED



Book Review

(Continued from page 28)

ca's "Chief Engineer" which has been compiled from information as a result of a survey recently made by an analysis of 300 engineers throughout the country. Other articles include chapters on: New 1 KW Transmitter in modern style which employs Other arthe Doherty system, Broadcast antennas, Police Radio, The new 357A tube and its applications, and a new transcription pickup

Serviceman's Experiences

(Continued from page 20)

Scratch off the jam, and you'll find most musicians are well-bred. Would you say Mozart sanctioned the stuff you put over those loudspeakers to-night?' They gathered around me some curious, some ashamed, and some

angry.
"'What do you care?' one of them asked. 'That amplifier of yours sounds like a load of coal. We put *Hearts* and Flowers into the mike, and what comes out?-Nuts and Bolts! one you are-appealing to our better natures. The best music in the world couldn't get through your equipment without sounding like gravel going through a meat-chopper!'

"That didn't stop me. 'Fellows,' I confessed, 'I'm a radio man, not a musician. All I know about music is that you should kick a player-piano if it stops before the nickel is all used up. The sister act giggled. 'But I know tonight's performance didn't help your reputation any. Look-if I persuade Nick to install the best equipment on the market, will you get together?

"They glanced at each other uncertainly for a while; then thawed out,

laughed, and promised.

"I found Nick in his office, closing out his books. I sold him an amplifier quickly, as soon as he heard what I'd done. He shook my hand, and was almost in tears when he said: 'Al, you are one marvelous man. Such friendship! This Greek is having no word for it!"

"You see," Al continued, "only one partner wasted time last night. Tonight, we are going to the Land of N.O'D-to hear some good music!"

"I came in here," I said, feeling sort of foolish. "This is where you go out," Al cor-

rected, "to get that stuff from United!" I paused in the doorway. "As a serviceman," I said, "you're getting to be quite a musician."

"Yeh," Al admitted, "I wanna ring

bells—the ones on the cash register. Start swinging!"

Servicemen! Don't overlook the P. A. Market! RADIO NEWS brings you the latest in P. A. equipment and recorders. RADIO NEWS, 608 S. Dearborn, Chicago.

25c per copy.

Signal-Tracing

(Continued from page 18)

type of service procedure. The correlation between signal input and automatic volume control for the purpose of identifying sensitivity condition and the ability to handle high input level signals without distortion has been a vital necessity in servicing for many years. It is something "c-a-c-c" servicing can not do, but is a normal function in signal tracing. The identification of such conditions contributes to a service job, which approaches the ideal.

Striking a tube and listening to the ring in the speaker is akin to touching certain points and listening to the click in the receiver. Modern tube design intended to keep a receiver free from microphonics and the use of metal tubes retards such operation, so that such methods of identifying so called live circuits require no further discussion.

In summary let it be said that signal tracing being founded upon the most fundamental element in communication, namely the signal itself is independent of every limitation which has existed heretofore and which limitations were experienced by men who operated more efficiently than "catchas-catch-can" methods permit, consequently is so much more efficient than "c-a-c-c" methods that it is not right to compare the two, even though we do so in this article. Actually a full resume of the capabilities of signal tracing, its universal application to all types of receivers, past, present and future, broadcast, facsimile, television; in all fields, home broadcast, army, navy, aircraft, police, mobile, commercial; in all countries irrespective of the origin of the receiver, would require many full issues of this magazine. To attempt to show the fruits of such a system, is impossible in such few words. All that can be said is that it opens up every portion of a communication system, every component.

Whereas "catch-as-catch-can" is guesswork, signal tracing is positive identification, knowledge of what is going on at every point in a receiver.

Catch-as-Catch-Can

(Continued from page 19)

buy new meters tomorrow, if someone could prove to me—by data taken under actual competitive servicing use in the field—that they would find favor with the customer, and increase either good-will or profit.

Meanwhile, in my store, no instrument fills the bill unless it fills the till. Once, years ago, I was frightened by the announcement: "With the coming of the complicated circuits of the new B eliminator, the 'screwariver me-

chanic' is surely doomed." Since then, as I read the similar announcements which appear at regular intervals, I am unmoved. I'm still in business at the same old test-bench, satisfying the same customers—with, incidentally, the same screwdriver.

-30-

QRD? de Gy.

(Continued from page 28)

worked police cars on 1712 with perfect results. Murray seems to be one guy who is always around when an emergency exists. Just a Ham without a dull moment. Incidentally, he's building a rig which he hopes will go out on 10 mtrs.

CHARLES WEIR, radiop of the Moore-Mac M/S Donald McKay and member of the ACA-Mardiv, received a \$99.00 check for overtime work during a 42 day trip. He handled 125 msgs during this time, outside of his other regular duties. He stated, upon his return, that on many days eleven hours were spent continuously in the radio shack. This certainly should take the glamour off the radiops job and bring it down to the level of regular employment.

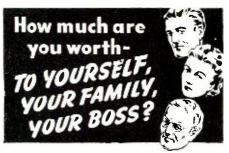
TU-Mardiv continues to sign agreements with the various lines and has won many increases in pay for the radiops of these lines. Notable increases of from five to fifteen dollars per month have been won and additional privileges added to those previously agreed upon. Such lines as the Clyde-Mallory, A. H. Bull & Co., Merchants and Miners, Ocean SS Co. of Savannah, Seatrain, etc. and etc. have been placed on the dotted line to tune of \$125 per month and better, plus extra money for clerical work. Which still goes to prove that a union can bring to pass that which was impossible for the individual to accomplish. And it wasn't so very long age when \$90 per month was considered top pay. So with this for a thought we sign off with 73 . . . ge . . . GY.

Vacuum Tube Volt Meter

(Continued from page 11)

This places the tested voltage in series with a voltage originating within the meter of opposite polarity. When these two are exactly equal the effective voltage on the control grid of the 6E5 is 3v. neg. (approximately) and the shadow angle is zero, as the tube is biased to have the shadow just closed with no balancing voltage and the test leads shorted.

(Continued on next page)



• You can earn more money by training for a better job in

RADIO & TELEVISION

TENGINEERING

Men who are not satisfied with their progress, ... who feel that they should have a share of the big jobs and salaries ... are the very ones who will want to know more about the benefits of CREI spare-time training.

Men Who Know More — Earn More!

You owe it to others as well as yourself to "make good" in a field that needs men with modern technical training. Your basic radio experience qualifies you to prepare for the better job that CREI training makes possible. We can help you as we have helped other ambitious men to actually succeed rather than "just thinking about it!"

Write for Free Booklet: "The CREI Tested Plan"

48 interesting pages with scores of photographs and complete outline and description of CREI radio and television courses.

CAPITOL RADIO Engineering Institute

Dept. RN-1, 3224-16th St. N. W., WASH., D. C.




Read RADIO NEWS!



SUPER STORY DF A SUPERMAN

- No writer has been better qualified to write about the story of a superman than Stanley G. Weinbaum, America's greatest writer of science fiction. He was a master in the field of imaginative and scientific fantasy, with a loyal following of hundreds of thousands of devoted readers. In THE NEW ADAM, Weinbaum created the super novel . . . the greatest of all his works . . . a novel that surpasses the best of science fiction.
- THE NEW ADAM is the story of a superman . . . of the coming of a man whom nature has placed yet another rung higher up the ladder of evolution. How will he fit into a world populated, in his opinion, by creatures as far below him as the ape is below us? What will he achieve? What will he want? How will he find happiness? Would we be his enemies or his slaves? The gifted pen of Weinbaum answers these questions in this brilliant novel relating the life of Edmund Hall, The New Adam!

Here is a BIG novel in every sense of the word! A story of tremendous meaning . . . of amazing scope . . . of fine entertainment! You will want THE NEW ADAM to read and read again; to treasure in your library for years to come.



Place Your Order with Your Book Dealer

-USE THIS CONVENIENT COUPON

TIEE DAVIS	PUBLISHING	CO., BOO	K Dent.	R140
600 Couth De	arhorn Street	Chicago, II	linois	

Gentlemen: I enclose \$2.00. Please send me a first edition copy of THE NEW ADAM (postpaid).

Please	send	C.O.D.	postage	added.	(C.O.D.	in	U.	S.	Α.	only)

	35C 30G	0.0.2	p		• • • • • • • • • • • • • • • • • • • •
NAME				• • • • • • •	

ADDRESS	
CITY & STATE	

When voltage balance is reached the value of the balancing voltage, which is exactly the same as the measured voltage, is indicated upon a scale over which a pointer travels, connected to the arm of the pot. supplying the balancing voltage. A better arrangement is to use a voltmeter between the pot. arm and the low side of the pot.

Calibration is accomplished shorting the test prods, turning the balancing voltage to zero, adjusting the "zero" control until the voltage across the pot. is exactly the voltage of the highest range of the instrument. This must be done with the aid of an external voltmeter where the "scale-pointer" type of indicator is used.

With proper voltage across balancing pot. turn pot. to zero, short leads and adjust bias on 6E5 until eye just closes. Once these adjustments are made, the only further adjustment necessary is that of control B for zero adj. and line compensation. Pot. C controls bias on 6E5 and need not be changed, once set, unless the tube is replaced.

The meter may be used for a.f.c. alignment and to check oscillator operation in intermittent receivers. This is done by using a 2 meg. resistor between the osc. grid and the test lead. The high resistance will not change the frequency of the osc. and since the meter requires no current whatever, the resistor could be 20 megs. so far as the meter is concerned.

-30-

Chassis Analyzer

(Continued from page 25)

box. Imitation leather glued on the outside completed the job.

In making connection for output measurements the adjustment knob must be set at maximum resistance to prevent burning the fuse by the surge of current into the condenser. Ohmmeter adjustment is made by turning the selector switch to the low range and adjusting current to one mil. A little corrosion may form on the switch contacts at times making errors in ohms and mils readings. This is cleared by rotating the switch past the point several times. The author believes that this instrument is well worth the time needed for construction.

-30-

Servicemen's Cases

(Continued from page 39)

CROSLEY 120

Noises, but no .1) dynatron oscillator not functioning properly. Shunt a 2.000-ohm resistor across the voltage-divider section which supplies the oscillator plate voltage. Since most "24 tubes now available have "treated" (carbon-coated) plates and will not afford circuit oscillation in dynatron circuits, it may be difficult to get proper "24 replacement tubes for this important position in the receiver. However a 57 tube can easily be substituted for the "24 by making the proper circuit changes. The tuned circuit need not be disturbed. Apply 90 to 100 volts on the screen grid
Inoperative over 1) Clean the screw and station-

RADIO OPS WANTED

In recent months the newspapers have run many articles about the Navy, Coast Guard and the Army looking for tranned Padio operators. It is a very interesting career for the expert radioman!

career for the expert radioman!
You can qualify for your commercial
license and a good rating by taking
CANDLER TRAINING in your own home
as thousands of operators have done
in the last twenty-five years. You will
get the same personal cooperation from
Walter Candler as McElroy
and McDonald, the WORLD'S
CHAMPIONS, received!

The New BOOK OF FACTS gives you the story of the champions and many inside tips that will help you. It is FREE, a postal will bring it to you. No obligation.

Candler System

Dept. N-1

ASHEVILLE, N. C.

72900 ENGINE

Complete Radio Engineering Course in 96 weeks. Bachelor of Science Degree. Radio (television, talking pictures and the vast electronic field) offers unusual opportunities for trained radio engineers. Courses also in Civil, Electrical, Mechanical, Chemical, Aeronautical Engineering; Business Administration and Accounting. Tuition, living costs low. World famous for technical twoyear courses. Special preparatory department for those who lack required high school work. Students from all parts of the world. Enter January, March, June, September. Write for catalog. 1610 COLLEGE AVE. ANGOLA, IND.

TRI-STATE COLLEGE



Did you get that call for help at sea? Are you able to "listen in" to ships or airplanes "talking" to one another or to stations on land? By the amazingly simple Linguaphone Method you can master the wireless code in your ewn home without tedious practice or study. In a remarkably short time you can listen in and decipher wireless code messages on the waves. waves

Send for FREE Folder


LINGUAPHONE INSTITUTE 2 Radio City New York City

RADIO ENGINEERING

RCA Institutes offer an intensive course of high standard embracing all phases of R a di o and Television. Practical training with modern equipment at New York and Chicago schools. Also special-courses and Home Study Courses under "No ation" plan. Catalog Dept. RN-39.

RCA INSTITUTES, Inc.

75 Varick St., New York 1154 Merchandise Mart, Chicago



lower part of dial only

to clean the screw thin coat of vasel placing to prevent Intermittent . . . 1) reception.

Noisy

of ary plate of the padding system used for the low-frequency end of the tuning range and replace. Be sure screw plate carefully and apply a vaseline to each part before revent further oxidation
...1) replace the small 0.02-mfd. condenser between the '24 and '27 tubes and under the resistor strip. This unit breaks down quite frequently ...1) try adding a 0.01-mfd. condenser from the a-c plate of the rectifier to the ground
...1) check the tiny resistors used in this receiver for 'break-down.' Replace any faulty ones with good grade metalized resistors
CROSLEY 122 Hum1) General Poor ..1)

CROSLEY 122

Type '24 oscil- 1) shunt a 1-watt. 750-ohm relator tube fails to oscillate at low frequency alow frequency control and replace with type 24A tube (2.5-volt filament) end of dial Distortion at .1) 1,300-ohm wire-wound plate and screen-grid voltage resistor faulty

Improving early 1)

production
receivers

1,300-ohm wire-wound plate and screen-grid voltage re-sistor faulty if the changes which the fac-tory made in the later pro-duction of this model are made in the early-production receivers, improved perform-These changes are itemized

ance will result.

ance will result. These changes are remarkable here:

(a) change 60,000-ohm detector plate resistor to 25,000 ohms

(b) shunt a 300,000-ohm resistor across the secondary of the push-pull input transformer change the 1-meg, pentode grid resistor to 300,000 ohms

(d) change the 2,500-ohm volume control resistor to one of 650 ohms. Eliminate the 1,100-ohm shunting resistor entirely

(e) change the 3,000-ohm oscill, screen resistor to one of 1,790 ohms

(f) change the 25,000-ohm r-f screen-grid resistor to one of 20,000 ohms

Noisy reception, 1) defective volume control. I Intermittent restall a new 5,000-ohm unit

ception Low volume ..1)

Fading1)

if tube screen-grid resistors. Replace with new unit defective 4-section 0.1-mfd. condenser block. Usually requires complete replacement (Part W22412)

Oscillation1)
(sounds like
loose voice
coil)

Rasping" tone 1)
Low frequency
howl

gh control-grid bias on the r-f and i-f tubes

General1)

poor performance

Speaker1)
"flutter" on
strong signals

defective 15.000-ohm r-f and

contribute stock. Ostanly requires complete replacement (Part W:2412)
look for cold-soldered joint on i-f transformer lug
move position of type '47
tube grid wires from between socket terminals of the type
'27 detector tube and type
'28 detector tube and type
'29 detector tube and type
'29 detector tube and type
'20 detector tube and type
'21 detector tube and type
'21 detector tube and type
'22 detector tube and type
'23 detector
'24 detector
'25 detector
'26 detector
'27 detector
'27 detector
'28 detector
'28 detector
'28 detector
'29 detector
'20 detector
'21 detector
'21 detector
'22 detector
'23 detector
'24 detector
'25 detector
'26 detector
'27 detector
'27 detector
'28 detector
'29 detector
'20 detector
'21 detector
'22 detector
'23 detector
'24 detector
'25 detector
'26 detector
'27 detector
'27 detector
'28 detector
'28 detector
'29 detector
'29 detector
'20 dete

may be due to the por Try shifting it around

CROSLEY 124-1

(signal returns to normal volume if set is switched off, and on again—or if tube is pulled and then reinserted)


(Conti

(Continued on next page)



SONAL COACH-ING SERVICE

NO PREVIOUS EX-PERIENCE NEEDED



All-Purpose

READ WHAT THIS STUDENT SAYS "Earned \$250, Since Starting Course"

"I have only completed one third of the Sprayberry Course and only it vory interesting which makes it easy earn in the course of the sprayberry daily to studying and servicing the house space time daily to studying and servicing "Earl W. Hostetter, R. No. 4, Lebanon, Pa.

SERVICEMEN

I offer Advanced Training for those already in Radio. Get complete details in my FREE 52-page Book.

REMEMBER — THE SPRAYBERRY COURSE IS SOLD UNDER A MONEY-BACK AGREEMENT



RUSH THIS COUPON for BIG LBOOK

DON'T DELAY! ACT NOW!

SPRAYBERRY ACADEMY OF RADIO
F. L. Sprayberry, Pres.
325-A University Place, N.W., Washington, D. C.
Please send me FREE copy of "HOW TO MAKE
MONEY IN RADIO." Name..... Age.....

Address


'IF IT'S WAR YOU WANT

... no time now to lose! He was in the water like a seal ... swimming below the surface toward the powerful Messerschmitt! Barney swung lightly in the surface swell, then cautiously climbed the pontoon, and was in the pilot's cockpit in a flash ... crouching so he could not be seen by his enemies aboard the <u>Posen!</u> Suddenly there was a sharp cry aboard the ship: "The plane! She's loose!" A shiver raced through Barney ... his heart pumped like a trip-hammer! He was risking everything on this one bold play ... and if that failed . . . then once again lovely Pahua would be the base for ruthless war pirates ... and the sunken treasure of 1918 would be used to turn the peaceful South Seas into a new theatre of naval warfare! Here is a glamourous, exciting novel of the South Seas! Don't fail to read this dynamic story of modern raiders and sunken treasure...

THE GOLDEN CACHE OF PAHUA COVE

S. GORDON GURWIT'S Best South Sea Novel

GREAT STORIES of thrilling ADVENTURE & ROMANCE





TWO **FULL-COLOR** COVERS

Collectors will welcome the exceptional painting of Sir Francis Drake's "Golden Hind" by James B. Settles, reproduced on the back cover in full color.

CROSLEY 124J

Impossible to .1) grounded or short-circuited align at 175-kc winding on first i-f transformer. Replace with new

unit defective type '27 oscillator tube. Replace with new tube check "phasing" of twin speakers

CROSLEY 125

CROSLEY 126-1

Distortion ...1) defective audio coupling condenser
2) speaker out of adjustment

CROSLEY 127

Volume drops suddenly, Tuning meter fails to indicate

2) series grids in '47 tube become red hot, causing them to sag and "short" out. Replace the 6,000-ohm 1-watt resistor which feeds the screen grids of these tubes. Use a 6,000-ohm 10-watt unit

CROSLEY 128

CROSLEY 128

Neon pilot light 1) if all condensers in set are flashes intermittently when set is turned off turned turned off turned

CROSLEY 129

Oscillation at .1) change in value of critical high frequencies (tubes and voltages test O.K.)

Some receivers it is necessary to connect a 25-ohm resiston (raising the value of this fixed section to 225 ohms) for proper operation

CROSLEY 130

Reception drifts 1) leaky or open-circuited 8off frequency
setting of tuning dial 2) leaky or open-circuited 8mfd. 300-volt filter condenser
continuit. Replace with new 450volt unit
2) leaky or open-circuited 4mfd. 150-volt screen-grid condenser section of dual unit.
Replace with new 200-volt
unit

Oscillation Weak reception, Hum

unit
3) adjust the oscillator trimmer condenser
1) check 4-mfd. 300-volt section of dual cardboard type dry electrolytic condenser. Use a 450-volt unit for replacement

CROSLEY 131

Weak reception, 1) replace '47 second detector and output tube (even if tube tests O.K. in tube tester)
Noisy reception, 1) Fading

WENUSLEX 131

replace '47 second detector and output tube (even if tube tests O.K. in tube tester)
test volume control, and replace if necessary

CROSLEY 132 "CHIEF"

CROSLEY 132 "CHEFT

(tubes and voltages test O.K.)

CROSLEY 132 "CHEFT

short-circuited 0.0001-mfd. condenser between the cathode of the '56 tube used as a diode-detector and the 5-megohm resistor. Check the latter unit for change in value also

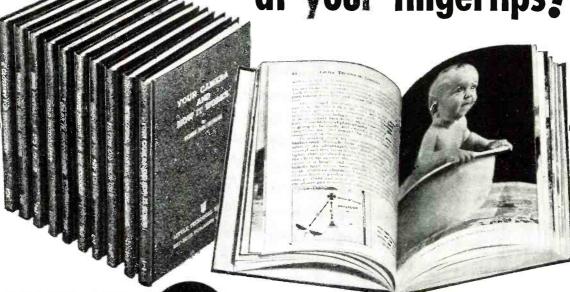
CROSLEY 132-1

No AVC action 1) defective 0.15-megohm resistor (R-4). Replace with new unit

(Continued on page 66)

A PHOTOGRAPHIC EDUCATION

at your fingertips!



TEN POCKET-SIZE TEXT BOOKS ...

Complete • Illustrated
Authoritative

50°

EACH

Little Jechnical Library

PHOTOGRAPHIC SERIES

NO. I—YOUR CAMERA AND HOW IT WORKS by W. E. Dobbs and Charles A. Savage, with a Foreword by C. B. Neblette, F.R.P.S. Detailed information on all phases of the camera, including: selection, use, focusing, composing, lons, shutters, roll film translators, cut film and filmpacks, accessories, etc. 132 pages.

NO. 2—DEVELOPING, PRINTING, and ENLARGING by Al and DeVera Bernsohn. An extremely useful guide on elementary and advanced developing, chemicals, types of printing, enlarging equipment, elementary and advanced enlarging, care of prints, etc., compiled in very simple language. 96 pages,

NO. 3—FILTERS AND THEIR USES by W. Bradford Shank. A complete and authoritative treatise on filters. Types, selection, use, requirements, advantages, problems, suggestions, the care of, etc. Informative and up-to-the-minute, 90 pages.

NO. 4—COMPOSITION FOR THE AMATEUR by Kenneth Heilbron. This book is complete and workable. It covers the joining of subject and picture, tones, lines, rhythm, problems, suggestions, the controls, etc. 96 pages.

NO. 5—MOVIE MAKING FOR THE BEGINNER by Herbert C. McKay, F.R.P.S. Comprehensive information on modern movies and cameras, use, movies versus photography, producting, editing, processing, projection, etc. Indispensable to movie fans, 100 pages,

NO. 6—COLOR IN PHOTOGRAPHY by Ivan Dmitri. This renowned authority in color photography brings complete information on types of subjects, natural color film, mounting, projection, color separation, density scales, printing and many other facts that will serve as an inspiration to enthusiasts of color photography.

NO. 7—CHILD PHOTOGRAPHY by Harold Lambert. An authoritative course that covers every phase of child photography, including: cameras and equipment, jossing, types of pictures, finishing and processing, in natural color, problems, etc. 96 pages.

NO. 8—HOME PORTRAITURE AND MAKE-UP by Maurice Seymour and Syd Symons. Part I is a thorough study of home portraiture, covering tools, lighting, camera, model, posing, background, and suggestions. Part II is an ultra-modern presentation of make-up. It includes re-styling contour, eyes, eyebrows, lips. Powdering, equipment, character make-up, etc. Profusely illustrated. 112 pages.

NO. 9-TRICKS FOR CAMERA OWNERS. An outstanding collection of the latest and most valuable kinks and hints, covering every phase of amateur photography. 160 pages.

NO. 10—A GLOSSARY FOR PHOTOGRAPHY. Compiled by Frank Fenner, Jr. Over 3000 words having photographic significance are defined. They cover still and motion-picture photography in black and white and color, photochemistry, standard abbreviations, biographical notes and terms commonly used in the photomechanical processes. 152 pages.

ATTENTION DEALERS!

If you are not already handling the LITTLE TECHNICAL LIBRARY Photographic Series, write for free descriptive folder immediately. You can order from your jobber.

Do you want to enjoy photography more completely? . . . to get more pleasure out of your hobby? Let the LITTLE TECHNICAL LIBRARY Photographic Series guide you through every phase of amateur photography. Think of learning photographic technique from such accomplished masters as Ivan Dmitri, Herbert C. McKay, or Harold Lambert . . . like getting personal instruction directly from the photographic authorities. With this handy set of comprehensive text books at your fingertips, you need no longer grope for guidance. Here, in understandable form, is up-to-the-minute counsel in every phase of amateur photography. Each volume is complete in itself; each dealing simply, clearly, thoroughly, with its chosen subject. You will prize, and constantly refer to the LITTLE TECHNICAL LIBRARY. Beautifully printed, richly bound in blue leatherette, the set is brilliantly illustrated with a profusion of color plates, half-tones, line drawings, graphs, charts, etc. An essential addition to your photographic library, these books will prove the wisest investment you ever made.



AT ALL LEADING BOOK DEALERS, CAMERA AND DEPARTMENT STORES

OR—USE THIS CONVENIENT COUPON

ZIFF-DAVIS PUBLISHING CO., Book Dept. R140 608 South Dearborn St., Chicago, III.

Please send me the books whose numbers I have checked below. I understand that if I am not completely satisfied with the books, I have the privilege of returning them within five days for refund.

2 3 4 5 6 7 8 9 10
Enclosed \$ or Send C.O.D. postage added (C.O.D. in U.S.A. only)
NAME
ADDRESS
CITY & STATE



OR THE

RADIO SERVICE MAN, DEALER AND OWNER

The man who enrolls for an I. C. S. Radio Course learns radio thoroughly, completely, practically. When he earns his diploma, he will KNOW radio. We are not content merely to teach the principles of radio, we want to show our students how to apply that training in practical, every-day, radio service work. We train them to be successful!

	Scranton, Penna.
Explain fully abou	t your course in the subject
RADIO	
EXPERIMENTA	L TELEVISION
Sound TECH	IICIANS
AVIATION SEC	TION OF RADIO OPERATING
Name	Age
Address	

RADIO plus TELEVISION mastered by pre-tested Training

No matter where you are or what you do Notional has a complete training the plan is for those seeking immediate Shoptraining as well as for those who cannot give up present employment and income. Mail coupon below. Find out how you can get the finest in radio and television training.

NATIONAL SCHOOLS

NATIONAL SCHOOLS, Dept. RN-1 4000 So. Figueroa St., Los Angeles, Calif. Please send free Literature and full details.

Intensive, specialized course, including strong basis in mathematics and electrical engineering, advanced Radio Theory and Design. Modern laboratory. Low tution. Self-help opportunities. Also 2-year courses in Aeronautical, Chemical, Civil, Electrical and Mechanical Engineering, Participation in Civilian Pilot Training Program. Enter March, June, September, December, Catalog.

INDIANA TECHNICAL COLLEGE 710 E. Washington Bivd.. Fort Wayne, Ind.

RADIO COURSES

New Classes Start in January RADIO OPERATING—BROADCASTING RADIO SERVICING—a practical course RADIO AMATEUR CODE TELEVISION ELECTRONICS—I yr. day course, 2 yrs. eve. Day and Evening Classes. Booklet Upon Request.

New York Y.M.C.A. Schools New York City



ciectrica field. Frepare yourself at Low Coak, for secure future. Modern course. So simplified anyone can understand quickly RADIO ENGINEERING Exts fine course in radio, public address, photo-electric work. Experimental kits furnished. Diploms on completion. Experimental kits furnished. Diploms on completion of the control of th

SHORT WAVE ASIATIC LOG for the WEST COAST

Asiatic Station Log

Recently, a complete Asiatic DX log was printed in this column, listing all the weaker and more irregular trans-Pacific broadcasters. The log which appears below this month shows the stronger and more reliable Asiatic transmitters—stations which are heard regularly with good volume in all parts of the Pacific Coast. Most of these stations are also being received consistently in the central and eastern parts of the Livited States. United States.

- 4.27 meg., RV15, Khabarovsk, U.S.S.R.; one of the oldest and most reliable short wave broadcasters in the world. Heard daily with fair volume from 11 p.m. to 1 a.m., and with excellent volume from 1 to 7

- ume from 11 p.m. to 1 a.m., and with excellent volume from 1 to 7 a.m.

 4.96 meg., YDF, Batavia, Java; a new station usually heard with fair volume near 4:30 a.m.

 6.00 meg., ?????, Chungking, China; a new transmitter heard well near 4 a.m. with news in English at 3:45 a.m.

 6.13 meg., "Radio Saigon," Saigon, Indochina; a super-powered new station, announcing in French, English and Chinese, and broadcasting from 4 to 6:15 a.m. daily. Reported in all parts of America with excellent volume.

 6.19 meg., JLT, Tokyo, Japan; off the air at the present time, but will be used again this winter from 5 to 6:30 a.m.

 6.72 meg., PMH, Bandeong, Java; old and reliable Dutch East Indies transmitter which broadcasts native music from 2:30 to 7:30 a.m. daily.

- music from 2:30 to 7:30 a.m. daily.

 6.80 meg., RV15, Khabarovsk, U.S.S.R.; often uses this frequency near 5 or 6 a.m.

 6.98 meg., XPSA, Kwei Yang, China; on the air with good volume from 3 to 7:15 a.m. daily. English announcements and news in English at 7 o'clock.

 7.28 meg., JLG, Tokyo, Japan; off the air during the summer months, but will be used again in the near future, relaying programs of the Broadcasting Corporation of Japan.

- 7.32 meg., ?????, Tokyo, Japan; unidentified Nipponese broadcaster heard with tremendous volume until 5:30 a.m.
 7.51 meg., JVP, Tokyo, Japan; off the air at present, but will be used again within the next few months on several transmissions of the Japanese Overseas Program.
 8.54 meg., RV15, Khabarovsk, U.S.S.R.; very strong harmonic of RV15 heard on this frequency in certain locations. Sometimes as loud as the original 4.27 meg. wave near
- 5 a.m. KZRG, Manila, P. I.; heard with fair volume from 11:15 to 11.45 p.m., and from 1 to 6 a.m.
- 11.45 p.m., and from A. ...
 daily.
 9.51 meg., VK3ME, Melbourne, Australia; good volume during the 1 to 4 a.m. transmission daily.
 9.53 meg., JZI, Tokyo, Japan; off the air at present, but will shortly be used again from 5 to 6:30 a.m., relaying the Overseas Program of the Broadcasting Corporation of Japan.

- relaying the Overseas Program of the Broadcasting Corporation of Japan.

 9.54 meg., VPD2, Suva, Fiji Islands; received with good volume during broadcast from 2:30 to 4 a.m. daily except Sunday. Recorded programs and English announcements only.

 9.55 meg., YDB, Sourabaya, Java; relays the network programs from 2:30 to 7:30 a.m. daily, to 8 a.m. Friday, to 8:30 a.m. Saturday. No English announcements.

 9.57 meg. KZRM, Manila, Philippines; heard with good volume from 1 to 7 a.m. daily and to 8 a.m. Saturday. Sometimes heterodyned by W1XK from 3:30 to 5 a.m.

 9.58 meg. VLR, Melbourne, Australia; the most reliable and consistent Australian station available at the present time. Heard with excellent volume daily from 12:15 to 5:30 a.m., and on Saturday to 6 a.m.

- 9.59 meg., VK2ME, Sydney, Australia; heard with fair volume from 10 p.m. to midnight Saturday, and from 2 to 6 a.m. Sunday. Sometimes heterodyned slightly by VUD2 on morning broadcast, VUD2 on morning broadcast, 9.59 meg. VUD2, Delhi, India; good volume from 4 to 7 a.m. daily. Still on the air but gradually fades out after 7 o'clock.

 9.62 meg., JFO, Taihoku, Formosa; received with fair signal strength from 5 to 7 a.m. irregularly. Usually gives news in English at 6 o'clock.

 9.645 meg., JLT2, Tokyo, Japan; new station now carrying overseas programs from 1:30 to 2:30 p.m. daily.

 9.69 meg., ZHP, Singapore, Straid

- grains from 1:50 to 2:50 p.m. daily.

 9.69 meg., ZHP, Singapore, Straits Settlements; surprisingly good volume from 1:40 to 6:40 a.m. daily. English announcements and news in English at 5:30. Often remains on air until 7 a.m. or later when relaying programs from 1:40 meg., JDY, Darien, Kwangtung; heard well from 3:45 to 5 a.m. daily with occasional announcements in English. News in English at 4:45 a.m.

- daily with occasional announcements in English. News in English at 4:45 a.m.

 10.26 meg., PMN, Bandoeng, Java; relays programs of YDB (9.55 meg.) from 2:30 to 7:30 a.m. Sometimes returns to the air at 7:40 a.m. with program of native music.

 10.53 meg., JIB, Taihoku, Formosa; usually on the air simultaneously with JFO (9.62 meg.) from 5 to 7 a.m., broadcasting news in English at 6 o'clock.

 10.66 meg., JVN, Tokyo, Japan; formerly used to relay programs of Japanese National Network, but at present used only for phone work irregularly between 9 p.m. and 4 a.m.
- a.m.
 11.00 meg., PLP, Bandoeng, Java; relays programs of YDB (9.55 meg.) from 2:30 to 7:30 a.m., and is usually the strongest of all Javanese stations on the air at this time of

- 2:30 to 7:30 a.m., and is usually the strongest of all Javanese stations on the air at this time of day.

 11.705 meg., JLG3, Tokyo, Japan; relays the Overseas Programs of Broadcasting Corporation of Japan from 1:30 a.m. to 1 p.m., and from 1:30 to 2:30 p.m.

 11.73 meg., JVW3, Tokyo, Japan; relays programs from Japanese National Network from 10:40 to 11:30 p.m., and from 1:50 to 4:40 a.m. Excellent volume reported by listeners in all parts of the Pacific Coast.

 11.785 meg., "Radio Saigon," Saigon, Indo-China; new frequency now being used from 5:30 or 6 a.m. after 6.13 meg. frequency closes down. Good volume.

 11.80 meg., JZJ, Tokyo, Japan; relays programs on Overseas Broadcasts from 4 to 4:30 a.m., and from 5 to 6:30 a.m., working simultaneously with JZK (15:16 meg.) and JLU3 (15:135 meg.). In the near future, JZJ will also be used from 5 to 5:30 p.m. and from 9:30 to 10:30 p.m.

 11.88 meg., VLR3, Melbourne, Australia; heard with fair volume from 5 to 5:30 p.m. to midnight, usually broadcasting horse races and recorded music. Sometimes heterodyned by TPA3.

 11.90 meg., XGOY, Chungking, China; new station which has replaced the old 9:50 meg. frequency. Excellent volume from 3 to 7:50 a.m. daily.

 14.60 meg., JVH, Tokyo, Japan; relays programs of Japanese National Network from 4:20 to 4:40 p.m., from 6:30 to 7:15 p.m. and irregularly at other hours throughout the afternoon and evening.

 15.135 meg., JLU3, Tokyo, Japan; new station now in use for relay of JZK (15:16 meg.) during Nipponese Overseas Programs of Broadcasting Corporation of Japan from 11:30 a.m. to 1 p.m. (weak); from 9:30 to 10:30 p.m. (very

Asiatic Short Wave Log

(Continued from page 64)

good); from 4 to 4:30 a.m. (good) and from 5 to 6:30 a.m. (good).

15.19 meg., XGOX, Chungking, China; formerly on the air from 6:30 to 8:30 p.m., and more recently from 10 p.m. to midnight. Scheduled to resume tests on this frequency near 9 p.m. in near future.

15.29 meg., VUD4, Delhi, India; heard with fair volume from 6:30 to 7:30 p.m. nightly (extremely close to Germany's DJQ on the dial).

17.78 meg., JZL, Tokyo, Japan; used for Overseas Programs of Broadcasting Corporation of Japan from 5 to 5:30 p.m. daily. Excellent volume.

5 to 5:30 p.m. datly. Lacent volume.

17.80 meg., XGOX, Chungking, China; now on the air experimentally from 10 p.m. to midnight. May shortly shift these test broadcasts to earlier hour.

19.83 meg., PLE, Bandoeng, Java; now used only for phone, but usually heard with excellent volume near 4 p.m. —30—

RADIO ENGINEERING,

broadcasting, atlation and police radio, servicing, marine radio telegraphy and telephony, Morse telegraphy and railway accounting taught thoroughly. 48 weeks' Engineering course equivalent to 3 years of college radio work. All expenses low. Catalog free School established 1874. Dodge's Institute, Oak St., Valparaiso, Ind.

Rate 15c per word. Minimum, 10 words.

CORRESPONDENCE COURSES

USED Correspondence Courses and Educational Books sold or rented. Inexpensive. Money-back guarantee. Write for Free Catalog listing 4000 bargains. (Courses Bought.) Lee Mountain. Pisgah, Alahama.

ORRESPONDENCE courses and educational books, slightly used. Sold. Rented. Exchanged. All subjects. Satisfaction guaranteed. Cash paid for used courses. Complete details and bargain catalog Free. Send name. Nelson Company, A-237, Manhattan Building, Chicago.

PATENT ATTORNEYS

INVENTORS—Before disclosing your invention to any one send for Form "Evidence of Conception"; "Schedule of Government and Attorneys' Fees" and instructions. Sent free. Lancaster, Allwine & Ronmel, 414 Bowen Building, Washington, D. C.

PATENTS—Advice and booklet free. Highest references. Best results. Promptness assured. Watson E. Coleman. Patent Lawyer, 724 9th Street, Washington, D. C.

RADIO ENGINEERING

RADIO Engineering, broadcasting, aviation and police radio, servicing, marine and Morse telegraphy taught thoroughly. All expenses low. Catalog free. Dodge's Institute, Elm St., Valparing Led. raiso. Ind.

RADIO

WE buy and sell used radio testing equipment. Harold Davis, Inc., Jackson, Miss.

RADIO KITS—\$3.95 up. Single band; all wave. 5-10 tubes. Save 50%. McGee Radio, P-2075, K. C., Mo.

BOOKS

SALES AGENCY PAYS! Our "More Sales" 25c Postpaid! "Successful Agent" \$1. Complete! Details Free! Altiery, 1300 So. 9th, Philadel-phia, Pa.

PHOTOGRAPHY

35mm FINE Grain Developing and 36 3 ¼ x4 ½ double weight matte culargements \$1.49. Immediate service. Satisfaction guaranteed. Photolab, 1804 So. Wabash, Dept. P. Chicago.

NEW vest pocket exposure meter, use with any still or movie camera, 35c. Photoshop, Southport, Indiana.

MISCELLANEOUS

CHEMISTRY Course (slightly soiled) at bargain. Particulars. P. Shapereau, 620 E. 8th St., Brooklyn, New York.

SIGHT & SOUND **SHORTS**

TELEVISION SIGNAL GENERATOR

Passaic, N. J.: A practical, constant, portable means of supplying a radio or a direct video television signal for the investigation of circuit characteristics during the development and for routine production testing and servicing of television receiving equipment, is announced by the Allen B. DuMont Labs., Inc., Passaic, N. J. Type 202 Phasmajector Television Signal Generator has been developed to supply a high-definition television picture signal, with sufficient video output to modulate an external ultra-short-wave signal generator such as the Weston Model 787 high-frequency oscillator. The carrier frequency of this oscillator is variable from 30 to 150 megacycles, and its modulation carries a standard high-definition television signal with synchronizing and blanking impulses. The television signal generator may also be used as a source of signal for direct application to video amplifier testing, since an output of positive or negative phase of variable amplitude is supplied.

GE TELEVISION PAMPHLET OUT

NEW YORK .- The General Electric Company has prepared an interesting pamphlet on television for distribution to stockholders. The pamphlet covers the firm's television achievements in transmitting and receiving.

Prominent mention is made of longdistance reception accomplished by GE engineers. Transmitter and receiver facts are included as well as a description of the firm's video display at the New York World's Fair. A forecast of what television will be like six to eight years from now is also made.

"Just as the telephone did not do away with the telegraph," the pamphlet summarizes, "radio did not do what with the telegraph, the paint-phlet summarizes, "radio did not do away with the telephone, and tele-vision will not do away with radio. But television can now aid these other great benefits by extending man's horizons, and contributing to his material comforts."

RMA REPORTS TELEVISION TO FCC

NEW YORK.—According to the Radio Manufacturers Association, the second television report of the Federal Communications Commission, concerning economic factors and pending applications for commercial licenses, will be delayed until fall. The FCC television committee is said to be studying additional economic data.

The RMA reports that financial interests as well as radio manufacturers are participating in the distribution of the association's television statement issued last June at the Chicago convention. The statement, setting forth the RMA stand on visual broadcasting, received wide publicity and RMA headquarters is filling many requests for copies. -30-



OVER 15,000 REPAIR PARTS

The world's most complete stock of radio repair parts and exact duplicate replacements. All leading brands at lowest prices!



COMPLETE TUBE SELECTION

All types. RCA, Sylvania, Ray-theon. Philco, etc. Includes Kel-log, special Majestic and transmit-ting tubes. Complete selection.



NEWEST TEST INSTRUMENTS

The most complete line ever dis-played in any catalog. All lead-ing makes. Includes latest im-proved 1940 models at lowest prices.



GREATEST RADIO VALUES

A Huge selection of money-saving set bargains! New Phono-Radio combinations. Automatic tuning sets. Beautiful cabinets. New "Ham" receivers and equipment.



EVERYTHING FOR AUTO RADIO

Complete new auto radio section. Includes vibrator replacement guide, new auto aerials, custom panel control plates for all autos.



COMPLETE P. A. SELECTION

New 1940 public address amplifiers from 5 to 100 watts. Complete P. A. Systems for permanent, Mobile and Portable use.



NEW ELECTRICAL APPLIANCES

Extra profits for you! Standard Brand Electric Irons, Stoves, Heaters, Percolators, Waffle Irons, Vacuum Cleaners, Trains, Clocks, Mixers, etc., at lowest prices!



The RADOLEK

601 W. Randolph, Chicago, Dept. B-37 Send the 1940 Radolek Radio Profit Guide

Name Address

Serviceman? ☐ Dealer? ☐ Experimenter? ☐

www.americanradiohistory.com



Where space is decidedly at a premium, when the pocketbook is exceptionally flat, and if only a normal-duty service is expected of components, then by all means consider the DANDEE midget-can electrolytics. Nothing could be more ideal to fit such conditions.

In addition to the extensive listings of single-section units, in 25, 50, 150, 250, 350 and 450 v. D.C.W., from 4 to as high as 100 mfd., you now have the dual-section units for still greater space savings, as follows:

DUAL DANDEES

			List
Туре	D.C.W.V.	Size	Price
8-8	450	1 ×25/16	\$1.05
8-16	450	1 x2%	1.30
8-8	200	3/4 X25/16	.80
8-16	200	13/16X25/16	1.00
16-16	200	2/a ×25/16	1.15
8-8	150	3/4 x21/2	.80
8-16	150	7/8 x21/2	.85
20-20	150	7/s x23/16	1.05
10-10	50	11/16X [11/18	.80
10-10	25	% X11/2	.60

New CATALOG ...

Just off the press. Lists Dual Dandees and many other new types of condensers. Ask your local jobber for your copy-or write



Servicemen's Cases

(Continued from page 62)

CROSLEY 137

Insensitive1) defective oscillator coil. Re-No distant replace with new unit

Distortion 1) replace coupling condenser in '30 driver tube circuit

2) if plate current of '30 driver tube is low. replace 3.0 meg-ohm tone control as it is part of the network which regulates the bias to the

driver tube
Neon pilot bulb 1) check the 8-mfd. 150
lights when set condenser for leakage.
switch is in off place it if necessary position

CROSLEY 146

Insensitive 1) open-circuited 12-mfd. con-Weak reception on denser section of dual 12-d local stations. No distant recep-tion. (voltages test O.K.)

CROSLEY 148

Inoperative ...1) c harred or open-circuited semi-flexible wire-wound 750-ohm type '42 tube bias resistor. Replace with a new unit. Also check the 8-mfd, 25-volt by-pass condenser shunting this resistor

2) short-circuited 6-mfd, 200

tion, Oscillation all over dial Intermittent ...1) reception.

Poor operation on low linevoltage

Intermittent re- 1) ception

Weak reception 1)

Oscillation,1)

Fading1)

Distortion. . . . 1)
(high current
flow in the plate
circuit of the
output tube)
Volume drops, 1)
Intermittent
distortion

replace the 2.5-volt pilot light with a 6-volt bulb. The pilot is wired across the 6.3-volt tube filament circuit and often reduces the heater voltage below normal—especially if the line voltage drops dirt in padding condenser causing a high-resistance short-circuit. Clean unit with Carbona

Carbona defective tone-control con-

defective tone-control con-denser try a 0.02 mfd. 600-volt con-denser from the power trans-former side of the a-c switch to ground make sure to use 6-8-volt pilot lights, as 2.5-volt pilots will cause fading grounded speaker winding. Locate and correct the "ground"

the chassis

CROSLEY 154

Weak on low-frequency end of dial

.1) check for 5-meg, grid leak changing value to about 3, 000 ohms after 5 or 10 min-utes of set operation

Signals low and 1) spread over the band

nals low and 1) first detector-oscillator cathode bias resistor has greatly
increased in resistance, putting as much as 50 volts instead of the proper 14 volts
Replace with resistor of proper

Distortion1) check the 150,000-ohm plate

(starts after set warms up) Speaker rattle ...1

coupling resistor for excessive change in value remove the nuts and washers between the speaker and baf-fle. Bolt the speaker tight to the baffle

CROSLEY 156

.1) remove the regeneration con-denser, bend the plates away ion from each other Will not oscilill not oscil- .1)
late regardless
of regeneration
control or volume control
setting

CROSLEY 157

Motorboating ..1) make sure that shield over the '6Q7G tube is making good contact
2) check for "open" r-f plate by-pass condenser

CROSLEY 158

Weak reception 1) "open" 750-ohm resistor connected from grid of '58 to ground
2) falling off in capacity of the electrolytic condensers
"open" in the 0.02-mfd. condenser connected from the "high" side of the 3-megohm resistor on the antenna coil to ground

CROSLEY 159

Set dead 1) burnt-out resistor in the cathode circuit of the type '43 output tube. Replace with a new unit. Also check the condenser which bypasses this resistor

CROSLEY 160

Weak reception. 1) check the '59 tubes to see if
Poor tone they are matched. If trouble
is experienced matching push
pull stage plate currents, connect a 100-ohm '4-watt non-inductive resistor in

nect a 100-ohm %-watt non-inductive resistor in series with each control-grid—right at the tube sockets

2) check oscillator circuit for troubl*. The 20,000-ohm cathode resistor can be replaced with a 5,000 ohm unit for better reception

cross to about 5-volts)

CROSLEY 163

Ow volume ..1) open-circuited 3-megohm and plate voltage of 300,000-ohm plate load retype '77 second sistors in the type '77 tube circuit. Replace with new type '75 volts)

CROSLEY 167

CROSLET 107
Inoperative1) insulate leads to the dial-lamp socket with spagnetti. The original leads often ground

Inoperative ...1) insulate leads to the dial-lamp socket with spaghetti. The original leads often ground to the chassis

2) faulty electrolytic filter condenser. Replace with new unit

Inoperative ...1) leaky or shorted 6-mfd. 300-wold condenser in the dual electrolytic filter condenser with a working voltage of 450 volts)
Inoperative ...1) see remedy listed for this ame trouble in the Crosley 148 receiver
Chassis smokes, 1) short-circuit between the cathode and ground. This places a heavy load on the 750-ohm flexible resistor connected between the cathode and ground. This places a heavy load on the 750-ohm flexible resistor connected between cathode and ground. This places a heavy load on the 750-ohm flexible resistor connected between cathode and ground. This places a heavy load on the 750-ohm flexible resistor connected between cathode and ground. This places a heavy load on the 750-ohm flexible resistor connected between cathode and ground. This places a heavy load on the 750-ohm flexible resistor connected between cathode and ground. This places a heavy load on the 750-ohm flexible resistor in the cathode and ground. This places a heavy load on the 750-ohm flexible resistor in the cathode and ground. This places a heavy load on the 750-ohm flexible resistor and the condenser units.

Weak or inter-1 "leaky" or short-circuited 0.1-mfd. condenser across 3.500-ohm resistor in the cathode circuit of the type '58 first detector-oscillator tube cathode by-pass condensers and the type '2A5 tube cathode by-pass condenser section. Both of these units are contained in a common can or "lowered value" electrolytic filter block on underside of chassis directly beneath power transformer. To locate the faulty unit, shunt an 8-mfd. high-voltage test condenser across one at a time

2) try a 0.02-mfd. 600-volt condenser from power-transformer side of line-switch to ground


CROSLEY 168

CROSLEY 168

Biss in back- replace the dual 8-mfd. 25ground on all stations, even when correctly tuned
Lack of AVC 21 try several 2A6's, 56's and 2A5's. If this does not help, connect from 400,000 to 100,000 ohms across the primary of the first i-f transformer (use the highest permissible value)

CHANNEL - ANALYZER NEW

Follows the SIGNAL from Antenna to Speaker



The well-established and authentic SIGNAL TRACING METHOD of locating the very circuit in which there is trouble, and the very component that causes the trouble, is now for the first time available at a price any radio serviceman can afford.

CHANNEL-ANALYZER will

- Follow signal from antenna to speaker through all stages of any receiver

Follow signal from antenna to speaker through all stages of any receiver ever made.

Instantly track down exact cause of Intermittent operation.

Measure both Automatic-Volume-Control and Automatic-Frequency-Control. Voltages and eirenits without aphreciality loading the circuit, using Check exact gain of every individual stage in receiver. Track down and locate cause of distortion in R.F., I.F., and A.F. amplifier.

Check exact operating voltage of each tipe.

Locate leaky condensers and all high-resistance shorts, also show opens. Socillators in superhets. Amount of drift and comparative output of socillators in superhets.

Track down exact cause of noise.

The Superior Channel-Analyzer comes housed in shielded cablet and comparative output of complete with tubes, three specialty engineered shielded capplied complete with tubes, three specialty engineered shielded carating instructions. Size 13"x10"x6" Shipping weight 19 pounds. Only

THE NEW SET-TESTER Models 1240 and 1250

complete testing

laboratory in one unit, the Model 1280 combines the Models 1250 Multitester and 1240 Tube Tester. (See specifications of each below.)

- * Instantaneous Snap Switches Reduce Actual Testing Time to Absolute Minimum.
- * Spare Socket and Filament Voltages Up to 120 Volts, Make the Model 1280 Obsolescence Proof.
- ★ Latest Design 41/2' 'Arsonval Meter.
- Works on 90 to 125 Volts 60 Cycles A.C.



Even those servicemen who through past purchases know they can always get SUPER-VALUES from Superlor, will be amazed and delighted when they read the specifications of this all-purpose instrument and then note the unbelievably low price. The Model 1280 features a 4½" D'Arsonval type meter for easy reading of the various scales, and in line with our new policy of stressing appearance as well as serviceability in our new 1200 line of test equipment, our Model 1280 utilizes an aluminum etched panel, designed for beauty as well as ruggedness. The primary function of an instrument is, of course, to make measurements accurately and when designing test equipment this our first thought. However, we also appreclate the important part the appearance of an instrument plays in the impression a serviceman makes on his customers, especially on home calls. We have, therefore, paid special attention to the outward design of all of our new instruments. For instance, the panel of this Model 1280 is made of havy-gauge aluminum and etched by a radically new process which results in a beautiful, confidence-inspiring appearance.

Model 1280 comes complete with test leads, tabular data and instructions. Shipping weight 18 pounds. Size 13"x11"x6½". Our net

Portable cover \$1.00 additional

THE NEW MODEL 1250 MULTITESTER



Here is an opportunity to acquire a Multi-Service, Precision Engineered Instrument, for less than you would have to pay for an ordinary Volt-Ohm Milliammeter. Besides making the usual volt, resistance and current measurements (both A.C. acd D.C.) this unit accurately measures the CAPACITIES of mica, paper and electrolytic condensers, INDUCTANCE of coils, clokes and transformers, DECIBEL gain or loss, of power amplifiers and public address systems, WATTS output of amplifiers, receivers, etc.

SPECIFICATIONS

volts A.C. Voltage: — 0-15, 0-150, 0-750

A.C. Voltage: — 0-15, 0-150, 0-150 — 10 to +19, —10 to +38, — 10.C. Current: — 0.1, 0-15, 0-150, +53 — +53 — A.C. Current: —0-15, 0-150, 0-750 — Inductance: 1 to 700 Henries

2 Resistance Ranges 0-500 ohms, 500-5 megohms

Complete A.C. and D.C. Voltage High and Low Capacity Scales and Current Ranges D.C. Voltage: — 0-15, 0-150, 0-750 3 Decibel Ranges .0005 to 1 mfd. and .05 to 50 mfd.

-10 to +19, -10 to +38, -10 to

Watts: Based on 6 mw. at O D.B. in 500 ohms .006000 to 600 Watts

Portable Cover \$1.00 Additional

THE NEW MODEL 1240 TUBE TESTER

Instantaneous Snap Switches Reduce Actual Testing Time to Absolute Minimum

Tests All Tubes 1.4 to 117 Volts

A

Sockets for All Tubes-No Adapters



*Tests all tubes, 1.4 to 117 Volts, including 4, 5, 6, 7, 71, octals, loctals. Bantam Jr., Peanut, single ended, floating filament. Mercury Vapor Rectifiers, the new S series, in fact, every tube designed to date.

*Spare socket included on front panel for any future tubes.

*Tests by the well-established emission method for tube quality directly read on the GOOD? BAD scale of the meter.

*Jewel protected neon.

*Tests shorts and leakages up to 2 megolims in all tubes.

*Tests BOTH plates in rectifiers.

*Tests BOTH plates in rectifiers.

*Tests individual sections such as diodes, triodes, pentodes, etc., in multi-purpose tubes.

pose tunes.

*Latest type voltage regulator.

*Features an attractive etched aluminum panel.

*Works on 90 to 125 volts 60 cycles A.C.

Portable Cover \$1.00 Additional

SUPERIOR INSTRUMENTS CO.

136 LIBERTY ST., DEPT. RN1 NEW YORK, N. Y.





At no increase in price!

I hough the price of raw materials has advanced in recent months, Hallicrafters manufacturing technique has more than kept pace. Consequently, it was possible either to reduce the price of the Sky Champion or to bring out a greatly improved model at the old price of \$49.50.

Mr. Halligan decided that it would be in keeping with the Hallicrafters policy to produce the finest communications receiver possible to sell just below \$50.00. It is the new \$20R Sky Champion.

It has all the fine features of the former model plus these quality additions: 1 Additional Stage of I.F. (2 I.F. Stages in all); 1 Additional Tube (making 9 tubes in all); Dickert Automatic Noise Limiter; Separate Electrical Band Spread—Inertia Controlled; Drift-Compensated High Frequency Oscillator; 3 Watts output; Both Dials Illuminated.

Of course it retains all the essential features of the former model such as a Stage of Pre-Selection; Sponge Mounted Speaker; Beat Frequency Oscillator; Continuous coverage from 545 kc to 44 mc, etc.

Your purchases of Hallicrafter equipment in such enormous quantities has made this great receiver value possible. It is in the nature of a dividend from the largest builders of amateur communications equipment

\$4950

