



Here's another "first" by Ward in the rapidly expanding field of television reception. Advanced Ward design and engineering makes receivers work to their highest degree of efficiency.

That's the opinion of satisfied set owners, service installers, and major set manufacturers, who are all directly interested in the improved performance of television.

As a result of months of exhaustive scientific research and field testing, Ward now makes available a high band TV array which can be stacked above the standard television elements, and independently oriented! Also new is a kit for stacking two of Wards finest television assemblies into a two-bay array for a greater gain than ever before.

Sure, there have been other multiple antennas, but none with the scientifically measured spacing and complete adaptability of the new Ward models. You can see the difference yourself on the television screen when a "Magic Wand" aerial is connected to the set.

Send in coupon today for free copy of new Ward catalog.

aerials.							developments		
IF JOBBER	OR DE	ALER							
THE	WA	RD	PRO	DUC	TS (OR	PORA	T	ON


DIVISION OF THE GABRIEL COMPANY

1524 E. 45th STREET, CLEVELAND 3, OHIO IN CANADA: ATLAS RADIO CORP. LTD., TORONTO, CANADA

WORLD'S LARGEST PRODUCER OF

ORIENTING AND GAIN. Each bay tilts in any plane, can be oriented in any direction to give sharpest focus possible. Eliminates awkward or tricky installations. Permits hairline adjustments for utmost gain on both the high and low band stations.

ADAPTABILITY. Ease of combination of assemblies in basic kits makes "Magic Wand" Aerials more adaptable than ever to the varying requirements of each installation. This superior flexibility means a highly specialized Ward TV aerial for each purpose, with fewer models in stock, no obsolescence, and greater profits! Write today for free catalog!



LIEA IRA IRA IDAO BY PRACTICING IN SPARE TIME As part of my Course Trans



I SEND YOU BIG KITS OF PARTS

You Build and Experiment

OTHER

Do you want a good-pay job in the fast-growing Radio Industry—or your own money-making Radio Shop? My train-at-home method has helped hundreds of men with no previous experience become qualified Radio Technicians. Mail the Coupon and you'll get a Sample Lesson and my 64-page book, "How to Be a Success in RADIO-Television-Electronics" hath FPFF Control of the coupon and surface the same succession. a Sample Lesson and my 64-page Book, "How to Be a Success in RADIO-Tele-vision-Electronics," both FREE. See how you get practical Radio experience at home, building, testing Radio cir-cuits with BIG KITS OF PARTS I send!

Many Beginners Soon Make EXTRA Money

Many Beginners Soon Make LAIRA Money in Spare Time While Learning
The day you enroll I start sending ENTRA MONEY manuals. You learn Radio principles from my easy-to-understand, illustrated lessons—PRACTICE what you learn with parts I send-USE your knowledge to make EXTRA money fixing neighbors' Radios in spare time while still learning! From here it's a short step to your own full-time Radio Shop or a good Radio job!



In Radio, 1818/ISOR, Electronics

It's probably easier to get started in Radio now than ever before, because the Radio Repair Business is booming. Trained Radio Recharicans also find profitable opportunities in Police, Aviation, Marine Radio, Broadcasting, Radio Manufacturing, Public Address work. Think of even greater opportunities as public demand for Television, FM, Electronic devices continues to grow. Get the facts on all these opportunities. Send for FREE books now!

Find Out What NRI Can Do For You

Mail Coupon for Sample Lesson, "Getting Acquainted With Receiver Servicing," and my FREE 64-page book. It's packed with facts about Radio's opportunities for you. Read the details about my Course. Read letters from men I trained, telling what they are doing, earning. See how quickly, easily you can get started. No obligation, Just MAIL COUPON NOW in an envelope or paste it on a penny postal. J. E. SMITH, Press. Dept. 8MR, National Radio Institute, Pioneer Hom. Study Radio School Washington 9, 0.

Study Radio School, Washington 9, D. C.



J. E. SMITH, President National Radio Institute

I TRAINED THESE MEN

Adams Appliance Co. A. ANGEL, Arkansas.

Makes \$60 A Week Plus Bonus 'I am Radio

Knew Nothing About Radio "I knew nothing about Radio when I en-rolled. I am doing spare time work. I

have more than paid for my Course and about \$200 worth of equip-ment." — RAYMOND HOLTCAMP, Vandalia,

VETERANS

You can get this training under G. I. Bill. Mail coupon.

My Course Includes Training in TELEVISION • ELECTRONICS FREQUENCY MODULATION



MR. J. E. SMITH, President, Dept. 8MR National Radio Institute, Washington 9, D. C.

Mail me FREE Sample Lesson and 64-page book. (No Please write plainly.)

ouroballed water of	with 2 tours white principle	Age
Name		×
City	ZoneS	
· —	☐ Check if Veteran	

November, 1948

OLIVER READ, WETI

WM. A. STOCKLIN

H. S. RENNE, EX-W8PTS

Associate Editors
RAY FRANK, W9JU
F. B. HOEFER
E. HITZEL
S. KRUMBACH

R. S. KUPJACK

Advertising Manager L. L. OSTEN

Midwestern Advertising Manager JOHN A. RONAN, JR.

HERMAN R. BOLLIN



COYER PHOTO: Custom television installation at Passaic, New Jersey home offices of Allen B. DuMont Laboratories, Inc. Dr. DuMont can control the operation of the set (which provides AM, FM, and short-wave coverage besides video) from a remote control panel in drawer. (Photo by Charles Haacker)

Chairman of the Board and Fublisher WILLIAM B. ZIFF

B. G. DAVIS

Secretary-Treasurer
ARTHUR T. PULLEN

Vice-President

GEORGE BERNER
Advertising and Sales Director

MICHAEL H. FROELICH Dir. Eastern-Div.

H. J. MORGANROTH
Production Director

H. G. STRONG Circulation Director

BRANCH OFFICES
NEW YORK (1)
Empire State Bldg., WI 7-0400

LOS ANGELES (14) 815 S. Hill St., TUcker 9213 Manager, WILLIAM L. PINNEY

TORONTO 21 King Street, East

ASSOCIATED WITH Ziff Davis, Ltd., Grampians Bldg. Western Gate, London, England



First in radio-electronics

Average Paid Circulation over 185,000

Radio News Trade Mark Reg. U.S. Pat. Office No. 378427

CONTENTS

NOVEMBER, 1948

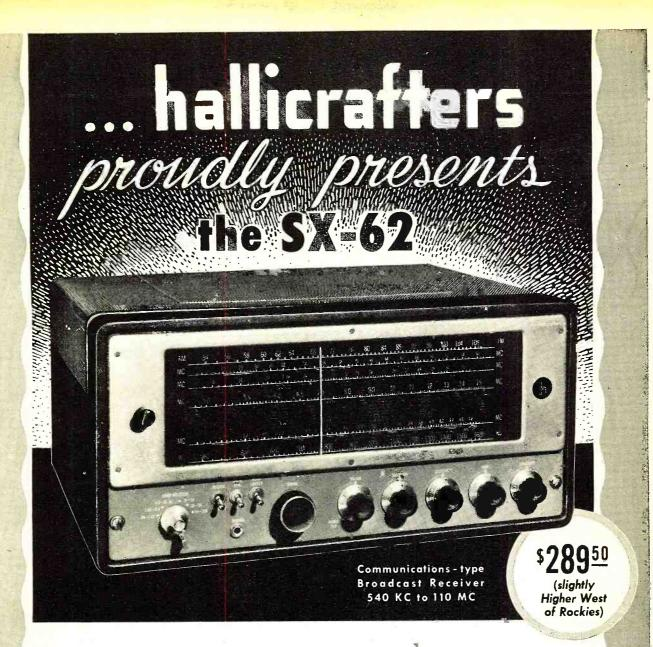
Microwaves for Relaying TV ProgramsSamuel Freedman						
Adapting Webster Record Changers for Microgroove Recordings						
Robert W. Timmerman, W8YIF	39					
Screen Grid Modulation	40					
A Low-Cost Mobile Station Robert Lewis, W8MQU	42					
Novel Controlled Rectifier S. S. Peschel	44					
Custom-Built Telesets Provide New Video Market. Austin C. Lescarboura	45					
How to Use Sweep Generators with TV Receivers	46					
Sell Your Service	49					
The Recording and Reproduction of Sound (Part 21)Oliver Read	50					
A Compact Superhet TunerJohn F. Clemens, W9ERN	52					
New Trends in Receiver Design (Part 4)	54					
An Inexpensive "Ladder" Type Mast						
Mac's Radio Service ShopJohn T. Frye						
Build Your Own Communications Receiver (Part 4)						
An A.CD.C. Receiver for AM and FMW. A. Harris and R. F. Dunn	62					
Stop That Pedestrian	66					
A Compact Distortion Meter	68					
Modern Television Receivers (Part 8)	70					
A Grid Bias Supply for Class "B" ModulatorsH. C. Sherrod, W5ZG	94					
Low-Cost Multimeter	100					
What? Where? and Why?	118					
DEPARTMENTS						
For the RecordThe Editor 8 What's New in Radio	82					
Spot Radio News 16 New Receivers	170					
Within the Industry	182					
Short-WaveK. R. Boord 65 Manufacturers' Literature	184					
AFCA News 204						



COPYRIGHT 1948
ZIFF-DAYIS PUBLISHING COMPANY
185 North Wabash Ave., Chicago 1, III.
YOLUME 40 • NUMBER 5



RADIO & TELEVISION NEWS is published monthly by the Ziff-Davis Publishing Company. 185 N. Wabash Ave., Chicago 1, III. Subscription Rates: in U. S. and Canada 84.00 (12 issues), single copies 35 cents; in Mexico, South and Central America, and U.S. Possessions. S4.00 (12 issues); in Stein Empire, 85.00 (12 issues) and other foreign countries \$5.00 (12 issues). Subscribers should allow at least 2 weeks for charge of address. All communications about subscriptions should be addressed to: Director of Circulation. 185 N. Wabash Ave., Chicago 1, III. Entered as second class matter at the Post Office, Chicago, Illinois, under the Act of March 6, 1879. Entered as second class matter at the Post Office bept., Orlawa, Canada. Contributors should magazine assumes no responsibility for their safety. Accepted material be shaded with the same contributors of contributors of contestants' rights, title, and interest in and to accepted material, including photographs and drawings.



Beats Any Broadcast Receiver on Any Frequency.

For discriminating listeners on all wave bands (FM/AM) ... who appreciate the thrill of superior performance ... who want dependability of reception with high-fidelity audio ... who want a few extra controls but not too many.

An "SWL" version of our Famous SX-42. Two stages RF, three stages IF amplification. Temperature compensated, voltage regulated. Crystal filter. Built-in calibration oscillator. 14 tubes plus rectifier and voltage regulator.


WATCH FOR IT AT YOUR LOCAL HALLICRAFTERS DEALER
... OR WRITE TO THE FACTORY FOR DETAILS


the hallicrafters co.

4401 W. Fifth Avenue, Chicago 24, Illinois

World leading manufacturers of precision radio and television equipment

Thand HYTRON go together!





GOING ... GOING ... GONE!



Last prizes in your Hytron serviceman's contestgoinggoing-gone. Grand prize winner soon to be announced. Contest over. BUT the

results are just beginning. We are now up to our necks in "hot" ideas. Two swell new shop tools are already scheduled for production. Many more coming. Don't miss a single one. And thanks a million for your cooperation in the contest. We are doing our darndest to make your efforts pay off for you.

TV and tubes go together. A heck of a lot of tubes. Lots of kinds of tubes. Miniature, GT, G, metal, and lock-in. In TV you find all varieties of receiving tubes.

To replace them, you need dependable tubes and a wide range of types. Dependable—because the complex TV tube chain is no stronger than its weakest link. A wide choice of types—to match the ingenuity of TV set designers.

Hytron gives you both. All kinds of tubes—and the same dependable Hytron tubes which keep company with the best of TV set makers. Service your TV sets with Hytron tubes; you'll find that TV and Hytron go well together.


SPECIALISTS IN RADIO RECEIVING TUBES SINCE 1921

HYTRON

MAIN OFFICE: SALEM, MASSACHUSETTS







show you how to build this speaker tester and many other instruments.

You build, test and trouble-shoot this ◆ powerful 6-tube superhet Radia.

SAMPLE LESSON AND BIG CATALOG

See how quickly and easily you can get your start in Radio, Electronics, Television with Sprayberry Training. Just fill out, clip and mail the coupon NOW for my big FREE book and FREE Sample Lesson. No obligation. No salesman will call. Read all the facts about Sprayberry Training—then decide. Take the first step TODAY—rush the coupon to me.

COUPON TO ME. VETERANS: Approved for G.I.Training under Public Laws 16 and 346.

SPRAYBERRY ACADEMY OF RADIO, DEPT. 25-L RAYBERRY BUILDING or 20 NORTH WACKER DRIVE PUEBLO, COLORADO CHICAGO 6, ILLINOIS



In this picture I show you exactly what you'll get from me during your Sprayberry Radio Training. This actual photograph speaks for itself! Sprayberry Radio Training is really COMPLETE—I start you with interesting, easily understood basic knowledge and I keep the mailman busy bringing you valuable Service Manuals, profitable Business Builders, extra helps and books—and 8 Big Kits of Actual Radio Equipment! My course is practical and down-to-earth. You get my personal help every step of the way. My method is BEST for you—because you train largely by working with your hands—building, testing, trouble-shooting with parts I supply. With these kits you build a powerful 6-tube superhet Radio, a big 16-range test meter and perform over 175 other fascing practical experiences. other fascinating practical experiments.

LEARNING EARN WHILE

Shortly after you enroll I send you my famous BUSINESS BUILDERS that help you get and do profitable neighborhood Radio Service jobs while learning. These jobs pay well, and pave the way for a Radio Service Business of your own.

All branches of Radio, Television and Electronic All branches of Radio, Television and Electronics are booming! Trained men are needed NOW! I'll prepare you for your own profitable Radio Service Business or a big pay radio job in double quick time. You learn at home in spare time—you keep your present job while getting set for the future.

My course is so perfectly planned—so easy to grasp and understand—you need no previous knowledge or experience of Radio or Electricity.

Get the facts now—find out what Sprayberry Radio Training can do for you. Mail the coupon below and by return mail I'll rush my big book, "How To

Make Money In Radio, Electronics and Television" that tells all about Sprayberry Training. I'll also send you a Sample Lesson, "How To Read Radio Diagrams and Symbols"—all FREE. You'll read many letters from successful Radio men I've trained—and you can decide for yourself what Sprayberry Training holds in store for you.

LOW COST COMPLETE TRAINING

Sprayberry Training is surprisingly Low In Cost Sprayberry Training is surprisingly Low In Cost — and if you desire, convenient monthly payments can be arranged. This is COMPLETE, Up-to-Date training—covering Radio Repairing, Television and F.M., Industrial Electronics and many other new developments. Sprayberry Trained men really know Radio. This is training that sticks with you and makes money for you.

NOW! TO MAKE MOHEY

TW0 LOCATIONS **ToServeYou** Better!

Mail Coupon To Location **Nearest Your** Home

	COUPON	Canal .
All sales of		


SPRAYBERRY ACADEMY of RADIO, Dept. 25-L Sprayberry Building Pueblo, Colorado, or 20 North Wacker Drive, Chicago 6, Illinois

Rush my Free Book and Sample Lesson.

NAME	
ADDRESS	

CITY ZONE STATE Check here if a Veteran

November, 1948



Thoughtful design, superb workmanship and top quality materials are combined in the manufacture of JOHNSON sockets to earn for them the reputation as the world's finest.

Illustrated above is the JOHNSON 123-209, a 4 pin bayonet type socket for medium power tubes having a medium 4 pin bayonet base, such as the 866

Also available is the 123-210, a similar JOHNSON socket that fits the same tubes as the 123-209 but which is slightly smaller in size.

The 123-211 is a larger 4 pin socket for tubes such as the 872.

The 123-216 is for tubes having a GIANT 5 pin bayonet base such as the 803 and RK28.

These high quality JOHN-SON tube sockets, which represent only a part of the extensive JOHNSON tube socket line, are available in porcelain or steatite.

See them at your dealers or write for latest catalog.



For the RECORD.

ARE YOU READY FOR TELEVISION?

LMOST daily the mails bring reports of new television stations coming on the air for the first time with their test patterns preparatory to the start of their regular programming schedules. In the majority of cases these stations are located in areas that have not enjoyed television before.

Many more stations are scheduled for operation in the near future and many of our readers have asked when they will get television in their city or town. It is almost certain now that the installation and servicing of the majority of video receivers in present and future areas will be done by local servicemen, either on a contract basis with the manufacturer, or as independents.

Only servicemen with proper technical and mechanical training can hope to benefit by this new market for their services. If you are not presently qualified there are several ways to prepare yourself for this new opportunity that is television, either by home study or at one of the many excellent television schools, or both.

According to *Television Digest*, the following new stations were scheduled to be on the air by the end of October. Most, if not all of them, will probably be operating by the time you receive your copy of this issue.

WJZ-TV New York; WUTV Indianapolis; WSB-TV Atlanta; WENR-TV Chicago; KOB-TV Albuquerque; WAAM Baltimore. WOIC Washington; WNBQ Chicago; WXYZ-TV Detroit; WMCT Memphis; WTTV Bloomington, Ind.; WAVE-TV Louisville; WAGA-TV Atlanta; WBAP-TV Fort Worth; KNBH and KLAC-TV Los Angeles; WTVO Detroit; WDTV Pittsburgh; WNBK Cleveland; WTCN-TV Minneapolis; and KTTV Los Angeles.

November will see these stations on the air; WDSU-TV New Orleans; KECA-TV Los Angeles; KPIX San Francisco; and KFMB-TV San Diego.

December brings WXEL Cleveland; KGO-TV and KRON-TV San Francisco; WDEL-TV Wilmington, Del.; WGAL-TV Lancaster, Pa.; and WLWD Dayton, Ohio.

For January 1949 operation; WOR-TV New York; WHTM Rochester, N. Y.; WKRC-TV and WCPO-TV Cincinnati; WHIO-TV Dayton, Ohio; WLWC Columbus, Ohio; and WOW-TV Omaha.

In February, WSEE St. Petersburg, Fla.; and WKY-TV Oklahoma City.

For March, WFBM-TV Indianapolis; WOC-TV Davenport; and WBRC-TV in Birmingham, Ala., are scheduled.

WJAR-TV Providence, R. I.; WHAS-TV Louisville; KRLD-TV Dallas; and WMBR-TV are scheduled for Spring and early Summer of 1949.

Fall of 1949 will bring WSYR-TV Syracuse, New York; WJAC-TV Johnston, Pa.; WCON-TV Atlanta, Georgia; and WAFM-TV Birmingham, Alabama

Other stations for 1949 operation, with operating dates still undetermined are: WAGE-TV Syracuse, N. Y.; WNBF-TV Binghamton, N. Y.; WBNT Columbus, Ohio; WBT-TV Charlotte, N. C.; WFMY-TV Greensboro, N. C.; WHBF-TV Rock Island, Ill.; WDAF-TV Kansas City; WOAI-TV San Antonio; WOI-TV Ames, Iowa; and KEYT Omaha.

In addition to those stations listed, there are many more who will probably be in operation during 1949. A great many of the stations holding construction permits have already received delivery of their equipment, and are looking forward to early operation as soon as construction is completed.

Each area with a television station now in operation or in prospect, presents a new market for the wideawake serviceman. All the receivers will require some measure of service as well as an original installation.

As additional stations come on the air in each area, the antenna systems of the receivers will probably require some re-adjustment for optimum performance on the new channels.

The appearance of additional stations serves to stimulate interest greatly, as the quality of the program material generally improves with competition.


By the end of 1949 there will be no major metropolitan area, without some measure of television service. The new combination coaxial and microwave link between Chicago and New York, including towns along the route will do much to improve the quality of the program material presented, and in turn increase the public's interest in television. Within the next two years, this system will extend across the country, affording coast-to-coast telecasts.

The future of television is assured, but only the *qualified* serviceman will be able to cash in on Video's opportunities. O.R.

ALLIED'S NEW FREE 1949 RADIO CATALOG

180 VALUE-PACKED PAGES

Send for it now!



The Preferred Radio Buying Guide

It's ready for you-the new 1949 ALLIED Radio Catalog! Get the Radio Buying Guide that's the first choice of thousands of expert service technicians, engineers, soundmen, Amateurs, builders and experimenters. The new ALLIED Catalog-Radio's largest and most complete-brings you 180 pages packed with the widest selections of the newest and finest equipment, at today's lowest, money-saving prices! Here's everything in radio for everyone in radio: new Television and home receivers; radio-phonos with new Dual-Speed Changers; packaged Sound Systems, high-fidelity sound components and P. A. equipment; latest Amateur receivers and station gear; test instruments; builders' kits; thousands of parts, tubes, tools, books-the world's largest and finest stocks of nationally known equipment. Take advantage of ALLIED's speedy, expert shipment and the personal attention of seasoned old-time radio men. Get the details, too, of radio's most liberal Time Payment Plan. Write today for your FREE copy of ALLIED's newest and greatest Catalog-the preferred Radio Buying Guide!

LARGEST STOCKS • QUICK, EXPERT SERVICE

Send for your FREE copy of Radio's Most Complete Catalog. Use the coupon below - NOW!

THE WORLD'S LARGEST RADIO SUPPLY HOUSE . . .

Everything in Radio and Electronics









Radio's Leading

WORLD'S LARGEST STOCKS

Everything in radio for everyone in radio! ALLIED's huge stocks are the world's largest, including complete lines of all leading makes of parts and equipment. Get everything you need from one dependable centralized source-ALLIED RADIO!

TELEVISION & HOME RADIOS

See ALLIED'S outstanding selection of new Television sets, new table model radios, FM-AM combinations with new Dual-Speed Automatic Changers. Save on these radio models—the choice of experts!

AMATEUR STATION GEAR

You'll find everything you need for your shack in the new ALLIED Catalog. See all the latest releases in receivers, transmitters, parts, station equipment—the biggest and most complete listings in Ham radio!

NEW SOUND EQUIPMENT

Packaged, ready-to-use Sound Systems; amplifiers guaranteed for one full year; high-fidelity sound components; everything in speakers, mikes, P. A. accessories, intercom and recording equipment—headquarters for Soundmen!

Buying Guide FREE

-
•
4



under all sorts of operating conditions.

Electronically engineered to give top performance. Frequency response (30 to 15,000 cycles). Two high impedance microphone input channels 116 db. gain (RMA), each with individual volume control. Two hi-impedance phono channels, one for hi-level and one for lowlevel pickups. Can be used with popu-

control circuit. Choke filtered power supply for minimum hum and uniform regulation. Large functionally designed control knobs. Accessible output terminal board and replaceable cartridge type fuse conveniently located in rear. Set of locking-type 3 pin Cannon plugs and receptacles for each microphone input. Also available with 2 low impedance inputs (250 ohms).

15 watt push-pull Output-Noise-free electronic mixing -Switch for high-low power output requirements - Underwriters-approved.

Additional Unparalleled Amplifier Values

RCA 50-watt De Luxe Hi-Impedance Amplifier MI-12293 Complete with RCA Tubes Now only RCA 30-watt De Luxe Hi-Impedance Amplifier MI-12296 Complete with RCA Tubes.....Now only



SOUND PRODUCTS

RADIO CORPORATION of AMERICA ENGINEERING PRODUCTS DEPARTMENT, CAMDEN, N. J.

In Canada: RCA VICTOR Company Limited, Montreal

Quality Sound Equipment

COMPARE...BE CONVINCED!

More business for you because it's RCA...

More profit because of these new values



RCA SPEAKER

MI-12422

12-inch high efficiency, Alnico V, Cone Type Mechanism. Special cone provides a selected listening characteristic—a result of thousands of listeners' reactions over the past 10 pears. 10-watt capacity. 15 ohm voice coil.

Also available with matched 10-watt multitap line transformer as MI-12421.



All prices shown are suggested list prices subject to normal dealer discounts.

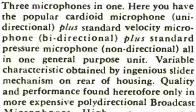
RCA MOLDED SPEAKER BAFFLES

Molded Plasticized Fibre Baffle with attractive gray hammeroid finish and contrasting grille cloth, 12" x 15" x 5½", sloping front, strong, moisture-resistant, and non-warping. Available for 5", 6½" and 8" mechanisms as MI-6378, MI-6379, and MI-6380, respectively.

Similar baffles for 5", 6½", 8", 10" and 12" mechanisms also available in molded Bakelite and wood.

RCA VARACOUSTIC MICROPHONE

MI-6204-C



Microphones. High sensitivity, shock mounted, high impedance. 30 feet of cable.

Make the RCA
Sound Products Distributor
in your area your
SOUND HEADQUARTERS.



Smaller than a pack of cigarettes. First used at all 1948 political conventions. Broadcast quality. Built-in voice-music switch.

\$6000



MAIL THIS COUPON FOR FREE CATALOG



BUY THE BEST FOR LESS

84 pages of sound products—microphones, amplifiers, speakers, recorders, intercoms, portable P.A. and numerous other profitable items. Send for your FREE copy today.

November, 1948

RCA SOUND PRODUCTS (Dept. 76-K) Radio Corporation of America Camden, N. J.

Please send me free copy of RCA's new Catalog on complete line of matched sound products and price list.

Company

Type of Business.

Address

City_____State____



of actual field experience now enable us to offer you the new 900A "VOMAX". Revolutionary as was the original, the new 900A forges far ahead in simplicity, dependability all-around usability.

Just 34 months ago McMurdo Silver Co. announced "VOMAX"—the first truly stable, ultra-high input resistance v.t.v.m. Lifting the v.t.v.m. out of the limited laboratory-application class, Silver engineering and use-experience made "VOMAX" the first universal v.t.v.m. Its acceptance was instant and overwhelming --- for "VOMAX" will measure, at input resistance so astronomically high as not to "load down" any circuit to which it may be connected d.c. volts, a.c., a.f., i.f. and r.f. volts, d.c. milliamperes and amperes, resistance and db. - all over tremendous range and with laboratory accuracy. Used in scores and hundreds by such competent organizations as the National Bureau of Standards, the Navy, Army, F.C.C., C.A.A., Veterans Administration, G. E., Western Electric Co. Recommended by Bendix, "VOMAX" is consistently copied, never equalled — stands today as "standard of comparison" for the entire industry.

In announcing the new "VOMAX" we think you'll agree that we can feel just a bit proud of having again done the impossible to give you the world's finest universal Laboratory Caliber Electronic Test meter at only Net \$68.50.

OVER 37 YEARS OF RADIO ENGINEERING ACHIEVEMENT

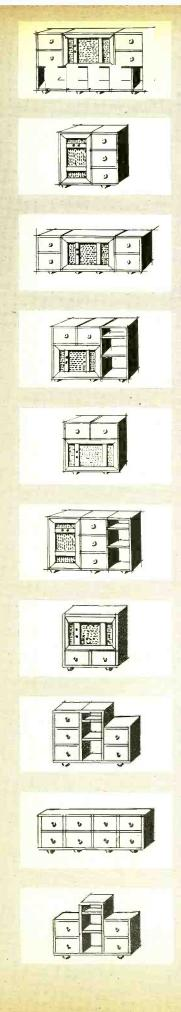
McMurdo Silver Co., Inc. EXECUTIVE OFFICES: 1240 MAIN ST., HARTFORD 3, CONN.

FACTORY OFFICE: 1249 MAIN ST., HARTFORD 3, CONN

FEATURES

- Non-breakable glass 7" meter completely protected behind panel.
- Single hand-convenient probe gets into tight places, banishes usual snart of easily lost and broken test
- Newer and fewer minature u.h.f. tubes.
- 51 ranges at highest available a.c. and d.c. input
- Absolutely stable—one adjustment sets meter zero
- No grid current error. Exclusive to "VOMAX", this vital feature is carried to new heights in new 900A.
- 24 d.c. ranges at 51 and 126 megohms, constant input resistance. 0 thru 3, 7.5, 12, 30, 75, 120, 300, 750, 1200 and 3000 volts. Polarity reversing
- 6 a.c./r.f. ranges, 20 N thru 300 mc., 20 megohms input resistance shunted by 7 mmfd. 0 thru 3, 12, 30, 120, 300 and 1200 volts.
- 3 db. ranges. -10/+10, +10/+20 and +20/+50 db. 6 resistance ranges. 0 thru 2000, 20,000 and 200,000 ohms. 0 thru 2, 20 and 2000 megohms.
- 6 direct current ranges. 0 thru 1.2, 30, 120, 300, 1200 ma. and 12 amperes.
- True vacuum tube meter in all but current functions.
 No low-resistance, frequency-erroneous copper oxide rectifiers.

Every good jobber features the new "VOMAX", new super-sensi-tive 905A "SPARX" Signal Tracer, 910 Universal Test Speaker & 18 Watt Universal Output Transformer, 906 FM/AM Signal Generator, new 909 and 911 TV and FM Sweep Signal Generators, 904 Resistance/Capac-itance Tester. All, Laboratory Caliber Electronic Test Instruments at a price you can afford.



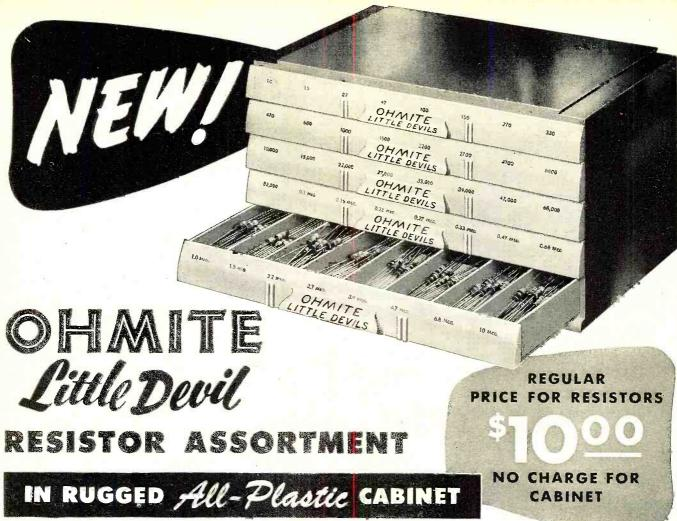
Customode

Customode is the answer to the ever expanding requirements of audiovideo equipment. Today, you may install a 15" speaker, communications receiver, tuner, and a record changer. Tomorrow, you can add a television set, a pick-up for Micro-groove records, and a record cabinet. The illustrations show only a few of hundreds of cabinet variations for Home Entertainment Centers. Designed by leading furniture stylists and electronics engineers, Customode's "building block" versatility enables you to create your own layouts as you wish, when you wish.

Write today for literature and scale cut-up illustrations. Jensen Manufacturing Company, 6617 S. Laramie Ave., Chicago 38, Illinois.



www.americanradiohistorv.com



Servicemen's Assortment Contains 125 Selected ½-Watt Little Devil Composition Resistors in 40 Separate Compartments

Here's a handsome, sturdy, all-plastic resistor cabinet you'll be proud to have in your shop—and one that will save you hours of valuable time. The new cabinet is molded of solid plastic and has five drawers with eight compartments in each drawer. It is extremely compact—only 9" long, 4-34" high, and 5-14" deep. Factory-packed in the cabinet is a serviceman's assortment of 125 carefully selected Ohmite "Little Devil," ½-watt, individually marked, insulated composition resistors, in the 40 values (10 ohms to 10 megohms) most fre-

quently used by servicemen. The assortment is offered at the price of the resistors alone—the cabinet is furnished without extra cost!

You'll need one or several of these handy cabinets in your shop to protect your resistors and to help you find resistance values quickly. What's more, they provide visual stock control so you can avoid duplicate inventories or unnecessary trips to your distributor. Order your assortment and cabinet from your jobber, today!

CAN BE STACKED ON EACH OTHER

A dovetail joint is provided on top and bottom of each cabinet so they can be stacked one on top of another.

OU ANTITES AND RESIST, IN A VALUE .

nuan Quan OHMS OHMS OHMS ZWHD tity 1 10 3 1080 1 33000 10 0.47 meg. 1500 5 39000 1 15 1 1 0.68 meg. 2200 10 47000 27 10 1.0 meg. 1 1 1 47 3 2700 1 68000 1 1.5 meg. 1 100 5 4700 1 82000 1 2.2 meg. 6800 10 0.1 meg. 1 2.7 meg. 1 150 1 270 10000 10 5 0.15 meg. 1 3.9 meg. 1 1 330 3 15000 1 0.22 meg. 1 4.7 meg. 470 5 22000 10 0.27 meg. 1 6.8 meg. 680 10 27000 1 0.33 meg. 1 10

Stocked by Leading Distributors

OHMITE MANUFACTURING CO., 4884 FLOURNOY ST., CHICAGO 44

Be Right with OHMITE

RHEOSTATS . RESISTORS . TAP SWITCHES

In Radio "B" Batteries ... as in Tire Chains ...

OPEN

SEE FOR

YOURSELF

INTERLOCKED Means Strength!



The chains with each link interlocked with its neighbor are strong.

WEAK!

Links which are taped or tied together are useless as tire chains.

INTERLOCKED...means strength...That's why it is important to know that only the New OLIN radio "B" batteries have INTERLOCKED flat cells. Other brands of radio flat cell "B" batteries are bound or linked together with paper tapes or other type wrappings.



FLAT CELL "B" BATTERIES . . . with Activated Chemicals

There's Nothing Like Them . . . They're the

ONLY Radio "B" Batteries in Which Each Cell Interlocks with Its Neighbor

THEY ARE BETTER IN 6 DISTINCT WAYS

Only OLIN INTERLOCKED flat cells are Triple Sealed under FIXED PRESSURE
...(a) insuring against power leakage

INTERLOCKED FLAT CELLS FOR LONGER LIFE

- ...(b) gives each battery dimensional stability not found in other brands—this feature is vital.
- Each Cell Holds More Power-Producing Chemicals.
- 3 No Waste Space.
- 4 91% Less Soldered Connections ... Really Reduces Battery Failure.
- 5 Result of WAR-TIME Electronic Research.
- 6 Tested and Approved by Leading Radio Manufacturers.

Available only in the





of OLIN INDUSTRIES, INC., Electrical Division, New Haven, Conn.

November, 1948

FREE! TWO AUTOMATIC SALESMEN

Use the coupon for yours...1 to work on your counter, the other on your window. Brilliant 3-color display salesmen. They've sold thousands upon thousands of OLIN INTERLOCKED flat ceil "B" batteries.

Olin Industries, Inc.
Electrical Division
New Haven, Conn.
Dept. A-2.
Mail me at once—no charge—Counter Display
and Window streamer.

BOND-OLIN or
WINCHESTER-OLIN. (Check brand desired.)
Name





BLILEY TYPE BH6
APPROVED FOR
PRODUCTION

TECHNIQUALITY

Engineered to the "MUST" requirements of current military and commercial communications

When you write Bliley Type BH6 into your specifications you meet all requirements, military or commercial . . . and you have simplified your design considerations by the elimination of unnecessary multiplier stages. Type BH6 is available up to 100 MC. Write us for oscillator circuit recommendations based on your particular requirements.



BLILEY ELECTRIC COMPANY



By RADIO & TELEVISION NEWS'
WASHINGTON EDITOR

washington will be quite a TV news center this fall and winter. With the FCC hearings on the effects of tropospheric interference on present and proposed allocations, high-band TV and general interference problems, reams of vital information and decisions affecting the future of television will be on the wires from Washington.

The most spectacular hearings, those on high-band TV, will reveal what industry has done and can do at the higher frequencies and thus provide a pattern of planning for many years to come. Typical puzzling problems which industry specialists will analyze include the areas of service which might be expected in the 474-, 600-, and 890-megacycle bands with equipment having bandwidths of 6, 13, or 20 mc. Radiated power possibilities, co-channel and adjacent-channel separations, and the number of channels which would be available in the 140 metropolitan districts, are other major topics which will be probed by the experts.

At this writing, representatives of all of the leading telecasters, broadcasters, component, receiver and transmitter manufacturers, were scheduled to appear at the Washington sessions: Philco Corporation. Philco Television Broadcasting Corporation, Television Broadcasters Association, Allen B. DuMont Laboratories. CBS, NBC, Westinghouse Electric Cowles Broadcasting Corporation, Company, Eitel-McCullough, Inc., Television California, Inc., Twentieth Century-Fox Film Corporation, G. A. Richards stations (WJR, Detroit, WGAR, Cleveland and KMPC, Hollywood).

Westinghouse has prepared an extensive report on its "Stratovision" program for the hearings. In a previous session, a 475-page review of the test results of the system operating on 1107.5 and 514 megacycles was offered. The report revealed that the airborne telecasts provided reception at points several hundred miles away from the station. As a result of these performances Westinghouse filed an application for channel 8 to operate about a point 30 miles west of Pittsburgh and provide a service in an area with a radius of approximately 200 miles.

According to the petition, the "Stratovision" station would provide

service to 8,253,000 people in the 58,-200 square miles encompassed by the station's 5000 microvolt contour line. (FCC regulations protect ground television channels from interference by other stations, protection extending to a rough circle around the station known as its 5000 microvolt contour line)

The "Stratovision" plane would pick up signals from KDKA to provide the new service, the application disclosed.

The tropospheric interference probe, the subject of another FCC session, will also provide significant data and indicate whether present power and antenna height restrictions should be changed and whether protected contours should be revised.

During allocation sessions in the summer, T. T. Goldsmith, Jr., director of research of Allen B. DuMont Laboratories, revealed that the troposphere and distance in television reception were extremely relevant Tests disclosed that waves may be trapped between two boundaries of a dense layer of air which occurs a short distance above the earth's surface, producing in effect a parallel plane waveguide, and the energy, instead of being uniformly radiated in all directions, is confined and guided along close to the surface of the earth. This condition may result in the signal strength at a distant point being many times greater than that predicted by the ground wave theory alone. These effects occur more or less at random and cannot be relied upon for any dependable service, but they create a serious interference problem. Accordingly, said Dr. Goldsmith, stations will have to be separated considerably further than would be indicated by a consideration of ground wave theory alone.

In calling the interference hearing, FCC admitted that the present standards do not include specific data on tropospheric propagation, and that the results described by industry experts confirm the studies made by the Commission's Bureau of Engineering. So, it appears as if an interesting and vital decision on the troposphere and television interference will be on the books very soon!

TV RECEIVER PRODUCTION continues to climb, with over 334,000 sets having been made since January.

10 Reasons Why

D.T. I. BEST BUYS

- You profit from our 17 years of "Know-how" in preparing men for real opportunities in the Radio-Electronics field.
- A faculty of more than 60 skilled residential and 15 extension instructors to guide students in their training.
- You may learn at home or in our new, modern laboratories in Chicago.
- Home Movies, an exclusive D.T.I. feature, help you learn faster . . . easier at home.
- You receive many shipments of commercial-type equipment which give you practical "on-the-job" experience in your own home. You keep all of this equipment — working about 180 experiments, including a permanent 6-tube Radio Receiver the entire family will enjoy.
- You build and keep modern-type test equipment which you can regularly use for analyzing, checking and testing purposes.
- You also get lessons with many illustrations and schematic drawings that make electronic circuits easier to understand.
- The only training of its kind to be awarded the Certificate of Merit by the New York Museum of Science and Industry.
- effective EMPLOYMENT SERVICE is available when you complete your training to help you get started.
- Consultation Service. After you have completed your training, you are privileged to write for additional information to help you with "on-the-job" problems.

D. T. I. can prepare you for a profitable future in TELEVISION Radio - Electronics



See how DeForest's Training, Inc. can start preparing you now for the opportunities ahead in TELEVISION . . . RADIO . . . ELECTRONICS. We provide practical training in your own home to help you gain the confidence and "know-how" to fit you for a responsible, well-paying job or your own business. D.T.I. trains you rapidly, thoroughly, by using modern instruction methods and equipment. Write today for free facts on how you, too, may get started toward a profitable, exciting career.


You BUILD

and KEEP this jewel bearing MULTI-METER (above) and 6-tube "Super-Het" Receiver (below)
... giving you practical experience at home in ASSEMBLY... WIRING... SOLDERING... TEST-ING... TROUBLE SHOOTING!

NO EXPERIENCE NECESSARY

D.T.I. sends every major aid to speed your home training. In addition to the many shipments of Radio-Electronics parts and assemblies, you receive well illustrated, loose-leaf les-

sons, prepared in clear, simple language to help you learn faster, easier.



YOU ALSO USE

Only D.T.I. provides you with this all important home training aid that makes Radio-Electronics principles remarkably clear and easier to understand. We lend you a 16 mm. projector and many reels of information-packed film.

EMPLOYMENT SERVICE

When you complete your training, our Employment Service will help you get started. Mail coupon today for full details.

MAIL THIS OPPORTUNITY COUPON NOW!

DeForest's Training, Inc. 2533 N. Ashland Ave. Dept RN-EII Chicago 14, Illinois

Send me complete details, showing how I may make my start in Radio-Electronics-Television. No obligation.

NameAge...

If under 16, check here for special information | If a discharged veteran of World War II, check here.

Deforest's training, inc.

CHICAGO, ILLINOIS

Associated with the DeVry Corporation, Builders of Electronic and Movie Equipment



CONTROLLED HEAT HD-520 transformer - price \$6.20. Instant Heat. Solder in 6 seconds or standard car battery. after pressing trigger Finger Thermostat. Finger control Interchangeable Tips keeps tip at exactly the right heat Cool, Non-tiring Natural Grip. Pistol grip — built to stay cool—light weight, only 6 ounces. SF-100 A75 Crafts-Pencil Easy to Operate from any 6-12 volt D.C. supply sources, or "FLASH" D.C. supply sources, or Order Direct Or From Your Supplier . Jobber's Inquiries Invited PHILLIPS MANUFACTURING COMPANY, INC.

Monthly production has been doubled since the first of the year, 30,001 sight and sound models having come off the line then, while over 64,000 units were made in June. And according to industry and trade association expert predictions, the winter months will probably see a doubling of June production.

ARCHITECTURAL REGULA-TIONS have now been extended to the television antenna scene. In San Diego, California, the City Planning Commisssion ruled recently that the heights of residential television antenna masts in the city's 29 architectural control districts will be limited to 50 feet above ground level. Five types of masts were approved for these zones. The only exception to the 50-foot rule was allowed to hotels, apartment houses and business buildings, where à 12-foot mast could be erected atop the roofs.

PICTURE TUBE RECORDING TRANSCRIPTION service will be used by most of the television stations in the Midwest during the coming months. With these packaged films, which will be flown to the telecasters, it will be possible to air the important large production shows put on in the East or Pacific Coast, shortly after the live presentations.

Four stations in Chicago which expect to use the picture transcriptions are WENR-TV (ABC), WNBQ (NBC), WBKB (independent which will carry CBS and perhaps *DuMont* programs) and WGN-TV (independent which will carry *DuMont* programs).

The transcription service will be found particularly handy until complete coax and microwave facilities are available. And even with the link facilities in full swing, schedule problems will make it necessary to use the films for delayed type telecasts, just as broadcasters use disc and tape recordings for delayed broadcasts.

As a result of the accelerated interest in this new mode of transcription, film and television specialists are burning the midnight oil developing improvements in equipment and materials which will bring more and more fidelity to the transcribed images.

THE FCC RECORDS reveal that many television networks are being planned, particularly in the Far West areas. In Texas, for instance, a Texas Telenet System, with stations in Austin, San Antonio, and Corpus Christi, is now on the drawing board. Microwave links, 30 to 40 miles away, are scheduled to be used to tie in the cities, which may eventually also include Waco, Fort Worth, Dallas, Houston, Wichita Falls, etc.

IT'S BLACK AND WHITE TV for the British, too. A decision by the television committee of the British Broadcasting Corporation states that (Continued on page 144)

RADIO & TELEVISION NEWS

2816 ALDRICH AVENUE SOUTH

Switch to PHOTOFACT— the Best Service Data Buy You'll Ever Make! -COMPLETE PARTS LISTS FOR FACH MODEL BRUPLETZ SPVIEZ INCHPRI

Thousands of Radio Service Technicians are right! They've found the way to quicker, easier, more profitable servicing. Join these thousands of successful money-making Servicemen who have switched to PHOTOFACT Service Data. Learn for yourself how this accurate, easy-to-use, practical data saves you time, makes your work easier, helps you earn more. PHOTOFACT gives you 100% useful service data-every photograph, every diagram, every bit of information helps you do a complete job. You owe it to yourself to switch to PHOTOFACT. There'll be a big difference in the time you save and the bigger profits you'll earn every single working day.



PHOTOFACT VOLUMES The Preferred Service Data

Bring your file of post-war receiver Service Data right up to July, 1948! Here's the most accurate and complete radio data ever compiled—preferred and used daily by thousands of Radio Service Technicians. Includes: Exclusive Standard Notation Schematics; photo views keyed to parts lists and alignment data; complete parts listings and proper replacements; alignment, stage gain, including and proper replacements; alignment, stage gain, continuous and resistance accordances. circuit voltage and resistance analysis; coil resistances; record changer service data, etc. Order Volume 4 today—keep your Photofact library up-to-date—it's the only Radio Service Data that meets your actual needs!

Vol. 4. Covers models from Jan. 1, 1948 to July 1, 1948 Vol. 3. Covers models from July 1, 1947 to Jan. 1, 1948 Vol. 2. Covers models from Jan. 1, 1947 to July 1, 1947

Vol. 1. Covers all post-war models up to Jan. 1, 1947



1947 Record Changer Manual

Nothing like it! Complete, accurate data on over 40 post-war models. Exclusive exploded views, photos from all angles. Gives full change cycle data, information on adjustments, service hints and kinks, complete parts lists. PLUS—for the first time—complete data on leading Wire, Ribbon, Tape and Paper Disc Recorders! 400 pages; hard cover; opens flat. Order now!



Receiver Tube Placement Guide

Shows you exactly where to replace each tube in 5500 radio models, covering 1938 to 1947 receivers. Each tube layout is illustrated by a clear, accurate diagram. Saves time-eliminates risky hit-and-miss methods. 192 pages, completely indeed of the control of th pletely indexed. \$125



Dial Cord Stringing Guide

The book that shows you the one right way to string a dial cord. Here, in one handy pocket-sized book, are all available dial cord diagrams covering over 2300 receivers, 1938 through 1946. Makes dial cord restringing jobs quick and simple. ONLY.. \$100



The RED BOOK tells you in one volume all you need to know about replacement parts for approximately 17,000 sets made from 1938 to 1948. Includes complete, accurate listings of all 9 major replacement components—not just one. Lists correct replacement parts made by 17 leading manufacturers—not just one. Covers original parts numbers, proper replacement numbers and valuable installation notes on: Capacitors, Transment numbers and Valuable Illisation notes on: Capacitors, Transformers, Controls, IF's, Speakers, Vibrators, Phono-Cartridges. Plus—Tube and Dial Light data, and Battery replacement data-440 pages, 8½ x 11; sewed binding. ONLY...\$395



November, 1948

Subscribe Regularly to **PHOTOFACT Folder Sets**

TELEVISION COURSE HELE RULL RULLER WHITEL PHOTOFACT FOLDER SET No. 38

Here's the most accurate and complete Radio Data ever compiled-issued regularly two sets per month. Keeps you right up-to-the-minute on all current receiver production. Your best buy in Service data-practical, useful information that makes money for you every day by saving you time on service jobs. Shows you everything you need to know about the sets you service-in clear, accurate, uniform style. Packed with extra help-full PHOTOFACT data on Automatic Record Changerscommunications receivers—amplifiers
—plus new PHOTOFACT Television Folders-exclusive, uniform coverage of popular Television Models, data proved best by actual service clinic experience. Subscribe at your Jobber today, for regular monthly issues. \$ 50 PER SET ONLY.....

FREE Photofact Cumulative Index

Send for the FREE Cumulative Index to PHOTOFACT Folders covering all postwar receivers up to the present. You'll want this valuable reference guide to the Radio Service Data preferred and used by thousands. Helps you find the Folders to a war of which Cast helps ers you want quickly. Get this Index at your Jobber or write for it today.




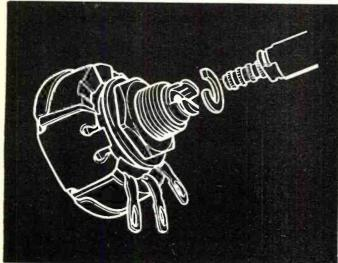
BOOST YOUR EARNING POWER!

Mail This Order Form to HOWARD W. SAMS & CO., INC. 2924 E. Washington St., Indianapolis 7, Indiana
My (check) (money order) for \$enclosed.
Send the RED BOOK. \$3.95 per copy.
Send PHOTOFACT Volumes in DeLuxe Binder: □ Vol 4. □ Vol. 3. □ Vol. 2. □ Vol. 1 (\$18.39 each).
☐ Automatic Record Changer Manual, \$4.95. ☐ Tube Placement Guide, \$1.25. ☐ Dial Cord Stringing Guide, \$1.00. ☐ Send FREE Photofact Cumulative Index.
Name
Address

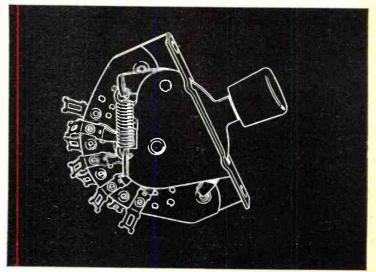
City.....State.....

See how Centralab





Controls: With CRL's improved Adashaft Radiohms you can carry a small stock of controls, yet be ready to handle almost any kind of control replacement problem. No wiggle, no wobble, no slip. Just insert shaft pilot in control stub shaft, and slip "C" washer into place. Available in all sizes for all model "M" volume control applications. Six types of shafts.




Switches: Centralab offers you a complete line of Tone, Rotary Selector, Lever Action and Medium Duty Power Switches, which features a wide variety in both laminated phenolic and steatite insulation. Available with shorting or non-shorting contacts. See your Centralab Distributor for further information, or write direct for new Catalog 26.

boosts your prof

Faster service . . . satisfied customers . . . greater profits go hand in hand when you switch to Centralab replacement parts. CRL components are easy to use — speed repairs. They're easy to stock—cut overhead. They won't let you down — build repeat business. When you compare quality, performance and price, you'll see why radio servicemen everywhere use Centralab parts to increase efficiency in their shops . . . build customer goodwill . . . put extra dollars in their pockets. Find out how the Centralab line can help you build up your service business. For the complete story, get in touch with your Centralab Distributor.


- "Centralab's line of replacement parts cuts repair time in our shop", says Earl Olson, serviceman for Pohl Radio Service, Wauwatosa, Wisconsin. "This makes it possible to turn out more work every day."





"Hi-Kaps" CRL line of ceramic By-pass and Coupling Capacitors gives you ceramic dependability and permanence at a new low price! Packaged in a convenient envelope of five, Hi-Kaps are clean, easy to stock and handle. Wide range from .000050 to .010000 mfd. Rating — 600 WVDC, 1000 V. flash tested. Ask your Centralab Distributor for all the facts.

November, 1948

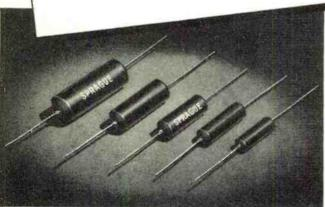


VHI-VO-KUPS" Just out! Centralab's new high voltage applications. Made of Ceramic-X, Hi-Vo-Kaps combine high voltage and small size to give you convenient, dependable performance, 10,000 WVDC flash. 20,000 VDC. Capacity — 500 mmf. See your CRL Distributor, or write direct.


Why play "PENNY-ANTE"... when your business is at stake?

A good reputation, like good-will, is built by many deeds, but may be destroyed by a single dissatisfied customer. Your reputation is too valuable to risk for the few pennies "saved"


by buying inferior or unknown "bargains." That's why we keep repeating "Your Reputation and your customers deserve the best!" And the best means Sprague.



SPRAGUE TM TUBULARS - The first truly practical MOLDED Paper Tubular Capacitars!



SPRAGUE ATOMS — Universal Midget Dry Electralytics!



Reach for a SPRAGUE Reach Know You're Right!



SPRAGUE EL-Self-Mounting Midget Can Typel

THESE SPRAGUE PRODUCTS ARE UNCONDITIONALLY GUARANTEED!

When used at their capacitance and voltage ratings, these Sprague Products are unconditionally guaranteed to render satisfactory performance.

*KOOLOHM

RESISTORS

* T.M. Reg. U.S. Pat. Off.

SPRAGUE

SPRAGUE PRODUCTS COMPANY, North Adams, Mass.

(JOBBING AND DISTRIBUTING ORGANIZATION FOR THE PRODUCTS OF THE SPRAGUE ELECTRIC COMPANY)

RADIO & TELEVISION NEWS

CAPACITORS



You are needed in the great, modern Radio, Television and Electronics in dustry! Trained Radio technicians are in constant and growing demand at excellent pay-in Broadcasting, Communications, Television, Radar, Research Laboratories, Home Radio Service, etc. National Schools Master Shop Method Home Study Course, with newly added lessons and equipment, can train you in your spare time, right in your own home, for these exciting opportunities. Our method has been proved by the remarkable success of National Schools-trained men all over the world.

You Learn by Building Equipment with Standard Radio Parts We Send You



Your National Schools Course includes not only basic theory, but practical training as well-you learn by doing. We send complete standard equipment of professional quality for building various ex-perimental and test units. You advance step by step until you are able to build the modern superheterodyne receiver shown above, which is yours to keep and enloy. You perform more than 100 experiments-build many types of circuits. signal generator, low power radio transmitter, audio oscillator, and other units. The Free Books shown above tell you more about it-send for them today!

NOW! New Professional Multitester Included!



This versatile testing instrument is portable and complete with test leads and batteries. Simple to operate, accurate and dependable. You will be able to quickly locate trouble and adjust the most deli-cate circuits. You can use the Multitester at home or on service calls. It is designed to measure AC and DC volts, current, resistance and decibels. You will be proud to own and use this valuable professional instrument.

GET THE DETAILS-SEND THE COUPON-

Lessons

and

Instruction

Material Are Up-to-date, Practical, Interesting.

National Schools Master Shop Method Home Training gives you basic and advanced instruction in all phases of Radio, Television and Electronics. Each lesson is made easy to understand by numerous illustrations and diagrams. All instruction material has been developed and tested in our own shops and laboratories, under the supervision of our own engineers and instructors. A free sample lesson is yours upon request-use the coupon below.

You Get This and Other Valuable Information in the Free Sample Lesson:

- I. Basic Receiver Circuits and How They Are

- Basic receiver Cross and Used.
 Construction of the Antenna Circuit.
 How Energy Is Picked Up by the Aerial.
 How Signal Currents Are Converted into Sound.
 Flow the Tuning Condenser Operates.
 How the R-F Transformer Handles the Signal and other data; with diagrams and illustrations.


Both Home Study and Resident Training Offered

APPROVED FOR VETERANS


Check Coupon Below

		LΟ	SA	NGE	LES	37.	CAL	LIFC	RNI	A E	ST.	190	5	ſ	計	11	111		
M	L	0	PΡ	OR	ΤU	N	ŢΥ	C	ÒŲ	PO	N	FC	R	Qt	JIC	K	ACT	10	N
1																			


National 4000 S.	Schools, D Figueroa, L	ept. RN-II os Angeles 3	7, Callf.			
Mail me of your	FREE the	books ment derstand no	ioned in y salesman	our ad inclu will call on	ding a samp me.	le lessor
NAME.					AGE.	
ADDRE	ss				•••••	
OTTO			70	VE S	TATE	




The waveguide connects with antennas, which are oriented in azimuth with antennas at next station. At right is complete repeater station.



The waveguide continues upward through the roof of the station toward the antennas.



Base of a waveguide circuit in a repeater station of the New York-Boston radio relay system.



Pipe Circui s

UNLIKE radio broadcast waves, microwaves are too short to be handled effectively in wire circuits. So, for carrying microwaves to and from antennas, Bell Laboratories scientists have developed circuits in "pipes," or waveguides.

Although the waves travel in the space within the waveguides, still they are influenced by those characteristics which are common to wire circuits, such as capacitance and inductance. A screw through the guide wall acts like a capacitor; a rod across the inside, like an inductance coil. Thus transformers, wave filters, resonant circuits — all have their counterpart in waveguide fittings. Such fittings, together with the connection sections of waveguide, constitute a waveguide circuit.


From Bell Laboratories research came the waveguide circuits which carry radio waves between apparatus and antennas of the New York-Boston radio relay system. As in long distance wire communication, the aim is to transmit wide frequency bands with high efficiency — band widths which some day can be expanded to carry thousands of telephone conversations and many television pictures.

Practical aspects of waveguides were demonstrated by Bell Telephone Laboratories back in 1932. Steady exploration in new fields, years ahead of commercial use, continues to keep your telephone system the most advanced in the world.

BELL TELEPHONE LABORATORIES

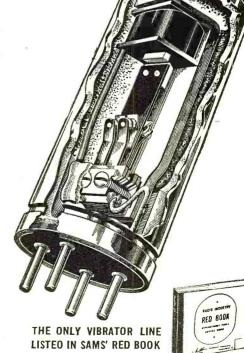
EXPLORING AND INVENTING, DEVISING AND PERFECTING FOR CONTINUED IMPROVEMENTS AND ECONOMIES IN TELEPHONE SERVICE.





Guiding Light..

The beacon light that lends a guiding hand to ships at sea is the sailors best friend. And so it has been true over the years of the RADIART VIBRATOR catalog! Carefully edited ... skillfully planned ... this catalog manual has been of infinite help to servicemen everywhere! For the invaluable technical data ... the carefully cataloged listings ... these have been the source of information that radio men depend upon. We are proud to help the trade in this manner, and will continue to print a catalog that will be regarded as "the bible of the industry".

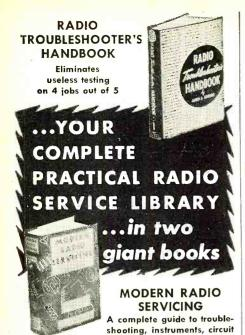




The Radiart Corp.

CLEVELAND 2, OHIO

EXPORT: SCHEEL INTERNATIONAL, INC., 4237 N. LINCOLN AVE., CHICAGO, ILL.



LEARN TO WORK BY MODERN, PROFESSIONAL METHODS

analysis, repair.

Train for the big pay jobs!

Ghirardi's MODERN RADIO SERVICING is a complete, 1 vol. course in all phases of professional radio-electronic repair. Tells how to make preliminary trouble checks on difficult jobs; how to analyze any circuit and its components; how, when and where to use all types of test instruments and interpret their readings to track down the trouble—even how to start a service business of your own. Everything is explained simply and thoroughly. 706 clear illustrations and 723 self-test review questions make study easy. Complete 1300-page book only \$5—or see special combination price offer below. Ghirardi's MODERN RADIO SERVICING

CUT TIME IN HALF ON **COMMON SERVICE JOBS**

Work faster-make more money

Almost 4 out of 5 radio repair jobs can be handled as easily as falling off a log! Just look up the model of the set to be fixed. Chances are Ghirardi's RADIO TROUBLESHOOTER'S HANDrardi's RADIO TROUBLESHOUTER'S HAND-BOOK tells exactly what the trouble is, exactly how to fix it. Gives common troubles, their symptoms and remedies for over 4800 radios by 202 manufacturers. Hundreds of additional pages contain tube data; transformer trouble listings, alignment charts, and dozens of diagrams, etc., for faster, better service on any radio ever made. Only \$5—or see special combination offer.

MONEY-SAVING OFFER!

Let Ghirardi's RADIO TROUBLESHOOTER'S HANDBOOK save time, help you make more money on common service lobs. Let MODERN RADIO SERVICING train you in truly scientific servicing that can pave your way to the big money jobs. Get BOTH big books at the special price of only 99.50 for the two (\$10.50 foreign). Use eoupon today—at our risk! –at our risk coupon today-

"NOW!" **READ THESE** GIANT **BOOKS** FOR 10 DAYS at our risk!

Dept. RN-118, Murray Hill Books, Inc., 232 Madison Ave., New York 16, N. Y.
Send me the books checked below for 10-days ex- amination on approval. In 10 days I will pay for the books, plus a few cents postage, or return them postpaid. (Postage paid on eash orders; same return privilege. Books sent on approval in U. S. only.)
MODERN RADIO SERVICING \$5 (\$5.50 outside U.S.A.)
BRADIO TROUBLESHOOTER'S HANDBOOK
SPECIAL MONEY-SAVING OFFER—Both of above big books only \$9.50 (\$10.50 outside U.S.A.)
Name
Address
City, Zone, State

Nithin the

ALLEN B. DUMONT LABORATORIES, INC. has moved the Television Receiver Sales Division of the company to new and enlarged quarters at DuMont's 515 Madison Avenue, New York head-

quarters.

The division which was formerly located in a section of the second floor now occupies the entire 41st story of the building.

Until quarters have been completed, the receiver showroom and offices of service technicians will remain at their second floor locations.

JAY C. FONDA, nationally known sound recording engineer, has joined the

Morris F. Taylor Company, manufacturers' representatives of Silver Spring, Maryland.

Mr. Fonda has relinquished his private engineering consultant practice to join the Taylor

organization where he will serve as sales engineer calling on industrial plants in eastern Pennsylvania, Delaware, and southern New Jersey.

Mr. Fonda formerly headed Fonda Sound Corporation, was vice-president and director of engineering of Fonda Corporation and president and chief engineer of Jay C. Fonda, Incorporated. He has also held the position of chief engineer with Jefferson-Travis Radio Company.

LUND-HANSEN COMPANY has been recently organized in Chicago to represent the electronic parts manufacturers who prior to the formation of the new company were represented by Ralph T. Brengle Sales Company.

The Brengle organization will devote full time to national sales for Potter & Brumfield Mfg. Co. and Montgomery Mfg. Co. The new organization will handle the lines of Precision Apparatus, University Loudspeakers, Marion Electrical Instrument, Premax Products, Special Products Co. in addition to representing Potter & Brumfield

and Montgomery locally.

Principals in the new firm are Russell Lund and Dudley Hansen, both of whom have been handling sales for the Brengle organization for the past several years. Mr. Lund held positions with Raytheon, Clough-Brengle, and Thordarson before joining Brengle. Mr. Hansen was in the Engineering Department of Admiral Corporation and was, prior to that time, associated with Grigsby-Grunow.

Lund-Hansen Company is sharing

offices with Ralph T. Brengle Sales Company at 549 West Washington Boulevard, Chicago.

BERT COLE, vice-president and general manager of Crosley Distributing Corporation, has been elected to the board of directors of the corporation.

The announcement followed a recent disclosure by Mr. Cole that the 1948 sales volume of the New York outlet for the Crosley Division, Avco Manufacturing Corporation was the highest in its history and more than double the volume attained during a similar period last year.

The Crosley Distributing Corporation handles Crosley radio and television receivers and the company's line of home appliances. Executive offices and display rooms are located at 1775

Broadway in New York.

BENDIX RADIO has announced the appointment of four district merchandisers to complete its radio and television sales organization.

W. J. Lancaster, who maintains offices at 16 Beale Street, San Francisco, will cover the entire Northern California territory.

James V. Cunningham, operating as the Telerad Sales Co., 30 Huntington Avenue, Boston, is the new district merchandiser for Eastern Massachusetts and Rhode Island.

Western Massachusetts will be covered by Louis Del Padre, 1162 River Road, Agawam, Massachusetts.

The second western appointment named Roy P. Mulhausen, operating as the Nelfram Co., 702 Ernest and Cramer Building, Denver, to cover that territory for Bendix.

E. H. FRITSCHEL has been named manager of sales for the Industrial and

Transmitting Tube Division of the General Electric Tube Division at Schenectady.


Mr. Fritschel graduated from Iowa State in 1926 with a B.S. degree in electrical engin-

eering and immediately joined General Electric Company as a student engineer on the test course. In April 1927, he went to Uruguay as a construction foreman for the installation. of radio transmitting equipment, later doing development work at Schenectady.

In March 1929 he was transferred to the Radio (now Electronics) Department where he has handled radio transmitter and industrial electronic

Now, after two years of preparation, CREI introduces its new home study course in

TELEVISION AND FM SERVICING



G. E. PHOTO

TODAY

100% Practical "On-the-Job" Course That Equips You to Install and Service ALL Types of Television and FM Receivers

This is the big changeover year-from radio to television.

It is the year for you and all servicemen to make the big decision. Either you are going to catch up with the new developments in the industry, or you are going to be passed by. There are new techniques-entirely new methods of technical "know how" to be learned and mastered, if you are going to be in a position to handle good-paying Television and FM business.

This new course was prepared by CREI at the request of several large manufacturers, distributors and dealers who said, "We must have more servicemen trained to handle the approximately 800,000 television sets and 4,000,000 FM sets to be produced this year alone!" CREI knows exactly what you need and every effort has been made to keep this course practical and to the point. If you are now in service work you will be able to thoroughly understand and apply each lesson. It has been reviewed and checked by qualified service experts who know what you must know to get ahead in this booming field. MAIL

Radio Service Division of

ENGINEERIN

An Accredited Technical Institute

Dept. 4118, 16th & Park Rd., N. W., Washington 10, D. C. Branch Offices: New York (7) 170 Broadway • San Francisco (2) 760 Market St.

November, 1948

CREI has never attempted "high pressure" selling of any kind. In introducing this course, we believe honestly that it can provide you with the ability you must have to hold your job-qualify for a better one-or start your own business.

To such familiar service terms as "tone, selectivity, circuit noise, AVC, feedback, etc.", must be added such terms as, "dipole, rasters, clippers, clamping circuits, synch pulses,



blanking pedestals, etc." Do you understand this new language? Are you qualified to install and service all types of Television and FM Receivers?

TV and FM will make more progress in the next 10 months than they have in the past 10 years. Just think of the extraordinary opportunities this opens up for you. Here in one practical course at a popu-

lar price, CREI offers you security and more money.



Don't put it off. Get going now and get in on the big money that is going to be made by those men who have equipped themselves to handle the "sets of tomorrow."

Start your training now and you start applying your new-found knowledge



immediately. Every lesson in this course can be helpful in your daily work. As you progress in your training you will find yourself equipped to handle complicated Television

and FM work that only a few months ago looked "impossible". The time to start is now.

It costs you nothing but a few minutes time to read the interesting facts and the complete lesson-by-lesson outline. So practical, so simple to understand. Mail the coupon now for complete information.

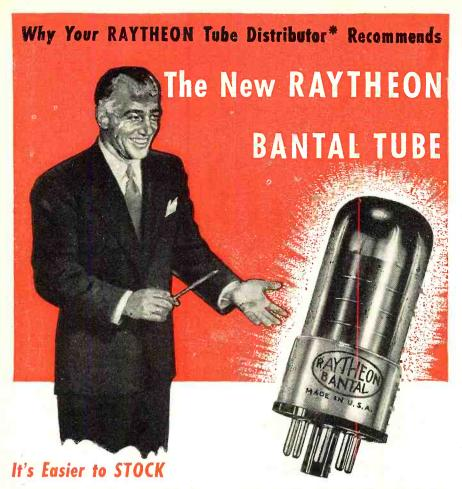
CAPITOL RADIO ENGINEERING INSTITUTE 16th & Park Road, M. W., Dept. 4118, Washington 10, D. C.

Gentlem					TO COLUMN	
Please	send m	e compl	ete details	of your	new hom	e stnite
course i	n Telev	ision an	d FM Se	rvicing.	I am at	taching
a brief	resume	of my	experienc	e, educati	on and	present
position.						

course in Television	n and rw Serv	ncing. I am a	btaching
a brief resume of	my experience,	education and	present
position.			
NAME		And the second second	

	TO TRAIN!	The second second	200			Meta.
CITY		7.6	NE	ST	ATE	
STREET	40		100			3

27



At the same price as ordinary tubes one Raytheon Bantal takes the place of two—cuts your stock problem in half! The Bantal 12SK7GT, for ex-

ample, replaces, without shielding, either the GT or metal equivalent. Fast turnover, less money tied up in stock, more profit on your investment.

It's Easier to SELL

All these advantages at NO EXTRA COST

Rugged Eight-Pillar Construction — Short pillars direct to elements: low grid-plate capacitance—greater stability.

Completely Shielded Internally — No external shielding hardware or installation labor. Increases your service profit.

Glass Button Stem - Low Loss.

Glass-To-Glass Seal — Permanent Vacuum.
Wide Lead Spacing — No Electrical Leakage.

Strong Non-Flexible Leads - No Base Shorts.

Glass-Tc-Dumet Vacuum Seal — No Air Leaks. EIGHT POPULAR TYPES — 6SA7GT - 6SJ7GT = 6SK7GT - 6SQ7GT - 12SA7GT - 12SJ7GT = 12SK7GT - 12SQ7GT.

SUPERIOR FOR HEAVY DUTY SERVICE—Recommend Raytheon Bantals particularly for replacements in sets or equipments requiring tubes of long life and greater dependability. Their superior performance assures customer satisfaction and repeat business.



tube sales. Prior to his new appointment he was manager of sales for the Tube Division.

GENERAL TELEVISION CORPORATION has changed its corporate name to Starrett Television Manufacturing Corporation. The change has been made to avoid an inadvertent conflict with the name of an Illinois corporation which is no longer in business.

The company will continue to manufacture its complete line of television receiving sets at its factory, 601 West 26th Street, New York.

The company also announced the opening of a showroom for the display of its receiving sets to dealers at 521 Fifth Avenue, New York.

WILLIAM F. ANDERSON has recently been named director of sales for *Super Electric Products*

Corporation of Jersey City, manufacturers of a line of r.f. and i.f. power transformers and radio and television components.



Mr. Anderson was formerly co-owner

of *Utility Sales Associates* of New York City, manufacturers' representatives and brokers in electrical and steel products.

During the war he was district manager of the New York Production Field Office of the Signal Corps and for twenty years before the war was associated with the *Frigidaire Division* of *General Motors Corporation*.

G. V. BUREAU has joined the Power Tube Division of *Amperex Electronic Corporation* of Brooklyn, New York.

Mr. Bureau was formerly associated with the Cathode-Ray Tube Division of North American Philips Company, Inc. of New York and had previously been connected with National Union Radio Corporation and other electronic firms.

KURT EMDE, chief mechanical engineer of the Household Radio Division of *Zenith Radio Corporation*, died recently at the company's plant in Chicago.

Mr. Emde was born in Germany and received his education in schools and colleges in that country. He joined Zenith in 1934 as a mechanical designer, and was named chief mechanical engineer of the company a short time later. He was a member of the Chicago Technical Society and was widely recognized throughout the radio industry for numerous mechanical engineering and design developments and improvements.

ADMIRAL CORPORATION has announced the formation of an International Division to handle the marketing activities of *Admiral* products outside the continental United States and Canada.

Heading the new division is George (Continued on page 132)

Tube Testers for Today and Tomorrow...

and

Lever Switching Connects Each Tube Pin to Proper Circuit

DOWN

1. ALL ELEMENT CHECK - Thorough conclusive test of tube elements, shields and taps. The only commercial tester to get at each tube pin and make an open and short check.

2. NO HUNTING FOR SOCKETS -No plugging into wrong socket. Circuit flexibility requires only one socket for each type of tube base.

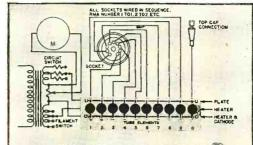
3. CIRCUIT CLARITY - Lever switch numbering corresponds to RMA tube pin numbers, connected to bring out each active tube element. A simple up or down motion of the lever instantly makes the connection.

4. OPERATION SIMPLICITY -Minimum of control settings plus straightforward arrangement of this outstanding emission circuit. Generally not more than five of the 10 lever switches need be set.

5. "PICTURE" YOUR CIRCUIT -Assures confidence in tests and enables special tube checks for balanced circuits, special loads, etc. "Trick" switching circuits make it more difficult for the serviceman to "picture" his test circuit.

6. SET UP YOUR OWN TEST FOR NEW TUBES — The "pictured" circuit and straightforward test procedures enable the user to set up data for new tubes. A feature rarely found in commercial type tube testers.


7. INDIVIDUAL CONTROL FOR EACH TUBE ELEMENT — Takes care of 10aming elements, dual cathode structures, multi-purpose tubes, etc., in addition to standard value tests.



TUBE TESTER MODEL 3413

Triplett lever switching circuit arrangement has 7 distinct advantages contributing to maximum flexibility, simplicity of operation and anti-obsolesence.

NET DEALER \$6675 PRICE



. . . Combination

Volt-Ohm-Mil-Ammeter Model 3480

This tester combines the Tube Tester Model 3413 with complete facilities for voltage current and resistance analyses . . . a real economy for those shops requiring a combination tube tester and volt-ohm-mil-ammeter . . . Attractive two tone metal case with detachable hinged cover . . .

TECH DATA

TECH DATA

D. C. Volts: 0-3-12-60-300-1200, at 10,000 Ohms/Volt.

A. C. Volts: 0-3-12-60-300-1200, at 2,000 Ohms/Volt.

D. C. Amps: 0-12, at 250 Millivolts.

D. C. Milliamps: 0-1.2-12-120, at 250 Millivolts.

D. C. Milliamps: 0-1.2-12-120, at 250 Millivolts.

Ohms: 0-1000-10,000 (10-100 at center scale).

Megohms: 0-1-50 (10,000-500,000 Ohms center scale).

Output: Output Jacks, Condenser in series with A. C. Volt ranges.

Scale: 5.6" long on top scale arc. 0-1000 Ohms and 0-50 Megohms on top arc.

0-12-60-300 A. C. and D. C. Volt figures are on four separate arcs. Scale markings are black on white except A. C, are red on white; O-1K Ohms scale is green on white.



MODEL 3480 \$9875 . . . U.S.A. Dealer Net

SEE AT YOUR RADIO PARTS DISTRIBUTOR OR FOR MORE INFORMATION ... WRITE

TRIPLETT ELECTRICAL INSTRUMENT COMPANY . BLUFFTON, OHIO, U.S.A.

In Canada: Triplett Instruments of Canada, Georgetown, Ontario

Precision first...to Last



The Chicago Transformer New Equipment Line

Chicago Transformer's New Equipment Line fills an urgent need in the electronics fields for transformers designed exclusively to fit up-to-date circuit requirements. Here's why . . .

1. Voltage and Current Ratings of C.T. New Equipment Power Transformers have been selected to conform closely to the plate and filament loads of the tubes most widely used today. These units are conservatively rated . . . will deliver their full output with temperature rise well within RMA-recommended standards.

2. Line and Voice Coil Impedances of C.T. New Equipment Audio Transformers fit the accepted industry practice of standardized 600 and 150-ohm line impedances; 16, 8, and 4-ohm speakers.

3. High Fidelity at Full Rated Output. Frequency response within $\pm \frac{1}{2}$ db for virtually all output and input transformers, within ± 1 db for all driver and modulation transformers, is guaranteed. Recommended frequency ranges fit three fields of general use -30 to 15,000 cycles, 50 to 10,000 cycles, and 200 to 3,500 cycles.

Add to these features the sleek, modern appearance and compactness of C.T.'s outstanding drawn steel case constructions—in two alternate base styles as illustrated—and you have the reasons why this is the only transformer line of its kind!

WRITE FOR CATALOG TODAY



BROADCAST

COMMUNICATIONS











CHICAGO TRANSFORMER

DIVISION OF ESSEX WIRE CORPORATION

3501 ADDISON STREET . CHICAGO 18, ILLINOIS

RIGHT.... FOR SERVICING HOME RECEIVERS

Now, A Replacement Line of Chicago Transformers & Reactors


Now available in principal cities, this new replacement transformer line fits a wide range of the service man's most frequent power and audio requirements and fills, as well, the needs of the amateur and experimenter for efficient, standard-type ratings at low cost.

Here's transformer design and construction you can rely upon to give accurate, dependable performance. Every unit is backed by Chicago Transformer's reputation for quality... established in over 20 years of designing and producing original equipment transformers for the nation's leading set manufacturers.

RMA color-coded leads, tinned lead ends, and compact, standard-dimension mountings make for easy installation at the service bench. Included in the line are power transformers and chokes, filament, driver, speaker matching, interstage, and output transformers in a range of carefully chosen, practical ratings.

Ask for Chicago Replacement Transformers the next time you call or visit our parts jobber. In the meantime . . .

WRITE FOR CATALOG



CHICAGO TRANSFORMER

DIVISION OF ESSEX WIRE CORPORATION

3501 ADDISON STREET . CHICAGO 18, ILLINOIS



November, 1948



Only Experience can build fine WIRE RECORDERS

—and only AIR KING experience could build this moderately priced, matchless Wire Recorder with Amplifier. As pioneers, AIR KING has achieved and maintained the leadership in the magnetic recorder industry. Glamorous consoles...compact portables...radio-phono-wire recorder combinations: every one is AIR KING experience-built. It's the know-how that counts!

AIR KING has it!

AIR KING PRODUCTS CO., INC., 170 53rd STREET, BROOKLYN 32, NEW YORK Export Address: Air King International, 75 West Street, New York 6, New York

★ Complete with amplifier ★ Records direct from radio, phonograph or telephone ★ Automatic shut-off at end of play or rewind of wire ★ Crystal mike for hand, table or stand and plug-in mike cord ★ Rewind speed: 6 times forward speed ★ Plug for cable to record from radio or phonograph ★ Erases automatically when recording over used wire ★ Safety lock prevents accidental erasure ★ Covered in leatherette ★ One piece chassis ★ Luggage-type carrying case ★ 5" Alnico V P.M. Speaker ★ TUBES: 2 – 5016, 1 – 1280, 1 – 6AQ6 plus selenium rectifier ★ WEIGHS: 21½ lbs. ★ MEASURES: 13¾" long by 12" wide by 9" high

AIR KING RADIO phe Royalty of Radio Since 1920

Division of HYTRON RADIO & ELECTRONICS CORP.

SERVES AND PLEASES MILLIONS!



GENERAL



ELECTRIC

GREATEST NAME IN ELECTRONICS

Which Do You Want?



Better Pay



A Nice Home



A New Car





Happy Vacations and Travel

Get Your FCC Ticket Jobs worth \$3,000 to \$7,500 are opening up right now for **FCC** Licensed Radiomen.



It's EASY if you use CIRE Simplified Training and Coaching AT HOME in SPARE TIME

Get your license easily and quickly and be ready for the \$3000 to \$7500 jobs that are open to ticket holders. CIRE training is the only planned course of coaching and training that leads directly to an FCC license.

Your FCC ticket is recognized in all radio fields as proof of your technical ability.

Employers often give preference to license holders, even though a license is not required for the job. Hold an FCC "ticket" and the job is yours!

CIRE Graduates Find FCC License Pays Off

"Thanks to this course, I now have a very good job in a local power plant's test department. I couldn't have obtained this job without the math and basic electrical theories in the first part of Section I of this course."

Stud. No. 2893N12
"I have been working for Police Radio Station WPFS in Asheville for five months since getting my second-class ticket."

"You may be interested to know that I am employed at the local broadcasting station, where I am a transmitter operator. I took and passed the FCC examinations last February."

CLEVELAND INSTITUTE OF RADIO ELECTRONICS RN-11

Cleveland 3, Ohio 4900 Euclid Ave. Approved for Training under "G.I. Bill of Rights."

THIS SAMPLE NEW WORLD OF ELECTRONICS FCC TYPE EXAM portuni FOR YOU FF Send Coupon Now!

I can train you to pass your FCC License Exams in a few short weeks if you've had any practical radio experience-amateur, Army, Navy, radio servicing, or other. My time-proven plan can help put you, too, on the road to success.

Let me send you FREE the entire story Just fill out the coupon and mail it. I will send you, free of charge, a copy of "How to Pass FCC License Exams," plus a sample FCC-type Exam, and Catalog A, describing opportunities for you.

EDW. H. GUILFORD, Vice President

CLEVELAND	INSTITU		TE C	F	RADIO	ELECTRONICS		RN-11
					leveland			

I want to know how I can get my FCC ticket in a few short weeks by studying at home in spare time. Send me your FREE booklet "How to Pass FCC License Examinations" (does not cover exams for Amateur License) as well as a sample FCC-type exam and Catalog A, describing opportunities in Radio-Electronics.

NAME

ADDRESS.

ZONESTATE

☐ Veterans check for enrollment information under G.I. Bill. NO OBLIGATION - NO SALESMEN.

MICROWAVES for Relaying

TV Programs

SAMUEL FREEDMAN

DeMornay Budd Inc.

An up-to-date survey of the projected and existing relay facilities for network transmission of television.

PHE writer has just completed a comprehensive survey of the microwave relay field as used for the transmission of television between various cities. It has been undertaken with the excellent cooperation of Bell Telephone Laboratories, American Telephone and Telegraph Company, DeMornay Budd Incorporated, National Broadcasting Company, Columbia Broadcasting System, Allen B. DuMont Laboratories, Inc., General Electric Company, and the Western Union Telegraph Company. All of these organizations are currently making use of microwaves for television relaying with or without connecting coaxial cables.

While the use of microwaves for television relaying is still in its infancy, it already is serving over a tenth of our population area. Its utilization to date despite the experimental nature and relatively early design of equipment, leaves no doubt in the mind of any television broadcaster as to its practicability and increasing utilization. Systems are already in operation in various parts of the ultra- and super-high-frequency spectrums between 900 and 7000 megacycles.

The principal systems which have actually been operating during the unprecedented growth of television during 1948

are:

A. The Bell system operated by the Long Lines Department of the American Telephone and Telegraph Company between New York and Boston with seven intermediate repeater-booster stations. It ties in at New York with coaxial cable to Washington, D.C. It has been sufficiently promising to justify immediate expansion of the system to Chicago as the next major step. For this purpose, 31 intermediate radio repeater-booster stations will be required. It will be completed in late 1949 or early 1950.

B. The Philco microwave relay system between New York and Philadelphia on 1370 and 1410 megacycles operated as part of the NBC television relay system between New York and Washington. Beyond Wyndmoor, Pa. it becomes the RCA/NBC system oper-

ating on approximately 7000 megacycles. C. The General Electric system on approximately 2000 megacycles extending from New York City to Schenectady, N.Y.

in one direction only.

D. The Western Union Telegraph Company microwave relay system now closing in the New York-Washington-Pittsburgh triangle and slated to next continue towards Chicago in its eventual nation-wide coverage.

E. The Raytheon system from Boston to New York undertaken experimentally and currently closed down pending further

plans.

Fig. 2 shows the Bell System's coaxial cable and radio relay program as it exists at this time and as it is expected to become by 1950. While microwaves were retarded in civilian development by the high classification it held for purposes of national defense and the quest for suitable tubes to generate the necessary frequencies, coaxial cables had an opportunity to gain a foothold. At the present time, coaxial cables are being used to relay television programs wherever they are available. The American Telephone and Telegraph Company has set up a rate schedule which makes no distinction between microwave relays and coaxial cables. In fact, both may be used in the same system to bring the program to the distant radio receiver. The basic rate for leasing a single television or "video" channel is now \$35 per month per airline mile for eight consecutive hours each day and \$2 a month per airline mile for each additional consecutive hour. By the end of 1948, the Bell System expects to provide service for television program transmission so that about 40 million people will be residing in the areas which the facilities will be able to reach. Before the end of 1948, the midwestern network will be joined with the eastern network. Initially constructed in the experimental shops of the Bell Telephone Laboratories, the magnitude of the microwave relay program has made it necessary to now turn over the manufacture or production to the factories of the West-

Fig. 1. The microwave antenna tower of the Federal Telecommunications Labs at Nutley, N. J.

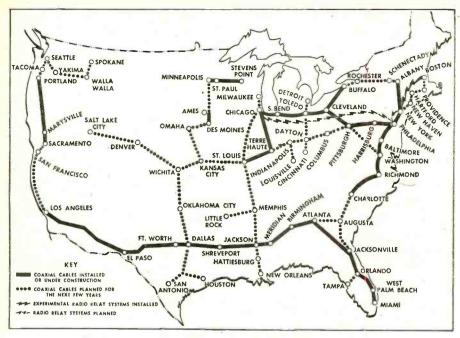


Fig. 2. The Bell System coaxial cable and radio relay routes.

ern Electric Company at Kearny, N.J. and Winston-Salem, North Carolina.

The use of coaxial cable in lieu of or in connection with a microwave relay system makes it necessary to reduce the channel-width to 2.7 megacycles. While coaxial cables are capable of handling much greater bandwidths, they can only do so by the use of more closely spaced booster stations in order to compensate for the excessive increase in attenuation with increase in bandwidth. The 2.7 megacycle channel-width represents the best compromise at present for coaxial cable transmission of television without excessive attenuation, or spacing the repeater-booster points closer than their present eight mile separations. Microwave systems, in practice, are

being spaced about 30 miles apart and are not limited in bandwidth. Widths of 41/2 to 6 megacycles are particularly convenient to provide. It will also not be too difficult a problem for microwaves to handle 20 megacycle bandwidth as color television goes into operation by such pioneering organizations as Columbia Broadcasting System and the Radio Corporation of America. At the present time, systems tying in with coaxial cable are engaging in narrower band television transmission than are systems which use microwave relay exclusively. The wider channel width is resulting in better transmission although the 2.7 megacycle channel is by no means unsatisfactory. The excellent engineering and design provisions have done

n, or spacing ts closer than separations. practice, are better transmission althou megacycle channel is by no satisfactory. The excellent ing and design provisions

PRITSFIELD

SSMEDIMSAIT MI.

SSMEDIMSAIT

Fig. 3. Bell System's New York-Boston radio relay network.

much to offset the disadvantage of the narrower band. At the present time coaxial cable costs about a dollar a foot or about \$5000 per mile material cost. One such cable comprises eight coaxial tubes, each capable of handling a program. When the right of way, cost of laying it underground, and the cost of frequent booster stations are included, the over-all cost of construction can reach a figure as high as \$50,000 per mile as it runs rather than airline distance. It is not expected to equal that figure even for the most elaborate microwave installations. However, the cost of the Bell microwave relay system from New York to Boston may compare in cost with coaxial cable per channel because no expense was spared in the initial system. The individual buildings have cost approximately \$60,000, access roads have been built at a cost of approximately \$30,000 per station, duplicate spare bays have been provided for all equipment channels, elaborate emergency power facilities are included, along with alarm provisions for unattended operation and for complete utilities at each location. This cost can be greatly reduced per channel either by the use of less elaborate facilities or by having the same facilities accommodate additional channels of communication as the microwave relay program expands.

Fig. 9 shows the external and Fig. 8 the internal views of a typical radio relay station along the New York to Boston route. It is designed for unattended operation except for weekly inspection. On the ground floor are located the heating and air conditioning system, washroom, converter emergency power supply with bank of storage batteries and auxiliary emergency battery-driven generator. Behind a fireproof partition on the same floor, there is also provided a 20 kilowatt generator for emergency use. In the event outside power fails, there is quick emergency power of reduced amount followed by delayed emergency power of adequate amount. Within two seconds after outside power fails, the storage batteries automatically start a generator which can deliver power sufficient for the radio channel equipment only. In the meanwhile, the gas engine generator of 20 kilowatt capacity starts up and undergoes a warming-up period for stable operation requiring about eight minutes. At the end of that time, the larger generator takes over the load for the entire building in addition to the radio equipment. The battery generator then shuts off automatically. Emergency power of adequate amount can then be provided indefinitely subject only to the amount of fuel in the storage tank.

The equipment comprises four identical bays located on the second floor. These represent two channels actually operating (one in each direction) and two spare channels of identical type that can take over in the event any

channel fails to function properly.

At the New York terminus two bays are, provided. At the relay stations four such bays are necessary without the local monitoring and interconnection provisions to coaxial cables. The electrical load requirement is approximately two kilowatts per bay. The spare bays are also energized so that no time need be lost in changing over. Thus, the total equipment load is about 8 kilowatts at each relay station.

From the equipment, rigid waveguide transmission line extends upward to the four metal lens antenna horns mounted on what might be considered to be the equivalent of the fourth story. Special radio towers are not employed. The hilltop location itself furnishes the horizon while the rooftop is sufficiently elevated to clear trees and other local obstructions. Flexible waveguide connects from the vertical rigid waveguide to the horn antennas. The front of each horn is covered with fiberglas to prevent entry of moisture, insects, or superfluous material. Two of the horns face towards New York (one for transmission and one for reception operating 40 megacycles apart) while the other two face in the Boston direction adjacent relay station.

The possibility of any relay station responding to signals coming from more than the adjacent station alone is minimized by three provisions, namely:

1. The relay path is not a straight line from New York to Boston. It is deliberately run with some change in direction at each station as is evident from a study of Fig. 3.

2. The use of highly directive antennas having a beam width of only 1½ degrees. These provide both energy concentration and reduction in interference from undesired points.

3. Change in frequency at each repeater station either by alternating a pair of frequencies or by the use of additional frequencies as are available or required.



Fig. 4. Gasoline generator used to energize microwave field testing equipment in connection with preliminary work on the \$500.000 microwave relay from Chicago to Milwaukee.

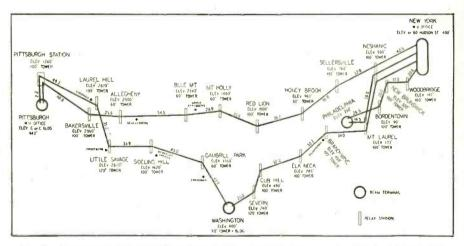



Fig. 5. Locations and tower elevations on the New York-Washington-Pittsburgh triangle.

Each relay station provides a new horizon of range as well as restoring

the attenuated incoming signal to full power before being retransmitted. The



Fig. 7. Raytheon's experimental transmitting and receiving antennas and associated reflector systems at New York terminus.



November, 1948

power of each relay station is identical to the power of the originating point.

In order to permit unattended operation, other than routine weekly maintenance visits, a wire line runs to the Maintenance Test Center at Southfield, N.Y., 12 miles away in the case of Jackie Jones Mountain location, A step-by-step selector can transmit a large number of indications or warnings from the relay station to the maintenance center. These include:

Functions 1 to 4 to indicate that

Functions 1 to 4 to indicate that power is low on one of the corresponding channels or equipment bays.

Function 5 might indicate that the door to the building has been opened.

Functions 6 and 7 might mean that temperature is too high on the first or the second floors respectively.

Functions 8 and 9 might mean that the temperature is too low on the first or the second floors respectively.

Function 10 may indicate that the outside power has failed.

Function 11 might indicate that emergency power from the storage batteries is operating the equipment.

Function 12 might indicate that the main emergency generator has started

Additional functions are provided, as required, for a particular station.

An example for a particular station might be that a loss of 31 db. takes place in the transmission from or to an adjacent station. The signal may be received on 3930 megacycles, restored in signal strength and retransmitted on 3970 megacycles.

At the transmitting terminus, the sequence of events is as follows:

1. Video from a television studio is received by coaxial cable. In other systems this could alternately be by microwaves or by direct reception on a television receiver. The coaxial cable may be one $\frac{3}{6}$ " cable of several in the over-all cable. It is intended to pass 2.7 megacycles, in the case of the Bell System.

2. It undergoes amplification at the video frequency.

3. The signal then encounters a reactive network so that variations in amplitude give variations in reactance of an oscillator having a mean frequency of 65 megacycles which phase modulates the transmitter at that frequency.

4. This is fed to a balanced crystal modulator. An FM signal from the microwave oscillator is also injected so as to step the 65 megacycles up to the microwave frequency.

5. The signal then leaves the balanced modulator, then passes through four r.f. amplifier stages to the antenna.

At the receiving terminus or at a repeater-booster point, the sequence of events is as follows:

1. The signal picked up by the antenna system is fed through filters to the balanced crystal converter.

2. A local oscillator results in an i.f. frequency of 65 megacycles.

3. It then undergoes a 20 db. gain in a preamplifier and a 50 db. gain in the main amplifier at the i.f. frequency.

4. It then feeds through FM receiver limiter and discriminator network.

5. The output goes through a video

amplifier and feeds into the local video cables or other provision.

The microwave tubes employed are the Type 2K56 reflex oscillators and four stages of Type 402A amplifiers staggered to give about a half-watt output. If any unit fails in a relay station, it is sent back to the maintenance center at Hartford, Connecticut even if it involves no more than the changing of a tube. This permits proper equipment adjustment on the basis of the replaced tube.


The frequency tolerance authorized by the FCC for this particular type and frequency is .05%. Some modification in antenna horn placement was necessary at the first repeater station because the building was inadvertently spotted on the basis of magnetic rather than true geographical bearings. As a result, a discrepancy of about 15 degrees took place. This is a danger which relay station planners should guard against in spotting a structure and the directive antennas which it must support.


The microwave radio system used by the *National Broadcasting Company* between New York City (Radio City control point for reception and Empire State building for transmission) and Washington, D.C. also serves intermediate cities such as Philadelphia and Baltimore. The system is partly owned by *Philco*, as far as Philadelphia, while *RCA/NBC* own it the rest of the way. The *Philco* portion operates on nominal frequencies of 1370 and 1410 megacycles. The remainder operates on frequencies between 6900

(Continued on page 150)

Fig. 8. Cut-away view of a typical radio relay station on the Bell System radio relay route between New York and Boston, showing arrangement of equipment in the building. Emergency power equipment and storage batteries are on the first floor, radio equipment on the second floor, and special microwave antennas for receiving and beaming are located on the roof.

Fig. 9. One of the seven intermediate hilltop stations along route of the Bell System's new radio relay system between New York and Boston. Electro-magnetic lenses in the four horns atop the buildings receive and transmit long distance communications between the two stations. This is the station which is located on Jackie Jones Mountain near Haverstraw, New York.






Adapting Webster Record Changers for Microgroove Recordings

By ROBERT W. TIMMERMAN, WSYIF

WNERS of Webster-Chicago record changers Models 50, 56, and 70 will be pleased to learn that these machines can be readily adapted to handle the new Long-Playing (LP) Microgroove records. The modification in no way hinders the playing of older type records, and a switch from one type to the other can be accomplished in about half a minute.

Two major changes in recording characteristics make possible the longplaying feature of the new records; the rotation speed has been reduced from 78 to 331/3 r.p.m., and the grooves which have been made much narrower and closer together. Associated changes must be made in the playing equipment. The speed of the Webster turntable is altered by a simple change in the diameter of the drive motor pulley, and the addition of a pickup of the lightweight, Microgroove type mounted on the baseplate. The existing pickup and changing mechanism are not disturbed. Of course, the automatic changing feature cannot be employed when playing microgroove records, but these pressings are such that it is usually necessary to turn a record over for proper playing sequence, which the changer cannot do in any case.

The following discussion is a detailed description of the modification procedure. Turntables of all the Webster machines are driven by friction pulleys. The motor drives a rubber idler wheel, which, in turn, drives the inside of the table rim. The motor is of the shaded pole induction type, the speed of which cannot be satisfactorily changed. The change is accomplished by altering the drive ratio from motor to turntable. The motor speed is approximately 1650 r.p.m. with a step-down of about 21 times to 78 r.p.m. For a turntable speed of 331/3 r.p.m. the ratio must be increased to 50. To do this, the diameter of the motor pulley must be reduced from 0.456 inch (in the 60-cycle model) to about 0.195 inch. The diameter of the motor shaft is ¼ inch. The problem is, therefore, to reduce the diameter to the required dimension. If a lathe is available, the shaft may be turned down in the conventional manner, however the necessary work can be



Reproduction of Columbia's new Microgroove records requires a new pickup and a $33\frac{1}{3}$ r.p.m. turntable.


done satisfactorily with a small, flat file as the only tool.

Remove the motor from the underside of the baseplate, leaving the electric connections intact. Remove the brass pulley from the shaft, rest the motor on its side on a firm support, and start it running. By gentle application of the file, gradually reduce the shaft diameter for a length of about % inch. Most of the cutting is done under the influence of the shaft rotation. Care should be taken to keep the cut flat and parallel to the shaft axis. A micrometer is helpful at this stage, but an acceptable job can be done by eye. When the diameter has reached about 0.2 (13/64) inch, proceed cautiously to avoid making the shaft too small. Final cutting should be done only after a test run.

Before the motor is remounted, a minor operation must be performed on the main baseplate. The idler wheel is held in contact with the motor pulley and turntable rim by a spring and universal pivot assembly. In the original condition, the idler wheel will not move a sufficient distance to make contact with the re-

duced-size motor pulley. To correct this, remove the idler from its shaft, which will expose the hole in the baseplate that acts as a stop for a lug on the idler assembly. With a small file enlarge the hole in the baseplate so that the stop lug will travel about 1/8 inch farther than it would normally. Fig. 2 is a closeup view of the drive mechanism showing the essential parts at this stage. The spring which holds the idler wheel against the turntable and motor shaft has been temporarily disconnected. Replace the parts and then check the turntable rotation rate by counting revolutions, or with the aid of one of the cardboard stroboscope discs obtainable from radio supply stores. The rate probably will be a little faster than 331/3 r.p.m. Demount the motor, remove a small amount of metal from the shaft, and then recheck the speed. From the difference in speed of the two checks, it should be possible to come very close to the required speed on the third try. Finally, polish the shaft with fine emery paper or cloth. At this point remove the top bearing (Continued on page 112)

November, 1948



A simple method for adding modulation to many c.w. rigs thus providing high power phone at low cost.

ERE is a type of high level modulation that compares favorably with plate modulation, without any of the expensive audio equipment required for the latter. A single 6V6 will fully modulate a 250-watt carrier; a pair will modulate a 500 watt carrier, or a pair of 6L6's will fully modulate a kilowatt.

The author does not know why this has not been put to practical use long ago since he first used it on phonograph oscillators for wireless record players as far back as 1929. At this time the screen of a 24 type tube was modulated by a phonograph pick-up, the 24 tube being used as an oscillator, and the output of this high impedance pickup being coupled directly to the screen grid of the 24 tube. Later a type 27 tube was added so a tone filter circuit could be incorporated in the output of the phonograph pickup without sacrificing the audio gain necessary to modulate the 24 tube screen. An old "plate to magnetic speaker" transformer was used to match the 27 tube to the screen of the 24 tube.

Later we tried screen modulating a pair of 46's and also 59's with fair results. These were the most powerful pentodes available to amateurs for several years. For the time being screen modulation was discarded, since we had to turn to triodes in order to increase our power, and after trying both grid and cathode modulation, and finding their efficiency low and the former very critical to operate as well, we had to turn to plate modulation.

To those who may think that cathode modulation is fairly new, we wish to state that in 1928 we built several record players of the wireless variety and modulated a type 27 tube oscillator by inserting the phono pickup leads directly between the cathode and ground, bypassing the cathode only for radio frequencies.

The recent war has brought out several new type pentodes and tetrodes, many of which have been placed upon the surplus market at ridiculously low prices.

Having several 807's and 813's lying around the shack with some other accumulated junk, we pondered the idea of screen modulation. Finally, unable to stand the suspense any longer, we drew up a rough diagram, gathered up an assortment of junked parts, including an 813 tube, a 1250 volt power supply, formerly used on a diathermy machine which had been discarded, a 250 volt receiver transformer for the modulation and r.f. driver section, a discarded chassis base 10"x16"x3" and the necessary resistors, condensers, sockets, etc. and started in on the old discarded idea with surprising results. By careful placement of parts we were able to place all components on the one chassis base, including the final power supply, forming a complete 250 watt, 100 per-cent modulated rig that could be slipped into an empty SX-25 receiver cabinet.

We have made many contacts on 10 and 11 meters and all quality reports were excellent. Ninety per-cent of the

hams worked wanted to know the particulars of the circuit, indicating popular interest in the low construction cost and quality obtained using this means of modulation.

The first attempt was doubling in the 813 and the speech quality was poor. It was thought that we had the answer as to why screen modulation was not used, but after having put in several hours constructing the rig, we were loath to give up the idea without experimenting with it a little further. Recalling past experiences, we remembered a mobile 807 rig we had tried to modulate. It had used a single r.f. tube ahead of the 807 and the frequency tripled in the 807. Not nearly 100 per-cent modulation could be reached and the edges were very rough. We tried doubling with better results, and finally obtained excellent quality by running the 10 meter frequency straight through the 807 stage. However, this necessitated a lot of shielding etc. to get rid of self oscil-

Following up this lead, we tried driving the 813 straight through on 10 meters with much improvement in quality. However, the sidebands were still rough when a high percentage of modulation was used, giving a result similar to one obtained when a plate modulated triode final was not properly neutralized.

This 813 amplifier would not "take off" by itself, but after giving it a bit of thought and after re-reading an article in February "QST" by Richard

M. Smith, entitled "A Stabilized 813 Amplifier," we decided to neutralize the 813 and see what happened—and presto—the quality was excellent.

Modulation matching between the audio power and screen seems to be no more critical than plate modulation, and the same type modulation transformers may be used for either system. In other words, if you are now modulating a low power rig using plate modulation you can add a pentode or tetrode final and modulate it with your present modulation equipment, without buying a lot of expensive modulation equipment, simply by removing the secondary of your modulation transformer from the present plate circuit, and inserting it into the screen circuit of your new final amplifier. To get the best results, simply load up the tube as you would for plate modulation.

The grid excitation, similar to plate modulation, must be adequate, and there is no backing off of excitation to reduce plate output as is common to grid or suppressor modulation; rather, the near maximum grid drive required for maximum plate output is to be desired for best quality of speech. Therefore, for proper operating conditions for any type tube, merely look up the tube characteristics for the particular tube you wish to use, for class C, plate modulated service, and apply them to your screen modulated amplifier.

A word about how this amplitude modulation works will not be amiss here. Upon analyzing plate modulation, we find we actually get an increase in r.f. output on our antenna when a signal is fed into the speech amplifier. This is caused by the added voltage supplied from the audio amplifier, added to the standing plate voltage on the final amplifier. Since we do not have sufficient audio voltage available for plate modulation, we must approach it from another angle —put a milliammeter in the plate circuit of a screen grid tube, and set the screen and plate at their rated voltage. Then increase the screen voltage slightly-watch the reading of the milliammeter show an increase in the plate current, then decrease the screen voltage, and watch the plate current decrease. In other words, we now have a perfect means of controlling the plate output of the tube. It is only necessary to vary this screen voltage at audio frequencies in order to produce amplitude modulation.

Since we are increasing the screen voltage on one-half of the audio cycle, it would seem that the rating of the tube would be exceeded, but such is not the case, since one-half of the cycle increases the screen voltage peak, while the other half of the cycle decreases the screen voltage peak by the same amount. This change in screen voltage is followed perfectly by the plate and 100 per-cent modulation can readily be realized. The usual increase on the antenna current meter can be observed, as well as an increase in the

C6 1500 V C₁, C₅—35 μμfd. var. cond.
C₁₀—.0001 μfd. cond.
C₁₁—.0005 μfd. cond.
C₁₁—Neutralizing cond.
C₁₅, C₁—.001 μfd. cond.
C₁₅, C₁—.001 μfd. cond.
C₁₅, C₁—.001 μfd. cond.
C₁₆—.02 μfd. cond.
C₂₁—.05 μfd. cond.
C₂₁—.05 μfd. cond.
C₂₂, C₂₅, C₂₇—25 μfd., 25 ν. elec. cond.
C₂₅, C₂₅, C₂₇—25 μfd. cond.
C₂₆, C₃₀—.1 μfd. cond.
C₂₇, C₃₀—.01 μfd. cond.
M₁—0.25 ma. d.c. meter
M₂—0.2500 ma. d.c. meter
L₁—14 1. #16 closewound on 4-prong tube base 1 ½π diam.
L₂—9 1. #16 closewound on 4-prong tube base 1½π diam.
L₃—4 1. #16 spacewind length of base on 4-prong tube base 1½π diam.
L₄—6 1. 3π diam. ½π copper tubing or heavy wire. 5π long. 1π gap for link.
X—40 m. crystal
T—10 w. mod. transformer (about 1:1 ratio—not critical) R₁, R₂, R₁₂, R₂₀—25,000 ohm, 1 w. res. R₂—300 ohm, 1 w. res. R₁—200 ohm, 10 w. res. R₅—10,000 ohm, 10 w. res. R₇—20,000 ohm, 10 w. res. R₇—20,000 ohm, 10 w. res. R₇—20,000 ohm, 1 w. res. R₇—20,000 ohm, 1 w. res. R₇—250,000 ohm, 1 w. res. R₁₀—1 megohm, 1 w. res. R₁₁—5 megohm, 1 w. res. R₁₁—5 megohm, 1 w. res. R₁₂—5 megohm, 1 w. res. R₁₃—500,000 ohm pot. R₁₆—2000 ohm, 10 w. res. R₁₈—400 ohm, 10 w. res. R₁₉—75,000 ohm, 10 w. res. C₁—2-leaf padder cond. C₂, C₃, C₅, C₆, C₇, C₉, C₁₂, C₁₃—.002 µfd. mica cond.

Fig. 1. Method for applying screen grid modulation to conventional c.w. rig.


not critical)

plate current milliammeter reading.

For those who wish to experiment further with this idea, the experimen-

tal diagram of the completed 813 transmitter as used by W5DAD in (Continued on page 86)

Front view of 813-screen grid modulator. The two meters are the 0-25 ma. 813 grid meter and the 0-500 ma. 813 plate meter. Miniature neon bulbs which fit the 6-volt pilot light jewel assembly are used as resonance indicators on other stages. Unmounted types are used and leads are soldered to hot side of condenser or tube plate lead. These should be mounted close with short leads.



November, 1948



Part 1. The converter—an easily built unit that covers both 10 and 11 meter bands. Its output connects directly to any conventional broadcast-type auto receiver. A companion transmitter unit will be covered next month.

ROBABLY nine out of ten hams have to budget their pennies in these days of high living costs, so when they come to the envelope marked "Radio Parts" they are likely to be scraping the bottom of the barrel.

This writer, after being confined to a closed room with some of his fellow hobbyists, contracted a bad case of "mobilitis." The biggest problem to be solved was how to acquire a mobile rig and have beans on the table at the same time. After digging out the slide rule and some radio catalogues, the writer calculated that the cost of manufactured equipment would make a dent in \$150 that would leave just about enough to get a battery charge. Hence the decision to construct the station at home. Anyway it's more fun to build your own gear.

Naturally you can't work anyone unless you can hear him, so the first project was to build a converter to work into the car radio. It is assumed that most hams who own cars have standard broadcast radios therein. A number of circuits were considered, along with the available space in the

car, and other factors. The one-tube converter circuit of Fig. 1 got the nod. The circuit was developed around a 6BE6 miniature pentagrid converter tube, which has characteristics similar to those of the 6SA7. Of course the small size of the tube was the determining factor in using the 6BE6. A look at the circuit will show that it is straightforward in design. The converter tunes from the low end of the 11 meter band to the high end of 10, or about 27 to 30 mc. In this particular instance the oscillator was set to tune on the low frequency side of the mixer. The output frequency was fixed at 1600 kc. so that it might be fed into a standard broadcast receiver. Plate and filament voltages are supplied by the car radio. It was deemed advisable to use a voltage regulator to stabilize the screen voltage. For this job the miniature OB2 was chosen. The 6-volt supply in an automobile varies somewhat, depending on the output of the generator. Therefore the voltage regulator was incorporated to minimize resultant plate voltage changes. Total plate current drain in the converter, including OB2

current, is about 17 ma. The filament operates at 0.3 amp. It will be noted that transmitter controls are also incorporated into the receiver, which is built into a standard 4 x 5 x 6-inch utility box. The jack at the left is a standard PL68 jack into which is plugged a T17B carbon microphone or any other carbon mike having a builtin push-to-talk switch. The pilot light at the center of the receiver cabinet indicates when 6 volts is applied to the transmitter dynamotor. The rotary switch at the right performs two functions. When thrown to the right, 6 volts for converter and transmitter filaments and relay coil are applied; at the same time the antenna is connected to the converter input circuit, and the lead to the broadcast antenna is switched to the converter output transformer. Throwing the switch to the left removes all filament and relay voltages and bypasses the antenna directly to the broadcast receiver for standard broadcast recep-Of course the push-to-talk switch on the microphone must be depressed in order to actuate the transmitter relay. All connections from the receiver to the transmitter are made to a terminal strip on the rear of the converter cabinet, while filament and plate voltage leads and antenna leads to the broadcast receiver are of single-conductor shielded wire.

It will be noted that the converter mixer and oscillator coils are wound

on slug-tuned forms. This feature makes it a simple process to adjust the coils to their proper inductance. Tuned circuits are wired with 16-gauge solid wire, which gives better oscillator stability against mechanical vibration than stranded wire. The balance of the wiring incorporates stranded wire. Due to the vibration to which the equipment will be subjected, all parts are mounted rigidly. Low impedance antenna leads are shielded, as are all leads entering the cabinet, the latter precaution being taken to prevent noise pickup. In calculating the value of the screen resistor, R2, the plate supply voltage from the broadcast set must be known. For example let us The consider the case in question. supply voltage was measured at about 178 volts with the car running and the generator supplying about 20 amperes. The voltage drop within the OB2 over a wide current range is 108 volts. Thus a drop of 70 volts was required across R2, with normal 6BE6 screen current of 7 ma., and OB2 current set at 10 ma. for stable operation. Applying Ohm's law results in a resistance value of about 4000 ohms. If the supply voltage should be higher than this, then a higher value of screen resistor should be used. Although the OB2 will handle 30 ma., an operating current of about 10 ma. is sufficient for stable operation, and, of course places less drain on the broadcast receiver power supply.

The most critical adjustments necessary are the settings of the slugs in the r.f. and oscillator coils and also the padding condensers, C_2 and C_5 . The coils should be wound exactly as specified in the parts list for best performance, as considerable time was spent on the original unit adjusting the coils for optimum antenna coupling and oscillator feedback. Prior to construction, calculations were made to deter-

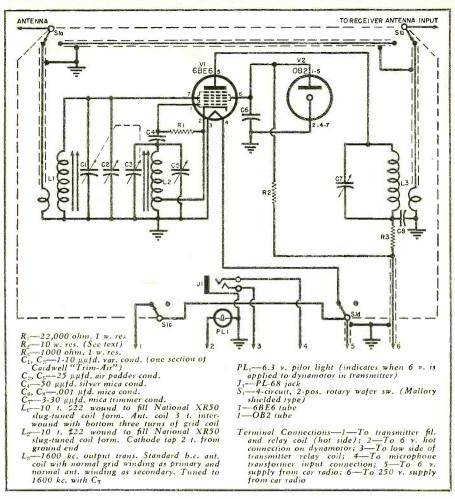



Fig. 1. Complete schematic diagram of converter unit. The switching arrangement shown is based upon its use with the companion transmitter covered next month.


mine relative values of L and C required to insure tracking of the two tuned circuits. Figures indicated the oscillator padder should be set at 12 $\mu\mu$ fd., or about ½ total capacity (if a

 $25 \mu\mu$ fd. padder is used, as indicated), while mixer padder C_2 should be set at about 10 $\mu\mu$ fd. After setting the padders as close as possible to these (Continued on page 148)

Under chassis view of the converter unit used with auto radio.



Top chassis view of the same unit with protective cover removed.



November, 1948



Experimenters, servicemen, and hams can build this simple unit from available junk box parts.

ANY attempts have been made to obtain a variable output from a simple rectifier power supply. Old timers will recall the "B" eliminator which featured one or two variable output potentiometers.

Another old stunt1 used a rheostat in series with the input condenser of a filter in order to obtain a variation in output voltage between the extremes of the voltages obtained with condenser input as a maximum and with choke input as a minimum.

Other methods for obtaining this variable output were described in the author's article "Power Supply Output Voltage Control" (Radio & Television News, October, 1948). Complex and expensive power supplies with variable output are available but lack the desired simplicity of construction.

The previous control unit2 functioned as an electronic rheostat which could be added to any standard power supply. It involved the use of a control tube plus a rectifier tube, within the standard power supply. The controlled rectifier to be described in this article contains only one tube, and, as the name implies, is both a rectifier and a control tube. See Fig. 1A.

The new circuit will be recognized as the control tube previously described except that it is now supplied with a.c. instead of d.c. The principle of operation has already been covvered.2 An inspection of the basic circuit will suggest an obvious improvement, namely, the use of a full-wave rectifier. See Fig. 1B.

The requirements of this circuit call for the use of a heavy twin-triode or the use of two tubes in a full-wave arrangement. Based on previous experience, the following tubes were tried; a 6AS7G, an 829, a pair of 1625's (12 volt 807's), and a pair of 6L6's.

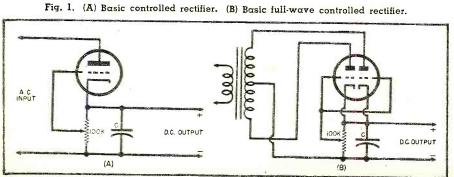
The 6AS7G with its low plate resistance of 280 ohms at 125 ma. plate current per triode section, introduces a tube drop of approximately 35 volts at zero bias. Standard rectifier tubes such as the 5U4G, 5Z3, 5Y3, etc. run approximately 58 to 60 volts tube drop per section at the rated current per plate.

The different tube types were tested in a conventional rectifier/filter circuit which employed a standard radiotype power transformer. The tabulation of Fig. 2 shows the results obtained using the 6AS7G, a pair of 1625's, and a pair of 6L6's.

From the tabulated data of Fig. 2, it can be seen that the 6AS7G is advantageous in applications where low tube drop is important and where control range is a secondary consideration. Other tubes, the 829, 807, 1625, 6L6, etc., are better from the standpoint of greater control range but they have a higher internal resistance. At medium load currents, at 100 ma. or so, they are quite satisfactory. At higher currents the 1625's appear to have lower tube drop than 6L6's. The 829, not shown in the tabulation, generally runs quite a bit better than the

Several power supplies using the various tube types have been constructed and placed in operation. One of the units, shown in the photograph and diagramed in Fig. 3, uses the 6AS7G as the controlled rectifier. A standard radio-type power transformer and filter circuit is used. The simple grid control is the output potentiometer scheme described previously.2


The parts list of Fig. 3 includes the components used to construct the unit shown in the photograph. The individual constructor may have on hand power supply components which differ



(Continued on page 106)

¹ "Hints and Kinks," QST, June, 1939, page 51, ² Peschel, S.S.; "Power Supply Output Voltage ntrol," RADIO & TELEVISION NEWS, Octo-

CUSTOM-BUILT TELESETS
Provide New Video Market



One type of custom-built installation which has found wide acceptance with televiewers.

Built-in television receivers provide business executives with up-to-date news coverage and radio servicemen with a new source of income.

NEW and virtually untapped market for television receivers is awaiting the alert merchandiser. What tavern television did for the then-infant video industry, the custom-built office installation may repeat in the form of increased sales.

Office television offers almost infinite possibilities. The busy executive can "telelook" or take a peek at the world without leaving his desk or comfortable swivel chair. He can open his drawer, flip a switch, turn a knob, and he has the baseball game, news events, the political campaign—all within the confines of his office.

One such installation, in the office of Dr. Allen B. DuMont, pioneer television worker and manufacturer, is shown on this month's cover.

There is nothing particularly unusual about office television except that most executives haven't begun to think of television in terms of the business office. Years ago they would send the office boy out to buy the afternoon newspapers in order to get the latest news, stock reports, business information—and perhaps a sneak look at the sports pages. Later the office radio set came into use, providing cover-

age of news events and important happenings.

Now, late in 1948, the executive can have the world at his doorstep with a television receiver in his office. It can be a standard table model video set or a console receiver but of course the refinement is the standard custom model which mounts in the office wall and out of the way.

The *DuMont* standard custom teleset comprises a large angle-iron framework supporting the various chassis and loudspeaker which is placed behind the office wall. The 20 inch picture tube is framed on the wall. The tuner and controls, however, are located remote from the receiver but at the fingertips of the operator for maximum convenience and comfort. In Dr. DuMont's office installation, the compact control unit is placed in a desk drawer.

The Inputuner, standard in all *Du-Mont* telesets, provides for continuous tuning throughout the entire TV and FM bands, or from 44 to 216 mc. in one continuous rotation of a single knob with illuminated dial. The compact control unit also includes a tuning meter for accurately tuning in the


chosen channel. Volume and video contrast controls, the "on-off" switch, and a switch for cutting in the control either at the remote control unit or at the receiver proper are included.

In order to obtain an intense image that can be readily viewed in the sunlit office, the usual cathode-ray tube potential of 15,000 volts has been stepped up to 23,000 volts. The control unit transmits the composite video-audio signal to the receiver proper, via a suitable cable, along with the essential control functions. Other controls are at the receiver proper. Since the control functions are handled at the viewing distance from the television screen, quicker and better adjustments are possible with this remote type of operation.

Custom installation work is not too complex as such units are shipped from the factory ready to install, with all chassis, controls, and screens ready to be built into the wall, furniture, or other cabinet.

Servicemen and dealers might investigate the possibility of increasing their incomes by offering such custom service to their clientele. This type of service can prove to be both pleasant and profitable, and an enthusiastic customer for office television can become a real asset to you in the form of increased business. An executive office "showroom" for your work can result in a nice boost in your income.

-30-



How to Use SWEEP GENERATORS With TV RECEIVERS

A discussion of the techniques to be employed in using sweep generators in the servicing of video receivers. Analysis of results is also discussed.

NE of the most important aspects of television service work is the visual alignment of the i.f. and r.f. circuits in television receivers. The equipment required for this job consists of a sweep signal generator to produce the signal and an oscilloscope to indicate visually the response pattern of the circuit through which the signal has just passed. By studying the shape of this final curve we can determine whether the circuit under test is properly aligned.

To use both instruments to their fullest extent, the serviceman must be able to properly attach the signal generator to the receiver under test and he must be able to interpret the patterns that appear on the scope screen. The patterns, in turn, will depend upon the circuit under test and the type of signal generated in the sweep oscillator. The latter half of the preceding statement is most important and yet it is not adequately understood by many servicemen. It is common belief among many servicemen that the response curve for any one particular circuit—as viewed on a scope screen-will be always the same no matter what type of sweep generator provides the signal input. This need not be true unless the sweep generator and the indicating oscilloscope are

properly used. Various sweep generators can produce different patterns on the screen even though applied to the same network. However, if correctly employed, each type of sweep generator output will produce the same response pattern when applied to the same circuit. The problem, then, is to understand how the frequency output of each type of sweep generator varies, what effect this has on the circuit under test, and what must be done to obtain the correct response pattern on the screen.

The number of commercial sweep signal generators designed specifically for television use is limited. Those that are available employ either a sinusoidal frequency variation or a saw-tooth frequency variation.

Sinusoidal Frequency Variation

A signal generator in which the output frequency varies in a sinusoidal manner is the U.S.T. unit shown in Fig. 1. To understand this frequency variation, consider the sine wave shown in Fig. 2. At the start of the sine wave, point A, the oscillator stage in the sweep generator unit is producing a certain frequency signal. Let us say this is 23 mc. Then, at time A, the signal frequency output of the generator is 23 mc. However, this is

true only momentarily. At the next instant, the modulating or driving voltage within the sweep generator is swinging the frequency of the generator toward 25 mc. and, at time B, the generator output has reached 25 mc. During the next interval of time, the internal driving voltage within the generator causes the output frequency to drop down to 23 mc. This is the output frequency at time C.

Following the path of the sine curve of Fig. 2, the generator output frequency continues to decrease to 21 mc., stopping here and gradually returning to 23 mc. One complete cycle has now been completed and similar frequency variations will be repeated for as long as the equipment is in use. The front dial of the instrument would be set to a frequency of 23 mc. (the mean frequency) and the "frequency sweep" dial would indicate 4 mc. Thus, the over-all sweep would be (23 mc.-2 mc.) or 21 mc. to (23 mc.+2 mc.) or 25 mc. The difference between the highest and lowest frequencies of the sweep is 4 mc.

Now, let us apply this frequency-modulated signal (for that is what it is) to the tuned circuit shown in Fig. 3A. An oscilloscope will receive the output voltage appearing across this circuit and, if properly connected, should produce on its screen the pattern shown in Fig. 3B.

The internal deflection voltage of the scope is a saw-tooth voltage, as shown in Fig. 4. This is the voltage which is ordinarily used to swing the beam across the screen. The beam, under the influence of this saw-tooth voltage, starts at the left-hand side of

the screen and progresses at an even, steady rate toward the right. This corresponds to the rise in deflection voltage from A to B. When the deflection voltage attains the voltage value of point B, the beam will be at the far right-hand side of the screen. From B to C the voltage drops sharply and the electron beam swings back rapidly to the left-hand side of the screen. Each saw-tooth cycle is repeated in like manner.

Now, it is possible to connect a sweep generator, whose output frequency varies sinusoidally, to a circuit and to observe the response of this circuit on a scope screen where the beam is deflected by a saw-tooth voltage. However, this results in a distorted pattern (as we shall see later) and it is best to use a sine wave deflection voltage for the electron beam. Therefore, turn off the horizontal sweep deflection voltage developed in the oscilloscope (by turning the frequency knob to the "off" position) and substitute a sine wave voltage obtained from the front panel of the sweep signal generator. Outlet terminals, provided on the front panel of the sweep generator, make available a portion of the same 60 cycle voltage driving the generator. This voltage is appliedthrough a coaxial cable or a pair of twisted leads—to the horizontal input terminals of the oscilloscope. The deflection of the electron beam will now follow a sinusoidal motion, which differs markedly from its motion under the influence of a saw-tooth wave. Its action is as follows. (Assume the sine wave voltage of Fig. 5 is applied to the horizontal deflection plates of the scope cathode-ray tube.)

At time A, the deflection voltage is zero and the electron beam passes unmolested through the deflection plates and strikes the center of the scope screen. From A to B, the sine wave voltage is increasing, forcing the beam to move to the right side of the screen. At time B, the beam is as far to the right as it will travel and stops momentarily. As the voltage decreases from B to C, the beam starts moving back toward the center of the screen, at first slowly and then picking up speed until, by the time the deflection voltage has reached point C, the beam is at the center of the screen and moving quite rapidly to the left.

From C to D, the leftward travel continues although the beam slows down as the far left-hand side of the screen is approached. When the deflection voltage reaches the value of point D, the beam is as far to the left as it will go and it stops momentarily. Then under the pressure of an increasingly positive voltage (from time D to E), the beam begins to travel toward the center, picking up speed until, at the center, it is traveling at its maximum rate of speed toward the right. This completes one cycle; successive cycles will produce identical motion.

Note carefully the difference in beam motion when the deflection volt-

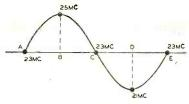


Fig. 2. The manner in which the signal output of U.S. Television's generator (shown in Fig. 1) varies.

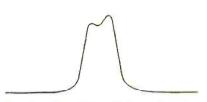
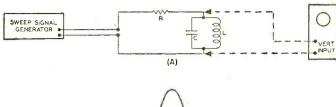


Fig. 8. The result of the action described in Fig. 9 as this result appears on the screen of the oscilloscope.



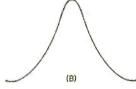


Fig. 3. (A) The application of a frequency-modulated signal to a tuned circuit. (B) Response of circuit as it appears on oscilloscope screen.



Fig. 4. Saw-tooth deflection voltage generated internally at the scope.

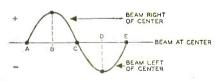


Fig. 5. Motion of electron beam under influence of sinusoidal deflection voltage.

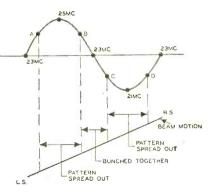


Fig. 9. A sinusoidal frequency variation coupled with a linear saw-tooth beam motion will produce a pattern that is bunched together in the middle region and spread out at both ends.

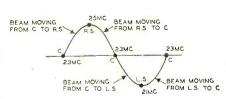


Fig. 6. A composite diagram indicating how the beam and the sweep generator output signal vary in step, sinusoidally.




Fig. 11. A linear variation in output frequency from a television sweep generator, i.e., the Kay Electric "Mega-Sweep" shown in Fig. 12.



Fig. 7. When the sweep frequency of the generator and the electron beam in the scope both vary in the same manner, the frequency spacing of the response pattern will always be linear, as shown.



Fig. 12. A sweep signal generator using a single saw-tooth sweeping voltage. This unit is the Kay Electric Company's "Mega-Sweep."

age is changed from a saw-tooth to a sine wave. With saw-tooth deflection, the electron beam travels from left to right at a steady rate of speed. At the far right-hand side of the screen, the beam retraces rapidly to the left. Generally this motion is so rapid that the retrace line is not visible. With sine-wave deflection, the beam is always visible. There is no rapid retrace such as we find with saw-tooth deflection. The speed of the beam varies from point to point in its path. At the far ends of the path the speed is at its lowest value; at the center of its path the beam travels fastest. The reader will recognize this motion as similar to that of a pendulum swinging back and forth

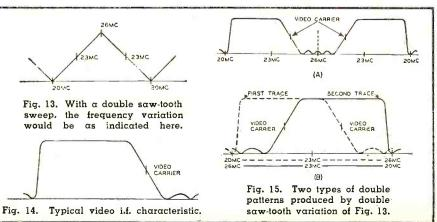
It is now possible to combine the motion of the electron beam across the scope screen with the signal frequency variation of the sweep generator. The composite diagram is shown in Fig. 6. The numbers at each point represent the frequency of the signal applied to the circuit under test; the letters indicate the position of the beam on the screen. To save space, the following abbreviations have been used: C = center of screen; R.S. = right side of screen; L.S. = left side of screen.

When the same type of driving voltage is employed in the sweep generator and in the scope, the frequency

spacing of any pattern appearing on the screen will be linear, i.e., spaced at equal intervals. See Fig. 7. (It is understood, of course, that these frequency figures do not actually appear on the scope screen.) The reason these frequencies are all evenly spaced arises from the use of the same driving voltage both in the signal generator and in the cathode-ray oscilloscope. Thus, when the frequency is changing slowly at the signal generator output, the beam is moving slowly across the screen. On the other hand, when the frequency is changing rapidly along the slopes of the sine wave driving voltage, the beam is moving rapidly across the screen. In this manner, a 1 mc. frequency change when the signal is shifting slowly will occupy as much space on the scope screen as a 1 mc. change when the signal frequency is changing rapidly. This will always be true when the beam and the sweep generator are controlled from the same source. It will not be true if the voltage driving the beam is of one type and the voltage modulating the sweep generator is of another. Remember this, for it is most important in all servicing and alignment work. A simple illustration will readily demonstrate what would happen to the response curve if the sweep generator has a sinusoidal frequency variation and the oscilloscope employs its internal saw-tooth deflection voltage. To simplify the discussion, we will assume that one cycle of the 60-cycle voltage occurs in the time of one sawtooth wave. Consequently, the beam will travel across the screen at a steady pace whereas the frequency output from the generator will sometimes change rapidly and sometimes slowly. Thus, at times we would expect the response curve to be bunched together while at other times it will be spread out. This is revealed graphically in Fig. 9. From point B to point C of the sine curve there is a faster frequency change than from A to B or C to D. Hence, during the period from B to C, more of the response curve will be traced out because the signal frequency is changing most rapidly. During the intervals, A to B and C to D, the frequency is changing slowly and that portion of the response eurve that is traced out will be spread out on the screen. Visually we would see the curve shown in Fig. 8.

Nearly all sweep generators that employ a sinusoidal frequency variation contain a control on their front panel marked "Phase Control." purpose of this control is to permit adjustment of the 60-cycle driving voltage until one pattern appears on the screen. Many times, a double pattern, such as shown in Fig. 10, is obtained; however, by adjusting the "Phase Control," the two curves can be made to blend into one. Double patterns are due to the fact that although the driving voltages for the beam deflection and the sweep generator are taken from the same source, it does not necessarily follow that these voltages are still in phase with each other by the time they actually reach the beam deflection plates in the scope or the modulator tube in the sweep generator. Through the action of the phase control, it is possible to bring these two voltages into phase with each other at their point of application.

Television sweep oscillators may also use a saw-tooth driving voltage, similar to the voltage shown in Fig. 11. Note that it is precisely the manner in which the electron beam moves when the internal deflection voltage of the oscilloscope is employed. The output frequency of this generator changes linearly, as shown in Fig. 11, from the lowest to the highest frequency. When the 25 mc. frequency is reached, the signal is suddenly returned to 21 mc. again to start the_ slow, linear rise again. One such generator, the "Mega-Sweep" shown in Fig. 12, has an output frequency range from 50 kc. to 500 mc. on fundamentals. A maximum frequency sweep of 40 mc. is available, although this can be reduced to 30 kc. A portion of the saw-tooth voltage used to sweep the frequency can be obtained from the terminals on the front panel of the generator and used to synchronize the horizontal deflection system in the oscilloscope. Or we can use the sweep (Continued on page 180)



48



Encreasing your shop income is a matter of careful planning and the strategic handling of customers.

THE rapid strides which have been made in the past few years - in u.h.f. communications, FM, television, and other phases of radio and electronics have been and will continue to be phenomenal. As a result, higher and more exacting standards have been placed on servicing technique and on selling technique. To meet these requirements the serviceman must adopt both immediate and long-range plans which will result not only in keeping his shop and test bench up-to-date, but will also encompass a continued broadening of his technical education, improvements in servicing methods, and the acquiring of a more advanced sales technique!

Since the radio service field is daily becoming more complex and more competitive than ever, it may well be that "survival of the fittest" will depend to a large degree on the serviceman's ability to sell. This means he must be able to sell more than a repair job—he must be able to sell convincingly his service and business methods—the major and minor points which make his service superior to that of his competitors. Above all, he must be able to sell himself!

The prime requisite for success in any business is a large number of satisfied customers. Perhaps the most effective formula in the entire service field (and certainly the most welcome) insofar as the serviceman himself is concerned, may be summed up as: R_{er}/B_a : C_s/S , where R_{er} = cash register receipts, B_a = bank account, C_s = satisfied customers, and S = the

shop. Stated another way, it may be said that "the level of income is directly proportional to the number of active (satisfied) customers."

Before we analyze our service technique and business methods, it might be well to study some of the more basic points which are necessary not only in creating a satisfied feeling on the part of the customer at the way in which service on his set was performed, but in causing him to recommend your service to others. Years ago, Dale Carnegie wrote a highly successful book "How to Win Friends and Influence People." Perhaps you have read it. Suppose we borrow a bit from Mr. Carnegie and write our own set of rules. These, quite appropriately, could be listed under the heading of "How to Win Customers Who Influence People." Word-of-mouth advertising is one of the most effective methods of increasing your popularity and business income; take advantage of it. Do your utmost to see that your customers have good reason to use it. One satisfied customer may have direct influence on scores of new customers or prospects.

Now, let's find out what makes a customer satisfied. The number one reason, of course, is because you did a good job on his radio! But—that isn't all! Chances are, you know a half dozen servicemen who could have done the job equally well—in many cases, so does the customer! To make that customer remember you the next time his receiver needs attention, you must do a good job of selling yourself! Many times that part may be done

subconsciously, as far as you are concerned, but for lasting customer impression and repeat business it must be accomplished *just the same*. If you can influence the customer subconsciously, well and good, but most of us have to expend a good deal of *conscious* effort in order to turn the trick.

Here are some of the points a customer likes to remember: (1) a pleasing personality, (2) a neat, attractive shop, (3) honesty, (4) dependability, (5) straightforwardness, (6) politeness, (7) efficiency, (8) fair service charges, and (9) an atmosphere which makes him "feel at home." Note that a "pleasing personality" is listed as first in importance. This, along with a neat, clean shop, is the first thing the customer notices. Most of us have a tendency to make snap judgments; the customer is no exception. If your manner is disinterested, cool, or impersonal, the customer may go elsewhere next time. You may be worried or pre-occupied with a problem or wondering where next week's rent is coming from, but the customer doesn't know this. He instantly receives the impression that you'd just as soon not bother with him. Develop the habit of listening to his "troubles," no matter how unimportant or inconsequential they may seem. Display a personal interest in his problems. It isn't necessary to develop the bubbling enthusiasm of a Clark Gable or Van Johnson—just be yourself. This point brings up another of Mr. Carnegie's suggestions-let the customer do most of the talking. Intelligent listening not only reveals important personal traits of the customer which can be used to good advantage but also impresses him further.

In like manner, the first impression a prospective customer receives on en(Continued on page 114)



BV

OLIVER READ

Editor, RADIO & TELEVISION NEWS

'N OUR article last month we discussed many types of tone controls (equalizers) employing resistance and capacitance. Greater flexibility is had with the "resonant" type of equalizer, as it has been found from actual listener tests (see Fig. 1) that to obtain a balance between the low and high frequency response is highly desirable. For best performance, the product of the low frequency and high frequency limits of the equipment should equal approximately 500,000.

It has been established that where an audio system in a receiver was good to only 200 cycles at the low frequency and a tone control was necessary and when it limited the high frequency end to 2500 cycles the best balance of response was obtained. In the reproduction of phonograph records a similar condition exists, especially those records having a sharp drop-off at the low end. Accordingly, to obtain balance the high end frequencies are often removed unnecessarily. While the sound becomes balanced to the ear the fidelity is, unfortunately, greatly decreased. Low notes which were not reproduced originally are still not reproduced, and the high notes are missed as well. The obvious answer then is to bring back the low notes through the use of an equalizer, thus increasing the over-all fidelity rather than reducing it.

Virtually all recording systems, whether discs, sound on film, sound on wire, embossed film, etc., require playback equalization as well as equalization when the recording is being made. The necessity for equalization is apparent.

Most microphones, pickups and loudspeakers can be effectively equalized. Low frequency droop used for dialogue equalization will greatly improve the intelligibility of speech. It will also permit higher power levels from speakers used in p.a. equipment. A portion of the power normally going



Part 21. Continuing the discussion of various means of audio frequency correction for specific applications.

to the speakers and not required for intelligibility is removed.

Mid-frequency equalization (low end and high end droop) is frequently used by radio amateurs to effect a maximum signal level in the frequencies most necessary for intelligibility. Various acoustic conditions will frequently lend themselves to equalization. For example, the absorption of high frequencies may easily be 15 db. depending upon the drapes in the room, the number of people, as well as the presence of any other sound absorbing material. Another point of equalizer use comes from the realization that at low sound levels the ear is less responsive to low frequencies. This type of equalization is commonly called "bass boost."

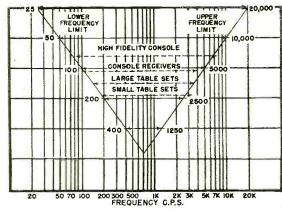
In order to obtain smooth and positive control and not introduce hum into the audio circuits it is advisable to employ commercially made equalizers such as the CGE-1 developed by U.T.C. engineers. Reference to the curves will show how well such units are suited to many applications. The electrical components are stable, free from hum pickup, and dependable in operation.

This type of equalizer is readily adapted for use with commonly used audio amplifier equipment. As mentioned, the frequency correction curve

with the RC type of tone control is a gradual slope and does not accomplish what is required in the boost condition. For example, if the circuit to be equalized is down 15 db. at 5000 cycles, an equalizer which brings back this 15 db. but also boosts 6 db. at 1000 cycles is not desirable. Accordingly, the CGE-1 unit employs resonant circuits for both the low and high frequency boost. As will be noted from the curves with 15 db. boost at 8000 cycles the response curve is flat at 2000 cycles. A similar condition exists at the low end. Two controls are required, one either boosts (accentuates) or drops (attenuates) the low frequencies and the other either boosts or drops the high frequencies. This type of equalizer is of high impedance and is designed for insertion into an audio amplifier between a triode plate and subsequent grid, or from a high impedance source (5000 to 30,000 ohms) other than a crystal microphone, to a subsequent grid loaded with 10,000 ohms.

Some insertion loss is effected by this equalizer, particularly at the maximum setting. If the amplifier system does not have excessive gain an additional audio stage may be required. As the filament and plate drain of the added tube is small, it

(Continued on page 157)



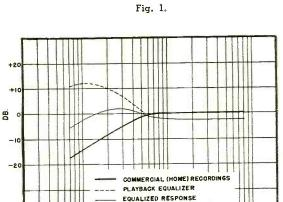


Fig. 3.

50 70 100

200 300 500 IK 2K 3K 5K 7K IOK 20K FREQUENCY C.P.S.

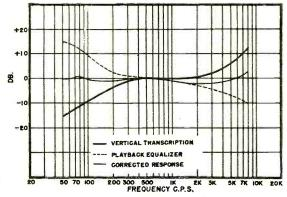


Fig. 5.

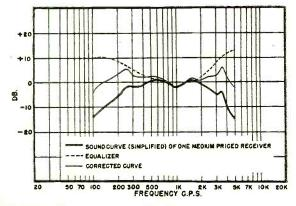


Fig. 7.

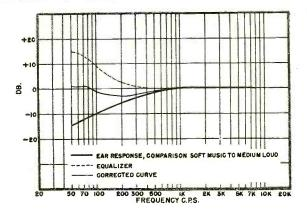


Fig. 2.

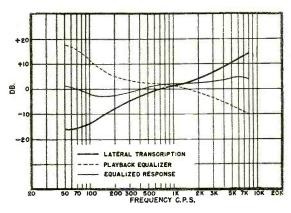


Fig. 4,

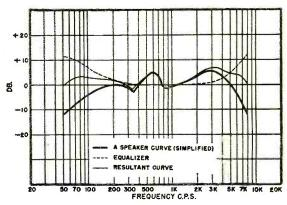


Fig. 8.

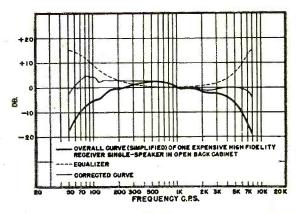


Fig. 8.



het is not a substitute for a large commercial communications receiver, it can provide performance comparable to many of the smaller commercial models. If one is satisfied to forego such non-essential niceties as bandswitching, broadcast band coverage, and loudspeaker output, a small receiver of this type will be found in other respects equal to or better than a low-cost commercial models.

for the beginning ham or as a spare

receiver for the more advanced amateur.

The stability of the receiver is quite good due primarily to the fact that a

large fixed capacity may be used across the oscillator coils since only the amateur bands are covered. Each amateur band is spread over approximately 80 degrees of the main tuning dial which tunes the oscillator. This amount of bandspread is ample for easy tuning and logging. Oscillator padding condensers are standard-value mica units mounted inside the tubebase coil forms. The oscillator is operated at the full plate voltage to good conversion gain in the mixer. No oscillator injection in addition to that

Winding data for coils covering the 80, 40, 20, and 10 meter bands.

Band	80	40	20	10
C ₉	330 μμfd.	200 μμfd.	100 μμfd.	100 μμfd.
L_1	12½ t. No. 26. Jumper from 5 to 7. Cathode tap (pin 8) 4 t. from gnd.	8½ t. No. 26. Cathode tap (pin 8) 4 t. from gnd. Jumper from 7 to 8.	5½ t. No. 26. Cathode tap (pin 8) 2 t. above gnd. Bandspread tap (pin 7) 1½ t. above gnd.	3½ t. No. 26 Cathode tap (pin 8) 1½ t above gnd Bandspread tap 1 t. above gnd
L_2	30 t. No. 26	17 t. No. 26.	9 t. No. 26.	5 t. No. 26.

All coils $\frac{1}{2}$ " long, wound on octal GT tube bases, $\frac{1}{16}$ " dia.

provided by the stray coupling is provided, thereby minimizing "pulling" of the oscillator frequency as the mixer is tuned. Even with this precaution the performance of the receiver is somewhat impaired by interaction of the mixer and oscillator controls on frequencies above 14 mc. On the lower frequencies the effect is negligible.

Images are practically non-existent on the 80 and 40 meter bands and much attenuated on the higher frequency bands. The high signal/image ratio is obtained because the separately-tuned mixer is tuned exactly to resonance rather than somewhere near resonance as is usually the case in the general coverage receiver. Also, the L/C ratio may be made optimum for high gain and selectivity since only a narrow frequency range need be covered. The triode plate detector, recognized as the quietest of tube mixers, has quite low input conductance enabling a high effective "Q" to be maintained in the input circuit. Capacity coupling of the antenna to the mixer grid may be criticized because of the resulting loading effect on the mixer grid circuit, but if a small capacity is used this type of coupling will give better results than others when short antennas are used. An auto antenna has been used with this receiver with excellent results operating from the car with a 67½ volt battery for "B" supply.

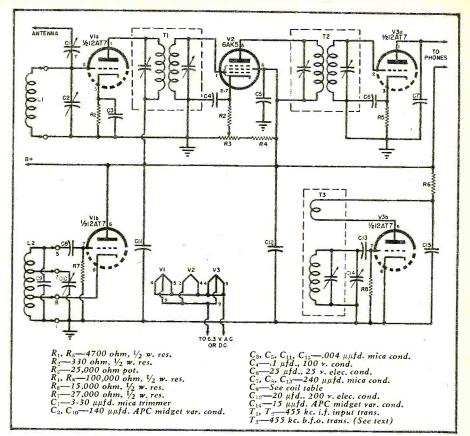
The entire receiver employs a 12AT7 dual triode as mixer-oscillator, a 6AK5 as an i.f. amplifier, and a second 12AT7

as second detector and beat frequency oscillator. The 12AT7 is a natural selection for its role because of its high gain and good high frequency performance, separate cathode connections and center-tapped heater permitting operation from a six volt filament supply.

The 6AK5 intermediate frequency stage gives a great deal of gain at 455 kc. If desired, a small amount of grid-to-plate capacity consisting of short lengths of wire connected to the grid and plate connections and twisted together may be added. If this capacity is adjusted until the i.f. amplifier is just on the verge of oscillation when the gain control is fully advanced, the regeneration obtained will greatly increase the selectivity and give singlesignal reception similar to that obtained with a crystal filter. An "r.f." (actually an i.f.) gain control is provided and is to be preferred to other methods of control since the note of a c.w. station is unaffected by a change in the setting and a very wide range of control is obtained. The receiver is, therefore, suitable for monitoring one's own transmitter. The receiver gain is such that there is no necessity for operating at full gain all the time and most signals will give greaterthan-comfortable headphone volume.

Following the i.f. is the second (plate) detector. This circuit has the advantage of providing amplification as well as detection without the resistive loading of the i.f. transformer secondary which occurs when a diode detector is used. Due to the lack of loading an "input" type of transformer may be used to drive the second detector without loss of gain and with an increase in selectivity over the usual closely-coupled "output" type of transformer.

The second half of the 12AT7 is the beat frequency oscillator. The knob protruding from one side of the receiver in the photograph is used to control the b.f.o. pitch. One of the rotor plates is slightly bent so that the condenser is shorted when fully meshed so that the b.f.o. may be turned off for the reception of phone signals. Although standard b.f.o. transformers are available, in this unit a standard i.f. transformer was modified to suit the purpose. Roughly twothirds of the turns of one of the windings are removed and the trimmer condenser disconnected from this winding. In most transformers the windings are so phased that oscillation will occur if the usual color code is observed in connecting the leads from the transformer but if the b.f.o. does not oscillate it will be necessary to reverse the connections to the modified winding. An inch or so of hookup wire from the mixer grid to the vicinity of the b.f.o. pitch control will provide b.f.o. voltage injection of proper strength. This coupling should be adjusted by trial since too weak a b.f.o. signal will not give a loud audio beat on a strong signal while too strong a b.f.o. signal will drown weak stations in "hiss."




Circuit diagram of the compact three-tube communications receiver.

The receiver is constructed on a simple chassis approximately 4¾ inches square. Small braces from the rear of the chassis to the upper corners of the panel prevent "hinge" flexing of the panel and make the assembly quite stable. Of course, it is especially important that those components associated with the high frequency oscillator be mechanically.

rigid if the receiver is to be electrically stable.

All coils are wound on bakelite bases from old GT octal tubes. C₂, the oscillator padding condenser, is different for each band and is therefore mounted inside the oscillator coil and changed along with it. The turns of the oscillator coil may be squeezed (Continued on page 156)

Compactness of set is apparent from this comparison with a pair of headphones. The shield can directly above the b.f.o. control knob contains the b.f.o. inductor.



New Trends in RECEIVER DESIGN

Part 4. The use of capacitive reactance tubes as a means of suppressing the scratch level when playing phonograph records.

By

W. WILLIAM HENSLER

Howard W. Sams & Co., Inc.

ANY new features have been incorporated in postwar receivers for increasing the listener's enjoyment of recorded music. Among these innovations are new crystal pickups which require very little needle pressure, resulting in longer record life; several new magnetic pickups having an extended frequency range for better fidelity; special "knee action" type needles to reduce the output caused by vertical movement; and the increased production of Vinylite records making more selections available on these premium

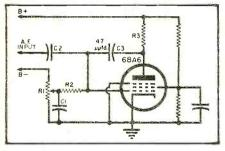


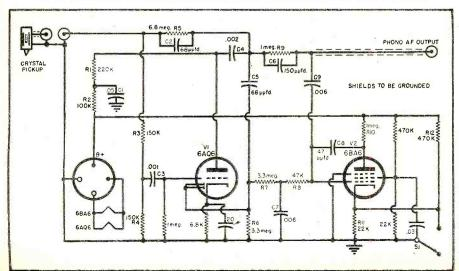
Fig. 1. A schematic of a stage in which the "Miller Effect" is achieved by means of a tube having pure resistance as a plate load.

records. Many of the new record changers feature a fast, quiet change cycle with automatic shut-off after playing the last record. The use of semi-permanent needles in these changers, good for several thousand plays, has practically eliminated the need of needle changing which further lessens the task of playing recorded music. Even with all these features one thing still seemed to be lacking. This was a means of eliminating the scratch caused by slight imperfections in the records and the roughness which develops as the records become worn. A true high-fidelity amplifier will reproduce the scratch as well as the recorded music. Many enthusiasts of real high-fidelity music have trained themselves to accept a certain amount of scratch without objection in exchange for the added listening pleasure afforded by the extended range of reproduction. To others, however, this scratch or hiss is not only objectionable but is highly irritating to such an extent that the "highs" must be suppressed to reduce the scratch level. A device was needed to suppress the scratch level when no high frequencies were present but would quickly "open up" and allow the higher frequencies to pass when required. Although the scratch would also be passed as the device "opened up," it would be "masked" to a certain extent by the high frequencies. Such a device would be an effective scratch eliminator and would allow the critical listener to enjoy high-fidelity reproduction with a minimum of scratch. Two such scratch eliminators, as employed by *Bendix Radio* and the *Philco Corporation*, are described in this article.

The speed with which the scratch eliminator must respond eliminates the possibility of using mechanical means for varying the capacity to shunt the signal and as a result a capacitive reactance tube is usually employed. The rapidity with which the effective capacity of this tube can be varied makes it very suitable for this application. A schematic of the scratch eliminator used in the *Bendix* Models 1524 and 1525 is given in Fig. 2.

Tube types 6AQ6 and 6BA6 are employed. The 6AQ6 is used as an audio amplifier, its diodes being used to develop the bias voltage for the reactance tube. The 6BA6 is connected as a capacitive reactance tube. audio signal from the pickup crystal is impressed across the voltage divider network, R_3 and R_4 . A part of this signal is coupled to the grid of the audio amplifier by C_3 . The signal is then amplified and coupled to the output jack through C_4 and the tone compensation network composed of R_0 and C_6 . It may be seen that the circuit thus far outlined is a conventional audio amplifier stage and, with the exception of the tone compensation network in series with the output, no frequency discrimination will be accomplished. To complete the scratch eliminator, the following components are added; a feedback network consisting of a 68 $\mu\mu$ fd. condenser (C_2) and a 6.8 megohm resistor (R_5) coupled from the output of the audio amplifier back to the input to provide a certain amount of degeneration for the high scratch frequencies; and, a 68 µµfd. condenser (C_5) coupling the signal back to the diodes, where it is rectified. Due to the low capacity of C_5 , only the high frequency signals will be coupled to the diodes since the reactance of C_5 will be high for any low frequencies. The 6AQ6 is self-biased with approximately two volts on its cathode. Since the diode load resistor (R_6) returns to ground, this two volts bias acts as a

Fig. 2. Schematic of scratch eliminator used in the Bendix Models 1524 and 1525.



source of delay voltage. Thus, when the frequency is high enough, Cs, due to its low reactance, will couple enough signal to the diodes to overcome the delay voltage. It is also interesting to note that, during low level passages, the amplitude is too low to overcome the delay bias and no rectification takes place, even in the presence of high frequency signals. This is normal operation since the passing of the higher frequencies would also allow the scratch to be passed. Since the recorded signal is at a low level, the scratch would actually mask the signal, and the reproduction would be lost in the scratch. This operation would have the effect of an intermittent hiss and would be very objectionable. The rectified diode current flows "down" through the diode load resistor (R_6) giving a negative polarity at the top. This voltage is then filtered by the RC network R_{τ} and C_{τ} . The voltage across the condenser C_7 is applied to the grid of the reactance tube and controls the transconductance of the tube. It is well to point out that the charge path for C_1 is through the diodes and R_{τ} while its discharge path is through R_6 and R_7 . The resistance of the diodes can be disregarded since it is so low compared to the 3.3 megohm resistor (R_7) . Resistor R_6 is equal in value to R_{τ} making the discharge time of C_{τ} twice as long as the charge time. Although this slower recovery time would seem very objectionable, the discharge path of C_7 is found to have a time constant of approximately .4 second. This is quite fast and only on badly worn records is there a noticeable hiss following the high frequency notes. As stated previously, the voltage across condenser C_i is impressed on the grid of the reactance tube. The audio signal is also coupled to the same grid through condenser C_9 . The purpose of resistor R_s is to isolate the audio signal from C_{τ} which has enough capacity to shunt or attenuate the higher frequencies of the audio signal. In order to understand the operation of the complete circuit, a thorough knowledge of the theory for this particular type reactance tube is required. Therefore, a review of this theory follows.

The Miller Effect

Since both the "scratch eliminator" circuits described in this article use capacitive reactance tubes, only those types will be discussed. In more elaborate units inductive reactance tubes or a combination of both types may also be used. Although the stage used to vary the capacity, which shunts the audio signal, has heretofore been referred to as a capacitive reactance tube, actually the "Miller Effect" of a tube having a pure resistance as a plate load is employed. A schematic of such a stage is given in Fig. 1.

The input impedance of a tube having any plate load varies as the transconductance of the tube is changed. This effect is known as the "Miller

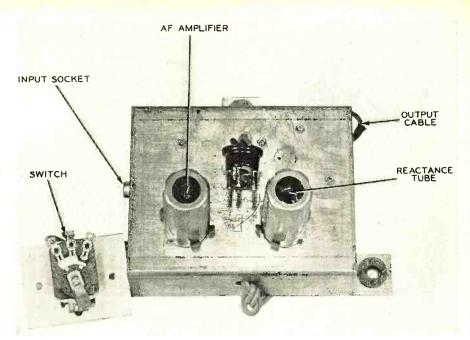


Fig. 3. Bendix scratch eliminator unit, constructed on a separate chassis.

Effect." If a pure resistance is used as the plate load, the input impedance will be purely capacitive. If a reactive component is used as a plate load, the input impedance will contain a resistive component. As can be seen in Fig. 1, the resistor R_3 constitutes a pure resistive load and results in a capacitive impedance at the input grid.

The manner in which the input impedance can be changed by varying the transconductance of the tube can be more clearly understood by considering the charges existing on the tube elements. The charge on any condenser is expressed by the formula Q = CE where C equals the capacity and E equals the voltage applied on the the opposite plates of the condenser. The charge on the grid of a tube, due to the grid-cathode capacity, may be found by multiplying the signal voltage by the grid-to-cathode capacity. Note that this charge will change according to the amplitude of the input signal, but it is not dependent on the transconductance of the

The charge existing between the grid and plate will vary as the gain of the tube is changed. This can be seen by calculating the output voltage on the plate. The output voltage is found by multiplying the signal voltage by the gain of the tube; $E_{out} =$ $E_{signal} \times M$ where M equals the gain of the stage. Since we are calculating the voltage between the grid and plate and the grid voltage is 180 degrees out of phase with the plate voltage, the potential difference must be found by the quantity: $E_{signal} \times (M+1)$. Thus, the formula for the charge on the grid due to grid-to-plate capacitance is: $Q_{gp} = E_{sig}$, x (M+1) x C_{gp} . Since the charge on the grid, due to the grid-tocathode capacity, is not dependent on the gain of the tube it can be added to the effective grid-to-plate capacitance. Then the entire input capacity can be

calculated by the formula: $C_{in} = C_{gk} + C_{gp} \times (M+1)$. Although the input capacity will be increased many times due to the "Miller Effect," it is still low due to the low grid to plate capacity of the 6BA6 tube and in fact, it is much too low to be useful at audio frequencies. Referring again to Fig. 1, it can be seen that a 47 $\mu\mu$ fd. condenser (C_3) has been added between the plate and grid to materially increase the grid-to-plate capacity.

Resistor R, in Fig. 1 is shown as a variable control so that a varying bias may be applied to the tube. This bias compares to the voltage developed by the current flow in the diodes across R_6 in Fig. 2. By varying the setting of resistor R_1 , the gain of the stage may be controlled. As the arm of the control is advanced the gain is decreased and reversing the motion increases the gain. Let us assume that the arm is moved up enough to apply cut-off bias to the tube. By referring to the formula: $C_{in} = C_{gk} + C_{gp} \times (M+1)$, we find that the input capacity will be the sum of C_{yk} and C_{gp} only since M (gain) equals zero. However, if the arm were set to the point where a gain of 100 could be realized, the input capacity would be approximately 5750 µµfd. The grid-to-plate capacity in this calculation is 47 µµfd. because of the addition of C_3 between the grid and plate. This input capacity is large enough to shunt the higher audio frequencies and the effective capacity of the stage can be controlled.

Referring again to Fig. 2, the operation of the scratch eliminator can be summed up as follows. During the low level passages or during the absence of high frequencies, there is insufficient voltage coupled to the diodes to overcome the delay voltage and there is no rectification. Since there is no current flow in resistor R_* the gain of the reactance tube will remain at maximum. This results in maximum

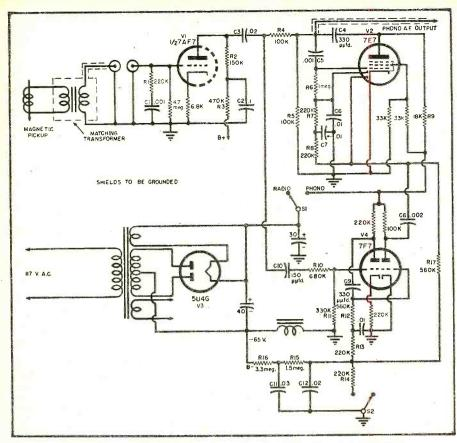



Fig. 4. The scratch eliminator as used in the Philco Model 48-1270 unit.

input capacity and a shunting of the audio signal. If, however, there is sufficient signal to overcome the delay voltage, rectification will take place. The current flow in R_ϵ will decrease the gain in the reactance tube and the input capacity will decrease. This decrease will allow the higher frequencies to pass. Although this action has been described as a chain of events, it should be borne in mind that this

shunting effect is constantly changing resulting in good reproduction of the recorded music with a minimum of surface noise.

The eliminator unit shown in Fig. 3 is constructed on a separate chassis. The phonograph pickup cable plugs into the input socket and the output of the unit plugs into the phono socket of the receiver or amplifier. Although *Bendix* builds this unit into several of

Fig. 5. Schematic of the scratch eliminator used by Philco in the Model 48-1270.



their models, this unit can be installed in some of their earlier models with a minimum of changes. The switch shown in the photograph and as \mathcal{S}_1 in Fig. 2 is for the purpose of disabling the unit. With the switch open, current flowing through the bleeder network \mathcal{R}_{12} and \mathcal{R}_{11} biases the reactance tube to cut-off and there is a minimum of shunting on the audio signal.

A schematic of the scratch eliminator used in the *Philco* Model 48-1270 is shown in Fig. 4. A portion of the power supply is illustrated to show how the negative bias is obtained for disabling the circuit when not being used. A portion of this voltage is also used for fixed bias when the circuit is This particular receiver operating. uses a magnetic pickup which is coupled to an impedance matching transformer. The output of this transformer is fed to a triode which is onehalf of a 7AF7 tube. A bass boost network composed of R_1 and C_1 has been connected in the grid circuit of this tube. The output of this stage is coupled by condenser C_3 to a voltage divider composed of R_4 and R_5 . The output is taken from the junction of these two resistors. The audio signal is also coupled to the grid of the reactance tube from this point by condenser C5. The total signal across the voltage divider network is coupled to the 7F7 amplifier stages by condenser The capacity of C_{10} is low (150 $\mu\mu$ fd.) and offers a high impedance to the low audio frequencies. The higher frequencies are coupled to the voltage divider network, R10 and R11, from which only about a third of the signal is fed to the grid. The output of this stage is then coupled to the next stage, again through a small capacity to attenuate the lower frequencies. This stage has fixed bias which is taken from the negative return of the power supply. This voltage is well filtered by the RC filter network R_{16} , C_{11} , R_{15} and C_{12} . With the switch S_2 closed, which is the "on" position, approximately three volts of minus polarity is applied to the grid. This bias voltage is also fed to the reactance tube through R_{17} . A type 7E7 tube is employed as a reactance tube. One of the diodes is used to rectify the audio signal coupled from the plate of the last section of the 7F7 by C_8 . The negative three volts is also applied to the diode as a delay bias to prevent rectification during low level passages. The current flow of this diode is "down" through R17 which increases the bias on the reactance tube. This bias voltage is filtered by the RC network R_8 , C_7 , R_7 and C_6 . A 330 $\mu\mu{\rm fd}$. condenser (C_4) has been added from the plate circuit to the grid circuit of the reactance tube to increase the gridto-plate capacity of the tube which is very low when connected as a pentode. As the gain of the 7E7 pentode section is varied the input capacity of the tube will change. This varying capacity shunts the audio signal and filters the scratch.

The operation of this circuit is as (Continued on page 102)

An Inexpensive "IADER" TYPE MAST

A low-cost support capable of carrying a 20 meter rotary beam. Total cost of parts amounted to \$7.50 or about 30 cents per foot.

By NICHOLAS LEFOR, W2BIQ

FTER it was decided that a rotary beam was a "must" in our present location, the next step was to select a mast, pole, or tower to support the beam.

Upon consulting available handbooks, and back issues of all the popular amateur magazines, no structure could be found that would suit our particular purse or purpose.

While a telephone pole looked like the ideal solution, an asking price of approximately two and one-half dollars per foot in our vicinity dictated a bowing out in favor of the purse. "A" frames and "T" masts, standards in mast construction, not only wouldn't support the beam, but for the length required (approximately 30 feet) the price appeared exorbitant for its pursose

The purpose was to support a beam, but must also permit climbing the structure, mounting the 20 meter beam, and making necessary adjustments

It should approximate a half wave height at the operating frequency, and should be simple to construct and erect

To accomplish the foregoing purposes a ladder type structure was decided upon and this decision was followed by a visit to the local lumber yard.

Since 24 foot 2 x 4's are now available, 2 lengths of 24 foot 2 x 4's, 100 feet of ¾ x 1½ firring strip and 3 pounds of 1½" long headed nails were purchased. Total price of the material amounted to \$7.50 or approximately thirty cents per foot. Several of our requirements had now been met, namely an approximate height of a half wavelength on 20 meters, and sufficient change from a ten dollar bill

to purchase appeasement for the "XYL" when she sees the mast on the front lawn.

With the aid of only a hammer and saw, the structure as shown in the diagram was constructed in the matter of several hours. The two 2 x 4's were laid on edge and parallel 18" from outside to outside. About 50 pieces of firring strip, 18", were cut and nailed across the 2 x 4's every 18 inches.

This was repeated on the opposite side of the 2×4 's but were displaced 9" as indicated in the diagram. Cross braces were nailed and trimmed in several places as indicated in the photographs to eliminate possible side swaying of the 2×4 's. In addition several scrap pieces of 1" $\times 6$ " boards were nailed to the top of the ladder. This was done to accommodate the bearing pipe for the beam.

The location for the ladder mast was selected and a footing constructed by driving several 2½ foot pieces of firring strip into the ground about 1½ feet deep and 2 feet apart. To this were nailed several more pieces of

scrap wood and a base of 4" wide by 2 feet long wood strip.


The foot of the ladder mast was placed at this footing, and with the ladder mast lying on the ground, 3 guy wires, 120 degrees apart were attached at the top, and strung to their respective tie points, allowing sufficient slack so that the mast could be raised to a vertical position without the guy wires snagging.

Incidentally at this point, the length of guy wires required may be figured out quite accurately if one dusts off his high school trig books.

While the mast was moved around during all these operations by the author, the point was now reached where the aid of several neighbors had to be enlisted to raise the mast to a vertical position.


With the aid of the footing already described, it was a simple matter of heave and the mast found itself, as the author thought anyway, pointing majestically skyward.

With the mast in this position the three guy wires were fastened evenly (Continued on page 160)



Two views of the completed antenna mast. Ladder-type steps provide easy access to top of unit for mounting and adjustments. Details for bracing the base are shown in closeup of mast in photograph at left.

November, 1948



*HE November morning was overcast, and there was a cold damp wind blowing the scattered leaves sustained note of unvarying pitch that has been recorded. If the speed of the wire changes this will show up as a

change in frequency of the recorded note. Catch?"

Shop and found Mac already at work at the bench.

"The top of the morning to you, Boss," he greeted as he hung up his jacket and slipped into a shop coat.

"What great electronic problems

about the streets; but this had no ef-

fect on Barney's cheery whistling as

he stepped into Mac's Radio Service

await my solving this morning?"
"Well, if it is not asking too much
of you, Marconi the Younger, you
might put a new output transformer
in that set on the other end of the

Barney, still whistling, went to work removing the old output transformer from the speaker. Mac, who was working on a wire-recorder-receiver combination, switched the output of the signal generator into the signal tracer so that the 400 cycle note came clear and strong through the speaker; and then he said to Barney, who was getting in some very hot licks on *The Whistler and His Dog*, "Would you mind muzzling that dog for a couple of minutes while I get this audio oscillator on the wire?"

Barney remained mute while Mac put about three minutes of the 400 cycle note on the wire through the microphone, but the instant the "rewind" switch was snapped, he burst forth with, "Why are you doing that?"

"The complaint on this outfit is that music does not sound good on it, although voice seems to be natural. I feel confident the trouble is caused by 'wowing' as a result of uneven pulling of the wire. The quickest way to detect a condition like that is to listen to a

"I catch," Barney said; "but why doesn't it affect the voice recording?"

"It does, but because the voice is continually changing frequency itself, it is harder to detect this kind of distortion with speech on the wire."

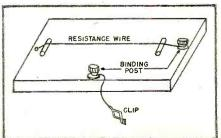
"It seems to me that if the wire changed its speed during the playback exactly as it had during the recording, you would not notice anything wrong."

Mac's face wrinkled into the pleased grin that a shrewd observation on the part of his apprentice always evoked. "You are exactly right; but since this change in speed is caused—I think—by slippage in the drive mechanism, it would be a very rare coincidence if those changes were in step."

The recorder was switched to "Play Wire," and the audio note came through with a rhythmic rise and fall of frequency that clearly indicated the inspiration for that term "wowing,"

"Now that you are sure you guessed right, what are you going to do about it?" Barney wanted to know.

Fig. 1.



Without replying, Mac loosened a jam nut on the back of the frame of the wire-transporting motor and carefully adjusted the screw that this freed. As he did so, the note improved, although there was still some deviation. Once more he recorded the 400 cycle note, and this time when it was played back, it came through as clearly and as unvarying as it had come from the speaker.

"That adjustment, which is a ticklish one, regulates the 'motor torque,'" Mac explained. "If it is a little too loose, there is some slippage, and the wire is pulled unevenly, both on 'Recording' and on 'Playback.'"

"What if it is too tight?"

"When you change from 'Rewind' to 'Playback,' the reversal is so abrupt that the wire is broken. Usually, though, the change due to wear is toward the 'too loose' direction, and about a quarter of a turn of that adjusting screw in a counter-clockwise direction will take the 'wow' out."

While Mac was putting the wire-transporting mechanism back in the recorder case, Barney installed a new "universal" output transformer on the speaker frame and connected the primary winding. Then he looked into the service manual to see what the impedance of the voice-coil was so that the proper taps of the secondary could be used, but the information was not given.

"Hey, Mac, how am I going to match the transformer to the voice-coil impedance when I don't know what the coil impedance is?" he asked.

"We use the one-string fiddle for that," Mac told him gravely.

"The what?"

"The one-string fiddle," Mac repeated as he opened a cabinet and took out a narrow piece of wood about a foot and a half long with a slender wire stretched along the length of it (See Fig. 1). One end of the bare wire went beneath a binding post, and there was another binding post at one side of the little board with a flexible lead terminating in a tiny battery clip attached to it.


"That thing looks as though it would suck eggs," Barney muttered. "How can it help in finding the voice-coil impedance?"

"Just watch, impatient little man, and you will see," Mac said as he switched on the v.t.v.m. and brought a couple of leads from the audio output of the signal generator and clipped them across the volume control.

"That wire is resistance wire, and there is about twenty ohms' worth of it there. I am placing this simple rheostat—for that is what it really is—and the voice-coil in series across any two convenient taps of the output transformer, like this": and he sketched Fig. 2 on the blackboard at the end of the bench.

"Now I attach the ground lead of the vacuum-tube voltmeter to point B and check the audio voltages that (Continued on page 161)

Build Your Own COMMUNICATIONS By J. T. GOODE



Part 4. Complete details on the 75, 40, 20, and 10 meter r.f. tuners. They are all built on individual chassis and are identical in construction. Previously covered were power and audio assembly, the i.f. channel, and all-wave tuner.

K3BN from W6XYZ, sorry OM but the noise level is above your signal level." How many of your DX contacts end with the above comment?

Noise can be classified into two types, noise generated in the receiver or noise picked up by the antenna. The latter type of noise can only be eliminated at the source. Noise generated in the receiver may be reduced to a minimum by adequate engineering design.

Every amplifier stage in a receiver is capable of creating noise. A high gain amplifier stage will produce more noise than a low gain stage. A pentagrid converter will produce more noise than a triode converter but the gain of the triode converter is low compared to the pentagrid stage. Any amount of regeneration will increase the noise level.

It becomes immediately apparent that if a receiver is to have a high signal-to-noise ratio (25 to 1), the gain per stage will be adjusted in favor of signal-to-noise ratio rather than maximum gain, the other requirement being that regeneration be completely eliminated.

The r.f. tuners described in this article were designed around the following specifications:

- 1. Adequate gain with a signal-tonoise ratio of 25 to 1.
- 2. Readily obtainable parts that are available at most radio stores.
- 3. Mechanical and electrical design such that anyone with a basic knowledge of radio can construct the tuners and be assured satisfactory operation.

The operating characteristics of a receiver are normally measured using the following procedure.

A known signal level measured in microvolts is fed into the antenna input circuit. The signal generator is modulated at a level of 30 per-cent. An output meter calibrated in milliwatts is connected in place of the loudspeaker. A reference level of 50 milliwatts is used. The volume control of the receiver is rotated to maximum output.

The output of the signal generator

is adjusted to produce an audio output level of 50 milliwatts. The signal generator modulation is then turned off and the difference between the output levels is the signal-to-noise ratio. The microvolt level of the signal generator indicates the sensitivity of the receiver.

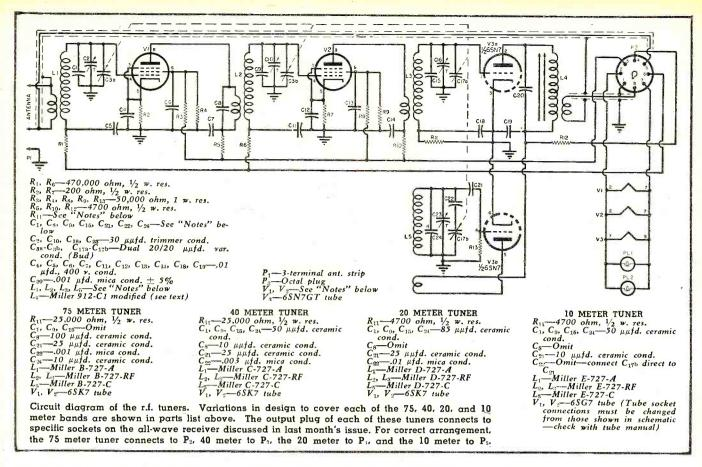
A signal-to-noise measurement without a sensitivity measurement is meaningless, likewise a sensitivity measurement without a signal-to-noise measurement is also meaningless

Some communication receivers have such a poor signal-to-noise ratio that the previously outlined method of measurement cannot be used. With the antenna terminals shorted and the volume full on, the audio output will be on the order of two or three watts instead of one or two milliwatts. This is due to the noise generated in the receiver.

To make measurements on such a receiver it is necessary to reduce the audio gain control until the noise level is reduced sufficiently to make measurements.

It is common practice to consider a receiver capable of receiving a one microvolt signal as a "hot" receiver. If the signal-to-noise ratio is two-to-one or less (which is not uncommon), the fact that one microvolt can be heard does not mean that satisfactory reception is possible at a one microvolt level. Since one half of the audio output is noise it is doubtful that a

November, 1948



signal could be copied under such conditions.

By reducing the audio gain control and increasing the input so that a tento-one signal-to-noise ratio is obtained, the sensitivity of the receiver may be in the order of ten microvolts.

A ten-to-one signal-to-noise ratio will produce satisfactory reception but the noise level will be readily noticeable.

All measurements made on the equipment described in this article were obtained with a Ferris 18 C signal generator and a General Radio Model 583-A audio output meter. This equipment is considered satisfactory for making accurate receiver measurements.

Tuner Design

The difference in expense and effort between building just another tuner or a tuner of above average characteristics is not great. In line with the design of the rest of the receiver, the design of the r.f. tuners is such to equal or exceed operating characteristics of any receiver now on the market.

To obtain adequate sensitivity and satisfactory image rejection, two r.f. stages are used. With more than adequate gain available the gain of each stage can be reduced below normal, resulting in excellent signal-to-noise conditions and complete elimination of regeneration.

Designing in favor of signal-to-noise ratio dictated the selection of the triode converter. A separate triode is used for the oscillator. This type of design is far superior to the pentagrid converter. The stability of the oscillator is greatly improved since the two circuits are independent of each other.

The tuning range of each tuner is restricted to a particular band of frequencies. This results in practically perfect tracking.

All the coils are stock items. The i.f. line transformer is a stock item but requires modification to match the lower plate impedance of the triode converter.

Image rejection ratios decrease as the frequency is increased. At 4000 kc. one r.f. stage will produce a greater image ratio than two r.f. stages at 30,000 kc. One r.f. stage operating at 30,000 kc. may have an image ratio of only 15 to 1. In this case the receiver is capable of receiving distant stations on the image frequency and local stations cause serious interference.

If the intermediate frequency is increased the image ratio will increase. High frequency i.f. channels decrease selectivity which is undesirable in a communications receiver. The use of the double superheterodyne principle is a more satisfactory method of obtaining high intermediate frequencies without sacrificing selectivity.

When two r.f. stages are used satisfactory image rejection up to 30,000 kc. can be obtained with an intermediate frequency of 455 kc.

The tuned circuits of the r.f. amplifiers determine the image rejection of a receiver. Receiver coils are normally designed for a specific application.

The important design factors are frequency coverage, coupling, "Q," and mechanical construction for stability and shielding.

The writer does not advocate that inexperienced radio enthusiasts wind their own coils for the equipment to be described. Coil design requires adequate test equipment, and "know how" which the builder may lack.

To offset the coil difficulties standard *Miller* coils are used throughout. The circuit is designed around these coils eliminating the necessity for further design by the builders. Other coil manufacturers also make coils satisfactory for this purpose.

The circuit is identical for all four tuners. Parts that differ between tuners are outlined in the circuit diagram. The chassis, parts layout, and wiring are identical in each tuner.

Condenser C_s is used only on the 75 and 40 meter tuners. This condenser reduces the gain of this stage and is adjusted for a maximum signal-tonoise ratio. If the coupling of coil L_z was adjustable the coupling could be reduced which would be a more satisfactory method of reducing the gain. The use of the condenser means the builder can use the standard coils as is.

The i.f. coil is a *Miller* 912-C1 modified in the following manner. The plate impedance of the triode mixer is considerably lower than that of a pentagrid converter. The *Miller* 912-C1 is designed to match the plate circuit of the pentagrid converter.

Remove the coil from the can. Cut the bottom winding out but do not dis-

turb the coil form. Remove the shunting condenser from the terminal board. The top winding is also shunted by a condenser. Remove this condenser.

Next remove 150 turns from this top winding and reconnect the lead to the terminal board. Wind five turns of number 36 or larger wire around the coil form next to the top winding and connect the leads to the bottom terminals of the terminal board.

Condenser C_{20} tunes this winding to 455 kc. and has a capacity of .001 μfd. plus or minus 5 per-cent. This condenser should be mica or ceramic.

The chassis is made of one sixteenthinch aluminum and the corners are soldered. Steel chassis can be used. The layout provides short grid and plate leads.

The frequency determining condensers C_1 , C_9 , C_{15} , and C_{24} should be ceramic or silver mica. Low frequency mica condensers will not give satisfactory operation on the ten meter tuner.

The circuit diagram indicates definite pin numbers for each cable connection. These numbers correspond to the socket connection of the all-wave tuner described in the October issue of RADIO & TELEVISION NEWS.

Refer to the circuit diagram of the all-wave tuner for connections to these sockets. The wiring can be simplified by wiring P_2 first, P_3 second and so forth.

The shield is grounded at the plug end only. Cut the shield back on the switch end of the cable to a desired length. Cover the bare shield with scotch tape so there is no danger of the exposed shield making contact with some other electrical circuits.

Ground lugs should be mounted under the socket mounting screws of all tuner power sockets on the number one pin end. Solder a piece of bus bar wire from this ground lug to number one pin of each socket. The shield of the low impedance and antenna leads ground to this bus bar.

The frequency range of each tuner is as follows.

75 meter tuner—1500-4500 kc.
40 meter tuner—3750-11,000 kc.
20 meter tuner—8500-23,000 kc.
10 meter tuner—12,500-36,000 kc.
The frequency coverage of each


tuner is restricted by the capacity range of the main tuning condenser. The frequency determining condensers shown in the circuit diagram are the correct value for each ham band.

Those desiring frequency coverage other than the ham bands can do so by changing the frequency determining condensers. The main tuning condenser capacity can be changed to increase or decrease bandspread on the dial.

The main tuning condenser has a capacity change of $20 \mu\mu fd$. per section giving a frequency coverage for each tuner as follows.

75 meter tuner—3500-4000 kc.
40 meter tuner—5500-7350 kc.
20 meter tuner—13,950-14,600 kc.
10 meter tuner—28,000-29,850 kc.
The low frequency limit of each

tuner is obtained when the shunt ca-



Top chassis view of one of the four tuners used in the communications receiver.

pacity across the secondary of the coils is 365 µµfd.

Tuning Procedure-75 Meter Tuner

Plug the power cable into power socket P2 on the all-wave tuner and rotate the selector switch to the correct position.

Connect a signal generator to ground and the grid of the mixer tube. Tune the signal generator to 455 kc.

Set the "Selectivity Switch" on the i.f. chassis to "sharp" position.

Adjust the tuning slug of the line transformer L, for maximum "R" meter indication. If the "R" meter reads above R8 reduce the signal generator output.

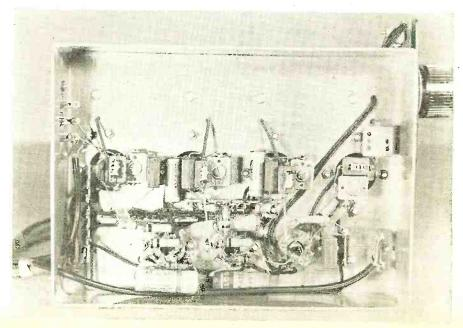
If the "R" meter indicates maxi-

mum with the slug adjustment all the way in, increase capacity C_{20} by shunting it with another 100 µµfd. condenser. If the "R" meter indicates maximum with the slug all the way out reduce the capacity of C_{20} . tuning adjustment will appear to be broad due to the low impedance of the circuit but the slug adjustment will give a definite indication of resonance when the correct value of capacity C_{20} is determined. If a low tolerance condenser is used this juggling should not be necessary.

Next connect the signal generator to the grid of the second r.f. stage and set the frequency to 4000 kc. Rotate the main tuning condenser to minimum position. Adjust oscillator trim-

(Continued on page 174)


Under chassis view of one of the tuner units. All of the tuners are built on identical standard metal chassis which measure 9 by 6½ by 2 inches in size.



An A.C.-D. J. RECEIVER for AM and FM

By W. A. HARRIS and R. F. DUNN

Tube Dept., Radio Corporation of America



Construction details covering an AM-FM receiver which employs several new-type miniature tubes.

'N THE past, AM receivers for use on either a.c. or d.c. power supplies have enjoyed wide usage. For the future, there are indications that a.c.-d.c. receivers for reception of both AM and FM will have equal popularity. To investigate the possibilities of such a circuit, the authors designed and constructed an a.c.-d.c. AM-FM receiver employing seven tubes and a rectifier. The receiver uses all miniature tubes and covers the high-frequency FM band and the standard broadcast band. It afforded an opportunity to obtain information on the operation of certain new miniature tube types and to check the performance of other miniature types under conditions generally encountered by equipment designers.

The design of a receiver including an FM band does not follow the familiar pattern employed when a shortwave AM band is added to a broadcast receiver. There does not seem to be any practical way to just add FM to an AM receiver. Instead, the problem involves designing an FM receiver and then determining the most practical way to add one or more AM bands. The FM requirements determine the number and types of tubes to be used, the tuning mechanism, and, to a considerable extent, the arrangement of parts.

A list of the tubes used in the receiver described in this article, along with their functions in both the AM and FM bands is given in Table 1. This tube complement fulfills the major

a.c.-d.c. requirement in that the sum of the tube heater voltages is equal to the nominal line voltage. Choice of the 35W4 rectifier permits the use of a six-volt panel lamp connected to the rectifier heater tap and thus provides a saving in power consumption and cost, in comparison with the use of a 117-volt lamp or a lamp operated through a series resistor. Low power consumption is an important feature in a.c.-d.c. receivers, particularly when small cabinets are used.

Type 12AL5, a high-perveance diode identical with type 6AL5 except for heater voltage and current, is used for the FM detector. In FM service, types 6AL5 and 12AL5 are recommended for the ratio-detector type of circuit because of their high perveance and good balance between sections.1 For the r.f. and i.f. amplifier stages type 6BJ6, a remote cut-off pentode with a sixvolt 150-milliampere heater, is used. Although similar to type 6BA6 in many respects, the 6BJ6 has a higher input resistance and a lower input capacitance than the 6BA6. In addition, the difference in basing results in lower feedback admittance for the 6BJ6 at high frequencies. The other tubes listed in Table 1 are well-known miniature types and their functions are identified in the table.

Layout Considerations

The receiver circuit diagram is shown in Fig. 2; a sketch of the chassis layout viewed from the bottom is given in Fig. 4; and a photograph of the receiver, top view, is given in Fig. 1. The r.f. amplifier, converter, gang condenser, and switch are mounted as a sub-assembly. This method of mounting permits the use of rubber gaskets to cushion these components against vibration. When cushioning is used, the sub-assembly is connected to the main cadmium-plated chassis by flexible metal straps. As can be seen from the sketch in Fig. 5, the r.f. sub-assembly is designed to keep all important lead lengths as short as possible. The tuning condenser has five sections, three for FM and two for AM, and is mounted on top of the sub-assembly. The FM coils are rather small, 3/16 of an inch in diameter and ¼ of an inch in length, and are placed just below the tuning condenser. Blocking condensers are used for d.c. isolation on all circuits so that the coils can be connected directly to the sub-assembly at the points where the straps are connected. The r.f. and converter tube sockets are mounted just behind the tuning condenser. A twosection switch is used, with a third stator section added to provide tie points. The broadcast-band oscillator coil and a 455-kilocycle wavetrap are also mounted on the sub-chassis.

The layout of the i.f. stages also is planned so that short grid and plate connections can be used. The transformer location differs from usu-

¹ Seeley, S. W. and Avins, J.: "The Ratio Detector," RCA Review, Vol. VIII. No. 2, p. 201. June, 1947.

al layout practices in that an AM transformer winding is next to the grid of the first i.f. amplifier. This arrangement, dictated by layout considerations and available components. increases the capacitance between grid and cathode of the first i.f. stage in the FM band. Performance, nevertheless, is satisfactory at both intermediate frequencies. The PM speaker is shock mounted. The AM loop antenna is located at the rear of the chassis.

Circuit Design Considerations

A No. 40 panel lamp with a shunt resistor of 150 ohms is used across the heater tap of the 35W4. The rectifier filter circuit consists of two 40 μfd. condensers and a 560-ohm resistor. For an a.c. line voltage of 117 volts, the rectified d.c. voltage is 118 volts and the filtered voltage is 92 volts. The d.c. output current is 80 milliamperes.

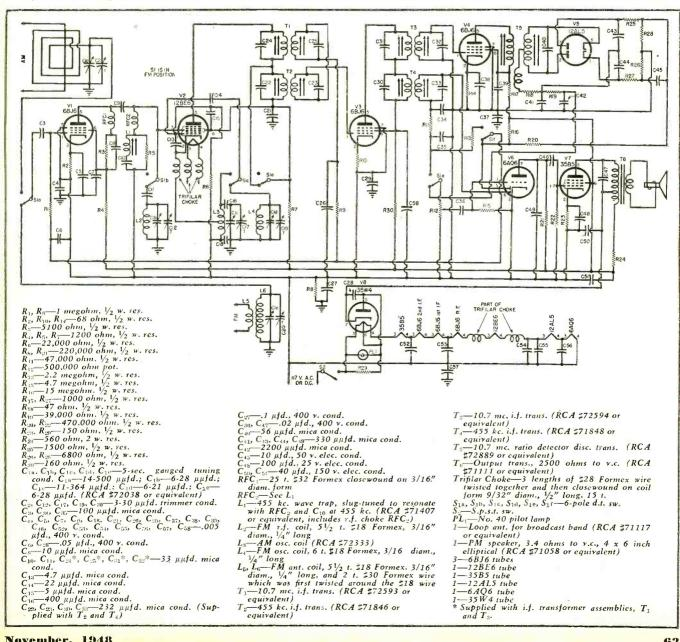
TYPE	AM FUNCTION	FM FUNCTION	HEATER VOLTAGE
6B]6	R.f. amplifier	R.f. amplifier	6.3
12BE6	Oscillator-mixer	Oscillator-mixer	12.6
6B16	I.f. amplifier	I.f. amplifier	6.3
6B16		I.f. amplifier (driver)	6.3
12AL5		Ratio detector	12.6
6AQ6	Detector, a.f. amplifier	A.f. amplifier	6.3
35B5	Power amplifier	Power amplifier	35.0
35W4	Rectifier, panel lamp supp	ply Rectifier, panel lamp sup	ply 32.0*
Total Heater	Volts		117.4
Heater curre	nt		150 ma.
	nel lamp is shunted across the shunt, the heater voltage is 3		voltage is 32.0 volts.

Table 1. Tube complement for the a.c.-d.c. operated AM-FM broadcast receiver.

An increase in the power sensitivity of the receiver, is obtained by bypassing the cathode resistor of the 35B5 output tube. The undistorted power output is approximately 0.9 watts and the maximum output is 1.4 watts. The circuit from the grid of the 6AQ6 audio amplifier to the speaker is such as might be employed in a broadcast receiver of conventional design.

The intermediate-frequency for the AM band is 455 kilocycles; for the FM band, it is 10.7 megacycles. The first FM i.f. transformer is overcoupled, the second is undercoupled and a bandwidth of approximately 200 kilocycles at 6 db. is obtained. Although the cathode of the second i.f. amplifier (driver) is bypassed with a condenser, the cathode resistor of the first i.f.

Fig. 2. Circuit diagram and parts list covering an a.c.-d.c. operated AM-FM receiver which covers 530-1620 kc. and 86-111 mc. bands.



	DOTTER OF THE	FREQUENCY*	INPUT VALUE FOR 50 MW. OUTPUT
BAND	POINT OF INPUT		
FM	Second i.f. grid	10.7 mc.	19.0 millivolts
		10.7 mc.	0.54 millivolts
FM	First i.f. grid		
FM	Converter plate	10.7 mc.	0.075 microamperes
AM	First i.f. grid	455 kc.	3550 microvolts
AM	Converter signal grid	455 kc.	280 microvolts
			200
"Modulated	30% with 400 cycles-per-second.		

Table 2. I.f. measurement data covering the home-built AM-FM receiver unit.

BAND	POINT OF INPUT	FREQUENCY*	50	OUT VALUE FOR MW. OUTPUT
FM	Converter grid	98 mc.		microvolts
FM	R.f. amplifier grid	98 mc.		microvolts
FM	Antenna terminals (Over-all receiver	90 mc.	19	microvolts
	sensitivity)	98 mc.	23	microvolts
		105 mc.	23	microvolts
AM	Antenna (input from			
	standard loop)	600 kc.		microvolts/meter
		1000 kc.		microvolts/meter
		1500 kc.	82	microvolts/meter
AM	Antenna (input to 200 $\mu\mu$ td. dummy antenna in series with antenna terminals)			
	,	600 kc.	16.5	microvolts
		1000 kc.	5.5	microvolts
		1500 kc.	3.6	microvolts
*Modulate	d 30% with 400 cycles-per-seco	ond.		

Table 3. R.f. measurement data indicates sensitivity of the AM-FM receiver.

amplifier is unbypassed in order to reduce detuning of the grid circuit of the first i.f. stage with change of bias (a.v.c.). In the AM band only the first i.f. amplifier is used. Its bandwidth at 6 db. is 6.0 kilocycles.

Voltage for a.v.c. is applied to the r.f. amplifier and the first i.f. amplifier. For the AM band, this voltage is derived from the 6AQ6 diode detector. For the FM band, a.v.c. voltage is obtained from the ratio detector. Because the voltage-output ratio of d.c. to a.c. is higher for the ratio detector than for the AM diode, a delay circuit is desirable to prevent the application of a.v.c. voltage until the audio voltage is sufficient to pro-

duce maximum output. This delay is obtained by connecting one diode of the 6AQ6 to the a.v.c. for the FM band. Enough current is fed into the diode from the "B+" supply to keep its potential near zero until the a.v.c. voltage at the ratio detector exceeds three volts.

Considerable difficulty was experienced with regeneration in the FM i.f. stages. One of the principal sources of trouble was the audio output side of the ratio detector circuit. In order to reduce feedback, it was necessary to place a metal shield between this circuit and the i.f. stages.

In accordance with preferred a.c.-d.c. practice the a.c. power line is iso-

The i.f. circuit for the FM band would be the same for an a.c. receiver except for the bypass condensers required between "B-" and chassis. For the particular layout used, the condensers located at the suppressor grid terminals of the 6BJ6 i.f. amplifiers are important in preventing feedback. The locations of some of the other "B—"-to-chassis condensers are also critical. The bypass condensers between the heaters and "B-", and those between "B+" and "B-" or the chassis would probably be needed in any a.c. receiver if the same arrangement of components were used. The bypass condensers are disc-shaped ceramic units with a capacitance of approximately 5000 μμfd.; in most instances, their leads are cut very short. The 12AL5 heater bypass condenser

lated from the chassis and the d.c. circuits are completed through a "B—" lead. The inductive reactance of the "B—" lead is about 1.5 ohms per inch at 10.7 megacycles, so it is not surprising that this lead itself does not constitute an effective ground for the r.f. or i.f. of the FM band. It is necessary, therefore, to bypass the "B—" line to the chassis at several

points in order to obtain effective r.f.

and i.f. grounding.


ceramic units with a capacitance of approximately 5000 $\mu\mu$ fd.; in most instances, their leads are cut very short. The 12AL5 heater bypass condenser and the bypass condenser from "B—" to chassis near the 12AL5 socket are useful in preventing feedback into the receiver input of the 8th, 9th, and 10th harmonic of the intermediate frequency. The number of bypass condensers required between "B—" and chassis is a function of the design and physical layout of the component parts and will, of course, vary for different layouts.

I.F. Stages

The input to each i.f. stage of the receiver for a power output of 50 milliwatts in either band is given in Table 2. At the FM intermediatefrequency of 10.7 megacycles it is difficult to measure the sensitivity of the i.f. system at the 12BE6 converter grid, but an evaluation of the sensitivity of the first FM i.f. stage can be made by measuring the current needed at the converter plate for standard receiver output. This test is made by using a small shielded condenser between the signal generator output terminal and the 12BE6 plate terminal. The condenser constructed for this purpose has a series capacitance of 0.86 μμfd. and a total output capacitance of 2.2 µµfd.; correction for the effect of adding this output capacitance is made by retuning the primary of the first i.f. transformer when the test is made. Because the series reactance of the condenser at 10.7 megacycles is 17,300 ohms, a voltage of 1300 microvolts from the signal generator corresponds to a current of 0.075 microamperes at the 12BE6 plate.

In the absence of feedback, the voltage at the first i.f. grid divided by the current at the converter plate re(Continued on page 200)

Fig. 3. Under chassis view of the receiver showing component parts layout.





International SHORT-WAVE

Compiled by KENNETH R. BOORD

E ARE pleased this month to dedicate the ISW Department to the British Far Eastern Broadcasting Service, Singapore, British Malaya. Thanks to Miss Margaret Ballingall, program executive of the station's staff, and to Paul Kary, Pennsylvania, for this information.

BFEBS grew out of a wartime radio station which was set up in New Delhi, India, by the British Ministry of Information's Far Eastern Bureau. This was a propaganda station, broadcasting to enemy-occupied countries in Asia. It shared the studios of All India Radio. When the war with Japan ended in August 1945, the Far Eastern Bureau was partly dissolved and was partly merged with the Foreign Office's Far East Publicity Division (FEP) which was then working in Kandy, Ceylon, at the Supreme Commander's Headquarters (HQ South East Asia Command).

During October-December 1945, HQ SACSEA moved to Singapore, and with it went the FEP Division. A small radio staff came from Colombo. Ceylon, and from New Delhi. Early in December broadcasting on a small scale was started by FEP, using the Cathay Building studios in Singapore and transmitters of the British Military Administration (Malaya). Incidentally, BMA is now Radio Malaya. Identification of BFEBS became "This is the Far Eastern Service of South East Asia Command calling in the 31-41-metre bands." Programs lasted only one and three-quarters hours daily and consisted of broadcasts in English, Dutch, and Japanese. Later in December, Siamese and Indonesian periods were added, giving the station two and a half hours of transmission daily. BMA frequencies used were 9.548 and 7.220.

In the meantime, two SWB-11 transmitters were being shipped to Singapore from India. They were installed on Singapore Island. Delays were numerous, due to breakages in transit, non-arrival of replacements, and a strike of the employees of the local power company. But by January 19, 1946, power had been applied to one transmitter for testing, and erection of the antenna system had been completed. On February 4, the first transmitter began regular operation on 11.735, and the second went on the air on February 25 on 6.770. Two more transmitters were "allegedly" on the

From January 30 the station had been broadcasting from its own studios on Thomson Road, and a distinct improvement in technical quality was noticeable. An extended program-of four hours' duration-came into operation on February 25, transmitted on 6.770 and 11.735.

Programs were intended for non-British countries in South East Asia. Malaya itself being served by BMA, Radio Malaya. BFEBS concentrated on reliable news bulletins-served by an efficient monitoring unit—and talks on many aspects of Britain and the British way of life. Program staff was small. The British members were mostly BBC-trained, but specialization was impossible for everyone had to do a bit of everything. The pace was feverish, the hours long, and illness repeatedly cut down personnel numbers. On one memorable occasion, an overworked woman announcer "took hysterics" when about to enter the studio to read the news. The Chief Engineer snatched the bulletin from her and read it in a strong Midland accent, and so saved the day! The supply of phonograph records was pitifully small and shipments from Britain took many months to reach Singapore. The station had no satisfactory material from which to write talks and had to adapt articles from

magazines and newspapers, with copyright hanging like an angry cloud in the background. It was difficult to keep up with requirements, and almost impossible to forge ahead. For example, Miss Ballingall cites a staff report dated May 25, 1946, which said: "Mr. S. (program director) will be going into hospital on Monday for a short course of treatments for dysentery. Mr. B. (announcer, program builder, talks writer) was admitted to hospital on Sunday and expects to remain there for 10 days. Miss O. (announcer, program builder, talks writer, and general organizer) collapsed twice on Friday and was unable to go on duty. Mr. W. (announcer) is still in hospital. Miss M. (record librarian) has been on sick leave since May 11."

Mercifully, the Asiatic staff worked away quietly and well-and in April the station welcomed three Indonesians from Java who initiated a specially-simplified program in Indonesian for village listeners. This had a great deal of success, and the Englishprogram writers also tried to keep their material clear and straightforward so as to appeal to listeners to whom English was pretty much a foreign language.

From June 1, programs were announced as "The Voice of Britain," and all mention of SEAC was omitted. (Continued on page 121)

Through the courtesy of O. Lund Johansen, Copenhagen, publisher of the "World Radio-Handbook," we present this picture from Radio Addis Ababa in Ethiopia. The announcer at the microphone is Miss Romane Worke Karaheen. Addis Ababa transmits on 9.620.



November, 1948



You can start "selling" your customers on the sidewalk in front of your store with cleverly conceived and executed displays.

receives a considerable percentage of its business from "walk in" unpremed-

Much consideration has been given to this subject, but perhaps not enough in practical rather than the theoretical approach. This article will discuss both phases, with some concrete practical applications shown.

The best way to get a customer into a small store, is to have him see something that appeals to him in the window display, either from the viewpoint of a bargain or that will strike him as being particularly desirable. The main problem then resolves itself into getting the pedestrian to look at the window display. This article cannot specify a "bargain" or unusually desirable object as this depends upon location and type of merchandise handled. This article can and will explain how to "stop that pedestrian" so that he will look at your window display.

The first axiom that applies is that "static" window, irrespective of its dressing, will rarely have the appeal of an "active" window. By "static" we mean a window with no change of light, sound, or motion. A "static" or non-changing object does not register on the mind or eye of anyone engaged in thinking or talking as he or she passes your store. That is why stop lights, aircraft and aircraft marker lights blink; they are thus drawn to the attention of the individual quickly.

As indicated above an "active" window must be used. Where possible, participation of the pedestrian in causing the action is very excellent and will cause more personal interest and inspection of the window display.

The three phases of light, sound, and motion will be discussed separately as each has its good and bad features.

Light is limited in its uses, especially during the daylight hours. Turning the window lights on and off by means of an automatic switch is not good.

Having the pedestrian operate the lights by walking in front of the window (by photo or capacity relay) is not much better. In both cases there is nothing in the window display to attract and hold attention. Light, when used in a window, should consist of a trick or novel device intriguing to young and old alike. Two good versions are the trick light bulb which lights without any connecting wires or the horn gap traveling arc. The trick electric light bulb may be done several ways. The first is to remove the base of the lamp and short the wires, replacing the base with glue. If this lamp is placed on a dish and the dish placed on a concealed electro-magnet

Various pieces of "crowd stopping" equipment that can be operated with capacity relay unit diagrammed in Fig. 3.

	ELECTRIC TRAIN
	MYSTERY LIGHT
	HORN GAP ARC
CAPACITY RELAY	MISCELLANEOUS OPTICAL EFFECTS
	BLACK LIGHT
	MUSIC
	RECORDED ANNOUNCEMENTS

(or coil) the induced e.m.f. will cause the lamp to light. This method is needlessly expensive. A simpler and almost as good solution is the following: A 25 watt colored lamp of the round glass type must be used. Here wires are soldered to the base of the lamp and the lamp is placed on a cloth and supported by sand all around the lamp. Then the base from another lamp is glued on to the top of the colored lamp. The colored lamp then looks as if it is resting, base up, on a pile of sand. This is shown in Fig. 1. A blinker should be used with the light.

enter your store to shop.

The horn gap traveling arc is good day or night. It possesses all three pedestrian-stopping features—light, sound, and motion. Two copper rods or pieces of tubing are supported on high voltage standoff insulators, spaced several inches apart. These tubes, standing vertically, are bent in towards each other to within about an inch and then out about four to six inches and then carried some 20 to 24 inches high. Any good neon transformer of about 15,000 volts is connected to the bottom of the horn gap. A neon type transformer must be used, no other type is suitable. With the power on, an arc will start across the narrowest part of the horn gap and will rise to the top of the horn and will go out with a pop. The spacing of the horn gap should be adjusted so

that an arc just starts at the bottom of the horn; this depends upon the transformer voltage. Under these conditions of operation the transformer would overheat under continuous operation, so some means must be supplied for an operation cycle of about one or two minutes, two to four minutes off. This horn gap is very spectacular and will attract pedestrians.

Another light version, not too applicable for daytime, is the use of ultraviolet (black light) lamps to cause interesting things to happen when the tungsten lamps are shut off and the ultraviolets go on. This should be done automatically every few minutes. Fans painted with ultraviolet paints, or trick scenery is effective.

One last but important use of light is the cathode-ray oscilloscope. With a microphone in front of the window and an oscilloscope inside, facing out, an invitation to "See Your Voice" is quite a crowd gatherer.

Sound has few uses. Music or speech as played over a p.a. system does not attract much attention to the store windows. The sound to be effective should apparently emanate from the store window, or in any case be directly connected in some way to the window. One method is sound over a light beam. Using a phonograph to modulate a flashlight bulb or neon bulb, this light is focused onto a photocell and a high gain amplifier which plays the music over a speaker in front of the store. To be effective the light beam must be carried through the plate glass window where the pedestrian can interrupt the light beam, as per printed instructions, and thus stop and start the music. This method is shown in Fig. 3.

Motion is probably by far the best method of gathering a crowd of pedestrians. A crowd grouped around a window in itself attracts other pedestrians and motorists. Getting the gathering started is the hard part. Normally a person will not hesitate

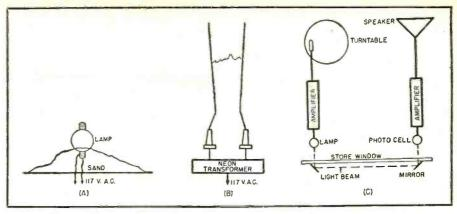


Fig. 1. Three versions of popular "crowd stoppers" discussed in the text.

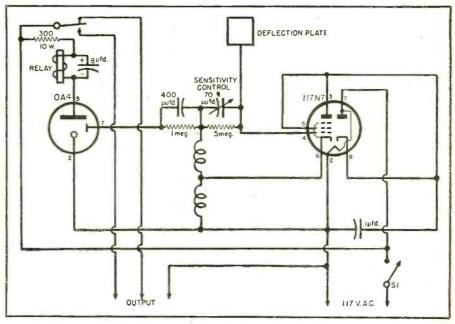


Fig. 2. Circuit diagram of an easily-constructed capacity relay unit.

too long at a window irrespective of the attraction unless he can participate. A capacity relay may be used to enable our "customer" to participate. The capacity plate (or detection plate) is camouflaged in the window as shown in the photo taken of the *Ideal Radio & Appliance Store*'s display in Los Angeles. The plate says, "Touch Here (Continued on page 154)

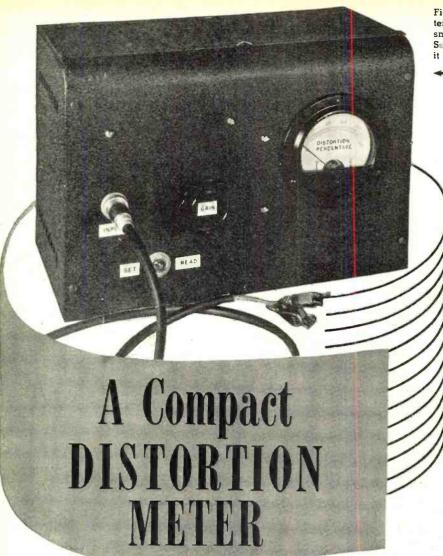
This group assembled in front of the show window was attracted by a television console in operation during evening hours.



A capacity operated relay that is always a good attraction for customers. The metal sign helps conceal circuit wires.



November, 1948



Complete details on an easy-to-build, tubeless, and batteryless test unit. Instrument is direct reading and as simple to use as any voltmeter.

MPLIFIER servicemen do not question the importance of distortion measurements. But the actual making of these measurements continues to be an untackled job in most shops where audio equipment is checked. While most servicemen are quick to admit that ear estimates of distortion are miserably inadequate, they maintain that oscilloscopic methods of distortion measurement are too complicated and slow and are poorly explained in semi-technical literature.

We have talked with a large number of servicemen on the subject and learn that most of them want to measure distortion and are willing to build a *simple*, inexpensive meter for the purpose. However, they insist that a suitable distortion meter have the following features: (1) be as simple to operate as a non-electronic volt-ohmmeter; (2) give direct readings of distortion percentage, therefore require

no calculations in its ordinary use; (3) operate without tubes, batteries, or power supply; and (4) require no complicated laboratory equipment for adjustment and calibration.

With these requirements in mind, we undertook the design of a simple distortion meter, the constructional details of which are given in this article. This meter is not a precision laboratory instrument, but its accuracy is comparable to the usual run of home-made radio test meters and it will be found entirely adequate for the busy serviceman. The indicating meter (reading direct in distortion percentage) is actuated by a germanium crystal diode, so no tubes, power supply, nor zero adjustment is required.

Operation of the instrument is based upon a simple principle used in several commercial distortion meters. With the thought in mind that an un-

Fig. 1. The completed home-built distortion meter, ready for use. Note the few controls and small size of the instrument. The range switch, Sz. Fig. 4. is not shown on this assembly since it was added later as an extra refinement.

By RUFUS P. TURNER WIAY

derstanding of how the meter operates will enhance its usefulness to the user, we devote the next few paragraphs to an explanation of the operating principle.

Operating Principle

Fig. 2 shows the functional setup of apparatus for checking audio amplifier distortion. The distortion meter is the portion of the circuit enclosed within dotted lines. A test signal from a low-distortion audio oscillator is fed into the input terminals of the amplifier under test. The distortion meter is connected to the voice coil of the loudspeaker. If the test is to be noiseless, the speaker voice coil may be replaced with an equivalent load resistor.

Operation of the test circuit is explained in the following manner: Amplifier output voltage is applied to the distortion meter circuit. The bridged-T network (comprised of choke coil CH_1 identical condensers C_1 and C_2 and resistor R) suppresses the fundamental frequency of the amplifier output signal but allows the harmonics to pass with very slight reduction.

The output voltmeter accordingly will be deflected, to all practical intents and purposes, only by the voltage due to the total harmonics present in the amplifier output, and this meter may be graduated in distortion units. The input voltmeter, on the other hand, will read the voltage of the complex audio wave (fundamental and harmonics, depending upon phase relations between the various components). The prime purpose of the input voltmeter is to standardize the input voltage at a certain value upon which the calibration of the output voltmeter depends. The ratio of the voltmeter readings will give the distortion factor with sufficient accuracy for amplifier service applications. If distortion percentage readings are taken directly from a special scale on the output voltmeter, the input voltage must always be set first to an agreed standard value.

All distortion measurements with this type of distortion checking circuit must be made with the test oscillator set to the null frequency of the CH_1 - C_1 - C_2 -R network. Other frequencies may be employed, however, if the bridged-T circuit values are altered properly to provide null points at those frequencies. By proper selection of choke CH_1 , with respect to condensers

 C_1 and C_2 , the bridged-T network can be designed for complete removal of the fundamental frequency with negligible effect upon the harmonic frequencies.

From the foregoing explanation, it is seen that this type of distortion-measuring circuit is a distortion totalizer. That is, it indicates the total distortion voltage, rather than evaluating the various harmonics separately. It is this total distortion which is of chief interest to the amplifier serviceman.

Circuit Simplification

The distortion-measuring circuit in Fig. 2 can be simplified by eliminating one of the voltmeters. Input and output voltages then may be read successively on the remaining meter scale by arranging to short-circuit choke CH_1 when reading input voltage. A simple arrangement for accomplishing this result is shown in Fig. 3. The switch, S_1 , is closed to read input voltage and opened to read output voltage (distortion).

A full-wave square-law v. t. voltmeter usually is employed as the indicator in the distortion-measuring circuit. This type of voltmeter has found favor since it gives good accuracy when used on voltages of complex waveform. The full-wave square-law instrument does not discriminate strongly against the harmonics pres-The circuit may be simplified still further, however, by employing a germanium crystal diode and d.c. microammeter in place of the v. t. voltmeter (see Fig. 3). While the crystal-microammeter combination forms an average-reading voltmeter which reads only the positive half-cycles, the harmonic error of this type of meter is not prohibitive in service test applications, provided the signal voltage is kept high enough to give linear response. We can get along with reading only positive half-cycles, since in the usual run of amplifier service practice the second harmonic (which, like the other even-numbered harmonics, shows up on the positive halfcycle) usually is the predominant and most troublesome distortion compo-Also, the odd-numbered harmonics tend to distort the wave symmetrically; that is, they affect both positive and negative half-cycles in the same way.

Complete Instrument

The finished distortion meter, employing the principles just explained, is shown in Figs. 1 and 5. The circuit schematic is Fig. 4A.

The bridged-T network components

The bridged-T network components $(C_1, C_2, CH_1, \text{ and } R_2)$ have been selected for 400-cycle operation. Distortion measurements accordingly must be made at that frequency. A single-frequency test will be useful and adequate in most cases. However, the null frequency of the network may be shifted, if the operator desires, simply by changing the capacitances. For example, 1000-cycle operation will be ob-

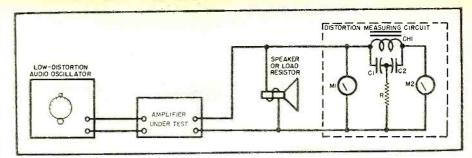


Fig. 2. The equipment setup which is used for distortion checking.

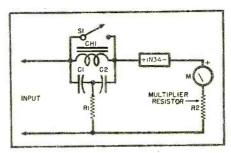


Fig. 3. Single-meter circuit.

tained if C_1 and C_2 are changed to .02 microfarad each. The bridged-T circuit shown in Fig. 4A offers almost no attenuation to the 2nd, 3rd, and 4th harmonics of 400 cycles.

In its "SET" position, switch S_1 short-circuits the network to permit adjustment of the input voltage, by means of gain control R_1 , to the full-scale value of the meter. In the "READ" position of switch S_1 , the network is in the circuit to remove the fundamental frequency.

The audio-frequency voltmeter consists of the 0-100 d.c. microammeter, M, a 1N34 crystal diode, and multiplier resistor R_3 . The specified microammeter has two advantages: It provides a voltmeter with fairly high input resistance, and its 0-to-100 scale may be read directly in percentage dis-

(Continued on page 164)

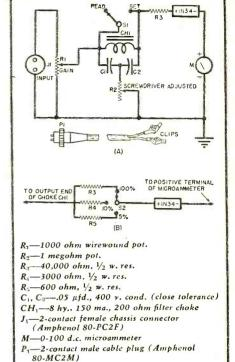



Fig. 4. (A) Circuit diagram of distortion meter. (B) Circuit of meter range switch.

S_S.p.d.t. toggle sw.


–S.p. 3-pos. range sw. –1N34 crystal diode

Fig. 5. Inside view of instrument. All components are mounted on back of front panel.



NODERN TELEVISION RECEIVERS

By MILTON S. KIVER



Part 8. A discussion of the various coupling networks used in TV receivers and video i.f. alignment procedures.

oUPLING networks between stages in the video i.f. system of modern television receivers use either stagger-tuning, transformer windings, or complex arrangements of condensers and coils. In the previous article, we considered the various forms of stagger-tuned and transformer-coupled networks; now let us turn our attention to complex-coupled systems. Into this category fall such receivers as Philco, DuMont, Stromberg-Carlson, and United States Television.

In the *Philco* video i.f. system, Fig. 1, all interstage circuits are capacitively coupled. Thus, L_1 leading to the input i.f. amplifier transfers its energy to L_2 through C_1 and C_2 . For alignment, L_1 and L_2 are peaked to different frequencies and then C_2 is adjusted to provide the desired bandwidth. The trick here is to achieve the proper bandwidth without permitting any appreciable dip to appear in the center of the response curve. In this input network, all signals between 28.1 and 22.1 mc. are permitted to reach the amplifier tube, 6AG5. The audio i.f. signal is then transferred to the audio

system from the plate of the input i.f. amplifier. In the second coupling network located between V_1 and V_2 , the accompanying audio i.f. voltage is sharply attenuated by the trap consisting of L_3 , C_4 , C_4 and R_1 . (The reader will recognize this as a Bridged-T network). L_4 , L_5 , and C_5 form the video i.f. coupling network similar to L_1 , L_2 , C_1 , and C_2 . The bandpass of this network is restricted to the 4.0 mc. required by the video i.f. frequencies.

The third coupling network between V_2 and V_3 is similar to the second circuit but the trap frequency is now at the adjacent sound carrier frequency (28.1 mc. in this instance). The final coupling network between V_3 and the video detector is without a trap. Additional trap circuits do exist in this receiver but they are situated beyond the video detector. 26.6 mc. is the video carrier i.f. value.

The gain of the first two amplifiers, V_1 and V_2 , is automatically controlled by an a.g.c. voltage. The contrast control is completely divorced from the a.g.c. system, being located in the cathode leg of the final video-frequency amplifier feeding the cathode-ray

tube. *United States Television* employs a similar circuit in some of their earlier models.

Stromberg-Carlson, in the 10" CRT receivers, uses the interstage coupling system shown in Fig. 2. Between each stage there are two sets of permeability tuned coils, capacitively coupled to each other. There is no direct inductive coupling between the coils. In each case the coils are peaked to provide the desired bandwidth. Five traps remove possible interference from higher and lower adjacent channels in addition to the sound signal of the channel being received. The first three i.f. stages contain both audio and video signals, necessitating a 5.0 mc. response. Due to the presence of the audio signal, the trap circuits in these stages remove only the audio and video carriers of the adjacent lower channel. After the audio has been separated and transferred to its own system, a sound trap (21.6 mc.) is introduced. At the same time a trap for the video carrier of the adjacent higher channel (20.1 mc.) is also placed in the circuit. The 20.1 mc. trap is purposely inserted beyond the audio separation point because it tunes quite close to the audio carrier frequency (21.6 mc.) and it would attenuate the audio signal if placed in

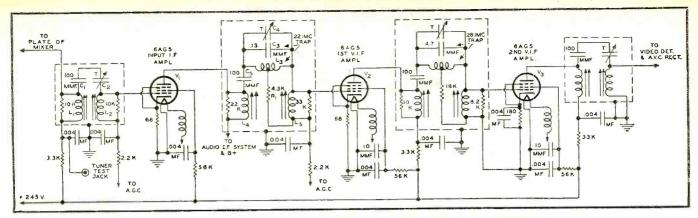


Fig. 1. The video i.f. system employed by Philco Corporation in its line of television receivers.

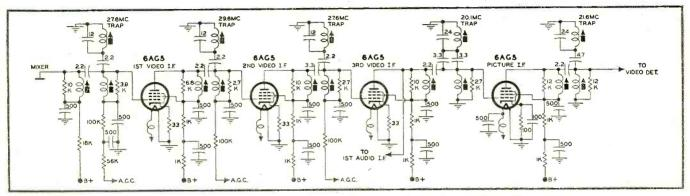


Fig. 2. The video i.f. system used in the 10 inch series of Stromberg-Carlson video receivers.

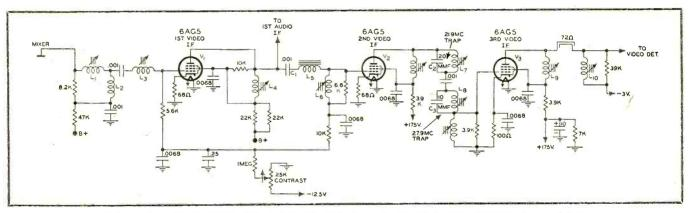


Fig. 3. The complex-coupling network employed in Stromberg-Carlson's 12 inch CRT series receivers.

a stage handling the audio voltage. The presence of the 29.6 mc. trap is unusual since generally only a 27.6 mc. trap is employed to reduce any possible interference arising from adjacent higher channels. The manufacturer probably felt that an additional trap here would help reduce even the strongest interference that might be encountered from this source.

Stromberg-Carlson's 12^n CRT television receivers use an entirely different arrangement—one which is very similar to the system found in DuMont sets. The basic circuit, which is found also in DuMont model RA-103 sets, is shown in Fig. 3. The complex coupling network between the converter and the first i.f. amplifier tubes employs a common inductance, L_2 , to couple the energy from L_1 to L_3 . In the second interstage coupling unit, the transfer

of energy between L_1 and L_6 occurs through L_5 . C_1 , and its equivalent in the first network, serves merely to block the passage of d.c. from the plate of the preceding tube to the grid of the following tube. In this second transfer network, too, the audio i.f. is picked off and applied to the 1st audio i.f. stage. In the third interstage network, two parallel resonant traps are placed in series with each other and the signal. L_7 and C_2 are peaked to 21.9 mc. (the accompanying sound) while L_8 and C_3 are resonated at 27.9 mc. (the sound carrier of the adjacent lower channel). These are the only two traps besides the audio pick-off circuit. The final coupling network between the third i.f. amplifier and the video detector is unique in that it employs the capacitance and inductance of a short section of 72-ohm transmission line to couple the signal from L_0 to L_{10} . The over-all response of this system is 4.0 mc. with sharp attenuation at either end of the response curve because of the trap circuits. This system is best adjusted by first aligning each stage separately and then running a check on the entire system. The type of response curves that can be expected at each point will be noted when the alignment procedure for i.f. systems is discussed.

The video i.f. circuits for the Du-Mont models RA-101 and RA-102 (shown in Fig. 4) will present no additional problems since each of the circuits has already been discussed.

Video I.F. System Alignment

Alignment of the video i.f. coils (or transformers) and the trap circuits is one of the first adjustments made in

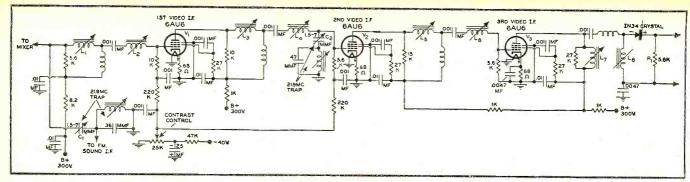


Fig. 4. The video i.f. section of the DuMont Models RA-101 and RA-102 television receivers.

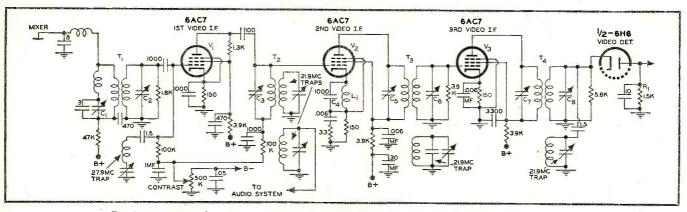


Fig. 5. The video i.f. system employed in General Electric Company's Model 802 video receivers.

a television receiver. As noted previously, the ideal form of the video i.f. response is established by the type of transmission that has been standardized by the FCC and each i.f. system is adjusted until its response is as close as possible to this desired form. Where the manufacturer specifies curves which deviate from the ideal form, the reason can generally be traced to one of the following:

- 1. A compromise between economy and the most desirable image.
- 2. The use of a 7 inch (or smaller) C.R.T. Video i.f. bandwidths as low as 2.5 mc. will produce an acceptable picture on screens 7 inches in diameter or less.
- 3. Compensation at various sections of the response curve in order to offset excessive losses at other points in the signal path. (Thus, peaking the high-frequency end

of the curve is sometimes suggested by the manufacturer in order to offset losses of these frequencies in other circuits of the receiver.)

The equipment required for a complete alignment includes:

- 1. A sweep signal generator possessing a tuning range from 15 to 30 mc. and a sweep width of at least 6 mc.
- 2. An AM signal generator; that is, one capable of generating one signal at a time. Desired tuning range—15 to 30 mc.
- 3. An oscilloscope.
- 4. A v.t.v.m.

Items 1 and 2 need not necessarily have the limited frequency ranges specified. More probably—and certainly more economically—these ranges would be part of a more extensive coverage incorporating the r.f.

frequencies as well. When the serviceman sets out to purchase test instruments -especially signal generatorshe should list all frequencies ordinarily encountered in his service work and then attempt to obtain an instrument capable of covering as many of these frequencies as possible. Not only will this permit the work

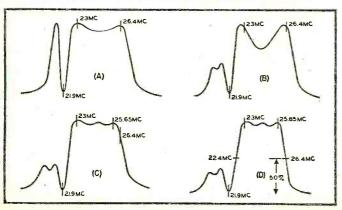
bench to remain as uncluttered as possible, but it often reduces the total expenditure. A scope, a sweep generator, and a television set on one bench will leave very little space for any additional equipment.

To the man who has been accustomed to working on AM sets, the necessity for employing an oscilloscope to align and adjust a television set is sometimes open to skepticism. After all, visual alignment is not essential to the adjustment of AM sets. However, there are several important differences between AM sound receivers and television receivers. In the first place, the bandwidth of an AM sound i.f. system does not exceed ±5 kc. Thus, a simple peaking adjustment of the i.f. coil or transformer will permit as accurate an adjustment as we ordinarily require. In television sets the bandwidth is 4.0 mc. or wider and peaking a coil to cover a bandpass this wide is not practicable. Second, AM sound signals are transmitted with identical upper and lower sidebands. In the receiver, peaking of the coils produces an equal response on either side of this peaking frequency and both sidebands receive equal amplification. In television broadcasting, only the upper sideband is present in its entirety. This requires a non-symmetrical response in the receiver. Again we come back to the basic difference between sound and video i.f. systems, namely, form of the i.f. system response curve. There is no quick and simple method of aurally checking a video i.f. response. You must see the curve to determine whether or not it has the proper form.

(Continued on page 137)

RADIO & TELEVISION NEWS

Fig. 6. The response curves of the G.E. video i.f. system shown in Fig. 5. See the text for explanation of curves.



FIFTS MCGEES 8-PAGEAD

THE ZENITH OF RADIO PARTS
VALUES - MANY ITEMS AT
LESS THAN JOBBERS COST
THOUSANDS LIKE THESE
LISTED BELOW—

15 INCH P. M. SPEAKER HOTTEST BUY OF THE YEAR NEW 1948 PRODUCTION

P. M.
SPEAKER
THE YEAR
DUCTION
STOCK NO. 15-KR

FOR "JUKE BOXES"

AT THIS SENSATIONAL PRICE

\$10⁹⁵ two \$19⁹⁵

MADE BY A NATIONALLY KNOWN MFR.

15-INCH PERMANENT MAGNET SPEAKER SCOOP OF ALL TIMES

Pre-War or Post-War, you never bought a speaker like this, for such a scoop price. Made by a nationally known builder of fine speakers. A full 15" 12½ oz. Alnico V magnet speaker of juke box quality, Has standard 8 ohm volce coil. Will take up to 18 watts average or 25 watts peak. Here is a speaker that will bring out those low notes. Latest 1948 production; not line through-outs. Every speaker is guaranteed new and perfect. We may not be able to continue this offer for long, so place your order now. Stock No. 15-KR. Weight 11 lbs. A \$25.00 value for only \$10.95.

THE KING JUKE

35 WATT 15 INCH P. M. SPEAKER

WORLD'S FINEST JUMBO SPEAKER VALUE

Model 15-L8, 15", 21% oz. Alnico V magnet PM speaker. Will take 35 watts with ease. Thousands of dollars were spent in building the fine tools to produce this speaker. The 8 ohm voice coll is 1\%" in diameter and has been heat treated and plastic coated. Constructed to eliminate loose yoice coils, wires and warping. Made by a renowned builder of fine speakers. Truly the King of juke box speakers. Weight 15 lbs. Net Price \$19.95, 2 for \$38.00.

OUR LOW PRICE ON THE "KING JUKE" \$1995 TWO \$3800

MAGNAVOX

ESPECIALLY MADE

6½ inch 1800 ohm field Magnavox speaker with 6V6 output. A fine replacement speaker.

\$795

UTAH

Heavy duty 5 inch Utah 450 ohm field and hum bucking coll. 50L6 output transformer attached.

\$189

PERMAFLUX

5 inch Permaflux speaker with 1½ oz. Alnico V magnet and 50L6 output transformer attached:

\$149

UTAH

5½ inch Utah speaker with 3.15 oz. Alnico V magnet and 3Q5 output transformer attached. Made for the overseas Zenith. Order a \$195

MCGEE RADIO CO. 1225 MCGEE ST.

THE SPEAKER FOR HIGH FIDELITY

Designed by one of America's finest speaker builders, for FM high fidelity radios, record players and P.A. systems. This speaker is incorporated in radios selling in the \$500.00 bracket. It is especially designed 12" Alnico V magnet PM with built-in 3" Alnico V tweeter. The high-pass filter is concealed under the pot cover. Just hook to any 8 ohm voice coil. (Will hook in place of any house radio speaker, as most speakers have 8 ohm voice coils), only two wires to connect. Will handle approximately 18 watts. This co-axial PM speaker should sell for \$35.00. Why buy an ordinary speaker, when we are offering a co-axial Alnico V PM for only \$12.95? Latest 1948 production, not surplus. All speakers are guaranteed new and perfect. Stock No. 4-12X. Weight 8 lbs.

DUAL SPEAKER SYSTEM WIDE RANGE RESPONSE

50 TO 10,000 C.P.S.

• EASY TO INSTALL

A PRICE YOU CAN AFFORD

12-INCH COAXIAL ALNICO V P.M. SPEAKER

TWO IN ONE

FREQUENCY RESPONSE 50 TO 10,000 CPS

REGULAR \$27.50 LIST

EACH

FOR \$



STOCK NO. 4-12X

OUR LEADER



Model 12-RN-Our leader 12" coaxial PM speaker, with 3" tweeter. Equal to above model 4-12X except tweeter will not respond to as high a frequency. Matching network is built-in; hook to any 8 ohm output. Will take 15 watts. Weight 12 lbs. Net \$9.95, 2 for \$19.00.

A 5" P.M. 6 INCH AND LARGER SENSATIONAL PRICES

6" 1.5	oz. Alnico V	PM s	peaker	\$1.49
	oz. Alnico V			
	oz. Alnico			
6x9" 3.1	6 oz. Alnico	V PM	speaker	. 2.98



1948 PRODUCTION 4" and 5" and 6" P.M. SPEAKERS

Unbeatable Prices McGee offers the answer to your replacement speaker problems.

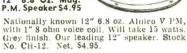
All fully guaranteed first line run (not odds and ends), with Alnico V magnet and standard RMA 3.2 ohm voice coils. Made by the Perfection Speaker Company. Cadmium plated with dust cover and output transformer bracket. The small size pots make them adaptable to light fitting places. All sizes have the make them adaptable to tight fitting places. All sizes have the same size magnet width and depth. 2½" pot size only 1¼" by 1¾". Packed 24 to the case. These are the choice of our local service crowd.

3½" square frame 1 oz. magnet speaker\$0.	99
4" square frame 1 oz. magnet speaker	99
4" square frame 11/2 oz. magnet speaker	19
5" round frame I oz. magnet speaker	99
5" round frame 11/2 oz. magnet speaker 1.	19
6" square frame 1 oz magnet speaker	
6" square frame 1.47 oz. magnet speaker	69

"OUR LEADER" IN 12" P.M.'s

Only \$495

12" 6.8 Oz. Mag. P.M. Speaker \$4.95



12" 12 Oz. Mag. Will Take 20 Watts \$8.95 Super heavy duty 12" 12½ oz. Alnico V magnet PM with 1½" with 8 ohm voice coil. This speaker is equal to 60 oz. of old type magnet. Will take 25 watt peak. Stock No. CH-13—\$8.95; two for \$17.00.

THEATRE TYPE TWIN SPEAKER, \$29.95 With "University Lab" Tweeter PLUS CINAUDAGRAPH 15" P.M.



Our sound laboratory has assembled this fine speaker combination. A super heavy duty 15 inch cinaudagraph Alnico V PM and a University Lab. trumpet type high frequency tweeter. Ready-cut plywood baffie and cut to fit grill cloth. All you do is bolt speakers to the baffie and connect in the 4 mfd. high pass filter. This combination will take 35 watts of audio and reproduce 40 to 10,000 cps. A speaker combination of theatre quality. Stock No. BW-31., Net \$29.95. If a baffie cabinet is desired, order the L-25 below.

University Lab. high frequency tweeter trumpet with connecting instruction. Same tweeter as used on the above theatre combination.

\$11.76

\$11.76



A \$75.00 VALUE LIST

WALNUT 15" BAFFLE, \$19,95 FLOOR MODEL

Heavy Rattle Proof Construction

Walnut floor type speaker baffle. Size 12x22x26 inches. Will accommodate either 12 or 15 inch speakers. Air relief cutouts in corner of grill. Weight 30 lbs. A \$25.00 value for only \$19.95. Stock #L-25. Net \$19.95. Why not order one of these with any of the speakers listed in adjacent copy?

A SPEAKER FOR YOUR EVERY NEED

At a Bia Savina

At a big saving
10" 4 oz. Alnico V magnet PM speaker\$3.95
10" 7 oz. Alnico V magnet I'M speaker
12" 7 oz. Alnico V magnet PM speaker
For radio set and amplifier use. 12" 15 watt, 8 ohm voice coil Alnico
V PM. A scoop for \$4.95, 5 for
4" 450 ohm field speaker
5" 450 ohm field speaker, 1.89
4" 4 ohm field speaker for auto sets
5" 4 ohm field speaker for auto sets
5" 450 ohm field speaker, with output transformer to match single
50L6 tube
8" 450 ohm field speaker with output transformer to match single
6V6 tube
8" 1000 ohm field speaker
6" square 1000 ohm field speaker, with 7000 ohm output transformer. 1.95
12" RCA 450 ohm field speaker, ideal for console radio replacements 4.95

P.M. SPEAKERS with FAMOUS ADJUSTABLE CONES "The Finest Money Will Buy"

The voice coils on these speakers are mounted to an adjustable metal rim, The cream of the speaker that can be shifted several thousandths of an inch. The cream production. Nationally famous maker. More output per watt.

5" 1½ oz. Alnico V magnet PM. \$1.49 ½" 2.15 oz. Alnico V magnet PM. 1.98 6" 2.15 oz. Alnico V magnet PM. 2.49 6" 2.15 oz. Alnico V magnet PM. 3.98 6" 2.15 oz. Alnico V magnet PM. 6.95 5 1/2" 2.15 oz. Alnico V magnet PM. 1.98

AUTO REPLACEMENTS

A red hot McGee special. Latest 1948 production Magnavox auto radio replacement speakers. Same as used in original equipment. 4 ohm field and standard voice coils. Every speaker is guaranteed. They will take the wallop of any car radio.

6 IN. SQUARE 4 OHM FIELD	\$2.49
7 IN. 4 OHM FIELD	2.98
8 IN. 4 OHM FIELD	2.98
6 x 9 IN. 4 OHM FIELD	



5"	8	oz.	Alnico	3	magnet	speaker,	net	\$1.79
8"	12	oz.	Alnico	3	magnet	speaker,	net	2.98
.0"	20	oz.	Alnico	3	magnet	speaker,	net	4.95
2"	20	oz.	Alnico	3	magnet	speaker,	net	5.95

DOWN

TO EARTH PRICES

5000 Famous Magnavox permanent magnet Al-nico 3 speakers. We are offering these first quality speakers to you, practically at manufac-turers prices. These are latest 1948 production. All are quaranteed to be perfect; no rubbing cones.

McGEE RADIO COMPANY ORDER FROM THIS AD PRICES F.O.B., K.C.

SEND 25% DEPOSIT-BALANCE C.O.D. 1225 McGEE ST., KANSAS CITY, MISSOURI

1

RAD O TUBES

250,000 TO SELL. DEALERS ORDER AT THESE LOW PRICES.

Every tube quaranteed.

100 CARTONED

and GUARANTEED RADIO TUBES

for only \$35.00

Popular GT tubes. All individually cartoned and branded Hy-Vac. Guaranteed best quality. Full replacement. These tubes meet the ever-growing need for low-cost service replacement and counter sales. Over 800,000 sold. A scoop item for the service

117P7 GT	6A7	3 V 4	35L6 GT	5Y3 GT
32L7 GT	47	6C5	35 Z 5 G T	6K6 GT
12A8 GT	12F5 GT	12SA7 GT	50L6 GT	6Q7 GT
12K7 GT	658 GT	12SK7 GT	6K7 GT	6V6 GT
25 Z 6 GT	6P5 GT	12SQ7 GT	6A8 GT	6X5 GT

39c EACH IN SMALLER QUANTITIES

6SA7 GT	117 Z 3	1 L 4	12A6	6BA6
6SD7 GT	12AT6	1U4	12SF7	6BE6
6SK7 GT	12BA6	1R5	6F5	6AT6
6SN7 GT	12BE6	155	6J5	6X4
6SQ7 GT	35W4	3 Q 4	6SJ7	6BJ6
25L6 GT	35B5	3\$4	12SJ7	6AK5
7017 GT	50B5	1B4	6AJ5	6BH6
117L7 GT	1T4	12K8	6SF5	80

49 EACH FOR 75% RADIO TUBE NEEDS

BETTER BUY THOSE 12, 50 & 35 VOLT TUBES NOW BEFORE PRICES RAISE

EVERY TUBE GUARANTEED STANDARD BRAND-CARTONED AND UNCARTONED

		A O		
12AH7	6K7	6SL7	12SG7	12807
27	9001	6SN7	12SH7	12SR7
26	9002	6SG7	12SJ7	50L6
78	9003	6SR7	12SA7	12SK7
76	1625	6V6 GT	12SL7	25L6 GT
3S4	6SA7	6X5 GT	12807	35L6 GT
5U4G	6SC7	6AB7	1 T 4	35Z5 GT
5 Y 3 G	6SF7	12AT6	1 R5	35W4
6AC7	6S Q 7	12BA6	185	50B5
6C5	6SH7	12BE6	6R7	2525
6H6	6SJ7	12H6	6L7	252 6
615	6SK7	1235 GT	7 Z 4	

50,000 LOCTAL TUBES GENUINE

100 FOR \$4500

GUARANTEED-MANUFACTURERS 1ST LINE

35 A5	1497	7 E7	7A7	7 Z 4
50A5	14B6	7H7	7F7	7 4
35 Y 4	1407	7 C 7	7N7	1201
14A7	7 E 5	7 B6	7C5	

The above loctal tubes were made by the originator of loctals. 1st grade and guaranteed, full replacement. A purchase of 50,000 enables us to offer these \$2.20 list tubes to you for only 49c each; \$45.00 per hundred.

ă

6L6 METAL TUBES 49c

New metal WAA 616 tubes. Good except are rosty due to storage in a damp place. 49c each, 10 for \$4.50.

128G7, WAA metals, good, but rusty, 19c each, 10 for \$1.50.

First line metal OZ4. This is a hot value at only 69c, 10 for \$6.50.

61.6 metal glass or popular GA, while they last \$1.09, 10 for \$10.00.

SUPERHET BROADCAST TUNER for connection to phono amp, or P.A. system. Compact chassis 5x3½x3 inches. May be mounted inside the record player cabinet. Requires only three connections to amplifier. Uses 68x7 or 128X7 and crystal diode. Complete with tubes, loop antenna, dial and instructions for connecting to any amplifier. Net \$7.95. Specify if tuner is to be used with AC or AC-DC type amplifier.



1

1

8

ı

-

1

Guaranteed first line manufacturer tubes Tungsol or Hytron in factory packages. 100 to the carton. These tubes list at \$1.65. Figure the saving at a discount of better than 60-10-10-and 10, actually less than present day manufacturers cost. Sorry, these tubes are sold in cartons of 100 of each type only. If you want less than 100 of one number use list of 49c tubes shown above. Net price

Manufacturers Type Tubes

HYTRON & TUNG-SOL

No Broken Cartons

\$4500

PER CARTON

ΩF

100 TUBES

12SA7, 12SK7, 12SQ7, 35Z5, 35L6, 50L6, 6SA7, 6SK7, 6SQ7, 6V6.

Tungar Bulbs-2 amp for battery charger. Scoop \$1.95

1948 MODEL-MIKE-BROADCASTER **ONLY \$7.95**

Broadcasts 800 to 1500 KC from either a phonograph pick-up or a crystal or dynamic mike. Makes any radio receiver a P.A. system. record player or recording amplifier. Gives broadcast quality. Has fader control from mike to record, simulating a regular broadcast simulating a regular broadcast



troi from mike to record, station. This is a powerful model; using 2-3516, 12847 and 3525 tubes. Priced with tubes and connecting instructions. Works on 110 volts AC-DC. Crystal mike and desk stand \$4.95 extra. Model DE-5 truly a de-luxe mike-phono oscillator.

3-TUBE PHONO. OSC. ONLY \$4.95



Model DE-4-Phonograph oscillator. Broadcasts from 800 to 1500 KC. Gain for any crystal pick-up. A new powerful circuit is used to assure plenty of power. Has variable gain control for proper modulation. Priced with tubes ready to operate, two 50B5 and 34W4.

1 on these tubes, 100 for \$45.00.

1N34 Crystal Diode with full leads. Scoop price, 99c

GENUINE GENERAL ELECTRIC YGS-3 FM-AM SIGNAL GEN. \$195.00 VALUE \$ \$ 50 FOR ONLY

General Electric Signal Generator Type YGS-3. For FM and AM servicing. An RF oscillator with fundamental frequency range of 100 kc. to 150 mc. An FM oscillator with center frequencies of 1, 20 and 50 mc's, and frequency deviations of plus or minus 20. 300 and 750 kc. respectively. A I mesacycle crystal calibrator and variable-frequency audio oscillator. These four units may be used independently or in any logical combination by switching the front panel controls. Tube complement: 4-6AK6, 1-6AG5, 1-6SL7, 1-6AF6, 1-6SN7, 1-6J6, 1-9006 and 1-5Y3. Scoop price regular \$195.00 YGS-3 Signal Generator, Net \$99.50.

POPULAR 11/2 VOLT LOCTALS 59c each 10 for \$5.50

Guaranteed 11/2 volt loctal tubes, regular \$2.65 list, now offered at the ridiculous price of only 59c each, 10 for \$5.50.

ILN5 ILD5 ILH4 ILC6 ILA6 3LE4 Manufacturers Type 59c ea. Octal 11/2 V. Tubes

Guaranteed top quality 11/2 volt tubes at a big

1N5 1H5 147 1 A 5 3**Q**5



ELECTRIC BLOWER HAIR DRYER

\$5.95

Handy Hannah Blower driven hair dryer. Twin switches and diaphram con-trol. An indispensable iten for every home. Scoop price \$5.95.



G.E. VARIABLE RELUC-TANCE PICK-UP AND PRE-AMP \$6.95

Scoop—Pre-amplifier for General Electric Variable Reluctance pick-up. Easily connected to any

pick-up. Lasily connected to any AC or AC-DC amplifier. Wired and Tested with 6SC7 or (12SC7) tube. Diagram for connections is furnished. Specify whether you want pre-amplifier for AC or AC DC use. Net price. Pre-amp. with Tube and G. E. Pick-up-\$6.95.

WHEN ORDERING—Send 25% deposit, with C.O.D. orders. Send full remittance with order less than \$\$5.00. On parcel post orders, include ample postage. Any extra amount will be refunded.

McGEE RADIO COMPANY

ORDER FROM THIS AD PRICES F.O.B. K. C.

SEND 25% DEPOSIT-BALANCE C.O.D.

November, 1948

1225 McGEE ST., KANSAS CITY, MISSOURI

THIS HIGH FIDELITY RADIO 12" Coaxial Speaker \$3795

A COMBINED 2-BAND RADIO & 15 WATT P.A. SYSTEM

- . SINCH SLIDE RULE DIAL
- **PUSH PULL OUTPUT TUBES**
- EVERY THING FURNISHED
- ® RECEIVES BROADCAST AND 19 to 49 METERS
 - BASS BOOST TONE CONTROL
 - ⊕ CHASSIS SIZE 91/2 x 11 x 8" HIGH
- . BEST RADIO KIT VALUE IN THE WORLD

Here is something new in radio. A real 15 watt power amplifer with bass and treble controls. Has extra gain stage for crystal or dynamic mikes. And on the same chassis, a standard superhet radio receiver. We furnish all parts, knobs, escutcheon plate and tubes: 68A7, 68K7, 68

PRK-24 Radio-Amp. Kit with 12" P.M. speaker. With tubesNet

This is our finest kit Net

KIT



GAROD PERSONAL RADIO NATIONALLY Complete

Weighs Only 31/2 Lbs.

- & Loop Aerial, Built-in Lid Two-Tone Ivory, Red Plastic Cab.
- 4-Tube Superhet AVC. Looks like and is a Commercial Radio Kit
 Two-Gang Cond., Lucité Dial Simple Assembly and Wiring Instructions

This kit is ready for immediate delivery. The same nationally known factory that manufactures tens of thousands of this radio, is line-producing this radio kit for us. Every part, from the cabinet down to the last resistor, is matched. The chassis is ready punched; all you do, is mount the parts and wire. This radio kit will assemble into a beautiful personal radio for you, just the same as it does for the factory. We furnish you a diagram, photograph of the completed chassis and full assembly instructions so that those with a minimum knowledge of radio may wire this kit. The beautiful case is made of metal with plastic hinged lid and snap-on back. The lucit face of the receiver has an inlaid gold design. The circuit is the conventional two gars superhet type, with A.V.C. Receives the broadcast band, \$40 to 1650 KC. Uses miniature tubes: IR5 converter, IS5 detector A.V.C., IT4 amplifier and 384 power amplifier. Alnico V PM speaker, The loop antenna is built in the lid. Radio comes on automatically when iid opens. Operates on self-contained batteries. Priced complete with tubes and 67% you? "B" battery and fash cell (Not AC-DC). Nothing else to buy, Model X-45, Price \$14.95. Include Postage for 6 lbs.

Scoop MODEL X-45 PERSONAL PORTABLE KIT WIRED AND TESTED WITH BATTERIES. NET \$17.95







WALNUT ARM CHAIR CABINET

\$2995

WILL HOUSE CRP-15 KIT

Beautifully made walnut armchair cabinet. Outside dimensions 24" high, 16½" deep and 27" wide. Ample roan long, 9" high, and 10" deep, Will hold a changer up to 14" square. Will accommodate speaker up to 12". Has record album storage compartment. Hinged lid covers changer compartment. Cabinet AR-15. Net price \$29.95, General Instrument changer \$14.95. extra. Armchair cabinet in blonde finish. Net price \$34.95.

6-110 VOLT POWER SUPPLY KIT

MAKES ANY AMP. WORK ON A STORAGE BATTERY \$ 495



New Power Supply Kit adapts any amplifier to 6-110 volt operation. Kit includes all parts, tubes, transformer, vihrator, ready-punched chassis, and diagrams necessary for you to build in 6 volt DC or 110 volt AC power supply. The alerge radioman should wire this unit in an hour of the Supply transfers from 10 volts 60 cycle AC as of volts DC at 135 mills, 6.3 volts AC. Also, from 6 volts DC at 135 mills, 6.3 volts AC. Also, from 6 volts DC at 135 mills, 6.3 volts AC. Also, from 6 volts DC at 135 mills, 6.3 volts AC. Also, from 6 volts DC of produces 110 volts AC. Supply from 10 volts AC. Supply for the power supply for volts AC. Switching is done in the power supply Everything complete, in the supply for the power supply for volts AC. Supply for volts AC.

	TOOLS FOR THE BUILDER	
Ungar	soldering pencil\$	1.4
20 100	coldering iron	Z.4
100 000	tt soldering iron	3.Z
Th (nool Kester resin solder	.9
5 inch	Krauter long nose or diagonal cutters,	
each	and the second of the second o	1,4
Suprer	e publication radio service course book	د.،

INTER COM KITS \$7.95

Inter-com klt. All parts furnished to build a small two - way call system (Master and one sub-sta-

111 tion speaker). Has 3" speaker and tubes 70L7 and 12SL7. Has separate 3" speaker for sub-station. Ready punched chassis. Everything complete, less cabinet, Diagrams and photo furnished, Kit TB-3.

4-TUBE BATTERY \$ 095



DELUXE 3-WAY PORTABLE KIT \$1695

Model 3-ZB, 3-way portable kit. Has 4 tubes plus selenium rectifier. Complete with 300 hour battery pack and beautiful leatherette covered case 12' x 10' x 7". Build this powerful 3-way portable kit. Operates on 110 volts AC or DC or on self-contained battery pack. Receives broadcast 550 to 1600 kc. Incorporates a standard superhet circuit with AVC and loop antenna. Has 5" Alnico V PM speaker, 2 gang condenser. All parts and battery pack are furnished, including tubes. Disc rectifier, 1R5, 1S5, 1T4, and 384. Shipping weight 14 lbs. Net price kit model 3-ZB, \$16.95.

12 WATT AMPLIFIER KIT, \$10.95



Push Pull 6V6's Gain for Mike

for Mike

KIT MODEL AC-12. 12
watt amplifier kit. Ideal for
high quality record player
as well as public address or
recording amplifier. Matched
component parts, ready punched chassis pan. One control fades from phono to microphone. Ion mil power transformer, for 110 volt AC 60 cycle operation. Priced complete with tubes: 2-6V6, 6SN7, 6SH7 and rectifier.
Diagrams and photos furnished. Kit AC-12. Net \$10.95.
12" Alnico 5 PM speaker \$6.95 extra; crystal microphone and desk stand \$4.95 extra.
The above AC-12 amplifier wired and tested ready to
operate net \$14.95. Specify Stock No. AC-1125, 12inch Alnico V PM speaker \$5.95 extra. Crystal mike
and desk stand \$4.95.

20-WATT UTILITY AMP. KIT, \$17.95

20-WATT UTILITY AMP. KIT, \$17.95
Build this 20 watt utility
110 volt AC. 20 Watt power
amplifier. Ready punched
chassis, size 12 x 6 x 2½
inches. Has two input circuits. one mike and one
phono. Mike stage has 135
DB gain, for crystal or dynamic mike. Has bass and
teble controls. Designed for use with PM speakers; has
3-16 ohm output transformer, All parts and easy-tofollow diagram furnished, including tubes; 2-65N7,
615, 2-61.6GA, 523. Kit Model 20-LX..... Net \$17.95

POWERFUL SINGLE
RECORD PLAYER Z-26.
Housed in an attractive
leatherette covered cabinet.
Latest 78 RPM rim drive
motor and light weight pickup. Ready wired and tested
7017 type tube amplifier.
Tone and volume control, 57
PM speaker (Alnico V). This
kit easily slips logether. Priced complete with tubes and
hook-up instructions. Kit Z-26. Net \$9.95



BUILD A RADIO Like you would buy 5-TUBE KIT **ONLY \$9.95**

Made from Detrola



A full size 5 tube superhet radio kit housed in a 13 inch wood cabinet with full plastic front-Lighted slide rule dial. Incorporates a standard 2 gang superhet circuit. Loop antenna, ready punched chassis, etc. This is another one of our line production radio kits. Every part is furnished including tubes. 1407, 14B6, 14A7, 50B5 and 3574. Diagrams, photos and instructions are included. 5" dynamic speaker. Receives broadcast 550 to 1650 kc. Weight 9 lbs. Kit model TF-6B. Net \$9.95.

Model TF-6B wired and tested. Net \$12.95.

4 TUBE RADIO KIT \$6.95

4 tube AC-DC, TRF radio kit, Ideal for students and beginners. Every part furnished to build this kit, including tubes 128K7, 128J7, 50B5 and 35W4, Plastic cabinet with airplane dial. Receives broadcast 550 to 1600 KC. This is the easiest type of radio to build. Kit Model TFr-4 Net \$6.95. Weight 6 lbs.

THE REPORT OF THE PARTY.

1949 MODEL AC-DC KIT \$12.95

S12.95

This is our latest and finest AC-DC radio kit. Receives Broadcast. 540 to 1505 KC. Has full length diluminated s-li de rule dial. Choice of Ivory or Walnut plastic cabinet. Full high selection of the punched chassis, full 5" PM speaker. Every part fits. Everything furnished, including tubes, 128A7, 128K7, 128K7, 2525 and 5016. This kit will so together just like it would on the production line. Diagram, photos and instructions are furnished. Shipping weight 9 lbs. Kit model NA-49. Net \$12.95.

AMERICAN AND FOREIGN KIT \$14.95

550 to 1600 KC and 6 to 18 MC



This radio kit is housed in an attractive grey opalescent finished metal cabinet. Incorporates a standard 2 gang superhet circuit. Receives Broadcast (550 to 1600 KC) and foreign short wave (6 to 18 Megacycles). This kit is complete, nothing else to buy; just as all our kits. Ready-punched chassis. It will go together just as it would down a production line. Has full 5' PM speaker. Complete with tubes: 128A7, 128K7, 128G7, 35Z5. 50L6. Diagram, photos and instructions are furnished. Shipping weight 10 lbs. Kit model DT-5. Net \$14.95.


McGEE RADIO COMPANY

ORDER FROM THIS AD PRICES F.O.B. K.C.

SEND 25% DEPOSIT—BALANCE C. O. D. 1225 McGEE ST., KANSAS CITY, MISSOURI

BIG SALE! ONE MILLION "FAMOUS BRAND" CONDENSERS

SAVE UP TO 75%—ALL FRESH STOCK—ALL GUARANTEED ONE YEAR



Tubular Replacement Elec. Manufacturer's Type

We sell these every day by the hundreds. A small physical size, guaranteed for one year.

Cardboard banks, paper tubulars,	mai	nufacturer's typ	e.	
20-20 150v cond\$0	1.29	50-30-20 150v	cond	 \$0.49
20-20-20 150v cond	.35	50-30 150v, 25	25v cond.	 .49
40-40 mfd 150v	.39	10-10-10 400v	cond	 .49
50-30 150v cond	.39			

Single Tubular Electrolytics in Metal Sealed Tubes



One year guaranteed, 1st line manu-	
facturer. Aluminum tubes, with insulating	ig sleeve. Lowest prices.
25 mfd 25v\$0.19	8 mfd 450v\$0.29
20 mfd 150v	16 mfd 450v
40 mfd 150v	30 mfd 450v



ALL-FRESH ONE YEAR GUARANTEE

FABRICATED PLATE ELECTROLYTICS

Popular Twist Mounting

These popular F.P. Aluminum can electrolytics are the twist type mounting. Cans are small size $1'' \times 2''$ and $1'' \times 3''$. Made by Solar etc. Guaranteed first line, fresh manufacturer's type. More capacity in a smaller space,

10 mfd, 450v FP condenser\$0.29
20 mfd. 450v FP condenser
40 mfd. 450v FP condenser
10-10 mfd 450v FP condenser
10-10-10 mfd 450v FP cond
30-15-30 450v, 25-25v FP cond
30-30 350v, 25-25v FP cond
25-25 25v FP condenser
40-20 150v FP condenser
40-20 150v 100-25v FP cond
40-40 150v, 40-40 25v FP cond
50-30 150v 20-50v, 100-10v FP



EVERYDAY NEEDS IN 6 VOLT VIBRATORS Every Vibrator Guaranteed-Best Vibrator Values in U. S.

Replacement sync	vibrator unit\$0
Standard 5 prong	sync vibrator
6 prong reversible	sync vibrator
7 prong reversible	sync vibrator!
7 prong, 2 volt G	E. vibrator!
4 prong. off-set D	leo vibrator!
5 prong syne vibr	tor
4 prong vibrator	or Ford

C. D. AEROVOX AND SPRAGUE ALL 600-VOLT STANDARD BRANDS

JOBBER COST



\$695

All these tubular condensers are first run and of na-tionally known manufacture. Branded and rated 600 working volts. These prices are down to earth. Better order a hundred assorted. You can't go wrong.

.001\$0.06 .002 .005 .06

Buffer condensers 1600 volts .001, .005, .008, .01, .02 17c each, 10 for \$1.50

EQUIPMENT TYPE BYPASSES

Popular sizes of famous brand equipment type 400 volt rated tubular condensers. C.D., Solar or equal. Ideal for replacements in AC-DC sets, etc. We sell these to our dealers by the hundred for \$5.00.

.01 400 volt, .05 400 volt, .1 400 volt 6c each; 100 for \$5.00; .25 400 volt 10c; .5 400 volt 12c

Small diameter vinlon cover mike cable. Sale price 4c per foot. Belden heavy duty mike cable. Best ever made 6c per foot, 100 ft. for \$4.95. Turner crystal.



SOLAR WET ELECTROLYTICS

Genuine Solar Screw Mounting Wet Electrolytics. Latest 1948 production, Use Solar wets when you want a filter for those tough jobs.

8	mfd,	500	volt	Wet\$0	.78
16	mfd.	500	volt	Wet!	. [5
20	mfd.	500	voit	Wet!	.23
8	mfd	600	volt.	Wet	.23
16	mfd.	600	volt	Wet	.64



VOLUME CONTROLS Unbeatable Values

If you are now paying \$1.08 for a volume control with switch, look these values over. Our stock is obtained direct from the manufacturer. Every control guaranteed. No need to pay more than our price for good controls.

Newest molded 600 volt condensers. The best there is. High temperature plastic construction; moisture resistant. Whose name you are familiar with. Save over half on these sizes.

.001, .002, .005, .01, .02, IOc each; .05, IIc each; .1 mfd I2c each

STROMBERG-CARLSON F.M. Trombone Ant



3 FOR

Super value. Folded Di-pole antenna, for FM and Television. Complete with 60 feet of twin 300 ohm line and 4 low-loss stand-off insulators. This folded di-pole covers frequencies 42 through 108 megacycles. Trombone action makes exact tuning to any one weak station. Furnished with adjustable mounting bracket. Has 5 foot mast, Made for Stromberg-Carlson. Stock No. Mt-300—Net \$4.95. Weight 4 lbs. Individually packed.

TUI

99c Each

VIBRATOR SCOOP!

Standard size 4 prong vibrator made for uncle. Brand new. Has 8 contact for those standard or heavy drain car sets. Equal to vibrators of \$4.50 list. Regular size can. This is the hottest value in a 4 prong non-sync vibrator in the U. S. Dealers and servicemen, order a good supply north. ply now!

MALLORY 4-PRONG \$1.29

Genuine 4 prong, 6 volt Mallory vibrator. 8 point, non-sync. A scoop at only \$1.29 each, 10 for \$11.90.

UNIVERSAL UNDER DASH CONTROLS \$3.98



Attractive Under Dash Remote Control with choice of drive ratios, 8, 10, 12, 10, or 20 to 1. To find the ratio that you need, count the turns from min, to max, of the condenser gang and double. Specify ratio when ordering. If on-off switch in remote control, add \$1.00 to the price.



Heavy Duty Vibrator — Made for 6-110 volt amplifiers. Freq. 60 CPS. Scoop price. . . \$1.99 135 ma 6-110 volt conventional power transformer, with all windings; will run phono motor. \$5.95 (Use with above vibrator)

Shure crystal desk mike and stand. Head is de-tachable and will fit standard floor stand. A \$10.00 value for only \$5.95 Stock No. SS.T Stock No. SS-T Net Price\$5.95

SHURE MIKE \$5.95



AMERICAN D4-T MIKE \$10.95 SCOOP

1st line high imped-ance dynamic mike. A \$15.00 value, furnished with 20' mike cable, with 20' mike cable, Net Price \$9.95



CRYSTAL HAND **MIKE \$2.98**

Turner crystal hand mike, with 10' mike cable. No provision for mounting. Ideal to have in the shop as a test crystal mike.

SHURE MIKE \$10.95

Shure CX-50 Crysshifte CX-50 Crystal mike, with 20' of cable, A full size mike worth 50% more than our price, Net Price ...\$10.95



RADIO COMPANY

PRICES F.O.B. K. C.

ORDER FROM THIS AD SEND 25% DEPOSIT - BALANCE C. O. D. 1225 McGEE ST., KANSAS CITY, MISSOURI

November, 1948

IT'S McGEE'S FOR RADIO SETS AM-FM-SHORT WAVE



LESS THAN DEALER COST ON THIS WELL KNOWN NET GAROD ARMCHAIR RADIO-PHONO COMBI- \$8950

Tube Chairside, 2 band automatic radio phonograph combination. Changer plays 10 12" or 12 10" records. Transformer type AC chassis receives broadeast 540 to 1650 ke and shortwave 5.7 to 18.5 me.

Hand rubbed mahogany piano finish. Cabinet has record storage compartment 24" x 16" x 27". Scoop price Garod Model 6DCP2 \$89.50. Only a few to sell.



AMERICAN &

FOREIGN BANDS

GAROD AM-FM-\$129.50

Beautiful Blond Cabinet

The Garod 11FMP-9 is for those who demand the The Garod 11FMP-9 is for those who demand the best in AM-FM reception and automatic record playing. Housed in a beautiful blond cabinet, highly polished and second to none in quality. Size 34x27x16". Has record compartment, two post automatic changer in a slide away drawer on the left. Has 11 tubes and twin speakers. Receives broadcast 540 to 1650kc, shortwave 5.3 to 18.5 mc and 88 to 108 mc FM. This radio is made to sell for \$259.00. Only 25 to sell. Here is your chance to get a radio as beautiful and as fine as was ever built. Better order yours today. Net price \$129.50.

STATUE-RADIO \$26.95

Bronze Horse With 5-Tube Radio in Base Radio in Base
Globe Model 559
Statue - Radio
An artistic
achievement in
design. An authentic reproduction of a horse, in
gleaming bronze
Mounted on a
dark mahogany
base containing
the powerful AC-DC superhet radio Tunes
broadcast 540 to 1620kc. Full 5 tubes,
with Alnico V PM speaker. Height 1342
inches. Net Price \$26.95, 3 for \$24.95.

COIN OPERATED RADIO SETS-ONLY \$24.95 EACH OPERATES TWO HOURS FOR 25c # P# (D'sm)

RCA

Licensed

Model No. M1-131174.
Coin Operated Radio. The
Sensation of the year. 6
tube. 2 band. Anterican and
Porcisor shortwave. Grah
chrome. Made by America's largest manufacturers.
Finance through your local bank and put in Horles and Tourist Cabins. In our received the pherica's largest manufacturers bank and put in Horles and Tourist Cabins. In our gram
port of the control of the cont

3-WAY PORTABLE \$16.95



Dynavox. A small per-sonal 3-way portable radio. A full superhet circuit 4 tubes Housed in an attractive

leatherette case. Has hinged lid. An exceptional value at only \$16.95

Requires 671/2 B and flash lite cells

DETROLA 5-TUBE AC-DC \$12.95

MECK 3-WAY PERSONAL PORTABLE

Detrola Model 571. Attractive Blond Wood Cabinet AC-DC radlo, with plastic grill front. Size 12x7\(\frac{5}{8}x\)\(\frac{8}{2}\) Covers brond-cast band, 540 to 1600kc. Has 5" dynamic speaker. Uses tubes 12SA7, 128Q7, 5016 and 3525. Loop antenna. Brand new in factory cartons.



FM-TUNER

Top quality FM tuner for 88 to 108 MC. This is a ratio detector type. A full superhet, not a resenerative gadget. This one works or your money back. Stock No. FR-88.\$20.49



\$19.95

Model 5D-7 Broadcast superhet (550 to 1650 KC)
Personal portable; only 5x8x8 inches. A big radio in a small package, Operates on 110 volt AC-DC or self-contained batteries. Has 4 miniature tubes and discretifier. Uses 2 45 volt 455 Eveready B batteries and 5 colors.

100 Mil

Selenium

Rectifier

59c

2-Watt Neon 110v.

OUR LEADER Full Size 3-Way PORTABLE RADIO \$19.95

Full size 3-way portable radio. Operates on self contained 300 hour bat. or 110 volt AC-DC. Has 4 tubes plus disc. rectifier. A full superhet circuit. Attractive tan leatherette case. Made to sell for \$33.95 our price only \$22.95, weight 10 lb. Made by Nationally known mfg. 7½-9. 90 pack bat. \$2.95.

Peewee 3-Way Personal Air King \$19.95

Air King 3-way portable radio. Model A-520, Polystyrene cabinet in maroon with contrast-ing grill, recessed easymaroon with contrast-ing grill, recessed easy-to-read dials. Superhet, 4 tubes plus selenium rectifier, built in loop antenna, Weighs only 5x4", Model A-520, batteries \$1.55, extra.



4 lbs, with batteries. Size 81/2x Net Price \$19.95. Kit of

MONTHLY SPECIAL GAROD 9-TUBE AM-FM CHASSIS

WITH 12" \$59.95 SPEAKER



Booster amplifier with 2 61.6 utbes and its own power supply for the above Garod Chassis. \$20.00 extra. This gives added audio power for those who desire push-pull amplification. A 5" speaker is furnished along with the 12" for extended II, F. response. If you want a 15" Chaudagraph I'M speaker, in place of the 12" speaker, add \$10.00 to the cost; making a total of \$8.99.5.

1589 95. RCA 6-TUBE 2-Band

Radio Chassis \$16.95

Attention foreign buyers. Here is a hot classis value. Genuine BCC thasis value. Genuine BCC the consistency of the AC-DC classis. Receives broadcast and the consistency of the consist

Saugre and Round Chassis Hole Cutters

1-11/64, 1 m amprice 2.65 Round sizes 1 1/8". Net price 2.65 \$2.95 3.50 Square sizes %". Net price.....



R.C.A. Two-Station Inter-com. It has Amplifier made separate. to reduce size of stations; housed in plastic case, trimmed with chrome. Low distortion produces natural voice reproduction, Ease of installation makes this unit ideal for home, office or store. Complete with amplifier, two stations and 100 ft. wire... \$19.95

5 for \$79.50

10 STATION INTERCOM \$29.95



This 10 station push-button inter-com. Originally cost the dealer over \$40.00. Attractive wantut finished cablett: naded by East coast manufacturer. With tuber 1487, 500.6 and \$325. Master and one sub-station, net \$29.95. Extra sub \$5.95 each.

G.I. RECORDER MECHANISMS



\$24.50 28.95 40.10

COMPLETE DISC RECORDER \$39.95

RPM Disc Recorder. The host value in America, today. Makes records from mike or radio. Has beautiful tan case, leatherette covered. Size 8x13x16 inches. 78 RPM. R-70L. General Industries record playback mechanism and wired and tested recording amplifier (Push-pull 50L6 output. 4 tubes plus rectifier), 5 inch Alnico V PM speaker. You get all material for recorder; nothing else to buy. Only a few minutes time required to mount the amplifier. R-70L and speaker in the case. A \$70.00 ralke with easy to follow instructions. Net Price \$39.90. This recorder offered as single speed (78 RPM) only. The case will not accommodate the dual speed mechanism. 33 1/3 RPM is not successful on this type of unit. Model CRR-1.

Service Bench Chassis

Holder—Reg. \$5.00 Net \$1.95





OUR LEADER PORTABLE RADIO RECORDER \$89.50

Our leader AC radio and Dual speed recorder. Another leading value in the electronic field. We bought them right and are passing on our buying power to you. This unit has a standard AC, power transformer type, broadcast receiver and recording amplifier. Has General Industries dual speed recorder and playback mechanism, and microphone. A red hot value. Model VT-41. Net S89.50.

McGEE RADIO COMPANY

WRITE FOR CATALOG PRICES F.O.B. K.C.

SEND 25% DEPOSIT-BALANCE C.O.D. 1225 McGEE ST., KANSAS CITY, MISSOURI

RADIO & TELEVISION NEWS

COMPLETE PORTABLE WIRE RECORDER \$2095

With Webster Chicago Mechanism



Ortable Wire Recorder Model GN-11. Has ready wired and tested 5 tube At type amplifier with push-pull 6V6 tubes. Built-in eraser circuit. Input for crystal mike or phono pickup. Diagrams show how you can record from any radio receiver. 3 position switch enables you to quickly change from record to playback or conventonal P. A. system. This amp delivers 12 waits or good clean audio. Here is what you get: Webster 79 recording mechanism, with 15 minute spool of wire, attractive leatherette covered case, 6" heavy duty PM speaker and wired and tested 12 wait AC wire recording amplifier. All you do is mount the amp, recording mechanism and speaker. Simple instructions furnished. Portable Recorder Model GN-11 Net \$69.95. Crystal mike \$4.95 extra.

DELUXE MODEL GN-12 \$79.95

Deluxe Portable Wire Recorder Model GN-12. Has same features as the model GN-11, as well as a larger split leatherette covered case and a heavy duty 10 inch PM speaker. Deluxe Wire Recorder Model GN-12. Net \$79.95. Crystal mike \$4.95 extra. Recording Wire. 15 minute spool \$1.30, 30 minute spool \$1.95, 1 bour spool \$3.25.



with Webster 78 Wire Recorder 3950

CAPITOL 13-TUBE AM/FM RADIO

Capitol 13 tube AM-FM high fidelity chassis. Receives broadcast and FM, 88 to 108 mc. Beautiful slide rule dial. Bass boost tone control.

A.

A.

Webster 78 wire recording unit. With these you can make top quality wire recordings from the mike or from any AM or FM radio station. The unique push button arrangement on the wire recorder makes you able to change from radio record to playback quickly. Recordings are played back through the radio's high fidelity audio system. This is without a doubt the most material ever offered for \$139.50. Stock No. CWN-12. Net \$139.50. With 15" Clinaudagraph PM speaker. Net Price \$144.50.

AIR KING

WEBSTER 79 Wire Recording Mechanism

\$44.10

WEBSTER 79 WIRE RE-CORDER. PLAY BACK MECHANISM. Wiring dia-gram of necessary amplifier incincted with kit. The entire mechanism is a completely assembled unit. Weight 10 pounds. Includes one fifteen minute spool of recording wire. This is the hottest new item in the electronic field. Webster 79 recording mechanism. Net \$44.10: Extra resording wire, fifteen minutes \$1.30; thirty minutes \$1.95; one hour \$3.25.



Air King Recorder

8 In. Coaxiel P.M. \$6.95 8" Heavy Duty PM speaker, with 2" tweeter. This coaxial arrangement has its own hi-pass filter. Makes one of the best sounding speakers ever built. Stock No. 1045. Net Price \$6.95.



Children's

Player Kit \$7.95

New, children's electronic player, Offered in kit form, Includes all material necessary, tractive red plywood cablact, self-starting phonomotor and crystal pick-up, 486° PM speaker and parts to build 701.7 am-Stock No. LJ-1. Net

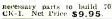


Portable Player Kit

Player Kit
Scoop \$9.95

Deluxe portable electronic record player kit.
Includes all parts and
easy to wire diagram.
Comes complete with
grey leatherette portable
carrying case self-starting phono motor, pickup,
Tol.7 amplifier. Stock No.

CK-1. Net Price \$9.95.





RECORD PLAYER \$13.95

RECORD PLAYER \$13.95
Complete record player. Component parts shipped separately. Amplifier is ready wired and tested. Amplifier has three tubes, 128Q7, 3525, 501.6. All parts are included, self-starting phonomotor, crystal pickup, 5" heavy duty PM speaker and amplifier, with tone and solume control. Deluxe heavy wooden case is covered with brown leatherette and has chrome fittings and speaker grill, 8tock No. CC-2. Net. Price \$13.95.



Deluxe **Record Player** \$19.95



PORTABLE P.A.

\$39.95

18 watt complete portable public address system. Has an inputs for a crystal or dynamic mike and phono pickup. Has push-pull 7C5 tube in output. Attractive leatherete covered split type case. Priced complete with two is a complete public address system when the address of the complete public address system wired ready to play. Stock No. RC-18. Net \$39.95. Priced complete with crystal mike and desk stand.

stand.
Amplifier chassis only with tubes, less speaker, case and inlke; in kit form. Diagram furnished, Stock No. AC-18 Net \$10.95. AC-18 amplifier wired and tested. Net \$14.95.

8-WATT AMPLI-FIER WITH P.P. 50B5 \$9.95

4 tube, plus rectifier, ACDC amplifier. Push-pull 50B5 output tubes, with 12847 (Gain for mike or G.E. variable reluctance pickup), 12817 (Gain for conventional crystal pick-up) and phase invertor. This is a nice small audio amplifier, with tone and fader control, plus inverse feed-back. Furnished wired and tested, complete with tubes. S watts output. Ready to play. Weight 6 lbs. Model TM-5. Net price \$9.95. Crystal mike and desk stand \$4.95 extra. 8" PM speake \$2.95 extra. G.E. variable reluctance pick-up cartridge \$4.69 extra.



PAGING AMP. \$16.95

Here is a complete low power P.A. or Paging system, utilizing the TM-5 amplifier described above. Housed in a leatherette covered portable case, with 8" heavy duty speaker. Model N-T5. Net Price \$16.95. Crystal mike and stand \$4.95. extra.



Juke box amplifier surplus. All the necessary parts to build a juke box amplifier. Jumbo power transformer and output. This is a late model with two 61.6 output. When the surplus and diagram are included. Stock No. KV-7. Net Price \$24.95, with tubes, 12" Alnico V PM speaker \$5.95, extra.

High Fidelity Watt Amp. Kit \$29.95

S29.95

Kit model RA-30. Complete
30 watt 6L8 power amplifier.
Beautiful ready punched
chassis, with perforated netal
cover. Inputs for 2 mikes
and crystal or variable reductance pickup. All parts
are provided, including a husky output transformer
and power transformer. All small parts and diagram
furnished complete with tubes: 68J7, 6837, 665, 6C5,
2-6L6, and 5Z3 or equivalent. Nothing else to buy
This kit will make an amplifier you will be proud of.
Worth twice our purchase price. Model RA-30, weight
35 lbs. Net Price \$29.95.



MASCO AMP. SALE

Portable Wire Recorder Plays and Records on Wire from Records or Mike A-725 Air King Wire recorder. Comes complete with mike ready to record on whe from mike or records. Unique mechanism allows records to be played or recorded. Contains an amplifier housed in an artractive leatherette rovered case. One of the best wire soder values. Weight 40 lbs. A-725, Net Frice \$69.50.

ALTEC LANSING AMP. KIT 10576 Kit \$54.00 603-B \$63.00



"For the romantic breed, who are never satisfied until they build their own."

Altec Lansing 19576 Amplifier kit. The Altec Lansing 19576 IS watt amplifier, especially designed for the highest quality reproduction of music, which has astounded the musical world with its simplicity of connection, exceptional ability to deliver power over a wide range of trequencies, and freedom from hum, noise, harmonies and intermodulation distortion. The amplifier has built into it all the rain and the proper equalization for the new magnetic phononickup carridges such as the General Electric and Pickering. No pre-amplifier or gadgets are required. The Altec Lausing 10576 amplifier kit contains the following parts: Output transformer, nower transformer, low pass enulizer choke punched and painted chassis, chrome escutcheon plate, schematic and pictorial diagram and resistor-capacitor mounting board. All other parts such as tubes, sockets, resistors, capacitors, switches, wire, etc., are standard and readily available. By purchasing the A-323B in kit form, a considerable saving in cost may be effected. Assembly requires only a few hours and is both simple and informative.

The completed amplifier has a phono input gain of 117 dh and radio input gain of 77 db. Frequency response 20 to 20,000 cycles plus 1 db. Continuously variable 6 db bass boost at about 75 cycles from flat bass response. High frequency equalization is 4 postitorio how pass filter which allows either flat, high requency requalization for variable reluctance phono cartridges. Has three output impedances: 2.5 december 26,471, 1-635, 2-1.66 and 1-5146. The dimensions are 3"x12"x9". Shipping weight is 1bs. Altec Lansing 10576 kit less tubes. New recommended: Altec Cansing operates into a multicellular horn. Prequency division is accomplished mechanically. Weight a 3" 8 ohm voice coil. The metal high frequence with imbes \$133.00. Speaker recommended: Altec Cansing operates into a multicellular horn. Prequency division is accomplished mechanically. Weight 105 heart f

MCGEE RADIO COMPANY ORDER FROM THIS AD PRICES F.O.B. K. C.

November, 1948

SEND 25% DEPOSIT-BALANCE C.O.D. 1225 McGEE ST., KANSAS CITY, MISSOURI

RADIO DEALERS-SAVE ON ALL RADIO AND ELECTRONIC EQUIPMENT AT McGEE

PHONO PICKUPS-CARTRIDGES-CHANGERS-MOTORS



BIG SAVINGS on CARTRIDGES

Astatic MLP-1 cartridge used in Webster Chicago and many other original equipment changers, with needles \$1.49

Astatic MLP-2 improvement over the MLP-1. Has quiet type QT needle, no surface noise. Scoop price \$1.95

Standard L-40, L-26, cartridges, old stand-bys, thousands in use. Complete with rest clip. Each. \$1.49

Astatic L-70, L-75, cartridges, Each, \$1.49

Astatic L-72A 3½ volt output, used in one lung record players, etc. Also where tone networks are used. \$1,49, 10 for \$13.00

NJ-1 Nylon cartridge with permanent, but changeable needle. \$3.29

RCA magic-tone cell, with permanent sap-phire needle. Modernization kit replaces 95% of old cartridges in RCA radio phonographs, built during 1938 and later. 4 page instruction book included. A scoop at only \$1.95

RELUCTANCE CARTRIDGES \$3.95

General Electric VARIABLE

Genuine G.E. Variable Reluctance pickup with permanent needle; with jewel. This unit has been publicized so much, nothing need be said. Scoop price \$3.95

VARIABLE RELUCTANCE CARTRIDGES



Genuine Calrion Variable Reluctance pickup cartridge, with permanent needle. Mounts in as easy as the G.E. Use in many professional arms. As used in recording and studio work. Very Special Net price \$2.95

CRYSTAL PICKUPS ON SALE

Plastic arm Webster, light weight, normal output Sale price \$1.49.
Astatic L-70 curved arm pickup \$1.95.
Shure glider, normal output pickup \$1.95. \$1.95.

Astatic 0-7 straight arm off-set head pickup \$1.95.

SENSATIONAL SALE

On Popular Changers

Seebera Intermix

Triple Post Seeberg Intermix changer. The best value in America today. \$29.95

Aero Single post changer, base size 12 x 13" Permanent needles, net 14.95

General Instrument, single post changer, base size 11 x 12", the best 14.95

Farnsworth changer, 2 post with variable reluctance cartridge, net. 19.95

VM-200 twin post changer a scoop at only. 13.95

VM-400 twin post changer, inter-mix 10 and 12" records, sale price. 19.95

Individually designed leatherette covered bases for any of the above listed changers, each, \$1.95.

PHONO NEEDLES

Juke Box ing, 12	Needle.			2.39
Duo-tone 59c, 10	99 Sapp for			4.95
Duo-ton needle. Webster C	Net Price	\$2.50 e	list	1.25
point ne	edle 10 f	or	1	2.50
Webster e	Chicago needle			7.50
Duo-tone s	Stellite Cu			1.20

VOLT-OHM-METER \$29.95

Jackson Model 643, new condi-tion, push-button type Volt-Olum-alecter, 1000 olums per volt sensitivity. Measures volts AC or DC to 1000 in 5 steps. Ohms, low, medium and high ranges, 3 mil scales. A scoop at only \$29.95.



Hammarlund Hq-129 receivers. Only six of these to sell, at less than our cost. All new and factory cartened. Itush your order. Only the first six orders can be honored. Scoop price \$129.50. Also, only one Super I'ro. Net \$2.49.50

GET YOUR GLASSES AND LOOK THESE OVER

40 ft. No. 16 Leadin, rubber covered and stranded.

1.C.A. Universal AC-DC line cords, \$1.00 value,

TIME SWITCH \$4.95



Electric

Clock \$795



Numechron Direct Reading, self-starting clock. A real timepiece. Plastic rosewood case, size 10"x4"x4" Wholesale price \$7.95. Retailers must collect federal luxury tax.

UNDER DASH AUTO RADIO \$50.00 Value-\$31.50

Universal Underdash Universal Underdash. 6 tube Anto Itadio. with RF stage. Iron core 1.F. transform-ors. new miniature tubes. Size 5½° X 4½° X12½° Has 5° speaker. Easy to fit any car. Wt. 9½ lbs. Net price \$31.50





8" SLIDE RULE DIAL \$2.49 Esc. Plate, Etc., Furnished

\$59.50 VALUE MUSICAL AMPLIFIER WHILE THEY LAST \$24.95





8 watt musical amplifier, 4 tube AC type, Inputs for crystal or dynamic mike and bhono or instrument pick-up, 2 gain controls and tone control. Has heave duty built-in 8" speaker, Attractive leatherette covered case, Made by a large manufacture to sell at \$59,95. Braid new, fully guaranteed. For 110 volt AC operation, Our scoop price, \$24,95. Stock No. XIs-3. Contact instrument pick-up, \$6,95 extra. Deluxe instrument pick-up; with volume control, \$8,95 extra. Crystal mike and desk stand \$4.95. Shipping weight, 20 lbs.

3-TUBE MUSICAL AMP. \$19.95

In same deluxe case as the model XR-3 shown above, Has same features except it is designed for instru-ment pickup only. No input for mike. Stock No. XR-22. Net \$19.95.



G. I. RM-4 Heavy duty phono recording motor, with turntable A scoop at \$5.95 Deluxe 78 RPM rim-drive phono motor, with turntable. Special 2.95 Standard 78 RPM phono motor, with turntable. Special 1.95

Replacement motors for 90% of all automatic record changers. \$1.49, 2 for 2.79

ELECTRONIC MEGAPHONE SCOOP PRICE \$34.95

G. I. RM-4 \$**5**95

Only 109 of these Brand New Electronic Megaphones to sell. You may see these listed at a lower price, but ours are new and guaran-teed to work. Amplifier straps on shoulder, the n just hold megaphone a n speak into mike, mounted on rear of projector. Pull switch to turn on dry bat-tery operated amplifier.

67 1/2 volt 'B' battery, for personal portable radios. Branded Marvel. Fresh stock. Make extra cash with these. We have sold 2.000 already. Guaranteed. \$1.39. 5 for \$6.50.



You May Need This Motor Tomorrow

Phono Motor for Record Changers. Fits 75% of all changers built. Rated about 1/100 horsepower. 110 volt 60 cycle. Ideal for experimenters, etc. \$1.49 each, 2 for \$2.79



MULTI-PARTS DRAWERS

12 for \$4.41



Here is what you have been looking for. Parts bin drawers. Each bin 2%" x 24" x 5" deep. Ample space for condensers, resistors and small parts. They interlock on all sides, into a study unit Order as a sturdy unit. Order as many as you will need.

Net 40c, each, 12 for \$4.41.

McGEE RADIO COMPANY

ORDER FROM THIS AD PRICES F.O.B. K.C.

SEND 25% DEPOSIT—BALANCE C.O.D. 1225 McGEE ST., KANSAS CITY, MISSOURI

RADIO & TELEVISION NEWS

15-TUBE CIVILIAN BAND TRANS-RECEIVER \$7 95

GENERAL ELECTRIC BC-645A



450 MEGACYCLE TRANS-RECEIVER With Citizen Band-Conversion Schematic

1000 TO SELL AT LESS THAN THE WORTH OF THE TUBES **BRAND NEW**

A small complete Transmitter and superhet receiver, for the 450 megacycle band. Diagrams for building AC power supply and conversion furnished. Ideal for MCW, CW or phone. The tubes (4-7F7, 4-7H7, 2-7E6, 2-6F6, 2-955 and WE-316A) are worth more than our sale price. BC-651.F.F. upon process. Two for \$19.00. Extra WE-316A tube 99e. 12 volt DC dynamotor (furnished all power) \$2.95. BC-645 shipping weight 25 lbs.

BC-645A

\$795 EACH

TWO \$1500 FOR



2-METER TRANS-REC. ARC-4 \$12.95

FOUR CHANNELS CRYSTAL CONTROLLED. ARC-4 for VIIF frequencies 140 to 144 megacevies. There are 7 tubes in the transmitter: \$32, two 1614, two 6V6 and two 6L6. The receiver section has 13 tubes; two 6AC7, four 6N7, three 12sJ7, two 12sQ7 and two 12A6. The unit is actually two receivers and one transmitter in one piece. One receiver is for standby use. Itas built on dynamotor for 24 volt DC operation. Priced complete with tubes and four crystals and dynamotor. Hams convert this for two meter operation. It's a second at this price. Used, but good condition. Weight 30 lbs.

PACKARD BELL

\$100 Amp

BRAND NEW



Brand New Packard Bell re-amplifier, with tubes 68L7 and 28D7. In handy size case 5" x 4" x 7". With instruction book. Weight 4 lbs. A scoop



SCOOP 110 Megacycle Rec. .733D \$695

BC-733 D Localizer Receiver Freq. 108-110 Mc; Tube complement; 10 tubes—1—12SQ7, 2—12SR7, 1—12A6, 1—AH7GJ, 2—12SG7, 3—717A. Now only\$6.95 BRAND NEW. A RED HOT VALUE


BC-1206 \$4.95

BRAND NEW RECEIVER 195 TO 420 KC



Designed to receive A-N beam signals. 24-28 vdc. Tube complement: 14H7, 14A7, RF, 14H7, 14A7, 14H7, HF amplifier; 14R7, detector and 1st audio; 28D7, output, 195 to 420 KC 4" high x 4" wide x 65%" long. Weight 4 lbs.

AUTO PILOT, SALVAGE SCOOP \$149 EACH TWO \$249



HAS 6 HIGH RESISTANCE RELAYS

Auto pilot amplifier salvage scoop. Has 6 high resistance relays that operate in tube plate circuits on est than 8 mills. Also 4 controls. Choke cond., etc. Less tubes. Used but in good condition. Weight 12 lbs. Stock No. C-1T. Net \$1.49; two for \$2.49.

SCR-518 RADIO ALTIMETER, \$24.95 Complete, New, with 29 Tubes

Famous SCR 518 A Altimeter. Brand new factory cartoned. Worth over \$900.00, Made by RCA Complete as pictured. Has 29 tubes. Works in the 550 MC region: This is the one steel with the state of the stat



AM-61 INDICATOR AMPLIFIER Has 15-Tubes A SCOOP at Only \$995

BRAND NEW

AM 61A Indicator Amplifier. Brand new factory cartoned. Has 28 volt DC Blower motor and fan. 2 2mfd 1000 volt cond. 2 2X.5 mfd. 1000 volt cond. and many other parts. Complete with 15 tubes, 7 68N7, 3 VR 105. 5V3, 3 68L7, 80fc. As a salvage item this is a RED llot Ruy. The tubes are worth more than our price. Weight 30 lbs. Net \$9.95.

NAVY-GLIDE PATH \$1.00

SCOOP BRAND NEW



Navy Model ZA Glide Path Receiver. Requires 3-6C6 tubes. A real salvage scoop, Transformer, controls and handy aluminum case, 6" x 7" x 12". All in good condition. Weight 7 lbs. Scoop price All in good Scoop price condition. \$1.00.



CRYSTAL CALIBRATOR For Collins Auto Tune, etc. \$100 LESS TUBES

3 tube crystal calibrator; gives 50 KC beat notes for transmitter dial calibration. Requires 200 KC crystal and 2-12SL7 and 128A7 tubes. A handy item to have. The coils are worth more than our sale price. Wt. 4 lbs. A scoop price for \$1.00.

CATHODE RAY TUBES

5BP4 White	 s	c	r		1															\$2.95
9LP7										,		٠				•				2.95
7BP7						•	•	٠	•	•	٠.	ė			•	•	•			2.95
5FP7	٠			•			•	•	•				•		•	•		٠		2.95

INTERPHONE AMP. \$1.00

ONLY 250 TO SELL

Brand New



Two for

\$4,45

AM 26 interphone amplifier. This unit is nice for parts salvage and the aluminum case is usable for receiver building etc. Size 9½x4½x5". Has two transformers, four tube sockets, three filter condensers, three position panel switch, toggle switch, and many small parts. All are in perfect condition.

3" SELSYN INDICATOR

Works on 16 to 25v. 60 cycle

IF THERE EVER WAS ONE 250 BC-223

BRAND NEW **TRANSMITTERS**



Brand new BC-223 army transmitters for phone or CW. Requires 3-46 and 2-801 tubes, which are readily available in war surplus. Shipped less plugin tuning unit; that should be easy to get for a dollar or two. These transmitters are new in wood crates. The 2" 3 ampere RF current meter is worth our sale price. You should not pass up this transmitter scoop; even to tear up for parts, its a buy. Only 100 to sell. Shipping weight

EACH



Army carbon hand mike with push-to-talk switch, cord and plug. Brand new and factory cartoned. While they last. 89c each; two for \$1.59; ten for \$6.50.

PULSE FORMING NETWORKS

Used in small radar modulators, available in three sizes, 67 ohms impedance, 7.5 Kilowatt rating.

H-603, one micro second, 200 pulses per second. \$1.00
H-601, thee micro seconds, 200 pulses per second. 2.00
H-602, 16 micro seconds, 60 pulses per second. 3.00

NEW APN-1 ALTIMETER....\$9.95

APN-1 Radio Altimeter. A complete transmitter and receiver in one package; for the 420 megacycle region. These units are new and in perfect condition; complete with tubes VR-150, 5-128M7, 2-128M7, 2-121H6. Only 100 to sell. Instructions are available for a few units. Weight

R.D.F. RECEIVER\$19.50

MN-26C Compass receiver. Brand new factory cartoned. This unit covers from 150 to 1500 ke., inclusive; in three bands. Complete with eleven tubes of the 6 volt type 6SA7, 6SK7, 6F6, etc. Has a 28 volt dynamotor built in. This unit does not have a dial included. MN-26C Net price \$19.95. Only a few available.

WHEN ORDERING—Send 25% deposit, with C.O.D. orders. Send full remittance with order less than \$5.00. On parcel post orders, include ample postage. Any extra amount will be refunded.

80 METER COMMAND

BRAND NEW 454-3 TO 6 M.C. REC., \$4.95

We have a few of the popular 80 meter 3 to 6 mc command receivers in factory cartons. Brand new complete with all 6 tubes. Better place your order now. Weight 8 lbs. New BC-454 \$4.95, each.

BRAND NEW 458 TRANSMITTER, \$5.95

NEW BC-456 MOD-**ULATORS \$2.49** A SCOOP



Brand new modulators with tubes, VR-150, 12J5 and 1625. Built for the BC-457 and BC-458 command transmitters. Less dynamotor \$2.49. Used BC-456 modulator with tubes and 28 volt

Only a few hundred brand new BC-458 5-7 mc command transmitters, complete with tubes, to sell at \$5.95 each. Weight 11 lbs. A few BC-457 4-5.3 new go at \$5.95 each. Veight command triple receiver rack with shock mounting .99 each, Used command twin transmitter rack with shock mounting .99 each.

SALVAGE RECEIVERS \$1.79

Scoop. We have a few hundred BC-453, 454, 455 less tubes; used and cases bent, but still good for parts. Sorry, no choice of frequencies. \$1.79 each.

McGEE RADIO COMPANY

ORDER FROM THIS AD PRICES F.O.B. K. C.

(0)

SEND 25% DEPOSIT-BALANCE C.O.D. 1225 McGEE ST., KANSAS CITY, MISSOURI

November, 1948

What's New in Radio

RADIO KITS' V.T.V.M.

A high frequency v.t.v.m. in kit form is currently being marketed by Radio Kits Company of New York.

The new kit features a linear diode a.c. rectifier and 1% precision resistance for improved high frequency



measurements. The output meter scale is calibrated for a 600 ohm circuit based on a reference level of 1 milliwatt.

The v.t.v.m. measures up to 1000 volts a.c. or d.c. on a 5 range linear scale and up to 1000 megohms in 5 ranges. The kit comes complete with tubes and assembly instructions.


For further information write *Radio Kits Company*, 120 Cedar Street, New York, New York.

COMPONENT LINE

Super Electric Products Corp. of Jersey City, New Jersey, is in production on a line of precision components for the electronic industry.

Of particular interest are the company's high voltage power supply and power supply coil for television applications.

The high voltage power supply unit comes in two models, the SP70 rated at 7000 volts d.c. and the SP90 rated at 9000 volts d.c. Specifications on the



SP70 include a full-load output power of 5 watts, maximum output current of 800 microamperes, full-load, no-load regulation of approximately 13 percent, plate supply voltage 300-315 volts d.c., plate supply current of approximately 60 ma., operating frequency of approximately 280 kc. and a tube com-

plement of one 6V6GT and one 1B3GT/8016. The SP90 has a full-load output power of 8 watts, a maximum output current of 1000 microamperes, approximately 15 per-cent full-load, no-load regulation, 85 ma. plate supply current with 360-375 volts d.c. plate supply voltage, and an operating frequency of approximately 280 kc. The tube complement is the same as for the SP70.

The power supply coil, the Model SPG 10 has a maximum secondary r.f. peak voltage of 10,000 volts, a maximum secondary rectified current of 1000 microamperes, and a maximum rectified power output of 10 watts.

For complete data on these components write to Super Electric Products Corp., 1057 Summit Avenue, Jersey City 7, New Jersey.

TUBE AND SET TESTER

Test-Craft Instrument Co. of New York City has announced the new Model TC-50 tube and set tester.

This all-purpose test unit combines seven instruments; a d.c. voltmeter, an a.c. voltmeter, a d.c. milliammeter, an ohmmeter, output meter, decibel meter, and tube tester. Full scale accuracy to 2% is claimed for the instrument. A "Good" and "Bad" scale is provided for the tube testing function.

The Model TC-50 operates on 90-120 volt, 60 cycle a.c. It is housed in a



portable cabinet and comes complete with test leads, tube charts, and detailed operating instruction. The cabinet measures 8'' by $10\frac{1}{2}''$ by 5''.

A data sheet covering the Model TC-50 is available on request from *Test-Craft Instrument Co.*, 42 Warren Street, New York 7, New York.

150 WATT XMTR

World Radio Laboratories of Council Bluffs, Iowa, is currently featuring a new amateur transmitter which provides 150 watts input on phone and c.w. on the 10, 11, 15, 20, 40, and 80 meter bands.

The tube line-up of the r.f. section includes a 7C5 crystal oscillator, a 2E26 buffer, a TZ40 final amplifier, with VR150's as voltage regulators, 5R4GY rectifier, and a 5U4 tube recti-

fier for the power supply which is mounted on the same chassis. The modulator in this transmitter consists of a 6SJ7 into a 6N7 phase inverter into a pair of 6F6's as triodes into a pair of 6L6's operating Class B. The modu-



lator also has its power supply on the same chassis.

Static plate current runs 8 ma. and when modulating runs up between 200 and 250 ma.

This transmitter is available in individual sections, as a completely wired unit, or in kit form. Complete detailed description is available on request. Write to World Radio Laboratories, 744 West Broadway, Council Bluffs, Iowa.

NEW "SNAP NUTS"


Prestole Corporation of Toledo is currently introducing a new spring steel, self-locking "Snap Nut" which is said to expedite the anchoring of nut-to-panel for blind attachments.

With the new unit no welding, riveting, clinching, or special tools are necessary. The nut is simply pressed into assembly position. It is attached directly from the work surface instead of the reverse side of the panel as is commonly done. It snaps into a \%2 square hole in panels .037" to .005" thick and is designed for easy entrance of the screw even in cases of extreme misalignment of panels.

As the screw is driven, the arched spring arms of the nut expand just enough to permit entry of the screw, locking the fastener to the inner panel, and at the same time binding against the root of the screw thread. This new fastener will accommodate both No. 8 and No. 10 sheet metal screws, the larger size merely expanding the spring arms. The unit will withstand a tightening torque of 35 to 45 inch pounds.

According to the company, the nut is particularly suited for blind attachments on radios, automobiles, refrigerators, and other mass production products. Samples and further infor-

RADIO & TELEVISION NEWS



MORE HOURS OF SERVICE













MICROPHONE CABLES



NESCORP ELECTRONICS Presents

RM-29 PORTABLE FIELD TELEPHONE

An ideal portable field telephone. Complete in a rugged steel case for years of wear. Ringer circuit and TS-13 handset. No leather case to deteriorate. Compact 5'x6'x9'—also used as remote control on SCR-284. Simple two wire operation. 15 miles distance and upwards. Lt. wt. 13 lbs. Excellent condition. SPECIAL LOW PRICE \$9.95

T-17B

Carbon Microphone. Like new. A real 89c

0-1 M.A. meter-shunt included for 0-10 M.A.

\$3.95

REMOTE CONTROL UNIT RM-12 Has built-in EE-8 with hand set. 3" DB meter and remote control unit. \$9.95

MIKE ADAPTER

M-299 for SCR-522 permits use of carbon mike in place of magnetic. NEW. \$1.50

BC-733D

A 10-tube superhet receiver for lateral blind landing guidance (CAA type certificate) TC-1045. Excellent condition 108-110MC. Tube complement: 1—12SQ7;2—12SR7;1—12A6;1-12AH/3CT;2—12SG7;3—717A—tubes alone worth more than this low price. \$4.95

Schematics Furnished.

6 VOLT MOTOR

Beautiful new stock. Alnico mag-\$1.95
HEADSETS

98

CORD CD-370

A ten-foot head set extension cord with a PL-55 Plug on one end and a jack on the other. NEW EACH. 59c 10 for...

Tuning unit for BC-375...a terrific parts value with a metal case. Brand \$2.10

New. ONLY.

HOOK-UP WIRE

BC-727 INDICATOR BOX

With two red jewel pilot light assemblies. It's a steal! EACH..... 29c

BC-306

AN/CRW-2 V.H.F. RECEIVER

6 tubes: 3-6SL7, 1-6SN7, 1-6SG7, 1-6J5. Dynamotor, plug-in coils and sensitive relays. This was one of the Army's "Secret" V.H.F. remote control receivers. A thousand and one uses. Like new in a metal case.

CORD CD-605

3-24 V. D.C. relays. ALL \$1.00

BATTERY TESTER

A 2" meter 0-6 V.D.C....3 for \$1.00 BATHTUB CONDENSERS

R U -18 NAVY COMMAND RECEIVER

Brand New! 187 kc. to 13.95 MC. Marine. aircraft, broadcast, 80 meter, 40 meter band. Complete with plug-in coils for ALL bands! High quality, 3 stages of R.F. 6 tube T.R.F. Filtered 12 V. dynamotor. B.F. O. Extra set of tubes. Remote tuting controletest meter—alignment wrench—junction box—switch box—raincover schematic—Shipped express collect, approximate shipping weight 90 lbs.

\$37.50

WAFER SWITCHES

BC-1206A
Beacon receiver 200 to 400 K.C.'s 28 V. plate and filament. Easily converted to broadcast band by adjustment of slug 55.95
1625 TUBE Army-Navy Standard
This is a 12 V. hlament 807 tube. A 29 tremendous buy. EACH. \$1.00
Also 1629's. a 12 volt tuning eye. each 29c

TOGGLE SWITCHES

COMPLETE BEAM ROTATOR ASSEMBLY LP-21A and 1-82A

A large 5' indicator 1-82A, brand new and an LP-21 loop (removed from aircraft). A complete perfect beam rotator system with indicator. Loop is low impedance—contains selsyn transmitter, etc.

Get BOTH for

Loop alone.

S5.95

Indicator alone.

4.25 GIBSON GIRL
Emergency transmitter complete balloon, kit, generator, case, etc.
New

\$19.50

274-N COMMAND SET
Single transmitter rack

Single tran

PLUGS and CONNECTORS

for only

YOUR CHOICE

Minimum order \$2.00 Visit Our New Retail Store

274-N COMMAND SET
Single transmitter rack NEW 98c Stranded, 1,000 foot spool. \$5.50
For the SCR-522. PLQ-167
PL-172

For the SCR-322. PLC-107
For the BC-348. PLC-103
For the BC-733 PLC-254
For your 269-F Radio Compass
Inverter. PL-3108-22-4S
For the SCR-274-N.
PL-147, 148, 151, 152, 154A, 156, 258
For the BC-375. PL-59-PL-61-PL-64
For the ART-13. U-6U, U-8U, U-10U, U-16U
For the ARC-1. U-15U, U-16U
For the ARC-1. ARC-9821-9126-9123
MC-203A coupling
Coax Fittings-PL-259A(83-1SP)-UG-21U-UG-22U

ALL PRICES F.O.B. CHICAGO

20% Deposit required on all C.O.D. Orders.

division af

NATIONAL EQUIPMENT & SUPPLY CO., INC. 806-810 W. Jackson Blvd. Chicago 7, III. FRAnklin 8629

(Continued on page 187)

mation is obtainable from Prestole Corporation, 3153 Bellevue Road, Toledo 6, Ohio.

NEW G.E. CARTRIDGE

The Receiver Division of General Electric Company's Electronics Department has announced a new variable reluctance cartridge designed especially for the new long-playing Microgroove records.

The new cartridge, which features a low mass stylus assembly and high compliance for more faithful tracking, is one-third smaller than previous models. The new, improved shape of the cartridge makes it more universally adaptable to various tone arms. It also affords greater clearance for record changers.

The stylus of the new cartridge is a sapphire, measuring one mil in diameter as required for the new Microgroove recordings.

According to the company, all prop-



erties inherent in the previous G.E. variable reluctance cartridges are incorporated in this new unit. These include such features as negligible needle scratch and needle talk, minimum record wear, wide frequency response, and freedom from resonance peaks.

The Receiver Division of General Electric Company's Electronic Department is at Electronics Park, Syracuse, New York.

INDOOR TV ANTENNA

Marino Radio Co. of New York is currently in production on an indoor television antenna, the "Telebeam."

Designed for television, FM, and experimental work, this unit is said to be adaptable to all 12 channels and features an exclusive "swivel controlled action" at the base and a built-in tuning stub running parallel to the dipole support.

The set may be installed either on top of the television receiver or may be hooked to a window sill. A special felt underpadding prevents scratching when mounted on the receiver or other furniture.

According to the company, the easyto-operate ring-tuned matching spring stub makes possible increased signal pickup and maximum energy transfer from the antenna to the receiver. The ring is operated either up or down the



The NEW General Electric
Variable Reluctance Cartridge
for Long Playing Records





- Specifically designed for the new long playing records...high compliance...low mass stylus assembly
- Equipped with 1 mil tip radius sapphire stylus
- Can be used with standard G-E preamplifiers

 Place your order today!

General Electric Company, Electronics Park, Syracuse, New York

Jou can put your confidence in_

GENERAL



ELECTRIC

For the Finest Phonograph Performance Ever-Achieved . . .

HEAR THESE 2 GREAT

PHONOGRAPH AMPLIFIERS

with the MAGIC RED KNOB

OGICAL culmination of years of electronic research and engineering development continuously carried on in Newcomb laboratories, these new phonograph amplifiers, used in conjunction with suitable accessories, will produce unbelievable realism from recorded music or from AM-FM radio tuners connected to them. Their improved response at low volume, their beautifully clear, undistorted treble tones and the exclusive new "Magic Red Knob" control, which virtually eliminates surface noise and distortion from records in any condition, make these two amplifiers the best possible choice for those custom phonograph installations.

MODEL KXLP-30: It's ample power permits use of the famous Newcomb KX-Series dual tone control circuit, which provides tonal range and balance unattainable in less costly circuits. This circuit allows controlled emphasis of the desirable but power-consuming fundamental bass tones, avoiding emphasis of harmonic bass, so unacceptable to discriminating listeners.

RED KNOB

MODEL HLP-14: Brings to music lovers an entirely new listening pleasure in a somewhat less expensive unit than the superb KXLP-30. Exceptional tonal balance at whisper volumes is a feature of the HLP-14. Its adaptability to use with the new AM-FM tuners, wide range loudspeakers and new phonograph pickups make it an ideal starting point for those increasingly popu-



Both include inputs for G.E. type pickups.

Send for Specifications Jewcomb AUDIO PRODUCTS CO. Dept. F, 6824 Lexington Avenue . Hollywood 38, California

2 Sensational and Outstanding Bargains

C-I AUTOPILOT AMPLIFIER Type No. G1024A2Ca4 Manufactured by Minneapolis Honeywell

HAND GENERATORS complete with Chain and 2 Cranks Type CBF-21263-B D.C. Generator



lar custom installations.

You Save Real Money Here Tubes Alone List for \$16.35
The complete amplifier includes one Rectifier Tube No. 7Y4.
3-7F7's for amplification and control, 3-7N's for signal discrimination, 1 power transformer, 6 relays, 4 control pots, chokes, condensers, etc. Ideal for store parts and the tubes. chokes, condensers, etc. Ideal for spare parts and the tubes. Operates from 24 V. D.C. Complete Size 9¼x6¾x75/7".

Many Uses for This
Hand Generator Unit
Output 500-550 VOLTS
B.C. VOLTS
D.C. V HAND GENERATOR



only \$5.95 F.O.B. Chicago

Shipping Wt. 151/2 lbs. Packed in heavy carton ACE SURPLUS SALES CO., INC., 1447-1449 West 69th St., Dept. RN-11, CHICAGO 36

RADIO & TELEVISION NEWS

Screen Grid Modulation

(Continued from page 41)

these tests is shown in Fig. 1, (page 41). Although a single 6V6 oscillator stage will drive an 813 sufficiently for c.w. operation, it was thought better to use an isolating buffer, both to avoid any chance of modulating the oscillator, and also to insure plenty of drive especially for 10 meter operation, so a 6V6 buffer-doubler was added.

Looking at the diagram, we have a 40 meter 6V6 tritet oscillator, doubling to 20 meters in the plate circuit, which, in turn, drives another 6V6 used as a buffer-doubler, whose plate output is tuned to 10 meters. For simplicity's sake, the 813 grid is capacity-coupled directly to the 6V6 plate. No fixed bias is used, as the plate voltage is fairly low and no harm will come to the tube if the final plate is not left off resonance indefinitely. The final plate tank circuit may be varied to suit the taste of the constructor. A single-ended condenser can be used if preferred. An r.f. choke in the plate lead may be required in some cases. A 300 to 400 volt supply may be connected at point "X" on the screen resistor, and the resistor omitted for better regulation of screen voltage.

Two stages of resistance-coupled speech give enough audio drive to the 6V6 modulator tube to sufficiently modulate the 813 screen, with the final plate loaded to full output.

In constructing a compact transmitter it is always necessary to keep the audio and radio frequency leads as short as possible, and to keep each section isolated from the other, or serious feedback, caused by radio frequency current getting into the audio fields, either by induction or by feeding through interconnecting wiring, will result. Where a common power supply is used for both the r.f. exciter and audio sections, it is sometimes necessary to use an r.f. choke with a bypass condenser, either side of it, in the "B plus" lead to the r.f. section.

For push-pull final amplifiers it is only necessary to tie the screens in parallel and tie the modulation transformer secondary in the common "B plus" lead that goes to both screens. The suggested speech and modulation equipment for such an arrangement, would, for crystal or dynamic microphone input, consist of a 6SJ7, resistance-coupled to a 6J5, which is resistance-coupled to a 6N7 phase inverter, which drives a pair of 6V6's. A 10 watt modulation transformer would still do very nicely up to 500 or 600 watts input to the final amplifier. For higher power operation up to a kilowatt, a 25 or 30 watt modulation transformer could be substituted for the 10 watt one mentioned previously and a pair of 6L6's with 300 volts on their plates and screens would be sufficient to handle it.

Since the original article was writ-

Sq.In. PICTURE

PROJECTION TELEVISION

IN ASSEMBLY FORM

COMPLETE WITH RACK

20×26"

Screen

Bausch & Lomb f:1.9 Projection Lens

37 R.C.A. TUBES
DUMONT INPUTUNER
12" P.M. SPEAKER

Pre-wired & Pre-tuned
Picture I.F. &
Sound I.F.

Pre-wired 30 KV Tripler Fly Back Power Supply

Eastman Kodak
Projection Screen
Aluminum Coated

Top Mirror

AUTOMATIC GAIN

EXPRESSLY DESIGNED

Metal Rack, Hood

and Picture Frame

For realism, clarity, definition and **BIG SCREEN** Televiewing, the pictures produced by this unit have no equal!

This screen is absolutely flat, precluding curvature distortion anywhere in the picture. Picture tones are true black, grey and white—high in brilliance, yet absolutely glare-free!


MANUAL OF INSTRUCTIONS AND SCHEMATIC DATA

Prepared and Edited by JOHN F. RIDER PUBLISHER, INC.

10"-12"-

15"

15"



DIRECT-VIEW TELEVISION

Both Champion and Standard Models are supplied with 13 tube Picture IF and Sound IF (Pat. Pend.) completly wired, tested, aligned, and tubed, mounted on a separate chassis ready for use. Champion models are supplied with the Dumont Inputuner giving continuous tuning for all 13 channels plus FM Radio. Standard Models are supplied with a standard tuner which will handle 13 channels, completely wired ready for use with above unit. All Television Assemblies are complete with all components, schematics, and pictorial diagrams supplied.

SEE YOUR LOCAL NATIONAL PARTS DISTRIBUTOR

540 BUSHWICK AVE. BROOKLYN 6, N. Y.

TELEVISION ASSEMBLY CO.

models are available. Details and prices furnished upon request.

November, 1948

SELENIUM RECTIFIERS

AND SPECIALIZED ELECTRONIC COMPONENTS

FULL WA	VE BRIDGE	TYPES Output 13*VDC
Type # B1-250 B1-500 B1-1 B1-1X5 B1-3 B1-5 B1-7X5 B1-10 B1-15 B1-25 B1-30 B1-40 B1-50 B1-60	Current 250 MA. 1 AMP. 1.50 AMP. 1.5 AMP. 3 AMP. 5 AMP. 10 AMP. 20 AMP. 20 AMP. 40 AMP. 40 AMP. 50 AMP.	Price \$.98 1.95 2.95 2.95 5.95 7.95 13.95 15.95 24.95 24.95 27.95 36.95

THREE PH	ASE BRIDGE	TYPES
Input 0-126VAC		utput 30*VDC
Type # 3B7-4	Current 4 AMP.	\$32.95
3B7-6 3B7-11	6 AMP. 11 AMP.	65.00
Input 0-234VAC	0-2	Output 50*VDC
Type# 3B13-4 3B13-6	Current 4 AMP. 6 AMP.	Price \$56.00 81.50
3B13-6 3B13-11	11 AMP.	

FULL WAVE BRIDGE TYPES						
Input 0-54VAC	04	Output 10*VDC				
Type# B3-150 B3-250 B3-600	Current 150 MA. 250 MA. 600 MA.	Price \$1.25 1.95 3.25				
Input 0-72VAC	O-5	utput 54*VDC				
Type# B4-1X2 B4-3X5 B4-5	Current 1.2 AMP. 3.5 AMP. 5 AMP.	Price \$7.95 15.95 17.95				
Input 0-115VAC		utput 10*VDC				
Type # B6-150 B6-250 B6-250 B6-400 B6-800 B6-1X2 B6-2 B6-3X5 B6-5 B6-7X5 B6-10	Current 150 MA. 250 MA. 400 MA. 600 MA. 800 MA. 1.2 AMP. 2 AMP. 5 AMP. 7.5 AMP. 10 AMP.	Price \$1.95 2.95 4.95 5.95 7.95 9.95 12.95 21.95 24.95 32.95 36.95				
Input 0-234VAC	Output 0-180*VDG					
Type# B13-4 B13-7X5 B13-10	Current 4 AMP. 7.5 AMP. 10 AMP.	Price \$54.95 63.95 69.95				

Input 0-36VAC		utput 26*VDC
Type# B2-150 B2-220 B2-300 B2-450 B2-450 B2-600 B2-1 B2-2 B2-3 B2-5 B2-7X5 B2-15 B2-15 B2-20 B2-30	Current 150 MA. 220 MA. 300 MA. 450 MA. 600 MA. 1 AMP. 2 AMP. 5 AMP. 6 AMP. 10 AMP. 10 AMP. 20 AMP.	Price \$.98 1.25 1.50 2.25 2.95 4.95 6.95 10.95 13.95 13.95 14.95 24.95 24.95 27.95 36.95

CENT	R TAPPED	TYPES
Input 12-0-12V		Output 0-8*VDC
Type#	Current	Price
C1-10	10 AMP.	\$7.95
C1-20	20 AMP.	12.95
C1-30	30 AMP.	17.95
C1-40	40 AMP.	21.95
C1-50	50 AMP.	25.95
C1-80	80 AMP.	. 34.95
C1-120	120 AMP	46.95

*Select Proper Capacitor From List Shown Below, to Obtain Higher D.C. Voltages Than Indicated

RECTIF	IER	MOI	JNTIN	G BRACKI	TS
			1 00	~	0

For Types	B1 through B	and Type	C1\$.35 per set
For Types	B13			.80 per set
For Types	3B			1.20 per set

RECTIFIER TRANSFORMERS All Primaries 115VAC 50/60 Cycles						
Type#	Volts	Amps.	Price			
XF15-12	15	12	\$3.95			
TXF36-2	36	2	3,95			
TXF36-5	36	5	4,95			
TXF36-10	36	10	7.95			
TXF36-1	5 36	15	11.95			
TXF36-20	36	20	17.95			
All TX to Deliver	F Typ 32, 34	es are 7	apped			

Type#		Amps.	Price
HY2	.03 Hy	2	\$2.25
HY3	.03 Hy	3	2.95
HY5	.02 Hy	5	3.25
HY8X5	.02 Hy	8.5	7.95
HY10	.02 Hy	10	9.95
HY12	.125Hy	12	12.95
HY15	.015Ну	15	13.95

	RECTIFIE	R CAP	CITORS	
CF-13	6000	MFD	10VDC	\$2.49
CF-14	3000	MFD	12VDC	1.69
CF-15	6000	MFD	12VDC	2.95
CF-1	1000	MFD	15VDC	.98
CF-2	2000	MFD	15VDC	1.69
CF-3	1000	MFD	25VDC	1.69
CF-4	2X3500	MFD	25VDC	3.45
CF-18	10000	MFD	25VDC	4.95
CF-5	1500	MFD	30VDC	2.49
CF-6	4000	MFD	30VDC	3.25
CF-7	3000	MFD	35VDC	3.25
CF-8	100	MFD	50VDC	.98
CF-16	2000	MFD	50VDC	3.25
CF-17	50	MFD	150VDC	.59
CF-9	200	MFD	150VDC	1.69
CF-10	500	MFD	150VDC	3.25
CF-11	100	$_{ m MFD}$	350VDC	2.25
CF-12	125	MFD	350VDC	2.49

El	LECTRO	LYTIC C	APAC	ITORS	
					Lots of 100
100	MFD	50	VDC	\$2,20	\$19.00
50	MFD	150	VDC	2.00	18.50
8 - 8 - 20		350,150		4.70	43.00
*20-20	MFD	400,250		4.50	38.00
	MFD		VDC	2.50	20.00
	MFD		VDC	2.50	20.00
15-15			VDC	3,00	22.00
	MFD		VDC	4.20	36.00
*4 pro	ng plus	z-in type			

METERS	
O-15 MA.D.C. Weston #506 2" Rd	\$2,95
O-30 A.D.G. Weston w/shunt 21/2" Rd., aircraft type	2.95
O-50 A.D.C. Weston #301 33/4" Rd., Enclosed shunt	5.50
O-60 A.D.C. West. w./shunt, 2½" Rd., aircraft type	3.25
O-120 A.D.C. West. w./shunt, 21/4" Rd., aircraft type	
O-8 V.A.C. G.E. 31/6" Round	2.95
O-30 V.D.C. West 21/2" Rd., aircraft type	2.95

SPECIALS!!

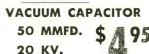
TRANSFORMER

High Current **AMERTRAN**

5.1 volts at 190 amps. Primary 105/125 Volts. Primary 105/125 Volts. Can easily deliver 250 amps. Insulation 35 Kv. test. Approx. shipping wt., 75 lbs.









A well-engineered 6 Volt D.C. power unit; for autoradio and similar service work. Previously in the high-priced range. Now, in kit form, with all essential components to easily construct, and at a low, low price. This kit is designed to operate from a 115 V. A.C. 50/60 eyels source, and delivers 6 V. D.C. well filtered at eight ampores, with a peak rating of ten amperes. Complete with simplified \$7.00 instructions.

To avoid shipping errors, kindly order by type #. All prices subject to change without notice.

ATTENTION !!!

INDUSTRIALS, EXPORTERS, SCHOOLS, GOV'T AGENCIES, LABORATORIES.

Our engineering staff is at your service to facilitate the application of rectifiers to your specific requirements.

Write for quantity discounts on company letterhead.

Minimum order \$3.00. No. C.O.D.'s under \$25.00. 25% deposit on C.O.D. Add 10% for Parcel Post and Handling. Terms: Net 10 days to rated concerns only.

Orders Promptly Filled from Our Stocks

COMPA ADEGREEN Phone: BEekman 3-7385 New York 7, N. Y. 71 Warren St.


ten, we have had the pleasure of re-contacting several of the hams over the air who are using this idea, and they are quite sold on it. The quality observed so far is average for plate modulated phone as heard on the amateur bands, with some of it as good as broadcast quality. Those who have worked T12EA of Costa Rica have heard it applied to an 807.

We recently built several 813 jobs, and failing to obtain a suitable modulation transformer for the last one, we resorted to Heising modulation, using a common receiver type filter choke. Again, the quality and percentage of modulation were excellent. A 6F6 type tube seemed to be superior for the modulator, in this system, although the other tubes still worked. 1600 volts was used on the plate of the 813, a common receiver supply of 380 volts was used for the r.f. and audio sections as well as the 813 screen. 6L6's were substituted for the two 6V6's in the r.f. portion and the .0005 grid coupling condenser was changed to a .0001 in order to reduce the grid current to the 813. The developed grid voltage in the grid can be measured by connecting a voltmeter from the junction of RFC_1 and R_6 in the grid circuit to ground. It should read around 130 volts for 1250 to 1500 volt plate supply, and may be varied by change in excitation.

As a test this last transmitter was loaded to 400 ma. on the plate with the voltage reading 1500. This gave 600 watts input and a cherry red 813 tube, but the modulation and quality were still excellent.

Tuning up for best quality is accomplished by watching the antenna meter or a neon bulb held near the final tank. Load up the final until "upward" modulation is noticed, or until an increase in antenna current is noted when a tone is fed into the speech amplifier. If the 813 plate runs too red to suit you, reduce the input by detuning the oscillator plate tank or by reducing the 813 grid coupling condenser. In all circuits shown, the quality is better if a well regulated screen voltage is used.

Under actual use, when properly adjusted, the plate current milliammeter will show an increased reading under modulation. If this increase is not observed, the reason may be either insufficient plate loading, or a poorly regulated screen voltage supply. The -30remedy is obvious.



RADIO & TELEVISION NEWS



KIT 866A'S & XFORMER.
input 115 VAC/50-60cys,
output 2.5VCT/10 Amps 10
KVinsulation and JOHNSON sockets & TUBES.
SPECIAL\$5.95
KIT GEB72A'S&XFRMR.
12,5KV, insith & sockets.
SPECIAL\$12.95



COMPLETE TELEVISION POWER SUPPLY KIT

COMPLETE TELEVISION POWER SUPPLY KIT

COMPLETE TELEVISION POWER SUPPLY KITH IVOITAGE 5000 VDC/5ma LO Voitage 300 VDC/175ma output, file 54V/80,3A, file 54V/80,5 1.1V/3A&

cys & sockets & Reet tube 5U46&B24& filter condensers & choke & diagram oil filled USN Transf W.E. D303184 "TAB" SPECIAL \$2.7.95

TRANSFORMER ONLY \$2.95

TRANSFORMER ONLY \$2.95

SAME TELEVISION POWER SUPPLY KIT & added parts for providing Hi VOLTAGE DOUBLER circuit—with 10000 Voits dc output "TAB" SPECIAL S3.75

VOKE magnetic defi equiv 201D1 RCA \$5.75

VOKE MAGNET SUPPLY SAME \$1.75

VERTICAL Block OSC transf UTAH H'sealed 1.49

VERTICAL Block OSC transf UTAH H'sealed 1.49

VERTICAL Block OSC transf UTAH Realed 1.49

VERTICAL Block OSC transf UTAH REAL 1.49

VERTICAL Block OSC TRANSF UTAH REAL 1.49

TRANSFORMERS 115 V/60 Cy. Input 7500V or 15000V'DOUBLER/35ma \$15.95 10800VCT 21000V'DOUBLER/35ma \$15.95 10800VCT 21000V'DOUBLER/35ma \$1.5.95 10800VCT 60ma.6.3V/4A Hmtetly Cased 1.29 1100VCT/212ma \$5.95 10V/8A/12kV 6.95 5V/15Amp \$10.95; 2.5v/10A/10kV 3.95 220 to 440V-or-110 to 220V/250Watt 4.95 880VCT/125ma.6.3V/8A,6.3V/8A&5V3A delivers 250ma on hiv 4.45 5V/60Amp KENYON HV Insitd 6.95 840VCT/110ma,540VCT/21ma,5V/3A,5V/3A&6 6.95 840VCT/110ma,540VCT/21ma,5V/3A,5V/3A&6 6.95 840VCT/110ma,540VCT/21ma,5V/3A,5V/3A&6 6.95 840VCT/110ma,540VCT/21ma,5V/3A,5V/3A&6 6.95 840VCT/110ma,540VCT/21ma,5V/3A,5V/3A&6 6.95 840VCT/10Man,540VCT/21ma,5V/3A,5V/3A&6 6.95 840VCT/10Man,540VCT/21ma,5V/3A,5V/3A&6 8.95 150 or 230V/10Amp/2kW TRANSFORMER 19.95 15 or 230V/3A,1V insith & socket UX 6.95 7.5VCT/6.5A, 6.3VCT/3A 3.75 700VCT/150ma, 10V/3.25A, 2.5V/10A & 6.3VCT 7/2A,5V/3A,H V insith Cased 1.50 10V/3A/12KV or 2x5V/8A/12KV ins 6.95 100VCT/150ma, 6.3V/3A,5V/3A HV ins 4.50 10V/3A/12KV or 2x5V/8A/12KV ins 6.95 100VCT/150ma, 6.95V/8A/12KV ins 6.95 100VCT/150ma, 300Vbias,6.3V/5A,5V/3A&2x6.3 V/1.25A CSD50-800cys & pri taps 0.98 115 VAC Hmt sealed 4.50 VAC Hmt sealed 4.50 VAC Hmt sealed 4.50
7500V or 15000V DOUBLER/35ma \$15.95 10800VCT or 21000V DOUBLER/35ma \$19.95 540V CT&1250V/250ma \$4.95 @ 2 for 8.95 540VCT&60ma.6.3V/4A Hmtetty Cased 1.29 1100VCT/212ma \$5.95; 10V/8A/12kV 3.95 220 to 440V
19800VCT or 21000V'DOUBLER/Syma. 19.95
\$40 VCT & 1250 V/250ma \$4.95 @ 2 for 8.95 \$60 VCT / 60ma, 6.3 V/4 A Hmtetty Cased 1.29 1100 VCT / 212ma \$5.95; 10 V/8 A / 121K V 6.95 \$27 \text{118} A \text{128} A
1.29 1100VCT/212ma \$5.95 10V/8A/12kV 6.95 5V/15Amp \$10.95; 2.5V/10A/10kV 3.95 220 to 440V-or-110 to 220V/250Watt 4.95 880VCT/125ma,6.3V/8A,63V/3A&5V3A delivers 250ma on hiV 4.45 5V/60Amp KENYON HV insitd 4.95 4.90 4.9
1100VCT/212ma \$5.95; 10V/8A/12tKV
5V/115Amp \$10.95; 2.5V/10A/10KV
880V CT / I25ma, 6.3 V/8A, 6.3 V/3A, 5.5 V3A delivers 250ma on hiv
880V CT / I25ma, 6.3 V/8A, 6.3 V/3A, 5.5 V3A delivers 250ma on hiv
250ma on hiV
8-40VC1/110ma,540VCT/21ma,5V/3A,5V/3A& 6.3V/1.6A USN Csd 2Xsafety factor. 4,95 2.5V/40Amb G E instin 25KV 6800V or VCT/1 Amp/17KVinstin,208-251V. 81.00 115 or 230V/10Amb/2KW TRANSFORMER. 19.95 115 or 230V/10Amb/2KW TRANSFORMER. 19.95 11 or 230V/10Amb/2KW TRANSFORMER. 19.95 12 or 230V/38Amb/1.8KW AUTOTRANSF. 16.95 12 or 230V/3Amb/1.8KW AUTOTRANSF. 16.95 12 or
8-40VC1/110ma,540VCT/21ma,5V/3A,5V/3A& 6.3V/1.6A USN Csd 2Xsafety factor. 4,95 2.5V/40Amb G E instin 25KV 6800V or VCT/1 Amp/17KVinstin,208-251V. 81.00 115 or 230V/10Amb/2KW TRANSFORMER. 19.95 115 or 230V/10Amb/2KW TRANSFORMER. 19.95 11 or 230V/10Amb/2KW TRANSFORMER. 19.95 12 or 230V/38Amb/1.8KW AUTOTRANSF. 16.95 12 or 230V/3Amb/1.8KW AUTOTRANSF. 16.95 12 or
6.3V/1A.6.3V/.6A USN Csd 2Xsafety factor. 4.95 2.5V/40Amp G E instin 25KV. 28.25 8800V or VCT/1 Amp/17KVinstin.208.251V. 81.00 3400V or VCT/1 Amp/17KVinstin.07-126V. 81.00 115 or 230V/10Amp/2KW TRANSFORMER. 19.95 115 or 230V/81Mp/18KW AUTOTRANSF. 16.95 5V/6.5Amp/36KV instin & socket UX. 6.95 7.5VCT/6.5A. 6.3VCT/3A . 3.75 700VCT/150ma.10V/3.25A. 2.5V/10A & 6.3VCT 72A.5V73A.H V instit Cased. 5.95 1100VCT/150ma.6.3V/3A.5V/3A HV ins. 4.50 1000VCT/150ma.700VD162.54 1000VCT/150ma.900Vb1as.6.3V/5A.5V/3A&2X6.3 1000VCT/150ma.300Vb1as.6.3V/5A.5V/3A&2X6.3 1000VCT/150ma.300Vb1as.6.3V/5A.5V/3A&2X6.3 1000VCT/150ma.300Vb1as.6.3V/5A.5V/3A&2X6.3 1000VCT/150ma.900Vb1as.6.3V/5A.5V/3A&2X6.3
580UV or VCI/1 Amp/17KVinstrn,208-251V 81,00 340UV or VCT/1 Amp/17KVinstrn,107-126V 81,00 115 or 230V/10Amp/2KW TRANSFORMER 19,95 115 or 230V/8Amp/18KW AUTOTRANSF 16,95 5V/6.5Amp/36KV instrn & socket UX 6,95 7.5VCT/6.5A, 6,3VCT/3A 3,75 700VCT/150ma,10V/3.25A, 2.5V/10A & 6.3VCT 7/2A,5V/3A,H V instrd Cased 5,95 1100VCT/150ma, 6,3V/3A,5V/3A HV ins 4,50 1000VCT/150ma,300Vbias,6,3V/5A,5V/3A&2KS 6,95 1000VCT/150ma,300Vbias,6,3V/5A,5V/3A&2KS 6,95 1000VCT/150ma,300Vbias,6,3V/5A,5V/3A&2KS 6,95
580UV or VCI/1 Amp/17KVinstrn,208-251V 81,00 340UV or VCT/1 Amp/17KVinstrn,107-126V 81,00 115 or 230V/10Amp/2KW TRANSFORMER 19,95 115 or 230V/8Amp/18KW AUTOTRANSF 16,95 5V/6.5Amp/36KV instrn & socket UX 6,95 7.5VCT/6.5A, 6,3VCT/3A 3,75 700VCT/150ma,10V/3.25A, 2.5V/10A & 6.3VCT 7/2A,5V/3A,H V instrd Cased 5,95 1100VCT/150ma, 6,3V/3A,5V/3A HV ins 4,50 1000VCT/150ma,300Vbias,6,3V/5A,5V/3A&2KS 6,95 1000VCT/150ma,300Vbias,6,3V/5A,5V/3A&2KS 6,95 1000VCT/150ma,300Vbias,6,3V/5A,5V/3A&2KS 6,95
3400V or VCT/1 Amp/17KVinsltn.107-126V 81.00 115 or 230V/10Amp/2KW TRANSFORMER 19.95 115 or 230V/8Amp/1.8KW AUTOTRANSF 16.95 5V/6.5Amp/36KV insltn & socket UX 6.95 7.5VCT/6.5A, 6.3VCT/3A 3.75 7.5VCT/6.5A, 6.3VCT/3A 3.75 7.5VCT/150ma.10V/3.25A, 2.5V/10A & 6.3VCT 7/2A.5V/3A,H V insltd Cased 5.95 1100VCT/150ma 6.3V/3A,5V/3A HV ins 4.50 100VCR/12KV or 2x5V/8A/12K V ins 6.95 1000VCT/150ma.300Vbias.6.3V/5A.5V/3A&2x8.13 V/1.25A CSD150.8810csx & mrit aps. 0.90 118
115 or 230V/10Amp/2KW TRANSFORMER
5V/6.5Amb/36KV instra & socket UX
5V/6.5Amb/36KV instra & socket UX
7.5VCT/6.5A, 6.3VCT/3A 700VCT/150ma,10V/2.5A, 2.5V/10A & 6.3VCT 72A.5V/3A,H V insttd Cased 5.95 1100VCT/150ma, 6.3V/3A,5V/3A HV ins. 4.50 10V/8A/12KV or 2x5V/8A/12KV ins. 6.95 1000VCT/150ma,300Vbias,6.3V/5A,5V/3A&2x6.3 V/1.25A CSD50-800cx & prit zero.p.e. 148
/2A.3V/3A.H V Insttd Cased. 5,95 1100VCT/150ma, 6,3V/3A.5V/3A.H V Ins. 4,50 10V/8A/12KV or 2x5V/8A/12KV ins. 6,95 1000VCT/150ma,300Vbias,6,3V/5A,5V/3A&2x6,3 V/1.25A. CSD50,800cx& npi tang 0,20 118
/2A.3V/3A.H V Insttd Cased. 5,95 1100VCT/150ma, 6,3V/3A.5V/3A.H V Ins. 4,50 10V/8A/12KV or 2x5V/8A/12KV ins. 6,95 1000VCT/150ma,300Vbias,6,3V/5A,5V/3A&2x6,3 V/1.25A. CSD50,800cx& npi tang 0,20 118
1000 V CT / 150 ma, 300 V bias, 6, 3 V / 5 A, 5 V / 3 A & 2 x 6, 3 V / 1.25 A C S D 5 0, 8 0 ft core to the core t
1000 V CT / 150 ma, 300 V bias, 6, 3 V / 5 A, 5 V / 3 A & 2 x 6, 3 V / 1.25 A C S D 5 0, 8 0 ft core to the core t
V/1.25A CSD50-800cvs & nri tane 0.00 tim
V/I.25A CSD50-800cys & pri taps 0-80 [15] VAC Hmt sealed
7 5V/12A/HV 64 05 4VC 2V/4A 8 2 5V/4A
7.5V/12A/HV \$4.95; 4x6.3V/4A&3x5V/4A 4.50
10VCT/10A/220Vin or 5VCT/10A/110Vin 4.95
5VCT/20A/220Vin or 2.5VCT/20A/110Vin 5.95 10VCT/10A.12VCT/.7A.3x6V/1A.2x6V/2A 7.95
10VC1/10A,12VCT/.7A,3x6V/1A,2x6V/2A 7.95 3x5V/3A,2.5V/1.75A,6.4V/12A,6.4V/10A 4.95
3X5V/3A,2.5V/1.75A.6.4V/12A.6.4V/10A 4.95
1200VCT/300ma \$4.50 @ 2 for 9.98 3200VCT/200ma &780VCT, 12VCT/.5A. 12.95
700VCT/120ma.115V/100ma,6.3V/2A&6.3V/2A,
5V/2A CASED HVinsltd
Universal Vibrator Transf 6.12.24.115DC&115&
230VAC/50-60cv 420VCT/85ma 6 3V/2A
500V/3A \$10 @ 2 for \$19. 7.5V/24A/220Vin 2.05
2240VCT/500ma. Pri/05to250V/50-60ev innt&
500V/3A \$10 @ 2 for \$19; 7.5V/24A/220Vin. 3.95 2240VCT/500ma, Pril05to250V/50-60ey inpt& 2.5V/10A.12V/4.5A,19V/2.5A \$24.95 @ 2 for 47.00

2.5V/10A,12V/4.5A,19V/2.5A \$24.95 @ 2 for 4	7.00
250VCT/60ma,6.3V/I.5A Small	1.49
CHOKES	
-13.5Hy/1Amp/42ohm/17KVinst\$	72 00
15-29Hy/150ma Swinging Cased.	2.95
12Hy/300ma \$3.95: 3Hy/40ma-3 for	1.00
15Hy/400ma or 20Hy/300ma/12KV ins	7.95
8Hy/150ma new UTC crokd Bkite T'Bd 2 for.	2.25
50Hy/125ma Csd	1.95
8Hy/100ma/\$1.10; 12Hy/275ma	3.29

1 WATT XMTR FOUNDATION



SOCKETS for XTAL HOLDERS



COAXIAL FITTINGS PLUGS & SOCKETS

1 2 2 2 2 2 2 2 2 2 2 2 2 2 2 2 2 2 2 2
(A) 831R/S0239 Re- ceptacle 35c @ 10
ceptacle 35c @ 10
for\$3.25
(B) 831SPN/PL259A PLUG 40c @ 10 for\$3,75
(AB) PLUG & SOCKET 831R&SPN 70c: 10/6.75
(C) AN3102-8S-1S PLUG 35c @ 10 for 3.00
831H/M360 HOOD IIc @ 10 for 1.00
(D) M359 ANGLE plug adaptor 40c @ 10 for 3.75
10H702/46Q5335-SOCKET 25c @ 10 for 2.00
10H628/46RR5Y-PLUG BR 25e @ 10 for 2.00
(E) UG9U PLUG \$1.08 @ 10 for
(E) 91-MC4M MIKE Amphenol Plugs 35c; 10/3.00
(F) UG 22/U PANEL JACK \$1.45 @ 10 for., 12.50
UG 21/U PLUG \$1.65 @ 10 for 15.00
PL172 for SCR522/PE94 Dynmtr 69c @ 10 for 6.00
JONES 201 HF Plug & Socket 49c @ 10 for. 4.00





REL36ACORN similar 6J4..... 1.98
9LP7 Magnetic DEFL & FOCUS
Suitable for TELEVISION.... 3.98

	ANDARD	& J	AN TUBES
OA4G\$1.0	4 687	\$0.87	922 \$1.49
OZ4	0 6SC7	.71	923
1B21/471 2.9	5 6SF5 5 6SG7	.60 .71 .63	954
1B27 3.9	5 6SH7	.63	955
10700 12	G CO IZCT	.58	957
1G6GT8 1L4	5 6SK7	.58	1019 /07927 50
1LC6 1.0	5 6SN7GT	.69	1613/0F6X
	5 6SQ7	.54	1614/6L6X 1.50 16161.39 161939
1LN5	6V6GT	.69	1622 1.69
1P24 2.9	5 6U7G	.58 .53	1625
1P5GT	6X5	.81	1626
2C21/1642 8	1 624/84	.87	1635 1.90
2C26	9 02/G1	1.23 3.95 7.95	1635 1.96 1641 75 2050 88
2C40/446A .8 2C43 2.9	5 7BF/1813 1 7C29/434 3 7C4/1203 9 9P1 9 9P1 9 9P1 1 9P1 1 12 12 12 12 12 12 12 12 12 12 12 12 12	7.95	2050
2C43 2.9	8 7C4/1203	.45	7193 38 8005 4.70
2E22 1.4	9JP12	4.50	8005 4.70 8012 4.70 8013A 3.95 8020 3.49 9001 49
2E25/H X 65 2.9: 2J21/72512.9	9LP7	4.35	8013A, 3.95
2D21 1.4 2E22 1.4 2E25/HY65 2.9 2J21/72512.9 2J2612.9 2J3018.5	12A6	.49	9001
2J30 18.50 2J31 16.99 2J32 16.99	12AR7	.95	900259
2J31. 16.9: 2J32. 16.9: 2J33. 14.5: 2J34. 18.9: 2J42/700. 29.9: 2J49. 29.9: 2J55. 35.0: 2J61A. 39.9: 2K25. 9.9: 2K25. 7.0:	12DP71	14.75 14.75	9004 49 9006 45 C6J 4.95 CE206 3.95 CE215 5.95
2J3418.9	12SA7GT	.58	C6J 4.95
2J42/70029.95 2J4929.95	12SG7	.65	CE206 3.95 CE215 5.95
2J5535.00	12SK7	.58	CK100535
2K25 9.9	12SQ7	.90	FG10414.95
2K25. 9.9 2K28. 7.00 2K29. 6.9 2V3G. 1.0	15E	1.39	FG10511.95
	15E 5 24G/3C24. 5 25L6GT 1 25Z5	.68	REL36/6J4 1.98
2X2	25Z5	.53	HY65/2E25 2.95
3B7/129199	25L6GT 25Z5 35L6GT 35Z5GT 37	.58	RX215 7.95
3B24 1.27	37	.78	T200 12.00 VR90/OB3 74
3BP1A 2.9	50L6GT	.58	VR92 39
2X2 3A4 3B7/1291. 9 3B24 1.2 3BP1 1.4 3BP1 2.9 3C23 4.9 3C23 5.9 3D6/1299 8 3E29/829B 3.8 3FP7 3.9 3JP12 2.9 3S4 J47 3.9,9 5AP1 2.7 5BP1/5GP1 1.9 3BP4 3.9	501.6GT. 80 83V. 11726. 205B/VT2. 211. 250TH. 250TH. 304TH. 304TH. 307A/RX95 388. 393. 450TH/	1.05	COLUMN 1978 COLUMN
3E29/829B 3.85	117Z6	1.10	WL468 9.95
3JP12 2.99	205B/V12.	.89	WL531 9.95
384	250TH1	9.49	WL61920.00
5AP1 2.75	304TH	5.95	UX6653 2.95
5BP1/5GP1 1.95	304TL 307A/RX95	1.98	TUNGAR* 20X672* 2.95
5BP1/5GP1 1.95 5BP4 3.95 5CP1 3.85 5D21 19.00 5FP7 2.95 5HP1 4.95 5R4G . 1.25		.49	199698* 2.95
5CP1 3.85 5D21 19.00 5FP7 2.95 5HP1 4.95 5R4G 1.25 5T4 1.25 5U4 83 5W4 87 5W4 87 5Y3 3.89	393 450TH/ 6C212 450TL2 527/1000S.1 631P1/SN4 632A 701A 702A 703A 703A	5.95	MAZDA PL**
5HP1 4.95 5R4G 1.25	6C212	4.90	49**Box 10 .60
5T4 1.25	527/1000s.1	1.95	S6/T4** 14
5U4G53 5V487	631P1/SN4	3.95 8 95	100W/20V** .25 313/28V**10
5W487 5Y338	701A	3.95	323/3V**10
5Y338 5Z389	702A	4.90	C1249/12V
5Z4	70 = A	2 25	G4-25 for 1.00
		6.95	4522/250W 1.49
6AC781 6AG593 6AG71.05 6AJ598	717A/0011.	6.95 2.75 1.49 9.95	313/28V** 10 323/3V** 10 Aviation Lgts C1249/12V G4-25 for . 1.00 Sealed Beam 4522/250W 1.49 4560/600W 3.50 NEON BULBS NE2- 100Ctv 4 50
	722/287A	9.95 5.50	NE2-
6A I 5 1 11	726A	6.95	100Qty 4.50 NE16/99125 NE51 or NE2008
6B4G 1.28 6B8G 1.05 6C4 27	802 803	2.95	NE51 or NE2008
6C427	804	9.75	Qty100-
6C6	805	5.50 6.95 2.95 7.95 9.75 4.50 1.24 2.25 6.95	NE20
00000 1 05	808	2.25	2X2HV30
6D4 1.85 6D6 59 6E5 71	811	2,20	503/304T
6E5	813 814	6.95 2.98 2.49 1.15	\$03/304T90 \$0727 \$29/83225 \$6624 \$72/21149
010 1.09	815	2.49	000
6G5/6U585 6G6G86	816	1.15 .72 0.00 3.95 3.75 1.12 2.25 4.75 2.49	872/21149 ACORN
6G6G .86 6H6	826 828 829B/3E29	0.00	5 for 1.00 Diheptal
6J4 5.95	832	3.75	Maginal 59 Loktai
6J5	832	1.12	Loktal 49SSL 24
6J7	845	4.75	Octal 788806 Octal 49888 .15
6K6GT54	860	.67	
6J4. 5.95 6J5. 53 6J6. 90 6J7. 70 6K5GT. 86 6K6GT. 54 6K7. 70 6K8 86	865	.67 1.00 1.00	Min & SH25
6K886 6L6 1.27 6L6G 1.04	866A 868	1.85	PRICES SUB-
	868 872A 884 918/CE1C.	1.85 2.45 .89	PRICES SUB- JECT TO
0. 1	918/CEIC.	1.49	CHANGE
	DESCRIPTION OF THE PERSON OF T	14 112	Park and the second sec



AND MICA CONDENSERS

Electrolytic Condensers

Mfd.	WVDC	Éach	Mfd.	WVDC	Each
(A) Tubi	ular, metal o	case,			Cont'd)
	., lug term.		10-10	350 }	\$0.50
40 300	450 S	.30	10 (350 { 25 } 350 }	
500	200	1.49	10 }	300	50
6000	15	1.98	20	25	
2	-Section		10 }	150 }	50
		.65	10-10-5	25 J 350	.50
30 }	350 } · · · · ·	.00	20-20 }	400 7	50
2	-Section		20 5	25 }	,00
30-15-10	250	.45	10 5	350 300 300	50
40 40-20	150 }	.50	20 20 10	400	
40-20 5	25 S		10	400	50
80-12-10	150	.40 .50	20	400 } . • 25 300	
80-12-10 100 } 40-20 }	150 }	.50	40 20	300	50
40-20)	150)		20	50	
(B) Tul	bular, m g, wire lead	etal,	40-30 } 25 40-40 }	150 } 25 } 150 }	45
			40-40	150	e i
12 40	450	-47	10	25}	50
500	200	.50	3X40	150	.65
				4-Section	
(E) Tubu & term.	ılar, pigtail	mtg	10-10]	250	
8	150		5 20	300 -	50
8	450	.18 .27 .15 .23 .35	20	25 350 {	
01	450 25 50	.15	8-8 }	250 (45
10 24	150	.23	10	350	
		.00	10	350 250 350 300 250	50
	-Section	-	10 20 12-12 \	50	
8-8	450	.49	12-12 /	450 } · ·	50
20 }	350 } 25 }	.39	30-30 }	200 [
				25	45
(F) Tubi	ular, metal,	lug	20 15-15 } 40-40 }	400 {	
10	250	.30	40-40 \$	25 (5 5
20 20	25 200	.15	20-10	350	50
25	200 250	.35	10	25]	
25	300	.45	20 10	400	A.
25 25 25 25 40	400 475	.50 .54	40	250	65
40	450 25	.65	4X40	25 -475 350 150	.35
50 50	25 400	.20	40	-475 350	_
200	200	.85	15	150	75
25 0 250	25	1.39 .39 1.29	15	25	
230	150	1.29	(1)	Tubular, pl	ug-in
2, 3 a	nd 4 Section	1	,	term.	ay-m
20 }	350 } 25 } · · · ·	.39	100 20	25	.45 .35 .40
15.15	25 } · · · · · 350	.49	20 30	20 30	.35
15-15 8.87 20 }	350)	.60	20-20	350	.50
20 S 4x10	150 5 · · · · · 400				
7210	400	.70		bular, scre	w mtd,
(G) Tubu	lar, prong n	ntd.	lua ter	ın,	
lug term.			8_	450	.35
40	450 25	.35	16 50	450 350	.35
250	25 10	.35 .20 .30	125	250	.65
500	60	.98	1000	250 30	.50 .65 1.25 .75
2.	Section		2000	5	.75
10-10	200	.40		2-Section	
10-10	450	.50	8-8	400	45
2x1000	300 /		8-8 15-15 18-18	450 250	.45 .50
40 (300 }	.45	20 /	250 150 {	.40
40)	450	.55	20 1000 25-25	5 (95
20 }	25 \	.45	25-40	300 450	.45 .65
25-10 40 } 20 } 50 }	250 } 25 } 450 } 250 }	.85	60-20	400	.80
,	230)	1	20-40	350	.98
					Contract of the Contract of th

MICA CONDENSERS

	IVIIC	~ CU	MDEN	12EK2	
Mfd.	WVDC	Each	Mfd.	WVDC	Each
(C) Luc	Term.		.0012	600	
.0002	500	\$0.30	.002	2500	\$0.30
.0003	600	.30	.003	600	.90
.00089	1200	.45	.0035	2500	1.15
.001	500	.30	.0043	2500	1.26
.001	750	.40	.005	600	.30
-002	1200	.50	.005	2500	1.32
-003	600	.30	.005	3000	1.45
.0039	2500	1.26	.0051	1200	.70
.005	600	.30	.006	2500	1.38
.005	1200	.70	.0062	1200	.70
.006	600	.30	.01	500	.45
.008	600	.30	.01	1200	1.12
.0082	2500	1.45	.01	2500	1.64
.01	600	.45	.013	1200	1.20
.01	1200	1.12	.015	2500	1.78
.01	2500	1.64	.02	600	.74
.026	500	.92	.03	600	1.00
.043	600	1.00	.033	1200	1.80
	600	1.65	.033	600 1200	1.10
(D) Ser	ew term.		.05	600	1.90
.0004	2500	.36	.00	000	1.90
.00047	2500	.39	(H) 2	5mmf. Sulfu	r Mica
.00055	600	.30	10KV	Working R	F . \$0.98

TAB"MONEY BACK GUARANTEE 3 MIN. ORDER F.O. B. N. Y. C. ADD SHIPPING CHARGES AND 25% DEPOSIT PHONE WO.2-7230

THAT'S A Buy DEPT. 11 RN SIX CHURCH ST. NEW YORK S.N.Y.U.S.A. . COR NEB CHURCH & LIBERTY STS.

THAT'S BUY

"TAB" MUNEY BACK GUARANTEE \$3 MIN. ORDER FO.B. N.Y.C ADD SHIPPING CHARGES AND 25% DEPOSIT, PHONE WOJ. 27230

It's Only FOR RADIO MEN ASSEMBLE THEIR ON

Heathkit ELECTRONIC SWITCH KIT DOUBLES THE UTILITY OF ANY SCOPE



Gives two separately controllable traces with individual inputs on any scope. See both the input and output traces, locate distortion, phase shift, etc., immediately-Individual gain controls and positioning control. Coarse and fine sweeping rate controls. Complete Heathkit matches others, with 5 tubes, All metal parts are punched, formed and cadmium plated. Complete with tubes, all parts, detailed blueprints and instruct tions. Shipping Wt. 13 lbs. Nothing ELSE TO BUY

- ★ Save ¾ the cost.
- ★ Gain valuable knowl-
- * Achieve better workmanship.
- ★ Learn many new applications.
- * Ideal training for use.

Heathkits are regular factory quality test equipment unassembled but with all forming, punching, calibrating and printing already completed.

HEATHKIT CONDENSER CHECKER KIT

A condenser checker anyone can afford to own. Measures capacity and leakage from .00001 to 1000 MFD on calibrated scales with test voltage up to 500 volts. No need for tables or multipliers. Reads resistance 500 ohms to 2 megohms. 110V 60 cycle transformer operated complete with rectifier and magic eye indicator tubes. Easy quick assembly with clear detailed blueprints and instructions. Small convenient size 9" x 6" x 434". Weight 4 pounds. This is one of the handiest instruments in any service shop. condenser checker anyone can afford



\$1650 Nothing ELSE TO BUY

THE NEW HEATHKIT VACUUM TUBE VOLTMETER KIT

The most essential tool a radio man can have, now within the reach of his pocketbook. The Heathkit VTVM is equal in quality to instruments selling for \$75.00 or more. Features 500 microamp meter, transformer power supply, 1% glass enclosed divider resistors, ceramic selector switches, 11 megohms input resistance, linear AC and DC scale, electronic AC reading RMS. Circuit uses 65N7 in balanced bridge circuit, a 6H6 as AC rectifier and 6 x 5 as transformer power supply rectifier. Included is means of calibrating without standards. Average assembly time less than four pleasant hours and you have the most useful test instrument you will ever own. Ranges 0-3, 30, 100, 300, 1000 volts AC and DC. Ohmmeter has ranges of scale times 1, 100, 1000, 10M and 1 megohm, giving range .1 ohm to 1000 megohms. Complete with detailed instructions. Add postage for 8 lbs.



\$ 2 4 50 Nothing ELSE TO BUY

HEATHKIT SIGNAL GENERATOR KIT



NOTHING ELSE TO BUY

Every shop needs a good signal generator. The Heathkit fulfills every servicing need, fundamentals from 150 Kc. to megacycles with strong harmonics over 100 megacycles covering the new television and FM bands. 110V 60 cycle transformer operated power supply.

400 cycle audio available for 30% modulation or audio testing. Uses 6SN7 as RF oscillator and audio amplifier. Complete kit has every part necessary and detailed blueprints and instructions enable the builder to assemble it in a few hours. Large easy to read calibration. Convenient size 9" x 6" x 434". Weight 41/2 pounds.

HEATHKIT SIGNAL TRACER KIT



\$ 950

Nothing ELSE TO BUY

Reduces service time and greatly increases profits of any service shop. Uses crystal diode to follow signal from antenna to speaker. Locates faults immediately. Internal amplifier available for speaker testing and internal speaker available for amplifier testing. Connection for VTVM on panel allows visual tracing and gain measurements. Also tests phonograph pickups, microphones, PA systems, etc. Frequency range to 200 Mc. Complete ready to assemble. 110V 60 cycle transformer operated. Supplied with 3 tubes, diode probe, 2 color panel, all other parts. Easy to assemble, detailed blueprints and instructions.

Small portable 9" x 6" x 434". Wt. 6 pounds. Ideal for taking on service calls. Complete your service shop with this instrument.

HEATHKIT SINE AND SQUARE WAVE AUDIO GENERATOR KIT

The ideal companion instrument to the Heathkit Oscilloscope. An Audio Generator with less than 1% distortion, high calibration accuracy, covering 20 to 20,000 cycles. Circuit is highly stable resistance capacity tuned circuit. Five tubes are used, a 6517 and 6K6 in the oscillator circuit, a 6517 square wave clipper, a 65N7 as a cathode follower output and 5Y3 as transformer power supply rectifier.

The square wave is of excellent shape between 100 and 5,000 cycles giving adequate range for all studio, FM and television amplifier testing.

Either sine or square wave available instantly at a toggle switch. Approximately 25V of sine AC available at 50,000 ohm output impedance. Output ± 1 db. from 20 to 20,000 cycles. Nothing else to buy. All metal parts are punched, formed and cadmium plated. Complete with tubes, all parts, detailed blueprints and instructions.

\$ 3 4 50

Shipping Wt., 13 lbs.







DEPT. N... BENTON HARBOR, MICHIGAN

TEST EQUIPMENT

New! SWEEP GENERATOR KI THE BASIC FM AND TELEVISION SERVICE INSTRUMENT Features - * 5 Tube Circuit Covers 2 Mc. to 226 Mc. 110 V 60 cy transformer. * Large calibrated dial. ★ Supplies either RF or FM. ★ Variable sweep width ★ Variable phasing control. * Sweep output for scope. 0 to App. 10 Mc. No band switching necessary. * Uses new miniature HF tubes. At the lowest cost possible, anyone can now At the lowest cost possible, anyone can now service FM and television receivers. The Heathkit sweep generator kit operates with oscilloscope and covers all necessary free oscilloscope and covers and assembling quencies. A few pleasant hours assembling

HEATHKIT HIGH FIDELITY AMPLIFIER KIT

Build this high fidelity amplifier and save two-thirds of the cost. Push pull output using 1619 tubes (military type 616's), two amplifier

stages using a dual triode (6SN7), and a phase inverter give this amplifier a linear reproduction equal to amplifiers selling for ten times this price. Every part supplied; punched and formed chassis, transformers (including quality output to 3-8 ohm voice coil), tubes, controls, and complete instructions. Add postage for 20 lbs.

12" PM speakers for above....

HEATHKIT ALL-WAVE

quencies. A few pleasant nours assembling this kit puts any organization in position to share the profits of the FM and TV boom. Every part supplied — grey crackle cabinet, Every part supplied — grey crackle cabinet, wo color calibrated panel, all metal parts punched, formed and plated. 5 tubes, complete detailed instructions for assembly and

use. Shipping weight 6 lbs.

\$14.95

110-volt AC operation \$8.75

An ideal way to learn radio. This kit is complete ready to assemble, with tubes and all other parts. Operates from AC. Simple, clear detailed instructions make this a good radio training course. Covers regular brandrasts and short ular broadcasts and short wave bands. Plug-in coils. Regenerative circuit. Operates loud speaker.

Add postage for 3 lbs.

\$1.00 HS 30 Headphones per set ...

RADIO



INTERPHONE

2-WAY CALL SYSTEM KIT

Ideal call and communication system for homes, offices, factories, stores, etc. Makes excellent electronic baby watcher, easy to as-semble with every part supplied including simple instructions. Distance up to 1/5 mile. Operates from 110 V.A.C.


Enjoy the

profits now of this new

field

3 tubes, one master and one remote speaker. Shipping Weight 5 pounds.





NEW 1948 HEATHKIT

5" OSCILLOSCOPE KIT

A necessity for the newer servicing technique in FM and television at a price you can afford. The Heathkit is complete, beautiful two color panel, all metal parts punched, formed and plated and every part supplied. A pleasant evening's work and you have the most interesting piece of laboratory equipment available.

Check the features — large 5" 5BP1 tube, compensated vertical and horizontal amplifiers using 65J7's, 15 cycle to 30 M cycle sweep generator using 884 gas triode, 110V 60 cycle power transformer gives 1100 volts negative and 350 volts positive.

nvenient size 8½" x 13" high, 17" deep, weight only 26 pounds.

All controls on frant panel with test voltage and ext. syn post.

Complete with all tubes and detailed instructions. Shipping weight 35 pounds.

Order today while surplus tubes make the price possible.



110 V. A.C. MILITARY RECEIVER POWER SUPPLY KIT

Ideal way to convert military sets. Supplies 24 Volts for filament - no wiring changes inside radio. Also supplies 250 V. D.C. plate voltage at 50-60 MA. Connections direct to dynamotor input. Complete with all parts and detailed \$ 5.95 instructions. Ship. Wt., 6 lbs.



\$14.50

110 V. A.C. TRANSMITTER POWER SUPPLY KIT

For BC-645, 223, 522, 274N's, etc. Ideal for powering military transmitters. Supplies 500 to 600 Volts at 150 to 200 MA plate, 6.3 C.T. at 4 Amps. 6.3 at 4 Amps and 12V at 4 Amps. Can be combined to supply 3-6-9-12 or 24 Volts at 4 Amperes. Kit supplied complete with husky 110V 60 cycle power transformer, 5U4 rectifier, oil filled condensers, cased choke, punched chassis, and all other parts, including detailed instructions. Complete — nothing else to buy.



DEPT. N... BE TON HARBOR,

ICHIGAN

TO PRIOR SALES LL QUANTITIES LIMITED SUBJECT

APN/1 RADIO ALTIMETERS



\$34.50

NO. 200. The last chance to get a complete new 14 tube radio altimeter. Con-tains 420 Mc. transmitter and receiver, power sup-ply, range switches, two antennas, meter indicator, all plugs and instruction manual. This unit makes excellent amateur station is it is right in the hand as it is right in the band. Shipped in original export crate. Weight 87 lbs.

G.E. BC 375 TUNING UNIT

NO. 203. Model TU10B covers 10 Mc. to 12.5 Mc. New com-plete with aluminum cabinet. The best buy of surplus. Over \$30.00 worth of new variable condensers, coil, dials, switche etc. Add postage for 20 lbs.



\$2.49

G.E. 50 AMP CIRCUIT BREAKER \$2.95 BACH-3 FOR 57.50

NO. 204. New General Electric 50 Amp 220 Volt AC circuit breakers. 100 Amp when used on 110V. Add postage for 4 lbs.

BC 347 AIRCRAFT INTERPHONE

AMPLIFIER

NO. 205. Interphone amplifier con-tains 6F8 tube, Ouncer transformers, diagrams, etc. in aluminum cabinet. Add postage for 4 lbs. \$2.95



274N COMMAND SET ACCESSORIES



NO. 238. 5" PM Speaker with out-238. 5" PM Speaker will contract matching headput transform phone output... NO. 239. Dual receiver rack FT277A with connecting plugs \$1.00
NO. 240. Single transmitter rack FT234A \$1.00

NO. 241. Spline shaft for tuning command receivers. Allows use of regular tuning knob on BC 453-4-5 receivers

BC 451 CONTROL BOX

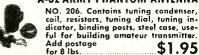
NO. 236. Control box for 274N transmitters. Contains proper cw-voice switch, 4 channel switch, power switch, mike jack and tele-Add postage for 2 lbs.....\$1.95

METER SPECIAL

NO. 237. Brand new DeJur Model 312 0-800 M.A. D.C. Square 3" 0-10 M.A. basic meter with built in shunt. Probably the best buy ever offered in a surplus meter. \$2.95 Shipping Weight 1 lb......\$2.95



A-62 ARMY PHANTOM ANTENNA



BENDIX MR9C COMPASS CONTROL UNIT

NO. 207. Tuning and control unit for Bendix MN 26 radio compasses contains tuning dial, band switch, crystal switch, AVC switch, volume control, fuses, phone jacks, \$9.50 etc. Shipping Weight 5 lbs.



BC731 CONTROL BOX with Weston Model 476 AC Voltmeter

With Weston Model 4/6 AC Volumeter NO. 208. Excellent buy in motor control box. Size 8"x10"x5½". Contains Weston 0-150V. AC 3½" voltmeter, motor starting switch, 28 fuses all 30 Amp 110V. and 8 fuse holders. Fuses and holders alone worth the price. \$7.95

BC 645 GENERAL ELECTRIC **TRANSCEIVER**



NO. 201. Complete 15 tube transmitter-receiver. Ideal for new citizens band 460 Mc. for commu-nication between of-

fice and car, home, boat, etc. Conver-sion article in August ELECTRONICS Magazine. Brand new in original G.E. cartons with tubes. Add postage for 25 lbs.

2.50 ... 2 for \$35.00 ACCESSORIES FOR BC 645 \$19.50 .

PE101C Dynamotor for car use \$ 3.95 110V 60 Cycle Power Supply for home or office use \$14.50

T32 TABLE MICROPHONE

NO. 210. One of the Army's best.
Built by Kellogg, ideal for factory
call system, public address, amateur
use. Brand new in original cartons.
Add postage for 5 lbs.
\$2.95

MINIATURE ELECTRIC MOTOR



E. 103 DYNAMOTOR 6 VOLT

NO. 212. Dynameter only from PE 103 power supply. Input 6 or 12 Volts, output 500 Volts at 160 MA. Brand new original cartons. Ship-ping Weight 29 lbs.



VOLT 350 MA DYNAMOTOR

\$5.95

NO. 213. An ideal dynamotor for mobile operation in taxicabs, police cars, sound systems and amateur stations. Supplies above voltage from 12 Volts or 500V. at 350 MA from 6 Volts. Camplete with starting relay, and fuses. New. Our Dynamotor A. Shipping Weight 72 lbs.

DM-36 DYNAMOTOR

NO. 215. Western Electric 24 Volt input, 220V. at 60 MA out. With filter assembly. \$2.95 Shipping Weight 6 lbs..

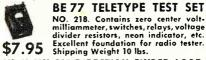
G.E. BC 306 ANTENNA TUNING UNIT

NO. 231. Matches any aerial to 150 Watt transmitter, used on BC 375. Brand new. Add postage for 20 lbs. \$2.95

W.E. BC456 MODULATOR NO. 217. Modulator from 274N com-mand transmitters contains 3 husky relays, 3 tubes, VR150, 12J5 and 1625. Brand new. Add postage for 11 lbs.



\$3.95



BENDIX MN 20E DIRECTION FINDER LOOP

NO. 219. Ring type loop excellent for use on boat or aircraft. Extreme-ly rugged construction. Low im-pedance manual type. \$9.95 EACH Add postage for 8 lbs. \$9.95

LP 18C DIRECTION FINDER LOOP

NO. 220. Motor driven streamline pod type loop used on automatic direction finders. Has Selsyn transmitter and motor, fits most military direction finders. Add postage for 20 lbs. \$14.50 EACH

KIT SPECIALS

POTENTIOMETERS

NO. 232. Kir of 10 excellent shaft type potentiometers good variety. \$1.95 types.

SOCKETS
NO. 233. Kit of 20 high
quality sockets several
different \$1.00 \$1.00

RCA NAVY COMMUNICATION RECEIVER

NO. 202. The last of these beautiful RCA sets. Covers 195 Kc. to 9.1 Mc. continuously, Supplied complete with tubes, control box, tuning unit, 24 Volt dynamotor, band change motor, plugs and circuit diagram. Superheterodyne circuit covers aircraft, broadcast, short wave, marine, foreign broadcasts. Has sharp or broad I.F.'s B.F.O., etc. Shpg. Wt. 30 lbs. to 9.1 Mc. continuously.



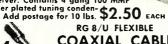
\$29.50

PE 125 TRANSMITTER POWER SUPPLY

NO. 223. Operates from 12 to 24 Volts and supplies 500 Volts at 160 MA. Extremely rugged construction used in Army tanks. Complete with fuses – relays – filters, etc. Ideal for boots. Shipping Weight 73 lbs.

\$12.95 FM PUSH BUTTON TUNER

NO. 224. Brand new ten push button tuning assembly from Army FM receiver. Contains 4 gang 100 MMF silver plated tuning conden-\$2.50 EACH



COAXIAL CABLE

NO. 225. Standard television lead
in 52 ohm. Any length up to 1,000
ft. Add for postage. 47 PER FOOT

POWER TRANSFORMER Specials

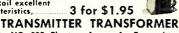


NO. 226. Primary 117V. 60 cycle. Secondaries supply 746 V.CT at 220 MA, 6.3V. at 4.5 A., and 5V. at 4A. Will handle 13 tube radio receivers Supply is limited, order early. Shipping Weight 11 lbs. each.
\$3.95 ... 3 for \$9.95

OUTPUT TRANSFORMER

NO. 227. Push pull 6V6's to 6 - 8 ohm voice coil excellent

3 for \$1.95



MILITARY POWER TRANSFORMERS

NO. 229. Convert your military receivers without rewiring the filament. "A" type supplies 500 VCT at 50 MA, 5V. at 2A. and 2V. at ½ A. "B" type supplies 500 VCT at 50 MA, 5V. at 2A. and 12V. at 1 Amp. State whether A or B type desired. \$2.95



HOME WORKSHOP GRINDER KIT

NO. 230. Easily assembled 110V AC or DC ball bearing fully enclosed motor from Army surplus dynamotor. Purchaser to make simple changes and shaft extensions, detailed instructions and all parts supplied. Motor approximately 5,000 R.P.M. Ideal for tool-post grinder, flexible shaft tool, model drill press, saw. Shipping Weight 6 lbs.



\$3.95

HEARING AID HEADPHONES

NO. 216. The Army's best — eliminate flat ears and outside noise. Complete with transformer for conversion from low to high impedance. With cord and plug complete.
Add postage for 1 lb... \$1.00

TELEVISION CONDENSERS

NO. 221. Tobe triple .2 MFD 4000 V.D.C. Filter used on Army radar. Ideal filter for H.V. television set. Add postage for 3 lbs. \$3.95

NO. 222. G.E. Pyranol capacitor. 25 MFD 6000 V.D.C. Porcelain insulated, an outstanding buy for high voltage filters. Add posts. \$3.95

ART NUMBER AND DESCRIPTION...ADD POSTAGE FOR SHOWN, NO ORDERS UNDER \$2.00...WE WILL SHIP C.O.D. GIVE P WEIGHT PART NUMBER HOW TO ORDER



ELECTRONIC BARGAINS for EXPERIMENTERS and HOBBYISTS

STANCOR FILAMENT TRANSFORMER

NO. 242. Heavy duty Stancor No. ST355 supplies 5V at 6 Amps, 5V at 3 Amps and 5V at 3 Amps from 220V 60 Cy. primary or 1/2 above from 110V. Cased type. Ship. \$1.50
Wgt. 7 lbs. Each. \$1.50



G.E. THYRATRON TRANSFORMER NO. 243. New G.E. Transformer supplies 2.5V at .100 KVA, has 3KV insulation 100V 60 cy. primery. Shipping Wgt. 13 lbs. \$9.50

RCA SATURABLE REACTOR TRANSFORMER NO. 246. New RCA No. CRV30531 AC current 750 MA DC current 2 Amperes. Rated 1.75 henries. Ship-\$1 00 \$1.00 ping wgt. 4 lbs. Each.



12.6V POWER TRANSFORMER
NO. 247. New cased 110 V 60 cy.
Power Transformer. Supplies 440V Ct.
at 60 MA, 6.3V at 2A. and 12.6V at
1 Amp. Excellent for military sets. Shipping Wght. 6 lbs. Each..... \$1.95

RCA INPUT TRANSFORMER
NO. 248. Heavy duty RCA No CRV30529. Input has primaries 600 to 200
and 25 ohms secondary 250,000 ohms
C.T. Shipping Wgt.
2 lbs. Fach \$1.00

REPLACEMENT POWER TRANSFORMER LACEMENT POWER TRANSFORMER
NO. 251. Excellent value transformers made by one of largest transformer companies. 110V 60 cy. Primary supplies 746 V Ct. at 150 MA. 5V at 4A and 6.3V at 4.5 Amps. Shipping Wgt. 7 lbs. Each \$2.95

FEDERAL POWER TRANSFORMER NO. 252. New cased 110V 60 cy. Power Transformer. Supplies 480V CT at 50 MA and 6.3 V at 2.1 Amps. A beautiful transformer. Ship: \$1.50 ping Wgt. 4 lbs. Each



8299

HEAVY DUTY 6-12-24 VOLT VIBRATOR

6-12-24 VOLT VIBRATOR
NO. 253. A husky vibrator
used on army transmitter.
Rated 30 amperes at 6 Volts
220 cycle with contacts for
12 and 24 Volts, Synchronous
type, has many industrial applications. Ship.
Wgt. 3 lbs.



PUSH BUTTON TUNER NO. 254. Permeability tuner from BC 728 containing RF, first detector, and oscillator coils. Covers 2 to 5 MC. Complete circuit diagram furnished. Shinning Wat



CONDENSER SPECIAL NO. 255. An ideal oil filled power supply filter used in army 16 tube unit, has 2.5, 2.5 and 5 MFD all at 600V D.C. rating. Shipping \$1.50 Wgt. 3 lbs. Each



TELEVISION CONDENSER
NO. 256. Aerovox Hyvol .05 MFD at
7500V. rating. Excellent television coupling condenser with mounting bracket. Shipping Wgt. 3 lbs. Each \$3.50



BC 746 TUNING UNIT NO. 257. Plug in transmitter tuning unit from army Walkie Talkie. Contains antenna and

tank coils, tuning condenser, transmitting and receiving crystals. Ideal transmitter foundation. Shipping Wgt. \$1.00 (Same as above except trans-mitter crystal in 80 meter ama-teur band \$2.50 each)

T30 THROAT MICROPHONE

NO. 258. Makes excellent contact microphone for musical instru-



BRAND NEW ARMY AIR FORCE ASTROGRAPH

NO. 259. The case of this unit makes the finest tool and service kit eyer designed. Ply-



AN27/ARN5 ANTENNA

NO. 260. Standard blind landing antenna system.

\$9.50 Brand new in original crate. Ship. Wgt. 14 lbs.

AS114/APT ANTENNA SYSTEM

NO. 261. New blade type antenna complete \$7.50 with case assembly, in original carton. Shipping Wgt. 9 lbs. AS115/APT ANTENNA SYSTEM

NO. 262. New blade type antenna complete with case assembly, in original carton. Ship. Wgt. 11 lbs. AT38A/APT RADAR ANTENNA

NO. 263. New radar dome type antenna with mounting base and connections, in original carton. Ship. Wgt. 11 lbs. \$14.50

AN104A BLADE ANTENNA \$1.50

NO. 264. Standard blade antenna used on many mili-tary fighting planes with coaxial connection at base. Shipping Wgt. 3 lbs.

BENDIX MT51C TRANSMITTER CONTROL BOX NO. 235. Contains channel switch, emission switch, send receive switch, power switch and indicators for Bendix aircraft transmitters. Ship. Wgt. 3 lbs. \$5.50

BC 670B REMOTE CONTROL BOX

NO. 265. Motor starting control box has starting and stopping switch, indicator, cable and plug. Wooden case. Ship.

Wgt. 6 lbs. Each

\$1.95

BK 22 RELAY ASSEMBLY
NO. 266. Used on SCR 269
Radio Compasses. Contains
stepping and control relays
– junction box of aluminum. Brand new. Ship. \$3.95 Wgt. 7 lbs. Each

CUTLER HAMMER MOTOR FIELD CONTROL

MOLOK FIELD CONTROL

NO. 285. Rated 10 chms. 3.2 Amps.

Maximum. 61/2" diameter with knob
and mounting feet, can be used to
regulate generator output voltage.

Shipping. Wgt.

\$7.50 \$2.50 5 lbs. Each.



PENN THERMO RELAY PENN THERMO RELAY NO. 268. Thermo Relay with a range of 45° to 100° complete with 5 Ft. flexible cable to im-mersion bulb. Ship-ping Wgt. 6 lbs. \$3.5 \$3.50

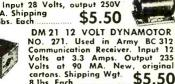
B & W 11 to 14 MC TANK COIL NO. 281. Plug in type used on BC 610 Transmitter. New, original cartons. Shipping





ALL QUANTITIES LIMITED SUBJECT TO PRIOR SALES DM 64A 12 VOLT DYNAMOTOR NO. 269, Input 12V at 5 Amps. Output 275 Volt 150 MA. New. Shipping Wgt. 7 lbs. Each.....

DM 32A COMMAND SET DYNAMOTOR NO. 270. Part of 274N Command Receivers. Input 28 Volts, output 250V at 60 MA. Shipping Wgt. 4 lbs. Each



NO. 272. Complete dynamotor power supply for the SCR 522, operates from 28 Volts. Complete with controls, filters, etc. Original carton. Shipping Wgt. 8 lbs. Each.

PE101C BC645 POWER SUPPLY
NO. 273. Complete power supply
for BC 645. Operates from 12 or
24 Volts. Supplies both AC and DC
required. Shipping
Wgt. 13 lbs. Each
\$3.95

DM 35 12 VOLT DYNAMOTOR



Handles for GN 58 \$.50 each Connecting cord for GN 58 with plugs CD1086 \$1.50 each



COLLINS AUTOTUNE CONTROL HEAD IS AUTOTUNE CONTROL HEAD
NO. 278. Brand new controls used
on the ART/13, 100 Watt, Transmitter. Types 7, 8, 10, and 11 available. Get a spare while available
as new cost is over \$22.00 each.
Shipping Wgt. 3 lbs. Price any type
(mention when
ordering). Each

MC 432 VHF ANTENNA LOADING UNIT
NO. 279. Contains 2 pole, 5 position
rotary switch with silver ceramic
variable condensers, and coils for
matching VHF Transmitter to AN109
antenna with 50 ohm line. Many
useful parts. Shipping
Wgt. 2 lbs. Each
\$1.50



ONE KILOWATT ADJUSTABLE ANTENNA LOADING COIL NO. 282. Huge porcelain coil 4" diameter 814" long, has 5 sliders for adjustments. Ship-ping Wgt. 5 lbs.



\$3.50



300 MA SELENIUM RECTIFIERS Wgt. 1 lb. ..

DUAL SELENIUM RECTIFIER

NO. 283. Two units mounted on single bracket, each section rated 15V. at ½ Amp. Shipping Wgf. 1 lb. 2 FOR \$1.00



cartons, Shipping \$1.50 TITT Wash 1 lb. 2 FOR \$1.00 Wet. 2 lbs, Each ORDERS UNDER \$2.00...WE WILL SHIP CO.D.



... BENTON HARBOR 15. MICHIGAN



FACTORY SPEAKER REPAIRS **SINCE 1927**

RECORDING PARTS SPECIALS!! Wire Record-Playback Head. Precision-built Triple-Coil (record, playback, erase), 4 pin plus-in type, Moutled bakelite housing (1½/x1/x½/) accurately "Y" grooved for maximum fidelity and sensitivity. For replacement or new app. 6,95

High VoltaGE FUSE. Rated 23000 Volts @ 5 anns. Liquid filled. Clip type. 12%" long. % O. D. Sings wt. 2 lbs. Liquid filled. Clip type. 12%" long. % O. D. Sings wt. 2 lbs. Liquid filled filled. Clip type. 189 RADIO HARDWARE TREASURE. A value-packed assortment of approx. 1000 screws. nuts. washers. luss. etc. Shpg. wt. 2 lbs. ... 49c

!! KIT OF THE YEAR!!

!! KIT OF THE YEAR!!
Leotone's "Jumbo Radio Parts Assortment"
You can't afford to miss this tremendous buy
in new and dismantied radio and electronic
parts. 17 full pounds of: Transformers. Coils.
Sockets, Wire. Speaker Accessories. Hardware.
Resistors, Condensers, etc.. otc. All these and
much more (shpg. wt. 21 lbs.) for 2.95
ONLY

"OUNCER" OUTPUT TRANSFORMER (%"x 1%") 2000 ohm tapped dble, primary to voice coil. Excellent results with Beam Power tubes

AUDIO TRANSFORMER—3:1. DC resist. Su0/7600. Hermetically sealed. 2"x15%"x1½" 69c RCA VICTOR POWER TRANSFORMER formodels R-32, 45, 52 or 75. Unshielded. Shps. wt. 7 lbs. 5.95 POWER TRANSFORMER—Heavy Duty. 1000 V. C.T. @ 200 MA. (2) 5V @ 2 and 3A. and 6.3V. C.T. @ 6A. Fully shielded. 4½"x1½"x 5.95 334". Shps. wt. 12 lbs.

MINIATURE SOCKET MTG. PLATES—For mtg. mini-sockets in standard large socket hole ea. 3c

Something for everybody. Write today for any of the below free supplements that interest you. "RECORDING PARTS AND ACCESSORIES" "ALNICO MAGNETS" "HEARING AID AND MINIATURE PARTS" "RADIO AND ELECTRONIC SUPPLIES" "GEARS. PULLEYS AND SHAFTS"

HEARING AID MINIATURE PARTS
BONE CONDUCTION RECEIVER. Famous make vibrating armature type. Low impedance. Makes excellent PILLOW or MINIATURE SPEAKER; or CONTACT MIKE. Plastic housing. 2.95
1½"x¾"x½"

4 for 9.95
HEARING AID AMPLIFIER ASSEMBLY. Va-

HEARING AID AMPLIFIER ASSEMBLY. Vacuum tube type (CK551,503). Make a REAL VEST POCKET RADIO, adding only tuner sect and speaker or phone. Ready wired miniature components include: 2 controls (1 and 4 megs.), output transformer, dble. choke, switch, resistors. condensers, etc. Complete with schematic diagrams for building a 2 or 3 tube set. Less tubes and case. OVERALL ONLY: 2"x½"x5". WEIGHS 2.49

TERRIFIC TUBE VALUES! 1
STOCK UP NOW at up to 80% off list. Perfect
condition, unsealed cartons. Most types in stock.
All guaranteed for 90 days.
#27, 53, 37, 39, 77, 84, 85, 5W4, 5Z3, 6A7,
6H6, 6K7 or 6X5.

#41, 78, 1A7, 1LN5, 5U4, 5Y4, 6A4, 6B7, 6C5, 6F5, 6F6, 6G5, 6J5, 6K6, 6L6, 6SA7, 6SD7, 6SH7, 6SK7, 6R7, 7A7, 7B8, 7Y4, 12SK7, 49c

TUBE CARTONS, Plain White

Factory Speaker Repairs Since 1927
Ain. order \$2.00. 20% Deposit Req. on all C.O.D.'s.
Please add sufficient postage—excess refunded.



RADIO CO.

65-67 DEY ST., NEW YORK 7, N. Y.

A GRID BIAS SUPPLY FOR CLASS "B" MODULATORS

By H. C. SHERROD, W5ZG

Using copper oxide rectifiers, this unit will supply 50 volts at 100 milliamperes.

YACUUM tubes which require grid bias when operated as audio amplifiers or modulators under class B conditions, engender the problem of bias voltage regulation because of the magnitude of the fluctuating grid current.

Satisfactory operation of such units can, therefore, be achieved only through the use of a source of grid bias voltage which has sufficiently low internal resistance to make negligible the IR drop across the source of bias voltage occasioned by the grid current as compared with the magnitude of grid bias voltage employed.

The most common expedient employed to meet the foregoing requirement is the use of batteries to obtain bias voltage.

The advantages of the use of batteries for grid bias are:

- 1. Relatively low cost.
- 2. Compactness.
- 3. Sufficiently low internal resistance.
- 4. Relatively long life.

Disadvantages of batteries as a source of grid bias are:

1. Eventual rupture of the battery due to charging effect of grid current.

2. Sweating and leaking of batteries at the end of their life, together with the corrosive effect of substances discharged.


3. Restriction on use of equipment occasioned by failure of the bias battery.

In the writer's case, it was desired to properly bias a pair of Eimac type 35T tubes operating in push-pull as class B modulators at 1500 volts plate potential. To comply with manufacturers' requirements, a bias voltage of 50 was necessary.

Design considerations were based on an assumed maximum grid current of 100 milliamperes for the two tubes.

If then, the bleeder resistance connected across the source of bias voltage carried a current of approximately 2.5 amperes, the resistance of this bleeder would be 50.0 volts divided by 2.5 amperes or 20 ohms. With zero signal on the grids, the current flowing through the bleeder resistance would be 2.5 amperes and the bias 50 volts. With maximum signal on the grids, the current flowing through the bleeder resistance would be 2.5 amperes plus 100 milliamperes (assumed

Fig. 1. Bias supply unit as installed, using 75 watt, 117 volt lamps.



RADIO & TELEVISION NEWS



PIEZOELECTRIC CERAMICS

The high-level output, immunity to magnetic fields, lightness, and general operating convenience of the crystal microphone and crystal pickup frequently have been outweighed for some uses by the lack of stability of the piezoelectric element. The rochelle-salt crystal is quickly damaged by excess humidity or high summer temperatures. This situation recently was changed when several manufacturers announced crystal microphones and pickups using ceramic piezoelectric elements which are immune to ordinary heat and humidity. Voltage output is down somewhat from rochelle salt, but this loss is more than compensated by the improvement in stability. The high-level output, immunity to magnetic

RADIO HANDBOOK



11th EDITION

32 Chapters of useful reference material on all practical aspects of radio communication on frequencies from 3.5 to 500 Mc.

Twelve chapters devoted to fundamentals of radio communication. Six chapters cover practical aspects of communication antennas and transmission lines. One chapter devoted to electrical and mechanical data on rotary arrays alone! Valuable new information on tuning of antenna arrays and on matching the antenna to the feed line.

Eleven chapters of constructional data on transmitters up to one kilowatt, receivers, broad-band and conventional converters, test equipment, exciters, v.f.o.'s, speech equipment and power supplies.

and power supplies.

One chapter is devoted to a compilation of data on the calculation of operating characteristics of all usual types of vacuum-tube amplifiers, including grounded-grid, cathode-follower, and beam tetrode types. One chapter devoted to transmitter design and control principles, with examples of flexible transmitter-control circuits.

at your radio parts dealer. If he \$300 at your radio parts dealer. If he cannot supply you, order direct from us. Add 10c postage; Clothbound, gold stamped. foreign, 25c.

RADIO AMATEUR NEWCOMER

The Only Comprehensive Book for the Beginner

You need no other book to get your li-cense and get on the air. Ideal for those just getting started, or getting interested, in amateur radio.




- How-to-build simple equipment for a com-
- plete station on all newcomers bands.
 Operating instruction. Simple theory.
 Complete section of study questions, including those needed to pass the license exams.
 U. S. A. Amateur radio regulations. Written by the editors of the RADIO HANDBOOK.

at your dealer. Heavy paper binding. When ordering direct from us, add 10c postage; foreign, 25c.

Editors and Engineers Santa Barbara

THEY'RE HERE

The Books You've Waited For!



SURPLUS RADIO CONVERSION MANUAL IN TWO VOLUMES

VOLUME I

VOLUME I
BC-221 Frequency Meter
BC-342 Receiver
BC-312 Receiver
BC-313 Receiver
BC-412 Oscilloscope as a test scope or as a television receiver
BC-453 A Series Receivers
BC-453 A Series Receivers
BC-457A Series Transmitter/Receiver
BC-457A Series Transmitter/Receiver
TBY Transceiver with Xtal Control
PE-103A Dynamotor
BC-1068A V-h-f Receiver
BC-457A Series Receiver
BC-457A Series Transmitter/Receiver
BC-457A Series Receiver

VOLUME II

VOLUME II
ARC-5 and BC-454 Revrs for 28 Mc.
ARC-5 and BC-454 Revrs for 28 Mc.
ARC-5 and BC-457 Tx for 28-Mc. Mobile
ART-13 and ATC Transmitter
Surplus Beam Rotating Mechanisms
Selenium-Rectifier Power Units
Hi-Fi Tuner from BC-946B Revr
ARC-5 V-h-f Transmitter
GO-9 and TBW Transmitters
9-Watt Amplifier from AM-26
TA-12B and TA-12C Transmitters
AVT-112A Transmitter for Aircraft
BC-375 and BC-191 Transmitters
Model LM Frequency Meter
Primary Power Requirements Chart
ARB Receiver Diagram Only

Now available in two volumes is a set of reference data which has become standard for the most commonly used items of surplus electronic equipment. All the conversions shown have been proven by testing on several units. The sions in each case are practical and yield a useful item of equipment. both of these volumes is a must if you are planning to convert one of the many worthwhile items of surplus radio equipment listed above. Heavy paper binding.

Both Volume I and Volume II were written by R. C. Evenson and O. R. Beach. W6VYY. The two volumes are distributed solely by Editors and Engineers, Ltd.

for either volume at your favorite radio parts dealer or send directly to us. On mail orders, please add 10c postage; foreign, 25c.

EVERY RADIO MAN NEEDS IT!

antenna/ manua

Over three hundred pages of down-to-earth practical information to help you with the many radiation, propagation, feed line and antenna problems which arise in the ever-expanding radio and television fields. Gets down to basic facts. Simply written. Easily understood without brushing up on your math

math

An absolute necessity for every engineer, ama-An absolute necessity for every engineer, amateur, station technician, serviceman and all those interested in the more practical aspects of radio transmission and reception, including television and navigational aids. Thorough treatment is given to antenna techniques and propagation data for all radio frequencies up to 1000 Mc., regardless of application



in U. S. A. Clothbound, gold stamped. Get it from your favorite dealer, or direct from us. Please add 10c for mailing; foreign, 25c.

Editors and Engineers 1302 KENWOOD ROAD Sarla Barbara CALIFORNIA



SIMPLIFIES SERVICE -ENGINEERING PROBLEMS!

It takes more than ordinary radio servicing knowledge to handle the complicated special problems and methods of modern F-M work! This new book by a well known radio and electrical consultant has been specifically writ-ten, first to help you understand F-M elearly and, second, to explain fully just how to go about handling if-M work.

With a minimum of mathematics, but with a copious use of easily understood illustrations, schematic diagrams and practical on-the-job examples, it covers the complete field of frequency modulation. Basic theory, circuits, transmitters, receivers and mobile equipment are fully explained—and special emphasis is placed on up-to-the-minute methods of installing, adjusting and repairing F-M receivers.

Here at your fingertips you have everything necessary for a complete understanding of the subject—from circuit peculiarities, tuning indicators, to antennas, mobile equipment. F-M test units, receiver alignment, general servicing procedure, and a host of other essential subjects. Particular attention is paid to outlining the important points of difference between FM and ordinary AM work.

Here's What it includes

- 1. Fundamentals of Modulation

- 4. Direct Frequency
 Modulation
- 6. Direct FM Trans- 15. FM Receiving Anmitters tennas

- mitters
 7. Phase to Frequency Modulation
 8. FM Transmitters
 Using Phase Modulation
 17. FM Servicing
 18. Phasor Calculations, etc.
- 9. FM Detectors
- Modulation

 2. Fidelity of Band Width RequireWidth Require-10. Amplitude Limiters verters
- 3. Noise and Interference
 4. Direct Frequency
 Circuits
 - 13, FM Receivers
- 5. Frequency Control 14. FM Transmitting Circuits Antennas

READ IT AT OUR RISK!

We're so sure you'll want to keep this new FRE-QUENCY MODULATION book for day to day study and reference, that we'll gladly send it to you for 10 days' examination. Read it carefully. See how quickly it brings you un-to-date on developments in this fast-growing field. Then decide whether or not you want to buy it or return it. We'll take the risk! Send no money, just mail the coupon now.

10 DAY TRIAL COUPON

Dept. RN-118, Murray Hill Books, Inc., 232 Madison Ave., New York 16, N. Y.

Send me Marchand's FREQUENCY MODULA-TION for 10 days' examination on approval. In 10 days I will send \$5, plus a few cents postage, or return book postpaid. Postage paid on cash orders; same return privilege. (Books sent on approval in U. S. only. Price outside U. S. \$5.50 postpaid.)

		_	-	
Name				
Address				
City, Zone, State	,			
Occupation				

maximum signal current) making a total of 2.6 amperes and the resulting bias voltage would be 20 ohms multiplied by 2.6 amperes or 50.2 volts.

The maximum variation in grid bias voltage between the limits of zero signal and assumed full signal would be only .4%, a negligible amount. From the foregoing it seemed that a rectifier-filter system delivering 50 volts d.c., having an apparent internal resistance in the order of 20 ohms, and having a low ripple content would adequately serve the purpose intended.

Requirements outlined indicated the use of a rectifier capable of relatively large current output at low voltage. Metallic oxide rectifiers are admirably suited for such purpose and two units of this type (as manufactured by General Electric Company) were selected. These rectifiers are bridge connected and, to insure adequate current carrying capacity, two are employed with the corresponding elements of each unit connected together.

The schematic diagram of the unit is shown in Fig. 2.

Choke CH_1 was made by winding some 300 turns of #18 d.c.c. wire on the core of a discarded receiver power transformer.

Relay RL_1 is a single pole, normally open, midget type, 117 volt a.c. relay with the original winding removed and replaced with a sufficient number of turns of # 18 d.c.c. wire to effect closure upon application of load of the two 32 volt, 25 watt lamps used as bleeder resistors and marked B1 and B_2 in Fig. 2. Points of this relay are connected in series with the solenoid of the relay controlling application of plate voltage, thereby making impossible the application of plate power to the modulator unit until bias voltage

With the exception of the transformer marked T_i , the components

were initially connected as shown by Fig. 2, but with the a.c. side of the rectifier connected through a rheostat to the 117 volt a.c. line and with an alternating current voltmeter connected to rectifier at a.c. terminals.

Rectifier voltage was varied by the rheostat until voltmeter M read 50volts d.c. At this condition the a.c. voltmeter across the rectifier read 69 volts.

With the information thus obtained, a 75 watt transformer was designed and constructed to stepdown the 117 volt a.c. line power to $\overline{69}$ volts and all connections made as shown by Fig. 2.

The pilot light, PL_1 is mounted on the front of unit as is the voltmeter M. A photograph of this unit as in-

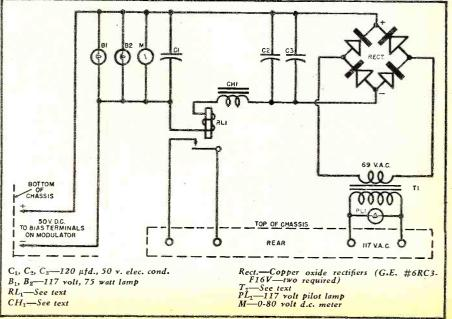
stalled in the writer's transmitter is shown by Fig. 1.

This unit has now been in operation approximately three years. To date the only maintenance required has been the replacement of the original 25 watt, 32 volt lamps which was occasioned by their operation at 50 volts. Recently, however, these lamps have been replaced by 75 watt, 117 volt lamps which will have a longer life expectancy because of under-voltage operation. With the 75 watt, 117 volt lamps, grid bias voltage remains constant at 50 volts irrespective of magnitude of modulator grid current. The restrictions which would be placed on the transmitter by failure of bias batteries has now been removed.

It has also been found that a wide range of bias voltages may be obtained by using different combinations of lamps of the same or different wattage

Range of voltages obtainable may be varied by the use of a rheostat or autotransformer in the 117 volt a.c. side of the line supplying transformer T_{i} , with regulation improving as bias voltage is increased:

Fig. 2. Complete schematic diagram of grid bias supply.



War Surplus Bargains Sold As Used Unless Otherwise Specified!

PILOT'S CONTROL BOX, TYPE CRV-23254

Used with CRV-46151 Receiver for remote control of volume, selection of any one of six frequency bands,



as off/on switch or selection of C.W. and M.C.W. and M.V.C. or A.V.C. Black crackle finish. Size 2" x 21/2" x 5" high. Brand new.

RECEIVER TUNING HEAD CRV-23253

Used with CRV-46151 Receiver for vernier tuning. Has beveled dial with hairline cursor. Bands are 200-560, 560-1600, 1600-4450, 4450-9050 Kcs. Each band spread over about 280



degrees of dial edge. Has provision for flexible tuning shaft or can be adapted for direct drive on any tuning shaft Black crackle finish Size 5"x3"x2" overall. Brand new.

ea.

SCR-625 MINE DETECTOR (brand new)

The most sensitive mine detector on the surplus market. For miners, treasure hunters, plumbers, electricians, lumbermills, etc.

\$59.50

AN/PRS-1 MINE DETECTOR (brand new)

A very dependable detector-only

\$22.50

BC-375 GE MOPA XMTR.

Transmitter only., \$19.50 Tuning units TU-5B, TU-6B, TU-7B, TU-8B, TU-9B, TU-10B, TU-26B, 2.50 choice.... Dynamotor PE-73C 4.95 Antenna tuning unit (BC-306A)..... 4.95

BC-357 MARKER BEACON RECEIVER

Operates about 75 Mc. Ideal for controlling remote circuit and model aircraft, boats, etc. Signal easily altered to 2-meter band. Tubes used and included-12C8 and 12SQ7. Sensitive relay, circuit diagram inside case. Size 53/8x33/8x51/4". For 24 DC operation.

\$3.95

T-39/APQ-9 RADAR TRANSMITTER

Contains many excellent parts for the VHF experimenter such as a cavity oscillator using 2-RCA 8012 tubes rated at full output to 500 Mc. Tubes are forced air-cooled by 24 V. DC motor which is easily converted to 110 V. AC operation. Other valuable parts such as a pair of 807's 2—6AC7's, 1—931, and 1-6AG7 tubes, ceramic switch, potentiometers, gears, revolution counter, etc.

\$12.50

R-89/ARN-5A GLIDE PATH RECEIVER

Formerly used for blind landing but adaptable to many other uses such as receiver for new police or citizen's band. Band of operation 326-335. Mc. on any of its 3 pre-determined crystal controlled frequencies. Contains 11 tubes, 6 relays and other valuable parts. For 24 V. DC operation. Size $13\frac{3}{4} \times 5\frac{1}{4} \times 6\frac{3}{8}$ ". Price complete-

\$12.45

B-C-1033 MARKER **BEACON RECEIVER**

75 Mc. Complete with tubes. Excellent condition.

\$4.95

AIRCRAFT RADIO RANGEFILTER FL-8A

For helpful reduction of QRM or crowded CW bands. When attached to output of any communications receiver: (1) will pass signal of 1020 CPS, eliminating others, (2) will pass voice frequencies and eliminate 1020 CPS code signal. Compact, lightweight, with switch. Size 23/4x23/8x33/4

\$2.25

MG-149F INVERTER

For use on the ADF set SCR-269 Radio Compass. 24 V. DC input, 110 V. 400 cycle and 26 V. 400 cycle outputs. In excellent condition

\$12.50

BC-348 RECEIVERS

We have the Q and R models in excellent condition. \$149.50

MN-26 RADIO COMPASS

Brand new in original cartons. Should sell for several times the amount that we are asking. Complete with type MN-20 rotable loop and azimuth indicator, left right-end indicator, remote control, except for part of the connecting cable which can be purchased elsewhere or for which you could substitute other cable.

\$69.50

HARDWARE KIT

Containing about 5 lbs. of radio hardware including nuts, bolts, washers, shafts, gears, grommets, lugs, screws and spacers. It is a gold mine of valuable parts.

\$2.00

INSULATED RESISTORS

Kits of assorted resistors of various wattages and values. Some gold-band resistors. 100 for \$1.25. 500 for \$5.49.

FIELD TELEPHONE WIRE

3 conductor, stranded, insulated and weather-proofed. Ideal for intercommunication systems, telephones, selsyn indicators. Use it inside or out of doors. 525 Foot roll. brand new.

\$4.25

Plastic coated Assault wire, twisted 2-conductor No. 20-7 strand tinned 100 Ft. or more per foot.

\$.01

Television wire, 2-conductor—300 ohm. 250 ft. spool.

\$5.00

4-Conductor wire. 16 gauge impregnated rubber coated sheathed stranded copper wire. 100 ft.

\$6.00

Contains 2 pole 5 position switch, rheostat, 2 phone jacks, etc. In aluminum case 3½x43%x2½". Complete with headphone set adapter to match high to low impedance.

JACK BOX BC-1366

\$1.50

Telephone LINCOLN 8328 PRICES F.O.B. INDIANAPOLIS

TERMS: CASH WITH ORDER AMERICAN SURPLUS PRODUCTS CO.

> 537 N. CAPITOL AVE. INDIANAPOLIS, IND.

METERS—Brand New
All checked for accuracy!
0-500 Ma. DC 3½" round, NX35
Westinghouse.
0-5 Amps RF 3½" round, NT35 Westinghouse, Internal TC.
0-3 Amps RF 2½" round, NT33, Westinghouse, less TC.
0-15 Ma. DC 3½" round, Bakelite case, internal res. 7½ ohms.
0-10 and 0-250 Ma. 12 combination, round, DW41 G.E.
0-3 Ma. DC 3½" square, 3274 Triplett.
0-500 Volts AC 3½" square, 3374
Triplett.
6.00 Triplett. 6.00
1-2 Volts AC rectifier type 10,000 ohms/
volt 327A Triplett, 3½" square. 15.00
1-50 Ma. AC 337A Triplett 3½" square. 7.50

War Surplus Bargains Sold As Used Unless Otherwise Specified!

ARGON INCANDESCENT BULBS

2 watt 110 V. Edison base. Ideal for RF indication or night-light. Brand new. Box of 10—

\$2.25

OXYGEN TANKS

Aviators oxygen breathing bottles. Non-shatterable. Ideal to use for air tank on air horns, paint sprayers, pneumatic tools. Excellent condition.

\$6.95

BC-314 RECEIVER

Frequency coverage 150-1500 Kc.—4 ranges, two RF stages, 1st detector, two IF stages, 2nd detector, RF oscillator, CW oscillator and audio. Total 9 tubes. 14 V. DC at 5.3 amps. input to dynamotor. Easily converted for 110V. AC. Use headphones or speaker or both. New, with manual.

\$99.50 Used. \$79.50

ULTRA-VIOLET FLUORESCENT COCKPIT LIGHT ASSEMBLY

Air Corps type C-5, 28 V. DC operated. Black plastic case about 1½" dia. x 3" long. Has adjustable mounting flange, 3 foot two conductor shielded cord and plug. Includes bulb. Brand new. Each—

\$1.00

HRU DC POWER SUPPLY

24-28 V. at 70 amp. 2000 watts gasoline engine generator with electric starter. Power supply which can be used to operate 24-28 V. equipment, start airplane engines, charge batteries, as a welding machine, lighting system, or for amateur radio station. 21½x17½x24½%". Weight, 115 lbs.

\$89.50

SURPLUS RADIO CONVERSION MANUAL

Edited and printed by Techno-Graphic Publications. It contains 115 pages, size is $7'' \times 10\frac{1}{2}''$, printed on good paper stock, covers well bound. A partial list of contents includes complete information on the conversion of the following popular war surplus items: BC-221 Frequency meter, BC-342, BC312, BC348, BC946B, SCR274N, SCR522, BC-1068A receivers, BC412 cathode ray oscilloscope, BC634 transceiver for citizen's band, SCR274N transmitters, SCR522 transmitter, TBY transceiver, various dynamotors, and a cross-index on tube numbers, frequency allocation chart, electronic surplus index with listing of over 135 items and descriptions or functions or frequencies or tube line-ups etc. of same. Circuit diagrams of original items, and of converted jobs, together with values of various component parts abound in the manual. The text is clear, concise and easy to read and follow. The price per copy is

\$1.75

LS-3 LOUDSPEAKER

6" PM type, housed in heavy metal case. For use on BC-348 Receiver. Self-contained output transformer to match 4000 ohm impedance. Used but guaranteed satisfactory. Price

\$8.95

SCR-522 (100-156 Mc. receiver and transmitter), complete with tubes.

\$39.75

MAGNESYN INDICATOR

To be used for beam antenna. Practically same as I-81-I Selsyn indicator. 15-25 V. 60 cycle AC. 3" size. Excellent condition. Each. \$1.85

Plug for connection. .50

REMOTE CONTROLLED COIN INSERT & SPEAKER BOX

Made by Personal Music Corp., Newark, N.J. Model F 24 Volt operated, fused. Weight, 6½ lbs. Size 4¾x7½x5½" high. Sloping front. PM Speaker 5" size. Has 2 Pilot Lights for illumination. Finished in chrome metal and grill with red plastic. Accepts 1 to 6 nickels. Each 5c coin gives about two phono records of music. Should be mounted on flat base. Has Haydon Mfg. Co. timer. Lock installed in top (with key). Easily removable coin box, size 6x3½x1½". Requires 4 wires from power unit. A beautiful piece of equipment that could be built to house coin operated radio. Worth several times our asking price. Price brand new-

\$4.95

ARB (CRV-46151) AIRCRAFT RADIO RECEIVER

6 tube, 4 band, superheterodyne rec. with builtin dynamotor. Designed for reception of MCW (tone or voice) or CW within the frequency range 195 Kc. to 9.05 Mc. Complete with brand new piot's control box and brand new receiver tuning unit.

\$27.50

TELRAD 18-A FREQUENCY STANDARD

Checks signals in the range of 100 Kc. to 45 Mc. with a high degree of accuracy. Self-contained power supply for 110, 130, 150, 220 and 250 V. 25-60 cycle AC. Complete with tubes, dual crystals and instruction book. One of the best buys on the surplus market today. While the few that we have left last.

\$39.50

TRANSFORMER

Transformer, 110 volts 60 eycle input; output being two secondaries—each giving 14 volts @ 11 amperes, which can be used alone, in parallel, or in series for various voltage and current combinations. Size about $3\frac{1}{2}x3\frac{1}{2}x4^{\prime\prime}$ high. Ideal for operation of propeller pitch motors used for beam antenna rotation. Shipping weight, 7 lbs. Manufactured for our company brand new.

\$5.95

BC-221 FREQUENCY METER

Covers 125-20,000 Kc. Battery or 110 V. AC or vibra-pack operated. A beautiful instrument. The finest we have ever had.

\$69.50

BC-221 FREQUENCY METER with modulation.

\$89.50

ANTENNA KIT 2A-264-126

Consists of 1 canvas bag containing 20 ceramic insulators each 3" long, 1 covered wire 5' long, 1 covered wire 10' long, 1 covered wires 25' long, 2 covered wires 25' long each, 5 covered wires 20' long each (all wires included for ½" thimbles and 6" connecting leads at each end), wire 150' long, (all this is stranded copper wire, covered with weather-proofed insulations). Useful to any ham, serviceman or experimenter. Brand new overseas boxes.

\$7.50

BL-SELENIUM RECTIFIER

110 V. AC input; 110 V: DC output, .75 amp. rating.

\$1.65

TURBO AMPLIFIERS

Used for parts or small phono-amplifier, shipped complete with the following tubes: 2—7C5's, 1—7Y4, 1—7F7. Our greatest bargain. See July 1947 "Radio Craft" for conversion data. Each. \$1.75

Telephone LINCOLN 8328
PRICES F.O.B. INDIANAPOLIS

AMERICAN SURPLUS
PRODUCTS CO.
537 N. CAPITOL AVE.

INDIANAPOLIS, IND.

WILLARD LEAD ACID CELLS

War Surplus Bargains Sold As Used Unless Otherwise Specified!

BC-348 POWER SUPPLY

To convert the BC-348 receiver and other piecess of surplus gear to 110 V. AC operation. Constructed especially for this company by a leading transformer company. These power supplies have gained great popularity due to quality, price and simplicity, in conversion. Filament supply 24 V. Rectifier tube used and included.

\$8.95

CO-AXIAL CABLE VALUES

RG-8/U cable 52 ohms impedance (marked) Per 100 ft......\$3.95

RG-29/UCO-AXIAL 53.5 ohms impedance (marked) Per 100 ft........\$3.95

DETROLA AIRCRAFT RECEIVER

28 V. DC operated, 200-400 Kc. For aircraft, etc. Good condition.....\$5.75

INDICATOR SCOPE ID-41/APQ-13

About 6" diam. x 15" deep. Contains 1—5FP7, 1—6AK5 tubes, 5 grain-of-wheat 3 V. pilot lights, magnetic deflection yoke, condensers, resistors, potentiometers, sockets, etc.

\$8.95

BC-1155-A SYNCHRONIZER

Another invaluable unit for the television and VHF experimenter. Contains 19 Mc. IF strip using 5—WE717A tubes. A total of 24 tubes included, consisting of 6—WE717's, 2—6SL7GT's, 2—6AC7's, 5—6SN7GT's, 2—6AC7's, 1—6AC7, and 1—6H6GT. Other parts included are 6 pots, 10 Amphenol 831R chassis connectors and numerous condensers, resistors and transformers. Wgt. 22 lbs. Size 21" L. x 11½" W. x 7¾"H.

\$20.00

WESTINGHOUSE MERCURY VAPOR BATTERY CHARGER BULBS

Commercial 6A, style 289416, for screw socket, for 6 or 7 batterics charged at one time—2000 to 3000 hours with special resisting glass.

\$2.50

PP-51/APQ-9 RECTIFIER POWER UNIT

400 cycle 115 V. Contains 4-5R4GY tubes, 2-4 Mfd. 1000 V. DC condensers, 2-1 Mfd. 1500 V. AC condensers, 400-426 cycle transformer, power resistors, etc. Wgt. 38 lbs. Size 21" L. x 51/8" W. x 73/4" H.

\$7.95

APN-1 RADIO ALTIMETER

A complete 460 Mc. radio receiver and transmitter which can be converted for ham or commercial use. Tubes used and included: 4—12SH7, 3—12SJ7, 2—6H6, 1—VR-150, 2—955, 2—9004. Other components such as relays, 24 V. dynamotor, transformers, pots, condensers, etc. make this a buy on which you cannot go wrong. Complete in aluminum case 18"x7"x 7½". \$8.95. "Grain-of-Wheat Pilot Lights." Screw base with receptacle. Used for aircraft instrument illumination. Ideal for model makers, hobby-craft designers, etc. Brand new. Each—\$0.10. Gross—\$10.00.

CP-11/APS-15

Contains following tubes: 13—6SN7GT's, 3—6SA-7GT's, 1—5Y3GT. Has 24 V. motor and blower. Blower will operate on 110 V. 60 cycle, 4 one megohm precision wire wound resistors, 80-86 Kc. crystal, numerous other transformers, condensers, etc. Wgt. 25 lbs.

\$12.95

BC-645 ULTRA HI-FREQUENCY TRANS-MITTER-RECEIVER

You read about it recently in QST! Originally operated in the frequency band from 450 to 500 Mc. Can be converted to 420 Mc. amateur band. Consists of complete transmitter and modulator system, and receiver. Complete, brand new, with 15 tubes.

\$11.95

J-38 Telegraph keys, new......\$.75

SPECIAL

CONCERT MASTER RADIO TUBES NEWLY MANUFACTURED

Brand new radio tubes (not surplus)

Each tube is individually beautifully boxed. Standard radio tube guarantee, backed by the manufacturer and also by Esse Radio Company.

45c Each

1A5GT	1T4	35W4
1L4	5Y3GT	39/44
1R5	7AF7	501

55c Each

1S5	12SR7	80
1U5	26	
3A4	35Z5GT	

55c Each

5W4GT	12BE6
5Y4G	12J5GT
6F6GT	12SA7GT
6J5GT	12SK7GT
6J7G	12SQ7GT
6K6	14X7
6Q7GT	35B5
6SA7GT	41
6SK7GT	50A5
6SQ7GT	50L6GT
6X5GT	50Y6
12A8GT	84/6Z4
12AT6	

Telephone LINCOLN 8328
PRICES F.O.B. INDIANAPOLIS

AMERICAN SURPLUS

PRODUCTS CO.

INDIANAPOLIS, IND.

55c Each

1A5GT	$6\mathrm{U7G}$
1C5	6V6GT
1 H 5 G T	6X4
1N5GT	6Z4
1P5GT	12BA6
1V	12F5GT
2A5	12J7GT
3Q4	$12 \mathrm{K7GT}$
3Q5GT	12K8GT
$5\mathrm{U4G}$	12Q7GT
5X4	12SF5
6AC5	12SF7
6AC5GT	12SG7
6AQ5	12SJ7GT
6A8G	24A
6AT6	25L6GT
6AU6	25Z5
6A7	25Z6GT
6A8GT	35
6BA6	35L6GT
6BE6	35Z3
6C5	36
6C6	42
6C8G	43
6D6	45
6F5GT	47
6H 6 GT	51
6K 7 GT	57
6K8GT	58
6P5GT	71A
6SC7GT	75
6SP5GT	76
6SJ7	77
6U5G	78
6U 6 GT	85

89c Each

0Z4	1LE3
0Z4G	1LN5
6B8	7X7/XXFM
6F8	70L7GT
6T7G	117L7GT
6Q6G	117P7GT
6S7G	XXFM
6J8G	6L6G
7G7/1232	6L6GA
1LA4	7E5
1LA6	7K7
1LC6	2050
1LD5	

89c Each

070	Lucii
1Q5	7C6
1T5	7C7
2A3	7H7
2A7	7Q7
5Z4	7Y4
6AC7	14A7
6B4G	14B6
6C8G	14Q7
6D8G	25AC5GT
6S8GT	25A7GT
7A4/XXL	35L7GT
7A7	117Z3
7B6	35Y4
7B7	117Z6
7C5	XXL

HIGHEST QUALITY TELEVISION COMPONENTS AND EQUIPMENT

DEFLECTION YOKES
List
Price
DY-1S 50° Defl. Yoke, 5
mh. Horiz. Inductance\$ 9.00
DY-2L 40° Defl. Yoke, 5 mh.
Horiz. Inductance
DY-58 50° Defl. Yoke, 8 mh.
Horiz. Inductance 9.00
DY-6L 40° Defl. Yoke, 8 mh.
Horiz. Inductance
FOCUS COIL
FC-20 Focus Coil, 13.5 ma 11.00
FC-22 Focus Coil, 110 ma 8.75



BLOCKING OSC. TRANSFORMERS

OT-101H Hor. Block. Osc. Transformer, Open Frame.......\$3.00

OT-102V Vert. Block. Osc. Transformer.
Open Frame......\$3.00

OT-103H Hor. Block. Osc. Transformer, Encased, with Lug Terminals \$6.00

OT-104V Vert. Block. Osc. Transformer, Encased, with Lug Terminals......\$6.00





HORIZONTAL and VERTICAL YOKE TRANSFORMERS

YT-111H Horiz. Yoke Matching Transformer, "Hipersil" Core, for both 5 and 8 mh. yokes. \$35.00
YT-112V Vert. Yoke Transformer, In case, 5
Taps.......\$13.50

YT-113H Horiz. Yoke Matching Transformer for both 5 and 8 mh. yokes. \$14.50
YT-114V Vert. Yoke Transformer, Unshielded, 5 Taps. \$9.00
YT-115H Horiz. Yoke Match. and H.V. Transformer, Frame Core, 10 KV Output, for 8 mh. yokes. \$11.50
YT-116V Vert. Yoke Transformer, Unshielded, 1 Tap. \$6.70

YT-119H Horiz. Yoke Match. and H.V. Transformer, Bobbin Core, 10 KV Output, for 8 mh yokes..... \$9.50

YT-127H Horiz. Yoke Match. and H.V. Transformer, 4.5 KV Output, for 8 mh. yokes.. \$8.50





R. F. COILS and ION TRAP

RF-100 10 KV R-F Power Supply Coil......\$12.00

IT-61 Ion Trap, Permanent Magnet \$3.30





LC-50 Linearity Control. \$0.80 WC-55 Width Control. \$0.75

BONAFIDE DEALERS 40% OFF LIST

Let Us Know Your Requirements

NIAGARA RADIO SUPPLY CORP. 160 Greenwich St., New York 6, N. Y.

Low-Cost MULTIMETER

Construction details covering an all-purpose multimeter for students and radio servicemen.

By ABE SIEGEL

Bradshaw Instruments Co.

N DESIGNING an all-purpose multitester for the student and the radio serviceman, the primary considerations are versatility of operation and simplicity of control. In addition, the ideal instrument must be compact, portable, and low in cost.

All of these factors were carefully considered in the design of the *Bradshaw* Model 30 multitester, the commercial counterpart of the instrument described in this article.

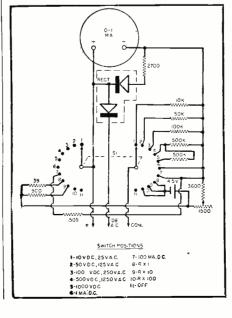
First, the number of controls have been reduced to an absolute minimum. All of the ranges and functions are obtained with one rotary switch, one zero-adjust potentiometer, and three pin jacks. This system simplifies range selection considerably and reduces the possibility of error.

A 0-1 ma. 3½ inch round meter was selected for economy of space and its ability to withstand abuse. The rugged one mil movement will stend up under a fairly heavy physical shock and it can take considerable overload without damage.

A quick glance at the circuit diagram of Fig. 1 will show that the principle of simplicity has been adhered to closely. The same multiplier resistors are used for both the a.c. and d.c. voltage ranges. A two-element copper oxide instrument rectifier gives high input impedance on the a.c. ranges.

The front panel layout of the commercially-built instrument is shown in

Fig. 1. Circuit diagram of the multimeter. All parts are standard and may be obtained from any radio parts supplier.





Front view of the commercially-built multimeter designed for servicing.

the photograph. The instrument is laid out in the long plane so that it may be used upright as well as flat on the test bench. A good arrangement is to place the instrument upright on a shelf at about eye level.

All of the parts used in constructing this instrument are standard and may be obtained from your regular radio parts dealer. The battery used is the Eveready No. 751 which delivers 4.5 volts and is much more compact than the three flashlight cells normally employed in this type of circuit. The battery is mounted on the meter by means of a "U" shaped spring which can be fabricated from a piece of 22 gauge spring brass or phosphor bronze five inches long by one inch wide. The 100 ma. shunt is made of No. 28 Driver-Harris manganin resistance wire. The meter employed in this model has an internal resistance of 500 ohms and requires a shunt of .505 ohms, or exactly 3.35 inches of No. 28 manganin.

For any meter the required shunt resistance is one per-cent of the resistance of the meter movement and may be calculated accordingly.

No sub-assemblies other than the battery spring are required. The rectifier is mounted on the battery spring and all other components are mounted directly on the rotary switch.

This instrument provides the following ranges: 0-25, 0-125, 0-250, and 0-1250 a.c. volts; 0-10, 0-50, 0-100, 0-500, and 0-1000 d.c. volts; 0-1, and 0-100 d.c. ma.; resistance may be measured in three ranges covering 0-10,000, 0-100,000, ohms, and 0-1 megohm.

In addition, the a.c. voltage ranges are calibrated in decibels where zero level is .006 watts at 500 ohms. The db. level is read as follows. On the

RADIO & TELEVISION NEWS



*As of Sept. 1948: 618 FM stations on the air. 818 FM stations with construction permits and conditional grants.



MAIL COUPON TODAY **FOR THIS 24-PAGE** FREE BOOKLET!

Capitol	Radio	Engine	ering	Institute	9
16th an	d Park	Road,	N. W.	, Dept. R	N-1
Washing	ton 10	D C			

Gentlemen: Please send me your free booklet, "CREI training for your better job in RADIO-ELECTRON-ICS," together with full details of your Home Study training. I am attaching a brief resume of my experience, education and present position. Check One Course:

Practical Television

Jame
treet
ity

.State_ I am entitled to training under the G. I. Bill.

Practical Radio-Electronics

 	·	*************

1100 FM* & 2350 AM BROADCAST STATIONS the FCC indicates will be in operation in the U.S. next year

Yes, Plenty of Good-Paying Jobs... **BUT Only for those Qualified**

FM is actually coming into its own in 1948-49 . . . more than 1100 FM stations with permits and grants now on the air, or soon to be. Over 1700 standard broadcast stations now in operation-1200 more with construction permits and applications. Television receivers are on mass production lines. Hundreds of new TV stations will be going on the air-over a hundred construction permits now issued-over 400 TV applications now at the FCC.

Radio-electronics is not only expanding in job opportunities but it is also growing in technical complexity. Rapid developments in every branch of the field are leaving many radio technicians and engineers far behind the parade of progress. These are the men who fail to realize that their technical knowledge must grow with the expansion of the industry.

What does this mean to you? It means you must study not only to hold the job you now occupy . . . but study to qualify for the better job you want. CREI modern technical training can (within a comparatively short time) qualify you for the better jobs and help enable you to step ahead of those who have failed to improve their ability through technical training.

Beginning right now CREI can provide the on-the-job training that equips you with the technical ability to go after-and GET -the important, high salaried jobs. Get all the facts today about the unprecedented opportunities that await you. Learn how CREI spare time training can help you as it has helped thousands of other professional radiomen advance to better jobs during the past twenty years.

VETERANS! CREI TRAINING AVAILABLE UNDER THE "G. I." BILL

Capitol Engineering Institute

An Accredited Technical Institute

Dept. RN-11, 16th and Park Road, N. W., Washington 10, D. C. Branch Offices. New York (7): 170 Broadway San Francisco (2): 760 Market St.

November, 1948



Fits in the Palm of Your Hand!

A complete Transmitter and Receiver Kit for 75-80 meter C.W., incorporating these features: -3 latest multipurpose tubes - Crystal controlled transmitter-Improved regenerative receiver-Built-in AC-DC 110 V. power supply - Plug-in coil for receiver frequency ${\sf change-Single\ control\ operates\ transmitter\ or\ receiver-Same}$ antenna for transmitting or receiving. The "Mitey Mite" is ideal as a beginner's project or as an auxiliary for the old timer. Tests have shown remarkably gratifying results. Get on the air with the "Mitey Mite," while rebuilding the main rig! Tube line-up: 12 BA6 Det., 50B5 Xtol Osc. - Audio Amp. 35W4 Rect. Xmittr Pwr Inpt: 4.5 W. Over-all Dimensions: 7" x 5" x 51/2". Shipping Weight-31/2 lbs.

Immediate Delivery ORDER NOW! 25% DEP. BAL. C. O. D.

Complete MITEY-MITE Kit \$14.95

(less key and headset)

- e RADIO HARDWARE—Complete radio service and experimenters hardware laboratory. Contains 40 jars of assorted parts and wall rack for accessible mounting. Originally priced at \$14.95. Our giveaway price, only \$7.95. Only a few left!! Get yours now!!!
- KNIFE SWITCHES—Trumbull. Industrial type. D.P.S.T. 25C V. 30 Amps. Heavy copper non-fusible contacts mounted or 1/2" slate base, 33/6"x4" square. New in cartons. Only. 79c Ea

- RESISTOR SPECIALS -25 ohm 20 W wirewound New 3 core 20 core and 40 wire crund baked 110 ceramic housing. 126 ceramic housing. 126 thick. 416 L. and 114 wilde. All insulated. New 2 for 25c 2 ohms 20 W. wirewound. New 3 for 25c 15 ohms 20 W. wirewound. With slider. 4 ohms 160 W ohmste. 195 Michael 160 W. ohmste. 195 Mi
- WIREWOUND RESISTORS—10 choice units from 5 to 50 watts in various values. New \$1.00
- RIVETS—3 lbs. of assorted aluminum in various sizes and types.......\$1.00
- various sizes and types...

 SOLDER LUGS—3 lbs, of many sizes and types in natural and tinned copper or \$1.00

- INSULATORS—All ceramic and steatite.
 New standard types. 15 for...\$1.00

 AUTO STARTING OR DYNAMOTOR RE-LAY—Heavy current solenoid. Completely enclosed in metal shell. 6 Volts D.C. New ...\$1.49, Ea.
- New \$1.49, Ea.

 W.E. TELEGRAPH RELAY—All brass contacts. Tungsten points. Mounted on heavy cast base with slate insulation. 100 ohm coil. S.P.D.T. Adjustable spring tension. New Overseas packed.

 45.8 BALLERAFT RECUEED.

 45.0 Loan CARAFT RECUEED.

 65.75

 66.15 Loan CARAFT RECUEED.

 67.15 Loan CARAFT RECUEED.

 68.15 Loan CARAFT RECUEED.
- plete with all tubes. Line 100.000.

 DRILLS—High speed steel. Sizes from 1/16" to 3/8". Kit of 10 assorted. \$1.45.
- SWITCHBOARD JACKS (W.E.)—Strips containing 10 equally spaced jacks. 1/2" wide x 103/4" long. 2 circuits normally closed. New \$1.95, Ea.
- closed. New \$1.95, Ea.
 CARBON RESISTORS—100 assorted values and power ratings. Mostly insulated moulded. New \$1.79
- values and power ratings. Mostly insulated moulded. New. ... \$1.79

 *ALUMINUM RELAY RACK PANELS—19"
 wide. Unfinished. standard notching. 16 gauge—(102) 10½" high. 169 Se. Ea. 10 gauge—(102) 12½" high. 189. Ea. 10 gauge—(102) 12½" high. 189. Ea. 10 gauge—(102) 12½" high. 189. Ea. 20 gauge—(102) 1
- 12 Volt. ...\$15.95; 24 volt.

 BATHTUBS—15 choice oil and paper condensers. Assorted capacities and volt.
 \$1.00
- ages \$1.00
 FILTERS—Cartridge, upright, tubular condensers in various voltages and caps. New. 10 for . \$1.59
 FERMINAL STRIPS—Consists of bakelite and phenolic strips with either screws, lugs or posts for terminal wiring. 15 for . \$1.00
- lugs or passe at \$1.00 \$1.00 \$15.00 \$15.00 \$10.00 \$

1E7-G									59	c	707690
1T4									79	c	7R7690
5BP1		٠.	٠.		٠,		S	, 1	7	9	12A625c
5BP4	i	,					g	,2	. 9	5	12SA7590
5FP7							9	; 1	. 7	9	12SH749d
5U4		Ĭ.	ď			÷	ċ		59	c	12SJ7590
6F8	i	1							79	c	12SN7490
6H6		1							49	c	31490
61.6	Ċ		ū	i	i		÷	i	89	c	
6N7	ċ	i			÷				69	c	VR-150750
6SJ7									50	c	CK-1006796
6SL7				0	ī.		į,	,	59	c	VT-218 (H.V.
7.46								14	69	c	Rect.) \$12.50
7 A 7			į.		į.		į,	,	69	c	: 730-A
7F7									69	c	Magnetron \$4.95
R.E.L.		:	tt	5		α	J	, j-	ı.F		Triode, 5K.W. Air

UNITED SURPLUS MATERIALS

3313-19 W. Ogden Ave.

Dept. RN-11

Chicago 23, III.

WANTED!

Men and Women to Fill TOP RADIO JOBS

In AM-FM-Television

If you are looking for a career with a future, why not join the hundreds of graduates from the Don Martin School of Radio arts now successfully employed in the radio industry. The demand is great for qualified radio personnel in AM-FM-Television. Train now to be an announcer, script writer, disk jockey, newscuster, or radio technician, Complete day and night classes. .. the latest equipment. Free placement service. Approved for veterans, Write for free booklet.

Don Martin School of Radio Arts

1655 North Cherokee St. Hollywood 23, Calif.

SOMETHING NEW!

Your call letters engraved as the back design on the finest Cel-u-tone finish Gilt Edged Playing Cards. Packed in de luxes suede box. Terrific as a gift! Adds prestige and creates good will. Surprise your YL or XYL! They can always use fine cards — particularly a special edition of your call letters!

call letters!

Two Deck Set \$5.50;
4 for \$10: 6 for \$14;
F12 for \$22.50.

If desired, your favorite photo (any size) at mike, or of family and friends—beautifully reproduced on same quality card, Gift box \$Photo returned. 2 decks \$7.35; 4 for \$14. 6 for \$18; 12 for \$22.\$.
Send Check or M.O. (no \$00 s), Delively two weeks.

ROBINSON • SHERMAN Playing Cards
Grand Central Station Box 169 Dept. R-S1
New York 17, New York

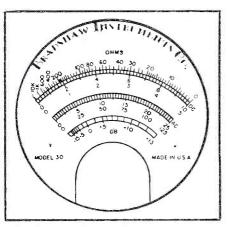


Fig. 2. Reproduction of meter scale used with commercially-built multimeter unit.

a.c. 25 v. range add 10 db. to decibel reading; on 125 v. range add 24 db.; on 250 v. range add 30 db.; and on 1250 v. range add 44 db. The db. scales provide a handy means of checking voltage gain of an audio system.

Fig. 2 is a reproduction of the meter scale used with this instrument. This scale is for a 0-1 ma. meter having a 90 degree arc.

-30-

Receiver Design

(Continued from page 56)

follows; with S2 closed a bias of minus approximately three volts is applied to the grid of the second section of the 7F7. This bias voltage is also applied to the diode and the grid of the 7E7. Under these static conditions the gain of the 7E7 is maximum and there will be maximum shunting of the audio signal. When high frequencies are present a signal of sufficient amplitude to overcome the delay bias on the diode will cause current flow in the diode. The diode current flow will increase the bias on the 7E7 and reduce the gain. This reduction of gain reduces the input capacity and the high frequencies are allowed to pass.

A "B plus" voltage is applied to this circuit through S1 when the receiver is switched to phono position only. S2 is a front panel control and will disable the scratch eliminator circuit when turned to the open position. With this switch open minus 65 volts is applied to the second section of the 7F7, the diode and the reactance tube. This bias will cut off these tubes and since the gain of the reactance tube is zero it will have a minimum input capacity.

A view of the sub-chassis on which the 7F7 and 7E7 tubes are mounted is shown in Fig. 5. This sub-chassis was added to the main chassis which had already been incorporated in another model. Thus a minimum of changes were required on the original chassis.

These scratch eliminators have created a great amount of interest by supplying the listener of recorded music with a means of reducing the scratch without sacrificing fidelity.

(To be continued)

RADIO & TELEVISION NEWS

New 1948 E EV SION Manual

INCLUDES EVERY POPULAR TELEVISION RECEIVER

In this giant volume of television factory data, you have everything you need to repair every modern television set. For only \$3, total price, you get complete service and alignment material on all popular T-V sets. You receive easy-tounderstand explanations of circuits, 144 pages of alignment procedure, test patterns, T-V antenna data, response curves, oscilloscope waveforms, voltage charts, adjustment hints, many diagrams on mammoth 11x17-inch blueprints, everything to bring you up to date and make you an expert in television repairs.





Use this new practical "cyclopedia" of television servicing as your guide to quick fault finding and repair of any modern television set. Eliminates guesswork — tells you just where to look and what to do. Cuts hour-wasting jobs to pleasant moments. Use test patterns for quick adjustment, or look up probable cause of trouble in the pages of hints after simply observing fault of picture on screen. No equipment needed with these tests. Or use your voltmeter and compare values with many voltage charts included. Observe waveforms similar to hundreds illustrated using test points suggested and in a flash locate what used-to-be a hard-tofind fault. This manual will give you the knowhow of a television expert and will repay for itself with time saved on the first T-V job. Order at our risk for a 10-day trial.

FIND-FIX ALL TELEVISION FAULTS

BIGGEST BARGAIN T-V TRAINING

For 15 years, radio servicemen expected and received remarkable values in Supreme Publications service manuals. The new 1948 Television Manual is a virtual treatise on practical television repairs. By normal standards, such a large manual packed as it is with practical data, illustrations, diagrams, charts, photographs, and expensive extra-large blueprints, should sell for \$10. — but as another Supreme special value, it is priced to servicemen at only \$3, postpaid. Only a publisher who sold over one million of various radio manuals can offer such bargain prices based on tremendous volume-sales. Read about this new T-V manual at left. Find out about other radio manuals listed below. Use and save with Supreme Publications.

Contains material on all popular television sets of Admiral, Belmont Radio, DuMont, Farnsworth, General-Electric, Hallicrafters, Motorola, Philoo, R.C.A., Sonora, Stromberg-Carlson, and others, Gives description of circuits, many pages of test patterns, response curves, oscilloscope waveforms, alignment tables, service hints, many diagrams in the form of giant double-spread blueprints, test points, voltage charts, etc. Large size: 3½x11 in, manual style binding, flexible covers, priced at only. 1947 Most Often - Needed Most - Often Need 1948 F.M. RADIO DIAGRAMS and Television and Servicing Information M. H BEITMAN

1948 TELEVISION

Most - Often Needed

F. M. and Television

Use this extra-large manual of factory instructions for trouble-shooting. repairing, and alignment of all popular 1947 F.M. and Television sets. Covers every popular make, including F.M. tuners, AM-FM combinations, and all types of television receivers. Detail circuit diagrams, theory of operation, test hints, alignment data, including both meter and oscilloscope methods. This is the material you need to fix any modern F.M. or Television set. Don't turn this profitable work away for lack of knowledge and information. Use this recent Supreme manual to save time and money on your very next F.M. job. Data presented on 192 large pages. 81/2x11 in. Sturdy, manualstyle binding. Tremendous value. Special price..... 00

1948 Radio Diagrams

Be prepared to repair quickly all new 1948 radio receivers. In this big single volume you have clearly-printed, large schematics, needed alignment data, replacement parts lists, voltage values, and information on stage gain, location of trimmers, and dial stringing. for almost all recently released sets. Makes toughest jobs amazingly easy. Find faults in a jiffy. Speed-up all repairs. The time saved on your next job will pay the \$2 bargain price for the complete manual-after that you use it FREE. A worthy companion to the 7 previous volumes used by over 120,000 shrewd radio servicemen. Manual covers models of 42 different manutacturers. Giant size 81/2x11 inches. 192 pages + index.

Manual-style binding. Price postpaid, only . . .

"no-risk" coupon today. 1947 1946 1942

RADIO DIAGRAMS AND F.M. SERVICE MANUALS You can speed-up and simplify radio repairs with Supreme Publications Manuals. Service radios faster, better, easier, save time and

money, use these most-often-needed diagram manuals to get ahead,

earn more per hour. For the remarkable bargain price (only \$2 for most

volumes) you are assured of having in your shop and on the job, needed diagrams and other essential repair data on 4 out of 5 sets you wil

ever service. Every popular radio of all makes from old-timers to new 1948 sets, including F.M. and Television, is covered. Clearly printed

circuits, parts lists, alignment data, and helpful service hints are the

facts you need to improve your servicing ability. Let these manuals furnish you with diagrams for 80% of all sets. There is no need to spend large sums for bulky, space-wasting manuals, or to buy additional drawings every few weeks; be wise, use SUPREME Manuals to get

the most in diagrams and service data for the smallest cost. Select manuals at left and below. Check titles you want to examine and rush

MOST-OFTEN-NEEDED RADIO DIAGRAMS Each manual has between 192 and 208 pages of diagrams, alignment data, voltage values, and service hints; large size, 81/2x11". Price, each ...

1926-1938 DIAGRAMS 240 Pages Price \$2,50

Record Changers Manuals

Post-War Models

Service expertly all modern (1945-1948) record changers. All popular makes. Just follow simplified factory instructions to make needed adjustments and repairs. Hundreds of photographs and exploded views. Large size: 8½x11 inches. 144 fact-filled pages. Price only 51.50 postpaid.

Pre-War Models

Just what you need to repair quickly thousands of pre-war (before 1942) automatic record changers, manual units, pickups, wireless oscillators, recorders, and combinations. Hundreds of mechanical and electrical diagrams. 128 large pages; giant size: 8½x11 inches. Price only 51.50.

Supreme Publications

SOLD AT ALL LEADING RADIO JOBBERS November, 1948

NO RISK TRIAL ORD	ER COUPON
SUPREME PUBLICATIONS, 3727 W. 13th	St., Chicago 23, ILL.
Ship the following manuals on trial under your guarantee of satisfaction or money-back.	Most-Often-Needed Radio Diagram Manuals
☐ New 1948 Television Manual\$3.00	□ 1948 \ PRICED
☐ 1947 F.M. and Television Manual. 2.00 ☐ Post-War Record Changers 1.50	☐ 1947 AT
☐ Pre-War Record Players 1.50	1942 ONLY 92.00
☐ I am enclosing \$, send postpaid,	□ 1940 □ 1939 EACH
☐ Send C.O.D. I am enclosing \$deposit	☐ 1926-1938 — \$2.50
Name:	

Address:	

INDUSTRIALS! EXPERIMENTERS! Look at these EXCLUSIVE "G&G" BUYS!



EIMAC 304TL **Brand New JAN inspected** Tremendous VALUE!

88 ¢ each

Lots of 4 or more Order now, while stocks last!

GE THYRATRON FG-105



Brand New MERCURY RECTIFIER

Individually boxed in factory sealed cartons. List Price \$40 your cost

95 l each

While They Last!

For continuous rectifier and For continuous rectifier and welder control service. Tetrode type, indirectly heated cathode; 10000 V peak, 10000 V peak inverse. Av. Max. current 6.4 amps continuous, 2.4 to 4 amps welder control service.

SPECIAL!

SPERTI R-F Vacuum Switch Famed Collins Xmtr Antenna Switch. 9200 peak volts. 8 amperes. BRAND NEW! \$1 60 \$1.69 Only.



CATHODE RAY TUBE BUYS



All brand new. original cartons

V. Carrier and Car	
BP1—Lots of 4, each	. \$1.79
SRP4_Lots of 4 each	. 3.95
REP7—Lots of 4 each	, 1.49
SEP7-Lots of 4 each	. 1.49
GF-211—Lots of 4, each	/9
826-Lots of 4, each	69

OT	HER TUBE			
	Lots of 4,	each		
1625 50.35	245	0.24	125 J7	\$0.65
RK6060 12J5GT35	226		6A7G	1.10
484	19	.38	6K7	
227	559	.95	12SQ7	.49

ED-71 TELEPHONE SWITCHBOARD

US Army, magnet monochord 6 trunk type. Each trunk has cord, jack, drop, and 2-way lever key. Built-in ringer, head and chest set for operator. Wonderful for camps, motels, tourist courts, mines, oil fields, timber operations, etc. Can be used with EES field phones at right.

BRAND NEW

Used, good condition

12.95

BD-72 SWITCHBOARD

Similar to above but for 12 trunks. \$24.50 BRAND NEW Used, good condition 19.75

BC-645 XMTR RECEIVER 15 Tubes 435 To 500 MC that saved many lives in the war. Set can be mod-

fifed to use for 2-way communication, voice or code, on following bands: ham band 420-450 me, citizens radio 460-470 me, fixed and mobile 450-460 me. television



spand New!

BRAND NEW!

\$ 95

For \$ 1950

The property of the

UHF ANTENNA ASSY, for above BC-645......\$2.45 DC AMMETER 0-15 Amps



A terrific buy! 3½" easy reading scale. 75 divisions. Black plastic case 4½x 5½x2½". Rubber covered test clip leads plus black metal carrying case with hinged cover. Brand New. Wonderful for autoring general test work.

battery charging, general test work. 25. \$3.99 motive, b Value \$25. All yours for only.....

McElrov Automatic KEYER



For Xmtr keying or code practice. Has photocell and sensitive relay. Variable speed motor, 110V AC or DC. Complete with 2-117Z6 and 1-117L7 tubes, your cost. \$14.95



W.E. BREAST MIKE

Single button carbon mike, with breastplate. Very sensitive, complete with 6-ft. cord and W.E. plug. SPECIAL \$1.29

SELSYN 2J1G1

Operates from 57½ V 400 cycles. Suggested wiring for 110 V 60 cycle included. Used, tested.



CARBON HANDMIKE

Genuine Sig. Corps Mike, 200 ohm, single button, has press-to-talk switch, 4-ft. rubber cable, amphenol plus. Beautiful satin chrome finish.

BRAND NEW \$2.25

ASTATIC R3—Crystal Handmike, \$4.50 with 6-ft. R.C. mike cable.....

ARMY FIELD TELEPHONES

Type EE8—Talk as far as 17 miles. Dependable as 17 miles. Dependable 2-way communication at low cost. Ideal for home, farm, field. Up to six phones can be used on one line. Each phone



Used, excellent condition. ... 59.95 ea.
Slightly used, like new. ... \$12.95 ea.
BRAND NEW, in leather case \$15.00 ea.
BRAND NEW, made by W.E., Stromberg,
Kellogg, etc., in canvas case. ... \$16.75 ea.

HANDMIKE T-17 Shure model T-17 mike 200-ohm carbon single button, with press-to-talk switch, 5-ft rubber cord and plug. BRAND NEW, individually packed, lots of 3, each



OUANTITY PRICES
Inquiries welcomed from institutions, wholesalers, dealers, large users...Phone, write, wire for quantity prices.

Please include 25% Deposif with order—Balance C.O.D. MINIMUM ORDER \$3.00. All Shipmenis F.O.B. Our Warehouse N.Y.C.

GENDINE MAJESTIC RADIO PARTS SERVICE 53 VESEY STREET - NEW YORK 7, N.Y.



TERRIFIC VALUE! 24-VOLT STORAGE BATTERY. BRAND NEW! 17 AMP. HRS.

Made by Delco. 12 cells, heavy duty, very rugged. Shipped dry, uses standard sulphuric acid electrolyte.

VERY SPECIAL \$16.95

SPECIAL! 24 VOLT DELCO 12-CELL STORAGE BATTERY

11 ampere-hours. Only a few left at. ours. Only a few \$14.95



WILLARD 2-VOLT STORAGE BATTERY 20 Ampere-Haurs

Exact replacement for GE portables—brand \$1.95 new. Each.....

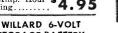
1-QUART BOTTLE BATTERY ELECTROLYTE

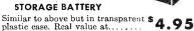
Made by Willard, for above storage batteries. 1 qt. sufficient for two 2-volt cells. Hermetically sealed. SPECIAL. \$ 1.25

7-PRONG 2-VOLT RADIO VIBRATOR for

GOULD 6-VOLT STORAGE BATTERY

Navy Standard, Black Rubber Case. BRAND NEW 15 Amp. Hour \$4.95





Last Minute Specials! **G-E Tungar Battery Charger**

BRAND NEW!

BRAND NEW!

5 Vm eres — Famous
General Electric
Tungar Charger. For
all automobi'e and
radio storage batteries. Complete with 6
amp, tungar bulb and
one extra spare tungar Fulb




Only \$16.50



BIAS METER BRAND NEW!

Excellent for measuring DC voltages, bias voltages, or checking polarity of DC voltages. Designed originally for telephone and telephone are type voltage measurements. With adaptor plug, schematic, metal carrying case. Batteries not needed for operation. operation. \$5.95



FREQUENCY METER CABINET

For BC-221 Series freq. meters. BRAND NEW! 3 com-partments. Mas-sively built. 14½ x10½x10". Value \$20.00. Complete with Canyas couwith canvas cov-er for both ends. Yours only \$3.95

RADIO & TELEVISION NEWS

INDUSTRIALS! EXPERIMENTERS! Look at these EXCLUSIVE "G&G" BUYS!



BC148 RECEIVER-TRANSMITTER

Built for Sig. Corps by Farnsworth. Range 3960 to 4360 Kc. Complete two-way communications.

Operates on bat-teries or hand gen-erator. CW opera-tion, handkey on base. Entire unit in two hinged parts. (Xmtr & Revr, and Battery compart-

(Xmtr & Revr, and Battery compartment) closes down to 15½ x14½ x8½ voverall. Less tubes and batteries. Operating instructions included. Used, clean.

STROMBERG TELEPHONE

It's a real desk type carbon microphone, with press-to-talk switch. Very massive construction, cord and plug included. Specially priced......\$3.95





DM-21-M DYNAMOTOR

Made for Sig. Corps by Pioneer. Input 14 volts 3.3 amps. Output 235 volts @ 90 Ma. Built-in radio noise filters Housed in metal can 6": 5½"x3½". Wt. 10 lbs.



\$3.25

PHILCO VOLTAGE REGULATOR Type "B." Volts input 21-30, load amps 5.0. Reg. Volts 18.25. Compact: 3" dia. 4" long. BRAND NEW.

errific value at



TRANSMITTING DYNAMOTOR

\$1.69

Navy type. Brand new. Very heavy construction.

12/21 volts input @ 4/2 amps. Output 500 volts at 50 Ma. We have only a few left at this sensationally low \$2.95



JK-26 and PL-354-JACK & PLUG combination, for headset extension, etc. Pair



PL-55-Standard 2-circ. phone plug, fits all phone jacks.

plug, fits all	9-M3	Y IN	ukt	9 1B	ck	8.					_		
Each											1	6	C
140 MMFD	MID	G E 1	ר ז	UN	111	NG	C	0	N	DE	N	SE	R

Long shaft. Lots of 3. each. 44c 118 MMFD TRANSMITTING CONDENSER Very Special Ham Value! 31 plates. Alrgap .109° overall length 4%, ceramic insulation, normal list price \$11.85. each 996

BEEDE DC METER, new black bakelite ca ASTATIC CRYSTAL PICKUP, with \$1.55

SPECIAL 409.5 KC CRYSTAL Lots of six, each

29c

Wonderful Condenser Buys!

Oil-Filled Metal Cased Condensers All Brand New-Perfect-Standard Makes

.1 mf 400V . . .14c | 4.0 mf 600V . .79c | .5 mf 600V . . 17c | 3-3 mf 600V . .88c | .25 mf 600V . .34c | .25 mf 6000V . .1.79 | 8 mf 1000V . 2.25 | .0 mf 1500V . 69c |





TUBULAR 50+30 Mfd 150V NEW lots of 12, 19c ea. 10ts of 12, 19c ea. 10ts of 12, 19c ea. 19c ea

ARMY AIRCRAFT RECEIVER-BC-946-B

Covers 520 Ke to 1500 Ke Broadcast Band, 6 Tubes: 3—128K7, 1—128R7, 1—12A6, 1—12K8. De-



1—12A6, 1—12K8. Designed for dynamotor operation; can be easily converted to 110 volt or 32 volt use. Two IF Stages. Three-gang tuning con. BRAND NEW, in sealed carton, with tubes and instruction manual, \$22.50

Dynamotor DM-32A	\$2.95
SMASH VALUES IN RADIO	RECEIVERS
BC-453-Used \$10.95	New 517.95
BC-454-Used 6.95	New 8.95
BC-455-Used 7.95	New 8.95
BC-456-Used 2.95	New 3.95
BC-457Used 6.95	New 8.95
BC-458-Used 6.95	New 7.95
BC-459-Used 16,95	New 19.95
BC-696—Used 16.95	New 19,95

RCA AVT-112A AIRCRAFT XMTR

2500 to 6500 Kc, 6 tubes, compact, powerful, operates on 12 volt source. Complete with manuals. Less crystal,
BRAND
NEW...\$19.50





SETCHEL-CARLSON Beacon Radio Receiver BC-1206-C

Receives A-N beam signals, operates on 24-28 V DC. 5 Tubes: 3—14H7, 14R7, 28D7. Tunes 195 to 420 Kc. Size 4*x4*x65%* wide. 4 lbs. In original earton.

.

BRAND NEW...

\$7.95

TRANSMITTER BC-223-AX

Ideal for 80-meter band! 801 osc., 801 P.A., 2-46 modula-tors, 1-46 speech amp., 4 xtal freq. and



RADAR OSCILLOSCOPE



APN-4, 27 TUBES!

crate! Shipping weight 106 lbs.
RECEIVER AND POWER SUPPLY FOR
APN-4.
Another 5 mash Value! Contains 16 Tubes:
1—65N7, 1—65L7, 1—646, 4—65K7, 1—
VR105-30, 1—65J7, 2—2X2, 1—5U4G, 3—6B4G, 1—65A7, All BRAND NEW and inperfect working order. In original scale crate. Shpg. wt. 80 lbs. Special Combination Price, Scope, Receiver & \$88.00

ARC-4 TRANSMITTER & RECEIVER

Range 140 to 144 Mc. Four channel crystal controlled. Designed for 12/24 volt operation. Made by Western Electric. Complete with dynamotor and crystal. Used, good condition \$24.95

BC-404-C VHF RECEIVER (Brand New) 102-110 Mc range. Complete with 12 tubes, for 110 volt 60 cycle operation. Power sup-\$27.50 ply included. In original cases.

Please include 25% Deposit with order—Balance C.O.D. MINIMUM ORDER \$3.00.

GERBINE MAJESTIC RADIO PARTS SERVICE 53 VESEY STREET . NEW YORK 7, N.Y.


UHF ANTENNA ANSO-A

Suitable for 400 Mc citizens' band, fine for UHF experimenters. 5¼ flat antenna rod, mounted on porcelain base, with mounting plate and right angle feed through. Brand new. \$0.69 -Special at mesi

SENSATIONAL Smash Value!

COMPLETE L.F.F. Equipment RC-188-A

RC-188-A
Bargain opportunity
of a lifetime! This
L.F. E. equipment
originally cost about
\$20,000 ... now buy
it for a tiny fraction
of cost! Easily converted for Television.
Complete assembly
consists of Control
unit with 5° C.R.
Tube, transmitter and
receiver assembly
(157 to 185 Mc). Indieator unit, and
Power Supply (450
watts), operating on
110 volts, 60 cycles
AC. All assembled,
ready to operate. 62



AC. All assembled, ready to operate 62 Tubes included: 8-6V6GT, 9-6SL7GT, 14-6SN7GT, 1-5CP1, 2-9006, 1-6Y6G, 2-6E5, 1-100TH, 2-6J5, 2-2C26, 1-3E29, 1-6H6, 7-6AG5, 3-6AK5, 1-6C4, 3-2X2, 1-6X5CT, 3-5U4GT. Overall size 55' high, 28' wide, 20½' deep. Shpg. weight 855 lbs. Your cost complete, BRAND NEW, in original packing. \$195.00

BC-412 OSCILLOSCOPE Modified to BC-612



With very little effort you can convert this 5° C.R. Oscilloscope to first class laboratory instrument! ALL BRAND NEW, in ALL BRAND NEW, in original sealed crate. Contains 13 tubes: 6AC7, 6—6L6's, 2—6SJ7's, 879, 5T4, 6A6, 5BP4, C.R. Tube. 110 V 60 cycle. Shipping weight 200 lbs. Price \$79.50

LM-7 FREQ. METER

195 to 20,000 Ke modulated, complete with tubes and crystals, less power supply. Navy type, used, good contype, dition. \$49.50

Less calibration book.



PE-104-A VIBRATOR POWER SUPPLY



Works on 6 volt or 12 volt battery, Supplies 84 volts and 51 volts DC, also 1.4 volts "C" bias. Size 7'x4'x 3'4". Fits BC-634 (SCR-284) ex-actly. Can be used to operate many types of receivers now on market.
ALL BRAND NEW.
Very low price.
\$9.95

R-89/ARN-SA GLIDE PATH RECEIVER

332-335 Mc, complete with relays, 7—6AJ5, 2—12SN7, 12SR7, 28D7, 3 crystals, 6497, 6522, 6547 Ke. 90 and 150 cycle bandpass filters. Ntal-cont. local osc. Fine for making intermodulation checker; Broad band pass on 20.7 Mc ideal for Television. Entire unit housed in beautiful cabinet. This is a once-in-alifetime buy!

LOOK AT THESE PM SPEAKE



AI IHESE	PM SP	EAKER	BUY	5:
Alnico V.	4" PM	, less tra	ins \$	1.30
Alnico V,	5" PM	, less tra	ans	1.45
Alnico V,				
Alnico V.	8" PM.	less tran	18	3.25
Alnico V.	10" PM.	less trai	18	4.75
Alnico V.	12" PM.	less trai	18	5.25
Alnico V	6" PM.	with tra	ins	2.35
Alnico V.	8" PM.	with tra	ms	3.65
Alnico V,				4.65

6V6—Midget Output Trans. 50L6—Midget Output Trans. ACDC—Chokes. 42c 32c

You Can't Match these MID-AMERICA Values!

PHONO AMP and CHANGER

Inexpensive phono amp and record changer with "big set" features. Positive action Crescent changer handles 10" and 12" records without jam-

records without jamming; finger-tip reject button. Lightweight counter-balanced pickup arm with Shure crystal. 78 RPM constant-speed motor. 5° PM speaker and high-quality amplifier complete with tubes. Base measures 15½ x12½ x6°. Handsome chocolate-brown enamel finish. Ready to operate—simply plug into 110-yolt AC line.

MA-2098.

Changer base with phono motor, record changer, pickup arm and crystal described above. Excellent foundation unit for the

amateur, serviceman or builder. **MA-2192**.....

Amazing FM Antenna

SERVICEMAN SPECIALS!

MA-2169 Antenna loop for AC-DC sets 15c
MA-3303 6-ft. rubber line cord with plug 12c

Standard Brand **Electrolytic Condensers**

59c each, 10 for \$5.49

MA-842 16-16 mfd, 450 WVDC MA-886 20-20 mfd, 400 WVDC MA-839 40-40 mfd, 150 WVDC

Chokes and Transformers

6 henry, 150 MA, 150 ohm choke.	\$1.29
600 VCT 50 MA: 6.3V 2A: 5V	
2A transformer (half-shell mtg.)	2.09
15 henry, 50 MA, 120 ohm choke	_49
Universal output transformer for	0.0
single p.p. or parallel tubes; rated	
12 watts (strap mtg.)	1.19
600 VCT, 100 MA; 6.3V, 3A; 5V,	
3A transformer (upright mtg.)	2.79
	600 VCT 50 MA: 6.3V 2A: 5V 2A transformer (half-shell mtg.) 15 henry, 50 MA, 120 ohm choke

Volume Controls with Switches

39c each, 10 for \$3.49

MA-1141 100.000 ohm MA-1107 250.000 ohm MA-1134 350,000 ohm MA-1153 500,000 ohm MA-1164 1 megohm MA-1105 2.5 megohm

PM Speakers	
MA-2232 3½*, 1.47 oz. Alnico 5 1.28 MA-2214 5*, 1.47 oz. Alnico 5 1.28 MA-2229-1 6*, 1.68 oz. Alnico 5 1.63 MA-2267 8*, 21 oz. Alnico 3 3.78 MA-2268 12*, 21 oz. Alnico 3 6.55	

TERRIFIC SAVINGS ON CERAMIC GRID CAPS

34" clasp to fit 807, 2X2 and other popular tubes. Made by a famous manufacturer. Regular 21c. Get your share while they last at this sensational low price. MA-2234, 6 for 79c



Order from this Ad

Quantities on above-listed items are strictly limited! You must act fast to make sure you get what you want. Send 25% deposit. Pay balance plus postage on delivery. Get your name and address on Mid-America's select mailing list to receive monthly bargain bulletins that give you first crack at the latest, greatest, money-saving buys in radio parts, electronic equipment, tubes, etc. Send orders and mailing list data to Desk E-118.



Controlled Rectifier

(Continued from page 44)

from those specified. Aside from the fact that the filter condensers should have voltage ratings suitable for the power transformer to be used, there is nothing critical about the values of the components used in this unit and the constructor can use junk box parts he happens to have on hand.

The unit illustrated features a controlled rectifier with variable output. The transformer ratio and the type of filter is entirely optional with the builder. The only critical item is the control potentiometer, shown in the schematic as a 100,000 ohm, wirewound Clarostat W-49 standard pot. This pot carries the full output voltage when it is advanced full-on. It should be either a 3 or 6 watt unit, depending upon the maximum output

voltage. For a low voltage unit of, say, 200 volts, an ordinary carbon pot may suffice. However, experience has shown that it is better not to use carbon pots in this particular application.

For those who have 1625's (an extremely inexpensive surplus tube) plus a power transformer with a 12 volt or two 6 volt windings, an inexpensive power supply can be built. Those with plenty of 6L6's on hand may use these tubes in preference to the 6AS7G specified in the circuit diagram.

This controlled rectifier power supply features; simplicity and low cost, use of a single tube as both rectifier and control tube, smooth output control over a worthwhile range, no increase in ripple percentage as output voltage is lowered (typical of gridphased thyratrons), no hash in output (typical of controlled rectifiers using gas tubes), and a certain measure of protection against overload due to the fairly high impedance of the rectifier

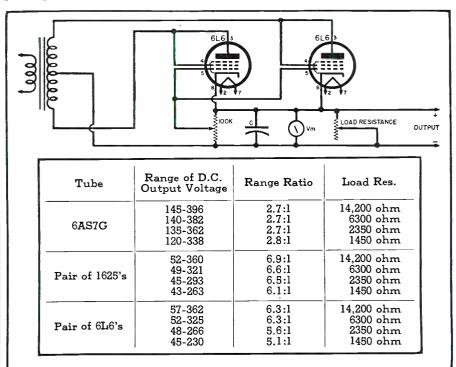
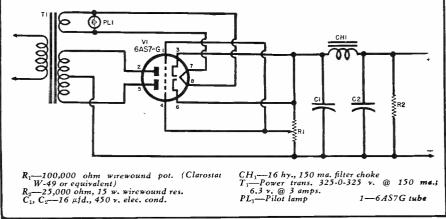


Fig. 2. Test data shows performance of various tubes that may be used in the design of the controlled rectifier. Diagram shown was the one used to obtain this data.

Fig. 3. Complete schematic diagram of controlled rectifier power supply.



The F RST... RADIO SERVICEMAN'S V OSCILLOSCOPE

SUPREME'S 5" DELUXE MODEL 660

WIDE RANGE AMPLIFIER AMPLIFIER AMALYSIS AMALYSIS

POWERFUL HORIZONT AL AMPLIFIER SPREADS SPREADS CHECKING CHECKING CHECKING MARKERS



SWEEP GENERATOR 100,000 TO CYCLES

OESIGNED FOR FIELD SERVICE

AMPLIFIER
MEGACYCLES

PERFORMANCE DATA-

DEFLECTION SENSITIVITY-

Direct to Vert. Amp. Input .1 v RMS Direct to Hor. Amp. Input .14 v RMS

VERTICAL AMPLIFIER-

Sine Wave frequency response: Plus or minus 2 db. 5 cycles to 5 mc. down 6 db. at 7 mc. Gain Control: Independent of frequency within range of the amplifier.

Phase shift: Less than 1° at 60 cycles (overall). Square wave response: 30 cycles to 150 kc.

HORIZONTAL AMPLIFIER—

Sine Wave frequency response: Plus or minus 2 db. 5 cycles to 1.5 mc. down 6 db. at 2 mc.

Gain Control: Independent of frequency within range of the amplifier.

Phase shift: Less than 1° at 60 cycles (overall). Square wave response: 30 cycles to 50 kc.

Z AXIS AMPLIFIER-

Sine Wave frequency response: Plus or minus 2 db. 100 cycles to 100 kc. down 6 db. at 150 kc.

IT'S "SUPREME BY COMPARISON"

The first of a complete new line of Television Test Equipment. Watch for future advertisements—see your parts jobber.



GREENWOOD, MISSISSIPPI

November, 1948

SEND COUPON FOR CATALOG

SUPREME INC., Greenwood, Miss.

Gentlemen:

Please send me your new catalog, just off the press.

Name___

Address_

City

_State__

Brand New and Fully Guaranteed

| STNUHRUS | STRUBERUS | STRUB

PRICE \$3.25 EACH NET
5G Generator, 115 volts, 60 cvcle.
PRICE \$25.00 EACH NET
Cycle.

Volts, 400
Cycle.

PRICE \$4.50 EACH NET
Size 5 Generator. Army Ordnance Drawing No. C-78414,
115 volts. 60 cycle. PRICE \$14.00 EACH NET

PIONEER AUTOSYNS

AY1, 26 volts, 400 cycle. PRICE \$4.00 EACH NET
AY20, 26 volts, 400 cycle. PRICE \$5.50 EACH NET PRICE \$5.50 EACH NET

AY30, 26 volts, 400 cycle

PRICE \$10.00 EACH NET

AY31, 26 volts, 400 cycle. Shaft extends from both ends.

ends. PRICE \$10.00 EACH NET AY38. 26 volts, 400 cycle. Shaft extends from both ends. PRICE \$10.00 EACH NET

PIONEER PRECISION AUTOSYNS

GENERAL ELECTRIC D.C. SELSYNS

8TJ9-PDN Transmitter, 24 volts.
PRICE \$3.00 EACH NET
8DJ11-PCY Indicator, 24 volts. Dial marked -10° to
+65°.

+65°.

PRICE \$4.00 EACH NET

8DJ11-PCY Indicator, 24 volts. Dial marked 0 to 360°.

PRICE \$6.50 EACH NET

PIONEER TORQUE UNITS

Type 12602-1-A. Type 12606-1-A. Type 12627-1-A.

PRICE \$30.00 EACH NET PRICE \$35.00 EACH NET PRICE \$70.00 EACH NET

PIONEER TORQUE UNIT AMPLIFIER

Type 12073-1-A. PRICE \$17.50 EACH NET

RATE GENERATORS

PM2, Electric Indicator Company. .0175 V. per R. P. M. PRICE \$7.25 EACH NET F16. Electric Indicator Company. two-phase, 22 V. per phase at 1800 R. P. M. PRICE \$14.00 EACH NET

B-68. Electric Indicator
60 cycle, one phase.

PRICE \$14.00 EACH NET

PRICE \$14.00 EACH NET

INVERTERS

12117-4, Pioneer. Input 24 volts D.C. Output 26 volts, 400 cycle. 12117, Pioneer. Input 12 voits D.C. Output 26 voits, 400 cycle. PRICE \$15.00 EACH NET

INVERTERS—Continued

12123-1-A. Pioneer. Input 24 volts D.C. Output 115 volts, 400 cycle, 3 phase. Voltage and frequency regulated. 100 V. A.

PRICE \$75.00 EACH NET 153F, Holtzer Cabot, Input 24 volts D.C. Output 26 volts, 400 cycle, 250 V. A., and 115 volts, 400 cycle, 3 phase, 750 V. A. Voltage and frequency regu-lated.

3 phase, 750 V. A. Voltage and frequency regulated.

PRICE \$150.00 EACH NET

MC750, Wincharger, PU16, Input 24 volts D.C. Output
115 volts. 400 cycle. I phase, 6.5 amps. Voltage
and frequency regulated.
PRICE \$35.00 EACH NET
149H, Holtzer Cabot. Input 28 volts at 44 amps. Outs
500 V. A., 400 cycle.
PRICE \$39.00 EACH NET
149F, Holtzer Cabot. Hupt 28 volts at 36 amps. Output 26 volts at 250 V. A. 400 cycle and 115 volts at
500 V. A., 400 cycle.
PRICE \$29.00 EACH NET

SPERRY PHASE ADAPTER

Type 661102, 115 volts, 400 cycle. Used for operating 3 phase equipment from a single phase source.

PRICE \$6.50 EACH NET

SINE-COSINE GENERATORS

(Resolvers)
FJE 43-9, Diehl, 115 volts. 400 cycle.
PRICE \$20.00 EACH NET

D.C. ALNICO FIELD MOTORS

5067127. Delco, 27 V., 250 R. P. M. PRICE \$2.90 EACH NET 5069600, Delco. 27 V., 250 R. P. M. PRICE \$4.00 EACH NET 10.000 P. M. 5069466. Delco, 27 V., 10.000 R. P. M. PRICE \$3.00 EACH NET

D.C. MOTORS

5069625. Delco Constant Speed. 27 volts, 120 R. P. M. Built-in reduction gears and governor. PRICE \$4.25 EACH NET A-7155. Delco Constant Speed Shunt Motor, 27 volts, 2.4 amps., 3600 R. P. M., 1/30 H.P. Built-in gov.

5BA10J18D. General Electric, 27 vo.ts. 0.7 amps., 110 R. P. M.

R. P. M.

5066655. Delco Shunt Motor, 27 volts, 4000 R. P. M.
Reversible, flange mounted.
Reversible, flange mounted.
C-28P-1A, John Oster Shunt Motor, 27 volts, 0.7 amps.,
7000 R. P. M., 1/100 H.P.
PRICE \$3.75 EACH NET

A.C. MOTORS

A.O. MOTORS

5071930, Delco, 115 volts. 60 cycle. 7000 R. P. M.

PRICE \$4.50 EACH NET

36228, Hayden Timing Motor, 115 volts. 60 cycle. 1
R. P. M. PRICE \$2.85 EACH NET

SERVO MOTORS

SERVU MOTORS

CK1, Pioneer, 2 phase, 400 cycle.
PRICE \$10.00 EACH NET

CK2, Pioneer, 2 phase, 400 cycle.
PRICE \$4.50 EACH NET

PRICE \$4.50 V., 60 cycle.
2 phase.

2 phase.
PRICE \$16.00 EACH NET
FP.25-2, Diehl, Low-Inertia. 20 volts, 60 cycle. 2 phase.
PRICE \$9.00 EACH NET
FP-25-3, Diehl, Low-Inertia. 20 volts, 60 cycle, 2 phase.
PRICE \$9.00 EACH NET

WRITE FOR COMPLETE LISTINGS. NOTE OUR NEW ADDRESS AND TELEPHONE

INSTRUMENT ASSOCIATES

147-57 41st AVENUE FLUSHING, N. Y. Telephone INdependence 3-1919

LOOK AT THESE SUPER VALUES!

RECORD PLAYER . WIRELESS RECORD PLAYER COMPLETE AT ONLY



with tube

A complete kit at a new low price. Powerful rim drive motor High output low pressure crystal pickup. Five inch Almico 5 speaker. Dual tube will necessary burdware sten by

amplifier. All wood cabinet. Durable leatherette covering. Including all necessary hardware, step by step instructions. Model RP410 complete with all in structions, nothing else to buy. Ship, wt. y lbs.

Terms-Cash with order or C.O.D. with 20% deposit. Send for our new bargain list.

592 Communipaw Ave., Jersey

No connecting of wires—no fuss and bother. Tune your records in on your own radio as easily as a local station.

The RFSO kit is complete with powerful cube motor, the RFSO kit is complete with powerful cube motor wooden case. Step by step instructions, tubes, hardwood wooden case, the powerful cube instructions with the powerful cube with powerful cubes in the powerful cubes with the powerf

592 Communipaw Ave., Jersey City 4, N. J.

when operating at reduced output voltage.

It might be mentioned that the simplicity of the self-bias scheme does not permit an infinite control range. The extreme simplicity of the scheme does, however, make it worthwhile to build up this unit. It is entirely possible to provide a separate bias supply of suitable level to completely cut-off the controlled rectifier and thus obtain a supply adjustable from zero to full voltage. Such a supply would, unfortunately, cease to fall in the class of simple and inexpensive power supply units.

QUICK CHECK FOR SERIES FILAMENT TROUBLE

By HUGH LINEBACK

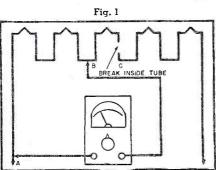
Asst. Prof., Oklahoma A. & M.

SERIES filament circuit in a receiver A SERIES mament encur house in is about the simplest hook-up in the set, but it often causes some of the most baffling troubles. For instance, in the case of the intermittent tube which tests good when cold, but opens the circuit when it warms up, it is difficult to locate the offending tube, as they all go dead at the same time. By the time an ohmmeter test is made the circuit will probably be closed again, and in any case a little judgment is required to interpret the readings as the filament resistance changes with different values of current. The following simple check with a multimeter is made with the receiver under operating conditions.

Set the meter to cover the total voltage applied across the filaments, noticing, of course, whether a.c. or d.c. is used. Connect one test lead to the first filament connection, as at point A shown in Fig. 1. Then move the other test prod successively down the line of filament pins. In the case shown there will be no voltage at any of the pins through the one marked B, but when pin C is touched, practically full voltage will be indicated. Thus it is quickly shown where the break has occurred.

The same procedure is useful when all tubes have continuity but the trouble is hidden in a bad joint or socket prong.

The theory behind this handy method will be remembered from Ohm's Law, which shows that no voltage will be lost across the tubes when there is no current flowing through the circuit. (E = IR). Therefore, since the meter current is negligible and there is no drop across the tubes, full voltage appears at the break. As soon as the trouble is corrected and normal current flows, the proper voltage will be lost across each tube.



RADIO & TELEVISION NEWS



LAFAYETTE-GONGORD

ELECTRO/NEWS

29 Years of Service-500,000 Satisfied Customers

THE BARGAIN COUNTER ******

Here's your chance to pick up some of the latest developments at big money savings. Every one a bona-fide "buy":



UNBELIEVABLE VALUE IN A 10" SPEAKER

Grab up a couple at this amazingly low price. They're top quality 10° PM speakers. 4.8 oz. Alnico V magnet. Voice coil impedance 3.2 ohms. Up to a booming 8 watt capacity. Ideal extra speaker for radios, public address, etc. No. 99N7019R ... \$345
Lots of 3...\$3.25 ca.—Lots of 6...\$3.10 ca.

MICROGROOVE PICK-UP FOR NEW LP RECORDS



For the new long-playing records, crystal phono pickup for reproduction of lateral cut long playing microgroove records at 33½ rpm. Excellent frequency response for voice and music. Output voltage approx. 1 volt. Extremely low tracking force. No. 99N3577R. Wt. 12 oz... \$495

THIS IS IT! NEW VM DUO SPEED CHANGER!



FOR NEW 331/3 AND **STANDARD 78 RPM RECORDS**

Four hours' continuous entertainment with a stack of 33½ rpm. records; one hour continuous play at 78 rpm. (Takes both 12" and 10" records, internixed.) Universal dual speed notor. Quick. quiet-changing cycle, takes less than 4 seconds. Automatic shutoff, single tone arm returns to rest and mechanism shutts off after last record. Precision testing insures perfect performance—no adjustments. Dual needle reversible cartridge; single speed control. Mounting space: 13 & wide; 12¼ long; 7¼ high.

No. 34N22564R. 74 high. No. 34N 22564R

No. 34N22563R—same as above, mounted in handsome walnut and maple base, \$34.99

MADE TO SELL FOR \$14950 NOW AN AMAZING \$5995



SLIDE RULE DIAL 7 BAND RECEIVER

Toke control.

Covers: 540-1725 kc and 1.8-5.8; 5.8-15.5; 17.1-22.2; 14.5-17.1; 11.17-12.2; 9.28-9.8 mc. 8' PM dynamic speaker delivers an undistorted 4.5 watt output. 3 gang condenser. RF stage. Supersensitive. 110-220 V. AC. Guaranteed foreign reception. Beautifully finished cabinet. All heavy duty components. Quantity limited so rush your order. 13'*x26'\$x118'. 35 lbs. \$5995 No. 1N811R

idea of the year



PORTABLE BICYCLE RADIO

Battery operated. Can be easily mounted or car-

FOR LP RECORDS



ONE THIRD LESS THAN TOU'D **ORDINARILY** PAY FOR THIS BIG 15"

CO-AX HI-FI SPEAKER

SPECIAL BULLETINS

Don't miss getting copies of our two new Free bulletins. One on TV, the other a Christmas Gift Catalog. Both will save you money! The Xmas book's a real eye-opener... full of unusual ideas and grand values. Send the coupon.

Economy-minded hams, set builders, service men overwhelmed by giant new book! "Never saw anything like it!"..."As good as money in the bank!"—typical comments.

Law Upholds Landlord on TV Antennae

Under the law, landlords appear to be within their rights in refusing permission for erection of antennae by apartment tenants. They may ban aerials entirely, or give permission to some residents and bar others, without being held answerable to those who are denied this favor. Courts have held that the rental of an apartment does not give the lessee any proprietary right to attach any equipment to a roof or the other exterior parts of a building.

The property owner also is held to be within his rights in removing an aerial which has been set up without his permission, provided he takes the precaution of returning the equipment intact to the tenant in his building.

IDEAL, USEFUL GIFT

NEW 331/3 RPM PLAYER

Get several for the top names on your Xmas list. Sure to make a hit; everyone wants it; practically no one has it yet. 33½ rpm. motor (110 volts, 60 cycle) for sensational long-playing records. Webster microgroove pick-up, with life-long needle.

Listen—how would you feel if you opened your mail box this A.M. and found an envelope stuffed with crisp new fives and tens? That's how veteran bargain hunters react when they open their copies of the giant new Lafayette-Concord 1949 Catalog, now in the mails!

IT'S THE NEXT BEST THING TO A BANKBOOK

180 pages solidly crammed with sensational "buys," made possible by the purchasing power of the largest radio supply organization in the world—plus everything in famous brands! There's hardly a page without some real "find" in TV, Hi-Fi, Ham, AM & FM Radios, P.A., Test Equipment, Parts, Tools, etc.



EVERY DAY YOU LET GO BY WITH-OUT THIS CATALOG IS COSTING YOU HARD CASH!

海外顧客

OVERSEAS CUSTOMERS CLIENTES DE ULTRAMAR Send your communications Attention Export Division

RUSH THIS COUPON AT ONCE FOR YOUR FREE CATALOG

SHOP IN PERSON AT ANY ONE OF OUR OUTLETS:

NEW YORK 100 Sixth Avenue 542 E. Fordham Rd., Bronx

CHICAGO 901 W. Jackson Blvd. 229 W. Madison St.

ATLANTA 265 Peachtree St. BOSTON

110 Federal St. NEWARK 24 Central Ave. Lafayette-Concord, Dept. RK-8 901 W. Jackson Blvd., Chicago 7 100 Sixth Avenue, New York 13 265 Peachtree St., Atlanta 3

MAIL NOW!

	Please	rush	Free	catalog	No.	89
ш.	A Itast	10311	* 100	carming	A 10.	~,

Send Free Xmas Gift Catalog

\neg	I enclose	\$	Please	611	attached	order:
_		charges extra				

NAME	
ADDRES	S
CITY	ZONESTATE

the world's largest radio supply organization

Follow the "ARROW" to TOP VALUES!

BLOWER MOTOR	BRAND TUBE SI	PECIALS BRAND NEW!
AC or DC small portable with fan, ideal for	304TLe	
roster or ventilator unit. 17,000 RPM. \$1.95	3B2495c 869B\$19.95	837\$1.95 9001\$0.4
THE LAZIEST Q-5'er	3B24W95c 872A 1.95	838 2.95 90024 839 2.95 9003
), used when flying radio range. RANGE.	3B2695c 2C26A 69 6G6G69c 1N5GT 69	5BP4 2.95 good
2-150TH switch selects 1020 cps pass ONLY, the freq. minus 1020 cps, or by-passes filter	AHAGT/G 40c 211	5BP1 1.39 5FP7 1.39 9005
ely. Put in series with low-impedance	6SS772c 123N/ 39	864 49 9006
for high-impedance output to low- nce phones. BRAND NEW 95c	20D7 12C849	954
	7.95 12J5 39 705A 2.95 12K869	RK3439 4AP10 1.5
ER CHOKES—All Fully Enclosed	726A14.95 12SR759	162539
145 MA. DC., 125 ohms DC. Res. 59c Studs. each	801A95c 12AT649 5BP4 2.95 832A 2.95	162939 Light
NAME OF THE STATE	W.E. 700A Magnetron, 680-710 mc, 100 KW	/Pk Pwr. Output\$24.95
too MC transmitter regainer unit com.	Write for	lot prices!
all plugs, indicators. NEW. F.O.B. Chicago, only \$34.50	ADR RECEIVER	ANTENNA MASTS
MINE DETECTOR—BRAND	Demons Nam ADD (CDV18151) receiver 195-9050	Each section 38" long, screw together as follow
\$9.50	CW or MCW, MVC or AVC, Sharp or Broad	MS-49 (11) section) into MS-50, MS-50 in MS-51, MS-51 into MS-53 into another MS-
BC-929-A	Ramous Navy ARS (1948) 3 microvoit sensitivity, CW or MCW, MVC or AVC, Sharp or Broad selectivity, With 28V dynamotor. A NATURAL FOR MARINE USE or for adaptation to AC	Each section 38" long, screw together as follow MS-49 (tip section) into MS-50, MS-50 in MS-51, MS-51 into ANS-53 into another MS-or into the mounting base, Make as long as y
Dower supply 110 V. 400 cycles, has 7	power supply. Used, excellent con-\$19.95 dition. Each	as you please by adding MS-53's. BRAND NE
power supply 110 V. 400 cycles, has 7 h as 3CP1, brand new. complete with ach \$17.95; Used, F.O.B. Chicago, only,	Remote control boxes	
	SOCKET FOR 5BP1 OR 5BP4	MP-48 vehicular base, ceramic insulator, spriflexing section, fits MS-53\$2
R-78/APS-15	2Z8681.2 For magnal-based CR tubes. With leads attached.	AN-23-A ANTENNA
tubes, one 5" scope tube, one 2" scope is 3 meters, 4 power supply units 110V es complete with tubes.	New. Each	35' 12-strand, all-weather ins. wire, with sna hook and connector on each end. Hook toget
s a meters, 4 power supply that s s complete with tubes. \$39.50 COMPASS RECEIVER MN-26	BD-71 ARMY TELEPHONE SWITCHBOARD Magneto monogord, the simplest type, 6 trunks	hook and connector on each end. Hook toget for various all-wave hi-gain combinations. F.O. Chicago, only
COMPASS RECEIVER MN-26	Magneto monocord, the simplest type, 6 trunks (loops). Each loop has a cord, a jack, a drop, and a 2-way lever key. Has built-in ringer and	AN-21 ANTENNA WIRE
1 normanaial tuna nagurational re-	and a z-way lever key. Has built-in linging from head and chest set for operator. Ringing from distant end of a loop operates the drop. Operator's	100' roll 12-strand all-weather ins. wire. F.O
ontrol commercial type having attorner re- indicates direction of any desired trans- station. 3 bands—frequency range: 150 00 Kc; has 12—6 V. type tubes. Brand	distant end of a loop operates the drop. Operator's phone is connected to loop by snapping key switch	Chicago, Only
00 Kc; has 12-6 V. type tubes. Brand	phone is connected to loop by snapping key switch in one direction. Snapping the key in the other direction connects the hand generator to the loop.	PIONEER GEN-E-MOTOR
sal cost \$600. \$24.95	Establish connection between the two loops by	Self-excited, delivers 450 vdc, 100 MA, driven 18v dc or ac. Long shaft, gear, New, less d
TOL ADOVE.	connecting the cord of one to the jack of the other. Ideal for camps. motels, oil-field or tim-	18v dc or ac. Long shaft, gear. New, less dcovers on ends. F.O.B. Chicago, only\$1
20\$9.25	ber operation, etc. Condition; used. \$12.95	BEST SURPLUS BUY OF THE YEAR
op Control Unit	BD-72 ARMY TELEPHONE SWITCHBOARD	Receiver, converts to 2, 6, 10 and 11 meters, p 88-108 mc AM/FM, plus xtal-controlled fr meter! Independent from panel dial control
-20	Same as BD-71 described above, except larger;	meter! Independent front-panel dial control
of 3 plugs	for 12 trunks. Condition used, good. \$19.75	each of 4 rf & osc tuning sections working into single 2.85 mc IF strip. Self-contained xtal ca
t of 3 plugs	SCR-A25 MINE DETECTOR	or 100 kc check points incorporating a locked
T-17B HAND MIKE	Portable, in sturdy suitcase container. Detects metallic objects (ferrous or non-ferrous) to a depth of approx. 6 ft. Find outboard motors on the process of the state of the	multivibrator exceptionally rich in harmon: used both for transmitter and receiver calibrati
NEW perfect carbon hand mikes,		For home or mobile or for new aviation V.
NEW perfect carbon hand mikes, 200 ohms single button press to talk ft, rubber cord, plug, dust cover. 89c	ploing, etc. Complete with instruction \$39.95 manual. New, in original packing	dynamotor and lab-standard 1000 ke xtal. Us
	manual. New, in original packing \$29.95 Used, excellent condition\$29.95	dynamotor and lab-standard 1000 kc xtal. Us excellent condition, with schematic and co- plete conversion instructions. F.O.B. Los Anae
OIL-FILLED CONDENSERS	DVNIAMORODS	only
O at 1500 VDC. 59c O 220 VAC	ATTENTION: MARINE AND 12V AIRGRAFT. Dynamotor. DS-12. 12V in, 170V, 100 ma out. snaps on back of and plugs onto the Command Set receivers of SCR-274-N and AN/ARC-5; BC-453, etc., and R-23/ARC-5. 53.95 etc. F.O.B. Los Angeles, only, Each. \$3.95	HEADSET SPECIAL HIGH-IMPEDANCE UNIT R14
at 750 V AC 29 at 750 V DC 29 b at 750 V DC 29 c 290 D at 3 V DC (electrolytic) 19	snaps on back of and plugs onto the Command Set receivers of SCR-274-N and AN/ARC-5; BC-	
2000 V DC	453, BC-454, etc., and R-23/ARC-5, \$3.95	Convert your low-impedance headset to hi impedance. HS-23 by switching to R14 rece units. New, per pair. F.O.B. Los Angeles, 61
		only b
OTE POSITION INDICATING SET	mig. rack. Brand new	A SWEET OSCILLOSCOPE DEAL
60 cycles. 5 inch indicator with 0-360° eavy duty transmitter.	the tank receivers BC-603 and BC- \$2.95	ASB-7 Radar Indicator Unit: For conversion test scope or for use as modulation monitor.
ter each 2.95	A CATHODE-RAY HONEY	standard test-scope CR tube, H Cent, V C
	AN/APN-4 Indicator: Uses 5CP1, Loran, convert	Bril, Foc, Gain, and range selection swi External power source was used. Tubes: 4-6-4
ted plug), low impedance. Used, almost With rubber cushions	to test scope, panadapter, etc. Contains extremely accurate 100 kc xtal to time sweeps and marker	3-6H6, 1-5BP1. Condition: used, excellent LC AT THIS PRICE; F.O.B. Los Angeles, \$9.
s or 200 ohms	pips at 2, 20, and 100 kc. Two parallel horizontal sweeps, obtain time differences between signals,	only
OWER YOUR RIG FROM AC	between half-power points on pass-band curves, and numerous other scope uses. Experimenters'	RADIO SCHOOL SPECIAL
ECTIFIER. Makes a ground xmtr of the 12V version of BC-375-E. Convert	delight! Use the counter circuits to try the new	BD-57-A code practice switchboard. Has be in motor alternator supplying 400 cycle tone
E to 12V by changing heater link switches	system of FM demodulation (July Proc. IRE), or to time camera shutters, 25 tubes. Condi-	up to twenty student positions. All cords
y connections, power it with RA-34. In- 125 or 210-250V, 60 cy. Outputs: For 000V filtered dc at 350 ma; for relay and	tion: used, excellent. With \$39.95	plugs supplied. F.O.B. Chicago, only
2V filtered de at 2.4 A; for heaters, 12V	EE-8 ARMY FIELD TELEPHONE	RADAR TRANSMITTERS
14.25 A. With tech manual Used, condition. F.O.B. Los \$59.75	Sturdy, highest quality telephone at less than	ASB-7: Airhorne search unit, 0-70 miles, 515
, only	price of a better-class toy. With ringer. Requires only two flashlight batteries for each phone and	External power supply was used. Condition: u excellent. F.O.B. Los Angeles, only\$1
meters and adjustante in-voltage out-	two wires between each phone. Excellent \$7.95 condition, used. Each	BC-702-A: 175 mc using hollow tuned lines
SCR-522-A	PLUGS YOU NEED PL-103: For your BC-348 receiver. Fits all mod-	push-pull circuit. Fan cools the hollow li forces air through them. Lengthen lines
itter, receiver, rack and case. 100-156 mc. nel, xtal controlled, easily converted for	PL-103: For your BC-348 receiver. Fits all mod-	you're on 2 meters. Including Weston me
tuning. Used, excellent con- With schematic\$24.95	els	RF tubes. Brand new. F.O.B. Los CA
with schematic	50c ea.	Angeles, only

All shipments F.O.B. Chicago or Los Angeles unless specified. 20% Deposit required on all orders. Minimum order accepted \$5.00. California and Illinois residents, please add regular state sales tax to your remittance.

ARROW SALES, INC.

Main Office 1712-14 South Michigan Avenue Chicago 5, Illinois North Side Branch 1802 North Humboldt Blvd. Chicago

West Coast Branch: 1260 South Alvarado, Los Angeles, Calif.

Follow the "ARROW" to TOP VALUES!

. 4110 44 4110 .		
PREAMPLIFIER BUY External source of power supplies this compact aluminum case only 5% x4"x2%", containing dual iriode power tube 6886, inside the case. not	TORQUE AMPLIFIER AM 19/APA-14 Provides amplification of information from Flux	2-METER TRANSM'TTER SCOOP! The famous AN/ARC-5 VHF Transmitter (T-23/ARC-5), brand new 100-156 me but less tibes, civs-
in original packing, for only \$1.29	Gate Compass to drive torque unit and differential gear of azimuth differential unit CN-4/APA-14. Input 26 VDC and 115 V: 400 cv. Part of stabiliza-	tals, and the holders for the 832A tubes. Furnished with complete schematic, 4 Xtal-controlled channels selected by 3 motor-driven turrers. Motor can be soun by hand for manual hand switching or driven
MICROPHONE BUY T-24: Hand-held mike, carbon, with push-to-talk switch, brand new, far superior to older 79c styles, SPECIAL, F.O.B. Los Angeles, only	tion assembly AN/APA-14. With plugs, 3-68N7-GT; 2-6H6, transformer, oil-filled condensers, pots, etc. EXCELLENT CONDITION \$2.95	by low-power rectifier power pack, Tubes required are 2—1625 and 2—832A. Don't pass \$4.95 this up at ONLY.
24,000 OHM HEADSET	SELSYN INDICATORS For use with beam rotators for indication of direction of beam. Operate from 15-24V. 60 cycle AC supply. Small model, 3 inch diam- \$2.45	PE-117 UNIVERSAL POWER SUPPL 6 of 12 volt input; output 145 volts and 90 volts; less vibrator, voltage regulator and rectifier tube; ideal mobile nower supply unit; excellent \$2.95 condition. F.O.B. Chicago, only, each \$2.95
In standard plus PL-55. Very high imped-956 ance. Brand new. SPECIAL \$1.49 MISCELLANEOUS BARGAINS	eter. only	DYNAMOTORS AND INVERTERS BD-77. Dyn. Unit 14v in. 100v. 350 ma out. with relaw fuse box and filters. F.O.B.
Condenser. Pyranol 2 MFD. 4000 V \$4.95 Command Transmitter BC-457, brand new, 4 to 5.3 mc\$7.95	NEW. F.O.B. Chicago, only	Chicago, only. \$5.75 DM-21 Dynamotor; Part of BC-312 and BC- 314 14v in. 235v. 100 ma ont. \$2.47 PB-101-C Dyn. Unit: 12 or 24v in, outputs 800v. 20 ma. 400v. 135 ma. 9v. 1.1A. \$2.75
RA-87: Rectifier, selenium, input 95—125V or 190-250V, 50/60 cy. Output 115 V dc, 400 ma and 115V ac, 4.35 A. Used, excellent\$14.95	doo CYCLE AUTOSYN MOTOR ldeal for indicating direction of antenna \$2.95 systems—BRAND NEWeach	200 ma. F.O.B. Chicago, only\$3.75 PE-206 Invecter Unit; rotary converter. 28v
CD-307: Extension cord. 6 to 8 feet long, for headsets HS-23, HS-33, etc. PL-55 on one 69c end. JK-46 on other end. Brand new 69c ANB Receiver: Low-impedance, magnetic type use	COMMAND SET SCR-274 MEDIUM FREQUENCY	in. 80v at 500 VA, 800 ey. out. F.O.B. Chicago, only. \$3.95 DM32A—each. 95c 3 for \$2.00 OUTPUT TRANSFORMER
as under-pillow speaker. 396 New, each. T-26/APT-2	Excellent condition. F.O.B. Chicago, \$29.95 only Complete installation with 2 transmitters. 3 receivers, racks, tubes, crystals control box and	Hi-Fi; used is Scott-made Navy receiver. Fully potted. Pri. 5000 ohms, output secondary 600 ohms CT. inverse-feedback secondary \$1.49
Radar Jamming transmitter, 450-710 mc, Helsing ampmod, hy noise from 931A photo-tube. Output 5 to 7 watts. All controls on front panel. 2—6AC7 and 1—6AG7 video circuit supply random noise.	COMMAND RECEIVERS and	R-89/ARN-5A Glide path receiver. Crystal control of local oscillator. 332-335 mc. comblete with relays, 7-6A35. 1-12SR7, 2-12SN7, 1-2SD7, and 3 crystals: 6497 kc, 6522 kc, 6547 kc, 90-cycle band-pass and
with pass hand of 20 kc, to 4 mc, to the 807 mod, 2—368AS tuhes in a push-pull ¼-wave transmission-line osc, circuit supply the RF. Power furnished by 2—5R4GY and 1—2X2 tuhe. Contains 27vdc blower. Input 27vdc and 75-85v or 195-125v, 400 to 2600 cy. Brand new in original transfer of the 10 modern of the 10 mode	TRANSMITTERS (274N Series)—Complete with Tubes NEW	150-cycle band-pass filters, excellent for making an intermodulation checker. Beautiful cabinet and chassis as foundation for many interesting experi-
105-125v. 400 to 2600 cy Brand new in original export case, with all tubes and handbook. Don't let this guet away from you—Order today! \$9.95	T-20/ARC-5 same Freq. BC-457	mental and construction projects. Broad pass band on 20.7 mc IF's ideal for television. Schematic furnished. Used. excellent. Only
T-27/APT-3 Another noise-modulated radar jamning transmitter companion to the APT-2 85-185 me. Percentage	REMOTE CONTROL BOX BC-450—Tiple receiver control box can be modi-	New \$12.95 BC-733-D Localizer receiver of the blind landing system. Companion to the glide path receiver. Also con-
output 9 to 12 watts, M.O.P.A. type transmitter, Built with 4 demountable sub-chassis: R.F. Osc.; R.F. Amp.; photoelectric noise source, video amplifier and modulator; power symply. Types are: 1	BC-450—Triple receiver control box, can be modified to a FT-260 local control for com- \$1.95 mand receivers, NEW	tains 90 and 150 cycle band-pass filters, 108.3 to 110.3 mc. by relay selection of crystals in the local oscil ator. Wide pass band on 6.9 mc IF's ideal for FM. Has a wonderful AVC system using rectified output of an RF oscillator as power supply for 100
829B RF Ann., 1—832 RF Osc., 1—931A Photo- tube. 2—6AC7 video amp. 1—6AG7 mod., 1— 5R4GY rectifier. Brand new, in original export case, with all tubes and handbook. \$10.95 F.O.B. Chicago, only.	Designed to receive A-N beam signals. 24-28 VDC 21.6 watts. Tube complement: 14117 or 1447, RF amplitier; 14117 or 1417, IF amplitier; 14187, detector and 1st audio amplifier. 28D7, output amplities, 195 to 420 kc. 4" high x 4" wide x 6%" long—wt. 3 lbs., 4 oz.	voit DC bias. With relays, crystals, and 10 tubes: 3-717A, 2-12SG7, 1-12SG7, 1-12A6, 1-12A17, 2-12SR7, Schematic furnished! Condition:
AN/APT5 ULTRA HIGH-FREQUENCY TRANSMITTER	ANTENNA THERMO-COUPLE METER	New F.O.B. Chicago, only \$9.95 VEEDER-ROOT METER AND CASE
Brand New 400-1500 Megacycle Transmitter, made for U.S. Govt., complete with the following tubes: 2-6AC7, 1-6L6, 2-829, 1-93LA, 1-6AG7, 1-522 Ultra	BC-442; 0-10 amps, with extra relay and 50 MMFD 5000 Volt condenser used with command transmitters. BRAND NEW	Counts up to 1000. F.O.B. Chicago, only. Each
high freq. tube. Complete with high freq. cavity. I blower to cool the 522, I time delay relay. 2 filament trans. cond. and many other component parts for ultra high frequency work. It has a frequency checker, comblete Lecher wires, with slider and	The complete amplifier includes one rect. TY4. 3—IFT's for amplification and control. 3—TNY's for signal discrimination. 1 power transformer, 6 relays, 4 control pots. chokes, condensers, etc. Con-	Carbon type, with PL-68 plug, brand new. \$1.95 Used
ates on 115V. AC for filaments only. Does not include any plate supply. The tubes alone are worth	rert for use on radio controlled models, doors, etc. Oberates from 24 V. DC. Size: 9½ x6½x7-5/7". Complete. NOTE: Tubes good for television sets. Used—good condition. F.O.B. Chicago. \$4.95	mitter designed for airborne use, 435 to 500MC frequency range. With some modifications the set can be used for 2-way communication, voice or code, on the following bands: ham band: 420-450mc; fixed and mobile: 450-460mc; citizens ra-
complete transmitter for. Packed in original case—contains instruction book. Wt. 118 lbs. \$49.95 F.O.B. Chicago, only	SELSYN METER TO INDICATE POSITION C-71A/APQ-13	dio band: 460-470mc; television experimental: 470-500mc; complete with all tubes, including WB Dookknob tube. Size 10½x13½x1¾x % vt. only 25 lbs. Your costonly \$9.95
AS-69; fish-hook type radar antenna assembly; can be used with APT-2, APT-3 and APT-5. \$2.95 NEW. F.O.B. Chicago, only	Contains 2" meter. FS-1001A, Weston 508. 0-300 V, 0-30 MA, with 6 precision resistors, as external multipliers and shunts; toggle switches, push switches, rotary switch, pots, knobs, etc. GoOD CONDITION. F.O.B. Chicago,	DYNAMOTOR FOR ABOVE Model PE-101-C \$2.75
ALTIMETER TRANSCEIVER RT-7/APN-1 Frequency 418-462 Mc FM. with 14 tubes: 3— 12837; 4—128117; 2—12H6: 1—VRI50; 2—955, 2—9004: 27 V. Dynamotor, used in 87.95	SCR-522 CONTROL UNIT	Assorted Bypass Condensers, 406-600WV \$4.29 100 Resistors % to 1 watt. 956 Electrolytic condensers
RECEIVER-POWER SUPPLY UNIT For the APN-4 indicator; complete with 16 tubes,	BC-602-B, brand new, export packed, 1 "off" push-inition switch, 4 channel-selecting push-button switches, 5 pilot lamp assemblies with pilot bulbs and film dimmer and lever switch with locking control. With Schematic 986	50-30, 150 Volt
AN18/APT-10 Pre-amplifier Model K-1, designed to raise output	RECEIVER-TRANSMITTER BC-620 FM Mobile Transmitter-Receiver operates from 6	1" shaft without switch. 10 for Crystal Pick-up. new light wt. each
2 tubes 6SLTGT and 2SD7 and hand switch, brand new in original cartons.	to 10-meter freq. 28-29.7 Mc. New. F.O.B. Chicago, only	SURPRISE PACKAGE
Each \$1.95 3 for \$5.00	for\$1.89	Value—only

All shipments F.O.B. Chicago or Los Angeles unless specified. 20% Deposit required on all orders. Minimum order accepted \$5.00. California and Illinois residents, please add regular state sales tax to your remittance.

Main Office 1712-14 South Michigan Avenue Chicago 5, Illinois

North Side Branch 1802 North Humboldt Blvd. Chicago West Coast Branch: 1260 South Alvarado, Los Angeles, Calif.



PRACTICAL TELEVISION SERVICING

By J. R. Johnson and J. H. Newitt 375 pages, 6x9, over 230 illustrations Price only \$4

At last, you can get a book that really gives you the low-down an television servicing—one that tells step by step what to do and also guides you specifically on precautions to take and the mistakes to be avoided. PRACTICAL TELEVISION SERVICING is all the name implies—a complete, down-to-earth working manual for those who want to understand television servicing fully, get straightneed out on the vast amount of MISinformation that is creeping into the television picture, and really be able to do television servicing work.

NOT a Book of Mere Theory

This isn't a book of theory, mathematics and general discussions. The authors—one a radio editor, the other a well-known engineer—actually owned and operated a television service shop to get the specific, how-to-do-ir information they now pass along to you in easily understood form. In addition to a clear explanation of how television components, construction and operation differ from radio they show exactly how to perform all specific operations in troubleshooting, diagnosing and remedying television receiver troubles. You don't bother with needless theory. You are actually shown how to do the work!

MAKES TELEVISION REPAIR WORK **EASY TO UNDERSTAND**

Here are the subjects covered:

- 1. Television is Here Fundamentals of the Television System
- The Radio-frequency, In-termediate-frequency and Detector Sections
- 4. Video Amplifiers Cathode Ray Tubes
- Synchronizing and Sweep Circuits
- Power Supplies
- 8. Antennas and Wave Propagation
- 9. Television Receiver Instal-
- 10. Test Equipment and Alignment
 11. Wiring and Repair Tech-
- niques

- niques
 12. Common Troubles in Television Receivers
 13. Troubleshooting
 14. Servicing Hints and Case
- Histories 15, Color Television. Intermediate Frequen-cies of Standard Receiv-
- B. Receiver Layout Dia-
- grams C. Glossary

FACTUAL SERVICING DATA ON

- How to test for an intermit-tent peaking coil or transforme
- How to get a signal over a
- mountain
 What to do when the lin-

IO DAYS

TRIAL

- earity of the picture is poor How to guy a mast properly Checking video response with a savare wave
 - When to use mica capaci-tors in place of other types . and scores of other practical problems

SEND NO MONEY JUST MAIL COUPON READ IT AT OUR RISK!

	-	4/18	100			
			18, M			
•			Johns			

CAL TELEVISION Send me Johnson & Newitt's PRACTICAL TELEVISION SERVICING for 10 days' examination on approval. In 10 days 1 will send \$4, plus a few cents postage, or return back postpaid. Postage paid on cash orders; same return privilege. (Books sent on approval in U.S. only. Price outside U.S. \$4.50 postpaid.)

Name	٠.
Address	
City, Zone, State	

Webster Record Changer


(Continued from page 39)

plate from the motor and clean all metal chips from the shaft, felt, and bearing. Upon reassembly of all the parts, the speed conversion is com-

In order to return to 78 r.p.m., a motor pulley with a smaller-diameter shaft hole must be provided. If a lathe or services of a machinist are not available, a reasonably satisfactory bushing can be made for the old pulley from several turns of a ½-inch strip of heavy aluminum foil, such as may be obtained from a discarded electrolytic condenser. The hole must be perfectly concentric, or disagreeable flutter will be heard when playing records at 78 r.p.m.

The final step is the installation of the Microgroove pickup. Mounting dimensions of the particular pickup arm used, and the size of the player base must be considered when selecting the location. Fig. 1 shows a Shure Model 900MG pickup mounted on a Webster 56 changer. The position shown is the only one in which the pickup mounting hole could be located the specified distance from the turntable center, and still have no part of the pickup arm project beyond the edges of the player base. This particular pickup was intended to be used with the turntable surface a considerably greater distance above the mounting plate than that of the Webster. This results in improper tracking unless a stack of four or five records is placed on the turntable under the record being played. The extra weight of these records helps to stabilize the rotation speed and also permits the MG pickup to engage the beginning of a 12-inch record, otherwise prevented by interference of the crescent assembly at

Fig. 2. Detail view of drive parts showing idler wheel removed from shaft, enlargement hole in baseplate, reduced diameter motor shaft, and motor pulley with aluminum foil bushing. See text for details.



S S VALUES S S

HEAVY-DUTY POWER TRANSFORMER

6.3V @ 5 amps. 6.3V @ 3 amps. 5V @ 3 amps.

PRIMARY 120V 50/60 Cy. SECONDARY 425-0-425 @ 148 mils \$495 ea.

Dimensions 5½"x5½"x5". Shipping weight 15 lbs. Made by G.E. for U.S.

COMMAND RECEIVER

BC453-1.9-550KC . . \$12.95 BC454-3-6-MC BC455-6-9.1-MC ... 5.95 6.95

CONTROL CABLE or Command Sets \$1.00 ea.



FM TRANSMITTER

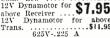


For 10 & 11 meters. BC-604. 30 watt, 20 to 30 MC. 10 channel push-10 channel push-button, xtal con-trolled. Complete with 7-1619's. 1-1624 tubes, meter. diagram, case and covers, \$7.95

Set of 80 CRYSTALS for 604 Trans.....\$11.95

FM RECEIVER

For 10 and 11 meters. BC-603, 20 to 30 MC superhet. BFO, squelch; 10 push-buttons and manual tunins. Makes fine wide-band if strip for 88-108 MC FM with converter. Includes 10 tubes, speaker, case and diagram. 12 volt good. \$9.95 12V Dynamotor for \$7.95 12V Dynamotor for \$7.95 12V Dynamotor for above Receiver ... \$11.95 625V-.225 A





Send 25% with order Balance C.O.D. All equipment FOB WRITE FOR CATALOG

C. & H. SALES CO. 1850 E. Colorado St., Pasadena 8, Calif.

LEARN RADIO!

IN ONLY 40 MONTHS
PREPARE FOR A GOOD JOB!

COMMERCIAL OPERATOR (CODE) BROADCAST ENGINEER RADIO SERVICEMAN

Television Servicing-15 Months

Veterans get \$130.00 Equipment SEND FOR FREE LITERATURE

BALTIMORE TECHNICAL INSTITUTE 1425 EUTAW PL., DEPT. R, BALTO. 17, MD.

NOW AVAILABLE POCKETRACER UNIVERSAL SIGNAL GENERATOR



Carry in your pocket like a fountain pen. Excellent for all types of trouble shooting. Fastest known means of obtaining accurate B.C. padder adjustment. Uses single penlite battery obtainable everywhere. Insert battery and it's ready for use. Send tor yours today. Drous a card and we will send it C.O.D. or send cash in advance and save postal charges. Price \$4.50 each. MONEY BACK GUARANTEE.

HOWARD MACHINE PRODUCTS CO. 2754 Diversey Blvd., Dept. RN10 Chicago 47. III.

Mycalex Socket for 813, 4E27/257B Type Tubes......

Send for our new, fully illustrated catalog—just off the press!

1 K.W. POWER SUPPLY KIT 2500-0-2500 Volts @ 500 MA

or	
2000-0-200 Volts @ 500	MA
(oil-filled Xformer from BC610)	\$39.95
1—Swinging choke	
1-Smoothing choke	7.95
1-Filament Xformer	9.95
2-2 Mfd3000v Condensers,	
each	3.45
2-872A Tubeseach	1.95
2-Plate Caps for 872Aeach	.20
2—Sockets for 872Aeach	1.19
2-Hash Filter Chokes	

pr. .79

SELENIUM RECTIFIERS Full Wave Bridge Type

All Parts New! Reduced to

	IN	PUT		OUTPU	JT	
up	to	18v AC	up to	12v DC	1/2 Amp.	\$0.98
up	to	18v AC	up to	12v DC	1 Amp.	1.95
up		18v AC	up to	12v DC	3 Amp.	3.45
up	to	18v AC	up to	12v DC	5 Amp.	4.45
up	to	18v AC	up to	12v DC	10 Amp.	7.45
up	to	18v AC	up to	12v DC	15 Amp.	9.95
up	to.	18v AC	up to	12v DC	30 Amp.	14.95
up	to	36v AC	up to	28v DC	1 Amp.	3.45
up	to	36v AC	up to	28v DC	5 Amp.	7.45
up	to	36v AC	up to	28v DC	10 Amp.	12.45
up	to	36v AC	up to	28v DC	15 Amp.	18.95
up	t.o	115v AC	up to	100v DC	.25 Amp.	2.95
up	to	115v AC	up to	100v DC	.6 Amp.	6.95
		115v AC	up to	100v DC	5 Amp.	19.95
up	10	115v AC	up to	100v DC	3 Amp.	12.95

OIL CONDENSERS **NATIONALLY ADVERTISED BRANDS** All Ratings D. C.

		ıı Kuı	ings D. C	•	
2x.1mfd.	600v	\$0.35	1mfd.	2000v	\$0.95
.25mfd.	600v	.35	2 mfd.	2000v	1.75
.5mfd.	6 0 0v	.35	4mfd.	2000 v	3.75
1mfd.	600v	.35	15mfd.	2000v	4.95
2mfd.	-600v	.35	4mfd.	2500v	3.98
4mfd.	600v	.60	2mfd.	2500v	2.49
8mfd.	600v	1.10	.1mfd.	2500v	1.25
10mfd.	600v	1.15	.25mfd.	2500v	1.45
3x.Imfd.	1000v	.45	.5mfd.	2500v	1.75
.25mfd.	1000v	.45	.05mfd.	3000v	1.95
1mfd.	1000v	.60	.1 mfd.	3000v	2.25
2mfd.	1000v	.70	$.25 \mathrm{mfd}$.	3000v	2.65
4mfd.	1000v	.90	1mfd.	3000v	3.50
8mfd.	1000v	1.95	12mfd.	3000v	6.95
10mfd.	1000v	2.10	2mfd.	4000v	5.95
15mfd.	1000v	2.25	Imfd.	5000v	4.95
20mfd.	1000 v	2.95	.1mfd.	7000v	2.95
$24 \mathrm{mfd}$.	1500v	6.95	3mfd.	4000v	6.95
.1mfd.	1750v	.89	$2 \mathrm{mfd}$.	3000v	3.45
.Imfd.	2000v	.95	2x.1mfd.	7000v	3.25
.25mfd.	2000v	1.05		12000v	9.95
.5mfd.	2000v	1.15	.02mfd. 2	20000v	11.95

HIGH CAPACITY CONDENSERS

45
39
49
25
99
59
49
89
95
95
25

FILTER CHOKES HI-VOLTAGE INSULATION

325 hy @ 3 ma\$3.45
1 hy @ 800 ma 14.99
10 hy @ 250 ma 2.45
10 hy @ 200 ma., 1.98
10/20 @ 85 ma 1.59
15 hy @ 125 ma 1.49
15 hy @ 100 ma 1.39
3 hy @ 50 ma, , 29
30 hy Dual @ 20 ma. 1.49
8/30 hy @ 250 ma. 3.50
10 hy @ 100 ma 1.29

RADIO TUBES

NEW!-STANDARD BRA	NDS!
-------------------	------

	NEW!-	STANDARD	BRANDS!
1B24	\$22.95	§00 \$1.	.69 1Q5GT \$0.99
1B26	4.95	801A	.49 1R5
1N21	59	803 5.	95 1S559
1N23	59	805 3.	.95 1T4
1N34	1.60	\$07 1. \$08 2.	25 305
2AP1	2.95	8091.	.98 38459
2C22	29	810 6.	.25 5Y4GT55
2C40	89	812 1.	98 6A8GT59
2C44	1.39	813 5.	.25 6AG579
2D21	1.59	815 1.	49 6AG7 98 75 6B4G 95 19 6BG6G 1.49
2J21	12.95	816 1.	19 6BG6G 1.49 49 6C6
2J26	12.95	829B 4.	.95 6D6
2J31	. 14.95	832A3.	45 6F5GT 52 50 6F6GT 49 49 6F6 59 49 6H6GT 39 95 6J5GT 42 49 615 55
2J36	24.95	833A29. 8361.	50 6F6GT 49 49 6F6 59
2J37	. 18.95	8361. 8371. 8382.	49 6H6GT39
2J39	18.95	841	49 6J555
2J40	18.95	843	.39 6J7GT55
2J46	34.95	84517.	.95 6K7GT49
2J51	69.50	860 1.	98 6L6G95
2J54B	18.95	865	79 6L6 1.29
2K25	24.95	866A	49 6K6GT 49 95 6K7GT 49 98 6L6G .95 95 6L6 1.29 79 6L7 .79 85 6Q7GT .55 10 6SA7GT .49
2K28	14.95	869B 29	10 6SA7GT49 95 6SC755 69 6SF5GT59 39 6SH749
2X2	59	874	69 6SF5GT59
3API	2.95	876	98 6S17GT 49
3B22	59	884	79 6SK7GT 49
3B24	1 95	885 5	79 6SL7GT 69 95 6SN7GT .59
3CP1	2.95	905 4.	.95 6SQ7GT49
3C22	19.95	923	.89 6V6GT59 .35 6X5GT59
3C24	59	955	35 7A8GT69
3C30	59	956	35 7ASGT69 .45 7B7GT59 .35 7C559
3DP1	1.49 2.49 2.95 3.49 2.25 12.95 4.95	958	.35 7C6
3D21A	2.95	1611	98 717 49
4B24	2.25	1616	75 7Y4 49 98 12ASGT 63 29 12AT6 49
4E27	12.95	1619	.29 12AT649 .59 12AU659
5BP1	1.98	1624	.98 12BA659
5BP4	4.95	1625	49 12BE659
5D21	18.95	1629	.25 12J5GT49 .25 12J7GT49
5FP7	1.49	1630 3.	95 12K7GT
5J29	- 18.95	1654 1.	.98 12SA7GT49
5J30	. 18.95	1851	.89 12SF5GT49
5R4GY.	89	2051	75 12SJ7GT49
5T4	98	8005 2.	.95 12SK7GT49 .69 12SQ7GT49
5V4	75	8012 1. 8013 2.	98 19SR7GT 49
5X4	59	8013 2.	.69 14A7
5 Z 3	55	8016 1.	95 14B6 69 .89 14Q7 69 .95 24A 49 .89 25L6GT 49
5Z4	1.05	8020 2.	.95 24A
6AC7	59	9001	.39 25Z5
6AL5	69	9002	.39 26
6C4	25	9004	.39 27
6J4	3.95	9006	.39 32L7GT 1.19
6J6	1.25	CK1005	.29 35/5159
7EP4	17.95	CK1090 1.	.49 35L6GT49
10 Y	39	CK1090 1. EF 50 F123A 12.	.50 35W438
12DP7	14.95	F127A 17.	.50 35Z3
12GP7	14.95	F128A 69.	.50 35Z5GT39
16R	89	FG81A 4.	.95 41
75TL	3.49	FG105 7.	.95 42
211	75	GL14610.	.50 43
227A	3.95	GL60539.	.50 45 spec39
249C	1.75	HY751.	.25 50A589
249C 250TH 304TL 304TH	19.50	HY615	25 50A5
304TH.	6.95	ML10139.	.50 50Y6GT
316A	4 95	ML50299.	.50 56
350B	1.95	VR90	.69 70L7GT 1.29
368AS	1.49	VR105	.69 71A
450TH.	29.95	VT127A 2.	.49 76
531	4.95	0Z4	.59 78
559	1.29	1A5GT	.49 79
705A/80	21. 1.95	îH5GT	.54 81 1.55
706CY.	18.95	1N5GT	.59 8289
715B	8.95	GL697 29, HY75 1. HY615 1. HY616 29, ML100 39, ML502 99, VR75 VR105 VR105 VR105 VR105 VR105 VR105 TR105 TR10	.95 83V
715C 717A	1.89		50 50 46GT . 59 550 566 . 54 589 59 . 95 609 770 L7GT . 1.29 609 775 . 52 449 776 . 49 777 . 49 788 . 49 779 . 85 559 80 . 35 554 81 . 1.55 559 82 . 89 95 83 . 89 95 84 . 59
721A			95 84
724A/B	1.95	1LE3	.95 117P7GT. 1,15
725A/B.	7.45	ILITE	
3041 L 316A 327A 350B 350B 371B 450TH 527 705A 705A 705A 705A 705B 714A 715B 717A 723A 723A 725A 725A 725A	0.93	1LN5	.79 117Z6GT69
The state of the s	THE RESERVE TO SERVE	The second second second	Michigan Company of the Company of t

500 WATT POWER SUPPLY KIT
(Ideal for BC-191 and BC-375E)
1-TRANSFORMER\$32.50
Pri: 105/250v-60 cyc in 5v steps
Sec: 1120-0-1120 @ 500 ma.
2.5v CT @ 10 amps.
12v CT @ 14 amps.
17v CT @ 2.5 amps.
32v CT @ .025 amps.
2-FILTER CHOKES\$15.90
2-2 mfd. 2000v CONDENSERS 3.50
2—Type 866 TUBES 1.78
2-PLATE CAPS
2-SOCKETS
1-PR. HASH FILTER CHOKES79
PER EACH—AS ABOVE

TRANSFORMER-115 V. 60 Cy. HI-VOLTAGE INSULATION

COMPLETE

2710 6 10 0-01/ 6 04	0.05
3710V @ 10 ma.; 2x2 ½V @ 3A	9.95
2500v @ 15 ma	6.50
2500v @ 4 ma; 2½v 2A. 6.3v @ 1 amp.	7.95
3710v @ 10 ma.; 2x2½v @ 3A \$ 2500v @ 15 ma. 2500v @ 4 ma.; 2½v 2A. 6.3v @ 1 amp. 2150v @ 15 ma.	5.50
1750v @ 4 ma.; 6.3v @ 3A. 1600v @ 4 ma.; 700v CT @ 150 ma.; 6.3v	6.50
1600v @ 4 ma.: 700v CT @ 150 ma.: 6 3v	
@ 9A	7.95
525-0-525v @ 60 ma.; 925v @ 10 ma.; 2x5v	
@ 3A; 6.3v @3.6A; 6.3v @2A; 6.3v @ 1A	7.95
515 0 515 - C 175	5.95
515-0-515v @ 175 ma.; 5v @ 3A; 2.5v @ 5A 500-0-500v @ 25 ma; 262-0-262v @ 55 ma.;	3.93
500-0-5000 @ 25 ma; 262-0-262v @ 55 ma.;	
6.3v @ 1A; 2x5v @ 2A	4.49
500-0-500v @ 100 ma.; 5v CT @ 3A	4.95
450-0-450 @ 200 ma.; 315 @ 10 ma.; 6.3v	
@ 7A; 5v @ 3A; 5v @ 2A; 110/220v Pri.	10.95
450-0-425 @ 200 ma.: 150-0-150 @ 100 ma.:	
40v @ 1A; 6.3v @ 5A; 5v @ 3A; 110/	
Dual Pri. tapped	7.50
400-315-0-100-315v @ 200 ma.; 2.5v @ 2A;	1.00
5vr @ 24 : 6 2vr @ 04 : 6 2vr @ 04	6.50
400 0 400 C 300 G 3A, 0.3V G 3A	6.50
5v @ 3A; 6.3v @ 9A; 6.3v @ 9A 400-0-400v @ 200 ma.; 5v @ 3A 350-0-350v @ 150 ma.; 5v @ 3A; 6.3v @	4.95
350-0-350v @ 150 ma.; 5v @ 3A; 6.3v @	
6A; 78v @ 1A	4.95
385-0-385-550v @ 200 ma.; 2½v @ 2A; 5v	
@ 3A; 3x6.3v @ 6A—PRI. 110/220	7.95
350-0-350v @ 150 ma.; 5v @ 3A; 6.3v @	
	4.99
350-0-350v @ 35 ma	1.45
340-0-340v @ 300 mg : 1540v @ 5 mg	5.95
7.3A; 5.3V; @ 3A; 35 ma. 350-0-350V @ 35 ma. 340-0-340V @ 300 ma.; 1540V @ 5 ma. 335-0-335V @ 60 ma.; 5V @ 3A; 6.3V @ 2A; 0-13-17-21-23V @ 70 ma.—PRI. 110/220 325-0-325V @ 120 ma.; 10V @ 5A; 5V @ 7A 300-0-300V @ 65 ma.; 2x5V @ 2A; 6.3V @ 21/4-6.3V; @ 1.4V @ 5A; 5V @ 7A	0.70
0 12 17 21 22 0 70 mg DDI 110/220	4.95
205 0 205 - @ 100 10 @ 54 - 5 @ 74	3.49
325-0-325V @ 120 ma.; 10V @ 5A; 5V @ 7A	3.49
300-0-300V @ 65 ma.; 2x5V @ 2A; 6.5V @	2 40
	3.49
250-0-250v @ 100 ma.; 2x6.3v @ 4A; 6.3v @ 5A; 6.3v @ 1A	
@ 5A; 6.3v @ 1A 1500-150 @ 80 ma.; 150 @ 40 ma.; 6.3v @ 3.5A; 6.3v @ 1A 150v @ 55A; 150v @ 2.13A; 5v @ 5A 1200-120v @ 50 ma. 80-0-80v @ 225 ma.; 5v @ 2A; 5v @ 4A 24v @ 6A	4.95
150-0-150 @ 80 ma.; 150 @ 40 ma.; 6.3v @	
3.5A; 6.3v @ 1A	1.98
150v @ 55A; 150v @ 2.13A; 5v @ 5A	5.95
120-0-120v @ 50 ma	.98
80-0-80v @ 225 ma.; 5v @ 2A; 5v @ 4A.	3.95
24v @ 6A	3.50
3x18v @ 2A 13.5v CT @ 3.25A 3x10.3v @ 7A; CT	3.95
13.5v CT @ 3.254	2.95
3v10 3v @ 7A : CT	9.95
12 6v CT @ 10A : 11 v CT @ 6.5A	7.95
3x10.3v @ 7A; CT 12.6v CT @ 10A; 11v CT @ 6.5A 3x6.3v @ 1A; 2x6.3v @ 2A; 10v CT @	1.75
3X0.3V @ IA; 2X0.3V @ 2A; 10V CI @	4.05
10A; 12.6v CT @ 1A	4.95
0.5V @ 12A; 0.5V @ 2A; 115V @ 1A	3.95
0.3v @ 10A; 6.3v @ 1A	3.50
6.3v @ 1A; 2½v @ 2A	3.45
5v @ 20A; Dual 110v PRI	3.49
6.3v @ 21½A; 6.3v @ 2A; 2½v @ 2A	5.95
5v—190A \$1 7. 50 6.3v @ 1A	.98
5v—115A 14.95 8v CT 1A	.98
2.5v @ 20A 3.49 .6v @ 15ARMS	2.98
6.3 v @ 12A; 1.5 v @ 2A; 115 v @ 1A 6.3 v @ 1A; 2½ v @ 2A 5 v @ 20A; Dual 110 v PRI 6.3 v @ 21½ x; 6.3 v @ 2A; 2½ v @ 2A 5 v—190 A \$17.50 6.3 v @ 1A 5 v—115 A 14.95 8 v CT 1A 2.5 v @ 20A 3.49 6 v @ 15 A RMS 6.3 v CT @ 3A; 5 v CT @ 4A	4.25
6, 5 - 6	
	-


All Tubes guar-anteed, except for open filaments, shorts and broken glass, for which we check before ship-ment. Please specify how to ship, ie: Parcel Post, Railway Ex-press, etc.

All Prices Subject To Change Without Notice

All merchandise guaranteed. Mail orders promptly filled, All prices F.O.B. New York City. Send money order or check. Shipping charges sent C.O.D. Minimum order \$5.00. 20% Deposit required with all orders



For Large Theatre-Size Projection Television



WIDTH-101/ INCHES HEIGHT-111/2 INCHES

FEATURES

Theatre Size Projection Television up to 10 ft. diagonal. Housed in attractive Brown baked ename! case with the low and high voltage built on one chassis. Safely rated at 20 to 40 K.V. at 100 microamperes and uses 3-183, 2-6Y6 and I-5U4. A Frequency Control Padder increases maximum output and removes any R.F. which might appear in picture. Unconditionally Guaranteed.

Complete with tubes, cover and 4 ft. heavy coaxial cable lead.

DEALERS NET

SEE YOUR LOCAL NATIONAL PARTS DISTRIBUTOR



540 BUSHWICK AVE. BROOKLYN 6, N. Y.

WANTED-Western Electric Carrier Telephone and Telegraph Equipment and Components. Filters, repeating coils, transformers, equalizers. Types CF1, CF2, H, C, and other carrier equipment. Telephone and telegraph repeaters.

Box 450, Radio & Television News, 185 N. Wabash, Chicago, Illinois

-L. I. SPECIALS—

BC732 Control Head	50.89
274N R/Angle Drive	.75
274N 2-Transmitter Rack	.89
Mounting for above	.85
6-Contact Plug for Loran	1.25
BC375 Cable w/PL61 Plugs	1.95
274N Tuning Cable 45"	.65
MN26 Tuning Cable 100"	1.95
MC203 "T" Coupling	3.90
MN26 R/Angle Drive	2.35
Mounting for ARN7	1.50
BC348 Plug	.59
DM21M Dynamotor, 12-V. input	1.95
I-82A Indicator (exp. pkd.)	6.50
Set of 4 plugs for ARN7	4.65
10 w 470 ohm "Koolohm" per c	2.95
Fautament with FOR Blocking M. V.	- 1

LONG ISLAND RADIO CO. 164-21 Northern Blvd., Flushing, N. Y.

the back of the changer base. Other makes of pickups will probably require slightly different mounting and operating procedures. When selecting the pickup location, be sure that it does not interfere with dropping of records by the changer mechanism when the machine is used in that manner

The conversion is now complete. A single-pole, double-throw switch may be installed, if desired, to switch either pickup to the amplifier input. To change the mechanism from 78 to 33½ r.p.m., remove the turntable, loosen the setscrew in the motor pulley, and remove it from the shaft. Then replace the turntable. Play the Microgroove records with the changer selector switch in "Manual" position.

-30-

Sell Your Service

(Continued from page 49)

tering the shop has much to do with his acceptance or rejection of your service in the future. For this reason, the time spent on designing or arranging shop fixtures and displays should not be considered as lost. Displays, radio sets, and accessories should be arranged so that they present an effective sales argument the moment the customer walks in the shop. This form of silent selling, which depends mainly on "eye appeal" as the means of telling its story, should never be neglected. This especially applies to window displays, which play a vital part in attracting new customers and drawing them into the shop.


In arranging window displays, put yourself in the place of a passerby. There are a dozen stores on your street-if you had no personal or special interest in any of them, what would cause you to stop? What type of window decoration or display would attract your attention or appeal to your curiosity?

Keep all displays simple and to the point; avoid overdressing or filling the windows too full of merchandise. Over-crowding creates confusion and often detracts instead of attracting. It is a good idea to change the window occasionally, decorating and using appropriate motifs on holidays, seasons, and other special occasions.

Fluorescent lighting, especially in the shop and on the sales floor, helps give the shop a clean, light appearance, and relieves eye-strain not only for your customers, but for you and your servicemen. At the same time, the reduction in electric bills will pay for the fluorescent fixtures within a comparatively short time.

Personal appearance may be improved by wearing an inexpensive service tunic or uniform whenever at the service bench. These items give a more professional appearance to the shop and may be obtained quite reasonably from at least one service organization.

CORONET 5 Tube Superheterodyne Receiver Kit



This kit combines an excellent educational program with many hours of building and listening pleasure; particular stress being placed upon ease of construction, Easy step by step instructions are furnished, along with pictorial diagrams and voltage and resistance charts for efficient maintenance and further experimentation. Many circuit features employed by big name manufacturers are employed to make this set, when completed, comparable to any 5 Tube AC-DC Radio now on the market.

IRVING JOSEPH

WHERE PRICE IS AN OBJECT AND QUALITY IS UNDERSTOOD - EVERY ITEM WE SHIP IS BACKED UP BY AN UNCON-DITIONAL GUARANTEE



Complete with plastic cabinet and carrying handle.

- 117V, AC-DC operated. Power supply rated at 30W.
- Tube Lineup—125A7, 125K7, 125Q7, 35Z5, 50L6.
- Tuning range—540-1700 KC. Designed for fullest selectivity along entire band.
- Built-in loop antenna.
- All parts engineered to fit; no additional cutting or drilling
- Nothing else to buy except solder. Kit packed complete including tubes.

PRICE \$

Dealers, educational institutions, write for quantity discounts.

261

FILTER CONDENSERS

Supplies limited. There's no more where these came from. Each condenser fully guaranteed.

50 Mfd, 25V. Mfg. by C-D. 36" Dia. x 1 1/2"...... 10 for \$1.45 4 Mfd, 450V. Mfg. by C-D. 1/2" Dia. x 1 1/2"...... 10 for \$2.10 8-8, 450V-8, 350V-50, 50V. Mfg. by C-D. 1 1/4" Dia. x 3 1/2"

NOVEMBER CONDENSER SPECIAL

40-20, 150V. Wax impreg. paper filter. Mfg. by Industrial. 1" Dia. x 3". Guaranteed perfect. 29c each. 10 for \$2.60. 100 for \$23.50

WAFER SWITCH

4 Gang. 1 Pole each gang, 12 position. Wafers easily removed for many additional switching requirements. Measures 3 ¼ ° overall length x 1 ½ ° overall diameter. ¼ ° Dia. Shaft ½ °.

10 for \$5.80

WAFER SWITCH Single wafer. 3 Pole 2 Pos. Very versatile. Can be used as SPST, SPDT, DPST, DPDT, 3P2T. 1 %" overall length x 1 %" overall dia. ¼" Dia. Shaft x ½".

10 for \$2,10

Special Purchases!!

SOCKETS

7 Prong Miniature. Wafer type. % mtg. center. 10 for 65c100 for \$5.25
7 Prong Miniature. Molded bakelite. With locking ring. 10 for 80c100 for \$6.75
4 Prong. Black molded Bakelite. With locking ring. 10 for 60c
5 Prong. Saddle Mount. $1\frac{1}{2}$ " mtg. center. Brown bakelite. 10 for 60c100 for \$5.25
6 Prong Black Molded Bakelite with locking ring. 10 for 60c
8 Prong Loctal. Saddle mount. 15/16" mtg. center. 10 for 60c
Octal Socket. Amphenol. 15/6" mounting center. 10 for 60c 100 for \$4.00 1000 for \$32.50

PAPER CONDENSER ASSORTMENT

100 assorted paper tubular and molded paper by-pass condensers. Wide ossortment of standard capacities at 150V, 200V, 400V and 600V. Every condenser guaranteed. Kit of 100......\$3.85

RESISTOR ASSORTMENT

100 insulated carbon and wire wound resistors. Standard color coded. Wide assortment of useful sizes, $\frac{1}{3}$, $\frac{1}{2}$, 1, 2, 5, 10, and 20 W. 100 Assorted......\$1.9.5

COAXIAL CABLE

RG8/U-52 Ohm. Amphenol.

\$2.85 per 100'

\$25.00 per 1000'.

RELAYS

110V AC	SPST\$	1.00
110V AC	DPDT	1.50

SLIDE SWITCH

Choice of SPDT or DPDT.....8 for \$1.00

GENERAL PURPOSE HOOK-UP WIRE

*** 10.0°	Per C	Per M
*No. 12 Stranded	\$1.15	\$9.00
*No. 16 Stronded.	4	7.50
*No. 19 Ch-1 1 C-11 C.	.93	
*No. 18 Choice of Solid or Stranded	.75	6.50
"No. 20 Choice of Solid or Stranded.	4.8	5.50
tNo. 22 Choice of Califfrance Land	.05	
No. 22 Choice of Solid or Stranded	.55	3.75
†No. 24 Solid	4.5	3.50
*Available with spun-glass or cotton insulation.	.73	3.50

Available with spunglass or plastic insulation.

Please state first and second choice of colors or colored tracer.

BELOW MANUFACTURERS COST

No. 261. Leatherette covered. 12x111/2x 71/2". Cutout as shown. Plastic handle. With grill and dial alass No. 286. Leatherette covered. 91/2 x121/2x

5". Leather handle. White brown trim. Cutout as shown.

No. 285. Same as above. Brown and Tan.....

No. 273. Plastic. Choice of black or ivory



with contrasting trim as shown. Cutout as shown. 101/2x6x63/4" overall dimensions.


Jobbers, manufacturers, quantity buyers of any standard receiver components, inquiries invited. Prompt quotations upon request.

IRVING JOSEPH 215 S. Halsted St.,

Chicago 6, 111.

TERMS: All items subject to prior sale. Prices subject to change without notice. A 25% deposit required on all C.O.D. orders. All shipments made F.O.B. Chicago, Illinois.

All Mail Orders Shipped Promptly! SAVE ON THESE MONEY-SAVING VALUES!



The HF 10 amplifier is a general purpose unit of small size (6"x 9"x7") designed for high quality The HF 10 amplifier is a general purpose unit of small size (6"x 9"x7") designed for high quality reproduction of sound, music and speech from records, radio and microphone. It is engineered and built to meet the high quality standards required of an amplifier when used in conjunction with the new high fidelity pickups, FM-AM tuners and wide range speaker systems.



METAL CAN AEROVOX REPLACEMENT FILTER CONDENSERS

Replaces 8x8 at 600 working volts. DC test volt 800.

Each \$1.29 _{10 for} \$11.75



RECORD PLAYER CASE KITS Kit consists of 6 cabinets similar

to above for changers, etc. for phono players, °...... \$3.00

ALL NEW, FULLY GUARANTEED STANDARD BRAND TUBES

832A	\$1.98
826	
827A	
9001	
9003	
2D21 Thyratron	.75
2X2	.03

HF 10 TRUSOUND AMPLIFIER

FEATURES

- 10 watts undistorted power output 1° watts peak. Inputs: High Gain for variable reluctance pickups: for high im-pedance mikes. Low Gain for FM-AM tuners and high output inputs: High Gain L.

 pedance mikes. Low Gain for FM-A. Description of the pedance mikes. Low Gain for FM-A. Description of the pedance mikes. Low Gain for FM-A. Description of the pedance mikes. Selector switch for rapid chanceover. Hum level 70 db below 12 watts

 Tone combensation. Separate continuously variable base and treble controls.

 Treble—from plus 10 db to minus 15 db at 10.000 cps.

 Bass—from plus 10 db to minus 15 db at 50 cps.

 Note—flat characteristics obtained with controls centered.

 Output impedance 2, 4, 8, 16 and 500 ohms.

 Straight AC for 110-120B 50-60 cycles fused.

 Tubes—681.7, 68C7, 2—6V6, 5Y3.


 Chassis and shield sliver gray hammerloid finish.

 Hermetically sealed components used throughout.

Complete with

Tubes and Cover.....

MICRO GROOVE PHONO PLAYER



At last a new Tiji sound Micro Groove record player. Prov-

en in hundreds of broadcasung stations throughout the U en in hundreds of broadcasum; stations throughout the U.S. The Radio Shack offers this remarkable advancement in high fidelity musical reproduction of the new LP Micro Groove Records. The Trusound Micro Groove Record Player uses the new SHURE Featherweight arm and cartridge; overall wt. 8 grams. Prolongs life of the fine micro groove recordings. The 33½ RPM constant speed motor is smooth and quiet in operation assuring no WOWS or rumbles to interfere with your listening pleasure.

List Price \$24.95. Your Cost.....

7-Tube Superhet. AC-DC Radio-**Phono Combination Chassis**

Complete with 7A8, 7B7, 2—7C6, 2—35L6, 35Z5 Tubes. 6-inch PM 6-inch PM Speaker. Completely wired.

\$16.50 Limited Quantity



Write for our new FREE 1949 Catalog

TERMS: Minimum order \$3.00, 25% deposit. Bal. C.O.D., F.O.B. Chicago

Mort's Radio Shack 630 W. RANDOLPH STREET CHICAGO 6, ILL.

LEARN CODE FASTER with Ingenious Code Tutor

The Precision Transmitting Machine

Ine Precision Iransmiring Machine
Now! Learn by ear automatically, Listen to code
characters sounded precisely at any speed you
desire—on the clear Tone-Buzzer of the CODE
TUTOR mechanical transmitter. Then, repeat
back and duplicate each character's sound on
Practice Key. In no time, develop transmitting
perfection that will amaze you.

EXCELLENT FOR CLASS WORK

Get your CODE TUTOR today from your dealer or factory direct. SPECIAL low introductory price—only \$7.95, complete. Two sets, for communication practice, only \$14.95, postpaid. Also Free details on many interesting uses for CODE TUTOR. Write NOW!

INTERNATIONAL ELECTRIC CO. 1836 W. North Ave., Chicago 22, III.



"RADIO SERVICE STANDARD RATE BOOK" ONLY \$1.00

At Parts Jobbers Everywhere Write for Circular RN

OELRICH PUBLICATIONS Cnicago 41, III. 4135 N. Lawler Avenue

The effect of a neat, modern, professional-looking service bench on customer-confidence cannot be over-emphasized. A neat, logical arrangement of test equipment also aids considerably in increasing servicing efficiency and ease of operation.

Dependability is an acquired art. If a set is promised at a specific time, be sure it is ready. If unforeseen difficulties arise and the job cannot be completed on schedule, lend the customer an "extra" set until his is ready. Many times this will result in an extra sale, in addition to creating added good-will.

The customer will also remember those "little things" such as plugging the set in for a minute or two to recheck (and to allow him to listen to its improved operation), wiping fingerprints (imaginary or otherwise) from the cabinet, tightening the dial and drive cable, straightening the pointer, etc. He will be duly impressed by the fact that you took a "personal" interest in his set, whether he shows it or not. If he asks what was wrong with the set, answer his questions as simply and as straightforwardly as possible. In most cases he is idly curious -he won't understand your explanations but he appreciates them anyway. If your answers sound evasive or too technical, the customer immediately gets the impression that you're trying to "cover up" unnecessary repairs or charges. The use of itemized repair bills or invoices helps in establishing customer confidence. Don't forget stickers, calling cards, service guarantees, etc. as extra aids in promoting a feeling of position, efficiency, and business ethics.

While conversing with the new customer, study his face or features and associate them with his name. Remembering names and faces is another habit which can be acquired and developed. It is surprising how much it can be developed in a comparatively short time. If the customer makes personal mention of himself, his family, car, etc., jot these down on his repair card (after he leaves). On his next visit it is an easy matter to "look in the files" and casually ask questions about his car, that new baby, etc. Such trivial things are important to him, and they go a long way toward molding new friendships and increasing business contacts.

On outside calls, be sure to leave your business card. Ask the housewife to refer you to her friends whenever they need a serviceman. In many cases she knows of at least several friends who need some immediate radio service, or who perhaps are in the market for a new set. Don't forget to ask about other sets in the house when you make a delivery—these often add considerably to shop income. If you do appliance servicing, mention this fact -every home has one or more appliances which are not in order.

Keep your advertising up-to-date. Here are a few of the ways advertising can be effectively employed: (1)

run ads regularly in your local newspapers, (2) run short spots on the local station (if possible), (3) send postcard ads regularly to established and new customers, (4) supply book matches, blotters, pencils, key chains, etc. to cafes, business houses, and other establishments, (5) use the telephone to solicit new and repeat business, (6) employ a mailing list and keep it up-to-date, (7) follow social events in the papers and offer to rent sets, phonographs, or sound equipment for dances, weddings, and special occasions, (8) send envelope stuffers and special announcements with your statements, (9) put up eye-catching signs at strategic spots along the highways where allowed, and (10) adopt a short, "catchy" service motto; use it on your bills, stationery, business cards, service truck, telephone ads, etc.


Extra advertising for your shop can be accumulated by visiting and speaking before the local Rotary Club, Lions Club, Chamber of Commerce meetings, etc. Join civic associations and projects and take an active part in their affairs. At first, the points just mentioned may appear to take up too much of your time. By careful planning and arranging, however, you will be able to accomplish a good deal more than you think. A serviceman who keeps up with the affairs and accomplishments of the community is in a better position to share in its dividends. Concentrate on really selling your service, and your list of satisfied customers will take care of itself.

CRYSTAL DIODE CLIP

 $T_{
m electrically}^{
m HE\ IN21B}$ crystal diode is similar electrically to the versatile IN34, and its very low price in the surplus market makes it especially interesting to the ham or experimeter. Its big drawback has been in mounting, however, since it is not equipped with pigtails like the 1N34.

The mounting shown in the photograph is simple and sound, both me-chanically and electrically. It may be made in a very few minutes from an inexpensive fuse holder. The clip on one end of the holder is turned ninety degrees, and half of it is broken off by bending back and forth with long-nosed pliers. A blow with a centerpunch forms a depression into which the small end of the crystal unit seats. The modified elip is then bent toward the other end of the holder until it holds a slight tension on the scated crystal, as shown in the photograph. The crystal diode can be removed and replaced in the clip as easily as a fuse . C. W.

Method for mounting a 1N21B crystal diode.



November, 1948

NEW Television Kits, and Equipment

Important Advances in TV Reception and Servicing! Transvision makes television more enjoyable, more profitable!



MODEL 10BL TV/FM KIT

NEW FIELD STRENGTH METER

RANSVISION manufactures the most extensive line of high quality Television TRANSVISION manufactures the most excensive into or high state and listed here are only a representative few of Transvision's leading values. See your distributor.

MODEL 10BL, TV/FM Kit, gives 115 sq. in picture; complete FM Radio; receives all channels; streamlined cabinet. NET \$26-00 Roto-Table for Model 10BL, gives full 180° visibility. NET \$26-00 MODEL 7CL, TV Kit. gives 60 sq. in. picture; consolette cabinet with Roto-Table; streamlined design Receives all 12 channels; continuous tuning. NET \$199.00 MODEL 7BL, same as 7CL except that it is a table model. NET \$189.00 All prices include cabinets, tubes, all-channel double folded di-pole antenna, and 60 ft. of lead-in wire.

NEW . . . TRANSVISION FIELD STRENGTH METER . . .

Improves Installations! Saves ½ the Work! Has numerous features and advantages, including—(1) Measures actual picture signal strength... (2) Permits actual picture signal measurements without the use of a complete television set... (3) Antenna orientation can be done exactly. (4) Measures losses or gain of various antenna and lead-in combinations... (5) Useful for checking receiver reradiation (local ascillator). (6) 13 CHANNEL SELECTOR... (7) Amplitudes of interfering signals can be checked... (8) Weights only 5 lbs... (9) Individually calibrated... (10) Housed in attractive metal carrying case... (11) Initial cost of this unit is covered after only 3 or 4 installations... (12) Operates from 120 volts—60 cycles... \$99.50



NEW ALL-CHANNEL BOOSTER



NEW REMOTE CONTROL UNIT KIT

TRANSVISION ALL-CHANNEL TELEVISION BOOSTER .

To achieve television reception in weak signal areas, or areas which are out of range of certain broadcast stations. Transvision engineers have designed this new booster. It increases signal strength on all 13 television channels. Tunes all 13 television channels continuously. Can be used with any type of television receiver. Unusually high gain in upper television channels.

LIST \$39.95

TRANSVISION REMOTE CONTROL UNIT KIT. Will operate any TV receiver from a distance. Turns set on, tunes in stations, controls contrast and brightness, turns set off. Ideal for installations where the television receiver is inaccessible. Tuner unit is a high gain, all-channel unit with about 50 micro-voit sensitivity. Easy to assemble in about an hour. Model TRGU, with 25 feet of cable. LIST \$49.00 Without cabinet. \$47.00

NEW 8-PAGE CATALOG showing complete Transvision line now available at your distributor, or write to:—

TRANSVISION, INC. Dept. R.N. NEW ROCHELLE, N. Y

In Calif.: Transvision of California 8572 Santa Monica Blvd., Hollywood 46 All prices 5% higher west of Mississippi; all prices fair traded. All Prices Subject to Change Without Notice.

GET INTO THE TELEVISION BUSINESS


Radiomen . . . you can

IN A BIG WAY WITH THE

TRANSVISION DEALER PLAN

Write for details now!

ON TELEVISION!!



FM and TELEVISION SWEEP SIGNAL GENERATOR \$34.95

A must for pragressive service shops—a buy at this sensationally low price! Accurate!—Aligns FM and televisian receivers. Frequency range 2-227 MC. Output modulated ar unmodulated. High frequency insulation throughout, built-in power line filter and special Midline capacity tuning condenser. Easy to operate—use it to adjust to new TV channels. AC only. Exceptional opportunity to purchase instrument of this kind direct from manufacturer at a tremendous saving!

WIRE RECORDER and Record Player \$109.00



FOR PLEASURE OR PROFIT!

Simply press a button and begin recording—anything you can hear, it will record and play back! You can make a permanent record, or with the money-saving "eraser" device use the same wire again and again. ALSO: has a TURNTABLE that plays standard 10 and 12" discs! It's a 3-in-1 machine—and simplicity itself to operate! Microphone has table stand attachment—lets you record programs without use of microphone—gets improved quality. Operates on AC. Beautiful luggage-type carrying case. Size: 9½″x17¼″x14¼″.

All items Backed by ECA with RMA Guarantee

ELECTRONIC CORP. OF AMERICA
CityState
Address
Name
Wire Recorder \$109.00
FM Sig. Generator \$34.95
Send me FREE ECA Bargain Bulletin.
Enclosed find check (or money order)in full20% deposit, bal. COD for the fallowing:

353 W. 48th St., New York 19, N. Y.

NOW! CASH IN What? Where? and Why?

Three questions that provide the easy answer to many of the time-consuming problems faced by servicemen.

By NICHOLAS B. COOK

OST successful radio technicians have a formula which, when applied to the servicing of radios and allied equipment, enables them to come up with the right answer in the shortest possible time.

One of the most direct approaches to the problem of servicing can be summarized in three words: What? Where? Why? Since the author uses this method, I may be pardoned for describing it in the personal terms of first-hand knowledge.

What is the trouble? Dead? Noisy? Weak? Cuts out? Sounds bad? The customer gives me this information and more if I ask questions carefully. The complaint is written down immediately on the repair tag.

Sometimes a receiver is left at the shop during my absence. My first approach then is still to find out what is wrong. I do this, not by looking underneath the chassis or testing the tubes but by trying out the radio. By far the best way is to use the "Versatile Test Gadget" described in RADIO News, November, 1944. This is simply a series lamp of 100 watts or so but it gives a lot of information, and safely.

Where?

Where is the trouble? Speaker? Audio section? The r.f.-i.f. section? Power supply?

Looking at the underside of the chassis can waste a lot of time. If the receiver is dead, a competent man can tell where without turning the chassis upside down. Often he can do this without instruments. Given the opportunity I usually do it not in ten minutes but in ten seconds.

Noise can be located almost as quickly, by pulling tubes or grounding grids.

Weak reception is certainly not the fault of the audio section if a finger on audio grid causes a vigorous hum.

Cut-outs are somtimes easy to find, sometimes very difficult. Good clues can be obtained from the aural character of the interruption. A loud snarp click usually involves "B" voltage, a quiet stopping may be a coupling condenser, a slow fade is probably of thermal origin.

There are fancy signal tracers that can put a detective in each section of the receiver. They eventually tell you where while you have been busy with more profitable work. In my opinion the best instrument is a simple, sensitive, untuned tracer that can follow the signal without touching any terminals. When the signal stops, you find out where. As far as this job is concerned, the soldering iron is still cold but time's a-wastin'.

Hum can be localized as easily as any other noise.

Distortion may require another gesture toward instrumentation, but tube substitution is a simple and rapid preliminary.

Why?

Here is where the high-class man really demonstrates his superiority. Here he employs the cumulative power of knowledge, experience, skill, and native talent.

He knows what the trouble is, he knows where it is, by purely elementary observation, requiring at most a few minutes (intermittents excluded). Now he focuses his analytical powers not on the whole chassis but on one functional section.

Audio trouble is usually easy to find, if you are looking in the audio section. More than once I have acted as consultant on "weak reception" only to discover immediately that the speaker cone was jammed.

Distortion ordinarily is confined to detector and audio sections. Analysis in audio is a simple matter of using ears, meters, and possibly an oscilloscope.

Hum can be immediately analyzed in character and frequency by the use of the scope. When the hum is identified, it is ready for the kill. On one job I encountered a hum that I could not nail down as 60 or 120 cycles. It was a random frequency in between. Given this clue, I had no trouble finding self-oscillation in a voltage regulator tube.

Intermittents are not duck soup for anybody. Touching, tapping, pounding, pulling, twisting, turning, are all involved in the mechanical techniques of locating cut-outs. Plastic pliers and polystyrene probes are excellent helps. When all these fail, we become hunters, possessed of great cunning and infinite patience, for the patience of the hunter is a greater patience than that of the hunted.

Oscillators may be the cause of baffling troubles, but to the man who knows his fundamentals the oscillator is just another circuit.

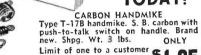
The high-class man knows all the basic circuits. He fully appreciates the value of circuit diagrams and





SEND FOR

TODAY!



MODULATION TRANSFORMERS MODULATION TRANSFORMERS
RCA 1 KW Modulation Transformer.
Primary will match tubes up to 10,000
ohms plate to plate. Secondary No. 1,
450 MA. Secondary No. 2, 80 MA
for beam, tube screen grids.

\$14.95 ONLY....



Shog, Wt. 55 lbs

Brand New!

SPECIAL! Save as much as 50% on some of our many smash values in used, Reconditioned, "Good-As-New" Test Instruments and Communication Equipment. Write for complete list of these amazing bargains.

CONVENIENT TIME PAYMENT PLAN

All prices F.O.B. St. Louis



Walter Ashe Announces

BIGGER-THAN-EVER

TRADE-II

ON YOUR USED

TEST & COMMUNICATION EQUIPMENT

LLOWA

URPRISE

SURPLUS RG 8/U COAX CABLE

Brand New, Nationally known maker.

06c per ft.

\$500 per 100

Getting far more for your used Test and Communication equipment means paying much less for the new! Cash in now on the

bigger-than-ever allowances offered by Walter Ashe on your used equipment. Wire, write, phone or use the handy coupon below.

\$4500

per 1000

LOOK!

Not Surplus!

Real GALLON Transformers

TYPE E-5707

3000 Volts D. C. out of filter at 650 MA. (ICAS). Pri: 115/230 VAC 60 Cy. Shpg. Wt. 47 lbs.

ONLY \$4800

TYPE E-5706 TYPE E-5706
2500 Volts D. C. out of filter at 500 MA.
(ICAS). Pri: 115/230 VAC 60 Cy.

Shpg. Wt. 33 lbs. ONLY \$3300

TYPE E-5105 2000-1750-1500 Volts D.C. out of filter @ 500 MA. (ICAS) Pri: 115/230 VAC 60 Cy. Shpg. Wt. 30 lbs.

ONLY \$3600

THE HOUSE OF "SURPRISE" TRADE-INS



FILTER CHOKES

4 Hy. x 300 Ma., 40 ohms Res #6317. Shpg. Wt. 13 lbs. \$4.95

8 Hy. x 500 Ma., 55 ohms Res #8056. Shpg. Wt. 18 lbs.

ONLY \$11.85



No. 8783-2-6 Hy. x 500 MA Swinging Choke, Shpg. Wt. 281bs.

\$11.85 ONLY



BOMBSHELL SPECIAL!



Reversible Motor

Originally used for heat con-trol on Douglas Bombers. Ideally suited for rotation of

lightweight Amateur, FM or TV beams. Geared down to ½ to 2 RPM with max. torque rating of 50 inch pounds. Size 2%,"23%, "x9". Simple instructions included. Shpg. Wt. 6 lbs.

LIMIT OF ONE TO A CUSTOMER.

ONLY \$7.45



FILTER CONDENSERS

3 MFD. x 330 VAC. Good 1000 VDC 74c 2 MFD. x 440 VAC. Good 1500 VDC 74c

Good 1500 VDC 74c

3 MFD. x 400 VAC.
Good 1250 VDC....98c

6 MFD. x 440 VAC.
Good 1500 VDC...\$1.25

8 MFD. x 440 VAC.
Good 1500 VAC...\$1.47

2 MFD. x 660 VAC..
Good 2000 VAC...\$1.47

2 MFD. x 2500 VDC. Oil
filled. Well known mfg.
Single Lots \$3.43 each.
Two or more \$3.25 each.

Shpg. Wt. 3 lbs., all types.

Use the Coupon to Prove That YOUR TRADE-IN'S WORTH MORE AT THE WALTER ASHE STORE WALTER ASHE RADIO CO.

O. H. Kettler, Mgr. Test Equipt. Div. 1125 Pine St., St. Louis 1, Missouri

Gentlemen:

Rush bigger-than-ever "surprise" trade-in allowance on my

(describe used equipment)

119

(show make, model of new equipment desired)

□ Send bargain list of reconditioned, good-as-new (check one or both)
□ Test Instruments, □Communication Equipment.
□ Rush my FREE copy of new 1949 Catalog.

NAME

ADDRESS

ZONE STATE.

1125 PINE ST. • ST. LOUIS 1, MO. November, 1948



* POLICALARM

F. M. RADIO RECEIVER

\$3995

Excise tax included. F.O.B. Indianapolis \$10 cash, rest C.O.D. Slightly higher west of Rockies.



TUNES 152-162 MEGACYCLES

6-tube superheterodyne, ready to operate. Veneer cabinet 9½ x 6½ x 5½ deep, wt. 6 lbs. Schematic inside back cover, warranty outside. 2 stages high gain 10.7 megacycle I. F.'s. Guaranteed reception from local F.M. transmitters with attached antenna --police, cabs, others. Ready to plug in and use. 115 volts, A.C.-D.C. Power consumed 28 watts. SOME CHOICE DEALERSHIPS OPEN . . . WRITE

RADIO APPARATUS CO. 729 N. BANCROFT ST. INDIANAPOLIS 1, IND

Technician and Radio Service Courses FM and TELEVISION

American Radio Institute 101 West 63rd St., New York 23, N. Y.
Approved Under GI Bill of Rights
Licensed by New York State

SPECIAL \$4.95 per dozen TUBES-NAT. BRANDS ESEGE SALES CO., LTD.

1306 Bond St. Los Angeles, California CASH WITH ORDER

service notes. In looking at a diagram he can instantly divide it into functional sections.

If a circuit does not work he knows what tests to make. For he has learned by experience that the laws of nature are invariable. If conditions are right the circuit must work. If it does not, there is a hidden imperfection still to be ferreted out by reason, perspicacity, and common sense.

After the main trouble has been cleared, then is the time to look things over, to make a routine test of tubes, to clean condenser plates and other parts, to realign, etc. Other troubles may appear in the course of the tryout performance. It is often wise to anticipate troubles by replacing doubtful parts.

But the best rule is, first things first! What is the trouble? Where is it? Why?

IMPROVE TV RECEPTION


HEN using 300 ohm line as the feeder for a television antenna system, the length of the feeder is quite critical. To get the best signal input to the receiver the feeder should connect to the antenna coil at a voltage node. A very simple way to accomplish this is to use a piece of tinfoil about 3 inches square. Wrap the foil around the feeder so as to form a shorted loop. Now slide this band away from the antenna post of the television set until the picture strength is at a minimum. Then move the band back towards the set again and one point will be found where the picture becomes brightest.

The tinfoil can be left in this position permanently and, if wrapped with Scotch tape, it won't slide around. When adjusting the feeder length in this manner we automatically compensate for the piece of feeder line connecting the antenna binding posts and the antenna coil. If this adjustment is made on the weakest station you should notice considerable improvement in the picture, while the other channels will not be noticeably affected. M.K.

WHEN POINTER STICKS

WHEN the sliding pointer sticks or works hard on the middle section of the dial look for a "bulged" or raised portion of the dial. This may be checked by pressing downward on the dial with

Slight loosening of the bolts holding the dial assembly may cure this trou-



RADIO & TELEVISION NEWS

International Short-Wave

(Continued from page 65)

By the end of that month, SEAC had closed down and so did the BMA, and Singapore returned to civil government.

"The Voice of Britain" found itself a small island of British Foreign Office staff among vast numbers of Colonial Office officials which position has continued. From July 1946, the staff rapidly increased as new members began to arrive from Britain and from Australia. The scope of programs also increased. Time on the air on August 1 was 7¼ hours. A new studio had been added to the two already in operation. The period of August-December 1946 was one of hard, but often amateurish, work on the part of the program staff. From January 1947, organization began to take a more permanent shape and many improvements were initiated. All the time more and more ambitious programs were attempted as technical equipment was improved and added to by station engineers. A big future seemed assured for the station. But in the autumn of 1947 an economic crisis shook Great Britain and, of course, had its effect even in Singapore.

Early in January 1948, the Controller of Broadcasting called a staff meeting and announced far-reaching changes. Many staff members were dismissed as superfluous and programs and hours on the air were drastically cut. It was announced that the British Broadcasting Corporation, London, would be taking over BFEBS from the Foreign Office, and that relays of BBC programs would increase. First relays were taken from BBC in July 1946, and what a thrill it was to link them up exactly with BFEBS' own announcements! Yet those relays were few in number compared to those that have been carried during 1948. Miss Ballingall comments that BFEBS engineers are artists in clever "go-over" work on the AR-88 triple-diversity receivers they use for picking up BBC for relay.

On July 1, 1946, the station started operation on 15.275 and at the beginning of August of that year transmission on 15.30 began. From April 20, 1947, to January 17, 1948, transmitters were "loaned" to Radio Malaya for its lunch-time program at 0530-0630 GMT. This had to stop, however, when BFEBS' force was cut down, since there were not now enough engineers to operate the transmitters. On August 17, 1947, a frequency of 9.69 replaced 15.275. Since the BBC also uses this frequency, BFEBS limited its use of 9.69 to 1030-1700 GMT from October 3. 1947. The gap from 0800-1030 GMT was filled in by yet another new frequency-21.72-but that was surrendered last March, and its place was taken by 15.30, beamed to 35 degrees. The main 15.30 frequency is beamed

GOODELL

announces 3 important new developments in audio electronics

THE GOODELL MAGNETIC NOISERASER

Conditions New Tape • Restores Old • Increases Dynamic Range

The Goodell Magnetic Noiseraser consists of a carefully engineered tuned magnetic circuit designed to eliminate all signals and background noise from entire reels of magnetic tape in a few seconds. Recommended for use with brand new tape before recording to minimize in-

herent random noise. A few seconds in the Noiseraser will completely remove saturation signals. Restores tape to new condition and permits indefinite useful life with mini-

mits indefinite useful life with minimum background noise.

SPECIFICATIONS: Aluminum chassis, bakelite top, 7"x 15"x3". POWER REQUIREMENTS: Operates on 110-120 volts, 60 cycles. On-off switch, pilot light and fuse ... Magnetic tuned circuit designed for optimum demagnetizing fields through the tape. Oil-filled paper capacitors and dauble glass insulated coils insure trouble-free operation.

ODEL N-7 \$57.60

MODEL N-14 for 14-inch reels, net...... \$97.50

THE GOODELL DUPLEX REPRODUCER ARM

For Use on Both Standard and LP Records

The new Goodell Duplex Reproducer Arm is designed to carry simultaneously two high quality magnetic cartridges for standard and micro-groove records. Change-over is accomplished with one rotating member—outomatic switching and tracking pressure adjustment from 15 grams for standard records to 5 grams for LP micro-grooves. May be supplied without


cartridges or with G.E. or Pickering cartridges installed. Sapphire or diamond stylii for standard records. Diamond for LP micro-grooves. Special consideration has been given in selecting optimum suspension structures, compliances and bearings to provide perfect tracking with minimum stylus and record wear, as well as maximum stability.

Write far prices and descriptive catalog sheet.

The Goodell

DYNAMIC NOISE SUPPRESSOR AMPLIFIER

Here is the perfect monitoring and audition amplifier, ideal for custom built radio-phonograph




Licensed under Hermon Hosmer Scott Pat. Pend. for use only in phonograph and phonograph distribution systems. installations, for schools, industry and homes, including every feature desired by the audio enthusiast. The Goodell six-tube version of the Dynamic Noise Suppressor effectively reduces objectionable noise while maintaining wide range response.

MODEL NSA-2 \$147.50
Without pre-amplifier \$154.50
MODEL NSA-2,
with pre-amplifier \$154.50

The Minnesota Electronics Corporation . 51. Paul 1, Minn.

USEFUL XMAS GIFTS

PLEASE TEAR OUT THIS ADV. AS REMINDER



1001 RADIO FACTS

AUDELS RADIOMANS GUIDE—914 Pages, 633 Illustrations, Photos, Wiring Diagrams, 38 Big Chapters, covering Radio Theory, Construction, Servicing, including Important Data on Developments in Television, Electronics and Frequency Modulation, Review. Questions and Answers, Calculations & Testing. Highly Endorsed—Indispensable for Ready Reference and Home Study.

\$4 COMPLETE • PAY ONLY \$1 A MONTH
Step up your rown skill with the facts and figures of
your trade. Audels Mechanics Guides contain Fractical Inside Trade Information in a handy form.
Fully illustrated and Easy to Understand. Highly
Endorsed. Check the book you want for 7 days'
Free Examination.

Send No Money. Nothing to pay postman.

MAIL ORDER

AUDEL, Publishers, 49 W. 23 St., NEW YORK 10, N. Y. Please send me postpaid for FREE EXAMINATION books marked (X) below. If I decide to keep them I agree to mail \$1 in 7 Days on each book ordered and further mail \$1 monthly on each book until I have paid price—otherwise, I will return them.

	RADIOMANS GUIDE, 914 Pages	\$4
П	ELECTRICIANS EXAMINATIONS, 250 Pages .	*i
	WIRING DIAGRAMS 210 Pages	ī
F	FLECTRIC MOTOR GILIDE 1000 Pages	â
F	FLECTRICAL DICTIONARY 9000 Torms	3
F	FLECTRICAL POWER CALCULATIONS 425 Page	2
H	ELECTRIC MOTOR GUIDE, 1000 Pages ELECTRICAL DICTIONARY, 9000 Terms ELECTRICAL POWER CALCULATIONS, 425 Pgs. HANDY BOOK OF ELECTRICITY, 1440 Pages	7
H	ELECTRONIC DEVICES, 216 Pages	7
H	FIECTDIC LIBRARY 12 vol 7000 Page \$1 50	1
H	ELECTRIC LIBRARY, 12 vol. 7000 Pgs., \$1.50 OIL BURNER GUIDE, 384 Pages	101.
\vdash	DEEDICEDATION & Air Conditioning 1200 Dag	4
⊨	REFRIGERATION & Air Conditioning, 1280 Pgs. POWER PLANT ENGINEERS Guide, 1500 Pages.	4
닏	DUMPS HEART ENGINEERS Guide, 1500 Pages.	4
\vdash	PUMPS, Hydraulics & Air Compressors, 1658 Pgs.	4
누	WELDERS GUIDE. 400 Pages. BLUE PRINT READING. 416 Pages SHEET METAL WORKERS Handy Book. 388 Pgs. SHEET METAL PATTERN LAYOUTS, 1100 Pgs.	ī
⊣	BLUE PRINT READING, 416 Pages	ž
₽	SHEET METAL WURKERS Handy Book. 388 Pgs.	ij
\vdash	SHEET WETAL PATTERN LAYOUTS, 1100 Pgs.	4
₽	AIRCRAFT WORKER, 240 Pages	1
<u>_</u>	MATHEMATICS & CALCULATIONS, 700 Pgs	2
Ц	MACHINISTS Handy Book, 1600 Pages	4
Ш	MECHANICAL Dictionary, 968 Pages	4
Ш	AUTOMOBILE GUIDE, 1700 Pages	4
	DIESEL ENGINE MANUAL, 400 Pages	2
	MARINE ENGINEERS Handy Book, 1280 Pages	4
	MECHANICAL DRAWING GUIDE, 160 Pages.	1
	DIESEL ENGINE MANUAL, 400 Pages MARINE ENGINEERS Handy Book, 1280 Pages MECHANICAL DRAWING GUIDE, 160 Pages MECHANICAL DRAWING & DESIGN, 480 Pgs.	2
	WILLWRIGHTS & Mechanics Guide, 1200 Pgs.	4
	CARPENTERS & Builders Guides (4 vols.).	6
	PLUMBERS & Steamfitters Guides (4 vols.)	6 6
П	MASONS & Builders Guides (4 vols.)	6
П	MASTER PAINTER & DECORATOR, 320 Pgs.	2
П	MASTER PAINTER & DECORATOR, 320 Pgs. GARDENERS & GROWERS GUIDES (4 vols.)	6
П	ENGINEERS and Mechanics Guides	
	Nos. 1, 2, 3, 4, 5, 6, 7 and 8 complete	12

• •	
Name	-
Address	_
Occupation	_
Employed byR	N

ENGINEERS & FIREMANS EXAMINATIONS . 1

to 340 degrees. The 11.735 frequency was replaced by 11.77 on December 28, but only lasted to February 8 of this year, when 11.730 was substituted.

The station has requested use of 11.850 to replace 11.730, but at last report permission had not yet been received. Since the 21.72 channel is essentially a long-distance antenna service, it will not likely be put into operation again until higher-powered transmitters are ready. It is expected the BBC, which officially took over *BFEBS* on August 8 of this year, will construct new transmitters (probably of 100 kw. power) in Singapore, but these will probably not go into operation for at least a year or so yet.

Just what changes in policy will be effected by BBC are not yet known. Since BBC does not verify reception reports, it is likely that in future BFEBS may adopt a similar course. I have had recent word from the station, however, that it was still verifying the same as it did before BBC took over.

Programs at present are taken from BBC's General Overseas, Far Eastern, and Eastern Services. Schedule is 0415-1130* on 6.77; 0600-1130 on 9.69; 0415-1130 on 11.73, and 0415-1130 on 15.30. News periods are scheduled 0415 (headlines); 0600; 0645; 0800; 0810 (home news); 0915; 0945 (Radio Newsreel relayed from London, Saturdays only); 1000 (Radio Newsreel, except Saturdays), and 1100, followed

(*Note: Unless otherwise indicated, all time herein is expressed in American EST; add 5 hours for GCT. "News" refers to newscasts in the English language.—K.R.B.)

by news analysis. Transmitters are listed at $7\frac{1}{2}$ kw.

Address of BFEBS is Thomson Road Studios, P. O. Box No. 434, Singapore, Malaya.

Finally, here is a brief word about Singapore which is an island 27 miles long by 14 miles wide with an area of 225 square miles. Singapore is the capital of the Straits Settlements, a Crown Colony in British Malaya. Singapore just misses being the southernmost point of Asia by a half-mile water channel. The Johore Causeway joins it with the mainland of British Malaya and affords through train service between Bangkok, Siam, and Singapore. It is at the funnel point of the Strait of Malacca, which extends between the Malay Peninsula and the island of Sumatra, the great water highway between India and China. Area of the Straits Settlement is 1356 square miles, and the 1941 population was estimated at 1.435.895.

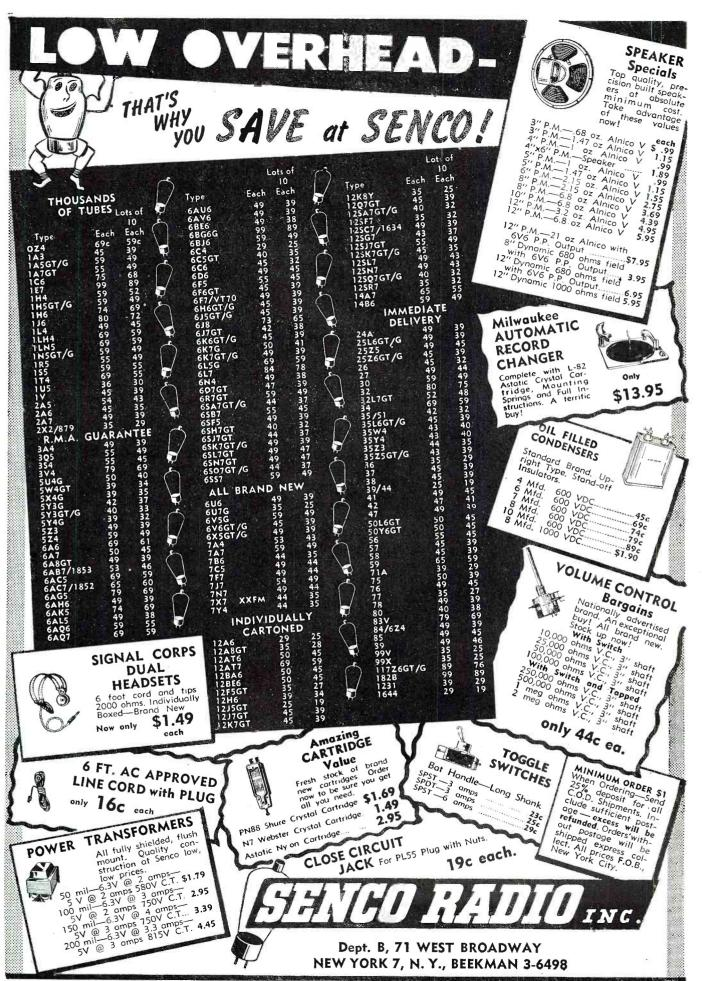
Singapore was occupied by Japanese forces in February of 1942 in the conquest of Malaya. It was restored to the British in 1945 with the surrender of Japan. Singapore has a polyglot population of more than 600,000, of which 80 per-cent is Chinese. The port was served by 30 steamship lines and annually was host to 30,000 ships. The city had magnificent banks, modern office buildings, and stately Government palaces.

Incidentally, British Malaya has long provided much of the world's tin and rubber. The Malay States are the greatest source of tin in the world. The British introduced rubber trees

One of the features of a new drive in restaurant in San Francisco is a unique "wireless jukebox." A patron can drive into the court, tune in his car radio to 750 kc.. give a nickel to the car-hop and have the song of his choice come over his car radio. The restaurant's miniature transmitting unit will not radiate more than 80 feet and because it plays music only within this limited range does not need to be licensed by the FCC. Loudspeakers broadcast the music inside the restaurant, in exactly the same manner as any conventional jukebox.



RADIO & TELEVISION NEWS



HARVEY

FM TRANSLATOR General Electric Model XFM-1



Post-war version of the old G.E. J.F.M-90 Translator which was used and enjoyed by tens of thousands of discriminating radio

Covers 88-108 mc range, dial 12 inches long, uses guillotine tuning for highest efficiency, high stability. Designed for export, has power inputs for 110 to 250 volts, 50/60 cy. Used in conjunction with good audio section or separate amplifier will provide best FM listening you ever heard. In attractive natural walnut cabinet $-\,10\,^3\!4''$ high x $15\,^3\!4''$ wide x $11\,^3\!/_8''$ deep, complete with 8 tubes. Tropic-proof construction. Quantity limited.

Special Price \$49.50 TECHMASTER TV KIT



Complete kit of parts, including pre-wired and aligned RCA front end, condensers, resistors, punched chassis, all tubes including kine, complete manual with service notes, all RCA......\$198.50

LS-3 SPEAKER



Signal Corps model, 6" PM speaker, weather resistant, in rugged crackle finish steel case. Complete with self - contained transformer to match 4000-ohm load. Voice coil im-

pedance 6-8 ohms. Ideal for many uses. Harvey Special\$4.95

All prices Net, F.O.B., N.Y.C. Subject to Change Without Notice

LO. 3-1800 Telephone: 動了D ```\`I`(©), @(@), \`| \\ 103 West 43rd St., New York 18, N. Y.

about fifty years ago from seed smuggled out of Brazil, and rubber trees now practically cover the Malay States.

As we take our leave of the British Far. Eastern Broadcasting Service, Singapore, which is no doubt destined to become one of the strongest voices in the Far East, we wish the station and its personnel the best of fortune in the years ahead!

New Zealand on Air

By the time you read this, the longawaited Overseas Service of "Radio New Zealand," Wellington, short-wave division of the New Zealand Broadcasting Service, should be on the air with regular daily transmissions. The New Zealand DX Club, Inc., has sent me the following information on this Service:

"Radio New Zealand" will start regular overseas transmissions on September 27. Mr. Jones, the Minister of Broadcasting, has announced that the Dominion will reciprocate the services given to its listeners by most countries of the world. The service will provide a link with home for New Zealanders living abroad.

"Radio New Zealand" will be on the air daily from 7 to 9 p.m. New Zealand Time (0700-0900 GMT or 0200-0400 EST). Three quarters of the program will be devoted to musical items and a quarter to spoken matter, including a short bulletin of New Zealand news. Programs will carry recitals by New Zealand artists. There will be a weekly session of information designed to reach those who might be contemplating a tourist visit to the

The new station will reach New Zealand dependencies and trust territory in the Pacific, and also Australia. Tests indicate that it will also be received in fair strength in New Guinea, the Netherlands East Indies, Malaya, India, and to a lesser degree in the Middle and Far East. Since the two transmitters are of relatively low power by international short-wave standards, being but 7.5 kw., officials say that reception in other parts of the world may be uncertain. However, when these stations tested some time ago, I received widespread reports of good reception from them. They sent a satisfactory signal to my listening post here in West Virginia.

Transmissions will be in the 31-, 25-, and 19-meter bands. I presume frequencies which were tested will be employed; they were ZL2, 9.54; ZL3, 11.78, and ZL4, 15.28.

I was informed by the station some time ago that they will verify; it would be well to enclose an IRC with report. Simply address New Zealand Broadcasting Service, Short-Wave Division, Wellington, New Zealand.

> * * * "Get Up"

Radio Cabimas, YV1RG, 6.150, Cabimas, Venezuela, has a novel "wakeyou-up" program, reports D. W. Mc-Pheeters, department of Romance

AUDIVIEW RADIO SPECIALS

VM INTERMIX CHANGER Model 400.
Automatic shut-off-tone arm. 13-13/16" W. —
121/4" L. — 71/4" H.
ASTATIC CRYSTAL MICROPHONE with
Desk Stand. Ideal for hams, P. A. and \$5.95

ing. G. E. RELUCTANCE CARTRIDGE G. E. RELUCIANCE CARTRIDGE

\$3.89
ASTATIC B-2 BAKELITE CARTRIDGE \$2.49
FILAMENT TRANSFORMER 6.3V. @ 1 amp.
796

4.3 mc I.F. KIT 3 I.F.'s and 1 discriminator mica trim type in metal shield can, coils on plastic form, color coated leads all for \$1.49 MICA CONDENSERS side terminals .03 mfd — 600V. working 1200V. test 15¢ ea. 10 for \$1.19.

SPECIAL — GOV'T SURPLUS — FULLY GUARANTEED 1 mfd — 400 V. paper capacitor in rect. can Special 15¢ 10 for \$1.19. 2 mfd x 2 mfd—400V. paper capacitor in rect. can Special 15¢ 10 for \$1.19. 2 mfd x 2 mfd—400V. paper capacitor in can Special 25¢ ea. 10 for \$2.15 Navy surplus OIL FILLED CONDENSERS 3-3-3 mfd—400V. 4½° x 2½° x 5½° Special 59¢ 10 for \$5.00 NOVEMBER SPECIALS IN POWER TRANSFORMERS primaries 110/120 V.—50/60 cycle 700 V. C.T. @ 90 ma — 6.3V. @ 3.5 amps. thodarson 680 V. C.T. @ 150 ma — 6.3V. @ 3.5 amps. 5V. @ 2 amps. electrostatic shield R.C.A. \$3.25

\$3.25 720 V. C.T. @ 160 ma — 6.3 V. C.T. @ 4 amps. — 5 V. @ 3 amps. R.C.A. \$3.45 800 V. C.T. @ 200 ma — 6.3 V. C.T. @ 3.3 amps. — 5 V. @ 3 amps. R.C.A. \$4.25 Electrostatic shield color code supplied with each transformer

each transformer

NAVY SURPLUS FILTER CHOKE (iron core)

15 H @ 80 ma — D.C. Res. 210 Ohms 3 ½ x

Special 59¢ ea.

TAPPED (10) AUDIO PEAKING CHOKE

Special 98¢ ea.

Special 98¢ ea. ial 98¢ ea. PLATE IMPEDANCE AND FILTER

Above used as tapped audio filter in R.A.L. and R.A.K. receivers

R.A.K. receivers
All mdse. brand new and fully guaranteed
25% deposit — bal. C.O.D. include postage
excess refunded. Send for our flyer.

AUDIVIEW RADIO

325 CANAL ST., NEW YORK, N. Y.

THE NEW MODEL



Teletrap FM - Police - Amateur

Interference Eliminator for T.V. Sets Connects in series with antenna lead-in. Two readily adjusted knobs for quick adjustment to simultaneously eliminate two

sources of interference in the police 6 meter, low band and high band FM Ranges.

Model 1005-B...LIST PRICE, \$8.50

THE RECORD-O-CALL

A Hi-Impedance Hi-Sensitivity

INDUCTION TELEPHONE PICKUP

Requires no wiring to telephone to record two-way conversations on disc, wire or tape. Can be used on all types of telephones and handsets, American or European. Full instructions.

LIST PRICE \$1250

CRYSTAL DEVICES CO.

50 MILL ROAD FREEPORT, L. I., N. Y.

A "ONE STOP" SOUR EFOR ANY RADIO AND ELECTRONIC NEED

FOR TRADE . . INDUSTRY . . COMMUNICATION . . BROADCAST . . PUBLIC UTILITY . . VOCATIONAL . . TRANSPORTATION . . SERVICE . . EXPERIMENTAL and HOBBY APPLICATIONS

The New

B-A 1949 CATALOG No. 491

132 Big Pages . . . listing the top makes of most Any Radio and Electronic Need . . . Even the small items usually too troublesome for others to stock . . . Plus many rare values in Surplus and Special B-A Purchases.

Everything is clearly illustrated, minutely described . . . with Net Prices that tell you at a glance what each item costs you.

It will serve you as a Handy Reference . . . Will Save You Time and Money . . . you order at your convenience . . when, what, the quantities you wish to buy . . . no waiting for salesmen . . . no interruptions into your busy hours . . . no pressure to sell you more than you need.

Located in Kansas City, a foremost transportation center . . . in the exact center of America . . . days closer to Everywhere, combined with adequate stocks, our long experience in mail order routine . . . the B-A "Know How" acquired through 21 years of constant leadership in the Radio-Electronics distribution field . . . these are the basic reasons why you get faster service from B-A.



Write for it, if you have not already received it. Use the coupon below.

BURSTEIN-APPLEBEE COMPANY 1012-14 McGee St. Kansas City 6, Mo.
☐ Send FREE NEW 1949 B-A Catalog
Name
Address
City Zone State
i



RPLUS BARGAINS ORDER BY

A VOLT DYNAMOTOR



600 V DC @ 150 MA output. 5.6 V @ 28 amp input. Size 6" L by 5" D. Not an oversize brute, Ideal for the mobile rig in cars or boats. Pioneer Genemotor . \$22.95

24 FT. ANTENNA WHIP

8 Screw-in sections, tubular copper-plated steel, with insulated mount-ing base. Our Price......\$9.95

MACKAY RADIO SOS
TRANSMITTER—TYPE 168-B
5 Watt Output 500 KC
A2 1000 cycle emission. Fully automatic in operation. Transmits either solve or solve of the seven manually. Equipment contained in watertite carrying case supplied except for direct or power in the seven contained in the seven contained

BC-603 FM TANK RECEIVER AND BC-604 FM TANK TRANSMITTER Range 20 to 29 MC, 30 KC devia-tion. Manual tuning or push-buttons. Receiver has 10 tubes, speaker, Bro and Call signal

and Call signal
Transmitter has 8 tubes, including
1624 output tube capable of 20
watts RF. Output meter and grid
metering included. Phase modulated. Your choice of either 603 or 604 w/schematic \$15.95 or both for \$29.95

1/2" AND 1/4" HEX DRIVE

Complete range of 14 socket wrenches 3/16"-15/16", two off-set han-



COAX AND CABLE

COAX AND CABLE

ROS/U. 52 ohm. 405" OD. For anterlas, matching sections, etc.

25 or over.

25 or over.

45 cper ft.

26 of or over.

45 cper ft.

27 or over.

45 cper ft.

28 of or over.

45 cper ft.

28 of or over.

27 or over.

28 of or over.

28 of or over.

29 or over.

31/2c per ft.

25 or over.

31/2c per ft.

35 cper ft.

47 CONDUCTOR CABLE

#14 STRANDED

Satisfaction guaranteed. Order by Mail. Order today. Prices subject to change without notice.





Use this surplus BC-375 transmitter as is or tear apart for top quality parts. Partial lists of items: METERS: 0-15 VAC. 0-8ARF, 0-500 MADC

partis. Partial lists of items:
METERS: 0-15 VAC. 0-8ARF. 0-500
METERS: 0-15 VAC. 0-8ARF. 0-500
METERANSFORMERS: Mike to grid, interstaire plate to PP grids, modulatiom transformer class B Mod. to
class C plate 2117s.

COILS: Variable a neema loading
ceramic: RF chokes, AF choke, parasitic suppressors.

CONDENSERS: 22 to 118 MMF variable temp compensated neutralizing,
numerous 1000 v to 4500 v Tyranspiate bypasses, etc.

SWITCHES: Interlock, test. toggles
HI-V RF 3 position and 4 position
rotary. 5 position HI-V band switch.
MISCELANEOUS: 8 contact mycacouplings, Mic & fone lacks, binding posts, sockets, bar knobs, vercalex insulators.

Miscelane Mic & fone lacks, binding posts, sockets, bar knobs, vercalex insulators, hardware, standcouplings, Mic & fone lacks, binding posts, sockets, bar knobs, vercalex insulators, hardware, standcouplings mic a fine first position
we are making this offer to enable
you to obtain a choice assortment of
very fine material. These transmitters may be seratcher or cale
almost and tuning unit. 59.95

In perfect mechanical condition, with

In perfect mechanical condition, with tubes and tuning unit.....\$15.95

MINE DETECTOR SCR 625



ELECTRICITY FOR EMERGENCY OR GENERAL USE

PE-95—5000 watts, 115 VAC, 60 cycles, 54.8 Amps, single phase, 6.3 KVA.

single phase, 6.3 kVA.

Complete instrument panel. Remote or local starting 12 bits as a considerable of the considerable of t



GIBSON GIRL 500 KC SOS

Operates from the control of the con




INSULATED ANTENNA TRIPOD

Constructed of 2"
phenolic tubing, Stands 13 ft. high when assembled, in head, Will elam, for the stands of the stan

AUTO TRANSFORMERS 300
WATT—FULLY ENCLOSED
115/160/170/180 Volts or
115/140/150/160 Volts. State
Voltage range \$2.95

DESK STAND MICROPHONE T-32

With switch, 6 ft. cord and plug. 200 ohm carbon button. . \$2.95



-SIGNAL GENERATOR 1-138A-

1-138A—SIGNAL GENERATOR

Uses variable cavity resonator with lighthouse triode as oscillator. Features built in attenuator, delay line, output indicator, output control and phasing control of the contr

CHECK BULLETINS DESIRED:

Transformers | Fuses
Power Units | Insulators
Sporting Goods | Cable
Clothing & Miscellaneous
Photographic Equipment
Test Equipment | Tools
| Pole Line Equipment

We will gladly prepare a bulletin on any items you may desire. We have hun-dreds of items. Hundreds of bargains.

LEARN

TELEVISION

ELECTRONICS RADIO

Modern Completely Equipped Laboratories

DAY AND EVENING CLASSES G.I. Approved—Veterans Receive

Subsistence ENROLL NOW!

ELECTRONICS INSTITUTE, INC.

21 Henry, Detroit 1, Mich.

languages, Louisiana State University. Prof. McPheeters says:

"Cabimas is a little oil town of about 1000 inhabitants, 11 kms, from Maracaibo, so everybody knows everybody else! The patter goes something like this—(sound effect)—Knock! Knock! Knock! Roberto Aguilar, son las seis y cuarto, despiertese! (Robert Aguilar, it's 6:15, get up!) This station is in dual with YV1RV on 4.750 and the announcement goes something like this-'Radio Cabimas en la zona petrolera occidental transmitiendo del lado del lago Maracaibo,' which means 'in the western petroleum zone transmitting from beside Lake Maracaibo.' I usually get it with a fairly good signal.''

Listeners' Annual Available

I have just received a copy of The Shortwave Listeners' Annual, 1948 edition, which is now available postpaid direct from the publisher for 3s. 9d. Price in American money is 90 cents, and for one dollar membership in the International Short Wave League will be included. Norman Stevens, who edited the Annual, tells me that a sample copy of Short Wave News will be included gratis with orders, if requested. This is an excellent publication and I heartily recommend it to all DX-ers. Address is Amalgamated Short Wave Press, Ltd., 57, Maida Vale, Paddington, London W.9, England.

Club Notes

England—The International Short Wave Club, London, has been arranging several special DX sessions lately from various parts of the world. The one from Leopoldville, 9.767, Belgian Congo, on September 15 featured a recording made by Arthur E. Bear, secretary of the group. Another broadcast to be dedicated to ISWC will take place Sunday, November 7, from Radio Saigon, 11.78, French Indo-China, at which time calls will be made to as many members as possible. Time for this broadcast was not known when this was compiled but it is presumed it will be some time around 0500-0600 EST; details will be announced from Radio Australia and by radio clubs throughout the world, prior to November 7. Address of ISWC is 100, Adams Gardens Estate, London, S.E.16, England.

New Zealand-A new DX organization is the New Zealand Radio DX League with headquarters at 15, Plunket Street, Dunedin S2, New Zealand. Address of its house organ, "DX Bulletin," is P. O. Box 283, Invercargill. The League has a combined Board of Directors—5 from Dunedin and 5 from Invercargill. Short-wave editor is Arthur C. Cushen, well-known "Down Under" DX-er, whose QRA is 212 Earn Street, Invercargill. Details may be obtained from the North American agent of the League, Don Trelford, 198 Strathellen Blvd., Toronto, Ontario, Canada.

Sweden—A new radio club in Sweden

RADIO & TELEVISION NEWS

POWER BARGAINS VARIAC

GENERAL RADIO No. 2000CU—Input 115V—60 cy.
Output 0-125V @ 5A—Less Dial & Cover. \$9.95

RELAY— AB 3 Pole, 25A Contacts, 110V, 60 cy.
coil. \$2.19

METER—Weston or Westinghouse 0—150 VAC 2"
Panel Mount. \$2.95 Write, wire or phone us for your special requirements in Electronic parts and equipment.

All C.O.D. orders to be accompanied by 25% deposit. R & T ELECTRONICS COMPANY, INC. 9725 Baitimore Blvd. Berwyn, Md. Phone Tower 5384

Berwyn, Md.

126

is Vart Hem's Radio Club, organized in connection with the Swedish weekly magazine "for all the family," Vart Hem (Our Home). Members of this club do not pav any fee but they do receive a membership card and "five formulas" for reception reports. Head of the club is Tell Hellbom who is being assisted in preparation of material by Arne Skoog, well-known Swedish DX-er. During the first week, 300 members were registered. Address of the club is Sveavagen 53, Stockholm, Sweden.

United States—New officers of the Tri-State SWLR Club are Dan Ainsworth, president; Jim Zaloudek, vice-president; Ann Carson, secretary; Walt Carson, treasurer; Charles Mc-Cormick, chaplain; Edw. Broome, editor and sergeant-at-arms. Mr. Broome's QRA is Route 1, Vincentown, New Jersey.

Verification Data

VLT5/7, Port Moresby, Papua (British New Guinea) verified for Major, W. Australia, from The Superintending Engineer, Postmaster-General's Department, Engineering Branch, G.P.O., Brisbane, Queensland, Australia

Address for reports on United Nations broadcasts from Paris is Mr. Boothe, UN Services, Palais de Chaillot, Paris 16, France. The Paris stations have been relaying in Spanish, English, Portuguese, French, and possibly other languages. (McPheeters, La.)

New QRA of Warsaw Radio is Polskie Radio, Koszykowa 8, Warsaw, Poland. (Bengtsson, Sweden)

HLKA, Chung Dong, Seoul, Korea, now verifies with card; mailing QRA is Commanding General, USAMGIK, A.P.O. No. 235-2, c/o Postmaster, San Francisco, California, USA. (Cushen, New Zealand)

This Month's Schedules

(NOTE: Since some stations will be reverting from Summer Time between the time this was compiled and when you read it, you may find some schedules are now one how later than listed herein.—K.R.B.)

Algiers—Algiers has been reported

Algiers—Algiers has been reported testing at 1130-1215 on its old frequency of 11.835. (Radio Australia)

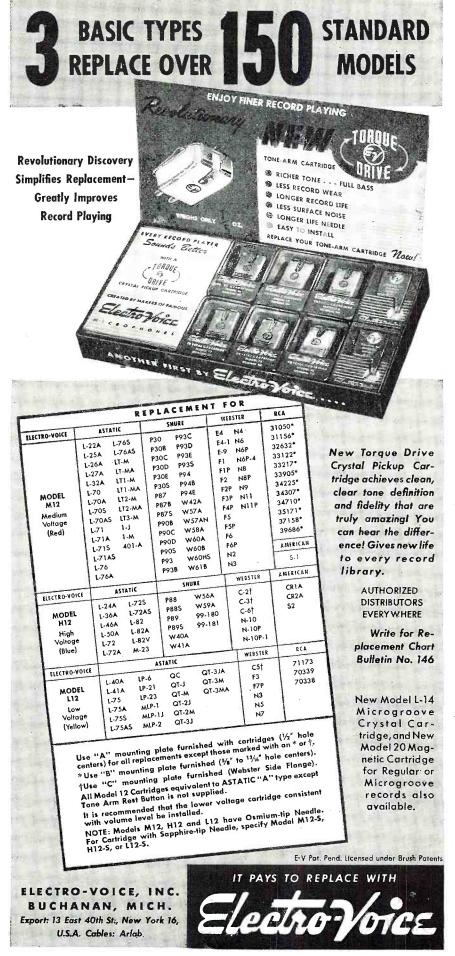
Anglo-Egyptian Sudan—Radio Omdurman's 31-m. channel has been roaming around again—heard by Bluman, North Africa, on such frequencies as 9.635, 9.740, 9.670. (Via Radio Australia)

Argentina—Radio Belgrano, 9.545, is heard in Louisiana to 2200 closedown; heard also mornings as early as 0500. (McPheeters)

Austria—Kary, Pa., reports XL2C, 16 890, Vienna, heard to New York with network report at 1100; at time heard used clear speech, signal was marred a bit by a c.w. station.

Rot-Weiss-Rot, 9.575, has early morning musical program 0030; at 0115 gives news in Czech (furnished by Americans). (Pearce, England)

Belgian Congo—Leopoldville, 9.767, is scheduled 1300-1900 and 1900-2300; English periods begin at 1430 and 2100.



GUARANTEED QUALITY TUBULAR CONDENSERS

Example of the value we offer: 20/20-150V condenser listed below (made for us by a nationally famous manufacturer) lists at \$1.30, our selling price is only 26c.

lists at \$1.	30, our	selling p	rice is only	7 26c.
		PFI	R HUND	RED
.001		600V		3.95
			-	
.002		600V		3.95
.003	—	$600\mathrm{V}$: 4	4.40
.005		600V		4.40
.006		$600\dot{V}$		4.40
	_			
.01	_	600V		4.40
.02	<u> </u>	600V		4.95
.03		600V		4.95
.05		600V		4.95
				7.20
.1		600V	• • • • •	1.20
			F/	ACH
or.		COOT		
.25	_	600V	\$	U.14
.5		600V		.17
5		25V		.14
1 0		25V		.16
				.18
25		25V	• • • •	
10		50V		.22
100		50V		.29
16		150V		.18
20		150V		.24
	_			
20/20	_	150V		.26
30		150V		.28
40/20/2	0	150V-	25V .	.44
40/40/2	Ď	150V-		.44
40/40/2	<i>.</i> 0—			
50/30		150V		.44
4	_	450V		.24
8		450V		.27
16		450V		.36
$\frac{16}{16}/16$		450V		.59
/	_			.00
20		450V		.39
30	_	450V		.47
40		450V		.59
80		450V		.97
.005		1700V		.13
			• • • •	.15
.008		1700V		.15
.01	_	1700V		.17
.02		1700V		.19
.05		2500V		.58
.1 .25		2500V		.64
.25	_	2500V		.86
.05		3000V		.69
.003		5000V		.57
.005		5000V	• • • • •	.62
			• • • • •	
.01		5000V	• • • • •	.74
.05		5000V		.97
.0005		7500V		.5 8
.003		7500V		.67
			• • • • •	.07
.005		7500V	• • • •	.72
.0005	1	0000V		.64

BROOKS RADIO DIST. CORP. 80 VESEY ST. DEPT. B NEW YORK 7, N. Y.

A special series entitled "Amongst Friends," in answer to listeners' letters, is radiated during the two *English* transmissions (except Sundays), and usually follows the news period. A preview of the coming week's program is given each Sunday 1445 and 2115.

Brazil—Ferguson, North Carolina, received an airmail verification from the new Recife station; schedules listed PRL-6, 780 kc., 0600-2100; ZYK2, 15.145, 0600-1400; ZYK2, 6 085, 1600-2100; ZYK3, 9.565, 0600-0800, 1000-1400, 1400-2100, *all* transmissions begin one hour later Sundays. Transmitters are Marconi Type SWB-10, 15/20 kw. input, modulated high level Class "B" feeding Beverage-type antennas orientated 258 degrees QRT S 03 20 South 34 58 12 West. Address is Harry W. W. Walden, Chief Engineer, "Radio Jornal Do Comercio," Recife, Pernambuco, Brazil. This station has been heard well from Sweden to Australia

McPheeters, La., reports PRL8, 11.-720, Rio de Janeiro, 0415-0500, announcing sometimes as *Radio Maua*, occasionally as *Radio Nacional*.

British New Guinea—Stein, Calif., says both outlets of Port Moresby's new station are heard well on West Coast: VLT7. 9.520 signs off at 0300 and VLT5, 7.280, comes on the air at 0315. At times interval signal appears to be bagpipes.

In verifying for Major, W. Australia, gave power as 2 kw. in aerial.

Canada—On West Coast, VE9AI, 9.535 (listed 9.54), "Voice of the Great Northwest," Edmonton, Alberta, is heard surprisingly well for only 200 watts; best around 1730-1900. (Smith, Calif.)

Ceylon—Colombo's 4.900 channel has been heard lately in California, mornings, best around 0830. (Dilg)

Chile—CB-1180, 11.998, Santiago, relays the 1745-1800 Spanish period from Radio Brazzaville. CE1174, 11.742, Santiago, has news 2200-2215 (presumably in Spanish), and gives evening schedule at 2230 according to which closes down at 0000. (McPheeters, La.)

China-Latest Nanking channel is 15.105 which relays XGOA broadcasts 0300-0915, with news 0400 and 0800. (It may be that at least some days there is a break or that it does not sign on until 0700.) Widely reported with good signal. This is the new 20 kw. outlet, replacing XGRZ, 17.765, and call is believed to be XGSO although only call announced is usually XGOA. Reception reports are desired by the station to XGOA, The Central Broadcasting Station, 25 Sze Tang Hsiang, Nanking, China. Tests on XGSW, 21.450, at 1930-2200, had been concluded and 15.105 is now used by Nanking at that time for relaying XGOA; news at 2015 and 2130. (Balbi, California and Huse, Washington) Radio Australia reports that at 0400 XGOA announces 15.105, 5.985, and 9.730 all in parallel.

XGHT, 6.096, appears to have drifted down slightly, does not seem on top

of Cebu's 6.100 outlet as formerly; improved signal. (Dilg, Calif.)

The daily newscast period from XNCR, approximately 7.500, a Communist-controlled outlet, is now at 0840. (Dilg, Calif.)

XMAG, 4.275, Nanking, is again audible on West Coast. (Dilg)

XORA, approximately 11.700, Shanghai, has not been reported to me lately; does anyone have information on this one? Some time ago THE BROADCASTER, W. Australia, reported it on 9.820; however, that is the frequency of another Chinese outlet, XGOE (Kweilin).

In verifying for Stien, Calif., Hong Kong sent schedules showing ZWB3. 9.52 (actually appears 9.525) at 2330-0100 and 0530-1000; carries English programs from medium-wave ZBW (845 kc.) at 2330-0015, 0530-0630, 0800-1000, and Chinese programs from medium-wave ZEK (640 kc.) at 0015-0100, 0630-0800; news scheduled 0000 (followed by local weather report and forecast), 0600 and 0300 (relayed from BBC, London), latter followed by weather report and forecast. QRA is Hong Kong Broadcasting Studio, Gloucester Bldg., 2nd Floor, Hong Kong. Stien sent along an IRC and received prompt verification of his report.

Colombia—McPheeters, La., reports a new Colombian group heard at 2100-2300 (not complete schedule); they are HJCK, 830 kc., HJKB, 6.000, and HJKF, 9.520. Anxious to receive reports to Emisoras Nuevo Mundo, Bogota, Colombia. Station is being operated on a temporary permit from the Ministerio de Correos y Telegrafos. The 9.52 outlet has been reported also by Balbi, Calif.

Stark, Texas, reports Radiodifusion Nacional de Colombia on 11.680, opening 1700.

Cyprus—Herbert Bluman, North Africa, reports to Radio Australia that "This is your Forces' Broadcasting Service, Cyprus," is being heard on 7.220 from 2200; relays BBC news from London 2300; when closing 1500 leaves air with recording of Ted Lewis' "Goodnight." (It is probable this is old JCKW, Jerusalem, moved to Cyprus.—K.R.B.)

Czechoslovakia—Prague's 11.76 outlet is heard in England opening 1030 (is heard earlier on 15.320); English heard 1245 on 11.76 and 1445 and 1645 on 9.55. (Pearce)

Denmark—Tests on Denmark's 9.520 outlet at 1230-1400 have been heard at good level in South Australia. (Gillett) Also heard in England. (Pearce) Heard in Florida at opening, weak, soon faded out. (Gardner)

The Danish Radio, Copenhagen, has informed Worris, N. Y., that the 9.520 outlet which tests weekdays (not Sundays) 1230-1400 is non-directional which explains at least in part why has been inaudible usually in America; the 15.165 channel, used 1100-1230 (except Sundays), is beamed to the United States-Canada and is well received in America. Station expects to

RELAYS

Over a Million in Stock!

STANDARD	DC	TELEPHONE	RELAYS
----------	----	------------------	--------

	SIAN	DAKD DC	I E LE P TONE N	ELAIS	
Stock	Operating	Coil			Ne
Nο.	Voltage	Resistance	Contacts	Manufacturer	Eac
R-101	24V	1500.	DPST (NO)	Auto, Elec.	\$1.3
R-102	24 V	100.	SPDT	Auto. Elec.	1.1
R-103	24V	DUAL-1000	3PST (NO)	Auto Elec.	1.3
R:105	24 V	500.	3PST (NO)	Clare	1.2
R-106	24 V	1300.	3PST (NC)	Clare	1.2
R-152	12V	50.	DPDT-SPST (NO)	Guardian	1.1
R-153	12V	200.	SPDT-SPST (NO)	Stromberg	1.2
R-154	12 V	200.	SPST (NO)	Clare	1.2
R-155	12 V	100.	SPST (4NO4NC)	Auto Elec.	1.1
R 158	6 V	50	4PST (NO)	Stromberg	1.1
R-159	. 6V	50	DPST (NO)	Stromberg	1.1
R-160	6 V	12	3PDT-3PST (ND)	Auto, Elec.	1.0
R-161	6V	10	3PST (2NC-1NO)	Auto Elec.	.9
R-121	150V	5000.	2PST (NO) SPDT	Clare	16
R-123	150V	6300	SPST (NO)	Clare	1.7
R-602	150V	6500	3PST (NO)	Clare	1.7
R 515	24V	750	SPST (NO)	Clare	12
R-517	12V	250	DPST (NO)	Clare	1.2
R-519	250V	14000.	SPDT	Auto. Elec.	19
R-520	250V	14000	DPDT	R B.M.	2.1
R-521	32V	1000.	DPDT	Kellogg	1 2
R-166	24 V	DUAL 200.	DPDT-SPST (NO)	Stromberg	15
R-168	24 V	DUAL-200.	4PST (NO)	Auto. Elec	1.2
H-240	250 350V	40000	DPST (NO)	A uto. Elec.	2 9 1.2
H-241	48V	650	SPDT-SPST (NO)	Clare	1.2
	TVD	F 19 DC T	CLEBHONE DE	LAVE	

18 DC TELEPHONE RELAYS

Stock	Operating	Cort			Net				
No.	Voltage	Resistance	Contacts	Manufacturer	Each				
R-109	24-48V	4000	SPDT	Auto, Elec.	\$1.50				
R-110	24-32V	3500	SPDT	Auto. Elec	1.50				
R-112	90-120¥	6500	SPST (NC)	Auto, Elec.	1 75				
R-114	24V	500	4PST (NO)	Auto, Elec.	1 30				
R-603	24 V	400	DPST (NO)	Auto, Elec.	1. 25				
H-238	24V	150	DPDT-SPST (NC)	R.B.M.	1 25				
H 239	24V	180	DPST (NO)	Auto. Elec.	1.25				



SEALED DC TELEPHONE RELAYS

Stock	Operating	Coil			Net					
No.	Voltage	Resistance	Contacts	Manufacturer	Each					
R-125	24V	300.	DPDT	Clare	\$2.75					
R-126	90-120V	2000	DPDT	Clare	3 60					
R-504	24-70V	2800	SPDT	GE-C103C25	3.00					
	V T	YPE DC T	ELEPHONE RE	LAYS						
Stock	Operating	Coil			Net					
No.	Voltage	Resistance	Contacts	Manufacturer	Each					
R-164	24-32V	1000.	SPST (NO)	W. E.	\$1.20					
R-512	24-48V	3500	DPDT	W. E.	1.30					
R-513	12-24V	300	DPDT-DPST (NC)	W.E.	1 20					
R-514	4-6V	60	SPDT	W. E.	1.05					
R-526	6 V	35	DPDT-SPST (INC-							
			1NO)	W E.	1 05					
AC-STANDARD TELEPHONE RELAYS										
Stock	Operating	Corl		,	Net					
No	Voltage	Resistance	Contacts	Manufacturer	Each					
R 212	90-135V	_	NONE	Clare	\$0.95					
R-213	5-8V	_	DPST (NO) -	Clare	150					
R-605	24 V	_	3PST (NQ)	Auto. Elec.	.95					
R-606	24 V	_	DPST (INO INC)	Auto. Elec.	95					
R-607	24V	_	SPST (NO)	Auto. Elec.	.95					
	0. 3	-53								



November, 1948

DIRECT CURRENT MIDGET RELAYS

Stock	Operating	Coil			Net
No	Voltage	Resistance	Contacts	Manufacturer	Each
R 132	24 V	300	DPDT	Clare	\$1.20
R-133	24 V	300	NONE	Clare	60
R-134	24V .	250	4PDT	Clare	1 20
R-135	24 V	300	SPST (NC)	Clare	1.15
R 137	24 V	300	SPOT	Clare	1.15
R-138	24 V	300	4PST (NO)	Clare	1.15
R-139	24 V	200	4PDT	Clare	1.15
R-140	24V	280	SPDT	R.B.M.	1 15
R-141	24 V	280	3PST (NO)	R.B.M.	1.15
R-142	24V	400	DPDT	Alfred Cont.	1.20
R-143	24V	280	SPST (NO)	R.B.M.	1.15
R-144	24 V	250	SPST (NO)	Allied Cont.	1.15
R-145	24V	300	DPST (NO)	Allied Cont.	1.15
R-146	12V	126	DPST (INO) (INC)	Clare	1 10
R-147	9-14 V	75	SPDT	Guardian	1 05
R-148	12 V	100	DPDT-SPST (NC)	Price Bros.	1 10
R 149	6 8 V	45	SPST (NC)	Clare	1 00
R-150	6V	30	SPST (NO)	E-Z Elec.	.95
R 522	2-6V	2,	SPST (NO)	R.B.M.	.65
R-523	90-125 V	6500	DPDT	Clare	1.90
\$ R-222	12V	100	DPST (NO)	P & B	.95
H-242	24-32 V	300	DPDT	R.B.M.	1.20
H-243	24-32V	300	4PDT	R.B.M.	1.20




Whether you require large quantities of relays for production runs or single units for laboratory or amateur work, Wells can make immediate delivery and save you a substantial part of the cost.

Our capable engineering staff is prepared to offer assistance in the selection of correct types to suit your exact requirements.

Each relay is brand new, standard make, inspected, individually boxed and fully guaranteed.

The following list represents only a tiny portion of our relay stock. Write or wire us for information on types not shown.





SENSITIVE DC RELAYS

TYPE BO DC RELAYS								
Stock	Operating	Coil			Net			
No.	Voltage	Resistance	Contacts	Manufacturer	Each			
R-169	24 V	250	SPST (NO)	Allied Cont.	\$1.95			
R-171	24V	230	DPDT	Albed Cont.	2 15			
R 172	5-8V	30	DPDT-SPST (NO)	Allied Cont.	1.70			

R-173	2-6V	1000	SPST (NO)	Allied Cont.	1.25
R-529	24 48V		DPDT	Allied Cont.	2.50
Stock No R-204	Operating Voltage	Coil Resistance	J DC RELAYS Contacts DPST (NO)	Manufacturer Allieg Cont.	Net Each \$1.15
R-205	24V	260	DPDT	Affred Cont	1.25
R 224	12V	75	SPST (NO)	Affred Cont.	1 15
H-237	27V	230	DPDT	Affred Cont.	1 25

HEAVY DUTY KEYING RELAYS

Stock	Operating	Coil		Net	ĺ.
No.	Voltage	Resistance	Contacts	Manufacturer Each	F
R-248	28V DČ	150	SPST (NO) 10A.	Guard, 36471 \$1 05	١.
R-244	75 V A C	265	SPST (NO) 20A.	Leach 1327 175	П
R 206	24V DC	150	5PDT-3 AMP.	P&B-KL 120	ĺ
R-207	24V DC	210	4PDT-3 AMP	P&B KL 110	
R-219	5C V DC	1500	DPST (NO) 15A.	P&B-SP 1.25	-
R-217	115 AC	600	SPOT-10 AMP	St. Dunn 1XAX2.25	1.
R 525	24V DC	200	DPDT-10 AMP.	Guard, 34464 1 25	١.
R 508	110 AC	600	SPDT-6 AMP.	Guasd, 37189 195	П
R-506	24 V DC	300	DPST (NO) 6A.	- 95	ŀ
R-510	24 V DC	200	3PDT-10 AMP,	Guard, 516983-1-05	t
R-604	24 V DC	200	SPST (NO) 30A	St Dunn B2A 1 25	1
H-608	115 AC	_	SPST (NO) 20A.	St. Dunn-1HXX2 25	
R-620	12V DC	35	3PST (NO) 10A	Guard BK2 1 05	
R-223	28V DC	150	SPST (NO) 40A	Price Bros. 1 35	1
H-230	12-24V DC	80.	DPST (NO) 10A.	← 1.20	П
H 231	24V	230.	DPST (NO) 5A.	R.B M. 1 15	ŀ

DC-TYPE 76 ROTARY RELAYS

Stock No	Operating Voltage	Corl Resistance	Contacts	Manufacturer	Net Each
R-197	9-16V	70	DPDT	Price Bros.	\$1 65
R-198	9-16V	125	6PST (3NO)		
		0.50	(3NC) SPDT	Price Bros.	1 65
R-199	24-32V	250	SPDT-DPST (NC)	Price Bros.	1 65
R 200 R-201	24-32V 24-32V	275 250	3PDT-SPST (NC) DPST (NO) SPDT	Price Bros	1 65
		230	(NC) DPDT	Price Bros.	1.65
R-601	9-14V	60.	3PST (NO)	Price Bros.	1.65
	-0.5				



DIRECT CURRENT KEYING RELAYS

Stock	Operating	Coil			Net	
No	Voltage	Resistance	Contacts	Manufacturer	Each	
R-190	12V	65	DPDT 10 AMP	Advance Elec.		
1				Type 2000-A	\$1.15	
R-191	28 V	125	DPDT 10 AMP .	Guardian	1.20	
R 192	12 V	44	3PDT 10 AMP	Allied Cont.		
				Type NB5	1.35	
R-193	5-8V	11	DPDT 10 AMP	Leach	- 1	
			SPST (NO)	Type 1027	1.05	
R-194	24 V	265	DPST (NO) 10 AME	Leach		
				Type 1054SNW	/1.25	
R-195	6 V	32	DPDT 3 AMP	G.E.Co.	1.15	
R-196	12 V	50	DPDT 10 AMP			
			SPST (NC)	Guardian	1.15	
R-242	24 V	170	SPDT 2 AMP	Leach	-	
				Type 1253DEW	1 25	
H-236	5-8V	18.5	SPDT 10 AMP	Leach-BEM	1.05	

CUTLER HAMMER HEAVY DUTY CONTACTORS

			-<		
Stock	Operating	Coil	-		Net
No	Voltage	Resistance	Contacts	Manufacturer	Eact.
R-178	24V DC	100	SPST (NO) 100A.	6141H34A	\$3 85
R-179	6V DC	6.5	SPST (NO) 50A.	6C41H83A	3.00
R-180	12V DC	25.	SPST (NO) 50A.	604H308	3 25
R 181	24V DC	65	SPST (NO) 100A	6041H8B	3 35
H-232	24V	55.	SPST (NO) 50A.	Metal Cased	3.25
H-233	6V	15	SPST (NO) 50A	Metzi Cased	3.15
H-235	24V	70.	SPST (NO) 100A.	Type B6	3.85
				.,	

DIRECT CURRENT AIRCRAFT CONTACTORS

Stock	Operating	Coil		Net
No.	Voltage	Resistance	Contacts	Manufacturer Each
R 182	28 V	80	SPST (NO) 25 A.	Guardian \$1.85
R-183	24V	60	SPST (NO) 50 A.	Allen Bradley 2.75
				Type B6A .
R-184	28V	50	SPST (NO) 100A.	General Elec. 2.95
R-185	24V	100	SPST (NO) 50 A.	Leach 5055ECR 2 75
R-186	24V	132	SPST (NO) 50 A.	Leach 7220-3-243.50
R-187	24 V	100	SPST (NO) 50 A.	Allen Bradley 2.95
R-188	24 V	200	SPST (NO) 75 A.	Alfred Cont. 2.95
H-234	14V	45	SPST (NO) 30 A.	- 1.65

ANTENNA CHANGEOVER RELAYS

Stor	. Voltage	Coil Résistance	Contacts	Manufacturer	Net Each
R-19	2 6-12V DC	44	2PDT 10 AMP	Allied-NB5	\$1.35
R - 2	11 12VDC	100.	OPDT 6 AMP	G. E.	1.95
R-2	6 24-32V DC		SPDT-DPST (NC)		
-			IKW	Guardian	1.45
R - 5	110 AC	4.	DPDT (1KW)	G. E.	2.45
R-51	3 12-32V DC	100	SPDT-5PST	G. E500 W.	1.95

	COME		TE RELAY		
Stock No H-244	Operating Voltage 12-24 V DC	Coil Resistance Dual 60	Contacts SPDT	Manufacturer CR2791-R106C8	

ADJUSTABLE TIME DELAY RELAY

tock No -246	Operating Voltage 115 AC	Coil Resistance	Contacts SPST .NO) or (NC) 10 AMPS	Manufacturer R. W. Cramer 1-120 Sec.	Net Each \$8.95

	DC N	IECHANIC	AL ACTION	RELAYS	
ck 5. 45 27	Diperating Voltage 12V 6-12V	*Coil - Resistance 25. 200.	Contacts 4° Lever 2″ Lever	Manufacturer G.M.	Net Each \$0.95 .95
		TYPE (.M.S. RELAY	r	

Stock No. R-511	Operating Voltage 24V DC	Corl Resistance 200	Contacts MICRO-SW. SPST (NO)	Manufacturer Clare	Net Each \$2.45
		C CURRE	NT REGULA	TOR	,
Stock	Operating	Coil			∿et

	EATON AND RESEL REEAT							
	Stock	Operating	Coil			• Net		
١.	No.	Voltage	Resistance	Contacts	Manufacturer	Each		
	R-500	12V DC	10.	DPDT-10 AMP	St. Dunn- CX-3190B	\$2.85		

DC-ROTARY STEP RELAY

Stock No.	Operating Voltage	Coil Resistance	Contacts	Manufacturer	Net Each
R-621	6-12V	30.	3 POLE 23 POSITION	W. E,	\$10.95

	Stock No R-230	Operating Voltage 5-8V	Coil Resistance 2.	Contacts . SPDT-DPST (NO)	Manufacturer Guardian	Net Eacl \$2.1
--	----------------------	------------------------------	--------------------------	------------------------------	--------------------------	----------------------

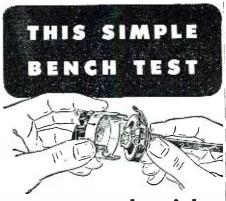
Special Sample Engineering Offer

Any ten relays listed (one of each type) with the exception of Stock Nos. R-621 and R-246—only \$10.00.

ORDER DIRECTLY FROM THIS AD OR THROUGH YOUR LOCAL PARTS JOBBER

Manufacturers: Write For Quantity Prices. Distributors: Write For The New Wells Jobber Manual.


320 N. LA SALLE ST., DEPT. R-11, CHICAGO 10, ILL.



proves you're right

Remove the cover from an IRC control, and from any other reputable control. You'll immediately see the superior IRC construction. Features that insure long dependable performance. Point by point, compare IRC's design to that of any other control and you'll know you're right when you ask for IRC!

Notice—the terminals are riveted assuring positive electrical contact. Gliding "5-finger" contactor provides smooth gradation of volume. Silent Spiral Spring connector eliminates principal source of control noise. Resistance material bonded to bakelite base gives an even, long wearing



Add time-saving convenience to the other features of IRC controls by buying a practical stock in this handsome all-metal cabinet. With this minimum investment of 18 Type D Controls plus switches and special shafts, the sturdy cabinet is furnished at no extra charge. You pay only the standard net price of the merchandise. Fast moving control stock in this IRC cabinet services 90% of the Howard Sams RED BOOK listings.



401 N. Broad St., Phila. 8, Penna. In Canada: International Resistance Co., Ltd. Toranto, Licensee



begin regular transmissions in October for Danish-Americans, and by November also with special broadcasts (in English) about Danish topics. These periods will be beamed to America, probably around 2000-2200 daily, and most likely will be heard on the 15.165 (beamed) channel. Reception reports should be sent to Danish State Radio, Short-Wave Section, Copenhagen, Denmark. Will have QSL cards available soon.

Dutch New Guinea-Biak Island is being heard in South Australia "spasmodically" until closing between 0700 and 0710 on (announced) 4.895; popular records are played before this closing announcement (in English)—"You have been listening to the General Network Station, YDZ, Biak Island, which operates on 4.895. We invite you to listen tomorrow night at the same time." (Gillett) This one has been a "mystery" to Paul Dilg, Calif., for some time-but he identified it as Biak just a few days before I received this confirmation from Gillett.

Egypt—SUX, 7.865, Cairo, is now heard 1030-1630 or later. (Radio Australia)

Eritrea—The AFRS programs reported from neighboring countries as audible on 4.000 were harmonic radiations (since suppressed) of experimental AFRS Asmara transmitter, using 250 watts on 1000 kc. medium-wave. (Bluman, North Africa, via ISWC)

Ethiopia—Radio Addis Ababa, 9.620, is scheduled Sundays 0300-0530; Sundays 0300-0530; weekdays 0600-0700; also re-opens 1045 and probably runs to at least 1130. (Radio Australia)

French Indo-China-Hanoi's old Radio France has moved from 6.048 to 6.190; best around 0700. (Radio Australia)

Germany-The widely-reported German station on 15.105, heard with news in German 0930-0945, is DSTB, Munich; relay may be from Sovietcontrolled Berliner Rundfunk since at beginning of the news period a man announcer says "Hier ist ihr Berlin" (Here is your Berlin). (Kary, Pa.)

The Hamburg outlet formerly 6.115 has moved to 7.290 where it sometimes suffers bad "ham" interference:

Munich stations relaying "Voice of America" broadcasts are scheduled-Munich III, 6.080, Munich IV, 7.250, Munich II, 9.540, and Munich I, 11.870, 1100-1700; Munich III beams to Europe in general, the others to Eastern Europe.

Pearce, England, reports Radio Munchen, Nuremburg, on 6.160 with news in German, 1000; now has program different from that on 6.080; during period in German, to 1100, mentions "Hier ist Berlin." which call is also heard on 6.080 in the 1700-1800

FOVA, "Den Danske Brigade-Radion," has transmission on 6.225 week-days 2300-0000 (Sundays 0000-0100), 0600-0700, 0900-1100, 1300-1400; Thursdays runs 1300-1645 in last period. QRA is Den Danske Brigade i Tysk-(Continued on page 191)

SAVE ON SURPLUS



TIMERS \$2.95!!

Cramer timer with Veeder counter in hours and 1/10 hours to 9999.9. 110v. 60 cycles, a.c.

T-102-FILAMENT TRANSFORMER

115v. 50/60 cy. primary, 5v. @ 10A. secondary. 35 KVA test with standoff socket for 872, 250R, 371 or similar rectifiers. American Trans-\$12.50 former Co. Spec. 29106.......

PL-114 plug for BC-312, BC-342, BC-\$1.35

PR6N FIXED FREQUENCY RECEIVER

5 1.F. stages, || tubes. Xtal controlled, 3.5 to 10 Mc. depending on Xtal. 12-14v. dynamotor. With tubes, Xtal and dynamotor, excellent. \$19.95 condition

SIGNAL GENERATOR



I-198-A. Frequency range 7 to 15 Mc. Multiplies into 20 and 10 meter bands. Modulated and attenuated 115v. and attenuated 115v.
power supply. Easily converted to other ranges.
Can be used as frequency meter.

LIKE NEW \$14.95

SCR-284-TRANSMITTER-RECEIVER

3.5 to 5 Mc. Medium Power Transmitter and Sensitive Receiver. Makes an ideal 80 meter mobile receiver, for phone or CW Transmitter-Receiver unit, in Very Good used condition, with \$17.95 tubes

Many other items. 25% cash with order. Bal. C.O.D.

EMMONS RADIO SUPPLY

405 - 10th STREET

DAKLAND, CALIF.

Phone TWinoaks 3-9103

AMSCO'S NOVEMBER SPECIALS

PHOTO-CELL AMPLIFIER 100 LEFT



110 V. 60 cy. Drawer type. Has milliammeter on front panel. Complete with tubes - 6V6, 6J7, 45. 80 and VR105.

\$**9**95

PARABOLIC REFLECTORS



2-way telephone set for installation adjustments and all 2-way communication

Set consists of head and chest units (2 each). Limited quantity, special

only \$695 PER SET

3 TUBE PHONO AMPLIFIER

AC/DC. Uses 1-35Z5, 1-12SQ7, 1-50L6. Set complete with all parts and schematic \$2.95

20 WATT AMPLIFIER

Build your own High-fidelity Amp. Has mike and Phono. Input. Tubes 1—5U4G, 1—6SI7. 1—6SN7. 2—6V8 Push-Pull. Universal Output. Schematic Diagram all parts and tubes

AMERICAN SALES CO. Chicago 9, III. 1811 W. 47th St.

METERS

0-100 ma 2" Round \$1.95 McLintock

00 amp-6 volt DC 4½" square scale complete with 100 amp shunt as illustrated ...



2.95

CHOKES							
SMOO	THING	SWIN	IGING	EACH	TYPE		
Туре	Ну	Type	Ну	MA	Price		
C-80	10	C-87	4-16	150	\$2.70		
C-81	10	C-88	4-16	200	3.45		
C-82	10	C-89	4-16	250	5.35		
C-83	8	C-90	3-14	300	5.85		

All Above 3000 Volts Insulation

DM--43A DYNAMOTOR



SURPRISE OFFER

Add \$1 to any order you send and get 10 boxes of R.C.A. Parts.

23.00

POWERSTAT VARIABLE TRANSFORMERS

Type 20: 115 V. input, 0-135 V. output \$12.50 @ 3.0 amps. 0.4 KVA..... Type 116: mounted; 115 V. input, 0-135 V. output @ 7.5 amps. 1.0 KVA... Type 116U: unmounted; 115 V. input, 0-135 V. output @ 7.5 amps. 1.0 KVA Type 1126: 115 V. input, 0-135 V. output @ 15.0 amps 2.0 KVA......

Type 1226: 230 V. input, taped at 115 V. 0-270 V. output @ 9.0 amps 2.4 KVA

VARIABLE CONDENSER

19.00 SCOPE OR TELEVISION TRANSFORMER

46.00 Primary 115/230 VAC 60 cycles 355 V. @ 250 Ma. 710 V. @ 200 Ma. 710 V. @ 200 Ma. 710 V. @ 200 Ma. 710 V. @ 20 Ma. 710 V. @ 2 Ma. 710

1 18.00 Fully shielded. A big special, only.....

\$9.95

CORNELL-DUBILIER **TYPE EB 9160**

16 Mfd. 450 W. V. Electrolytic in can with mtg. nut. Special 79c

POTENTIOMETER WIRE

WOUND

100,000 ohm 00,000 ohm. orecision nade. G.R ype. 25 watt. ½" diameter. Brand New.





SELSYN MOTORS

115 Volt AC 60 cycles. Transmit-ters only. Can be used to turn small beam antenna or as indicators only. \$\frac{3}{2}\times Diameter x 5 \frac{5}{2}\times High. Ship-ping Weight 10 lbs. Special per

\$5.95

TUBES

3C24 Triode 100 Watts output: 6.3 Volts 3 amp. Filaments 2000 Volts plate @ 75ma. \$3.50

2x2/879 Rectifier 2.5 Volts 1.5 amp

.49

PLATE TRANSFORMERS

For Small Transmitters, DC Voltage Ratings are Approx. Values Obtained at Output of a 2 Section Choke Input Filter, Using Mercury Vapor Rectifier Tubes. Pri. is for 115 V, 60 cy.

Гуре Мо.		Sec. Rms.	Sec. DC	DC	Dimensions		Price	
ур	140.	Volts	Volts	Sec. MA.	H	_W	D.	Each
P	57	660-660† 550-550	500 400	250	4 5/11	313/16	4 3/8	\$5.55
P	58	1080-1080 500-500	1000*	125 150	4 5/8	313/16	5	7.20
P	59	900-900 800-800	750 600	225	4 5/8	313/16	5 ½	6.00
P	67	1450-1450	1200 1000	300	5 3/4	61/8	4	17.85
P	68	2100-2100 1800-1800	1750 1500	300	5 3/4	61/8	4 1/4	21.30

* For dual operation with simultaneous use of both sec. ratings. † Has 40-volt bias tap

FILAMENT TRANSFORMER

Primary 115/250 volt 60 cycle. Secondary 5 volts at 15 Amps., 5000 volt insulation. Swell for 35T, 75T, 1101TH, 250TH HK-54 etc. Completely sheldled dimensions 4¼ x 5 x 5½. Net Weight 10 lbs. \$3.95 Special

2.40 6.3 Volts C.T. @ 3 Amps. 2500 Volt 1.65 RMS Type 16.

10 Volts (1 @ 10 Amps. 3000 Volt RMS Type 316 4.50

SHURE X-TAL M!KE & STAND Made to list for \$16 00 Our Special Price \$5.50

HEINEMAN CIRCUIT BREAKER Magnetic Type 5 Amp. 95c Size

SOCKETS

Low Loss Steatite Wafer Sockets for 829 73c S32, and S12 TubesEach

PLATE TRANSFORMER

Primary 115/230 Volt, 25-40 excl-secondary 820 Volts Center Tapned at 775 Ma. Hardly any voltage drop at 950 Ma. Completely shielded, Dimensions 6% x 6% x 74s. Net weight 36 bs. Special \$7.95



OIL FILLED CONDENSERS

1	Mfd 600 Volt D.C. Sprague S.	.40
3	MIG. 1 000 Volt D.C. Tobe	ca
1.30	and 400 Volt D.C. Bathtub Each	.19
	10 10r	.50
13.7	Mfd 10 000 Volt D C C D	,98
ī v	11d 750 V Speaking	3.95
Du	1 .I Mfd. 600 V. CD Type DVR each	.25
1	er 100	00.0
	8 7.5 9 1 M	1 Mfd 600 Volt D.C. Sprague \$ 8 Mfd 1,000 Volt D.C. Tobe 5. Mfd 600 Volt D.C. Bathtub Each 10 for 7 Mfd 330 Volt A.C. G.E. 2 Mfd 10,000 Volt D.C. C. D. 1 Mfd 750 V. Sprague 10ual 1 Mfd 600 V. CD Type DYR. each 10rd 100 V. Sprague 10ual 1 Mfd 600 V. CD Type DYR. each 10 Fer 100

BIAS TRANSFORMER TYPE KS 8779

Completely shielded, Insulator Terminals.
Primary 115 Volts 60 cycle
Secondaries 180 V. @ 20 Ma.
300 V. @ 20 Ma.
6.3 V. @ 1.2 amps.
5.1 V. @ 7 amps.

\$1.95 Special.

STANDARD STEEL CHASSIS

\$2.22		Crackle	Black	3	x	17	X	13	
2 50									
1.86	, ,,	Crackle	Black	3	x	17	x	11	
	inch steel	01 1/16	Made						

SMALL ITEMS YOU MAY BE LOOKING FOR

Shielded Phone Plug	. \$0.30
10 for	
Arc 5 Banana Plugs. Per Doz	10
Per 100	
1/4 Amp. 3 AG Fuses. Per Doz	
1 Amp. 3 AG Fuses. Per Doz	
1/100 Amp. 8 AG Instrument Fuses.	
Per Doz	50
110 V. Pilot Assembly	39
6 V. Pilot Assembly	19
1/4 Watt Neons Double Contact	
Bayonet Base	20
Per 100	

If not rated 25% with order, balance C.O.D. All prices F.O.B. our warehouse New York. No order under \$2.00. We ship to any part of the globe.

LEEDS RADIO

Dept. RNII **75 VESEY STREET** COrtlandt 7-2612, New York City 7

HEAVY DUTY CHOKE

6 Henries at 550 Ma. 28 Ohms DC Resistance, voltage insulation. Completely shielded. Dim 5½ x 4½ x 5%. Net Weight 15 lbs. Dimensions \$4.95 Special

RELAYS-CS DIFFERENTIAL

Dual coil with armature pivoted between coils. All contacts normally open. Operates 220-250 Volts. 8000 0hims each coil, contacts S.P.D.T. Controls rated 2 amps. at 110 VAC. Ideally suited for balanced or bridge type circuits where limited current or power is available. Will withstand 12 G Vibration up to 60 cycles at 35,000 feet altitude. Special 88c



MULTIPLE CONTACT

Telephone Type #882-2 windings. Each 125 ohms. #881 — Single winding. 12500 ohms.

49c

WIRE

No. 10 Copper Enamel, 100 Ft.	51.75
	1./
No. 12 Copper Enamel, 100 Ft.	.25
Longths Each No. 14 Copper Enamel, 100 Ft.	. Z :
No. 14 Copper Enamel, 100 Ft.	-83
Lengths, Each	.0.
300 Ohm, Twin Lead Plastic covered, per	.95
100 Ft	.75
RG-59U 72 Ohm Coaxial Cable, 7c per	6.75
Ft. per 100 Ft	0.15

BUILD 15 RADIOS

ABSOLUTELY NO KNOWLEDGE OF RADIO NECESSARY YOU NEED NO ADDITIONAL PARTS!

THE PROGRESSIVE RADIO KIT is the ONLY COMPLETE KIT

Operates on 110-120 voits AC.

D.C. Contains everything you need. Instruction Book, Metal hassis. Tubes. Condensers, Resistors and all other neckning and parts. The 36-page Instruction Book Metal for the second parts. The 36-page Instruction Book with a simple one-tube detector receiver. Each including an approximation of the second parts. The 36-page Instruction Book with a simple one-tube detector receiver. Each including an approximation of the properties of the second parts. The 36-page Instruction Book with the second parts of the second parts. The 36-page Instruction Book with a simple one-tube detector receiver. Each including a professional manner. The first circuits of 1 tube nine rectifier, gradinity grow more circuits of 1 tube nine rectifier, examples of radio sets acceptance to the properties of the second parts. The Sets start with simple including the properties of the page 1 tube page 1 tube page 2 tube page 2 tube page 3 tube 1 tub

WE PAY POSTAGE ON PREPAID ORDERS-C.O.D. ORDERS SHIPPED COLLECT



RECHARGE your AUTO BATTERY with the NEW AUTO RADIO with Built-In BATTERY CHARGER AND POWERIZER FOR ELECTRIC SHAVER

Sensational Features

Powerful 6-Tube radio • 3 Gang Condenser • Extra R.F. Stage (for increased sensitivity) • Large P.M. Speaker • Single Compact Unit • Easily Installed • Charges through radio • Simply Plug radio cord Into 117 v. A.C. electric Outlet • Makes winter starting sure • For electric shaver • Just plug shaver into radio extension cord.

List Price \$4995

Automatic AUTO RADIO

Tops in car radios, now at a new low price! Six-tube superheterodyne with steady, full-toned reception. Mounting brackets included for easy installation in your car. Don't miss this big bargain!

Six Tube Superheterodyne • Three Gang Condenser
Powerful Long Distance Reception • Fits All Cars, List 220 OF Easy Installation . Mounting Brackets Included

List \$39.95







TOM THUMB BIKE PORTABLE RADIO

TELESCOPIC ANTENNA
 EASY MOUNTING

POWERFUL RECEPTION
 BEAUTIFULLY FINISHED METAL CASE

Can be mounted on bicycle or carried as a personal portable radio. Supplied complete with all bicycle mounting hardware and telescopic antenna. Simple mounting—duckty detachable. Whip antenna, slide rule dial, vernier tuning, full size Alnico No. 5 speaker, operates on inexpensive flashight cells and standard 67½ volt "B" battery. Attached handle for ease in carrying as a regular portable. Light weight case, beautifully hammertone finished. Mounting to the cooking device. Size 7½x 4¼x3½. Weight 3 lbs.

ORLY

S1747

S24.95

LESS BATTERIES

SEND FOR YOUR FREE DEALERS ATTENTION RADIOMEN! CATALOG AND PRICE LIST TODAY!

• RADIO KITS • AMPLIFIER KITS • FM COIL & CONDENSER KITS • RE-SISTOR KITS • CONDENSER KITS • RADIO TOOL KITS • FM-AM CHASSIS • SPEAKERS • RADIO PARTS • PORTABLE RADIOS • CAM-ERA-RADIOS • TUBES • AUTO RADIOS • HOME RADIOS • TELEVI-SION SETS . TELEVISION CABINETS . TEST EQUIPMENT . FM TUNERS

PROGRESSIVE ELECTRONICS CO.

Dept. RN-15

497 Union Ave., Brooklyn 11, N. Y.




TELEPHONES

Now—Delu Ne quality telephones incorporating latest improvements in design and technique. No scrap parts—but real honest to goodness first class material and finest workmanship. Lowered costs due to increased volume make possible this special low price of \$14.50 pair of either

WALL MODEL





Within the Industry

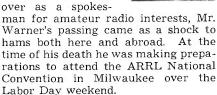
(Continued from page 28)

Kende who for the last five years served as assistant export manager in charge of dealer business for Montgomery Ward & Co. He will maintain headquarters at Admiral's Chicago plant. A sub-office will be set up at the Admiral Corporation New York City Distributor Division. In addition, all company distributor facilities will be utilized in the New Orleans, Los Angeles, San Francisco, Seattle, Boston, Philadelphia, and Baltimore areas.

KENNETH B. WARNER, WIEH, secretary and general manager of the American

Radio Relay League and editor of the ARRL's official organ "QST" passed away September 2 at his West Hartford home, of coronary thrombosis.

Known the world



Mr. Warner, who was born in Cairo, Illinois, celebrated his 25th anniversary as managing secretary of the League in 1944. He was a member of the Institute of Radio Engineers, and an honorary member of many amateur radio societies. In 1925 Mr. Warner helped form the International Amateur Radio Union, and a few years later, the IARU was changed to its present form-an international association of amateur radio societies. From that date, as secretary of the headquarters society of the Union, Mr. Warner functioned as secretary of IARU.

In his death radio amateurs have lost a friend and champion. RADIO & TELEVISION NEWS joins his many friends in extending our sincere sympathy to his family and associates.

THE J.F.D. MANUFACTURING CO., INC. of Brooklyn has announced the formation of the J.F.D. Antenna Installation Department.

The department will offer free advice to all servicemen in the analysis and solution of their TV-FM antenna installation and reception problems. This new service is unique in being the first department of its kind supported by an antenna manufacturer for the sole benefit of its customers.

The new service is an outgrowth of the company's antenna installation forums which are now being conducted in television centers all over the country. Mr. Friedman will be in charge of the newly-created depart-

Inquiries from servicemen should be addressed to J.F.D. TV-FM Antenna Installation Service Department, c/o The J.F.D. Manufacturing Co., Inc., 4110 Fort Hamilton Parkway, Brooklyn 19, New York.

A. C. GABLE has been appointed division engineer for the Industrial and Transmitting Tube

Transmitting Tube Division of General Electric Company's Tube Division.

In his new position Mr. Gable will be responsible for the division's design and application engineering and



standardizing activities. He was formerly assistant engineer of the division and has been associated with *Gen*eral Electric since his graduation from Georgia Tech in 1929.

He was transferred to the Vacuum Tube Engineering Department in November of 1930 and became a section leader on rectifier tubes in 1931. Responsibility for ignitron and thyratron engineering was added later. He continued in that work in the Tube Division until he was given a new assignment as administrative assistant.

AMY, ACEVES & KING, INC. of New York City has been awarded the contract to provide television outlets in all 3008 apartments of the new Fresh Meadows Rental Housing Development at Flushing, New York.

This installation will provide television, AM and FM outlets for all apartments in the 2 thirteen-story, 68 three-story, and 70 two-story buildings in the new housing project of the *New York Life Insurance Company*.

The company's master antenna systems will provide tenants complete television coverage without the usual arrays of many antennas and lead-ins on the exterior of the buildings. All that will be required of the television set owner is to plug in the set's antenna connection into the built-in wall receptacle.

JAMES M. KERBEY is the new general manager of operations for Krich-Ra-

disco, Inc., wellknown New Jersey firm of distributors.

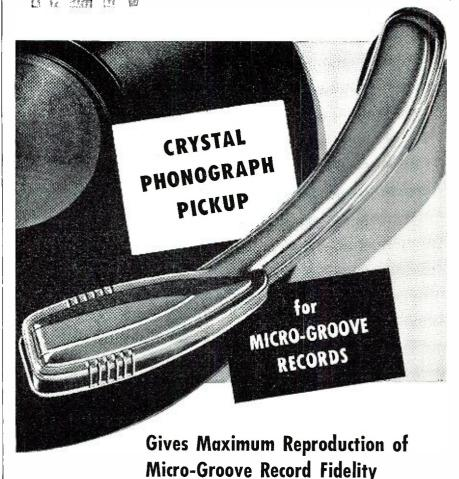
Prior to joining Krich-Radisco, Mr. Kerbey was senior partner in the firm Kerbey, Cook and Lamson, industrial engineers of Phila-



delphia and Manila. In 1944 he was appointed manager of accounts and finance of the International Division of *Radio Corporation of America*. Just after VE Day, he was loaned by *RCA* to the government to serve as executive secretary to the Foreign Ecomonic Administration, which had as one of its projects, the setting up of controls for the management of the German electronics industry.

November, 1948

SHURE "900MG"



The Shure "900MG" Pickup is an ideal instrument for tracking on the new micro-groove records. It tracks at 6 grams... uses a special offset osmium-tipped needle with a point radius of only .001"... and has an output of 1 volt! The Shure lever system has been adapted in the development of this new pickup—providing a high needle compliance. Listen to it—you will be thrilled with the results!

Model "900MG"

Code: RUZUZ

Shure Patents Issued and Pending. Licensed under the Patents of the Brush Development Co.



SHURE BROTHERS, Inc.

Microphones and Acoustic Devices

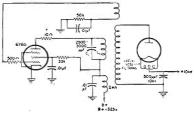
225 W. HURON ST., CHICAGO 10, ILL. . CABLE ADDRESS: SHUREMICRO

133

NEW! CORONA-FREE RF FILAMENT TRANSFORMERS FOR TELEVISION AND NUCLEAR RESEARCH



TYPICAL IOKY CIRCUIT SHOWING USE OF CORONA-FREE RF FILAMENT TRANSFORMER



This unit is designed to operate in conjunction with RF step-up coils of approximately 200 KC frequency, solving the problem of research workers and experimenters in the construction of CORONA-FREE HIGH VOLTAGE RF POWER SUPPLIES. Ideal for use with our 10KV coil. To obtain 20, 30, 40 KV—or higher voltages—merely use doubler, tripler or quadrupler circuits. To obtain still higher voltage, additional cascade units can be added.

These Corona-Free RF Filament Transformer Units are provided with diagrams and instructions.

A PRECISION-MADE PRODUCT ACTUALLY PRE-TESTED IN CIRCUITS

AVAILABLE FOR IMMEDIATE DELIVERY! 25% Deposit With Order. Balance C.O.D.

HIGH-VOLTAGE COILS!

| 15KV-25KV-30KV | Prices sent on request. Write-phone today for yours!

Proneers in Projection Television SPELLMAN TELEVISION CO., INC. 130 WEST 24th STREET * NEW YORK 11, N. Y. From 1941 to 1944, Mr. Kerbey was director and vice-president of *RCA-Victor Argentina*, Buenos Aires. He has also served *RCA* in China and Japan as well as vice-president of the *RCA Victor Distributing Corporation* in Chicago.

JAMES I. MINTEER has been elevated to the post of secretary of *Stewart*-

Warner Corporation of Chicago succeeding the late A. R. Benson.

Mr. Minteer has been assistant secretary and assistant treasurer of the corporation since 1943. He joined the



company in 1942 as fiscal agent of the Green River Ordnance Plant at Amboy, Illinois, the government munitions plant operated by Stewart-Warner during the war.

He formerly owned his own mortgage, real estate, and insurance business in Chicago following several years of banking work as trust department manager and subsequent bank liquidation duties for the Illinois State Auditor's Office.

TELEVISION FUND, INC. was recently organized in Chicago to operate as an open-end investment company specializing in securities in the field of television, electronics, and radio.

Television Fund, Inc. was conceived as a "logical medium for participation in the future of the television industry, which we regard as the most dynamic growth potential available to the American investor," according to Chester D. Tripp who heads the group.

The organization is retaining both an advisory board and a technical consultant in order to keep posted and informed of developments within the television field. George P. Adair, formerly chief engineer of the FCC, Dr. William L. Everitt, head of the Department of Electrical Engineering at the University of Illinois, and Dr. Frederick E. Terman, dean of the School of Engineering, Stanford University are serving on the advisory board. The technical consultant to the fund is *Television Associates*, *Inc.*, of Chicago.

JOHN P. KEARNEY, is the newly appointed sales manager of the Industrial and Electronics Division of Kimble Glass, Division of Owens-Illinois Glass Company.

Mr. Kearney, a graduate of Fordham University, has been closely associated with glass development in the industrial and electronic fields. During the war, as a Navy lieutenant, he was assigned to handle glass problems on electronics for both the Army and Navy in which capacity he supervised developments, designs, and tests. He wrote the joint Army-Navy specifications for cathode-ray tubes and glassware which are still in effect. He also served as a member of the major in-

NEW! SUPER-TRACER by Precision Electronics

Speeds F.M. and Television Servicing



Highest Gain (12,000)—Lowest input capacity (2mmf, no detuning effects)—20 cycles to over 300 MC—Output meter jack for visual readings—5" speaker checks for hum—locates noise, checks antennas in auto radio work—Model 201 complete with Polystyrene Tip Probe, \$29.95

Write for our catalog on this and other electronic instruments, parts, supplies, etc. Dept. P-11.

RADOLEK CO.

601 W. Randolph St.

Chicago 6, III.

ELECTRONIC SALES Geatures

"UHF" COAXIAL CABLE CONNECTORS

	- 8	3 SERIES	Pri	
No.	An. No.	Description	Each	More
83-1SP	(PL259)	Plug	\$0.28	\$0.22
83-ISPN	(PL259A)	Plug		.22
83-168	(UG176U)	Reducing adapte for RG 29, 55 ar	ıd	
		58U. Use with 8 ISP or 83-ISPN.		_12
83-1R	(S0239)	Receptacle		.28
83-1AP	(M359)	Angle Plug		
		adapter	28	.22
83-IT	(M358)	Connector	. 1.25	.98
83-22 R	(UG103U)	Receptacle	45	.35
83-22SP	(UG102U)	Plug	45	.35

We carry a complete stock of "A. N." and "U. G." series connectors. Call us for your needs.

COAXIA	L	CA	B	L	E	S			
RG8Uper	1000	ft					. \$	40	.00
RGIIUner	1000	tt				40	🦫	υU	.UU
RG12Uпег	1000	ft					\$1	75	.00
RG18Uuer	1000	ft					. \$3	20.	.00
RC22II ner	1000	ft					- 81	25	በበ
RG29Uner	1000	ft					S	37.	.50
RG58Uper RG59Uper	1000	ft					\$	59.	.00
RG59Uper	1000	ft					\$	45.	.00
RG62Uper	1000	ft					\$	45	.00
RG62Uper Prices based on min	imum	qu	an	tit	У	of	50	0'	of
	a type	e.							- 17

400 CYCLE TRANSFORMERS

Hermetically Sealed
Primary 115 V. 400 cycles:
Sec. #1 6.3 V. @ 9.1 Amps.; sec. #2 6.3 V.
CT @ .65 Amps.; sec. #3 2.5 V. @ 3.5 Amps.;
sec. #4 2.5 V. @ 3.5 Amps.
Primary 115 V. 400 cycles:
Sec. 2100 V. @ .027 Amps. \$5.95 ea.

IFE ELECTRONIC SALES

91 GOLD STREET, N. Y., N. Y. TELEPHONE DIGBY 9-4154-5



November, 1948

CINCINNATI 2, OHIO

Dept. 374

909 Broadway,

ADDRESS

CITY

SAVE S ON RADIO SURPLUS

U. S. SIGNAL CORPS 5 METER SHORT WAVE XMTRS.

5 METER SHORT WAVE XMTRS.

(72.2Mc) XMTRS and TUBE only, less mike, batterles and antenna. One 1½ volt dry cell and 67½ volts of B operates it. Just attach di-pole, key or mike, connect the batterles and it's ready to use. Signal Corps spec, wired with silvered wire, mica condensers, and precision resistors. Highly stable circuit with Lo-Loss silvered inductance. (Adjustable padder) Schematic supplied. Converts easily to walkie-talkie and Ham bands. \$3.25



GENUINE SIGNAL CORPS FEATHER-WEIGHT HEADPHONES WITH CORD AND PLUG 2000 OHMS-8000 OHMS IMPEDANCE \$1.00

NATIONALLY KNOWN OIL FILLED FILTER CONDENSERS -MFD-2000 volts. 95c ea. -MFD-1000 working volts. 4 for. \$1.00

FAMOUS BRAND RECORD CUTTING HEAD

These units are all Brand new and were made for a nationally advertised manufacturer to be in their quality Home Recording Radios. Size 13×27% ready to fit your cutting arm or bracket. SPECIAL. \$2.95

3 BAND ALL-WAVE DIAL 6" DIAMETER 750

W-L—10 W. I,000 ohm POWER RHEOSTAT

5-6 PRONG WAFER SOCKETS ... 2250 per C
100 ASST. SOCKETS ... 5-6-7—CCTAL
1,000 OHM WIRE WOUND POTENT S3.50 per C
1,000 OHM WIRE WOUND POTENT ... 450
1,000 OHM WIRE WOUND POTENT ... 450
1,000 OHM WIRE WOUND POTENT ... 490
100 KHIELDED ... 490
100

NEWARK SURPLUS MATERIALS CO.

GEN. ELEC.. WESTINGHOUSE, etc., 60 CYCLE WATT HOUR METERS, slightly used, perfect condition, same as used in your home. 110-125 volts.

5 Amper......\$3.50 10 Amps......\$4.50

PHILCO MAGNETIC RELAY TAP SWITCH. Operates on 6 V DC— 15 V AC. When contact is made relay operates rotary contacts switch to 20 different contacts.

Philico rotary tap tone control, 3 position, including condensers. Only 1 wire to connect to grid of audio tube. 1/4" shaft, 25c

Grind your own crystals—Pure Brazilian Quartz, all sizes and thicknesses—1/2 lb. package......\$1.00

340 degree dial with 10 push button attachment—1/4" shaft—ideal for Xmitters—Sig Gen. or Osc.......49c

RCA Band Switches—
3 gang 3 posit, 3 band....30c | HIGH FREQUENCY
5 gang 5 posit, 4-5 band...40c | BUZZER......39c

Signal Corps V.T.2 receiving tubes—per doz...\$1.00

| MAGNAVOX- | 12"-900-1100 ohm Dynamic speakers | \$3.95 | 5"-450 ohm AC-DC dynamic | \$1.49 | 6"-P.M | \$1.49 | 5" SM OHM RCA SPEAKER | \$1.00

Spagnetti Assortment-Approx. 75 ft..........75c

30-WATT-6L6 BEAN POWER AMPLIFIER KIT. Complete kit of parts with all necessary parts-Tubes—Ready to assemble and wire. Plate supply-is provided by an oversize extra heavy transformer—(1) Filament supplied by an extra heavy transformer filter, bypass and filter condensers. Sockets all ready mounted on switch are provided. Circuit is the latest type of phase inverter system using 1-523, 2-6L6, 1-6C5, 1-6SJ7, 1-6N7. Chassis has ample room to work on or add more tubes-terminal strips for mounting resistors. Sockets all results of the second of th

TUBES-68N7-45c; 54-39c; 2A7-39c; 55-39c; 117L7-59c; 27-25c; #15, same as #224-20c; 01A-25c: 31-20c; 85-25c.

DRY ELEC. FILTER COND. ASST. CONTAINS 10
PIECES ALL BRAND NEW 150-450V......\$1,10
6 ASST. WET ELECTROLYTIC CONDENSERS....\$9c

RADIO EXPERIMENTER'S SURPRISE PACKAGE—CON-TAINS BYPASS & FILTER CONDENSERS, SHORT WAVE TUNING UNITS, POWER AND AUDIO TRANS-FORMERS, SOCKETS, RESISTORS, CHASSIS HARD-WARE, OVER 20 LBS. OF VALUABLE PARTS. . S4.95

HEAVY DUTY SHIELDED GENERATOR CABLE, 314" Long. WILL CARRY 35 AMPS-3 WIRE. DRILLED CHASSIS FOR 5-6 tubes 7"x10"x114" 25c ADVISTABLE, CODE INTERFERENCE WAVE 374 ADVISTABLE, CODE INTERFERENCE WAVE 39c ADVISTABLE, CODE AND THE ADVISTABLE ADVIS

MOTOROLA AUTO RADIO VIBRATOR TRANSFORMER
FORMER
F

MINIMUM ORDER \$2.00-NO C.O.D. SHIPMENTS-PLEASE INCLUDE POSTAGE 324 Plane Street Dept. OC Newark 1, N. J.

WANTED

Teletypewriters complete, components or parts. Any quantity and condition.

Box 469, c/o Radio & Television News 185 N. Wabash Ave. Chicago 1, Illinois

BARGAIN BUYERS SYNDICATE CATALOG **RADIO**

BLUE PLEXIGLAS SCREENS FOR TELEVISION 7 x 9" lists for \$3.25

Prices on other sizes by request Dealers and Distributors Invited

ABERDEEN AUTO PARTS Box 283-N, Aberdeen, Maryland, Phone 258 ternational vacuum tube development committee during the war.

He joined the Libbey Glass Division of Owens-Illinois Glass Company in 1946 and transferred to the Kimble Glass division in 1947 as Eastern division sales representative.

> * * *

RAYTHEON MANUFACTURING COM-PANY has purchased at a cost of \$1,-082,300 certain government facilities constructed during the war at Waltham, Massachusetts.

The facilities include four major and several minor buildings containing approximately 348,000 square feet of manufacturing, engineering, and storage space, including the war-built Power Tube Building. The equipment comprises specialized power tube manufacturing and test facilities, as well as standard machinery, engineering, and office equipment.

Terms of sale require Raytheon to give the United States a 20 year right temporarily to take over the facilities, if needed for national defense purposes. This right may be exercised, however, only if Raytheon is unwilling or unable to do the work for which the facilities are needed.

* ERIC R. SLAYTON has joined Audio Development Company of Minneapolis as

sales manager in charge of promotion and distribution of the company's line of electronic and hearing test equipment.

Mr. Slayton came to ADC from Radio Corporation of

America's Victor Division in Philadelphia where he was group sales manager for microwave relay and channeling equipment. His background also includes 20 years of sales and commercial engineering experience with the Bell Telephone System.

He received his engineering degree at Pratt Institute and did graduate work at Yale.

F. P. BARNES has been appointed assistant to the manager of sales for the Transmitter Division of General Electric Company's Electronics Department.

A graduate of Stanford University. Mr. Barnes joined General Electric in 1937, taking the Engineering Test Course in Schenectady. He subsequently spent a number of years in Seattle, where he specialized in industrial electronics and radio communications for G.E.

Well-known in radio and electronics on the West Coast, he taught courses in industrial electronic engineering and radio engineering at the University of Washington. Since January of 1945 he has been a Western District representative for the Electronics Department, covering northern California, the Northwest, and Rocky Mountain areas.

-30-

Television Receivers

(Continued from page 72)

Marker pips, generated by an auxiliary AM signal generator, then permit exact determination of the location of critical response points, such as the video i.f. carrier and the trap circuit frequencies.

The alignment procedure of the video i.f. system starts with the precise adjustment of the several trap circuits. The method is quite simple and readily effected. Place the vacuum tube voltmeter across the video second detector load resistor and the AM signal generator to the control grid (and chassis) of the mixer tube. Set the generator to one of the trap frequencies and then adjust the proper trap until the vacuum tube voltmeter indicates a minimum reading. The minimum point should be quite sharp because only one frequency or, at most, a narrow band of frequencies is to be attenuated. For each trap circuit, the generator should be set to its frequency and the trap frequency adjusted until the meter indicates minimum passage of the signal through the circuit or maximum attenuation.

An alternate method but one which is not as sensitive as the foregoing is to adjust each trap while observing the results on the face of the picture tube. The vacuum tube voltmeter is not required now. This method operates as follows. Connect the signal generator to control grid (and chassis) of the mixer tube, as in the above method. Increase the generator output until a series of horizontal black bars appear on the screen. Adjust the proper trap (the one for which the signal generator is set) until the bars disappear. Follow the same procedure for each trap circuit.

The trap circuit adjustments should be checked again after i.f. coils (or transformers) have been aligned because of the interaction between these circuits. However, as a start, the foregoing trap alignment must be undertaken.

We are now ready to start the alignment of the video i.f. system itself and the method employed will depend upon the type of system found in the set.

Stagger-Tuned Systems

In stagger-tuned systems, it will be remembered that each coil is peaked to a different frequency, the over-all response being the sum of the responses of the individual coils. To align this system, we first peak each i.f. coil to the frequency specified by the manufacturer. This is accomplished by connecting an AM signal generator to the control grid of the mixer stage and placing a vacuum tube voltmeter across the load resistor of the video second detector. The scale to use is the d.c. volts scale—generally not exceeding 10 volts. For each coil, the generator is set to the frequency November, 1948



On every count the new Turner Model 20X has won the vote of users. Response to voice and music pickups is smooth and even over a desired range of frequencies. Output level is remarkably high. Engineered for dependable service indoors or out with high quality moisture sealed crystal circuit. Light in weight, natural to hold, and most convenient to use. It is equipped with hook ring for hanging. Attractive case is finished in rich baked brown enamel. And the price, complete with 7 ft. cable is exceptionally low.

Write for Complete Microphone Literature

THE TURNER COMPANY
900 17th Street N. E. Cedar Rapids, Iowa

Crystals licensed under patents of the Brush Development Co





VEE-D-X has your mber

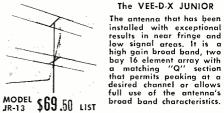
an Antenna to fit your specific need

Now, the VEE-D-X line of antennas includes three models — each designed to give you the highest gain and maximum operational performance possible. Choosing the right antenna will make the difference between high quality, year round pictures or spotty seasonal reception. Your best buy is VEE-D-X.

For Primary Areas



For Near Fringe or Weak Signal Areas



For Long Distance Reception and Extremely Weak Signal Areas

The VEE-D-X SUPER The VEE-D-X SUPER
The antenna that has put
TV in homes where it was
thought impractical and
impossible. The high gain
of the SUPER has proved
that good reception far beyond the so-called fringe
area is possible. The
VEE-D-X SUPER is a 4
box-32 element grow that VEE-D-X SUPER is a 4 bay-32 element array that is completely broad band. Its sensitive matching "Q" section provides maximum efficiency in TV reception. No other antenna has so many features. MODEL \$129.50 LIST

LaPOINTE-PLASCOMOLD CORP.

Adds more vision to television SECRETARY STATES

UNIONVILLE, CONN.

specified by the manufacturer and the tuning slug rotated for maximum indication on the vacuum tube voltme-

To run an over-all check on the system connect the output leads of the sweep signal generator to the same points as the AM signal generator. (Note: The AM signal generator remains in position. It will now serve to provide marker signals). In place of the v.t.v.m. we connect the vertical input terminals of an oscilloscope. The sweep generator is adjusted to sweep a band 6 mc. wide, encompassing the complete video i.f. response (25.75 to 21.75 mc. in *RCA* sets, for example) plus frequencies above 25.75 mc. and below 21.75 mc. In this way we are certain of observing the full response. When the equipment is in operation, the response pattern of the circuits under test will appear on the scope screen. (A detailed discussion of the proper methods of utilizing the various types of sweep signal generators and oscilloscopes in aligning television receivers is given on page 46). Check the shape of the curve against the one recommended by the manufacturer in his service bulletin. Check each of the end points of the response curve and the trap frequencies by changing the frequency of the AM signal generator to the frequency of each of these points. Note where the marker pip appears on the response curve and then check with the manufacturer's curve to see if the pip is where it should be.

If any slight adjustments are required, they are made with the sweep generator on so that the effect on the over-all curve will be instantly observed. However, if the curve differs considerably from the recommended curve, it is best to realign the system again.

At no time during the alignment procedure of stagger-tuned systems is it necessary to observe the response of any of the individual stages. Keep the sweep generator output low enough to prevent overloading of the video i.f. amplifiers. If the generator output is too high, it will result in an erroneous appearance of a very flat curve. The proper level is indicated when the 'Output" knob of the generator can be made to vary the amplitude of

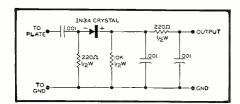


Fig. 7. Circuit of a suitable probe detector.

the response curve on the scope screen without appreciably affecting its shape.

Another important precaution to observe is to prevent the marker frequency from distorting the shape of the video response curve. This can happen when the output voltage from the marker generator is too high. Keep this voltage as low as possible.

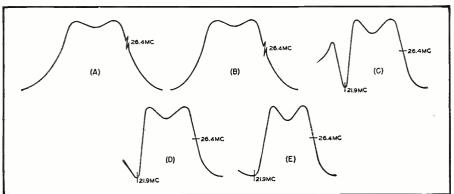
Transformer and Complex-Coupled Networks

When complex and transformer coupling networks are found in the video system, peaking of the individual coils cannot be employed. This is because each stage possesses essentially a 4.0 mc. (or better) width. Under these circumstances, stage-by-stage alignment is required. There are, however, two ways of accomplishing this. In one method, the oscilloscope is connected across the load resistor of the video second detector and the sweep generator travels from the grid of the final video i.f. amplifier back toward the mixer, pausing at each stage while the alignment is carried out. In this method we add to the response curve until, when the sweep generator reaches the mixer, the curve obtained on the screen is the over-all video i.f. response.

In the second method, the response for each stage is viewed individually, with the sweep generator and the oscilloscope moving back toward the mixer together. As a final check the over-all response pattern is observed. The method to be used with any particular set will depend upon the manufacturer's instructions.

To illustrate each method, let us take a set from each group and follow through on a complete video i.f. alignment. The G.E. Model 802, shown in Fig. 5, will serve nicely for the first method. The DuMont circuit, Fig. 4, will illustrate the second method. In

Fig. 8. Response curves for the circuit of Fig. 4. See text for explanation.



STAHL SEZ! Compare Our Values

Step down (or up) power circuit transformer double wound 230V input 50-60 excle, to 115V output, 250KVA. Weight 17 \$7.95 \$7.95



SOLAR TRANSFORMER

Step down (or up) transformer, 200V center tapped to 110V; 60 cycle; cap. V.A. 50; metal case, black wrinkle finish; 7 lbs. \$3.95

AMERTRAN FILAMENT TRANSFORMER

5V-CT-6.5 amp. 115V-60 cycle AC.......\$1.95

POWER TRANSFORMERS

Rating 40 Mil	350 V (T	Fil 6.3V CT-5 amp 5V-3 amp	Case Half Shell	\$1.95
CO M:1		ectrostatic Shiele	1	

60 Mil 550V CT 6.3V-5 amp 5V-3 amp

| 50 Mil | 550V CT | 6.3V 5 amp | Full | 5V-3 amp | Shell | 100 Mil | 700V CT | 6.3V CT-4 amp | Full | Shell | 5V-3 amp | Full | Shell | 100 Mil | 5V-3 amp | Tull | Shell | 100 Mil | 700V CT | 6.3V CT-4 amp | Full | Shell | 100 Mil | 10

200 Mil 800V CT 6.3V-6 amp 6V-4 amp

RADAR JAMMING TRANSMITTER

Ultra High Frequency Band width 31/2 meg. wide




2—703A
1—807
2—5R4GY
1—2X2
Simple to convert to many uses. Has 10 tubes, contains blower and motor to cool tubes. Brand New and complete with all tubes, Weight approx.

1—2X2
Special—While they last. \$19.95

Standard Rack Cabinets

Heavy gauge steel, gray crackle finish; panel opening \$12.95



For BC 221—Frequency from 125KC to 20000 KC printed in .10 divisions—68 pages, alumninum cover, spiral bound.....\$1.50



Navy Standard Battery

Made by Gould Storage Battery Corp. 6 volt 15 amp hour. Excellent for motors, motorcycles, amateurs, experience, radio servicemen. etc. Shipped dry, with complete instructions for charging. 48% wide. 43% deep, 63% high. Shipping weight 12 lbs.

Battery Acid—1275 Sp. Grav.

Can be sealed			storage	battery—in	hermetically
					79c
92 oz.	bottle.	<i></i>			\$1.95

CONDENSERS

WEST	EDN E	LECTRIC	CRYSTALS	01.00
Solar		25MFD.	2000 V	Bathtuh .39
c. D.		05MFD.	200V	19
				2.95
			1500V	
	ue			
				5.95
			3600 V	
G.E.		$.0.35 { m MFD}$.	5000V	

CF5, 5000KC.
Complete with holder.

ANTENNA for SCR522.

69c

TRIODE 24G/3C24

ALL BRAND NEW

- 🌣 -

SPECIALS Westinghouse Bakelite Case

2"	Round 0-10V-AC-DC	\$2.75
2" 3"	Round 0-30 Mil DC	2.25
3" 3" 3" 3" 3"	Square 0-3 amp RF Square 7.5 V-AC Round 0-15 Mil DC Round 0-35 Mil DC Round 0-50 Mil DC Round 0-100 Mil DC Round 0-100 Mil DC Round 0-150 Mil DC Round 0-150 Mil DC Round 0-150 Mil DC Round 0-160 Mil	\$3.45
3" 3" 3" 414"	Round 0-200 Mil DC	4.95 7.95

WESTON Bakelite Case

2"	Round 0-75 amp antenna cur- rent Indicator with external	^^ ==
	couple	\$2.75
2"	Round 0-10V output, portable;	·
-	in small wooden case	4.95
2"	Round 0-500V DC external	
_		4.75
3"	multiplier	
-	Round 0-3 amp RF surface	3.75
3"	mount	
3	Round 0-5 amp external	8.50
	thermo couple	
		3.45
3"	Round 0-150V AC 400 cycle	0140
		3.45
3"	Square 0-130V AC	3.40
		4.75
4"	Square 0-20 Mil DC	4.10
41/2"	Round 0-5 amp AC with a	3.95
	0-200 amp costs	a.90

G. E. Bakelite Case

2"	Round 0-15V AC-DC	\$2.50
3"	Round 0-100V DC	2.75
3"	Round 0-500 Mil DC	3.45

WESTERN ELECTRIC **Bakelite Case**

3"	Round 0-1000 Mil DC	
3"	Round 100-0-100 Mil DC	3.45
3"	Round 20 amp DC charge & discharge	3.45

MISCELLANEOUS

3"	Round Beede 0-1000 Mil DC.	1.95
3" 3"	Round Triplett 0-150V AC	3.45
Ü	Round Burlington 0-75 amp	3.45
	er Smith portable lab 0-15V with handle; 5\%x6x3\%	19.50

Roller Smith portable lab 0-150
Mil DC with handle: 5\(\frac{1}{2}\)x6x3\(\frac{1}{2}\).

RCA-CRV-51019 Hand Sets self contained battery operated. Uses 4 pen light batteries excellent for Television Amenna installation. Sold in \$15.00 pairs only. Pair \$15.00

TS-IOP Sound power handsets in original expert packing. _{2 for} \$27.95

WESTINGHOUSE PHOTO CELL

Photox, ¹/₄ mil. D. C. output. Brand New. Special



G.E. 110 to 220V AC, 400 cycle, sin-gle phase-15 amp-20 W; 0-7.2 ohms/ 2.75 amp: black w r i n k l e finish metal S4.95



Transtat Voltage

Regulator Type RH 115V AC. 400 cycle .72-KVA-output 75 to 120 V @ 6 amp, black wrinkle finish metal case. \$2.45 Weight 11 lbs...

IFF EQUIPMENT



1293B Signal Corp Scope Unit

Consists of 5"Cathode Ray Tube and 24 Tubes 1221A Indicator consists of high & low Voltage supply—8 tubes, electric reve & Selsyn indicator 110V-60 cycle AC—can be converted into an excellent scope. Shipping weight 500 lbs. Brand New in \$49.50 Original Case. Special.

Oscilloscope

8"-BC991B-can be rack mounted; operates on 6VDC or 110VAC. Complete with 2-6116; 4-68F5; 1-6847GT; 1-6847GT; 1-6847GT; 1-3P1; in original export packed cases.



Brand New....\$49.50

COMPLETE SET of spare tubes same as above plus 1 extra 3P1 on export packed \$12.50

BC-645 X-MITTER-RECEIVER 450 MC-15 TUBES

Brand New

Can be easily converted for phone or CW 2 way comor CW 2 way communication. Covering the following b and s: 420-450 MC ham b and 450-460MC for fixed or mobile: 460-470MC for citizens: 470-500



460-470MC 1 0 citizens: 470-500 MC television experimental. S i z e 10½x13½x4¾. Contains 15 tubes—4-7F7— 4-7H7—2-7E6—2-6F6—2-955—1-WE-316A

Here is what you get:


BC-645 with 15 tubes PE-101C Dynamotor Control Head Instruction Book



39 VESEY ST INC., Worth 4-2882 New York 7, N. Y.

All Mdse. new unless otherwise specified

Prompt Delivery—25% deposit required on C.O.D. order. Shipped F.O.B. New York. Write Dept. RN10





New Amertan HIGH POWER TRANSFORMER

Perfect for home spot welders, THAWING THANSFORMER, high voltage filament supply (Insulation test, 35,000 volts), Input: 105 to 125v, 6 taps, 60 cy, Output: 190 amps @ 5v cont. duty. Approx. mohigh voltage flament supply this voltage flament supply this under the supply the supply

GENERAL RADIO VARIACS (Variable Transformer) Like New



BREAKERS



MC-419 LIP MIKE

Brandnew. Good quality. Iow background noise. Shpg. wt.. 1 lb.

39c

Bat. hudle, Single hole intg. DPST-20 amps at 250v. Cutler-Hammer Std. 3₈" bushing. Like new. Ship-ping wt., 1 lb.

Heavy Duty SWITCH

99c

NEW! RL-42-B ANTENNA REEL Motor & Gear Box Perfect Beam Rotator



Lightweight (4 lbs.), easy mounted, magnetic clutch, will reverse with s.p.d.t, switch. Also for door opener. Many other uses. Shpg. wt., 5 lbs.

\$4.25

WESTINGHOUSE TERMINAL STRIPS

molded blac screws, terminal 13gx17gx9" Shpg, wt., 1



99c

CONSTANT IMPEDENCE CONNECTORS FOR RG-8/U
CABLE
All New! All Types! All All All All Types!

Each 49c

.49470 Panel Connector UG-27/U Right Angle Elbow Goins 3 cables with UG-21/U Connectors) Shipping wt. 1 lb.

Shippling wt., 1 lb.

NEW SWITCHESI

DPDT. Bat Handle. Standard 1/2"
Shan William Shear 1/2"
Shan William Shear Singly 49 cca.
SPDT—CENTER OFF Rotary. Series
Terminals. Heavy duty. 11/4"
Diam. 49c

SPDT—CENTER OFF - Rotary - Screw Terminals. Heavy duty. 11/2.

DM-32-A DYNAMOTOR. NEW! For any of the control o

Ohms
HEAD SETENTENSION CORDS. 49e
T.M. 50 ST. 5

Brand NEW! AM-26-AIC INTERPHONE **AMPLIFIER**

Capable of delivering 10 watts of audioideal for experimenter and a mateur as a phono, p.a. or speech amplifier. Has conventional phase inverter circuit and readily converted to 110v AC operation. With 4 not 12 AC hull less of the period of 2 AC hull less of the converted to 20 AC hull less of the converted to 20 AC hull less of the converted to 12 A

MICA & OIL CONDENSERS AT A SAVINGS OF 80% OR MORE!

4x4 mfd-1500v. For 90% of amateur requirements\$3.69 8x8x8x8 mfd-600v. A total of 32 mfd for fine audio filter. \$3.95 3 mfd-4000v WestInghouse field industrial unit \$4.95 1 mfd-5000v, Gen, G.E. PYRANOL cond. for long life.....\$5.95 2 mfd-600v-G.E. Pyranol with 2 ceramic insulators.....39c 1x1x1 mfd-400v-Oil Bathtub. 29c 1x1 mfd-600v-Oil Bathtub. .39c 1 mfd-600v-0il Bathtub....33c
1 mfd-300v-0il Bathtub....23c 2x2 mfd-300v-0il Bathtub...33c 2 mfd-1000v G.E. Pyranol...69c 4 mfd_600v Sprague Oil 79c

## WIRE AND CABLE BARGAINS Per MOOKUP WIRE 100 Ft	Per
HOOKUP WIRE 100 Ft.	1000 Ft.
#22 Solid, Tinned, Rubber Covered	\$2.95
#22 Stranded, Plastic Insulation, White Cotton Braid 59c	3.45
#20 Stranded, Plastic Insulation, White Cotton Covered 69c	3.95
#18 Solid, Double Celanese Covered Pushback, Black	6.75
#18 Solid Double Celanese Covered, Enameled Black 69c	3.95
#16 Stranded, Rubber Insulation with Black W.P. Braid \$1.29	8.95
#16 Stranded, Plastic Insulation with Glass Braid, White w / tracer . 1.69	12.95
#16 Stranded Plastic Insulation, Cotton Braid, Shielded 2.25	16.50
MISCELLANEOUS SPECIALS	
#15 Two Cond. Stranded Rubber Insulation w/Overall W.P.	
Braid Parallel laid, oval shape for a.c. or lead in\$1.99	\$18.50
# 6 Stranded Single Cond., Varn. Comb. / Braid, 600 Volt 8.95	_
# 0 Fine Stranded Alum. White Cotton Braid, 300 Volt. 15c per foot	_
#14 Extra Flexible R.C. Test Lead, 2500 Volt	
+ 8 Copperweld, Stranded, Bare, Stretchless for Antennas 4.95	27.50
#20 Solid Tinned Bus, 95 Ft, per spool	
	.00
FLEXIBLE CORD, RUBBER COVERED	410.00
=22 Three Conductor, for speaker exts. & intercom\$2.45	\$19.95
#20 Six Cond.—2 Shielded Pair, 1 Unshielded Pair 12c per foot	
#18 Two Cond.—A.C. Power Cord, Round, S.J	
#16 22 Cond.—Each Cond. Rubber Insul. Color Coded 45c per foot	
#16 26 Cond.—Each Cond. Rubber Insul. Color Coded 50c per foot	
# 4 One Conductor, Stranded Neoprene Covered	
	AVAIL
QUANTITY DISCOUNTS AND SAMPLES ON REQUEST, MANY OTHER TYPES	AVAIL-
ABLE. INQUIRIES ARE SOLICITED ON ANY WIRE OR CABLE	

Shipment made by either tast truck freight, or express collect, or by parcel post if postage is included with order. NO DEPOSIT REQUIRED ON C.O.D.'S. No Orders less than \$2.50 please.

ELECTRONIC SALES COMPANY

5559 WEST ADAMS - LOS ANGELES 16, CALIF.

GET ON OUR MAILING LIST

war Surplus Aircraft Flash Unit Purchased Direct from U. S. Government War Surplus Aircraft Flash Unit

Purchased Direct from U. S. Government All amateurs and professionals should have it. The Power Supply and 4 high speed Edgerton Flash Tubes. Plastic Sealed. Unbreakable: Light output 110 watt secs. 2 Condensers, total 50 mid., made to be used with Batterles, but we furnish without extra charge all necessary parts. Reflectors. Connectors. Cords. Spares and Transformer with Diagrams and Instructions to CoNVERT to 110 Volt A.C.; you can use battery or power with a filek of All the switch. BRAND NEW. NEVER Com. SEEN USED. A TERRIFIC WAR SURPLUS BARGAIN while they plete last.

last. CINEX INC. (Dept. NR.), 165 W. 46th St., New York 19, N.Y.

NOVEMBER TUBE SPECIALS

The Following Tubes in Your Own Assortment:

106 6\(\) 6\(\) 6\(\) 6\(\) 1\(\) 2\(\) 1\

mium may be included in each 25 tube ass't.

HALLMARK ELECTRONIC CORP.

mmunipaw Ave. Jersey City 4, N. J. 592 Communipaw Ave.

ELECTRICAL

Intensive 32 weeks' residence course in fundamentals of industrial electrical engineering, including radio, electronics. Prepares for technician, engineering aides. Approved for veteran training, 55th year. Next classes begin Nov. 22, April 4. Catalog.

ELECTRICAL SCHOOL 7698 Takoma Avenue, Washington 12, D. C. _



each instance we will assume that the traps have already been properly adjusted.

In the G.E. system, the vertical input leads from the oscilloscope connect across R_1 . This is the video second detector load resistor. The sweep generator is connected between control grid (pin No. 4) and ground of V_3 . Marker signals for the alignment are supplied by a separate AM signal generator. Connect the "hot" marker lead through a 50 \mu fd. condenser in parallel with the output lead from the sweep generator. The other lead attaches to the chassis. Keep the level of the marker generator as low as possible. Throughout this entire alignment, the contrast control is placed in mid-position.

When the sweep generator is connected to the control grid of a video i.f. amplifier tube, it is, at the same time, connected across the secondary of the interstage transformer feeding that tube. The primary of this same transformer will be found to act as a tuned trap, producing a hole in the alignment curve as viewed on the scope unless it is short-circuited or detuned. Place a temporary short across the primary. However, be sure to remove the short after the stage is aligned.

With the equipment thus set up, the response curve for T_i will appear on the scope screen. Adjust C_7 and C_8 until the response curve possesses the form shown in Fig. 6A. This curve is given by the manufacturer in the service bulletin.

Remove the short from the primary of T_3 . The short is not required across the primary of T_2 because the generators themselves are placed here. (The secondary of T_2 serves as a trap. However, it is sharply tuned, and its frequency falls outside the video i.f. response curve. Consequently it need not be detuned.) The two generators are shifted to the control grid of V_2 . The oscilloscope remains across the load resistor of the video second detector. Now adjust C_5 and C_6 until the response curve on the scope screen appears as shown in Fig. 6B. Note that the curve obtained on the scope screen represents the combined response of T_3 and T_4 .

Within the cathode leg of V_2 a resonant circuit (L_i and C_i) is included. The purpose of this circuit is to reduce the overshoot which occurs to the left of the response curves, Fig. 6A and 6B. L, is adjusted by spreading or squeezing its turns for minimum amplitude of the overshoot. (L_i is peculiar to this receiver and may not appear in other transformer-coupled circuits).

To align T2, connect both signal generators to the control grid of V_1 . Place a short across the primary of T_i . Adjust C_3 until the response curve appears as shown in Fig. 6C. Now remove the short from T_1 and connect both signal generators to the control grid of the mixer. Adjust C_1 and C_2 until the response curve appears as shown

in Fig. 6D. (The response of T_1 , by itself, is 5.0 mc. wide to permit amplification of both video and audio signals. Fig. 6D, however, is the response of the entire system and hence the 5.0 mc. spread of T_1 is not visible.) Slight adjustments may be performed to improve the over-all response. However, if the response is considerably off at any point, the entire alignment procedure should be repeated. Some servicemen prefer to align the entire system at once, bypassing the stageby-stage procedure. This is possible, but only by one who is thoroughly experienced. Otherwise, it is best to follow the procedure as outlined to obtain best results in the shortest time.

To illustrate the second stage-bystage procedure we will use the Du-Mont RA-102 television receiver. See Fig. 4. The manufacturer recommends individual stage alignment and this requires that the scope move forward with the signal generators. However, before we start, we must devise some method of rectifying the signal so that it can be applied to the oscilloscope. The output frequency of the signal generator sweeps back and forth at the rate of 60 times a second. When the signal travels through the i.f. system and reaches the video second detector, it is converted (rectified) to a 60 cycle-per-second voltage. This can be fed then to the oscilloscope and a visual response pattern produced. However, when we wish to determine the response of a single intermediate stage (except the last one), it becomes necessary to connect the scope within the video i.f. system itself. Since the vertical amplifiers within the scope will not pass the high video i.f. frequencies, some type of probe detector must be employed to convert this signal down to its sweeping frequency-60 cycles. A probe detector circuit suitable for this purpose is shown in Fig. 7*. The output leads of the probe connect to the vertical input terminals of the scope.

To start the alignment, connect the sweep generator to the control grid of $V_{\scriptscriptstyle 3}$ (Fig. 4). The signal generator which is to provide marker signals is connected to the same point using a 50 μμfd. condenser. Since we are aligning the final video i.f. coupling network preceding the video second detector, the vertical input terminals of the scope are connected across the video detector load resistor. In this circuit this is R_1 . It would also be feasible to connect the scope to the control grid of any video-frequency amplifier following the video detector or even to the control grid of the cathode-ray tube itself. The point chosen is the one most convenient. Adjust L_7 and L_8 until the response curve of Fig. 8A is obtained on the scope screen. The marker signal is set to 26.4 mc., the video carrier i.f. value.

ROJECTION TELEVISI

CONVERT YOUR RCA 630 OR CROSLEY 307 TO THIS AMAZING TELEVISION CONVERSION OF 1948!

The gigantic picture this set projects must be seen to be believed! One set converted by a Los Angeles company was demonstrated at the Shriner's Temple during the Rose Bowl game. It was seen by 4800 people at one sitting! A 12 x 16 foot reor projection plastic screen of our type was used

The complete kit for RCA 630 or Crosley 307 conversion—less chassis includes necessary condensers, resistors, RF power supply, kinescope tube, lens, stand, front plate, ring for mounting lens and full instructions.


Net Price. **\$336.**95 Complete....

F 1.9 TELEVISION PROJECTION LENS

Dimensions: Length 7", Diameter 41/4" F 1.9 EF. 5 in. (127.0 mm). This lens incorporates in barre! a corrective lens for use with a 5TP4 projection tube. It is easily removable for use with flat type tubes. Lens can be utilized to project picture sizes from several inches to 7 x 9 feet. Mode by Bousch & Lomb Optical Co.


Net Price......\$125.00 Mounting ring available for above lens.....







5TP4 PROJECTION Features a metal backed white fluorescent screen KINESCOPE TUBE having high brightness and contrast.



30 KV RF POWER SUPPLY

Dimensions: Length 14", Width 11", Height 111/4"

New Improved unit of exceptional regulation. Has a focus control pot built in for use with STP4 Tube. Voltage variable from 27 to 30 KV. Supply utilizes 6 tubes.

Net Price, including DC Power Supply.......\$99.50

Also available with voltages up to 60 KV. Write for information, stating your requirements.

PROJECTION TELEVISION CHASSIS



This outstanding set using famous 630 circuit is a modified version to accommodate 5TP4 Projection Tube. The intense source of light on the face of the projection tube enables set to project pictures onto screens of sufficient size to be utilized by ouditoriums and small theoters. FEATURES: Set, Jess 30 KV RF Power Supply, contains 30 tubes. Full 13 chonnel coverage, FM sound system; A-F-C horizontal hold; stabilized vertical hold; 2 stages of video amplification voice saturation circuits; three stage sync separator and clipper; four mc. bond width for picture channel. Exclusive Cutout Relay to protect projection kinescope in the event of sweep failures!

Net Price—Chassis Only (Includes all tubes less projection tube shown

as above, but designed for 10" or 15" tube use, relay circuit not included. Set complete less kinescope ready to operate

HIGH VOLTAGE TELEVISION CAPACITORS

Net Price \$298.00

Net Price

.45 ea. .84 ea. 2.10 ea. 2.52 ea. 3.36 ea. 4.17 ea. 4.17 ea. 5.01 ea. 5.85 ea.



HIGH VOLTAGE COIL Complete with diagram for 10 KV and 30 KV tripler circuit. Same type used in our power supply.

SPECIFICATIONS: JEFFERS TYPE SKC CAPACITORS

~-				
1				
В	∄	ç.	1	,
U.,				
IM	AED	iA'	TE	

DELIVERY

Туре	Capacity	Voitage	Α	В	C	
SKC 10-10	1000 mmfd	10,000	13/4"	11/8''	.565"	
10-20	500 mmfd	20.000	2"	11/8"	.S00"	
10-30	300 mmfd	30.000	21/4"	11/8"	1.05"	
SKC 20-10	1600 mmfd	10.000	134"	13,"	.535"	
20-20	1200 mmfd	20,000	2"	13%"	.800"	
20-30	600 mmfd	30.000	21/4"	13/8"	1.05"	
SKC 30-10	3200 mmfd	10.000	214"	13/4"	.535"	
30-20	2500 mmfd	20.000	21/2"	134"	.800"	
30-30	1200 mmfd	30,000	234"	134	1.05"	

HIGH VOLTAGE METER—0 to 30 KV

Voltage Range: 0-30 Kilovolts at 50,000 ahms per volt sensitivity. Measures high voltage circuits with very light loading.

Polarity Reversing Switch: Permits measuring of positive or negative valtages from ground with maximum safety. Switch may be operated without arcing while the valtage is being applied. Off position of this switch locks the sensitive meter movement for transportation.

Special Terminals: Provided for oscillascope cannectian to observe percentage of ripple, also waveform and frequency of ripple while checking voltage. The circuit used permits scope readings over an extremely wide frequency range. square cased 4" meter with an easy-to-read scale. Overall Size of Case: 7" wide,

long, 5" high. Net Price...\$67.50

FRONT PROJECTION SCREENS

High Efficiency, Crystal Beaded Roll-up Type.

Price 30"x40"\$10.00 37"x50" 14.00 45"x60" 20.00 52"x72" 25.00 5'x7' 40.00 6'x8' 62.00 78.00

Include 25% Deposit With Order, Balance C. O. D.

PIONEERS IN PROJECTION TELEVISION SPELLMAN TELEVISION CO., INC. DEPT. A, 130 WEST 24th STREET, NEW YORK 11, N. Y. . AL 5-3680

^{*} The components of this circuit should preferably be placed within a probe designed along the lines of the unit described by Donald F. McAvoy in "R.F. Probe Design," RADIO NEWS, March, 1946. RCA manufactures a crystal probe which is ideal for this work.

- - BOLAND & BOYCE INC., PUBLISHERS

COMPLETE RADIO HANDBOOK The RADIO DATA BOOK

only radio handbook of its kind . 1148 pages . . 12 sections, a covering a radio subject more plettely than any other book! ONE and every one in radio and tronics can use this book!

Section 1. The 150 Basic Circuits in Radio Section 2. Complete Test Equipment Data Section 3. Testing, Measur-ing and Alignment Section 4. All about Anten-nas



Section 4. All about Antennas
Section 5. Sound Systems
Section 6. Section 7. Complete Tube
Section 8. Charts. Complete Tube
Section 8. Charts. Complete Tube
Section 9. Codes. Symbols and Standards
Section 10. 50 Tested Circuits Designed for Optimum Performance
Section 11. Dictionary of Radio 11. Dictionary of Radio 12. Manual Section 8. Charts, Graphs Radio and Electronic and Curves 12 complete books in only one. Less than 42c a book!

A COMPLETE MANUAL ON TEST EQUIPMENT Included in the Radio Data Book

Here you become acquainted with the designs and functions of all test equipment. All types of volt, current and ohmmeters, tube checkers, condenser meters, inductance meters, bridge measuring devices, RF signal generators, AF signal generators, signal tracers, distortion analyzers, test speakers, sociiloscopes, square-wave generators frequency meters, field strength and tuning meters are explained and illustrated. From this section anyone working in electronics can determine the proper equipment for any particular job.

This is only 1 of the 12 sections in the BADIO.

This is only 1 of the 12 sections in the RADIO DATA BOOK. 1148 pages, over 1000 illustrations. ON SALE NOW ONLY \$5.00

COMPLETE TELEVISION MANUAL THE VIDEO

HANDBOOK

The vast amount of information contained in this book can only be briefly outlined here. The VIDEO HANDBOOK contains 768 pages— 800 illustrations—thousands of

over 8UV interviews of Sec. 1. Television, Past, Present, Future.
Sec. 2. Fundamentals of Sec. 3. The Television Station.
Sec. 4. The Television Station Sec. 5. The Television Arguments System a Television Station Sec. 1. Sec. 1. Sec. 1. Section Section Sec. 1. Section Section

A COMPLETE MANUAL ON SERVICING TELEVISION RECEIVERS INCLUDED IN THE VIDEO **HANDBOOK**

HANDBOOK

Here you will find the most complete account yet published on every step in repair or maintenance. There are detailed block diagrams illustrating every test equipment set-up. There are circuit diagrams illustrating every stage discussed, every component. You will find a complete description of alignment procedure, signal tracing for troubleshooting and over 100 photographs of oscillograms showing wave forms encountered. There are 30 pages of troubleshooting charts, short-cuts that are money-saving and time-saving. All common faults (and scores of less-common troubles) are enumerated and their symptoms listed and illustrated. This section is the most valuable service-guide money can buy.

ADVANCE SALE—ONLY \$5.00! MAKE

ADVANCE SALE—ONLY \$5.00! MAKE SURE YOU GET YOUR COPY—ORDER NOW!

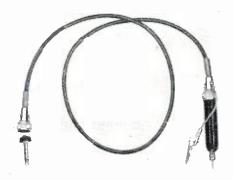
SEND THIS COUPON TO YOUR JOBBER OR DIRECT TO:
BOLAND & BOYCE, INC., PUBLISHERS
MONTCLAIR, N. J., DEPT. RN-11
THE RADIO DATA BOOK \$5.00 (\$5.50 foreign)
☐ THE VIDEO HAND BOOK \$5.00 (\$5.50 foreign)
☐ I ENCLOSE \$5.00 FOR EACH BOOK
BALANCE ON DELIVERY (IN U. S. ONLY)
NAME
ADDRESS
CITY ZONE
STATE
BOLAND & BOYCE INC., PUBLISHERS

It should appear at the point indicated in Fig. 8A.

The next stage is now ready for alignment. Shift the sweep and marker signal generators to the grid of V_2 , pin 1. Place the probe detector at the plate of V_3 , with the output of the probe applied to the vertical input terminals of the oscilloscope. The marker signal generator remains set at 26.4 mc. Observe the response pattern on the scope screen and adjust L_5 and L_6 until the pattern of Fig. 8B is obtained. Note that this is solely the response of the coupling network between V_2 and V_3 .

Now shift the two generators to the control grid of V_1 and place the probe detector at the plate of V_2 , pin 5. L_3 and L_i are adjusted until the pattern of Fig. 8C is obtained. C_2 is the sound trap adjustment and should be checked to determine whether its setting is correct. With the marker signal generator, check the 21.9 and 26.4 mc. points on the curve. They should appear at the places specified in Fig. 8C.

The generators go next to the grid of the mixer tube. The probe detector is placed at the plate of V_1 , pin 5. L_1 and L_2 are adjusted to obtain the curve of Fig. 8D and the setting of C_1 is checked to determine if the attenuation at 21.9 mc. is as high as possible. As a final check, the over-all curve should be observed and this is done by leaving the generators at the control grid of the mixer and connecting the vertical input leads of the scope across the video detector load resistor or at some other suitable point in the video frequency system (as noted above). The probe detector is discarded for



This crystal probe, designed by RCA to extend the frequency range of the "Volt-Ohmyst," can be readily adapted as a probe detector. When used for this purpose, the output of the probe is fed to the vertical input terminals of the oscilloscope.

this step. Check the frequencies at various points on the response curve using the marker generator. (Fig. 8E.)

A point to remember when aligning the video i.f. system stage-by-stage concerns composite i.f. stages or those which amplify both audio and video i.f. signals. These stages must have a sufficiently wide response to pass both signals without unduly attenuating one or the other. Their bandpass is usually 5.0 mc. and the response should be checked carefully to make sure that the audio carrier receives full amplification.

Servicing of the video i.f. system will be delayed until the video detector and video-frequency amplifiers have been analyzed. All these stages fall into the same servicing package and will be covered as a single unit.

(To be continued)

LOW COST ATTENUATION PADS FOR B.C. STATIONS

By LEON A. WORTMAN

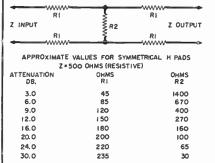
NO broadcast station ever seems to have a large enough stock of fixed attenuation pads to cope with the varied requirements and occasions for their use in the daily routine of work. One reason is the cost of commercially manufactured pads.


An economical method for constructing such pads of fixed attenuation and impedance was found by assembling, in a few minutes, the unit shown in the photograph. The shield can is a small coil shield that is readily available in most radio supply stores. Five ordinary 1-watt resistors are connected as a symmetrical "H" pad. The resistors are supported by their own wire leads and are brought through the sides of the can through small rubber grommets.

The input and output leads are soldered to terminal tie points bolted to two opposite sides of the can. There is no marking on the can other than the attenuation characteristic in decibels. The input and output look into the same impedances.

An extra refinement, although not essential to performance, is to fill the can with paraffin. -30-

Circuit diagram and parts values for constructing various attenuation pads for broadcast use. Photograph of completed unit is shown at right.





or YOUR MONEY BACK at- R&M RADIO

Transmitters & Receivers for 10 Meter Mobile Rig



TUNING KNOBS for local control for receivers, 50c ea. Three for \$1.25

COMPLETE SCR-274-N

Conversion Book gives details for low-cost, easy conversion to

10 METER MOBILE RIG 20 - 40 - 80 METER BANDS

This sensation of all surplus is not only an ideal 10 Meter Mobile Rig! It's a complete amateur radio station! Here are a few more ways to use the equipment included in this Command Set. The transmitter VFO driver stage gives your BC-375-E higher RF output—as high as 150 watts. Make swell standby receivers with the BC-348 on round-table "rag chews." You get all this equipment: 3 Receivers—190-550 kc, 3-6 and 6-9.1 mc; two transmitters, 4-5.3 mc, 5.3-7 mc; four dynamotors—28 volts DC input; 1 modulator with carbon mike input; two tuning control boxes: one antenna coupling box with r-f ammeter; antenna relay and 5000 volt 50 mmfd. WE vacuum condenser (antenna relay can be used with most rigs); and a complete set of tubes for each unit—29 POPULAR TUBES in all. Mechanical cables for remote tuning of receivers supplied for \$1.00 extra. Shipment from our nearest warehouse, East, Mid-West or West Coast.

6-VOLT **DYNAMOTOR**

over \$600



IDEAL FOR MOBILE OPERATION

- (300 VDC 80 mills) 6-volt DC input
- (250 VDC 100 mills) 4 to 5 amps.

Just the dynamotor for that glove compartment 10 meter job. Sturdy, well made. 4"x4"x5" mounting space.

Write for Dynamotor Listing

BC-375-E TRANSMITTER


WITH THOUSANDS OF USABLE STANDARD RADIO PARTS

(Gov't cost, \$1800)

complete

It's been written about and talked about — just the

about — just the thing for beginner or old-timer; has five tubes, five tuning units. Xmtr. designed to operate from 200 kc to 12 mc. (less BC band). Equipped with antenna tuning unit BC-306-A—variometer and tap switch. Dynamotor (PE-73-C) complete with relay, fuses and filter. Weight approx, 275 bShipment from our nearest warehouse, East, Mid-West or West Coart



The Famous "PUTT- PUTT"

GASOLINE GENERATOR (HRU-28)

volts D. C. ONLY \$74.50

Single cylinder, 2-cycle gasoline engine with generator that is rated at 2,000 watts direct current, 70 amps. Has unlimited use around a farm; useful as field day power supply. More literature upon request.

BE

25 WATT FM-TRANSMITTER-RECEIVER

for special combination

For mobile or fixed station use; easy conversion to 10 and 11 meters.

Schematic diagram and information-how to convert to 110 v. AC and amateur use.

BC-603 RECEIVER (alone)

\$14.95



10 tube, superhet FM receiver; Foster Seely discriminator, 10 channel; pre-tuned, push-button selector; optional Seely discriminator, 10 channel; pre-tuned, push-button selector; optional manual tuning; adjustable squelch con-trol; speaker mounted in receiver; freq. range 20 to 27.0 mc. Small change in RF trimmers will cover 10 & 11 meter bands. POWER REQUIREMENTS— Receiver 260-280 v. at .08 amps DC, 14 v. at 3.5 amps. AC.



BC-604 TRANSMITTER (alone) \$19.50

10 channel, crystal controlled, selected by push button. Xmtr. has 7 1619 (2.5v 6L6's) for exciter and FM modulator; 1 1624 (2.5v. 807); final amplified 35 watts; crystal oven for 10 crystals. freq. range 20—27.9 mc. 1 0-100 MA meter measures grid, plate, and ant. current. Price excludes crystals.

POWER REQUIREMENTS — Transmitter 500 VDC at .22 amps. DC, 14 VAC at 4 amps. AC.

12 v. Dynamotor for receiver \$9.95 12 v. Dynamotor for Xmtr. \$12.50

1 box of 80 crystals for above, when purchased with trans., \$10.00 per set.

CHARGES and speed your order by remitting in full or 25% deposit. Please don't send money for postage, we ship "transportation charges collect". These prices supersede all previous prices. Write every month for BARGAIN BULLETIN.

1426 N. QUINCY ST.

ALL EQUIPMENT F.O.B.

SURE	TO	WRITE	FOR	BARGAIN	BULLETIN
JOKE		*******		DAKOAIII	DOLLLING

Name
Address
City
ZoneState

November, 1948

DEPT. RN-118 ARLINGTON, VIRGINIA





Hi-speed bearings. Split stator. Silver plated co-axial type 5-10 mmf. Stock #SD-167.

Price \$2.75 each

TWX—PAT. 199
Write for complete listing, or call ARmory 4-3366

4 Godwin Ave.



Open account shipments to rated concerns, All prices F.O.B. Paterson, N. J

Paterson, N. J.

Alnico field, 27 v. DC, 10,000 rpm, 1 x 1 x 2 lg 0 125 diam, shaft. 2½ 1z. Stock \$ SD-151. Price \$3.75 each.

Now Available—December 1948 Issue of

RADIO-ELECTRONIC ENGINEERING

Eight pages of technical articles of special interest to engineers in the radio and electronics field.

Send 10c in coin to: Circulation Dept. AE-8

Ziff-Davis Publishing Company

185 N. Wabash Ave., Chicago 1, Ill.

TOOLRAK SAVES TIME & TOOLS

You always have the right tool at your fingertips when you equip your shop with Toolrak. Because the selected hardwood blocks are interchangeable in the extruded aluminum backstrip, you arrange them any way you want, rearrange as often as you wish. Get Toolrak in factory-assembled sets or buy individual blocks and strips to fit your special needs. Send for tree folder.

Set No. 8-7, 8" long, holds 7 tools, \$1.25 Set No. 12-10, 12" long, holds 10 tools, \$1.90 Set No. 18-14, 18" long, holds 14 tools, \$2.55

Set No. 18-14, 18" long, noids 14 tools, \$2.55 If your jobber can't supply you, order direct. Mail orders add 10c per set to cover packing and mailing.

DAVIS DEVELOPMENT CO. 348-2 First National Bank Bldg. Colorado Springs, Colorado

Spot Radio News

(Continued from page 18)

the BBC will continue to operate their 405-line black and white TV system for many years, since any changeover at this time would be too costly to both BBC and the public, and "any change would prejudice more substantial improvements at a later date."

GROUND-BREAKING CEREMONIES FOR WOR-TV were held recently in North Bergen, N. J., with Jack Poppele, vice president in charge of WOR engineering, Theodore C. Streibert, WOR prexy and Paul Cullum, mayor of North Bergen, attending the event. The station, which is expected to be on the air early in 1949, will operate on channel 9 (186-192 mc.) and will have F. J. Bingley as its chief engineer. Bingley, a director of TBA, was formerly with *Philoco* in charge of their telecasting activities.

THE MULTI-MILLION mark has been reached in mobile taxi radio sales, FCC reporting that more than \$30,000,000 had been spent for equipment between June 30, 1947 and June 30, 1948.

This large expenditure is certainly a striking tribute to this new service, which a few years ago was non-existent and today is one of the most important in the commercial communications world.

A UNIQUE USE FOR FM 2-way radio service has been introduced by an electrical shop in Havana, Cuba, for their refrigerator-appliance-radio service trade. Eight cars equipped with 2-way radiotelephone setups, in constant contact with a 60-watt transmitter-receiver in the shop, are able to reach the scene of complaint a few moments after the call for help has been made.

Men assigned to these radio-controlled cars are triple-threat men, having been trained in the servicing of appliance, radio, and refrigeration equipment of the air conditioning or food refrigerator type.

According to Frank Fernandez, vice president and general manager of the shop, G. E. Cubana, who installed the system, the radio service will soon be extended to Santiago de Cuba, and eventually anyone on the island of Cuba will be able to receive service within twenty-four hours via a point-to-point network system.

NEW MULTIPLE STATION OWN-ERSHIP rules for AM, FM, and TV operators were proposed recently by the FCC. The proposal, which was termed a further step to prevent concentration of control of standard broadcast facilities, lists five rules, which would become effective on January 1, 1953.

According to the rules, no more than seven AM stations could be owned or

controlled by one person or corporation, no person or corporation would be able to serve as stockholder, officer, or director of more than 14 AM stations, FM ownership or control would be limited to six stations and television ownership or control would be limited to five stations.

RADAR HAS COME TO THE AID of the commercial fisherman, serving to locate fish seines, in spite of weather conditions, and speeding up the delivery of perishable fish. The R. J. Peacock Canning Company in Maine now use radar equipment aboard their fishing boats to increase the catch of sardines, an extremely perishable fish.

GREAT BRITAIN HAS THE LARGEST number of licensed listeners in Europe, according to a report from the International Broadcasting Union in Geneva. At the end of April there were over 11,000,000 licensees in Great Britain, of which over 49,000 were for television. Germany ranks second, with over 8,000,000 registered at end of December, 1947, including the four zones and the city of Berlin. France follows with over 5.000,000, as of April, 1948, and Italy is next with nearly 2,000,000 listeners, as of December, 1947. Australia, Holland and Belgium follow along with over a million listeners each.

The report also reveals that the plans to extend the French broadcasting network, which were initiated at the time of the liberation, have been completed, and will be placed into operation as soon as funds are voted. Since the beginning of the year, three 20-kw. transmitters, at Nancy, Rouen and Marseilles have been installed. Another 20-kw. station will soon be installed at Bordeau-Neac, replacing the former transmitter at Bordeaux-Carrere. A long-wave (1648 meter) 20-kw. station will soon be placed in operation at Strasburg and will be on the air until the 450-kw. station at Allouis, formerly Radio-Paris, which was destroyed during the war, has been reconstructed.

Short-wave network plans for France were completed early this year and four 100-kw. transmitters are now on the air on 13 and 50 meters, operating from the Allouis center.


Residents of Paris can now listen to FM from a 5-kw. transmitter at Champs-Elysees (formerly Poste Parisien), operating on 69 mc.

In a review of the history of the Italian Broadcasting Service, the Geneva report reveals that amateur broadcasting began in Italy in 1920, and in 1923, the first broadcasting station with a power of 100 watts went on the air. On February 8, 1923, broadcasting became a government monopoly.

Broadcasting headquarters are maintained at Turin and Rome, both equipped with low-frequency installations. A third station is now being built at Milan.

OUTSTANDING VALUES NOW AVAILABLE

RADIO KIT



Five-tube, superhet, with following tubes—50L6, 12SA7, 12SK7, 12SQ7 and selenium rectifier.

Attractive block plastic cabinet with grill and escutchean to match, loop antenna, cable drive dial, matched iron core IF transformers, PM speaker complete with all parts, schematic and layout pictures.

PRICE ONLY \$9.95

PARTS SPECIALS-STANDARD BRANDS ALL GUARANTEED

Speakers:

openio.
2" PM\$0.89 3" PM\$95 4" PM\$1.29 5" PM\$1.39 6" PM\$1.69 6" PM\$1.69
Any of above with 2000 ohm transformer attached. 25c extra.
10" 4.65 oz. Alnico V PM\$3.95
12" 4.65 oz. Alnico V PM 4.95
Fine speakers made by a well-known manufacturer.

ELECTROLYTIC CONDENSERS

ETECIROLITIC CONDENSERS
40x20 mfd 150V 4 separate leads 49c , 10 for \$4.50
40x20 mfd 150V 25 mfd/25V 35c each, 10 for 2.90
20x20 mfd 400V 49c , 10 far
20mfd 150V 25c each, 10 for 1.90
Your choice of any of the following electrolytic condensers:
40-10 mfd/200V 50-50 mfd/150V
40-20 mfd/200V 50-30 mfd/150V
35c each 10 for \$3.25

All of fine quality, all guaranteed, while they last. MISCELLANEOUS VALUES

10M Volume Control less sw 15c each, 10 for	\$1.25
Iron Cord plugs 7c each, 10 for	.60
15 omp 3AG Fuses 10 for 15c , 100 for	1.20
.1 1500V Condensers 12c each, 10 for	
Finest quality Crystal Microphone. Of standard facture. Comes complete with 100-ft. cable.	monu-
Price \$5.95 each	

3-Tube Phono Amplifier: Built of highest quality parts using 50L6, 35Z5, and 12SQ7. Less tubes \$2.95, with tubes \$4.95.

Pick-up Arm, standord Crystal Cartridge, Hi-goin, complete with hardware \$2.25.

ELECTRIC **PHONOGRAPH**



A MUST for Christmas Sales! Fine for children's records. Compact, beautifully styled. 3-tube amplifier, 5" Speaker, High-Gain Pick-Up Arm, constant Speed Photo Motor, plays 10" or 12" records.

PRICE—\$15.49 each. LOTS OF THREE-\$14.95 each.



Special high-quality amplifier system, 15 watt. Now at this low price.

Check these features:

Heavy-duty, attractive carrying case, wellknown crystal mike, with cable. Heavy Alnico V 12" PM—no distortion.

All connectors.

15-Watt amplifier with mike and phono input, 2 separate bass and treble controls, 6 tubes. frequency response 30-15000 cyc +1 db.

Complete \$49.95

SUPERIOR CONDENSERS

These condensers are made for us by a wellknown manufacturer. They are quality tested and time proven. We are able to present the 5 most used electrolytics at very reasonable

20 mfd 150V
SA7 or A8 oscillator coils
Wire Wound Resistor Kits: Kit of 25 most commonly used 5-10-15-25 watt assorted wire wound enameled\$3.00 per kit A/C cords, 6' with plug, 18c ea. 10 for\$1.50
Loop ontennas. Ideal for any midget set. Size 3 ½x7". 23c ea

AMPLIFIER FOUNDATION **CHASSIS**

Superhet 2 gong condensers 456 KC..........79c eg-

Amplifier Foundation Chassis and Covers presented again BY POPU-LAR DEMAND. AM- 🧗 PLIFIER MEN and BUILDERS --- constructed of high-



grade steel, hammerloid finish, sloping panel. Used by top manufacturers. Size 15"x9"x3".

> PRICE NOW ONLY-\$2.75 each. IN LOTS OF THREE-\$2.49 each.

Radio Parts Company, 614 RANDOLPH ST., CHICAGO 6, ILL.

"XL" PLUGS STANDARD



ON TURNER "77" MIKES ALSO MODEL "87"

TYPE XL PLUGS



Pin Contacts

XL-3-11 Socket Contacts

THREE 15 AMP. CONTACTS
FOR NO. 14 B & S STRANDED
WIRE

BRIGHT NICKLE FINISH

CANNON ELECTRIC "XL" Plugs are standard on the two above mentioned microphones; also on RCA's "Announce" microphones and various Electro-Voice models.

More and more microphone manufacturers are turning to Cannon Plugs for quality connector performance at a price that pays off in service and operation satisfaction.

You can buy the "XL" series in more than 375 radio parts stores over the country. For example: in Kansas City, Radiolab; in San Francisco, Graybar, C. C. Brown, Offenbach-Reimus, Pacific Wholesale, Zack Radio, C. R. Skinner and S. F. Radio; in New Orleans, Graybar, Radio Parts, Southern Radio and Wm. B. Allen.

For catalog information, write for XL-347 Bulletin, and the RJC-2 Special Condensed Catalog with list prices.

Address Department K-228.

SINCE 1915

ELECTRIS

Development Company

3209 HUMBOLDT ST., LOS ANGELES 31, CALIF.
IN CANADA & BRITISH EMPIRE:
CANNON ELECTRIC CO., LTD., TORONTO 13, ONT.
WORLD EXPORT (Excepting British Empire):

FRAZAR & HANSEN, 301 CLAY ST., SAN FRANCISCO

There are 58 studios in use, which are equipped with 36 recorders, 61 playbacks, 366 amplifiers, 140 record molds, 160 amplifiers for music circuits, and 8 mobile trucks.

At Sesto Calende (Milan), there's a checking center which provides measurement and control of frequencies of Italian and other stations, measurement of the field and depth of modulation, collaboration with similar centers in other nations on propagation measurements, and pickup of foreign programs which are relayed by Italian stations

Reporting on the market for receivers for Germany, IBU says that 650,000 units will be required yearly. A production of about 450,000 is expected this year, if tubes can be supplied. About 85,000 tubes are scheduled for monthly production, but material shortages have reduced these runs to about 70,000.

LICENSING OF NETWORKS BY THE FCC was proposed by former FCC Commissioner Clifford J. Durr, during a meeting of the University of Chicago Religious Radio Workshop. Discussing "Broadcasting in the Public Interest," Mr. Durr said that the present tense relations between networks and the FCC might be eliminated if the Commission had the power to license. This power, permitting a review of programs as now practiced for individual stations, would streamline regulation procedure, he said, and eliminate the fear that FCC rules or regulations are being violated and might cause network cancellations.

RADIO VETERANS AND HAMS, the world over, were shocked to learn of the death of Kenneth B. Warner, managing secretary of the American Radio Relay League.

KB was a founder of the ARRL. He played a prominent role in the organization of the International Amateur Radio Union in Paris, and represented this country at various other international conferences in Europe. He was scheduled to go to Bogota, Columbia, next spring to attend another radio conference for this country.

THE FOURTEENTH FLOOR of the Bekins Building in Hollywood became quite a hectic scene during the latter part of August, when an advance corps of construction workers, engineers and technicians converged to begin transformation of the floor into studios and offices for KTTV, the Los Angeles TV link of CBS.

When converted, the floor will house a large TV studio with accomodations for three sets, a teleciné studio for film telecasting, master control room, announcer's booth, newsroom, engineering laboratory, carpenter and set shops and set and property storerooms.

The transmitter will be installed atop 5700-foot Mt. Wilson, in a building next to the FM transmitter of KNX, the CBS station in Hollywood. L.W.

METERS-WESTON-G.E. 3" ROUND
0-20 KV 4.25 0-1.5 Ky
0-20 KV 4.25 0-1.5 Ky \$4.25 0-50 MA 4.25 0-150 V AC 405 0-250 MA 4.25 0-1.0 R.F. Amp. 4.15
CONDENSERS—OIL FILLED
.5 mfd 2000v DCV \$.95 1 mfd 2000v DCW 1.05 4 mfd 2000v DCW 2.75 10 mfd 1000v DCW 2.75 10 mfd 1000v DCW 2.75 0.012 mfd 25000v DCW 3.75
TRANSFORMERS 115V AC, 50-60 CYCLES
Plate transformer scope Sec. # 1, 680v CT @ 225MA. Sec. # 2, 1540v @ 85 anps 2.55 Filament Trans. 64 v @ 8.5 anps 2.55 Filament Trans. 7v @ 1.5 amp. Hi Vot 1.000v Insul.) 10,000v Insul. 12,100 v Insul. 15, 1000v Insul. 16, 10, 10, 10, 10, 10, 10, 10, 10, 10, 10
CONDENSERS—BATHTUBS—MICA
2X 1 mfd 600v Bath 5.25 3X 1 mfd 600v Bath 25 3X 1 mfd 600v Bath 35 .03 mfd 600v DCW Mica 35 .03 mfd 600v DCW Mica 30 1 mfd 600v Bath 30 2 mfd 600v Bath 30 .000 mfd 500v DCW Mica 50 .004 mfd 600v DCW Mica 25
RELAYS
Dunco 115v AC 60 evele coil 115v AC 30 amp. 52.75 Dunco 125v DC V coil 125v DC 3 amp contacts. 2.15 Dunco 115v AC, 30 amps. V coil. 3 amps. 2.15 G.E. 115v AC contacts 50/20 A coil 10v DC. 1.35 Allied control 28v DC D _p dt. 55
"JAN" TUBES—WHILE THEY LAST— GUARANTEED!
705A.\$2.25 713A.\$.90 836.\$.90 5HP4.\$2.95 715A. 2.25 717A90 5U450 708A90 2X260
DYNAMOTORS (NEW-USED)
14v Input @ 3A 220 or 250 output DC. \$2.00 14v Input @ 3.3A 230v @ 100A output DC. 2.00 24v Input @ 12.5A 300v DC @ 260A output DC. DC 2.00 28v Input @ 10A. 2.00 28v @ 1.6A output 230v DC 2.00
MISCELLANEOUS
#29 Magnet wire wound in layers on spools, approx. 7 lb. wire each spool
Trans output 0.15 and 5.0 ohm took in 95 Rhotter 1RC—Ohmite 300 ohm 50W 65 Rhotstat 1RC—Ohmite 300 ohm 100W 85 Torgie Switch Bat handle DFST, SPST, each 23 Weston Precision Resistor 1.5 KV, 1.5 meg 95 Power Resistor, Vitreous type 300, 8000. 11.500 ohm 25W vitreous type 300, 8000 25 Porcelain coll forms 2° dia 5° high 30
WALMAR DISTRIBUTING CO. 3002 VIRGINIA AVE. BALTIMORE 15, MD.

MAGIC RADIO-MIKE

BROADCASTS THRU YOUR RADIO WITHOUT WIRE

Without wires, lets you broadcast through your own radio. Simply turn on radio and tune to any clear channel between 1250 and 1700 KC, talk into the mike and you'll hear through your own radio up to 75 feet away.



COMPLETELY SELF-CONTAINED

Comes complete in one unit, including tube, batteries, etc. Can be used with any radio set. No hook-ups or connections needed. Ideal for gatherings, parties, home recordings, etc. The ideal "baby sitter." Enjoy the high-fidelity, realistic at the coffeet.

tic, studio effect that MICRO-VOX produces. \$595

ORDER TODAY-SEND NO MONEY

Just send your name and address to the address below and we'll ship you your MICRO-VOX C.O.D. PLUS postage. Or send us \$6.00 and we ship postpaid. Don't delay—Order today.

MICRO-VOX, Inc., Dept. R

130 N. Wells St.

Chicago, Illinois

KAYLINE SERVES THE RESEARCH LABORATORY, INDUSTRIAL USER AND AMATEUR



WAVEMETER

Here's an amazing value on Wave-meters which tune from 150-210 mc and contain high quality resonant cavity wavemeter oscilla-tor heterodyne amplifier elec-tric tuning eye complete with 19 lubes, 110 v AC power sup-ply. The tubes alone far ex-ceed the entire price. 44.95

RADAR RECEIVER

"hot" receiver

A "hot" receiver covering the 174 to 210 MC Pelevision band. Ilas individually slag tuned antenna R.F.. Detector and oscillator circuits resulting in maximum sensitivity; contains 2 P.F. and 5 J.F. stages detector and video amplifier. Complete with 110 volt AC 29.95



TRANSMITTER

BC-1072-A—An outstanding Kayline value.

24.95

DYNAMOTOR

Dynamotor Model 5051 DC output volts 27.0 volts 285 amps .060



75c

OSCILLOSCOPE MADE BY
WESTERN ELECTRIC
Model BC-412. 5" tubes, 115
volts, 50 cycles. Some not
complete. While they last
only Plus \$8.50 crating chg.

100 PC. CARBON RESISTOR KIT

This kit comprises one hundred all insulated ½, 1 and 2 watt resistors in the most popular manufactured brands. ALL GUARANTEED TO R.M.A. COLOR CODE.

99c Only 2 to a customer

HEADSET

These are fine brand new miniature carphones, 8000 olums, light weight. A special 2.49

METER

METER

Model MID 3004, Milliammeter O-1 range. Two scales—O-5 DC Kilovolts. O-10 DC 2.95

SYNCHROS

Navy types, 5G, 5CT, 5HCT, 6G, 6SG, 6DG, Kayline has complete SD-3 Navy Radar sets in

WESTERN ELECTRIC INTER-PHONE COMMUNICATION SYSTEM

A wonderful system for use between the nursery and downstairs, general home or office use. 110 volts, 60 t sub and 100' of wire.

all SPECIAL VALUES **TUBES** cartons 6AK5 Tubes\$.39 9.95 GE THYRATRON FG-105...... Miniature Tube Sockets. 7 prong socket and shield assembly com-.25

brand T	UBES	brand new
IMMEDIAT	E DELIVER	Y
2C44 \$0.70 2E22 1.39 2C26 .55 2C44 1.75 2X2/879 .75 3X4 4.9 3B24 1.25 3E29/829B 2.00 3B26/829B 2.00 3B26 1.75 5CP1 1.00 6AG5 80 6AG7 1.00 6AG5 80 6AG7 1.00 6AG5 80 6AG7 1.00 6AG5 1.35 12A6 45 12SH7 69 211 1.15 3:1B 2.95 4:6A/2C40 70 4:16B/2C40 70 4:17A 4.95 7:05A 1.75		\$0.95 .80 .2.45 .65 .655 .655 .40 .90 .4.95 .80 .80 .80 .49 .100

BENDIX METER

Tuning meter Type MT31C, O-3-Mil- 2,95

1" MIDGET METER

1" midget meter in all aluminum case. 3.95

D.C. MOTOR

John Oster & Stromberg-Carlson eries wound 27 volt. 7000 RPM, 1/100 2.50 Horsepower....

POTENTIOMETERS

Sinusoidal, F. W. Sickles, Mfg.

RECEIVERS

47.50 BC-312 (Brand new).....

RELAYS

2500 Ohms. 4 Ma SPDT, 5 prong plug in type, hermetically sealed, all **75c**



B

G

G

OIL FILLED CONDENSERS

GE Pyranol Capacitors, 3.95 4 MFD. 3000 volts DC

Solar 10 MFD, 600 volts 1.95



	GE Pyranol Capacitor, 2 MFD, 2000 volts DC	1.50
	GE, CD, Aerovox, Solar, Sp	
FD	5000 volts	\$3.95
	330 volts AC	
$_{\rm FD}$	600 volts	1.00
	000 14	

1 MFD 5000 volts\$3.95
. 5 MFD 330 volts AC
2 MFD 600 volts
4 MFD 600 volts
6 MFD 600 volts
7 MFD 600 volts
15 MFD 600 volts
2 MFD 1000 volts
8 MFD 1500 volts
2 MFD 3000 volts
1 MFD 3600 volts
1 MFD 5000 volts 3.95
.25 MFD 2000 volts
.30 MFD 2000 volts
.01 MFD 3000 volts
.01 MFD 7500 volts 2.00
.05 MFD 7500 volts
.035 MFD 10000 volts



HAMMARLUND TRANSFORMER

Transformer 1F part #SA166A ... 1.00 455KC.....

TELEPHONE HANDSETS ...,\$1.95

SOCKETS

These are but a few of our bulging stock!
RSS-8 amphenol steatite sockets12c
Mica-filled octal sockets
Black bakelite MIP octal 7c
Grid Caps for 2x2 tubes
Sockets for 2x2 high voltage mica-filled.25c
3AG fuse holder panel type19c

Large Stock of CARBON RESISTORS

1, and 2 Watt. Alan Bradley Potentiometers. Type J in the following ohmages: 50, 76, 100, 1009. 2000, 5000, 5000, 16,000, 16,000, 25,000, 10,000, 150,000, 200,000, 250,000, 500,000. Dual 100,000—Dual 1 Meg—Dual 1 meg & 100,600—Dual 500R & 25,000

Assorted X BAND WAVE GUIDES ELINCO MIDGET—DC Voltage Generator Type PM2

INQUIRIES INVITED TERMS: All Shipments
Prog. B. Baltimore, Md. ON OTHER PARTS

Soon on saturnore, wa

Weinsun palance COD.

Menore palance Con on a part of the form of Minimum order accepted \$2.00. CARLE ADDRESS: KAYDISCO

Unless Otherwise Stated. All Items are Sold as is.

1803 N. LONGWOOD STREET BALTIMORE 16 MARYLAND

Phone Wilkens 6464 ·



Here is the opportunity you have been waiting for. Now you can get in on the ground floor of the nation's fastest growing industry—TELEVISION.

LOOK AT THIS RECORD — In 1946 only 6,500 television sets were manufactured — in 1947 this skyrocketed to 175,000 — already in the first four months of 1948 over 160,000 sets have been produced. This means hundreds of new jobs are being created every month.

MSOE NOW ADDS TELEVISION - The Milwaukee School of Engineering now provides complete, practical, technical training in television as well as Radio in its laboratories. This is not just a serviceman's course. The special 18 month's residence course includes complete training in radio as well as television - qualifies you for a successful career as a technician in all phases, AM, FM, TV Receivers and Transmitters and Radio Communications.

This Technician Course Prepares You For Any Of These Jobs:

Radio Servicing — AM and FM
TV Receiver Servicing
Broadcast Station Operating
Electronic Parts Sales
Radio and TV Sales
Radio and TV manufacturing

Police, Taxicab and Railroad transmitters operating and receiver servicing Supervising and testing in radio and TV manufacturing Shop managing

COURSES

SERVICE

- 6 to 12 Months Practical Electricity Welding
- Refrigeration
- Heating

TECHNICIAN

- 12 to 24 Months Electrotechnics

- Radio and Television Electronics Refrigeration, Heating and Air Conditioning

PROFESSIONAL

36 Months Electrical Engineering Bachelor of Science Degree Major in Machinery or Electronics

Terms start January, April, July, September



Electrical Engineering Bachelor of Science Degree in 2 additional years Majoring in ELECTRONICS

MILWAUKEE SCHOOL OF ENGINEERING "A Technical Institute • Founded 1903"

MILWAUKEE SCHOOL OF ENGIN N. Broadway and E. State, Milw	IEERING, aukee, Wis.
Without obligation send me Building" and more details on	free booklet "Career course in Radio and
Television or	course.
Name	
Address	
City	StateRN1148
التا التا التا التا التا التا التا التا	

Dept.	RN1148	B N. Bro	adway, i	Milwaukee	, Wis.	<u></u>
RA	DIC	MEN	4! EL	ECTR	ICIAP	15!
Gal		alveble	20 0		ely Exam	E Ining
Late Set			C	yne's NE	W Pay-R	200000000000000000000000000000000000000
	VOLU	T P	PLIED	al R	AD	O
Printer Printe	ess! Gi dio tod dio tod n and ttest tro er 1500 g. To pr you. C www. helpi r lookin ACT N LIED P fination er for 7 ter 7 ter 7 ter 7 ter 1 o t u r O'THING END N	ves you lay. Bosh av, Basis F.M.—I ubble-sho pages, i rove how o'vne will ful ''150 g over t. togothe days. I ays and m't want it and all pon asl books get your for double.	"know ic princip of the princip of t	how" oples to n construct, ethods. I reference thods. I reference of the seriou a FR dio Diag. I. Set. Ol end you lol for 7 Radio Die it send thly until the construction of the serious and t	cooks just neverythe ewest in install, soo illustration or home eat books EE copy am EE LI & VII. &	ing in Televiservice, autions train-can be for our ained will be for the following the
>		COYN SCHO	E ELEC	TRICAL	shing Div & RADIO	ision
OK.	Send r	Paulina ne, posti PRACT	St., Chi paid, Co ICAL R2	cago 12, i yne's new ADIO'' for	Illinois 5 volume 7 Days Folutely Fl	set. REE REE, ift.
NA	ME	• • • • • • •			. A G E	<u>I</u>
	DRESS.					····· []
100	Y :N	· · · · · · · · ·	<u></u> . <u>zo</u>	NE	STATE	<u></u>

	n orcourse.
	ME.AE WOAED
4	More Space — Better Service

3 TUBE PHONO **AMPLIFIER**

COMPLETELY WIRED. **VOLUME AND TONE CONTROLS**

Set of 3 tubes: 50L6, 35Z5, 12A6\$1.10
Output trans. 50L6
1/2 Meg. vol. control with sw
4" pm speaker
5" pm speaker 1.15
5" pm speaker 1.55
6x4" pm speaker
и" pm speaker 2.49
Nationally Advertised pickups 1.79
Crystal Cartridges; L-70A, L-26A
Nationally famous motor & turntable 2.50
Vm #400 INTERMIX CHANGER24.95

FAMOUS MAKE CONDENSERS

400y or 600y Per 10	50x30 150v\$.45
.001, .002, .005 \$.49	20x20 150v35
.01, .02, .0549	20x20 (10) 150v (25) .39
1 3 4 5 59	8x8 450v
25 Mfd 25v Each .25	16 450v3n
25 Mfd 50vEach .25	50 Mfd 50vEach .29
	on C.O.D. 25% Deposit,
Write for f	ree catalog.

THE ROSE COMPANY

98 Park Place, Dept. N, New York 7, N. Y.

Mobile Station

(Continued from page 43)

values, the oscillator was tuned first with the aid of a receiver with accurate calibrations and a sensitive wavemeter. (The popular type wavemeter using crystal diode and 0-1 ma. meter will give good indication on oscillator output voltage.) Starting with the oscillator coil slug clear out, it was gradually turned in until the oscillator frequency reached 25,400 (27,000 minus 1600) kc., with C_1 and C_3 at full capacity. With the tuning condensers set at minimum capacity, the oscillator should now tune to about 28,400 (30,000 minus 1600) kc. If such is not the case, it will be necessary to adjust the oscillator padder slightly and readjust the tuning slug. Of course if a different tuning condenser is used, having different maximum and minimum capacities, it may be impossible to get the same tuning range. A condenser having a range of about 10 µµfd. from minimum to maximum capacity will just cover the 10 and 11 meter bands nicely. The next step was to connect the output of L_3 into a broadcast receiver tuned to 1600 kc., then adjust C_7 for maximum tube hiss. With the converter operating in this manner, the slug in L_1 was adjusted to give maximum signal strength on 10-meter signals. Slight adjustment of the mixer padding condenser might be necessary for different lengths of receiving antennas. Use of a wavemeter in adjusting the oscillator is advised, as otherwise it may be difficult to determine the fundamental frequency of the oscillator. It is also recommended that the transmitting antenna be used for receiving, as more gain is available if the antenna is resonant for the band.

Before construction was begun on the transmitter, the converter was installed in the car and given a workout. The usual ignition, generator, and other noises were encountered and tracked down. Ignition noise was effectively eliminated by installing spark plug suppressors and by incorporating a simple noise limiter in the broadcast receiver. There are a number of circuits available for noise limiting. However, the most practical and simple involve the use of crystal or tube diodes such as the 1N34 or 6H6 in shunt or series-type limiters. In the case of the writer's automobile receiver, a Chrysler-Philco radio installed in a 1941 Plymouth, the original second detector tube (7B6) was replaced with a 7X7 tube which contains a diode-triode section and an additional diode-cathode section which is being used as a shunt-type limiter. Full a.v.c. voltage is applied to the anode of the limiter through a 1 megohm resistor, while the limiter cathode is tapped down about 20% on the detector diode load resistance. The anode is bypassed to ground by a .05 μfd. condenser. Normally, therefore,

the anode of the limiter is negatively charged with respect to the cathode, thus preventing conduction. However, sharp noise pulses of short duration, such as ignition noise, but of an amplitude sufficient to drive the limiter cathode negative with respect to the anode, are shorted to ground. The high RC time constant in the a.v.c. currents to the limiter anode prevents sharp pulses from changing the a.v.c. This noise limiter works very bias chectively for the writer, automatically cutting ignition noise down to the level of the received signal, and yet producing no distortion or change of level or audio frequency response of the signal. A 1N34 crystal diode was tried in the same circuit first, but it appeared to have the above-mentioned effects on the signal. The tube limiter works much better in this particular case. The 7X7 can be used to replace the 7B6 with only one or two socket changes and the addition of two resistors and one condenser. If the car radio is equipped with other second detector tubes, it will probably be necessary to change the socket or make other arrangements, such as incorporating an additional tube as a noise limiter. Most car radios are pretty crowded, but there should be room to slip in a miniature 6AL5 diode tube

Outside of ignition noise, the other most commonly experienced noise originates in the generator. It will propably be found, as it was in the writer's case, that the usual 0.5 µfd. condenser across the output of the generator is ineffective at high frequencies. A very good filter for this type of noise consists of an r.f. tuned filter in series with the output lead of the generator. Specifically, this filter can be constructed as follows: Wind a coil having an inductance of about 1 micronenry. This coil can be made up with 10 turns of heavy wire (No. 10 or larger to carry the generator output current) with a length and diameter of 1 inch. Connect a mica trimmer of the 3-30 $\mu\mu fd.$ variety across this coil. This parallel resonant circuit is placed in series with the generator output lead and tuned for maximum rejection of generator whine. If the car body is loose, it may be necessary to bond major panels together with flexible braid. Of course it may be expected that the specific treatment for each individual automobile will be different. therefore no further noise-suppressing discussion will be necessary.

Total cost of the converter was about \$10, and this sum represents a considerable saving over factory-built converters, making it well worthwhile constructing your own. The gain of this one-tube circuit is remarkable, and it stacks up very well against converters using 3-tube circuits. In fact, considering the normal amount of noise encountered when operating with the station in motion, the 1-tuber will pull in anything that can be heard on any 10-meter receiver. The operator who likes to park on top of a hill



LS-3 **SPEAKERS**

Navy type. In waterproof metal case. Jensen six inch PM Speaker. **\$\pi 7.05** New \$7.95

Army type. Enclosed in metal case. Six inch Jensen PM Speaker. Used. \$4.95

A NATURAL!!!



- The Ideal Companion for Outdoor Activities A Year Around Must Precision Built Beautifully Designed Excellent Tone Quality Portable Batt. Operated Radio Reflex Type Camera

TUBES

16 Pictures Less Batteries on Stand-ard #127 on Stand-ard #127 Film Dealer Price

750 4950 4950 1.108 72.875 72.755 72. 33 45 Spec. 304TH 371B 393A 531 702A 713A 805 811 813 815 826 830B 832

amperite

POTENTIOMETERS Price
Each TEN
\$0.25 \$0.20
.25 .20
.27 .22
.55 .50
.69 .55
.69 .55
.28 .25
.22 .19
.22 .17
.25 .20
.25 .20 Cat. No. Ohms Taper Bush Shaft Mfg'r Туре Watt 20,000 .187B1 7200 d 5,000 5,000 25,000 25,000 50,000 N52 120B1 122B3 AB .25 .25 .40 20 20 35 50,000

ROTARY CONVERTER

Input: 230VDC, 1.5 amperes. Output: 110VAC, 60 cycle— 200 volt amperes. 1.82 amperes Power factor 0.9 Sleeve bearing type, 3600

Riewe Branne RiPM. Dimension: 11%" x 6" x 8%". Includes—filter unit to sup-press high frequency currents —5 foot cord with male and female plugs—Manual—spare \$42,95 female plugs-Ma brushes. New...

SENSATIONAL! RECHARGE YOUR AUTO BATTERY with the NEW AUTOMATIC **AUTO RADIO**



with BUILT-IN BATTERY CHARGER

Patent pending
* SENSATIONAL FEATURES *
RADIO

- RADIO

 3 Gang Condenser

 Extra R.P. Stage
 For Increased Sensitivity
 Large P.M. Speaker
 Large P.M. Speaker

 Extra R.W. Speaker

 Extra R.Y. Charge
 For Increased Sensitivity
 Large P.M. Speaker

 Extra R. Speaker

 Charges Through Radio
 Simply ping Radio Gord dutet
 110 v. L. Eiterlie Gunder

 Hakes Winter Schrifting Sure

CAPACITORS BATH TUB

	BATH TUB	Each	TEN
.05MFD	600VDC	\$0.10	\$0.08
2x.05MFD	600VDC	.15	.12
1MFD	600VDC	.20	.15
1MFD	600VDC	.40	.35
2MFD	600VDC	.50	.45
.05MFD	1000VDC	.55	.50
1	CERAMIC	.55	
135MMF		3 for .29	
	ELECTROLYTIC	Each	TEN
2500MFD	3VDC	\$0.30	\$0.28
24000MFD	3VDC	4.95	4.65
1000MFD	25VDC	.90	.75
24MFD	350VDC	.39	.35
	Filled G E Pyranol	Each	TEN
4MFD	400VDC G E		\$0.45
25MFD	600VDC C-0		.17
1MFD	600VDC	.35	.30
1MFD	600V DC	.35	.30
2MFD	600V DC	.35	.30
4MFD	600VDC	.55	.50
5MFD	600VDC G	E .60	.55
8MFD	600VDC	.80	.75
10MFD	600VDC	1.00	.90
10MFD	1000VDC	1.75	1.60
2MFD	5000VDC G E	6.50	6.25
.0008MFD	15000VDC G E	6.95	6.50
.045MFD	16000VDC	2.95	2.75
	Paper	Each	TEN
.5MFD	200VDC	\$0.20	\$0.17
.006MFD	400VDC Tub	ular .19	.15
16MFD	400VDC	1.50	1.30
8-8MFD	600VDC to be		
	Filtermite	.85	
3x8MFD	600VDC	1.49	1.25
8 -8-4MFD	650VDC	1.49	1.25

POWER EQUIPMENT

orter PE 15I 12VDC output 10VAC 150 W new ... \$10.95 apack VPG 369 12VDC 250V 70 M A synchronous, output allory, new 369 12VDC 250 synchronous, output \$3.45 © 70 M A synchronous, output Mallory, new . \$3.45 Voltage Regulator Raytheon 95/ 130V 1.25 AMPS 60 cycle out-put 115V 60 Watt, new. \$9.50

R5/ARN-7

RECEIVER

Airborne 15 tube Superhet re-ceiver. Capable of C W tone,

Airborne to the ceiver. Capable of C W tone, and voice reception over frequency range of 100—1750 Kc operates from 115V, 400 cycle AC. Can be easily converted to home use. \$44.50 Used. Excellent \$32.95

SPECIAL

Recharges its Batteries Operates on A.C.-D.C.

RELAYS

6VDC. DPDT. Antenna, Coil 15-190HMs . 50.40 6VDC. DPDT. contacts, 6 S. coil. 33 ohm, nur. open . 50.45 24VDC. 5A, DPDT. Altied . 50.40 24VDC. 50A. SPST. current . 51.49

Amp 110VAC, DPDT, RF antenna. \$3.50

110VAC, DPDT, RF antenna. \$3.50
1100 change orderly time delay, 30
110 vac prefer of the delay, 30
115VAC, DPST, contacts Struthers
Dunn 84BXX103, 115VAC, 304
115VAC, DPST, contacts Struthers
Dunn 84BXX103, 115VAC, 304
115VAC, DPST, contacts struthers
Dox 1500 change of the delay 1 minute
box 5.30
120VAC contacts: 5.20
120VAC contacts: 5.20A, DC
230V 15A, AC 3A, DC
enclosed in metal case,
hinged front 5.550

CIRCUIT BREAKERS
24VDC .220 AMP Heinemann \$0.49
115V 30 AMP Heinemann 2.25
125V 20 AMP Westinghouse 1.95

FILAMENT TRANSFORMERS

| 115V-0.12\(\) 0.0 \(\) cete output 6.60\(\) \(\)

SPECIALS

Four Tube Superhet-erodyne

FAMOUS

TOM

THUMB PORT.

ABLE

RADIO ATTP

Battery -Less Batteries

25.95

Dealer Price

its own Dry

CAPACITORS

.1MFD, 19	000VDC				.\$0.30
7 OMMED	1140VD0	Э.			85
003MFD,	2000VD	С.			35
.002MFD.	2500VD	с.			45
.005MFD.	3000VD	С.			60
.000375,	5000VDC				. 1.10
.0012MFD	, 20,000	VDC	;		
Aerovox					, 23.95

COAXIAL CABLE Minimum Order 1000 Feet RG5U.\$43.50/M RG11.\$58.00/M RG8U. 40.00/M RG22. 85.00/M

Mail orders promptly filled—all prices F.O.B. Boston, Mass. Send M.O. or check. Shipping charges sent C.O.D. Minimum order \$5.00. 25% deposit required with all orders. TERMS: SEND FOR OUR

CATALOGUE NOW! Inquiries from Dealers, Schools and

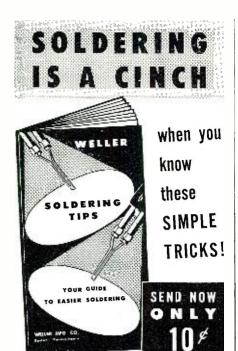
1

ELECTRONIC SALES CO.

Boston 8. Mass.

24 Tremont St.
Tel. CApitol 7-1594

November, 1948



No matter how much you know about soldering, there's always a trick that will make it easier. This little 20-page pocket guide is crammed full of such time-andtrouble savers.

Without wasting words, it covers the whole soldering operation—points out DO's and DON'T's—refreshes your memory on difficult points-suggests methods that help you work faster. Yet there's no hard studying, no tough technical talk. Every word is plain everyday English and every point is made clear by easyto-understand illustrations.

Get this handy Soldering Guide today, and keep it on your bench for ready reference. It's a real handbook of professional soldering—not a catalog. Just mail the coupon with 10c cash or stamps and we'll send your copy at once.



Enclased f	ind ten cents (10c) for which please
	opy of the Weller "Soldering Tips",
	also interested in the new Weller
_	Guns, Please send Catalog Bulletin.
Soldering	Guns. Flease sena Caralog bullerin.
Name	
Address	

away from all interference will be pleased with the way he can hear the DX roll in. Due to the intermediate frequency of the converter, no images are encountered.

The second article of this series will cover the transmitter used with this converter to complete a low-cost mobile station. Actual cost of the writer's transmitter was about \$25, thus making the total cost of the complete mobile station in the vicinity of \$35. The only two major pieces of surplus equipment necessary to make this low cost possible are the transmitter dynamotor and microphone. All other parts are standard.

(To be continued)

Microwave Relays

(Continued from page 38)

and 7000 megacycles. The signal-tonoise power varies between 37.6 and 45.7 db. along the route. It has been found that due to the substantial distances between relay points for the available elevations, some grazing at the horizon takes place during the summer months when trees are in full foliage. This may manifest itself in a less optimum communication path. The transmission from the New York terminus to the first repeater-booster station of the Philco portion of the system is as follows:

1. The video input operates the repellers of two Type 2K28 reflex klystron tubes.

2. These tubes are connected to cavities and are tuned 115 megacycles apart when not undergoing change due to modulation. Under modulation they swing apart as much as 125 megacycles. The output of these two $2 \breve{\mathrm{K}} 28$ tubes without modulation is 3235 and 3350 megacycles. The intermediate frequency fed through a crystal comes out at low level. It is boosted through a type 832 and a type 829 i.f. amplifier stage before being fed into a type 2C39 disc seal tube in a cavity. This tube is an r.f. mixer. Feeding into it are a 2C39 heat-compensated oscillator and a 2C39 buffer, each with its own cavity. The high side of the mixed frequency is at 1370 megacycles which is fed to the 4-foot parabolic antenna reflector via a coaxial cable. The antenna gain is approximately 20 db. or 100 times at each station. The receiver is a superheterodyne employing a reflex klystron local oscillator and a crystal converter.

The General Electric microwave relay system from New York to Schenectady, N.Y. is a simplified one-way radio network for relaying WNBT Channel 4 program material so that it may be retransmitted at Schenectady to local television receivers. The program is received by direct broadcast on a television receiver atop the General Electric building in New York City and fed into the microwave transmitter. The video signals are fed into a three stage preamplifier followed by a 6AG7 amplifier, 6L6 amplifier, 4D32





10 METER 3-ELEMENT **BEAM ANTENNA**

- Adjustable telescopic elements Adjustable spacing—can be set for .1-.15 or

HI POWER Neutralizing Condenser

Easily mounted on chassis by drilling 2 holes. 31/4" aluminum discs with hardware. Capacity 5-15 mmf. Height 51/2". Only... \$1.50

MERIT TRANSFORMERS

Universal Modulation Transformers

NET PRICE \$4.50 ea. WATTS

Plate Transformers

TYPE	RMS VOLTS	M.A.	NET PRICE
P3157	660-660	250	\$ 5.50 ea.
P3159	900-900	225	6.00 ea.
P3167	1450-1450	300	17.85 ea.

Write For FREE Merit Transformer Catalog TERMS: 30% With Order, Balance C.O.D. Shipments F.O.B. Chicago

SCHUH'S RADIO PARTS Inc

1253 Loyola Avenue . Chicago 26, Illinois

Universal TEST SPEAKER



\$2495

WE GUARANTEE YOUR COMPLETE SATIS-FACTION OR YOUR MONEY BACK ON EVERY PURCHASE.

Matches any field value encountered in radio servicing. Variable from 500 to 3000 ohms. A convenient, valuable, substitute speaker. Matches any combination of output tubes . . . push-pull, single, or parallel. Voice coil input on front panel. Ideal for testing quality, distortion, and cone rattle in radio-phonographs and for shop testing of radio chassis. Operates with all types of radio and sound equip-

MAIL THIS ORDER FOR QUICK DELIVERY

ELECTRONIC PRODUCTS CO 183 Cobb Terrace, Rochester 10, N.Y.

Please send the following immediately. I understand my money will be refunded if I am not completely satisfied.

satistred.

Signaler Set Tester @ \$32.45

Universal Test Speaker @ \$24.95

Free Descriptive Bulletin (3c stamp enclosed)

Check or Money Order Enclosed
Send C.O.D

City.....Zone....State..... RADIO & TELEVISION NEWS

GALORE MORE FOR YOUR MONEY SEND FOR OUR BIG SPECIAL BULL

POWER SUPPLY (HRU)

24-28 V.at 70 Amp. 2000 watts gasoline engine generator with electric starter. Power supply which can be used to operate 24-28 V. equipment, start airplane engines, charge batteries.

ONLY

\$6950

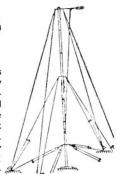
MAST KITS

Complete

Fully Adjustable 5 to 35 Feet § Easy to Set Up FOR FM, TELEVISION AND ROTARY BEAM

POWER!!

Doublet Antenna Kit used with the famous Hallicrafters BC-610, consisting of 7 steel-alloy mast sections in a handy canvas bag. Each section is 5' 6" long, 11/2" OD with the last 6" rolled to a smaller OD to telescope into the end of the preceding section. No taper. Assemble into mast up to 35" high or shorter by any multiple of 5'. Finished in weatherproof olive drab. Ideal for erection of FM and Television Beams! Drop your coaxial cable right through the center! Brand new, export packed.



SCOOP! 110 A.C. Rec. Bargain **BC-733 D Localizer Receiver**

(HRU)

Freq. 108-110 Mc. Tube complement 10 tubes-I-12SQ7, 2-12SR7, I-12A6, I-12AH7GT, 2-12SG7, 3-717A. USED CONDITION. Companion to the glide path receiver. Also contains 90 and 150 cycle band-pass filters. Has the best




AVC system yet developed can use parts or use as a model for construction. 10 tubes, crystals, relays, etc. Schematic included, with dynamotor. Don't pass this up. \$3.95 At only

2 for \$7.50

SAVE ON THESE VALUES

300 ohm Amphenol. Per C	\$2.34
150 ohm Amphenol. Per C	2.16
75 ohm Amphenol (small). Per C	1.98
75 ohm Amphenol (heavy). Per C	7.20
Kilowatt 75 ohm Amphenol, Twin lead.	
Per C. ft	7.20
3 Gang 410 mmfd. per Sect. Cond. Excel-	
lent Quality	2.95
4 Gang 150 mmfd. Variable	.95
Condensers—New:	
2 mfd. @ 2500 W.V. Each	2.95
4 mfd. @ 600 V. Oil-round can. Each	
Relay. Cramer type TD-2-120S-Max.	0.50
f min. delay. Cont. 10 amp. 1(5V	4.95
Relay, Leach, 115V-AC DPST. New	1.50
Relay, Allen Bradley, heavy duty, 30	
amp. 115V AC. Perfect for I KW rig-	
Near new cond.	4.95
Toggle Switch—SPST—plus spring return	.19
Toggle Switch-H.DDPST-12 amp. 125	., 5
V	.39
Siren, Commercial type, hand operated.	.03
very loud noise. Govt. cost \$21.00.	
Special	4.95
Phosphor Bronze dial cable 16 str250'	
spool	.69



OWER!!

ov @ 115 amp. surplus exc. cond. 26 lbs. \$1	1.95
Cable-6 wire #16, glass insul. shielded.	
plastic covered—perfect for beam cont.	
Per ft12	0.00
Cable-6 wire #18, unshielded. Fer ft	.08
Cable-4 wire #18 Plastic-shielded	
Per ft06	5.50
Cable—Single shielded grid wire #20-AN	
Specs. Special-Per hundred	1.50
Steel tape-50' mfd. by Roe. NEW	4.95
Tubes—New—872-A, ea. \$1.752 for	3.00
6L6GEach	.79
12SL7GtEach	.39
1629Each	.19
2051 Thyratron	.29
803 Each	3.95
807—BoxedEach	1.49
VR 150Each	.75
Phone Plugs PL55Each	.25
Jones Plugs 6 & 8 prongEach	.24
2" PM speaker (Bake ite cased), used in	
Walkie-Talkie Each	1.95
SCR 522 Dynamotors PE94C-new . Each	3.95
SCR 522 Receiver Conversion Kit with	
instr. (less dial)	3.50
ACN dial for aboveEach	3.30

MIRACLE KIT VALUE

GOOD FOR 2 KW.

SPECIAL COMBINATION



KENYON FILAMENT TRANSFORMER

Primary 117 V. AC.-50-60 cycle Secondary. Will operate two 304 TL's. etc. Sec.: 5 Volts, C.T. at 60 amps. Shpg. wt. 26 lbs. Two 304-TL's: \$9.95

304TL Transformers

Surplus Kenyon—Pri. 110 VAC. Secondary 5 V.C.T.
@ 60 amps. Closed ends. open mtg feet. Weight 22½ ibs. Excellent condition tion \$8.95

Overall Dimensions: 91/2" L 6" W 41/2" H. Also 5V. @ 115 amps.



..\$7.95 New ... Add 75c for Packing

ATTENTION!!! All SCR-522 Owners

Remote Control Boxes for SCR 522's. Brand New in Original Packing. Consists of 5 push button switches, 5 W.E. Pilot Assemblies, with Pilot Bulbs, Dimmer, and Lever S witch all finished in Black Crackle. Order yours today. yours today. 79c Each..

TERMS: F.O.B. Pasadena unless postpaid. No C.O.D.'s under \$2.00. 25% deposit on ALL Orders. All C.O.D.'s shipped by Rail Express. Save freight and C.O.D. fees by sending full price with order and we will ship by fast truck, transportation collect. Minimum order \$2.00. Californians include $2\sqrt{2}$ % sales tax.

BE SURE TO ASK FOR OUR SPECIAL BULLETIN

1759 E. COLORADO BLVD. PASADENA 4, CALIFORNIA

PHONE: in Pasadena, SYcamore 3-1196, in L. A., RYan 1-6683

SINCE 1930

LARGEST WAR SURPLUS STORE IN AMERICA

HARD WORK MADE EASY! BRAND NEW U. S. ARMY

"Come-A-Long"

TACKLE BLOCK

- 2 Snap Hooks
- 2 Double Sheave Pulleys
- · 2 Cable Grips
- 25 ft. 3/8 rope

\$395 Sensational low price......

Versatile equipment for use in home, farm, and industries, with many labor-saving uses. For hoisting, pulling and stretching. Packed in original carton,




A complete set for office, home, factory, or shop. Two upright Western Electric phones with buzzer, push buttons and 50 feet of wires and batteries. Installation diagram included. Can be installed in a jiffy!

\$995



DYNAMOTOR BARGAINS! BD 77C \$2.95 BD 73C 3.95 INVERTER PE 218C BD-AR 95c DM 32 and DM 33.95c \$19.95

BC 375 TUNING UNITS



U S ARMY

PIONEER GEN-E-MOTOR 32 VOLT LIGHT PLANT

Equipped with Jacobsen single cylinder, 2cycle gas engine. Develops 17.2 amps. at cycle gas engine. Develops 2.... 2350 RPM. New, complete with \$52.50



Only \$9.95 Each

RESISTOR KIT-50 usable resistors..... 79c BC 616 RELAY BLOCK-Contains 3 relays and other condensers ___ 55c

MICA CONDENSER KIT-50 usable parts 79c

JOHNSON'S Dept. 701 • 8th & Allegheny, Philadelphia 40, Pa. • Shipments F.O.B. Phila.

SAM'S SURPLUS

TRANSMITTERS	
T20/ARC-5 4 to 5.3 mc\$	5.95
T22/ARC-5 7 to 9.1 mc	7.95
	1.95
Special-Bottl for	
BC375\$	12.95
BC447E 500 watt CW	139.00
RC 457 4 to 5.3 mc	5.95
BC 458 5.3 to 7 mc	5.95
BC 459 7 to 9.1 mc (new)	12.95
RECEIVERS	
MN-26C Radio Compass\$	19.95
	6.95
	18.95
MODULATORS	7.95
MD-7/ARC-5 push-puar 1015\$	3.95
BC 456	3.93
FILTER CONDENSERS	
2 Mfd 600 voit\$	0.59
4 Mtd 600 volt	.89 .1.19
10 Mfd 600 volt	
2 Mfd 750 volt	.89
1 Mfd 1500 volt	1.47
8 Mfd 2000 voit	3.95
2 Mfd 2500 volt	2.39
1 Mfd 4000 vo!t	2.95
2 Mfd 4000 volt	3.95
3 Mfd 4000 volt	5.95
2 Mtd 5000 volt	6.95
2X .15Mfd 8000 volt	3.25
045 Mfd 16000 volt	2.95 3.95
.02 Mtd 20000 volt	
TRANSFORMERS 115 V. 60 CY. PR	
250 vde 150 ma, 6.3 v @ 5 a, 5 v @ 3 a\$	3.95
6.3 v ct @ 15 a	3.95
6.3 v ct @ 15 a	2,95
- 33 v @ 150 ma. 6.3 v @ 6 a. 5 v @ 3 a	1.95
24 vct (a 2 a filament	2.95
3200 v 300 ma No C.T	8.95
Two for	15.95
DYNAMOTORS	
PE-103 6/12 vdc to 500 v @ 100 ma with-	
out base\$	7.95
	4 05

UKFLUS	
MISCELLANEOUS	
FL-8 Audio Filters, see June CQ\$	1.39
274-N receiver racks, triple	1.50 .50
274-N shock mount for triple rack BC 348 Racks	2.49
BC 348 Plugs	1.00
BC 434 Compass Rec Control Head	2.39
BC 306 Ant Tuning Unit	.99 2.45
BC 442-A Ant Relay Unit	1.49
500 ke crystals	1.95
EE-8 Field Telephone, Used, exel	9.95
EE-8 Field Telephone, New	13.95 3.95
12 v vibrapacks, 300 v @ 100 ma natl. adv. BC 375 Tuning Units	2.49
12 v vibrators, for above packs	1.00
ART-13 Remote Cont. Head	.97
Telegraph keys,	,99 .89
Relay 12 vdc 3PDT	.97
Sound Powered Phones TS-10-G	
New, Per Dair	27.95
Used, Per pair	24.95 .59
Milliammeters 0-15 New	3.19
Milliammeters 0-300 New	3.19
Modulation Xformers 807 PP	4.49
llcadphones, Ili impedance, used	1.19
TUBES	
2X2 5 0.89 810 S 3AP1 2.49 826	4.95 2.95
52379 829	2.95
6AK5	2.95
61.6G 89 860	4.95
6SC7	12.95
6SN7	.59
6J779 954 UH50 4.95 958	.59
75TL 2.95 959	,59 .89
304TL97 1625 2 for	.49
371B	,49 ,89
7174 .97 9002	.89
801 89 9003 809 1.75 9004	.89
FILTER	

Mobile Generator, cuts out gen. noise. Special \$1.00

DM-34-D 12 vdc to 220 v @ 80 ma. 4.95 274-N Receiver dynamotor 1.49 Distributors of Surplus Radio and Electronic Parts LOS ANGELES 15, CALIFORNIA ESEGE SALES COMPANY LTD. 1306 BOND STREET at PICO

amplifier, 6SL7 d.c. insertion for the klystron, 1616 final modulator tube and thence modulating the repeller of a type SRL7 reflex klystron in the 2000 megacycle region. The accompanying sound is fed by landline direct to Schenectady. The relay system comprises intermediate repeater-booster points at Beacon, Roundtop, and Heldeberg in New York state. Fig. 1 shows the new microwave re-

search tower of the Federal Telecommunication Laboratories at Nutley, N.J. Mounted on the tower are experimental parabolic reflectors for operation with a variety of microwave communications and relay equipment of their manufacture. For the 900 megacycle region, they employ a 6 foot dish reflector with a gain of 26 db. For 2000 megacycles, they employ a 10 foot dish reflector with a gain of 36 db. At 5000 megacycles, they achieve a gain of 42 db. with the same 10 foot dish reflector. They are employing a type SRL17 klystron on 900 megacycles, a 2C43 disc-seal tube on 2000 megacycles, and a choice of klystrons for higher frequencies. They have specialized particularly in the development of microwave communication and relay equipment employing pulse time modulation principles to provide large numbers of simultaneous communication channels.

Fig. 5 shows the locations and tower elevations for the so-called "New York-Washington-Pittsburgh triangle" of the Western Union microwave relay system. The equipment was originally designed and manufactured by the Radio Corporation of America with continued production being undertaken by the Philco Corporation. The system may accommodate two television relay channels even though primarily intended for up to 270 quadruplex communications channels. The results to date have been sufficiently promising to justify the next stage of expansion towards Chicago.

Fig. 4 shows microwave radio field tests actually underway between Chicago and Milwaukee, Wisconsin. This is a \$500,000 program financed by the Illinois Bell Telephone Company and the American Telephone and Telegraph Company's Long Lines department.

Fig. 6 shows transmitting and metal lens antenna horn equipment used for relaving television from the Hollywood, California studio to the television transmitter located on Mt. Wilson. A landline is used for transmitting the accompanying sound.

Fig. 7 shows experimental transmitting and receiving antennas, with their associated reflector systems for energy concentration, at the New York terminus of the Raytheon network. This system extends from Waltham, Massachusetts to New York City. It is still highly experimental and is currently inoperative while undergoing further consideration as to commercial application.

Interesting observations have been

made in the course of microwave experiences to date. Summer conditions are the most erratic. For example, the Bell System experiences violent and fast fades at times between midnight and about 3:30 a.m. in summer although this phenomenon was absent during the remainder of the year. Reception is stable for fluctuations up to 20 db. because of suitable a.v.c. provisions.

The cost of microwave stations can be much lower, the bandpass for equivalent booster station distance separations much greater, and the attenuation much less than for coaxial cable. Where microwave relay systems represent little or no economy with respect to coaxial cables, it is only a temporary condition resulting from elaborate expeditures—in some cases for model housing, long paved access roads, the use of only one channel of communications where several could be handled with the same layout, etc. The general expectation is that microwaves will be very much less costly than coaxial cables for the handling of wide-band transmissions as required for television or multichannel communications. The author is indebted to all the organizations listed for their complete cooperation in permitting an inspection and understanding of the facilities described during the summer of 1948. Everyone feels that although microwaves work satisfactorily and are here to stay in ever-expanding application, equipment and tubes for the application are capable of much greater development and improvement. This is constantly taking place in government, industry and among research laboratories. The needs and possibilities exist to the extent that the wherewithal is being made increasingly available.

NOTE: This article is based on a long and continuous survey on the communications and relay aspects of microwaves made on behalf of the micro-wave component firm of DeMornay Budd Inc. It culminated in a threeweek, full-time study of existing systems and applications during the period July 6th to July 23rd inclusive. The author conducted this survey with the cooperation of all of the organizations involved and has compiled this special report for the readers of RA-DIO & TELEVISION NEWS.



Modern Hams Junk Old-Style "Cans"!



First basic improvement in headset design in 50 years

TELEX MONOSET

- Gives clear, crisp "near as here" reception Blocks outside noise
- Eliminates that "top-heavy" feeling • Ends headachy ear pressure

Man, what relief to get rid of those pressure headaches from old-style earphones!

The TELEX MONOSET swings lightly under the chin like a stethoscope-never gets in your hair! The TELEX MONOSET delivers the signal into the ears, excludes all room noise automatically. The TELEX MONOSET gives undistorted output at maximum volume... plenty of "sock" easily adjusted with the built-in volume control.

Modernize your rig with a MONOSET -successor to the earphone! Write


Department BT for information.



Canadian Distributors Sono Film, Ltd., Winnipeg



THE MOST DESIRABLE ANTENNA MOUNT EVER MADE!



Pat. Pending

Chimney Mount Antenna Base

• for TELEVISION
• FM • AMATEURS

List Price: \$7.50
Cost to Retailer: \$4.50

Installed in 10 minutes • Permits Use of Several Mounts on One Chimney

Chimney Mount is by far the fastest selling product of its type in the radio and television fields. It can be installed in ten minutes without the use of special tools or drilling of holes. Several mounts can be strapped to one chimney—to pole, 2 x 4, side of house or to any rectangular roof extension. Fastens aerial to highest point with galvanized steel bands having a combined tensile strength of more than 3,000 lbs. Made of corrosion-resistant aircraft-type aluminum alloy. Weight: 3 lbs.



Stop That Pedestrian

(Continued from page 67)

and Watch Radar." Upon touching the window (the plate being inside) at that point, a model train starts running and stops upon removal of the hand. Now who doesn't like to watch a toy train run!!! When placed low enough for Junior to operate, Mamma has a deuce of a time removing Junior from the scene. A toy electric train is the most effective object that can be employed.

Many ideas and devices were tried at the *Ideal Radio & Appliance Store*, and as can be seen the variations and combinations of the three basic "crowd stoppers" are numerous and depend solely upon the ingenuity of the store operator.

Other stores, in other trades, may often request rental or sale of your "crowd stopper" equipment. This can be a very profitable sideline as when a capacity relay is used, the operated device (toy train, horn gap, etc.) may be varied weekly to provide a new entertainment for some time.

The capacity operated relay shown on the schematic is very simple to build and adjust. It is not the most sensitive type, but it is very inexpensive to build. A 60 volt d.c., 1500 ohm power relay is used in the 0A4 tube plate circuit to directly control 110 volts up to 10 ampere load. The condenser across the relay is to prevent chatter, while the series resistor is to prevent excessive peak current through the 0A4. Radio frequency applied to the 0A4 starter grid keeps the 0A4 tube "fired" and the relay closed. Thus the NC contacts (now NO) are used to turn on power. This r.f. is supplied by a e.c.o. type oscillator. The grid leak condenser of the oscillator is made variable. A thin wire runs from the grid to the "detector plate." Now the grid leak condenser may be adjusted so that the oscillator is barely oscillating, in which case anybody approaching the detector plate loads up the oscillator enough to cause it to drop out of oscillation. In this particular circuit this causes the 0A4

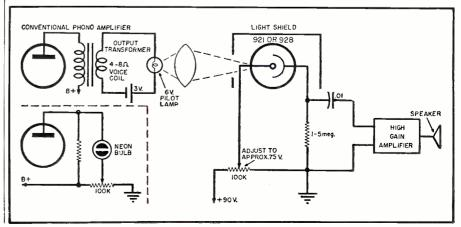
to extinguish and the relay opening closes the NC contacts. Of course the circuit may be modified; the r.f. may be rectified and supplied as negative bias to a power tube thus holding the plate current off until r.f. failure. Practically no power supply filtering is necessary. The coil used may be a standard broadcast r.f. coil, in which case no tank condenser is used. This is done in order to place the oscillation at a high frequency, above the broadcast band so as to not interfere with local reception and broadcast receiver demonstration. Needless to say the r.f. radiation should be well below FCC requirements. With flea power at 1500-30,000 kc. it is not too bad.

Sound equipment may be used in conjunction with a capacity relay. Where it is not practical to have the light beam (of a sound-over-light) go out through the window, a capacity relay operating a fan or paddle may be used to break up the audio.

Sound over a light beam requires very little equipment. A standard automatic phonograph is connected, as shown in the diagram of Fig. 3, voice coil-to-lamp. At the photocell end a good amplifier will be required. This can be a small phono-amplifier whose output is fed into the phono attachment on a large receiver. It is important that the voltage on the photocell be adjusted close to the correct point. Excess in either direction will cause loss of gain. Excessive high voltage will cause a gas filled tube to ionize and can damage it severely. Care must be taken to keep sunlight, tungsten, or fluorescent light out of the photocell. A hood is recommended. A 120 cycle hum due to stray tungsten or fluorescent light falling on the photocell may be reduced by lowering the first few coupling condensers in the amplifier to .00005 to .0001 values so as to attenuate the low frequency response of the amplifier. The light beam required for this system is small for a ten foot throw, any ¼ to ½ watt neon or any 6-8 volt pilot light is satisfactory for the light source.

This article can but point the way to "Stop That Pedestrian," you, the reader, can employ variations to fit the times and *your* store.

Fig. 3. Setup used to produce "sound on a light beam" effect.



SCR 610 11-10 METER PORTABLE/MOBILE RIG

SCR 616 portable transmitter-receiver, 27 to 38.9 mc, crystal controlled, using FM for efficient operation. Unit consists of Nunt-revr BC 659 and power supply PE 97 . . operating from 6 or 12 vdc. Slightly used, excellent condition. Less Xtals, Antenna, Handset... \$25.00

QBG-1, ECHO RANGING DRIVER-RECEIVER

Complete underwater sound signal transmission and reception unit with range of 200 to 600 yds, and free, range of 16 to 27 ke, New, complete with battery box in leather chest, less projector. \$85.03



CONSOLE PANEL SB-19/GT

Supervisor-operator panel: consists of jack and key panels, relays, and line terminating facilimys, and the terminating facilities. Used originally to monitor and patch up telephone lines in plotting shelter, and to switch outside telephone lines. Size: 60" x 28" x 18". New, expart packed\$350.00

EE-89A REPEATER

Extends range of field telephone apparatus, such as EE-8 up to 25 miles, when inserted in a line. New with spare tube and instruction manual, less standard type hatterles \$21.50

BC 686 LINE AMPLIFIER

With magneto ringer, 3-tube 2513 amplilder. For local point-to-point telephone operation, remote operation of Phone Kint, remote reception of receiver output, monitoring facility. Requires only 24VDC for Tube B plus for full operation. New, less tubes, in wooden chest. \$18.55 Per pair for 2-way pt-to-pt operation.

FEDERAL F.T.&R 101-A

GREAT TUBE VALUES

01-A \$ 4.45 11152 4 4.85 1115 5.59 1174 6.99 174 6.99 1722 6.99 1222 6.99 1222 15.00 1222 15.00 1222 15.00 1222 15.00 1232 15.00 1232 15.00 1233 15.00 1239 15.00 15	5.120	530 \$90.00 531 45.00 532 3.95 539 4.00 662 9.00 662 7.00 704-A 7.05 704-A 2.85 7107-B 20.00 714-A 15.00 721-A 3.60 721-A 3.60 721-A 3.60 721-A 12.50 724-B 12.50 724-B 1.75 724-D 2.50 725-A 2.85 724-D 2.50 725-A 15.00 804 9.95 804 9.95 804 9.95 804 9.95 804 1.15 807 1.53 804 9.95 804 9.95 804 9.95 804 9.95 804 9.95 804 9.95 804 9.95 805 1.15 807 1.15 807 1.15 807 1.15 808 1.15 808 1.15 809 1.15 809 1.15 801 1.15 803 1.15 803 1.15 803 1.15	1624
3CP1/S1 3.50	35L6 .69	804 9.95	VR 91 1.00
3D21-A 1.50	35Z5 .66	815 2.50	VR 130 1.25
3DP1 2.25	45 (Spec.) .59	836 1.15	VR 135 1.25
3EP1 2.95	50L6 .79	837 1.95	VR 137 1.25

COAX CABLE

RG 18/U, 52 olim imp. armored	.\$0.51/ft.
EG 24/U, twin coax, 125 ohm imp, armored	.50/ft.
RG 28/U, 50 ohm Imp. pulse cable. Corona min	. starting
voltage, 17 KV	.\$0.50/ft.
RG 35/U, 70 olim, imp, armored	50/ft.

COAY CONNECTORS

	111501012
831R\$0.35	UG 21/U\$0.85
831SP	UG 86/U 05
831AP	UG 254/U
831HP15	UG 255/U85
Homedell male to type "N"	
RT ANGLE Sperry fiftings	1.00

BAND PASS FILTER

#70473. Sharp band pass peaked at 700 cps. Band-width: 650 cycles at 20 db. Down from peak. High-to-high Impedance. Can be plugged into 'phone output of receiver for good results. Cuts out QRM New, with circuit Cuts diagram\$2.25



VOLTAGE REGULATORS



Mfg. Raytheon: Navy C.(P-301407; Pri; 92-138 v. 15 amps. 57 to 63 cy. 1 phase. Sec: 115 v. 7:15 amp. .82 KVA, 96-PF. Contains the following components:

TRANSFORMERS

Fil. (ransformer: Pri: 220 v.a.c., 60 cy; 105 KVA Sec. 5 v.c.f. 34,000 v. test. 5 v.c.f. 34,000 v. test. 5 v.c.f. 37,000 v. test. 5 v.c.f. 324,50 Plate Transformer: Pri: 115/230 v.a.c. 50-60 cy Sec. 224,000 v. 100 ma. \$120.00

OIL CONDENSERS

.1 mfd, 10 KVDC GEPYR #14F191\$	
.06 mrd, 15 KVDC, GEPVR 25F585-G2	
1.5 mfd, 6000 vde Aerovox	
.25 mfd, 20,000 yde 1	
10 mfd, 1000 VDC	1.79
3x10 mfd, delta connected synchro-capacitor, 90	
	4.95
1 mfd, 6000 vde, GEPYR 25F509G2	3.85

POWER CHOKES

Swing, Choke: 4.5	116 hy, .15 amp\$ 4.59
to .8 hy; .2 to	
1 amp\$10.95	.35 hy35 amp 7.50
.03 hy, 2 amp 1,35	Dual 2.5 hy, 130 ma., 1.25
8.5 hy, 125 ma 1.50	.1 hy, 12 amp, 46 ohms 16.00
25 hy, 65 ma, 1.10	Dual .5 hy, 380 ma95
6 hy, 150 ma, 1.50	5 hy, 10 ma, 312 ohms65
Dual 7 hy, 75 ma, 11	2 hy, 200 ma
hy, 60 ma 1.65	Dual 120 hy, 17 ma., 2.45
Dual 2 hy, 100 ma75	



11.5 KVA TRANSTATS (AMERTRAN)

Input: 0-115 v, 50-60 cycle, Maximum output: 115 v, 100 amp, Ail units are new, guaranteed....\$75.00 Each

400 CYCLE TRANSFORMERS

PLATE XFMR: Pri: 115 v, 400 ey. Sec: 9800 v or 8600 v 60 32 ma de \$12.50 = 12033. Plate Xfmr: Pri: 115 v, 800 ey. Sec: 550 vet, 250 ma. \$7.50 KS 9445. Pwr Xfmr. Pri: 115 v, 400-2400 ey. Sec: 552 vet, 120 ma, 6,3 v, 8 amp; 5 v, 2 amp. \$8.50 PLATE XFMR: Pri: 115 v, 400-2400 ey. Sec: 4500 v, PLATE XFMR: Pri: 115 v, 400-2400 cy, Sec: 4500 cy, 6 ma.

27143, Pri: 115 v, 400 cy, Sec: 6.3 v, 7 amp, 8.3 v, 8.

amp: 6.3 v, 1.5 amp, 5.2 s, 5.5 amp, 8.3 v, 8.

FIL XFMR: Pri: 115 v, 400 cy, Sec: 6.3 v, 9 amp, 6.3 vet, 65 amp; 2.5 v, 3.5 amp, 2.5 v, 3.5 amp, 5.3.25

Vet, 65 amp; 2.5 v, 3.5 amp, 2.5 v, 3.5 amp, 5.3.25

Vet, 65 amp; 2.5 v, 3.5 amp, 2.5 v, 3.5 amp, 5.3.25

Pri: 115 v, 400 cy, Sec: 5.000 v, 200 ma; 5 v, 10 amp; size; 7 x 10 x 00

Pri: 115 v, 389-2800 cps, Sec: 2200 v, 350-VA, open frame

Frame

PLATE XFMR: Pri: 115 v, 400 cy, Sec: 1150-0-1150 v, 40 ma, GE, 68G631

INVERTERS

XMTR TUNING UNITS

30' U.S. ARMY SIGNAL CORPS **RADIO MASTS**

Complete s Complete set for the erection of a full flat top antenna. Of rugged plymold construction telescoping into 3 ten-foot sections for easy stowage and transportation. A pericet set-up for getting out. Supplied complete: 2 complete masts, hardware, shipping crate. Shipping wt. approx. 300 bts. Sig Corps $\# 2A 289 \cdot 223 \cdot A$. New. \$39.50 per set of 2

MAGNETRONS

	MAGNEIK	CIAZ	
	FRQ. RANGE PK. 2820-2860 mc. 9845-9405 mc. 3267-3333 mc	PWR.	
TUBE	RANGEPK	niir	PRICE
2.131	2820-2860 mg	205 6 17	\$15,00
2121.A	0215 - 0105 mg	En 17337	25.00
2J22	9345-9405 mc. 3267-3333 mc.	30 15.17.	
2322	3264 - 35555 MC.	200 IVV.	15.00
2J26	3267-33333 mc, 2992-3019 mc,	275 KW.	15.00
2127	2965-2992 mc.	275 KW.	15.00
2J32	2780-2820 mc.	285 KW.	15.00
2J38 Pkg.	3249-3263 me.	5 KW.	25.00
2J39 Pkg	3267 - 3333 me.	8 7 KW	25.00
2155 Pkg	2965-2992 me. 2965-2992 me. 2780-2820 me. 3249-3263 me. 3267-3333 me. 9345-9405 me. 24,000 mc.	50 15337	25.00
3131	91 000 110	E0 1711	55.00
5.130	24,000 mg.	50 KW.	33.00
			39.50
714AY	2800 me.		15.00
720 BY	2800 mc.	1000 KW.	50.00
1201 1			30.00
725-A			25.00
730 - A			25.00
Klystrons: 73	23A/B		\$12.50
707B (w/cav	.)		20.00
726-A			15.00
	MAGNE		
i'or 2121, 7	25-A, 2122, 2126,	2J27. 2J31. 2	132 and
3431	%" bet, pole faces,	10	nch \$8.00
4850 Gauss	%" het nole faces	%" tulo diam	8 00
1500 Ganes	1½" bet, pole faces,	15/ " nole diam.	0.00
ADVO GRUSS,	1 /2 Det. Dine races,	1" a pote diani	0.00
	TUNABLE PKG	יועטיי חי	
	MAGNETR	ONS	
OK61 9	975-3200 Mes Q		nner Men
Olegn 2	800-3025 Mes Q	12 En	MODE MES
More No.	2001-2029 21G8 Q	N. 507	2900 Mes
Mew	• • • • • • • • • • • • • • • • • • • •		en
	VARISTORS-	–W. F.	
D-171121	\$0.95 D-		80.05
D-171631		100349	30.95
	95 D-	162482	
D-167176		99136	1.65

0-16/1/h 95 0-99136 1.65 0-170225 95 0-166221 2.50 0-168887 95 0-162355 1.50 0-171812 95 0-16187A 2.85 0-171528 95 0-99946 2.00 0-163298 95 THERMISTORS-W. E., \$.95 Ea.

D-167332 (bead D-170396 (bead) D-167613 (button)

D-166228 (button) D-167018 (tube)

DYNAMOTORS



	The same		30,000	AT-SE	DILLY.	
	lng		Ou	pir,	Kadio	
Type	Volts	Amps	Voits	Amps	Set	Price
PE 73	28	19	1000	.350	BC 375	\$24.50N
BD 77KM	14	40	1000	.351)	BC 191	20,00N
						14.00LN
DM 21	14	3.3	235	.090	BC 312	3.45LN
DM 2ICX	28	1.6	235	.090	BC 312	3.45 N
DM 25	12	2.3	250	.050	BC 367	2.49LN
DM 28R	28	1.25	275	.070	BC 348	8.75N
DM 33	28	7.20	540	.250	BC 456	5.50 N
DM 42	14	46	515		SCR 506	
DW 42	14	40	1030	.110	St It 900	0.001\
				.050		
05.55	1.0	43.00	2/8	4		E OF LAT
PE 55	12	25	500	.400	SCR 245	
PE 86	28	1.25	250	.060	RC 36	3.95N
PE 101 C	13/26	12.6/	4(0)	.135	SCR 515	5.25N
		6.3	800	.020		
		9	AC	1.12		
BD AR 93	28	3,25	37.5	.150		4.95N
23350	27	1.75	285	.075	APN-1	$3.50 \mathrm{N}$
35X045B	28	1.2	250	.060		3.50 N
ZA .0515	12/24	4/2	500	.050		3.95N
B-19 pack	12	9.4	275	.110	Mark II	9.95N
,			500	.050		
	*N-Ne	W.		-Like	New.	
SELSYNS-		60 cy.	Size 5	i		.\$7.75 pr.

INSTRUCTION MANUALS

SCR 281\$1.25	Mark II 1.00									
ZA Eqpt 1,00										
BC 642 1.00	8X 32 1.00									
VIBRATORS										
TR 1210, 12 vdc, 5 pin	\$1.20									
OAK V-6675, 24-32 vde, 7										
Mal. Type G534C, 12 vdc,	5 pin									
Mal, Type G629-C, 12 vdc,	4 pin									
Radiaart VR2, 6 v, DC, 6	-pin special 1.40									
Mfrs. quantities in	all types available.									

131-N. Liberty St. New York 7, N. Y. All merchandise guaranteed. Mail orders promptly filled. All prices, F.O.B. New York City. Send Money Order or Check. Shipping charges sent C.O.D. Rated Concerns Send P. O.

COMMUNICATIONS EQUIPMENT CO.

PHONE DIGBY 9-4124



JAMES PUSH-PULL VIBRATORS ARE MANDATORY

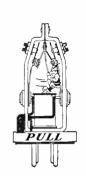
Over the years the performance of the James Vibrator has justly earned its outstanding reputation for maintained frequency and output. It is for this reason that so many police cars, and taxicabs require James Push-Pull construction.

Note these additional features:

- (1) Uniform accuracy of contact adjustment.
- (2) Angular positioned reed arms (patented)
- (3) Larger magnetic coil—more driving force.

New vibrator replacement guide will bring you up-to-date on vibrator inter-changeability.


Ask your Radio Parts Jobber or write




JAMES VIBRAPOWR CO.

3224 W. Armitage Ave.

Chicago 47, Illinois





The NEW Brook

10 WATT

All-Triode
Amplifier

Model 12A3—Two-unit remote-control amplifier. Decorator-styled control cabinet for living-room use. Also available as Model 12A2 for table or rack operation.

Here it is at last—an amplifier of incomparable performance—built up to the highest standards of Brook engineering—in the moderate price field.

Within the range of its power rating the new Model 12A3 is equal in all respects to the world-renowned Brook 30-watt amplifiers.

The use of low-mu triodes in all stages, together with Brook-designed transformers available in no other amplification ever achieved . . . with

intermodulation and harmonic distortion reduced to the vanishing point at any power up to maximum. Frequency response is flat within 0.2 DB from 20 to 20,000 cycles.

Now for the first time, the distortion-free all-triode performance which the Brook Amplifier alone provides is available at a new low cost. Orders will be filled as rapidly as production permits.

Write TODAY for copy of detailed Distortion Analysis and Technical Bulletin RL-8!

Dealer Inquiries Invited — Standard Discounts Apply

The BROOK High Quality Amplifier

- Designed by LINCOLN WALSH


BROOK ELECTRONICS, Inc., 34 DeHart Place, Elizabeth 2, N. J.

Compact Superhet

(Continued from page 53)

together or spread apart on the form until the proper frequency range is covered and then a heavy coat of coil dope applied to the coil.

On the rear apron of the chassis an insulated jack is mounted for the headphones and a grommeted hole is provided for the power supply cable. The receiver is Scotch on power con-



Under chassis view of compact receiver. The b.f.o. pitch control condenser is mounted on a small bakelite terminal strip. The brace under chassis is length of brass tubing tapped at each end to carry machine screw.

sumption; a one amp. filament transformer will supply the heaters with power to spare and any plate voltage from 22½ to 150 volts may be used. At 22½ volts the receiver draws but 3 ma. and at 150 volts the current is 14 ma. At this drain a "B" battery will give almost shelf life. There is not a great deal of increase in headphone volume with the higher plate voltages and the use of voltages over 67½ or 90 volts is hardly justified.

-30-



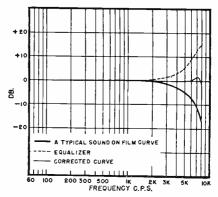
Recording of Sound

(Continued from page 50)

can normally be taken from the power supply of the original equipment.

Figs. 2 thru 13 illustrate the various typical curves obtained with this equalizer with the setting at maximum value.

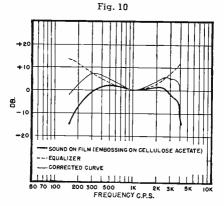
To permit equalization for a wide variety of applications, the high frequency and low frequency boost sections are arranged for two frequencies each. In most applications the frequency desired is predetermined, and when the unit is wired into the equipment, the appropriate connections are employed. If a wide range of use is anticipated, the 50 cycle and 100 cycle




terminals can be brought out to a single-pole, double-throw switch, and in like maner, the 5 kc. terminals to a similar switch, thus permitting instantaneous changeover to the desired resonant frequency.

The following considerations should be observed in order to take full advantage of the possibilities of the equalizer:

- 1. The unit is designed to work between two impedances of 10,000 ohms, and this value of termination must be used to maintain accuracy of calibra-
- 2. No distortion is introduced if the maximum level at the equalizer input is held below 2 volts, with negligible distortion at several times this value. The unit should not be used at signal levels above 10 volts.
 - 3. When adding this type of reso-



Only WARD LEONARD gives you




Vitrohm **Plaque** Resistors For High

Frequency Circuits

FOR RHOMBIC ANTENAS

For use as a terminating resistor, the 125 watt size is available in 800 ohm, 1600 ohm, and 2400 ohm, for individual use on low power rigs, and parallel or series-parallel networks. works on high power transmitters.



GANG MOUNTING

Two or more Vitrohm Plaque Resistors may easily be ganged to obtain other desired wattages and resistances. Illustration above shows method of mounting two units to-gether.



SEND FOR HELPFUL

CATALOG

Catalog D-130 gives complete data and listings on stock units available in Resistors, Rheostats, and Radio Amateur Relays.

Send for your copy today!

These non-inductive Plaque resistors are especially suitable where a combination of power and high frequencies exist. Deep insulating barriers separate noninductive winding. Special Ward Leonard vitreous enamel—tough, crazeless, acid and moisture resisting-is fused over the base, wire and terminals. Available from stock in 20, 40 and 125 watt sizes, in a wide range of resistance values.

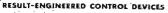
AUTHORIZED DISTRIBUTORS EVERYWHERE

WARD LEONARD ELECTRIC COMPANY

Radio & Electronic Distributor Division 53-N West Jackson Blvd., Chicago 4, U.S.A.

Basic 3R's in Current Control

RELAYS . RESISTORS RHEOSTATS





The Bottom of the Surplus Barrel! FROM ALASKA AND HAWAII

DYNAMOTORS (New)

LP21A RADIO

Compass Loop (for 433 G, or ARN/7).

New. Good. Not kept in dry storage.

84.50 EA.

TU5B (new) TU26B (new). Tuning Unit (375E).

82.50 EA.

R.F. Section (191) for BC 348Q.

R.F. Section (MN26) Radio Compass.

\$3.00 EA.

FARWEST TRADING COMPANY, Inc. 209 FIRST AVE. SOUTH SEATTLE 4, WASH.


Radiomen, Dealers, and Distributors: PROMOTE YOUR **TELEVISION BUSINESS**

with the

GREAT SALES FEATURES OF

TELEVISION with the unique

"SightMIRROR"* and REMOTE CONTROL UNIT



The OUTSTANDING DEVELOP-MENT in TELEVISION for 1949!

Once again, Sightmaster leads the field with exciting new ideas in Television Set Design. Only Sightmaster embodies the sensational "SightMIRROR" principle with Remote Control. The first new look in television, it offers:

- A beautiful mirror when the set is not in operation.
- A distinctive television screen when the set is on, giving a clear eye-pleasing picture.
- Has unlimited decorative applications in cabinets, on walls, etc.

A COMPLETE LINE of TV-with-FM RECEIVERS in All Price Ranges

The Sightmaster line includes 14 distinctive models:

- Each designed for a particular price class
- Each embodies the most recent engineering improvements in performance.
- Each built in our new enlarged plant built for service and backed by a
- Each priced for rapid turnover and substantial profits to dealers.

Some EXCLUSIVE FRANCHISES in several television areas are still available.

RADIOMEN, DEALERS, and DISTRIB-UTORS are invited to contact us NOW for price and discount schedules, and franchise arrangements.

THE SIGHTMASTER CORP.

Mfrs. of Television Receivers Exclusively 385 NORTH AVE., NEW ROCHELLE, N.Y. N. Y. Sales Office: 220 Fifth Ave.

ë CURVE OF TYPICAL MICROPHONE (SIMPLIFIED **EQUALIZER** EQUALIZED MICH FREQUENCY C.P.S.

Fig 11.

nant equalizer to an amplifier with very little reserve voltage gain, a preamplifier such as cascaded triodes will result in an output voltage essentially equal to the input voltage when both maximum bass and treble boost are used.

4. When an amplifier incorporating the CGE-1 is run with no boost, the mid-frequency gain is 30 decibels over that with full boost. For best signalto-noise ratio under these conditions,

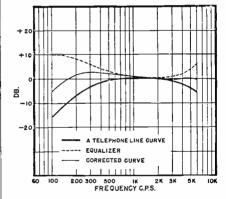


Fig. 12.

a master gain control should be used in the circuit after the equalizer itself.

Another popular commercial tone control system developed by Thordarson engineers is employed in the record-reproduce amplifier (Part 11, of

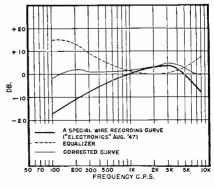


Fig. 13.

this series). It is based on the degeneration in the cathode circuit of a suitable triode amplifier.

REFERENCE:

United Transformer Corp., Bulletin CGE. (To be continued)





:::

4,1

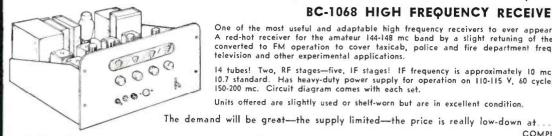
dii y

RADIO CHASSIS PUNCH

• Make smooth, true holes quickly this easy way. Just turn Greenlee punch with an ordinary wrench and have an accurately-sized opening for plugs, sockets, and other receptacles. No reaming or filing. A GREENLEE Punch for each of these sizes: 1/2"; 5/8"; 3/4"; 7/8"; 1"; 11/6"; 11/8"; 15/2"; 13/6"; 11/4"; 13/8"; 11/2"; 21/4". Also Greenlee Knockout Punches and Cutters for conduit and meter holes up to 31/2". Get facts now. Write Greenlee Tool Co., 1891 Columbia Avenue, Rockford, Illinois.



Offering Surplus Material of the Highest Utility at the Lowest Competitive Prices.



BC-1068 HIGH FREQUENCY RECEIVER

One of the most useful and adaptable high frequency receivers to ever appear on the surplus market! A red-hot receiver for the amateur 144-148 mc band by a slight retuning of the input circuits. Readily converted to FM operation to cover taxicab, police and fire department frequencies. Also ideal for television and other experimental applications.

14 tubes! Two, RF stages—five, IF stages! IF frequency is approximately 10 mc and can be peaked to 10.7 standard. Has heavy-duty power supply for operation on 110-115 V, 60 cycle, AC. Frequency range, 150-200 mc. Circuit diagram comes with each set.

Units offered are slightly used or shelf-worn but are in excellent condition.

COMPLETE WITH 14 TUBES

GF-11 TRANSMITTER



Here's a lovely little transmitter that will deliver a real punch! Rated at 40 watts on CW, can also operate on suppressor-modulated phone at reduced input. Frequency range is 2 to 9 mc with plug-in coils but no trick to convert to 10 or 20 meters. The small physical size, II''s6''' is6' makes this unit ideal for that mobile rig where space is limited. The circuit is MO-PA and the precision dial and tuning capacitor are being used by many as the basis for a VFO to drive their transmitters. Contains four tubes—two. 89's two mitters. Contains four tubes-two, 89's, two

Good, used condition. Complete with four tubes and one plug-in

Additional coils \$1.00 each. (Coil ranges: 2 to 2.5, 3 to 3.67, 3.67 to 4.52, 6 to 7.35, 7.35 to 9.)

BC-1023. 75 MC RECEIVER



Originally designed for marker-beacon work, this super-regen unit is being widely used in audio control work for model boats and planes. Has a highly sensitive 13,000 ohm relay in conjunction with audio control circuits. Many are convertion these units.

audio control circuits. Many are converting these units to tone keyers for transmitter monitors. Brand new-with tubes-a hot bargain at.

BC-603 RECEIVER



A complete receiver covering 20 to 27.9 mc with continuous manual tuning or with ten-channel push-buttons. Beautiful mechanical and electrical construction. 10 tubes. Many amateurs are using these receivers as converters with military receivers having no 10 meter band. A cinch for this job no wiring changes required — merely change trimmer settings. The unit has limiter, discriminator and squelch circuits and makes an excellent FM receiver without modifications.

With tubes but less dynamotor power unit. Good, used con-

DM-34 for BC-603, 12 volt.....\$2.45



1 MFD. 15 KV. DC.

General Electric Pyranol. New, in original wood boxes. Two insulators-floating ground

\$1500

COMPLETE TWO-STATION **TELEPHONE SETS**



A complete answer to the demand for a telephone system between the house and garage or radio room. Ideal also for farm telephone sets. Incorporates magneto ringing system and self-contained batteries.

Two-way system—includes two handsets and hang-

ers, magneto ringers and one 125' roll of outdoor telephone

Outdoor telephone wire.....\$1.49 per 100 feet.

RESIN-CORE SOLDER
60-40 made to Govt. Specs. New material-reclaimed. 5 pound roll on spool.........

BEACHMASTER PORTABLE 250 WATT SOUND SYSTEM

Manufactured by Western Electric and originally designed for use by a Beachmaster to direct activities during landing operations. Ideally suited to applications as "Voice of the Air," etc. Comes in carrying case.

250 WATT AMPLIFIER Complete with tubes and cables\$195.00
SPEAKER CLUSTER Consists of nine, 35 watt units and horns 89.50
GAS ENGINE POWER SUPPLY Lightweight (approx. 135 lbs.), 110 V., AC at 1500 watts\$249.50

5BP4						,			4	.95	725A							5	24.95	
5CPI			×						3	.95	721 A								4.35	,
5FP7									3	.95	IB24		 						4.95	
807			,						1.	.25	2J32		 						24.95	,
811								 i	2	.25	2J34								24.95	
814									4	.95	3B26		 				 		5.95	,
723A	В								5	.95	310A								4.95	,
715A									17	.95	3C23	3							4.95	,
715B									17	.95	905								11.95	,
715C										.95										
141.																				

THRES

We have one of the largest tube stocks on the Pacific Coast—over 400 types!

VIBRATOR TRANSFORMER
6 V. pri. Sec. 345-0-345, 135 ma
JK26
PL54\$4.95
Push-button variable for supers. 4 section, cut
osc. plate (less bakelite buttons), new89c
2 GANG—cut plate for supers, new
FL8A Filters\$2.95

CONDITIONS OF SALE

All prices F.O.B. San Francisco, Calif. (Calif. purchasers add $2^{1/2}$ % sales tax). All items subject to prior sale. All subject to change without notice. imum order, \$2.50. All prices

Terms: Cash or 25% with order, balance on delivery. Foreign orders cash.

APN-1 ALTIMETER

Don't sell this one short! The range of 420 to 460 mc provides all the makings for an experimental unit for use on the Citizens and Amateur bands near these frequencies. Fourteen tubes—and a 27 volt dynamotor! A hot experimental item.

New-complete with tubes and dy-\$095 Without tubes\$4.95

NON-INDUCTIVE CARBON RESISTORS 50 ohm, 4 watt, carbon. Calm down those

THROUGH-INSULATORS
Ceramic cones—13/4" base—threaded brass rod 5" long .

RESISTOR KITS 100 assorted 1/4, 1/2, I watt.....bargain at \$1.95

SHAKEPROOF SOLDER LUGS Cad. pl. steel. No. 6, No. 8 screw ... 100 for 24c

HEADSETS HS-16—new, boxed HS-30—new HS-33—like new HS-33—good, used



BC-659 TRANSMITTER-RECEIVER UNIT

A beautiful little piece of gear covering from 27 to 38 mc. Transmitter is FM, two-channel, crystal controlled. Receiver is crystal controlled, two-channel, two RF stages, two IF stages with limiter and discriminator. Particularly well suited for amateur, police, forestry or marine applications.

NOTE! Models offered are the highly desirable and "K"!

Used but in excellent condition with tubes but less power supply and crystals

\$**Q**95

BC-620 TRANSMITTER-RECEIVER UNIT

Similar to the BC-659 except one RF stage and no panel speaker. Frequency range is 20 to 27.5 mc. A natural for 11 meters and a simple job to convert to 10. Components alone in these units are worth many times the asking price.

Used but in excellent condition

POWER SUPPLIES for BC-659 and BC-620

PE-97 to operate BC-620 from 6V battery-

In addition to a wide variety of desirable surplus material, San Francisco Radio & Supply Co. carries extensive stocks of all nationally advertised merchandise. It is, in fact, one of San Francisco's oldest and best known amateur supply houses.

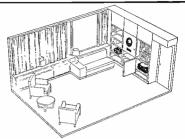
Export orders are solicited and will be given prompt and careful attention.

Dept. RII

1284 MARKET STREET, SAN FRANCISCO, CALIF. Phone: MArket 1-4568

GIVE YOUR FAMILY THIS GIFT OF A LIFETIME AN ALTEC LANSING

home music system



One of many alternative placements of elements, in actual installation, speaker will be concealed by decorative fabric.

As an engineer with professional knowledge of the science of audio reproduction, you can appreciate more thoroughly than any layman the incredible life-like reproduction of voice and music of which this magnificent Altec Lansing Home Music System is capable. Added to the lifetime enjoyment which this system will provide is the pleasure of installing it yourself. Full instructions are included. This system transcends the inherent limitations of commercial radio-

161 Sixth Avenue, New York 13, N. Y. 1161 N. Vine Street Hollywood 38, Calif.





phonographs, yet costs are favorable to this system. The system includes the famous Altec Lansing Duplex speaker, a special Altec Lansing amplifier, a newly designed TRF Altec Lansing tuner, and the Webster 70 changer. Built-in Altec Lansing Daylight Television can also be included.

A brochure will be sent on request.

LANSING custom-in-built home music system



THE RECORDING-PLAYBACK MECHANISM

(Illustrated above) comprises heavy duty General Industries motor mounted on rubber, and 10" 3 lb. turntable. Complete tape drive mechanism of exclusive TAPETONE design. Precision tooled with bronze bearings throughout for marvelously smooth quiet operation. Lever has Record-Play, Neutral, and rewind positions. has Record-Play, Neutral, and rewind positions. Crystal pickup with permanent stylus. Separate Record-Play and Erase Heads, plug-in type TAPETONE exclusive design. Recording magnetic paper tape is simple to thread and can be edited more easily than home movie film. TAPETONE MAGNETIC TAPE RECORDING MECHANISM, NOW AVAILABLE SEPARATELY, includes; Recording-Playback mechanism illustrated and described above, for 115 Volt 60 cycle AC only; completely assembled plus mounting board; Amplifier wiring diagram: one ½, hour roll (1225 ft.) of new SCOTCH HIGH FIDELITY MAGNETIC RECORDING TAPE. Shpg. Wr. 22 lbs.

\$62.50

TAPETONE MIG. CORP. 17-06 36th St. Long Island City 1, N.Y. Phone: STillwell 4-8180

THE EQUALIZED AMPLIFER

THE EQUALIZED AMPLIFER

This specially-designed 6-rube recording and playback amplifier is equipped with exciter circuit for operation with mechanism above. Has high impedance microphone and phono-radio inputs with separate gain controls, permits mixing. Output connects to 4 or 8 ohm speaker voice coil. Supplied in kit form, with all components, tubes, wire diffled chassis, wire connectors, plugs.

drilled chassis wire connectors, plugs, cables, nothing else needed — no special knowledge required to construct it. For 115 Volt 60 cycle AC only.

COMPLETE TAPETONE MAGNETIC TAPE RECORDING KIT

COMPLETE TAPETONE MAGNETIC TAPE RECORDING KIT Includes Recording-Playback Mechanism and Amplifier Kit described above, plus one 1/2 hour roll (1225 ft.) of new SCOTCH HIGH FIDELITY MAGNETIC RECORDING TAPE. Shpg. wt. 30 lbs. Express collect. Your net cost, Complete Please include 20% deposit with C.O.D. Orders

Optional Accessories: Crystal Desk Mike with removable base and 7-ft. table List 316.00. 8-inch Heavy Duty PM Speaker List 38.85. Additional 1/2 hour rolls Sootch Recording Tape, per roll. (Plus 15¢ postage when ordered separately)

PORTABLE CABINET FOR COMPLETE ASSEMBLY AVAILABLE

Ladder-Type Mast

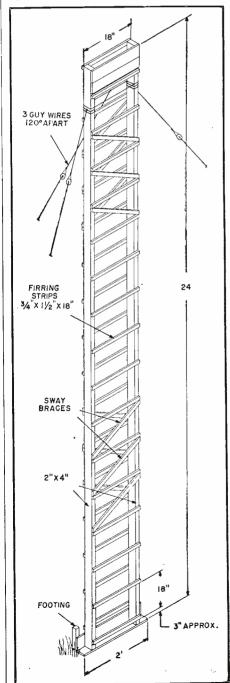
(Continued from page 57)

and securely, at which point the ladder mast now became entirely self-supporting.

However, to further secure the base, additional 2½ foot stakes of firring strip were driven at the base of the mast and several turns of guy wire fastened at this point to bind the footing and prevent the ladder mast from walking.

With the mast in position, the next problem was one of getting the two element 20 meter beam in place. This was accomplished by the use of an

Construction details for building mast. The entire unit was built in a few hours using just standard household hammer and saw.



RADIO & TELEVISION NEWS

extension ladder since the length of a twenty meter beam presented an awkward problem.

It is not intended to describe the beam in use here inasmuch as there is a quantity of information available on this subject

However, it has been demonstrated that this mast can carry the weight of three men at one time, since at one point in the beam raising, an element snagged a guy wire and required the assistance of the two neighbors to climb the mast on either side and free the element; this, with the author at the top of the mast.

We are looking forward with no hesitancy to placing an electrically driven rotator and 3 element 20 meter beam at the top of this structure.

The height of this ladder mast has proven entirely satisfactory for twenty meter operation and should prove an excellent height for ten meter operation.

It was also our intention to describe this ladder mast so it may take a place in the thought of amateurs, along with the other types when considering the construction of a mast or tower for a beam or plain skywire.

Mac's Service Shop

-30-

(Continued from page 58)

appear between this point and A and this point and C. By sliding the little clip of our one-string fiddle up and down the resistance wire, I can reach a point where the meter will show exactly equal voltages across the resistor and across the voice-coil."

"That means that the impedance of the resistor is the same as that of the voice-coil, huh?"

"Right; and while the impedance of the voice-coil is made up of its d.c. resistance and its a.c. inductance, the impedance of our resistor is practically that of its d.c. resistance alone, for a straight wire like this has negligible inductance at 400 cycles."

"So all we have to do is to measure the resistance with an ohmmeter, and we know the impedance of our voicecoil," Barney said; "but why did you use the vacuum-tube voltmeter? Wouldn't the multimeter have worked just as well?"

"Yes, for we are not interested in absolute values. All we need to know is that the two voltages are equal. I use the vacuum-tube voltmeter through force of habit when measuring an a.c. voltage other than 60 cycles. Copper oxide rectifier meters are quite frequency-conscious, and they are calibrated at 60 cycles; so they are not too reliable at other frequencies."

"You use this special kind of rheostat in order to get away from the inductance you would find in an ordinary spiral-wound job. That I get; but wouldn't the impedance of the voice-coil change if you used some frequency other than 400 cycles?"



It's TERRIFIC!


TEMPLE TELEVISION

with BIG 10" SCREEN 17 TUBES: STRAIGHT AC CHASSIS Exceptional performance in fringe areas

Inlu

Regular Dealer Discounts Apply

DeWALD BT-100 TELEVISION



The Standard of the Industry 10" Screen—30 tubes. Walnut or Mahogany Cabinet. Safety High Voltage Supply. Horizontal Lock-in Circuit. Automatic Picture Stabilizer.

TEMPLE H-623 CONSOLE



Radio-phono combination. Standard Broadcast and S.W. Six tubes. Automatic Changer. New tilt front. Twin Speakers. Exceptional

DEALERS: Write on business letterhead for discounts and complete catalog of F.M. and Television Accessories.

WARREN DISTRIBUTORS

3089 WASHINGTON ST. BOSTON

MASS.

"It would, but unless stated otherwise, all audio equipment impedances are given for 400 cycles. Your matching chart for the output transformer is worked out for 400 cycles."

While Mac watched, Barney turned on the receiver and carried out the procedure outlined. It was found that the voice-coil impedance was very near six ohms; so the proper taps were connected.

"Say, Mac," Barney suddenly said, "I have to give a little talk tonight at the Y. Each of us is supposed to talk on 'What Makes a Good and we fill in the blank with what we want to be. I want to be a serviceman; so how's about giving me some pointers?"

Mac rubbed his chin for a few seconds, and then he said slowly, "I think that the ability to play the game of 'Twenty Questions' is what it takes to make a good serviceman."
"Come again," Barney said in be-

wilderment.

You know the game. One person thinks of an object, and the idea is to identify it by asking not more than twenty questions. The cleverest person is the one who can name the object with the fewest questions.

"Radio servicing is like that. Instead of an unknown object, you have an unknown trouble to find. You ask yourself the questions, and you make tests to find the answers. The good serviceman is the one who can spot the difficulty with the fewest number

"You will remember that the classical first question in the game of 'Twenty Questions' is: 'Is it animal, vegetable, or mineral?' That is a fine question, for it immediately cuts down the field to be investigated by twothirds. The serviceman who puts an

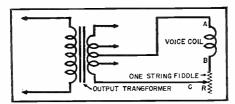


Fig. 2

audio signal into the first audio stage of a 'dead' receiver and hears it coming out of the speaker has done about the same thing, for he knows that the trouble is ahead of this point.

"The main idea is not to ask unimportant questions that waste time. For example, instead of finding out what kingdom the object was in, a foolish person might ask, 'Does it wear a hat?' The answer would be 'no' whether the object was a turnip, a lump of coal, or a red-headed radio apprentice, and that question would be wasted. The fellow who simply prods around in a set checking condensers, resistors, voltages, etc., without any plan or purpose is playing the game in the same stupid manner. I am more impressed by the head-scratching, diagram - studying serviceman than I am by the fellow who thinks he is not working unless he has a pair of test-prods in hands."

Barney, who had been scratching down notes on a torn-open volume control box, looked up with a grin. "Thanks a lot, and I'm after thinking 'tis a fine speech you are going to be making with my mouth this evening, Mr. McGregor," he said; "and I hope you'll be remembering after this that when you catch me staring off into space, I am not thinking about Margie; I am simply playing 'Twenty Questions'!"

LOCATING METER SCALE DIVISIONS

BY GEORGE A. BURNS

WHILE experimenting with several different meters and values of center scale resistance in a scries ohmmeter circuit I had occasion to draw several accurate scales to expedite checking the complete meter.

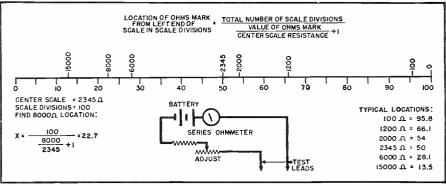
I soon discovered that I was spending more time calculating values for the scale than I had spent on the design of the electrical circuit. After wading through several formulas, all of which seemed to be rather complicated, I de-

termined to find a simple method for locating the "ohms marks," using the most basic information possible.

For example: Given a series ohmmeter with a total internal resistance of 2345 ohms and a linear scale of fifty divisions. The problem is to find the location of 100, 2000, 2500, and 15,000 ohm divisions on the ohmmeter scale.

To solve this problem use the formula given in Fig. 1 worked out for 100 scale divisions. **-30**-

Fig. 1



MICROWAVE TS-12AP TEST SETS

UNIT

2

MICROWAVE TS-12AP TEST SETS

Brand New!

U.S. NAVY 2-IIIII MICROWAVE Test Set. Unit I—Hi-Gain STANDING WAVE Indicator-Amplifier Wilinear STANDING WAVE ATIO METER. Precision measurements of standing waves in plumbing or coax lines, TR & RT hoxes, Xtal mixers, antennae. Used & supplied W/UNIT 2—SLOTTED SECTION (½ mm calib) & gear driven movable probe & Xtal assy & BOLOMETER or Xtal det, 3 Wave guide Coax adapters. 7-IN series Xtals. I-Choke & Flange coupled large-to-small wavegd adapter terminating sect w/4" Res strip. RF & Sync Cabling, adaptors, supports, UHF plugs. Write for SPECS. Ea. unit sep cased. Units 1 & 2 COMPLETE \$298.50

RECTIFIERS BRIDGE

In	Out	Amps	Price	l n	Out	Amps	Price
18V	14V	1.35	\$2.49	36V	28 V	1.5	\$3.90
18	14	3.5	3.49	36	28	3.5	6.75
18	14	5	4.85	36	28	5	7.50
36	28	.32	1.49	90	75	150	1.49
210	190	.04	.79				



GIBSON GIRL XMTRT74/CRT3
p/o SCR578. Like new SOS
xmtr & Crank Dyn 28V &
300V; also Tubes. Parts &
Xtal 8280KC. SPECIAL S
GIBSON GAL Signal Lamp
& Antenna
GIBSON GAL HAVERSACK
EAG waterprof,
GIBSON GAL BÓX KITE \$5.95

.89 .98 2.98

gas gen GIBSON GAL PARACHUTE 12 foot

HIPOWER VARIABLE
ANTENNA MATCHING
NETWORK 1001A/1KW
F NEW 1.5 to 7 mc's
convertible to Hifrets. PiNetwork adjustable 1N &
Output CASED JSx15x23"
RACK MTG Ribboncoil &
250mm/7000V Vcondsr RF
mtr, Insitrs Techmanual
will match most ANTS.
NEW Fequires recomentimtr, Institution will match



atch most ANTS.
requires recementing coil CIAL \$9.95 Brand New, Ready to Operate 12.95



RCA AUDIO AMPLIFIER Hvy duty CHASSIS Hi Porcelainized Gray rust-prof 7½x12½x2½" 9 amphenol sockets including 6 octal 3 inputs cutout for pwr transf & choke. Chassis marked 6SN7GT, 615 & 617. Spkr. Complete with 3FP triple section Electrolytics (1–30mf/450WV & 2x20mf/25WV). 2–10mf/450WV & 2x20mf/25WV) "TAB" SPECIAL \$2.49 ea.—5 for \$10.98.



CONSTANT V'REGULATOR NEW RAYTHEON in 95-130V/60 cy: Out 115V/60W csd........\$10.95 RAYTHEON in 198 to 242V Inpt/50-60 cys: Outbut 220V/500Watts/0.5% Rgth Rack mtp.



-STORAGE & DRY BATTERIES-

BRI8 BBS2/36V SBaty SI.49 @ 8 ... SIO.00
BURGESS 3V/F2BP/dated 6/47, 5 for
GOULD 6V/15AH SBaty USN NEW
BB54/2V/27 amp WILLARD S'Baty
WILLARD 4V/40AH/TBY S'Baty... 5.95
BB206U/2V/IIAH WILLARD S'Baty... 1.89



COLLINS ART-13 SPEECH AMPLIFIER

Dynamic or Carbon Mike or

line inpt, Audio Driver to

PPG & Monitoring tube

Less Tubes

SAME & CLIPPER KIT &

TUBES & Data. NEW... 8.25

NAVY LINE FILTERS



Cased Filters 0.1 to 1000 mc's/USN \$1.29 TOBE 30 amp 250 VACDC filters 0.15 to 1000 mc's USN csd Cont duty \$4.50 @ 2 for.

8.00 GE 100 amp filters & 2x5 mf/50V pyranol Cndsrs 110VACDC SPECIAL. 1.98



PRECISION RESISTORS



MEGRS	S CHOICE.	' We ship	types in	stock.
116	179 182 199	680 684 689	2600 2635 2700 2850 2860	13500
.42 .425 .607	182	684	2635	14000
. 425	199	689	2700	14400
.607	200	697	2850	14440
1701	209.4	700	2860	14460
1.01	216 220	733	2900	14500
$1.01 \\ 1.3 \\ 1.75$	220.4	750	3000	15000
3.10	225	800	3100	15500 16500
3 3.83	230	$806 \\ 854$	3100 3290 3384	16500 17000 17500 18000 18380 18500 19000 19500 20000
4	235	900	2500	17500
4.35	240	910	3500 3509	17000
5	245.4	910 917	3700	18380
5 5.025	250	946	3700 3730 3760	18500
6	960	978	3760	19000
6.25	271 275 280	978 1000		19500
7	275	1030 1056	4200	20000
7.5 7.8	280	1056	4280	20520
7.8	286	1060	4300	21000
6.25 7.5 7.8 7.9	289	1100 1110 1150	4200 4280 4300 4314 4440	21500
8	299	1110	4440	22000
10	300	1150		22500
10.38 10.48 11.25	310 311.5 320 325	1150 1155 1162 1175 1200 1225 1250	4500 4720 4750 4850 4885	22990
$\frac{10.48}{11.25}$	311.5	1162	4720	23000
$\frac{11.25}{12}$	320	11/0	4/50	23150
$\frac{12}{13.52}$	340	1200	4000	23323
13.52 14.2 14.5	340 350	1950	4000	23400
14.5	366.6	1260	4900 5000	24600
15	370	1322	5100	25000
14.5 15 16	370 375 380 390	1260 1322 1350 1355	5200	21500 22000 22500 22990 23000 23150 23325 23400 24600 25000 25200 25400
16.37	380	1355	5210	25400
17	390		5235	26600
	400	1495	5100 5200 5210 5235 5500 5600	27500
21 25 26	410	1500	5600	29000
25	414 3	1510	5730	29500
26	418.8 425	1495 1500 1510 1518	5730 5910	25400 26600 27500 29000 29500 29900
30	425	. 1600		30000
37	426 9	1640 1646	6140 6200 6300	31000
48	427 440	1646	6200	33000
$\frac{50}{51.78}$	440	1650 1670	6300	2990 30000 31000 33000 35000 37000 38140 38500 49000
$\frac{51.78}{55}$	450 452 470 475 478	1670	6495	37000
	432	1680 1710	6500 6840 6990	38140
60 63	470	1710	6840	38500
68 71.4 74	479	1740 1770 1800	6990	40000
71.4	480	1860	7000 7500 7700	40000 43000 47000 48000 48660
74	487	1818	7700	47000
75 80	500	1818 1830		48000
80	520	1865	8000	48660
81.4	525	1900	8250	
89.8	500 520 525 540	1910 1960	8000 8250 8500 8700	50000 52000 54000 56000
90	23231.1	1960	8700	52000
95	575	20(8)		54000
100	580	2045 2080	9000 9445	56000
101 105 105.7	600	2080	9445	60000 61430
105	607	2095	9500 9710 10000 10430 10500	61430
105.7 107	012	2145	9710	62000
	612 625 633	2160	10000	64000 65000 68000
113.1	640	2190	10430	65000
121.2	641	2250	10600	70000
125	649	2300	10600 11000	70000 72000
120 121.2 125 147.5 150 160	650	2145 2160 2195 2200 2250 2300 2400 2450 2463	11400	75000
150	650 657	2450	11500	80000
160	665	2463	11690	80000 84000
165	669	2485	12000	90000
165 170 175	670	9.100	11000 11400 11500 11690 12000 12600 13220 TEN 353500 40000	91000 95000 FOR \$2.50
175	675	2500 CH, 30c	13220	95000
ABOVE	SIZES EA	CH, 30c	TEN	FOR \$2.50
100000	155000		353500	575000
110000	166750	245000	380000	600000
120000	675 SIZES EA 155000 166750 169360 180600 185000 201000	240000 245000 250000 265000 268000 275000	400000	620000
125000	190000	200000	402000	621000
130000	201000	205000	422000	750000
130000 135000	201000	273000	455000	7,00000
140000	225000	307500	50000	95000 FOR \$2.50 575000 0 60000 0 620000 0 621000 0 654000 0 75000 0 761300 0 800000
145000	220000 225000 229000 235500	314000	520000	800000 900000 930000
147000	235500	330000	521000	900000
145000 147000 150000	238000	275000 294000 307500 314000 330000 333500	570000	950000
	SIZES. E.	CII TUC	380000 400000 402000 422000 478000 500000 521000 570000 TEN	FOR \$3.50
1 Meg	2 Mag	3.5 Meg	4.23 Mes	10 Meg
1.2	2.855	CH 40c 3.5 Meg 3.673 3.9	4.5 5	11.5
1 Meg 1.2 1.5 1.8	2.855 3 3.673	3.9	5	12.83
1.8	3.673	4	9.05	930000 950000 FOR \$3.50 10 Meg 11.5 12.83 20
ABOVE	SIZES EAC	H 75c	TEN	FOR \$6.50

Vacuum Precision Hivolt Resistors (C)

.12, .25, .6, .75, .83, .99megohms I, 1.5, 2, 3, 3.75megohms SPECIAL \$1.00@ TEN FOR \$ 7.50 SEALED. 10 or 12Meg/10KV/9W, \$1.35@10 for 10.00 MVZ8/20Watt/30Megohms/25 KV \$1.98 @ 6 for 10.00 MFE 105/14Meg/.5%accy/Jan. R-29 \$1.98 @ 6 for 10.00 Type 2/20megJANR29/20KV/0.5%accy \$29.95 200B/175 Watt/0-135V GR 10.95 200C.860Watt/0-135V GR 16.50 100R/0-230or270/2KW/115or220Vin 39.95

AN/APR4 RECEIVERS&COILS Write for details OIL 5MFD/600WV/220VAC&brokts 2 for98

ELECTROLYTIC SPECIAL P Type 30mfd/450V&2x20mfd/25V also one 10mfd/450V&2x20mfd/25V Both for........

TRANSMITTERS MODULATORS







\$7.95 5.95

3.49

5.95

3.49

4.98

1.69

12.95 7.95

BC457 XMTR 4-5.3 Mc LIKE NEW TUBES BC457 XMTR 4-5.3 Mc Good used BC457 XMTR 4-5.3 Mc AS IS less BC458 XMTR 5.3-7 Mc LIKE NEW & Tubes
(A) BC458 XMTR 5.3-7 Mc Good used & BC458 XMTR 5.3-7 Mc AS IS less tubes
(B) BC456 Modulator & Tubes & Dyn
Good used
(B) BC456 Modulator less tubes & Dyn
used (C) BC375 XMTR Good used w/tubes & one TU

(C) BC375 or BC191 as is, less tubes & TU




PHOTO-FLASH & 2
RRYPTON LAMPS
NEW AIRCORPS 1503
SET CONTAINS PWR.
SUPPLY LAMPS Reflectors, HV rectifier.
Condensers 50mfd. HV.
light output 12.000.000 lumens. I5to30000 flashes for
Color & BW film KIT includes INSTRUCTIONS &
PARTS to CONVERT 12 to 24 VDC unit for 15VAC
OPERATION "TAB" SPECIAL DOWER SUPPLY

PHOTOFLASHI503&RECTIFIED POWER SUPPLY for II5VAC operation READY TO WORK..\$99.50 PHOTOFLASH KRYPTON LAMPS & Reflector, 2 for

PHOTOFLASH CONDENSERS	
8mfdGE/660VAC/3000VDCintermittent4for	\$11.95
16mfd/660VAC/3000VDCintermittent	7.95
15mfd/330VAC/2000VDCintermittent	4.50
25mfd/330VAC/2000VDCintermittent	7.95
16mm/PAN/50Film GSAP Camera 54 for	
16mm/PANFilm Gun Camera GSAP 10 for	

Xtal Diodes new IN34 \$1.05. 10 for \$9.85, IN21, 21A, 22, 23A, 25 new \$1.00, 12 for \$10.00, IN21B. IN26, USN new \$2.25, 10 for \$20.00. IN35 Dual diode \$2.35.



METER GE/200MICROAMPdc/4SQUARE/VOM
5 states ACDCV&Ohms, Red & Black, K. E.
5 cottes ACDCV&Ohms, Red & Black, K. E.
5 cottes ACDCV&Ohms, Red & Black, K. E.
6 cottes ACDCV&Ohms, Red & Black, K. E.
6 cottes ACDCV&Ohms, Red & Black, K. E.
7 cottes ACDCV&Ohms & DB in
Red & Black, K. E. pointer, used in GE UniMETER DB WESTON 506 minus 10 plus 6
6 MW 600 Ohm Bakelite Cased JAN MRZSW123 spoc
METER TUNING Sma WESTON 21/2" BCSD 1.49
METER TUNING Sma WESTON 21/2" BCSD 1.49
METER TVN HIGAMPING 4/7 10 C 10 Ma/.5%
METER ACI NOWA GE2.5 & 25Ma 0 C enter .
3.95
METER TVN HIGAMPING 4/7 10 C 10 Ma/.5%
METER RF 0-9amp21/2" BCSD GE&WSTG ca.
3.49
METER AMPDCLSAMPERS ACCUPIC WESTON .
4.95
METER ACI SOV 25tol 25c0 21/2 WSTGMSE 6.
3.95
METER ACI SOV 25tol 25c0 21/2 WSTGMSE 6.
3.95
METER ACI SOV 25tol 25c0 21/2 WSTGMSE 6.
3.95
METER ACI SOV 25tol 25c0 21/2 WSTGMSE 6.
3.95
METER ACI SOV 25tol 25c0 21/2 WSTGMSE 6.
3.95
METER ACI SOV 25tol 25c0 21/2 WSTGMSE 6.
3.95
METER ACI SOV 25tol 25c0 21/2 WSTGMSE 6.
3.95
METER ACI SOV 25tol 25c0 21/2 WSTGMSE 6.
3.95
METER ACI SOV 25tol 25c0 21/2 WSTGMSE 6.
3.95
METER ACI SOV 25tol 25c0 21/2 WSTGMSE 6.
3.95
METER ACI SOV 25tol 25c0 21/2 WSTGMSE 6.
3.95
METER ACI SOV 25tol 25c0 21/2 WSTGMSE 6.
3.95
METER ACI SOV 25tol 25c0 21/2 WSTGMSE 6.
3.95
METER ACI SOV 25tol 25c0 21/2 WSTGMSE 6.
3.95
METER ACI SOV 25tol 25c0 21/2 WSTGMSE 6.
3.95
METER ACI SOV 25tol 25c0 21/2 WSTGMSE 6.
3.95
METER ACI SOV 25tol 25c0 21/2 WSTGMSE 6.
3.95
METER ACI SOV 25tol 25c0 21/2 WSTGMSE 6.
3.95
METER ACI SOV 25tol 25c0 21/2 WSTGMSE 6.
3.95
METER ACI SOV 25tol 25c0 21/2 WSTGMSE 6.
3.95
METER ACI SOV 25tol 25c0 21/2 WSTGMSE 6.
3.95
METER ACI SOV 25tol 25c0 21/2 WSTGMSE 6.

BLOWERS-COOL THAT TUBE!

40 CFM/28VACDC \$2.98 100 CFM/12VADC 5.95 100 CFM/28VACDC 4.95 XFORMER 12 or 28V to 115VAC for above 250 250 CFM/28 VACDC 8.95 250 CFM above plus 28/-115VAC XFORMER 10.95



TAB"MONEY BACK GUARANTEE
'3 MIN. ORDER F.O. B. N.Y. C.
ADD SHIPPING CHARGES AND
25% DEPOSIT. PHONE WO.2-7230

DEPT. IT RN SIX CHURCH ST. NEW YORK 6, N.Y., U.S.A.

CORNER CHURCHELIBERTY STS.

URE YOUR PROFITS

with 2% PRECISION!

Now! Vacuum Tube Voltmeter with High-Frequency Probe!


with High-Frequency Probeor Audio. FM & Television
A YTVM with ALL-ELECTRONIC rectifier and an included
probe for high-frequency FM & Television servicing! Allelectronic rectifier is vastly better than standard copperoxide type. You get all this:

high input impedance—
25 megohms
15 different ranges—ohms,
AC and DC volts
double triode balanced, stable
extra heavy duty AC
isolation transformer
ilinear—2% overall
accuracy observations.

- linear—2% overan accuracy 1000 megohm useful ohmmeter range runged huge 41/2" meter movement—AC and DC on 1 scale—easy to read

etched panel—scales cannot rub off

MODEL 221 VTVM described above, less probe.



New KIT FORM VTVM

Model 221-K—Identically the same high quality instrument as model 221 described above, except in kit form. Includes all components, NOTHING ELSE TO BUY! With complete set of 11 stage-by-stage wiring and assembly diagrams and full, simple instructions. Now at this amazingly low net price...... \$2395

VTVM MODEL 210-Flat Response to 300 Mc! A test instrument for ALL radio and electronic work— FM. Television. Precision measurement of very wide range of resistance and voltages. HUGE easy-read-ing 8½" meter. ALL ELECTRONIC...net \$69.50

MULTI-ANALYST MODEL 113-A Complete VTVM, follows signal from antenna to speaker! Wide range AUDIBLE signal tracer. 6 tubes—gain over 90 in probe alone! With probes, net price\$89.50

If Your Jobber Is Out of Stock, Order Directly from Us, Mentioning His Name

ELECTRONIC INSTRUMENT CO., Inc.

377 BLAKE AVENUE

BROOKLYN 12, N. Y.

We Welcome School Inquiries-Special Discounts To Quantity Users



Distortion Meter

(Continued from page 69)

tortion, thereby removing the need to make a special meter scale or conversion chart. This meter circuit affords a good degree of linearity. Any departure from linearity, due to individual crystal characteristics, has been found by test to affect the accuracy of the instrument only slightly. Increased accuracy may be obtained by switching in lower resistance multipliers for closer reading of the meter at null. The addition of these multipliers is discussed in detail under 'Meter Switching for Increased Accuracy." It is not possible to employ a less expensive 0-1 milliammeter, since the internal resistance of that instrument is too low for this application.

The choke coil, CH_1 , is an important part of the circuit. For satisfactory results, this component must have the proper ratio of reactance to resistance. A number of chokes were tested in the circuit during the development of the instrument, and the reader is cautioned to use the particular one specified in Fig. 4A.

The input jack, J_1 , allows easy disconnection of the input leads. The 2lead, flexible input cable, seen attached in Fig. 1, has clips on one end for connection to the loudspeaker voice coil and a plug on the other end for insertion into jack J_i .

The distortion meter is built in a $10\frac{1}{2}$ " x $7\frac{1}{4}$ " x 6" metal cabinet. This is a standard radio box. No chassis is employed, all components being fastened to the front panel. Fig. 5 shows arrangement of the components behind the panel.

The input gain control (R_1) and changeover switch (S_1) are accessible from the front of the panel. Rheostat

Table 1. Calibration data for new meter ranges. This data is only typical, having been taken with a sample crystal. Individual calibration will be necessary.

METER	SWITCH IN 10%	POSITION		
R.M.S.	Micro-	%		
Volts Input	Amperes	Dist.		
1.0	100	10		
.9	82	9		
.8	71	8		
.7	62	7		
.6	50	6		
.5	40	5		
.4	32	4		
.3	23	3		
.2	16	2		
.1	6	1		
0	0	0		
METER	SWITCH IN 5%	POSITION		
R.M.S.	Micro-	%		
Volts Input	Amperes	Dist.		
0.5	100	5		
.4	78	4		
.3	56	3		
.2	38	2		
.1	20	1		
0	0	0		

R. is mounted on a bracket behind the panel, however, and provided with a slotted shaft for screwdriver adjustment, since this component needs no readjustment after it once has been set during the initial calibration of the instrument.

The low resistance value of the input gain control, R_1 , has been chosen for minimum interaction with the crystal rectifier operation. Since most of the serviceman's distortion measurements will be made across low impedance voice coils, and at the relatively low impedance output of audio oscillators, we believe this low input resistance will not be detrimental.

Wiring is simple and straightforward. It is advisable to run all leads as straight and direct as possible. Shielding of leads is not required. In the meter circuit, the correct polarities of both meter and crystal (as shown in Fig. 4A) must be observed. Also, resistor R₃ must be placed ahead of the crystal, as shown in the schematic. If the reader accidentally wires the crystal backwards into the circuit, he must not reverse the meter connections to obtain up-scale deflection, since this arrangement will measure negative half-cycles. If this mistake is made, rewire the crystal correctly.

Initial Adjustment

- 1. Connect input jack of distortion meter to output terminals of variablefrequency audio oscillator.
- 2. Set output control of oscillator to maximum.
- 3. Throw switch S_1 to "SET."
- 4. Set oscillator frequency dial to 400 cycles
- 5. Adjust gain control R_1 for fullscale deflection of microammeter.
- 6. Throw switch S₁ to "READ," noting drop in meter deflection.
- 7. Tune oscillator dial above and below 400 cycles, noting that meter deflection passes down through very low value (null) and up again. Retune oscillator dial carefully for lowest "dip" in microammeter reading. This setting of oscillator dial should be 400 cycles. If it is not, due to inaccuracies in condensers C_1 and C_2 , mark exact point on oscillator dial for quick retuning in future to distortion meter frequency.
- 8. Adjust rheostat R_2 carefully for still lower reading of microammeter at null. The improved null point will be found very definitely in adjustment of the rheostat. Beyond the null setting of R_2 , the meter reading again will rise.
- 9. When the best null point is obtained, the meter very likely will not read exactly zero. The reading at this point is the distortion percentage of the audio oscillator. This figure must be recorded, since it should be taken into consideration whenever the oscillator is used subsequently in distortion measurements.

After these adjustments are completed, the distortion meter will be ready for use. When making distor-

S-PARTS-ACCESSORIES



POWER SUPPLY FOR ANY 274-N RECEIVER

ANY 274-N RECEIVER

Here it is—at hast! Just plug it into the rear of your 274-N RECEIVER
. any mode!! Complete kit, and black metal case, with ALL parts and diagrams. Simple and ensy to build in a jiffy. Delivers 24 volts plus B voltage. No wiring changes to be made. Designed especially for the 274-N receiver. All conversion parts included. (Resistance-filter Kit \$6.95) Standard model has choke filter . \$7.95

BC-454-3-6 MC.

VHF SURPLUS TUBES

ALL BRAND NEW!




ALL BRAND NEW!

VT127A NEW. Made by EIMAC.
Hard pumped. Rated up to 15,000v. plate! Pair will "take" 1
KW input at 6 meters and like it!
Oscillates and amplifies up to
150meg. at max. ratings! Similar
to 100TH but heavier filament.
(5v. @ 10a.) Platinum grid. Surplus price \$2.45 ea. or 4 for
\$8.40. HEAVY DUTY TRANSFORMER for fils. (up to 6VT127A's) \$5.95 ea.

RCA 8012 VHF Triode. TAN RCA 8012 VHF Triode. TANTALUM plate and Tantalum grid! 35 watts output. 40 watts Plate Dissipation. Used as osc or ampat full ratings (1000v.@ 80ma) up to 500 MEG! Double plate and grid connections allow balanced circuit design, High "Q" lines and simplines neutralization. C.T. 6.3v. Filament reduces filament lead inductance. All Brand NEW! Reg. price \$14.50. Surplus price while they last, only \$2.45 ea. or 4 for \$8.40.



WE316A VHF Triode. Brand NEW! Commonly called the "door-knob" this triode is outstanding for VHF. 30 watts plate dissipation. Used as oscillator to 1000 MEG. 450 plate @ 80 ma. $7J_2$ watts output at 500 MEG! Reg. price \$18.50. Our very low price 79c ea. or 4 for \$3.00.





829R TWIN REAM TETRODE. 829B TWIN BEAM TETRODE. This well known tube is ideal for application at VHF. Full output (87 watts) up to 200 MEGI 750v, plate @ 240ma. 6.3v. or 12.6v. filament. BRAND NEW! Your Cost \$3.95 ea. or 4 for Your Cost \$3.95 ea. or * 10. \$13.50. CERAMIC SOCKET for 829B,

832 etc. 49c ea. 832A TWIN BEAM TETRODE. (Not pictured) 26 watts output up to 200 MEG! 750v. @ 90 ma. 6.3 or 12.6v. fil. BRAND NEW! \$2.50 ea. or 4 for \$8.40.



BC221 Frequency Meter. Range 125KC to 20,000 KC. We have been fortunate to purchase another small lot of BC-221 Frequency Meters. In keeping with our policy of good merchandise, these units are all in excellent operating condition and cach unit is checked before ship misor scratches of comparts of the product of the pro

BC-221 Power Supply Kit. Includes chassis, transformer, rectifier, all parts and diagram \$5.85 ea.

BC-221 Modulation Kit. Converts any BC-221 for modulation, All parts and diagram included. ONLY \$2.50 COLLINS ART-13 TRANSMITTERS with dynamotor, plugs and remote control box. Excellent condition. Only 10 left. Air Mail or wire your orders. Price \$285.00 ea.

\$285.00 ca. What your orders. Price MAYY A-14/Y-10A TRANSMITTERS. BRAND NEW Fren. coverage 2-20 megacycles. Master VFO or 4 xta positions. 110 or 3 coverage to 10 coverage

SIGMA HERMETICALLY SEALED 7000 OHM SPDT RELAYS!



OOO OHM SPDT RELAYS!

Operates on 1 ma. current change. This relay requires no maintenance as all moving parts and contacts are in a VACUUM! Manufactured by SIGMA. this relay spells TOPS in performance. Contact ratings, 1 annp. Used in photoelectric equirment, remote control, receivers, etc. Heavy wire lead connections. Spade bolt mtg. simplifies installation. Gost, cost many times our low price of only \$1.95 ea. 10 for \$17.00.

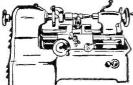
sigma PLUG-IN RELAY (not pictured) 2,000 olm coil. Contacts SPDT 1 amp. Plugs into standard 5 prong tube socket. Enclosed in aluminum can 1½"x1½"x2½". Excellent multi-purpose relay. A BUY AT \$1.50 ea. or 5 for \$6.25.



ELECTRESTEEM HEATERS.
60 % DISCOUNT! FORMER PRICE
537.35 NOW ONLY \$14.94 ea.
ONLY A FEW ON HAND! ORDER
NOW!

Portable Electric STEAM heaters made by Electresteen Radiator Steam of the November of the Nov

SMALL PRECISION LATHE-110-V. A.C. FORMERLY SOLD FOR



\$60.75 NEW LOW PRICE NOW \$41.50

A small lathe for radio shops, jewel-ers, laboratories, crafters, model makers, machine shops, schools, etc. Automatic Feed. Work capacity 3 sons, schools, etc. Swing over bed 2". Constructed of steel and cast iron, Accurately machined and finished. Fan-Cooled Motor mounted inside the base. Complete with 11½" face plate, 2 lathe centers, tool post and rocker, one lathe dog, one tool-bit and test rod.

COMPLETE ACCESSORY KIT

including 4-jaw chuck drill chuck, center countersink drill, 2 tool-bits, 2 lathe dogs, 1 face plate with 8 drilled and tapped holes, 4 collets, 1 collet chuck, 1 Allen wrench. FORMER PRICE S36.25. NEW LOW PRICE ONLY S24.50.



THE ONLY COMPLETE ELECTRIC SPRAYER ON THE MARKET



Enamel • Varnish • Lacquer Light Oils • Insecticides

Radio Chassis • Radio Cabinets Chairs • Outdoor Furniture • Shelves Basements • Screens • Trash Drums • Toys
Auto Fenders

Ready To Use! No "Extras" To Buyl Just Plug in and Spray! Outlet.

Faster To Use Than A Brush . . . Works From Any 110 Volt A. C.

4 4-HOUR MAIL-ORDER SERVICE. WE SHIP ANYWHERE. 20% DEPOSIT MUST ACCOMPANY ALL ORDERS, BALANCE C.O.D.

OFFENBACH & REIMUS CO. 372 ELLIS ST. SAN FRANCISCO, CALIF.

PHONE-ORdway 3-8551



HOLESALE RADIO PARTS CO., Inc. 311 W. Baltimore St.

BALTIMORE 1, MD.

tion measurements, the audio oscillator always must be set exactly to the null frequency of the distortion meter. This may be done either by setting the oscillator frequency dial exactly to the point marked in Step 7 or by tuning for minimum dip in meter reading with switch S_1 thrown to its "SET" position.

Using the Meter

A. Measuring Amplifier Distortion

1. Connect input terminals of distortion meter to voice coil of loud-speaker. If test must be noiseless, replace speaker voice coil temporarily with resistor having same ohmic resistance as voice coil impedance value, and rated at twice wattage of amplifier output.

- 2. Connect audio oscillator to amplifier input terminals.
 - 3. Throw switch S_1 to "SET."
- 4. Advance amplifier gain control to maximum, or to the point at which it is desired to check distortion.
- 5. Advance oscillator output control slightly.
- 6. Advance distortion meter gain control (R_1) for full-scale deflection of meter. Advance oscillator output control further, if necessary.
- 7. Throw switch S_1 to "READ," and read distortion percentage directly

from meter scale. Before recording this figure, make certain that oscillator frequency is correct—retune dial carefully for lowest null. From distortion figure obtained from meter, subtract oscillator distortion percentage previously obtained in Step 9 under "Initial Adjustment."

8. Separate distortion measurements may be made at different settings of the amplifier gain control or at variout levels of amplifier input signal voltage. In each instance, first set meter to full scale (by means of R_1) with switch S_1 in "SET" position. Distortion readings will be helpful in checking the effect of altering the value of load resistors, coupling condensers, and changing tubes and voltages within the amplifier under test.

B. Measuring Distortion of Audio Oscillator

- 1. Connect audio oscillator output terminals directly to distortion meter input terminals.
- 2. Set oscillator frequency dial to 400 cycles.
- 3. Set switch S_1 to "SET."
- 4. Advance oscillator output control to maximum.
- 5. Set meter to full-scale by means of gain control R_1 .
- 6. Throw switch S_1 to "READ," noting drop in meter reading. Adjust

Table 2. Total distortion percentages for output tubes operated at maximum power output. It may be assumed that they are operating as single-ended Class \mathbf{A}_1 except where noted otherwise.

```
6N7 p. p. class B 8.0
6N7GT single-ended class A<sub>1</sub> 12
1A5GT 7.0
1C5GT 10
                                                                                                                                  6V6GT | p. p. class AB<sub>1</sub> 3.5

6V6GT | p. p. class AB<sub>1</sub> 3.5

6V6GT | 0

7A5 10

7B5 single-ended class A<sub>1</sub> 15

p. p. class A<sub>1</sub> 4.0

7C5 single-ended class A<sub>1</sub> 12

p. p. class AB<sub>1</sub> 3.5
 IDSGT (pentode section) 10
1E7G p. p. class A<sub>1</sub> 5.5
1F4 p. p. class AB<sub>1</sub> 4.5
1F5G p. p. class AB<sub>1</sub> 4.5
1G5G 11
1G6GT/G p. p. class B 4.0
1LA4 7.0
1LB4 10
1N6G 7.0
                                                                                                                                   p. p. class AB<sub>1</sub> 3
10 5.0 (2nd harmonic)
12A5 11
12A6 7.0
12L8GT 10
             12
1T5GT 7.5
                                                                                                                                   25A6 10
25A6GT/G
25A7GT/G
25AC5GT/G
2A3 single-ended class A_1 5.0 (2nd harmonic) p. p. class AB_1 5.0
2A3 single-enuex National Properties AB1 5.0 p. p. class AB1 5.0 fixed bias 9.0 cathode bias 9.0
                                                                                                                                   25B5 9.0
25B6G 15
25C6G 10
               p. p. class A<sub>1</sub> fixed bias 4.0 cathode bias
                                                                                                                                   2556G 10
2516 10
2516G 10
2516GT 10
25N6G 9.0
26A7GT single-ended class A<sub>1</sub> (each unit) 7.0
3A4
3LF4
                series filament 8.5
                 parallel filament
3Q4 series filament 7.0 parallel filament 7 3Q5GT series filament
                                                                                                                                   p. p. class AB<sub>1</sub> 5.0
32L7GT 9.0
             parallel filament 6.0
series filament 13
parallel filament 12
series filament 7.0
parallel filament 7.0
                                                                                                                                   33 7.0
35A5 10
35B5 10
6A6 p.p.c
6AC5G 10
6AC5GT 10
6AD7G (pe
 6A6
                                                                                                                                   38 8.0
41 single-ended class A<sub>1</sub> 15
p. p. class A<sub>1</sub> 4.0
42 single-ended class A<sub>1</sub> fixed bias 9.0
cathode bias 9.0
p. p. class A<sub>1</sub> fixed bias 4.0
cathode bias 3.0
                            class B 8.0
                  (pentode section) 8.0
6AG7
6AK6
6AQ5
                   single-ended class A<sub>1</sub> 12
BBS 10
                                                                                                                                           p. p. class AB<sub>2</sub> fixed bias 5.0 cathode bias
                                                                                                                                    47 6.0
48 9.0
6F6
6F6G
                                                                                                                                   50B5 9.0
50L6GT 10
53 p. p. class B 8.0
70L7GT 10
                      \begin{array}{ccc} \text{single-ended class $A_1$} & \text{fixed bias} & \textbf{9.0} \\ & & \text{cath. bias} & \textbf{9.0} \end{array}
                      p. p. class A<sub>1</sub> fixed bias 4.0 cathode bias 3.0
                                                                                                                                     99 p. p. class B (triode conn.) 8.0
                  10 single-ended class A_1 15 p. p. class A_1 4.0 single-ended class A_1 (tetrode conn.) fixed bias 15 cathode bias 11 single-ended class A_1 (triode conn.) fixed bias 5.0 cathode bias 6.0 p. p. class A_1 (tetrode conn.) fixed bias 2.0 cathode bias 2.0 p. p. class A_1 (tetrode conn.) fixed bias 2.0 cathode bias 2.0 p. p. class A_1 (tetrode conn.) fixed bias 2.0 cathode bias 4.0 p. p. class A_2 (tetrode conn.) 2.0 5.0
6G6G
6K6GT
                                                                                                                                   os p. p. class b (friede conn.) 8.0
117M7GT 5.0
117M7GT 6.0
117P7GT 5.0
1602 5.0
1621 p. p. class A<sub>1</sub> (triode conn.) 1.0
p. p. class A<sub>1</sub> (pentode conn.) 3.0
1621 same as 616
 6L6G }
                                                                                                                                    1631 Sdr
1632 10
1635 p. 1
1644 10
                                                                                                                                                  p. p. class B 5.0
 6N6G
```

NOVEMBER SPECIALS

ARB Com	R EC	EIVER	19	5-9050K	C, 28V	DC.	Nev S49	.50
				V D C				

IDEAL MOBILE POWER SUPPLY
PE237 heavy duty vibrator power supply, 6, 12, or 244 input. 525v, 95 ma; 105v, 42 ma; 6.5v, 2 amp; 6v, 500 ma; 1.3v, 450 ma; small supply 100v, 17 ma; 1.35-450 ma with tubes, shock mounted—brand new \$29.50

FT. CORD CD 1086 for PE237, GN58......\$1.95

K-7 GUN MOUNT ASSEMBLY, ideal mount for beam antenna, cable control. New ... \$5.95 50 Ft. RG34U with connector. NEW ... \$2.95 250 Ft. PHOSPHOR BRONZE stranded transmitting antenna wire. NEW ... \$3.95 100 Ft. STEEL MEASURING TAPE NEW ... \$5.95 65 Ft. GUY ROPE, pulley ring and snap ... \$0.65

BRUSH DISPLACEMENT Pickup DP-I, NEW....

WESTON MODEL 45 AMMETER, 0-15-150 d.c. amps. New \$49.00 DYNAMIC HEADSET and mike. New \$19.50 SCR-522 Trans-Recv. with tubes, U-1. \$315.00 Plugs for SCR-522 N-1. Per set. \$4.00

APS-15, 3 cm. Radar Trans. with tubes....\$14.95

BC464 TARGET RECEIVER, 5 channel remote control, battery case and ant. 68-73 MC-N1\$14.95

BC357J BEACON Receiver, 75 mc, tubes N-1 \$3.45 G.E. BATTERY CHARGER: Tungar 6RB6B17, 12 battery, 12 amp; 24 battery, 6 amp, N-1 ... \$67.50 MN26 RADIO COMPASS RECEIVER, tubes 150-1500 KC, U-1, \$18.95; U-2. \$14.95 SIGNAL BOX KITE, N-1. \$2.00 EE-8 TELEPHONE FIELD SETS with handset and ringer, N-I, \$15.00 ea., \$28.00 pr.; U-2, \$10.00 ea., \$18.00 pr.; U-3, \$7.00 ea., \$13.00 pr.

TUBE SPECIALS 726\$4.95 75TL ... 2.50 5BP4 ... 2.50 3API ... 2.25 2X275 900275 4 for . 1.00 12A6 717-A69 VR150

GIBSON GIRL SCR 578B transmitter for sending distress signals from boats. Trans., complete with balloons, hydrogen gens., kite of instal. manuals. N-1 Export packed \$25.00 Transmitter only, tubes. \$6.95

EXTENSION CORDS, PL55 plug incl. N-1...\$0.49 HS-30 Ear Plug head set N-1, \$0.95; U-1...\$0.50 MATCHING TRANSFORMER, HS-30.....\$0.50

PL-55 PLUG N-I \$0.24; 5 for \$1.00 AN-160 ANTENNA, N-I, 2,000-6,000 kc; 9 insulators and jumpers, 100 ft. long \$1.00 BC733D GLIDEPATH RECEIVER, NEW \$9.95 T-17 MIKE, NEW \$1.50; Used \$0.75 SCR-274 Remote tuning head, 3 crank

THROAT MIKE, \$0.50; HAND KEY, N-1......\$0.50

BC-348 MOUNTING BASE Postpaid.....\$2.50 BC-348 OUTLET PLUG, Postpaid......\$0.80 BC-348 MNTG. BASE and Outlet Plug, Post-\$1.00 TUBE SPECIALS

872A—1616—304TL—211; Minimum order: four tubes. NEW & CLEAN.

.25 Mfd.—20,000v G.E. Pyranol Cap. N-1...\$9,95
12 In. CERAMIC Insulator, 1 in. Diam. N-1. \$0.25
12 In. CERAMIC Spacer. N-1.....\$0.20

PHOTOCON SALES

1062 North Allen Avenue Pasadena 7, Calif. ALLEN BRADLEY B-400 4 pole relay, 10 amps., 600 Y.A.C., contacts, 110v-60 cycle coil. N-1...\$4.95 T-32 DESK MIKE, N-1, \$3.56; U-1...\$1.95 FT. DIAM. SIGNAL BALLOON. N-1...\$1.50 AN73, 7' ANT. TELESCOPES to 12". N-1...\$2.50 AUDIO CHOKE—1 Henry 800 ma, 15,000v U-1 SOUND POWERED CHEST SET, N-I ... \$5.95

CRANK FOR 274N RECEIVERS......\$0.60

PHOTOFLASH CAPACITOR, 25 mfd., 2000v, N.I. \$10.00 COND. PLASTIC CABLE for Photoflash, N

HAND PUMP—Used for drying coax. lines, in-struments, etc. Navy No. CPR-10198-B, Ash-croff 0-30 lb. gauge. Tank for drying agent, air hose shut off valve, hand pump, Telltale silica gel, New.......\$9.95

DB-Meter Weston model 301, types 22 and 23..\$5.95

ANTENNA KNIFE switch, S.P.D.T. \$0.
PEERLESS A-4233Q line matching transformer 50/125/200/500 ohms, NEW.....\$1.50

SURPLUS RADIO CONVERSION MANUAL II5 pages of circuits and data. Postpaid...\$2.50

HS-23 8000 Ohm Headset, Used Good... OVERLOAD RELAY—Potter-Brumfield, 10 ma, 5,000 ohm D.C. trip; 115v A.C. 60 cy. reset—NEW .53,95 TRANSFORMER, CASED: 200-0-200 at 50 ma, 6,000 ag 3 amps., 115v. A.C. 60 cycles. NEW\$2,50

CODE: N-I-NEW; U-I-USED EXCELLENT COND. U-2-USED GOOD.

TERMS: F.O.B. Pasadena, unless postpaid. No C.O.D.'s under \$5.00. 25% deposit on ALL orders. All C.O.D. shipped by Rail Express. Send full price with order and we will ship by fast truck, transportation collect. Minimum order \$2.00. Californians include 21/2% sales tax.

RM-29A Telephone

housed in steel cabinet. Uses a standard $4\frac{1}{2}$ volt Radio "C" Battery. Shpg. wt. 16 lb.

Stock No. B-588H



handset and battery \$12.95 each



 You have your choice of the RM-29A housed in a green enameled steel case for mounting on desk, wall or post -- or the EE-8 housed in a carrying case for either fixed or portable installations.

• You'll find them useful on construction projects, on broadcast remotes,

on the farm, at athletic events, in the factory, in your business, and wherever you need communication.

 No external power required. They operate on standard batteries obtainable in any radio or hardware store. Easy to install -- require only two wires or one wire and ground. Two or more units can be used on the same line.

• Every unit has been completely reconditioned and tested and is guaranteed to be in excellent condition, ready to operate.







EE-8 Telephone Uses 2 standard

Price, complete with. carrying case and handset. \$ 9.95 flashlight cells. Shpg. wt. 12 lbs.

Outdoor Telephone-Intercom

3-CONDUCTOR CABLE

at less than 14 per foot 525 FOOT ROLLS Only #4.95 per roll

Each conductor consists of four #28 steel strands for added strength and three #28 copper strands for extra conductivity and flexibility. Rubber insulation with two-ply waterproofed braid covering around each conductor. Net wt. 20 lbs. A wonderful buy for any telephone or inter-communication use requiring 2 or 3-conductor cable,



Anticipate your needs on this wire! Lay in a stock now. You will never again be able to duplicate this value.

Write for our Fall Bulletin of Surplus Bargains

STANDARD RADIO & ELECTRONIC PRODUCTS CO. 135 E, Second St. : DAYTON 2; OHIO. - Tel. FUlton 2174

POPULAR TUBES

at Ridiculously Low Prices All Brand New in Original Factory Package

1B24\$ 2.95	6AK5 \$. 98	417A \$ 9.80	715B \$ 9.95	829 \$ 2.95
2322 15.00	12G P7 12.50	417B 9.80	717A98	832A 1.95
2J32 15.95	15E 2.95	GL434A 7.95	723A 4.00	84169
2J38 15.95	RK-6069	446A74	723A/B 6.50	WL869B 29.95
2348 15.95	CRP-72 2.95	450TH 19.95	724B 1.95	8841.70
2X2A 1.80	VT-127A 2.95	450TL 19.95	725A 12.50	954
3A598	VR-15069	WL530 19.95	726A 4.75	957
3B24 1.95	VT-158A . 4.90	WL531 19.95	80195	162549
5A P1 2.49	21198	705A 1.85	804 3.75	162649
5BP1 1.95	250 R 4.95	708A 2.00	807 1.19	162929
5BP4 1.95	388A 4.95	714AY 9.80	813 5.95	2051
5J23, 15.95				719329
5329 15.95	Minim	ım Tube Orde	er \$2. <u>00</u>	801198

TERMS - cash with order or 20% deposit, balance C.O.D. ALL PRICES ARE NET, F.O.B. DAYTON, C.

Sharp, Clear Television Reception at 100 MILES AND OVER

You can be assured of the finest television reception at more than double the normal range with a Workshop 6-element Super High-Gain Antenna. Weak, remote "signals" come in strong and steady to produce pictures sharp in detail and contrast. This antenna is actually opening up new television areas.

List Price \$45.00

Write for Television Antenna Catalog

WORKSHOP ASSOCIATES INCORPORATED


62 Needham Street, Newton Highlands 61, Mass.

PROFESSIONAL EQUIPM

STANDARD EQUIPMENT IN BROADCAST STATIONS-NOW AVAILABLE TO THE DISCRIMINATING AUDIO FAN!

PARA-FLUX REPRODUCERS Diamond Stylus Equipped

- Plug-in heads for vertical, lateral or universal—standard or micro-groove. Single arm and equalizer for all type records.
- Transcription length arm accommodates all size records with better tangential
- . Diamond stylus-finely polished for lifetime service and minimum record wear
- Flat response—from 40 to beyond 15,000 C.P.S.



Complete assembly—equalizer, tone arm, your choice of one high impedance head and instructions.....

LHIDA Lateral Cut—VHIDA Vertical Cut—MHIDA Micro-groove.

Ask for details on low impedance heads.



STUDIO TURNTABLES

Dual speed, 78 or 33½ RPM selectable at flip of one lever. Heavy cast metal turntable is machine finished and dynamically balanced to give "wow-erful enough for recording. Absolutely no slippage in turntable drive.

12" Model 16" Model TP-12H TP-16D \$58.50 \$84.00

RMC Amplifiers and Hyper-Mag Speakers available. Come in or write for literature describing Radio Music Corporation's audio equipment. Make HARRISON'S your Hi-Fi Headquarters—complete stock of tuners, amplifiers, speakers,

RRISON RADIO CORPORATION WEST BROADWAY . NEW YORK 7, N. Y. . BArclay 7-9854 oscillator frequency dial for lowest reading (null).

7. Read distortion percentage directly from meter scale.

Meter Switching for Increased Accuracy

The single linear meter scale shown on the instrument as described, was adopted for simplicity. On this scale, however, the commonly encountered distortion percentages fall near the lower end where the instrument accuracy is not good. A discriminating operator might object to this.

If the reader desires, increased accuracy can be secured by installing a single-pole, 3-contact meter range switch and two multiplier resistors in addition to $R_{\rm s}$. The two extra multipliers will give distortion meter ranges of 0-10% and 0-5% for closer readings. The circuit modification is given in Fig. 4B.

It will be necessary to make special voltage calibrations of the meter circuit with the new multipliers and either to make two corresponding special meter scales (in addition to the present 0-100-microampere scale) or to prepare a conversion chart for reading the microammeter in distortion percentages. This is because the crystal rectification curve is not linear at the low voltages which correspond to these smaller percentages.

The circuit for the meter range switch is given in Fig. 4B. Typical calibration data is given in Table 1. These calibration points were taken with a representative 1N34 crystal. However, an individual operator must calibrate his own instrument on the 0-5% and 0-10% scales.

The calibration procedure is simple: (1) Connect variable-voltage a.c. source (0-1 volt, adjustable in 1/10volt steps) to input terminals of distortion meter. (2) Throw distortion switch S_1 (See Fig. 4A) to "SET." (3) Throw meter range switch to 10% position. (4) Adjust input voltage in 0.1-volt steps, starting at 0.1 volt and progressing to 1 volt. (5) Record microampere and percentage readings on chart similar to Table 1 or inscribe special scale on microammeter. (6) Set meter range switch to 5% position and repeat calibration procedure, progressing this time from 0.1 volt to 0.5 volt.

When using the distortion meter, always set the meter range switch first to its 100% position, with switch S₁ at "SET," and adjust gain control R_1 for full scale deflection. Then throw S1 to "READ," and change setting of meter range switch to give distortion indications in upper part of meter scale.

Operating Pointers

The audio oscillator used in distortion measurements must, for ease of operation and best accuracy, have good output waveform. Its own total distortion should be as low as possible.

False readings can be produced on the distortion meter by voltages due to noise, hum, or oscillation arising with-

in the amplifier under test. For this reason, it is advisable to make an aural test by means of the loudspeaker and to correct noise, hum, or oscillation before undertaking the measurement of distortion.

Much of the distortion commonly encountered in p.a. amplifiers arises in the output stage. The chart in Table 2 lists the tabular values of total distortion for output amplifier tubes operated at maximum power output. Distortion values differ somewhat for the same tube operated at different plate voltages or in a different class of amplifier (A, AB, B, etc.). The values in Table 2, however, are for the highest-output method of operation for each tube.

The voltage output of some amplifiers will not be high enough to give full-scale deflection of the distortion meter when switch S_i is in its "SET" position. In such cases, it will be necessary either to employ a low-distortion 1- or 2-stage audio amplifier ahead of the distortion meter or to calculate the distortion percentage from the meter deflections that can be obtained. For calculations, first throw switch S_i to "SET" and adjust gain control R, for the highest meter reading. Call this reading D_1 . Then, throw switch S_1 to "READ" and record the lowest obtainable null reading as D_2 . The distortion percentage is equal to $(D_2/D_1) \times 100.$

With a little practice, the distortion meter can be used with as much ease and simplicity as any non-electronic ohmmeter. Once its use has been mastered, this instrument will prove a useful adjunct to any amplifier service shop.




The first metal television receiving tube to be manufactured on a continuous production basis has been announced by Tel-O-Tube Corporation of America, which has solved the problem of joining glass to metal to obtain an air-tight seam. This giant new 16 inch direct view tube, now available in home receiving sets, provides a larger picture than an all-glass tube of the same diameter — nearly 150 square inches of image — because it "scans" without distortion almost to the outer edge of the picture screen. The metal tube is lighter in weight than an allglass tube and provides better shielding against stray light and other interference, according to the tube's manufacturer.



November, 1948

AMAZING, MY DEAR WATSON To find desirable surplus at this late date—BUT HERE IT IS!



Xtals f/BC620, choice, \$1; extra diagram or BA-41 .50 Handset TS-13 with PL-55 & PL-68, U-1..... 3.95 Shock-Mount Rack FT-250 (quantity limited) . . . 2.50 Antenna, 3-sect. screw-in type (quantity limited) 2.15

ACCESSORIES FOR BC-659

In addition to those listed above for BC-620 (which will also fit BC-659), we have:

Adaptor M-399 for align. Converts rec. ampl. stage to VTVM circ. using meter of set. NEW......\$ 1.50 Crystals, choice of any channel 27 to 38.9 Mc. ea. 1.00 Set of 120 xtals covering 27 to 38.9 Mc. in case. 40.00

VIBRATOR POWER SUPPLY PE-120 for BC-659 and BC-620; operates from 6, 12 or 24 v. depending on vibrator. With 12 or 24 v. vibrator, battery cable and plug (30 lbs.).
UNUSED....\$12.95 U-1....\$9.95 U-2....\$7.95

SOUND-POWERED HANDSET TS-10 with cord and plug. NEW, per pair\$27.95

TELEGRAPH SET TG-5 bat. operated; includes key, earphone, buzzer, bell and sensitive relay, in case 7''x 5''x 4''. 8 lbs. (U-2). Each.....\$3.65 Two for.....\$6.95





PORTABLE TELEPHONE EE-8



ARE YOU CONFUSED? LET US HELP YOU

Cross-reference tube list-gives commercial type for Army VT num-

Each type.....



VIBRATOR POWER SUPPLY PE-157. Operates from 2 v. wet cell (not included) which fits inside. Output: 1.4 v. at 500 ma and 125 v. at 50 ma or 1.4 at 350 ma and 60 v. at 15 ma. Case 6"x 6"x 11½" contains 4" speaker, vibrator, bat. compartment, xfmrs, diagram, etc. LIKE NEW, with cable and plug......\$6.95

ANTENNA SWITCH 3PDT. Extra-heavy contacts, porcelain stand-offs; base 7" x 8" x ¼". Insulators alone worth more than price of switch. NEW, boxed. each. \$0.99 PER DOZEN 9.95



* U-1: used, excellent; U-2: used, good

We buy and trade receivers, transmitters and test equipment. What have you? Postage extra. Minimum order \$2.00. TERMS: Net Cash, 25% deposit on C.O.D.'s. FREE LIST. Prices subject to change without notice.

ELECTRONIC SUPPLIES

317-R East 2nd St.

Tulsa 3, Oklahoma

NEW RECEIVERS for Winter Market

PROJECTION TV

Life-size television pictures for hotels, clubs, places of amusement, etc. are provided by the new RCA Victor commercial projector announced recently by Radio Corporation of America.

Featuring a reflective optical system, the pictures produced by the new projector may be tailored to suit screen sizes ranging from 3×4 feet to approximately 7×9 feet.

The Model TLS-86 is capable of producing an image about 63 square feet in area with the projector located 17 feet from the screen. A simple focusing system permits adjustment for a shorter projection throw, providing a smaller image. The unit may be mounted on casters for easy dollying



to the desired position in relation to the screen.

As simple to operate as the conventional home television set, the projector permits instant selection of a desired station. The controls are so arranged that all adjustment can be made without interfering with the projected picture. The sound system is a specially designed unit containing a 10" speaker in an acoustically matched cabinet and is designed for operation adjacent to the projection screen.

Additional information on the Model TLS-86 may be secured from *Radio Corporation of America*, *RCA Victor Division*, Camden, New Jersey.

LOW-PRICED TV

National Company of Malden, Massachusetts has announced two table model television receivers which will retail in the moderate price class.

The Model TV-7M features a 7" picture tube and provides coverage of all television channels. The circuit uses 21 tubes including three rectifier tubes and the picture tube. The company claims brighter pictures because of the full 4000 volts on the picture tube, coil switching which assures the equivalent

of separate, high "Q" tuned circuits for each channel to improve sensitivity and stability, and automatic gain control.

A special extra-stable synchronizing circuit locks the picture in place and provides steadier pictures. The circuit uses a 37 mc. i.f. instead of the conventional 21 mc. thus minimizing picture interference caused by other radio services, according to the company. Double-tuned r.f. bypass circuits improve selectivity and image ratio. Fine tuning adjustment is provided. Two speakers and hum-free power supply are said to provide clearer, life-like binaural sound.

The Model TV-7W is identical to the TV-7M except that it is housed in a mahogany cabinet.

For full details on these new table model receivers address your requests for additional information to *National Company*, Malden, Massachusetts.


FRENCH SET

The Art Luxe & Technique Corporation of France is currently distributing two of its table model radio receivers in the United States through its New York office.

The Model E-500 is housed in a modern cabinet and covers the broadcast band from 535 kc. to 1600 kc. and two short-wave bands, 3 to 8 mc. and 8 to 23 mc. The set is a specially designed a.c.-d.c. superheterodyne for American use. Two easy-to-read dials are imprinted with the names of American and European stations.

Sensitivity is 5 microvolts at 1200 kc. Selectivity is 4 kc. at 6 db.; 10 kc. at 20 db.; and 18 kc. at 40 db.

The Model C-502 is an ultra-modern table receiver which offers the same tuning range as the Model E-500. A mirrored slide rule dial carries the



names of American and European stations. Bandpass is 40 to 6000 cycles with 4 db. maximum attenuation.


Both receivers use American made tubes and are constructed with standard radio parts. For further details write The Art Luxe & Technique Corporation, 220 West 42nd Street, New York, New York.

UST COMBINATION CONSOLE

United States Television Mfg. Corp. of New York has introduced a 12 inch television-radio-phonograph console which will be merchandised as a complete entertainment unit for the home.

Besides the 12 inch direct view television picture, the model has AM and FM radio and automatic record changing phonograph which can handle either 10 or 12 inch records.

The set is housed in a cabinet of mahogany finish which measures $39\frac{3}{4}$ "x $33\frac{3}{4}$ "x $21\frac{1}{2}$ ". The console is also avail-



able in bleached mahogany at a slightly higher price.

A unique feature of this model is that it uses a Zetka 12 inch tube with ion trap, the only 12 inch tube with this feature, according to the company. The trap prevents the formation of a brown ion stain which often appears on television tubes without this feature.

For further data on the new combination console, write to *United States Television Mfg. Corp.*, 3 West 61 Street, New York 23, New York.

EMERSON TV

A "4-way" period console which incorporates FM, AM, automatic phonograph, and television has been introduced by *Emerson Radio & Phonograph Corporation* of New York.

Known as the Model 585, this new console features a 52 square inch picture and incorporates a 10 inch tube. Full coverage of all existing television channels is provided. A minimum of operating controls appear on the front panel as installation controls for centering, linearity, size, drive, and focus are at the rear. The company's picture-lock automatic frequency control holds the picture steady at all times, while an a.g.c. circuit amplifies weak signals and reduces blasting of strong signals.

The FM band is covered from 88 to 108 mc. while AM reception is assured from 535 to 1620 kc. An internal FM power line antenna is said to eliminate the necessity for an external dipole in most reception areas. Terminals for external antennas for both AM and FM have been provided if such installation is desired.

The receiver uses a 12 inch Alnico PM dynamic speaker and features a

REVOLUTIONARY SOLDERING IRON RAISVISION Soldetron

For Easier, Better Soldering—on Any Job!

- · Weighs only 3 ozs., yet can do the ob of a 200 watt iron
 - Heats up in 20 seconds from a cold start; saves time.
 - Fingertip control; permits soldering without fatigue



Ready for allacame and operation on 110 V A.C., 50-60 cycles, through transformer supplied with iron, or 6-8 volt A. C. or D. transformer (from an bettern) bottery).

Overall size $9\frac{1}{4}$ " $x^{1}\frac{5}{16}$ " ship. wt. approx. 4 lbs.



- Ideal for fine precision work in "har 1-10-reach" places.
- Readily interchangeable tip-heads; o cleaning or filing.
- Retains heat with switch off up to 1 ninute; efficient.
- Bakelite handle, cork covering, for comfortable coal grip.

PRICE: including transformer and Tip-lead "A", \$13.95 5% higher west of Mississippi; foir traded

Ask your distributor, or for further in ormation write to:

TRANSVISION, INC.

DEPT. RN

NEW ROCHELLE, N. Y.

in Calif.: Transvision of Cal., 8572 Santa Mor ca Blvd., Hollywood 46

Are YOU Fixing Radios athis New, EASY Way?



Amazing! Sensational! New FM & Television CathodeRay Stethoscope
Think at it! Actually many Instruments in one including a complete of the state o



November, 1948

Remarkable new "STETHOSCOPE" Method Guaranteed to Lick Toughest Jobs!

Why let old-fashioned methods and equipment hamper your servicing ability? Thousands of radio servicemen—many with little experience—are already fixing radios this remarkable "antomatic" way. It's as simple as A.B.C. hecause STETHOSCOPE SERVICING is the newest, most basic method yet devised to simplify all repairs. STETHOSCOPE SERVICING is guaranteed to speed-up and improve your servicing ability or your money will be refunded. You owe it to yourself to find out how you, too, can begin cashing in. Don't delay—send coupon today.

MANY MODELS AVAILABLE. THERE IS A STETHOSCOPE to meet every need—to fit every pocketbook—from \$9.85 to \$89.95.

Manual Yours-Free CONTAINS SERVICING HINTS AND TIPS.

HINTS AND TIPS.

A new, complete illustrated 28-page technical manual tells the inside story of an amazing new servicing method—also contains many valuable hints and kinks for all of serviceman Send 36-stramp to cover handling only—manual FREE.



DON'T DELAY! GET YOUR MANUAL TODAY!

-						
Feile	r Eng	ineer	ing C	o., De	pt. 1	1H8
				hicago		
Pleas Story dling	. * *	FRE	E man se 3c	stamp	The I	nside han-



DELUXE FM FOLDED DIPOLE ANTENNA:
Designed to provide perfect FM reception in areas of high and medium signal strength. This antenna is broadbanded over the entire FM range. The impedance is efficiently matched with the Genuine Amphenol 300 matched with the Genuine Amphenol Comes Ohm Twin-Lead which is included. Comes packaged complete with 75 ft. of transmission packaged complete with 75 ft. of transmission line and instructions for easy installation. List \$12.25 No. 114-001

DELUXE FM FOLDED DIPOLE
AND REFLECTOR: The perfect solution for long and stance reception. Essential for the suburban distance reception engineered for the finest FM sired. Specially engineered for the finest FM reception and optimum gain throughout the reception and optimum gain throughout the entire FM band. Antenna is packaged complete entire FM band. Antenna is packaged complete with 75 ft. of Genuine Amphenol 300 Ohm Twin-with 75 ft. of Genuine for easy installation. Lead and instructions for easy installation. List \$16.25

DELUXE FM ALL-DIRECTION DOUBLE
FOLDED DIPOLE: Receives FM broadcasts from all directions. A perfectly engineered turnstile all directions. A perfectly engineered turnstile used in the FM station antenna. Reception is used in the FM station antenna Reception is equally balanced around full 360° to bring in equally balanced around full 360° to bring in Packaged complete with instructions for Packaged complete with instructions for quick, easy installation. Includes 75 ft. of Genuine Amphenol 300 Ohm Twin.Lead. Genuine Amphenol 300 Ohm Twin.List S16.25 No. 114.010. No. 114-010. . .

Engineered electrically and me-chanically in the Amphenol Antenna Development Laboratories.

AMERICAN PHENOLIC CORPORATION 1830 SO. 54TH AVENUE CHICAGO 50, ILLINOIS

Be sure to use **FREED** TELEVISION COMPONENTS

for

DEPENDABLE performance

IELEVISION TRANSFORMERS—Used in television receivers oscilloscopes, test equipment and high voltage, low curren power supplies.

FREED NO.	HV AC VOLTS	DC MA	V RE	CT A	V FII	LIST PRICE	
F-950 F-951 F-952	1700 2000 2500	4 2 2	2.5 2.5 2.5	2. 1.75 1.75	6.3 6.3	.9	\$10.25 \$12.10 \$13.35


TELEVISION TRANSFORMERS—Used for a plate supply in television receivers (12 and 15 inch tube.)

FREED NO.	VOLTS	CT DC MA	٧	CT A	V	FIL A	v F	IL A	LIST PRICE
F-960 F-961	775 800	225	1 5	3	16.3	1.75 6.	6.3 12.6	10 10 ct	\$14.80 \$30.75

TELEVISION TRANSFORMERS

FREED NO	. Di	ESCRIPTION	T	LIST	PRICE
F-970	Horizontal Blo	ocking Oscillator Tr			\$4.50
1-971	Vertical Block	king Oscillator Tr.			.\$4.25
F-972	Vertical Outp	out Tr. for Magnetic	De	eflection	on
	CRT				\$8.50
F-973	Horizontal Or	utput Tr. for Electro	stat	tic i	
	Deflection	CRT			.\$4.50

Send for Catalog









Ask your Jobber. If he can't supply you-Order Direct from

FREED TRANSFORMER CO., INC., DEPT. SR, 72 SPRING ST., NEW YORK 12



Heating Time 9 Seconds • Guaranteed 6 Months

Now better than ever, with newly designed longer neck to reach more tight spots. Amazing variety of uses for long period of time without breaking or "eating through". Sufficient heat generated to handle average soldering needs...eliminates need for heavier irons. Each electrode guaranteed for six months, except against misuse or breakage caused by carelessness.

Soldering iron tip (chrome plated to prevent heat loss)

65¢ each


At dealers and jobbers from coast to coast

CAL-PERRY

CORPORATION

62 Franklin Street
East Orange, N. J.

fidelity tone audio circuit with 5 watt beam power output. The automatic phonograph is installed on a slide-out panel for full-view record loading. The




record changer will handle either 10 or 12 inch records and shuts off when the last record has been played.

For complete information on the Model 585 write to *Emerson Radio & Phonograph Corporation*, 111 Eighth Avenue, New York 11, New York.

METAL TUBE UNIT

Starrett Television Corporation of New York has announced production on a television receiver using the new Tel-O-Tube Corporation of America's 16" metal television receiving tube.

Known as the "Ambassador," the new receiver is a table model unit housed in either a mahogany or walnut cabinet. Reception of the AM and FM bands is provided in addition to television coverage. The set measures 25½ inches by 27 inches by 24½ inches and is said to weigh substantially less than previous large tube sets because the metal tube weighs



one-sixth of the conventional glass

A viewing surface of approximately 150 square inches is provided with this set.

For full details, write Starrett Television Corporation, 521 Fifth Avenue, New York, New York.


ARVIN TABLE MODELS

Distribution has started on the two latest additions to the Arvin line of table model radios, the 243T and the 253T series.

The 243T series is available in four colors, ivory, geranium red, banana yellow, and leaf green. The new series features seamless, mar-resistant metal cabinets, three tubes plus rectifier, and Underwriters' Laboratories listing.

Dial calibration is carried on the tuning knobs and the volume control knob acts as an off-on switch. The series has a.v.c., beam power output, an a.c.d.c. superheterodyne circuit, and a 20 foot extendable antenna.

The 253T series is available in ebony,



walnut, or ivory plastic cabinets. It has four tubes plus a rectifier. Controls are the same as with the 243T series.

Noblitt-Sparks Industries, Inc. maintains its factory at Columbus, Indiana for the manufacture of the Arvin line of receivers.

FARNSWORTH TV UNIT

Farnsworth Television & Radio Corporation of Fort Wayne, Indiana is making deliveries on the Model 651-P, a new television receiver housed in a cabinet of modern design.

This table model receiver is available in a dark walnut finish and measures 16% "x17" x22½". The set has a new type mirror-backed, flat-faced picture tube that assures a brilliant, steady, high definition image of 52 square inches. An exclusive feature of this set is an electronic beam "relaxor" which permits simplicity of electrical circuit design and more economical set maintenance and operation.


All operating controls are mounted on the front. The design also permits immediate access to all components in either the top or bottom of the chassis thus enabling service technicians to install and adjust the receiver to varying local conditions.

Farnsworth Television & Radio Corporation, Fort Wayne, Indiana will furnish additional details on request.

TABLE MODEL TV-FM

Stromberg-Carlson Company has added the Model TV 12 H1 to its line of table model receivers.

This television-FM receiver is housed



in a modern, pin-striped mahogany veneer cabinet. It features a twelve-

ACORN SPELLS \$AVING\$

BRAND NEW MATERIAL



TELEVISION BOOSTER

"must" for every television set! Designed to improve all channel television reception. Will boost signals in weak areas and remote places to the power of local reception. Renders good contrast and definition where outdoor antennas are prohibited. Eliminates radiation causing interference to nearby television receivers. In handsome

\$1695 wood cabinet. 3 tubes. Shipping wt. 12 lbs.

HEAVY DUTY POWER TRANSFORMER

Primary 110/220 volts 60 cycle. Secondary No. 1—410-0-410 at 400 mil. No. 2—6.3V at 3 amps. No. 3—6.9V at 18.5 amps. No. 4—6.9V at 3 amps. No. 5—2.5V at 1.7 amps. Dimensions H-6½", W-6½", D-5½", Made by G.E. for the U. S. Navy. Tremendous Value! Shipping wt. 30 lbs. \$7.95 each 3 for \$21

POWER TRANSFORMERS

Primary 115V 60 cycle. Secondary 720V c.t. at 150 mils. 6.3V at 4 amps., 5V at 3 amps. Half shell mount, mounting centers $3\frac{1}{8}$ " x $2\frac{1}{2}$ ". Weight 6 lbs. Real Value! each 3 for \$10

Thordarson power trans., pri. 115V 60 cy., secondary 750V, c.t. at 145 mils, 6.3V at 4.5 amps. 5V at 3 amps. Upright mount. Wt. 7 lbs.

JENSEN 10" PM SPEAKER

Alnico V Magnet

Jensen "Standard Series" P10T ST 119.
An excellent speaker for good quality radio sets or PA systems. Output undistorted 8 watts. Voice coil impedance 6-8 ohms.

A great \$4.69

\$3.49

\$3.79

each 3 for \$11

\$2,95

each

TUNING CONDENSER terrific

A standard 3 gang 420 mmfd, per section condenser with push button tuning, ball bearing shaft gear driven. Shaft 21/8", h. 27/8", w. 17/8", d. 41/8". Wt. 2 lbs. \$1.45 or 3 for \$4

ELECTROLYTIC CONDENSERS

10 @ 350V 30 @ 300V 20-20 @ 25V	\$0.39
15 @ 450V 15 @ 400V 10 @ 300V	.69
40·40 @ 150V 20 @ 50V 200 @ 10V	.64
40 @ 300V 50-20 @ 250V 20 @ 25V	.67
20-20-20-20 @ 450V	1.29
20-20-20 @ 475V 20 @ 450V	1.34
20-20 @ 450V	.74
40-40 @ 400V	.77
50-50-50 @ 150V 20 @ 25V	.59
30 @ 450V	.41
10-10 @ 350V 20 @ 25V	.38
30-20-10 @ 450V 20 @ 25V	.99
10 @ 450V	.29
1000 @ 25V	.89
100 @ 50V	.57

OIL CONDENSERS

2 x .02 Mfd 1500v \$6	0.69
.1 Mfd 3500v	.79
.1 Mfd 7500v 1	1.79
	1.19
	.39
.5 Mfd 5000v	.89
	.29
1.0 Mfd 1200v	99
4.0 Mfd 1000v	.89
4.0 Mfd 600v	.45
3 + 3 Mfd 600v	.79
6.0 Mfd 600v	.79
8 + 1 Mfd 1000v 1	1.39
10 Mfd 600v	.89
15 Mfd 1000v	.89
1.0 Mfd 330v AC/1000 DC	.39
1.5 Mfd 330v AC/1000 DC	.39
710 F 0 : 110 / 1 0 0 0 D C	

CARDWELL TUNING CONDENSER

1000 mmfd heavy duty with micalex insulation and coun-terbalanced fly wheel drive. 1½" shaft. Shipping wt. 4 lbs. List price \$14.85.

Our price \$1.49 3 for \$4

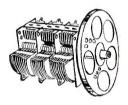


SOUND POWERED MICROPHONE

Ideal for television service work. Complete with breast plate, strap and 20 feet of rubber covered shielded cable. Can be used as both mike and receiver. Perfect for two-way communication. Made by Western Electric for U.S. Navy. Shipping wt. 7 lbs.

Brand \$7.50 each

AN—UG and AMPHENOL 33 Series Connectors in Stock Send Us Your Requirements



3 GANG VARIABLE CONDENSER

This 3 gang assembly has a This 3 gang assembly has a maximum capacity of 530 mmfd each section. Sturdily constructed with a 4" drum attached. Used in superheterodyne receivers for standard broadcast and short wave. Shipping weight 2 lbs.

89c each 3 for \$2.50

\$3.49 each 3 for \$10.00

FILTER CHOKES

8 henry at 160 mils 135 ohms DC. Channel mount, mounting center 3½". Weight 4 lbs. 5 l. 19 each 5 for \$5 tor \$5.0 henry at 100 mils 200 ohms DC. Channel mount. Weight 3 lbs. 5 l. 09 each 3 for \$3

RHEOSTATS

	Watts	Ohms Watt
15 .	25	35 1505
50 .	25	10.000 5
75 .	25	
100	25	95 c each 50 for \$42.5
60	25	30 101 342.3
300	25	50 Dual . 5
370	25	\$1.35 ea
500	25	50 for \$60.0
2500	25	30010
3000	25	\$2.50 82
5000	25	50 for \$92.5
65c	each	90 30
50 for	\$25.00	\$3,25 ea

6L6 OUTPUT TRANSFORMER

61.6 push-pull. 25 watts. 6000 ohms per plate to 6 ohm voice coil. Upright mount-ling. Mtg. centers 33's". Weight 4 Ds. \$2.45 each 3 for \$7

OUTPUT TRANSFORMER

Single tube to voice coil. Pri. 6000 ohms. Sec. 8 ohms. Hermetically sealed. Made by Chicago Transformer Co. for the Signal Corps. Mtg. centers 1-1/16"x 1-5/16". A real bargain! Weight 2 lbs. 69c each 4 for \$2.50

ATTENTION! . INDUSTRIALS . LABS . SCHOOLS . HAMS

Let us quote on your requirements. We have too many items to be listed. Write for FREE CATALOG

ACORN ELECTRONICS CORP. 80 Vesey St., Dept. N-11, New York 7, N. Y. TERMS: 20% cash with order. Balance C.O.D. All prices F.O.B. our warehouse in New York City. No orders under \$2.50.


Here's a SENSATIONAL BUY! COMBINATION

INTERCOM & RADIO

Customers Say-

A REAL MONEY MAKER FOR YOU

"Intercom alone is worth your low price. You get free a 6 tube radio in this deal plus real utility!"



Sub-Station

Master Intercom Station, Including 6-Tube Radio

Combines a top-quality 6 tube superhet receiver, plus office or home intercom system in handsome walnut-veneer cabinets. Hi-Amplification 3 tube intercom permits instant communication between radio-master and up to 4 remote sub-stations. Any remote station can call the master while radio is playing; call can be returned to any remote station. Operates on 110 volts AC or DC.

It's handsome—It's easy to install—It's easy to use! Price Includes Radio Master, 1 Remote, 50' wire

Original retail price was \$84.50 with 4 remotes. Buy om RSE and SAVE OVER 50%

Brand new-only 400 avail-

Extra Remotes - \$3.95

MIDGET I.F. TRANSFORMERS

Back again-by popular demand!



RSE scores again with a new and better 1, F.I. 400-500 KC range—11/4" square x 3" high—ceramic based mica trimmers—high gain iron cores—pep up old receivers, ideal for new construction—and now avail able in either input or output types—for peak performance! Individually boxed in the colorful RSE carton. List price \$2.10. LR1—input; LR2—output;

Specify Type.

36c

Matched 69c

\$3.95

Egg Crate of 100 \$29.00



VOLUME CONTROLS

• Our own private brand-made by a nationally known manufacturer. • The kind that net for \$1.09. • Noise-free carbon consame kind that net for \$1.09. • Noise-free carbon construction, standard shaft and bushing. • Individually boxedinour colorfulcarton carrying the RSE equality seal of approval. • Complete with switch, full range of sizes.

10 M ohms 100 M ohms 250 M ohms 250 M ohms 500 M ohms 1 Meg ohms 500 M ohms 500 M ohms 1 Meg ohms 500 M ohms 500 M ohms 1 Meg ohms 500 M ohms 1 Meg ohms 500 M ohms 1 Meg ohms 500 M ohms 500 M ohms 1 Meg ohms 500 M ohms 500 M ohms 1 Meg ohms 500 M ohms 500 M ohms 1 Meg ohms 500 M ohms 500 M ohms 1 Meg ohms 500 M ohms 500 M ohms 1 Meg ohms 1 Meg ohms 1 Meg ohms 1 Meg ohms 1 M o

2 Meg ohms 500 M Knurled Shoft 500 M ohms less switch, 39c each, 100 for \$35.00

per 10 \$5.50

TUBES

"The All-American Five" Here they are—the fastest movers ever made—at RSE's long discount. Brand new, tested top-grades with regular RMA guarantee. Individu-ally boxed in eye-appealing

ally boxed in eye-appealing cartons. Know your supplier—his reputation. Shoot us an order today-watch your profits zoom to-morrow!

12SA7GT ...65 12SK7GT ...65 12SQ7GT ...59 35Z5GT49 50L6GT ...65 "All-American Kit", one each of above ...\$2.98



ORDER INSTRUCTIONS Minimum order—\$2.00. 25% deposit with order required for all C.O.D. shipments. Be sure to include sufficient postage—excess will be refunded. Orders received without

postage will be shipped express collect. All prices F.O.B. Detroit.



inch picture tube and provides coverage of all television channels in addition to the 88-108 mc. FM band.

Known as the "Rochester," the new receiver has a 5½ inch speaker system which is adequate for most television programs. In case symphonic or similar material is carried, provision has been made for connecting the set to a console radio or radio-phonograph to take advantage of the larger unit's audio and speaker system.

Further data on the "Rochester" may be secured from Stromberg-Carlson Company, Rochester 3, New York.

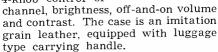
PORTABLE TV SET

Sentinel Radio Corporation Evanston, Illinois has begun deliveries on a portable television receiving set.

This table-size set is capable of being carried from room to room, to the hospital bedside, to factory or office

recreation room, college dormitories, summer homes, etc. wherever a.c. power line service is available.

The new portable unit has eye level vision, and a portable antenna. There is complete 4-knob control of



For full details, write Sentinel Radio Corporation, Evanston, Illinois.

-30-

Communications Receiver

(Continued from page 61)

mer $C_{\scriptscriptstyle 23}$ for maximum "R" meter indication.

Tune the signal generator to approximately 4910 kc. The image should appear at this frequency. It may be necessary to increase the signal generator output for this test.

If the image does not appear at 4910 kc. tune the signal generator to 3090 kc. and it will. This condition will mean the oscillator is tuned on the low frequency side.

Should this condition exist retune the oscillator so the image falls on the high frequency side.

Next tune the mixer trimmer C_{16} for maximum "R" meter indication. The signal generator frequency should be 4000 kc. for this and all other adjustments.

Connect the signal generator to the grid of the first r.f. stage and adjust trimmer C_{10} for maximum indication. Connect the signal generator to the antenna terminals and adjust trimmer C_2 for maximum.

During these adjustments it will be necessary to continually reduce the output of the signal generator to maintain an "R" meter indication of R8 or less.

Final adjustment is made by connecting an antenna to the tuner and adjusting each circuit for maximum sensitivity on a weak signal.

The oscillator injection voltage can be checked by connecting a 20,000 ohm-per-volt voltmeter or vacuum tube voltmeter across resistor R11 in the mixer circuit. This voltage should run between one, and one and a half volts, for maximum conversion gain. The voltage can be adjusted by varying the value $R_{\scriptscriptstyle 11}$. Increasing the resistance will cause the voltage to increase. Injection voltage is coupled from the oscillator to the mixer by tube capacity.

The over-all gain of the tuner is determined by the value of the first r.f. stage plate shunting condenser Cs. If this capacity is decreased the gain will increase. Those desiring to increase or decrease the gain can do so by changing the value of this condenser. When this capacity is 100 $\mu\mu$ fd. the following results are obtained; 2.4 microvolts with a 25 to 1 signal-to-noise ratio. The image rejection is 750 to 1.

The audio gain is reduced 5 to 1 by resistors R_3 and R_5 in the audio deck. If this voltage divider were removed the sensitivity would increase but the signal-to-noise ratio would decrease. Reducing the value of C_s in the tuner will offer the same result. After a certain degree of sensitivity is reached, additional gain will only reduce the signal-to-noise ratio.

With the gain set as is and the volume control set at approximately 25 per-cent, a one watt audio level is available when received signals are above R3 meter indication. Fifty milliwatts is room volume.

Tuning Procedure—40 Meter Tuner

The tuning procedure for this tuner is much the same as the 75 meter tuner. Tuning i.f. line transformer L_{+} is identical.

Frequency determining condensers C_1 , C_9 , C_{15} , and C_{24} are required to cover the 40 meter ham band. These condensers are ceramic 50 µµfd., soldered directly across the trimmer condensers. Condenser C_1 was shunted with an additional capacity of 10 $\mu\mu$ fd. This may have been due to the tolerance of the 50 $\mu\mu$ fd. condenser or a variation between coils.

After a tuner has been aligned the tension of the trimmer screw should be noted. If the screw is tight it is advisable to shunt the trimmer with an additional 10 µµfd. capacity and retune the circuit. This will reduce the amount of tension.

If the trimmer screw is loose after final adjustment the frequency determining capacity should be reduced and the circuit retuned.

The trimmer capacity is 30 $\mu\mu$ fd. Increasing or decreasing the circuit capacity 10 µµfd. will correct this situation.

Connect the signal generator to the grid of the second r.f. stage and adjust the frequency of the generator to 7350 kc. Rotate the main tuning con-

ALL BRAND NEW—STANDARD BRAND

LARGEST STOCK OF TUBES IN THE COUNTRY ALL BRAND NEW—STANDARD BRAND TUBES MINIMUM ORDER \$5.00

QUANTITY PRICES ON REQUEST

								A-					
	Price	Type	Price	Type	Price	Туре	Price		Price	Туре	Price	Туре	Price
1B23	49.50	215A	3.00	861	3.00	KC4 KU676			.88	6S7	1.28	128N7CT	en.
1132/	4.95	217C	4.95 2.95	864	69	ML100	105.00		1.06 1.06	6S8GT	1.28	12SO7 12SO7GT 12SO7GT	.60
1N21	.59			864 865 866A 868	. 2.98	MI 502	300.00	2E5	1.98	6SA7. 6SA7GT	.66	12SR7 12SR7GT	.39
1N23. 1P22 1	59	227 A	3.95 90.00	868	1.95	MR4	. 90.00	2V3G 2X2A	1.25	6SC7	.66 .72 .49	12X3	.98
1024	2 00			868 869B 872A 874 876	2.95	N R4 OK59 OK60	. 39.50	3A4 3A5	.39 1.39	6SC7 6SD7GT 6SF5	.66	12Z3 14A7/12B7	88
2AP1	1.95 3.95	249C. 250R 250TH	7.95	874. 876	. 2.49	OK62	. 39.50	3A5 3A8GT 3B7	1.98	6SE5CT	73	14AF7/XXD	88
2B22. 2C22.	5.35	250TH	19.50			REL21	. 4.25	31)6	.36	6SF7	.80	14B6 14B8	.88
2C26A 2C34	.75	252A	4.95	879 884 885	1.49	RK12	. 3.95	3Q5GT	.96	6S17	.39	1405	.88
20.40				902P1	7.95	RK25	2.95	3S4 3V4	.80 .80	68 17CT	6.6	1460	.72
2C44	7.50 1.75	274A 274B 282A	9.95	905	. 11.95 2.95	RK34	98	5AZ4 5R4GY	.50 1.15	6SK7 6SK7GT 6SL7GT	.66	1417	.00
2G46. 2D21	7.30	301A	. 4.95			RK59	. 3.95		1.28	6SN7GT	.88	14117	88
2E22	1.50	304TH	1.49	931A 950 953B	1.06	RK60	79	5U4G 5V4G	.96	6S07GT	.69 .60	14N7	1.06
2E25	4.25	305A	4.95			RK69	1.95	5W4GT	1.06	6SR7GT	.72 .72	1407 14R7	.88
2E30	3.95 2.49	310	1.98	956	75	RK73.	. 3.95	5Y3GT	.42	6SS7	.66	1457 14W7	1.06
2J21A 1 2J26 1	14.95 14.95	307A 310 311 A 316A 322A	120.00	957 958A	75	TZ40	2.95	5Y4G 5Z3	.60	6U5 6G5	.88	14X7	1.06
2J32 2	24.95	327A	4.90	959	75	UX6653 V70D	. 3.95	724	1.06	6U7G 6V6	1.28	14X4 14Y4	.88
2333	24.95 24.95	338A 350/A/B	4 95	1000 SPEG.	24.95	VR75	98	6A3 6A6	1.28	6V6GT	.80 .88	19T8	1.28 1.06
2J37 2	24.95	353A	- 4.95	1000T 1608	. 9.95	VR78 VR90		0A7	.80 .80	6X4 6X5GT	.60	22	1.28
2JB51	37.50 4.95	36845	4 05	1611	75	VR92	75	6A8GT 6AB7 1853	1.06	6Y6G	.96	24A 25A7GT 25AC5GT	1.16
2K25 2	25.00 24.95	371 A	. 2.95 . 7.95	1614	. 1./5	VR105 VR150	75	6AC5GT	1.16	6ZY5G 7A4/XXL	.88 .72		.00
3AP1 3B22	4.95	393A 394A 417A	7.95	1619	75	VT127A	2 11 10	6AD7G	1.16	7A5	.72 .72 .72	25 Y 5 25 Z 5	1.16
3B23 3B24	4.95	4171	24.95	1621 1622	1.75			6AG7	1.06 1.28 3.90	7A7	.72 .72	257.6GT	.60
3B25	1.70	434A	. 3.95	1625	. 49		14.95 4.95	6A 15	.99	7A F7	1.06	27 28D7	.60
3HP1	3.95	450'I'H 503	.195.00	1627	7.95	WL616	. 150.00 . 105.00	6AK5 6AK6 -	1.56	/AG/	.88	30	.39
3C21 3C22 1				1629	. 4.95	WL619.	49.50	6AL5 6AL7GT	1.06	7B4	.88	31 32 32L7GT	1.28 1.28
3C24	4.95	575A	14.95	1630	7.50	0A2. 0A3/VR75		6405	.80	7B5 7B6	.72 .72 .72 .72 .39 .72	33	.39
3C30				1636 1638		0A4G	1.06	6AQ7GT	.72 .88	7B7	.72 .72	35 51	.39 .39 .80
	3.95	702 A	4.95	1641 1642	.79	0B2. 0B3/VR90	2.05 .75 .75	6AS5	.66 .80	7C4/1203A	.39	35A5	.72
3E29	4.95	705A	2.95	1642 1644 1654	1.49	0B3/VR90 0C3/VR105 0D3/VR150	.75	6AU6	.60	7C6 7C7	.72	35B5 35L6GT 35W4	66
3FP7 4-65A 1		706CY	24.95	1665 1851		024	. 88	6AV6 6B4G	1.28	7E5/1201	1.06	3514	.46 .72 .72
4-65A 1- 4-125A 2- 4-250A 3	7.50 7.50	707A/B 708A	. 24.95 7.95	1852	1.06	0Z4G 01A	.88	6B6C	1.56	7E6	.72	35Z4GT 35Z5GT	.60 .50
4A1	1.98	709A	. 9.95	1963	95	100	.72	6B7	1.28	7F7 7F8	1.06	36	.39
4B24 4C35 4J26 110	4.95	710A	1.65	2051	1.17	1A4	1.28 1.56	6B7 6B8 6B8G	1.28 1.28	7G7/1232 7H7	1.06	37	.39 .39 .39
4J26 11	0.00	715A/B	9.95	5514	4.95	IA5	1.28	6BE6	.72	7.17	1.06	39/44 41	.39
5AP1	4 95	715C	. 24.95	5562	10.00	1B3GT	1 49	6BG6G	1.92	7K7 7L7	.88	42	.66
5BP1	2.95		34.95 4.35 7.95	/173		1B4 1B5/25S	1.56	UDJU.	.80	7N7 7O7	.88	43 45 4575GT	.66
		723 A B	7.95	8003 8005 8008	. 4.95			6C4	.66	7S7	.88 1.06	45Z5GT	.72 1.06
5CP1 5CP7 1 5D21 29	3.95	724A/B 725A	24.95	8011 8012	2.95	1C6 1C7G 1D5G 1D5GP	1.28	6C5GT	.66	7W7	1.06 1.06	47	.96 1.56
	3.95	750T1	49.50			1D5GP	1.56	6C8G 6D6	1.28	7X7/XXFM. 7Y4	1.06	50A5 50B5	.88 .66
51.P1 11				8016	3.95	1D8GT	1 56	6D8G	1.28	7Y4 7Z4 10	.72	50B5 50L6GT 50Y6GT	.66 .72
6C21	4.95	802 803 804	2.95 8.95	8027 C5B		1E7GT		6F5 6F5GT	.66	124	.69	53	1.06
6Q5G i		804	12.95	C6A	. 9.95	1F5G	1.06	6F6 6F6GT	.80	12A6 12A6GT	.39	56 57	.72 .80
7BP7 4 7EP4 17	4.95 8	805 806 807	17.50	CEO72 CK1005	1.95	1G4GT	1.56		1.06	12A7 12A8GT	1.28 .80	57 58 70L7GT	.80 1.56
7GP4	9.40	808 809	2.95	CK1006	69			6F8G 6G6G	1.28 1.06	12A8G1 12AH7GT 12AL5	.88	71A	.80
9LP7 4		810	. 7.95	CK1090 EF50	79	1H4G		6H6G Г	.60	12AT6 12AT7	1.06	75	.66 .66
10101 4	4,70 8	811 812	2.45	EL3CEL225	1.95	1H6G.	1.28 1.28	6J5GT	.54	12AU6 12AU7	.80	77 78	.66
10HP4 49	.69 8	812H	. 8.95	F123A	12.95 22.50	1J6GT	.80	6J6	1.16	12BA0	.72	79	.66 .88
12DP7 14		814	3 95	P 000	150.00	1LA4 1LA6	1.06	6J76J7GT	.80	12BE6 12C8 12F5GT	.72	80	.46
12GP7 14 12JP4 60	4.95 8	815 316 322	1.19	FG27A FG81A	9.95	11.B4 11.C5	1.06	6J8G 6K5GT 6K6GT	1.28		.72	02	1.06
12JP4 60 15AP4 125 15E 1	5.00 8	326 327R	.69	FG105	. 19.95	1LC6	1.06	6K6GT	.60	1215671	.39	83 83V	1.06 1.28
15R 1 20AP4 270	1.50	828. 829/A/B	6.95	FG172A FG238B	160.00	11.D5 1LE3	1.06	6K7 6K7G1	.66	12J7G 12J7GT 12K7GT	.80	84/6Z4 85	.72 .88
23D4	.49 8	829B/3E29	4.95	GL146 GL207	11.00	1LG5 1LH4	1.06	6K8 6K8GT	.96	12K8 12K8GT	.88	89	.72
23D4 45 SPEC 75TL 3	.49 8 3.95 5	330 330E	2.95	GL559 GL605	5.35	1LN5 1N5GT	1.06	01.5G	1.06	1207G1	.72	89Y 117L7GT	.39 1.56
	2.95 8	332/A	4.95	GL697	150.00	1P5GT	1.06	6L6	1.42	12SA7 12SA7GT	.66	117M7GΓ 117N7GΓ	1.56 1.56
100TS 3 102F 4	3.00 8 4.00 8	333A	1.15	HF100 HF200	3.95 17.95	105GT 1R4	1.06	6L6GA	1.16	12SC7	.72	117P7GT	1.56
	.69 8	337	2.50	HY24	1.50	1R5	.80	6L7G	.96 1.16	12SF5 12SF5GT	.80	117Z3 117Z4GT	.60 1.16
120 5	5.95 8	338	.69	HY312 HY69	5.50 2.49	1S4	.96	6N6G	1.56	12SF7 12SF7GT	.80	117Z6GT FN-1000	.96
121A	2.65 8	343	.69	HY75	1.25	1T4	.80	6N7 6N7GT 6P5GT	.96	12SG7	.72	1273	1.28 .88
203R 5	5.95 8	345	60.00	HY115	1 25	1T5GT	.80	6P5GT	1.06	12SH7	.39	9001 9002	.89 .69
204A 49 205B 4	1.50 8	49H	5.95	HY615	1.25	1U5	.72 .88	6Q7 6Q7GT	.80 .72	12SJ7GT	.66	9003	.49
210HF 17	7.95 8	51	75.00	HY1231Z HY1269	5.50	2A5	1.28	6R7	1.06	12SK7 12SK7GT	.66	9004 9005	.49
	.70		14.75	H 1 1209	5.50	2A4G	1.28	6R7GT	1.06	12SL7GT	.88	9006	.49
													_

(ALL TUBE TYPES IN STOCK NOW—SUBJECT TO PRIOR SALE—PRICES SUBJECT TO CHANGE WITHOUT NOTICE)

20% DEPOSIT WITH ORDERS **UNLESS RATED**

NIAGARA RADIO SUPPLY CORP.

160 GREENWICH STREET

NEW YORK 6, N. Y.

Phone Dlgby 9-1132-3-4 All Prices F.O.B. N. Y. C.

YOU DON'T NEED (Frade MONEY TO BUY FROM

500 CYCLE GENERATOR



4KVA 110V. single phase p/f 1 3400 RPM self-contained exciter. DC output 14V. 40A. Designed to batteries. OD 25½ x12" dia. 1½" dia. keyed shaft. Weighs approx. 200 lbs. Light your farm or run your surplus 400 cycle equipment with this unit. Brand new. F.O.B. Everett or Mid-west. \$79.95

50 R.P.M. GEARED HEAD A.C. MOTOR



115V, 60 cy, single phase 3 wire reversible (uses external 3mfd. reversible (uses external 3mfd. cond.) Mfd. by Holtzer Cabot #RBC-3712 Torque 100 oz/in. %" dia. shaft. Net wt. 9 lbs. \$8.95 Brand new. Ea...

16' VERT. ANTENNA

Spring

AMP CRIMPING TOOL

Strips wire and crimps AMP lugs for wire sizes AWG 10 through 22. Cat. #49120. \$2.95 Brand new. Ea.....





2 VOLT **BATTERY**

A cid type dry charged. Plastic case. Fits GE porta-ble radio. Brand case. Fits G ble radio. new. new. \$1.49

VIBRATOR FOR PE-125



\$4.49 Supply used with the BC-223 transmitter. Brand new. Ea. \$1.49



CD-508 CORD

Has PL-68 and 7' 3 wire cord. Also SW-141 and JK-48 jack. 200 Brand new. Ea.. 29c

ERECO BEAM ROTATOR





Features:-110 volt 60 cycle--variable speed -4 tone crackle console—selsyn indication supports 250 lb. beam—weatherproofed—90 day guarantee. Hundreds in use. Dealers' inquiries invited. Net fob Everett.....

STILL IN STOCK

as advertised and illustrated in Radio News (refer to issue indicated). Amplidyne GE #5AM31NJ9A (Sept.)....\$2.95

Chaff Dispenser (Sept.) 2.95
Ballistics Computer #2CH1 (Aug.) 29.95 Transformer 10,000 V. 23MA 115 V. 60 6.95

 Cy. (June)
 6.95

 DC Selsyn System complete (June)
 4.49

 1 Watt Neon Bulb NE-30 (May).....

Satisfaction guaranteed or your Enclose postage. Hundreds of bargains in our money back.

ROSE ERECO 2912 Hewitt Ave. Everett 20, Wash. denser to minimum capacity position.

Adjust oscillator trimmer C_{23} for maximum "R" meter deflection. Change the frequency of the signal generator to approximately 8260 kc. making sure the image appears on the high frequency side.

Return the frequency dial of the signal generator to 7350 kc. and adjust mixer trimmer for maximum. Connect the generator to the grid of the first r.f. stage and adjust the second r.f. stage trimmer C_{10} for maximum. Next connect the generator to the antenna winding and adjust the first r.f. stage trimmer C2 for maximum.

Final alignment is made by connecting an antenna to the tuner and adjusting all circuits for maximum sensitivity on a weak signal.

The gain of this tuner is governed by the first r.f. stage plate shunt condenser Cs. The gain may be increased or decreased by changing the value of this condenser.

Coil difficulties were experienced in this tuner. A connection diagram is supplied with each Miller coil. This diagram shows grid, plate, "B plus," and a.v.c. terminals. Following this diagram resulted in an r.f. gain of less than one for each stage. By reversing the plate and "B plus" leads the gain was normal.

Connect the coils as the circuit diagram supplied with the coils indicates. If the stage appears to have no gain reverse the plate and "B plus" leads. It will only take a minute to make this change if necessary. This statement holds true for all tuners.

The sensitivity of this tuner is 1.5 microvolts with a signal-to-noise ratio of 25 to 1. The image ratio is 2200

Tuning Procedure-20 Meter Tuner

The tuning procedure for this tuner is identical to the 40 meter tuner. The signal generator frequency for alignment should be 14,600 kc. with the main tuning condenser set at minimum capacity. The image frequency will be 15,510 kc.

The sensitivity is 2.7 microvolts with a signal-to-noise ratio of 25 to 1. The image ratio is 180 to 1.

In this tuner the plate shunt condenser C_s is omitted. As the frequency is increased the r.f. gain per stage decreases.

The value of resistor R_{ii} in the 20 meter tuner is 4700 ohms. In the 75 and 40 meter tuners the value is 25,-000 ohms. The grid rectification of the mixer stage due to the injection voltage furnishes bias for the mixer stage allowing the cathode connection to ground.

The r.f. amplifier tubes in the 75, 40, and 20 meter tuners are 6SK7 type. 6SG7 tubes are used in the 10 meter tuner. The higher gain tubes make up for the reduction of gain due to the increase in frequency.

The gain can be increased in the lower frequency tuners by using 6SG7 instead of 6SK7 type tubes. The socket

Columbia

WAREHOUSE CLEARANCE

SALE!

We are moving in the near future and disposing of overstock at rock bottom prices.

HOOKUP WIRE

24 and 22 Ga. solid plastic insulated wire with flame-proof lacquered fibre glass braid in assorted tracer colors. The best at this low price . . .

1000 ft. 24 Ga...\$2.50 spools ONLY 22 Ga...\$3.25

20 Ga. stranded flexible plastic insulated wire, black only . . .

1000 ft. spools ONLY.....\$3.25

Other overstock items at drastically reduced prices . . . 24 to 00 Ga. Send us your requirements.

2% cash discount on all orders accompanied by payment. All shipments F.O.B. Chicago.

Order "Columbia" products from your jobber. If he cannot supply you, order direct.

COLUMBIA WIRE & SUPPLY CO 5734 ELSTON AVE. CHICAGO 30. ILLINOIS



25 WATT P 6L6 Hi Gain AMPLIFIER KIT Francisco. gain with microphone AMPLIFIER KIT
A wonderful buy! Make
up an amplifier worth
\$50 to you. Powerful
enough for auditoriums
scatting 1500 people.
Separately controlled
Mike & Phono inputs.
All parts including drille!
clussis, hardware, solder.
circuit diagram, etc. jack and all parts including



7000 tion

Excellent for ARC/5
A hot item—
bargain priced
1.5 c. 6.3 v 8a,
1.5 v. 50-60 c
000
sula

195
20
Excellent for ARC/5
or 274N; 807 powersupply. 1500vC.T.,
150 ma, 6.3 v 2.5a,
6.3 v 1.6a,
5v3a; 115 v
50-60c pri.

188
5v3a; 115 v
50-60c pri.

FILAMENT TRANSFORMER
TRANSFORMER Excellent for ARC/5
A hot item—bargain priced or 274N: 807

UNIVERSAL TROUBLE SHOOTER—Locates every service trouble. Does everything and guaranteed to do everything we say it will Align padder. Locates dead spots, weak spots, defective parts. Checks gain. All parts including case, test leads, plug. 2½ x8x3°.

PRICES NET F.O.B. OUR PLANT

Write for FREE data, cir-cuits designed by ROBT, G. HERZOG

Universal general co. 365 J CANAL ST. N. Y. 13, WAlker 5-9642

connections are the same if number 3 and 5 tube socket connections are wired together per the wiring diagram.

A test was made using 6SG7 r.f. tubes in the 20 meter tuner. The sensitivity increased from 2.7 to 1 microvolt. The signal-to-noise ratio decreased from 25 to 1, to 12 to 1.

Reception of weak signals improved when the signal-to-noise ratio was 25 to 1 although the actual sensitivity was less. The builder can make this test and satisfy himself there is such a thing as too much gain if the same signal-to-noise ratio is not maintained.

Tuning Procedure—10 Meter Tuner

The tuning procedure for this tuner is the same as the other tuners. The alignment frequency is 29,800 kc. and the image frequency is 30,710 kc.

The sensitivity is 1 microvolt with a signal-to-noise ratio of 25 to 1. The image ratio is 120 to 1.

The image ratio of a single r.f. stage at $29,000~\mathrm{kc}$. may be in the order of 10 to 1.

It will be noted that the image ratio of each tuner does not change uniformly between tuners. This is due largely to the different values of frequency determining capacities shunting the grid coils.

Antenna Connections

The antenna terminals are available at the rear of each tuner chassis. Those desiring optimum operating conditions may connect antennas at this point. Those having individual antennas for each band will undoubtedly improve reception on the higher frequency tuners.

The antenna switch in the main tuner is a compromise between ease of operation and some attenuation in the antenna circuit due to mismatch of transmission lines and switch.

The operator can decide for himself by connecting the antenna through the switching network and directly to the tuner. If the attenuation is less than one "R" in either case, the switching losses are sufficiently low to disregard.

If the antennas are connected directly to the tuners disconnect the antenna lead going to the all-wave tuner switching network.

Dial Calibration

The National MCN dial is extremely simple to calibrate. The plastic pointer has three small holes drilled in it. By using one of these holes as a guide, a needle is used to make each calibration point. Three paper dial scales are furnished with each dial. This means the builder has three chances to make a neat dial calibration.

If the first dial lettering is not satisfactory another dial can be made without recalibrating. Simply place the unsatisfactory dial over a blank dial scale and mark the new dial by forcing the needle point through the first dial calibration points.


First make sure the tuner to be cali-November, 1948 PRAISED BY RADIO MEN . ENGINEERS . MUSIC LOVERS

Newark Radio & Television offers

NEW GENERAL ELECTRIC FM TUNER

Amazing Performancel Sensational Value! Made to Sell for Double Our Low Price! Model XFM-1 \$49.50 Complete with 8 Tuber

For magnificent, high fidelity reproduction and precision tuning this new FM Tuner is superb! Plugs into AM radio or amplifier. Frequency response 50—15,000 cs ±1 db. Ingenious GE "Guillotine" tuning gives high goin and circuit stability. Excellent sensitivity--ideal for distant FM stations ar in "fringe" areas. Covers 88 —108 Mc. Tropic-proofed thruout! Universal 6-tap




power transformer for operation on 103-260 volts, 50/60 cycles AC in 6 steps. Built-in antenna and input for 300 ohm folded dipole. Beautiful hand-rubbed walnut cobinet, 12" dial. Tunes smoothly, easily. 15¾ x 10¾ x 111½" D. Complete with 8 tubes. Shpg. Wgt. 30 lbs. No. A302.



Terrific Television Buy! Tech-Master 630-TK 10" Kit

\$19850

Complete with 30 RCA Tubes including 108P4




This is exact copy of famous RCA 630TS Television set. Contains efficient RCA front end 13-channel tuner — completely factory wired and aligned. Can substitute 12" or 15" tube for 108PA if desired. Dual controls for picture and FM sound, and for horiz. and vert. control. Kit supplied complete with 30 RCA matched tubes, and RCA schematic and service manual, but less wire, solder, and mtg. screws. Shpg. wt. 85 lbs.
Cat. No. A-19752. Your Cost \$198.50 \$39.70 down, 12 months at \$14.03

Hand Rubbed Walnut Cabinet
No. A-19753,....\$42.50

IMPROVED Electro-Tech 7" TELEVISION KIT

\$5950

Complete with 13 channel Tuner, Less Tubes



NEWARK TV ANTENNAS

Cover all 12 TV channels. High and Low frequency arrays use hairpin dipole and reflector elements. 5-ft. alum. mast with hdwre. and instructions. Wgt. 10 lbs.

High Frequency Attachment (for channels 7-12) mounts on any low frequency antenna. Complete with 14" mast and hawre. Wgt. 5 lbs.

No. A30401 \$3.83

FREE! SEND FOR NEW 148 PAGE CATALOG. JUST RELEASED

3 GREAT STORES! Uptown at 115 West 45th Street and Downtown at 212 Fulton Street in NEW YORK 323 West Madison Street in the heart of CHICAGO

MAIL ORDER DIVISIONS: 242 West 55th St., N. Y. 19 and 323 West Madison Street, Chicago 6, Illinois

Hot Radio Values At Sun Radio

CRYSTALS!

All crystals have Army MC harmonic ratings but Sun encloses directions for deriving the correct fundamental frequency in kilocycles.

CRYSTALS WITH A MILLION USES Fractions Omitted

412 413 414 415	422 423 424 425	431 433 434 435	441 442 443 444	451 453 462 466	474 475 477 479	487 488 490 491	496 497 498 501	502 503 504 506	507 508 509 511	512 515 516 518	519 572 523	
416	426	436	445	468	481	492		4				
418	427	437	44ô	470	483	493	4	71 (Ìċ			
419	429	438	447	472	484	494	- 1	4 %	Ţ	ea	ch	
420	430	440	448	473	485	495		I	,	eu	CII	

Crystal Frequency 98.356kc

Easily altered for 100kc Standard. Mounted in low loss 3 prong holder. \$3.89 each

I.F. Frequency Standards 461 111 99c 451 388 464 815 452,777 465,277 each

526,388 527,777 529,166 530,555 531,944 99c each 200 KC CRYSTALS Without Holders 69c 3 for \$2.00

General Use

For Crystal Controlled

Signal Generators 525kc

533,333 534,722 536,111

Assorted Miscellaneous Fractions Omitted 370kc 377kc 384kc 387kc 372 379 386 388 374 380

CRYSTALS

Fractions Omitted 379 386 388 390kc 396kc 404kc 408kc 388 390 391 397 405 409 381 39 405 411 383 39 407 375 376 383 39c each priced at a fraction of the cost of their holders alone

3/4" 51

ne.	394 395	402 403	79c	each
Crys	tals fr	om E	C 6 10	Plugs
2282 2300	2	435	3250 3322	3570 3580
2305	2	532	3510	3945
2320 2350		545 557	3520 35 5 0	3955 3995
2390 2415		202 215	\$	1.29
2430		237		Each

- FOR 522 2045 5910kc 7480 2105 6370 7580 2105 6450 7810 2145 6610 7930 2145 7350 \$1.29 258 Each 2250 Payments must accompany order, Enclose 20c for postage and handling. Minimum order—\$2.00 plus postage. Crystals are shipped packed in cloth bags inasmuch as they are shock mounted. All shipments guaranteed.

CLOSEOUT SPECIALS ON PART KITS

KIT 1 Asstd Mica Condensers—Unmarked
100 for \$1.50
KIT 2 Asstd Resistors 1/2 W-1 W
100 for \$1.00
KIT 3 Asstd Condensers—Tubular Bypass 25 for \$1.00
KIT 4 Asstd Condensers—Electrolytic
25 for\$2.00
KIT 5 Asstd Potentiometers—with or without switch
10 fer \$1.00
KIT 6 Asstd Ballast Tubes—Line Bullasts
10 fpr\$1.00
KIT 7 Octal Sockets—Wafer 25 far\$1.00
KIT 8 Octal Sockets—Plastic with Flange
20 for \$1.00 SPECIAL! All 8 Kits for \$9.00
SPECIAL: All 6 Kill 10 37.00

TA12 Bendix Transmitter, New	\$39.95
Used	29.95
BC1068A Radar Television Recvr—Used	39.95
P20 Magnetic Headphones—New	
T17 Microphones, New	
TS13 Handsets. New,	
BC1072A-150-210 MC Wavemeter, New	14.95
BC645-VHF Receiver Trans. New	14.95
SCR195 Walkie Talkie. New	59.95
BC728A 6 Tube, PB, 2-6 MC Receiver, used	
with 4" speaker	9.95
2 R g-15 V DC Panel Meter Simpson	2.97
2'5 0.40 V DC Panel Meter Triplett	2.97
378 0.300 V DC Panel Meter Sun	

* TERMS: All items F.O.B., Washington, D.C. All orders \$30.00 or less, cash with order. Above \$30.00, 25 per cent with order, balance C.O.D. Foreign orders cash with orders, plus exchange rate.



brated covers the desired frequency range. The only test equipment necessary for the calibration is a frequency meter. If the builder does not have such a piece of equipment it can undoubtedly be borrowed for the short time necessary.

First calibrate the dial every 100 kc. Identify each needle mark lightly with a pencil. Make sure the mark can be erased easily. Next calibrate every 50 kc. and identify these marks. Next calibrate every 10 kc.

Remove the dial and ink each needle mark by making a small dot. The 100 and 50 kc. points can be identified by a larger dot or line.

It is only necessary to identify the 100 kc. points with numbers. Since the dial scale is paper it can be numbered on a typewriter.

During the actual calibration, the dial assembly must be securely mounted to the chassis. The temporary dial mounting in the photograph is not satisfactory for this operation.

The dial calibration will be accurate within the ability of the operator to read it, taking into consideration the accuracy of the frequency meter used for calibration.

Frequency Drift

The frequency drift of the tuners is extremely low. The plate voltage for both the oscillator and mixer is regulated by the VR 150 tube on the power supply chassis. Oscillator plate voltage is low (approximately 70 volts).

Due to the low temperature rise in the tuners, frequency drift problems are minimized and the actual drift is considerably less than in the average communications receiver.

Although the tuners were designed for a specific application it is possible to make slight modifications and use the tuners in place of the r.f. end of existing receivers.

If an existing receiver lacks gain or has a high noise level when the audio gain is wide open with the antenna shorted, a marked improvement in reception will result by building one of the tuners.

The receiver power supply can furnish necessary plate and filament volttage to operate the tuners. If the receiver does not incorporate voltage regulation, the addition of a VR 150 is recommended but not absolutely necessary. This will simply improve frequency stability.

Five turns of number 36 wire wound close to the first i.f. grid coil in the receiver will be required to connect the tuner i.f. output to the i.f. section of the receiver.

Circuit connections necessary to connect a tuner to a receiver will vary with each make of radio. It is impossible to make a general circuit diagram that will work satisfactorily in each case.

Those having adequate receiver experience will have no difficulty in making such connections. Those lacking such experience should not attempt it.

(To be continued)

TELEVISION BARGAINS AT GREEN

Television Condensers—Paper Tubular

.05 6000 W. V	DC	1½Dx3%L	4 for \$2.76
.005 6000 W. V	DC	1Dx2½L	4 for 1.80
.001 6000 W. V	DC	13x1%L	4 for 1.80
.05 6000 W. V .005 6000 W. V .001 6000 W. V .0005 6000 W. V	DC	%x1%L	4 for 1.80
Those units are	designed	and enginee	red especially
for use in the T.	V. circuit	s. Low P.F.	mi-insulation
ResHi-Operatin			
FIXED TUNED	30 ALG 0 Maisa 0	ega cycle 1. ov pass conde	nser © n o
Xformers, W/10 and mtg. Small	, compac	t. 6 for	91,00
VHE CICNAL	CENER	ATOR 150-99	OMe uncali-
brated w/carryin portable—less ba	g case-	schematic—	\$11.95
portable-less ba	tteries.	New	
300 Ohm Twin 1		100 5	 \$2.45
300 Ohm Twin l	eau—new	Too toot pa	
Peaking coils—1	00 Micro	henries Esol	, 10c
reaking cons-1	oo Jircio	dentites. Each	
500K-Sound Vo 8500-Ohm ww-	oi, contro	n-w/switch.	350
8500—Ohm ww- 1500—Ohm—focu	-contrast	control	350
6 Mfd.—600VDC	-oil-S	orague—New,	each IUC
.03 Mfd-7500VI	DC—oil—	G.E. Pyrano	L &1 0E
.03 Mfd—7500VI New			91,00
Magnal socket ((11 Pin)	for $5^{\prime\prime}$ or $7^{\prime\prime}$	C. R. SOc
Tube			
9" RCA—C. R. '	Tube 9JP	1-Octal Base	• 63 UU
**(**			
SP 10 Pos.—7	neck—E	otary SW-1	n control pox
w/other parts—c removed	iecks eas	ny added or	\$1.00
Specia	al Hi '	Volt Rect	ifiers
			¢1 75
1B3/8016. New,	each		91110
			506
2x2/879. New,	each		
Telev	vision	Transform	ners
2700V RMS-2 M	Iil.		

rz IMMEDIATE delivery

Send Check or M.O., include postage and insurance.

New Bulletin off press—write

GREENWICH SALES CO.

.6 Amp. 1.75 Amp.

2.5V

\$4.50

New York 7, N. Y.

2 TUBE AMPLIFIER Complete with

35Y4 and

SHURE PICKUP ARM 12.59 each

4" PM SPEAKER with OUTPUT TRANSFORMER....... 1.49 each

PHONO MOTOR

Less turntable.......\$1.49 each

4 PRONG 6V VIBRATORS...... \$ 1.29 each

6 FOOT AC CORDS......121/26 each

\$15.95 VALUE POP-UP TOASTERS

1/2 meg. volume controls with switch.49c each

2 gang super condensers 456 K.C. . . 45c each

We Buy and Trade Test Equipment



608 West Randolph Street Chicago 6, Illinois Dept. N-11

HEARD THROUGHOUT THE WORLD





GET THE ENTIRE SIGNAL

. . . from 50 to 15,000 c.p.s.

with a CINAUDAGRAPH CINAXIAL SPEAKER

Designed expressly for F.M. and Television, all Cinaxial Models cover the range from 50 to 15,000 c.p.s. Alnico 5 magnets are used throughout. Bridging networks are built-in.

Model CIN-12A: 12-inch low frequency speaker with special 3-inch high frequency speaker. Handles output of 10-watt wide-range amplifier. 8-ohm input. List price for immediate delivery \$27.50.

Model CIN-15B (Med.): 15-inch low frequency speaker (12-ounce magnet) with special 5-inch high frequency speaker. Handles 15-watt output, 8-ohm input. List price \$47.50.

Model CIN-15C (Heavy Duty): 15-inch low frequency speaker (12.5-ounce magnet) with special 5-inch high frequency speaker. Handles 18-watt output, 8-ohm input. List price \$62.50.


Demand the finest . . . Specify Cinaudagraph. Write today for FREE Catalog—Dept. 149H.

Cinaudagraph Speakers

DIVISION OF AIREON MFG. CORP.

SALES OFFICE and FACTORY 1401 FAIRFAX TRAFFICWAY KANSAS CITY-KANSAS

THE NEW
Rauland
MODEL 151
OMNIDIRECTIONAL
FM ANTENNA



- No Special Orientation Required
- Low Standing Wave Ratio
- High Sensitivity & Signal Strength
- All-Aluminum Construction

Has virtually circular horizontal directivity at 88 mc; only slight elongation appears at 108 mc. Affords maximum noise-reducing benefits.

For Brilliant FM Reception

The first and only FM receiving antenna with all these features: 1. Non-Directional Pickup over the entire FM bandfor satisfactory reception from all stations in any location regardless of direction of signal. 2. Higher gain for improved reception at outlying sections of the effective station area. 3. Stable Omni-directional characteristics—unaffected by rain, sleet or age. 4. Can be permanently grounded for protection against lightning. 5. Direct match to standard 300 ohm receivers. 6. Complete with 5-foot mounting mast, adjustable base and hardware. (Also available less mounting mast and base, as Model 150—ideal for use in pairs for increased signal strength and lower noise.)

AVAILABLE AT YOUR DEALER NOW!

Electroneering is our business

SOUND TELEVISION



INTER-COMMUNICATION

THE RAULAND CORP. + 4267 N. KNOX AVE. . CHICAGO 41, ILL.

November, 1948





For Inverting D. C. to A. C. . . .

Specially Designed for operating A. C. Radios, Television Sets, Amplifiers, Address Systems, and Radio Test Equipment from D. C. Voltages in Vehicles, Ships, Trains, Planes and in D.C. Districts.



PEAK SURPLUS BARGAINS SPECIALS FOR THIS MONTH

Brand new Jan 807 tubes ... \$0.99
CD IXIXI MFD ell cond. 1200 volts DCW ... 79
Hammarlund 250 MMF Midget variable. ... 79
CD Mica .002 mmf 3500 volts working ... 69
UTC AC-DC Filter chokes ... 3 for 1.00
CD 16 mfd 450 WV Electrolytics (Can) ... 69



50 MICROAMP METER

This is the exact 20,000 ohm per volt meter utilized in the General Electric Model YMW-IA Lab-Type Unimeter.

Supplied with Schematic

- Supplied with Schematic

 0-50 Microamp Movement ± 2%.

 Knife Edge Pointer.

 4x4½ Inch Bakelite Case.

 Well spread Multi-range Scale.

 Brand New, Individually Checked.

 50 Microamp scale available at \$0.25.





TRANSMITTER

THANSMITTER
425 to 750 MCS.: Contains
10 tubes: (1) 807; (2)
703A; (2) AC7; (2) 6AG7;
(2) 5R4GY; (1) 2x2; (1)
931A. Unit has blower motor and 400 eycle pur supply complete with all tubes,
etc. Easy to convert for
many uses. BRAND NEW \$19.95 ea.

SOLA CONSTANT VOLTAGE

AMERTRAN FILAMENT TRANS

5.25 volts at 21 amps. plus 2x7.75v at 6 amps. Pri. 110v 60 cy. H.V. Ins. 6"x5½"x4½"...\$7.75

STANDARD "METERS" BRAND NEW

2" 0-5 ma Basic.\$1.95	3" 0-75 amp AC \$3.95
2" 0-1.2 ma 2.95	3" 0-2 ma DC 3.95
	3" 200-0-200 V
2" 150-0-150 microamp 3.49	DC 2.95
2" 0-30 amp DC. 3.49	3" 0-1 ma DC 3.95
2" 0-1 ma Basic. 2.95	3" 0-20 ma DC 3.95
3" 0-50 amp AC, 4.95	3" 0-15 ma DC 3.95
3" 0-80 ma 2.95	3" 0-150 V AC 3.95
3" Running Time 110 V.	60 cycles\$7.95

HIGH CURRENT PLATE TRANSFORMERS | 115/230 V, 25/60 cycle primary. Secondary de-livers 820 volts C.T. at 775 mills. 6½"x6½"x7". Fully shielded. Wt. 36 lbs. Only \$7.95 each—2 for \$14.50

FILAMENT TRANSFORMER

5 volts at 15 amps. Pri. 110/220 volt, 25/60 cycles. Fully shielded, 4½"x5"x5½". Wt. 10 lbs. \$3.75 each—2 for \$6.80

OIL CONDENSERS

11	mfd	250 vac.	\$0.85	I mfd 5000 vdc.\$4.50
5	mfd	150 vac.	.49	.I mfd 7500 vdcl.95
F	mfd	600 vdc.		.1/.1 mfd 7 kv dc 2.25
2	mfd	600 vdc.		4 mfd 8 kv dc19.95
4	mfd	600 vdc.		.01/.01 mfd 12 kv
3/3	mfd			dc 5.75
10	mfd	600 vdc.		.005/.01 mfd 12 kv
14		600 vdc.		dc 5.50
2	mfd	1000 vdc.		.03 mfd 16 kv de 5.75
4		1000 vdc.		.65 mfd 12500
15		1000 vdc.		vdc12.95
2		1500 vdc.		
1		2000 vdc.		.75/.35 8/16 kv
3		3000 vdc.		dc12.95
2	mfd	4000 vdc.	5.50	.02 mfd 20 kv 7.95

GENERAL RADIO VARIAC 2 KVA
Model 100 Q, 110 v, 60 cy. Inp. 0.135 v, out. 18
amps \$39.50
Precision 15 Meg. 1% Accuracy Resistor. Noninductive, 1 watt. hermetically sealed in glass,
39c each: 10 for \$3:50.

CHOKE BARGAINS

8 henry 75 ma 230 ohms\$	0.59
8 henry 160 ma 140 ohms	1.39
10 henry 200 ma 150 ohms	1.95
1.5 henry 250 ma 72 ohms	.60
10 henry 350 ma 60 ohms	3.75
6 henry 550 ma 30 ohms	4.95
4.3 henry 620 ma 42 ohms	4.95
10 henry 750 ma 95 chms	1.50
a a a a a a llamatically control 110 y co	

AMERTRAN PLATE TRANSFORMER



IE IHANSPUHMEH

1500-0-15500 volts at 600

ma. Pri. 110/220 volts

50/60 cycles in 2 separate
windings. Built to rigid
Navy specs. by Amertran.

Suitable for broadcast
transmitters. Induction
heating. etc. Size 8x8½

x7 S.W.T. 75 lbs. ONLY \$32.50

If not rated, 25% with order, balance C.O.D.—Minimum order \$3.00.

PEAK ELECTRONICS CO. WASHINGTON STREET, DEPT. MR NEW YORK 7, N. Y.

Sweep Generators

(Continued from page 48)

voltage of the scope itself and adjust the fine-frequency control (on the scope front panel) until a stable pattern is obtained.

The sweeping rate in nearly all sweep generators is 60 times a second, set by the local power line.

It was stated at the outset of this discussion that sweep generators designed for television sets used either a sinusoidal or a single saw-tooth sweep. Now, many of the sweep generators designed for AM and FM set alignment use the double saw-tooth sweep shown in Fig. 13 and yet none of the television sweep generators have this common type of sweep. The reason is due to the non-symmetrical response pattern that is characteristic of video i.f. systems. See Fig. 14. The double saw-tooth sweep produces a double pattern on the screen and by using this sweep, we would obtain either the double pattern shown in Fig. 15A or the double pattern shown in Fig. 15B. In either instance, the serviceman would be hampered in his alignment work. Hence, only sinusoidal and single saw-tooth driving voltages are employed in TV sweep generators.

That a double image or pattern is produced when a double saw-tooth driving voltage is employed can best be illustrated by an example. Suppose that in a generator employing this type of sweep voltage we set the front panel dial for a mid-frequency of 23 mc. with an over-all sweep of 6 mc. This means that the generator signal output will go from a low of 20 mc. to a high of 26 mc. In one complete cycle, the signal generator will go through this range twice, as shown in Fig. 13. Now, if the circuit being aligned possesses the response curve shown in Fig. 14, two complete patterns will appear on the scope screen. The patterns may appear side by side, as in Fig. 15A, or else superimposed, as in Fig. 15B. The first double pattern, Fig. 15A, will be obtained if the beam in the scope moves at one-half the frequency of the double saw-tooth wave. On the other hand, Fig. 15B will appear when the beam moves at a frequency equal to twice the double saw-tooth wave. In the latter case, one pattern is traced out, then the beam retraces rapidly to the left-hand side of the screen and the second pattern is traced out. When the response curve of the circuit under test is symmetrical, both curves blend together. However, because we have a non-symmetrical pattern in television i.f. systems, the two patterns can not be made to blend.

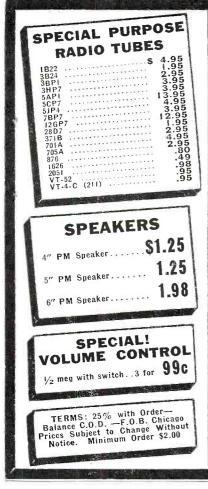
The following facts, in summary, should be kept in mind when using sweep generators with television receivers.

- 1. Determine the type of driving voltage employed in the sweep generator.
- 2. If it is sinusoidal, do not use the internal deflection system of the scope itself. Instead, obtain a sinusoidal voltage from the generator and connect this to the horizontal input terminals of the scope.
- 3. Adjust the phase control to obtain a single pattern.
- 4. When the generator uses a single saw-tooth wave, the internal deflection voltage of the scope can be used to drive the beam across the screen. In this case, the serviceman may tap off some of the saw-tooth voltage from the generator and apply it to the scope terminals marked "EXT. SYNC."

Captain R. J. "Mike" Gibbons, a senior pilot for United Air Lines, and Robert W. Ellis, chief of mechanical service for the company at Seattle, both amateur radio operators, often get together off-duty to contact hams within the company. Since the two are neighbors, Captain Gibbons frequently stops by after a late trip to pick up news along the company's short-wave grapevine.




RADIO & TELEVISION NEWS







Nickel-plated brass sleeve



ALL ADC JACK PANELS NOW CONTAIN THESE NEW ADC JACKS

Now · · · You Get ALL THESE BENEFITS

Greater Strength & Rigidity!

See your jobber or write today for ADC Catalog.

- Less Corrosion!
- Better Contacts!

Longer Life!

Audio DEVELOPMENT CO. 'Audio Develops the Fines 2845 13th AVE. SOUTH . MINNEAPOLIS 7 MINN.

The new streamlined design of ADC Jacks uses heavier gauge metal for greater strength. The frame is die-formed and press-welded for utmost rigidity and dimensional accuracy.

Silver-alloy contacts and genuine Nickel Silver springs guarantee corrosion resistance, even under the most humid conditions.

All the way through, the new ADC is a better jack! If you require top quality and precisionmade components, ADC Jacks merit your first consideration.

5" WIDE BAND OSCILLOSCOPE

FOR TELEVISION AND LABORATORY WORK

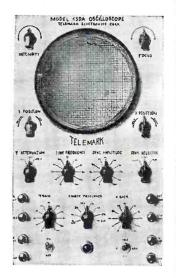
Complete

- Usable bandwidth 2 cycle to 1 MC
- Bandwidth at 3DB down 8 cycles to
- Frequency compensated attenuators
- Identical vertical and horizontal amplifiers
- Sensitivity .18 rms volts/inch
- Intensity modulation input
- Grey cabinet with Aluminum panel

A MUST FOR ALL SERVICEMEN IN THE TELEVISION FIELD

25% DEPOSIT WITH ORDER BALANCE C.O.D.

For additional information write to:



TELEMARK ELECTRONICS CORPORATION 325 TROY AVE. BROOKLYN 13, NEW YORK

Lake Can Deliver TELEVISION KITS AND RADIOS

1. New 7" tube TELEKIT with latest approved cicuits, 13 channel factory pretuned Tuner. I.F. coils provide maximum gain and picture definition. EASY Specially Fitcher less fullows 100 BOOK.

Specially Fitcher less fullows 100 BOOK.

New 10" tube TELEKIT, same as above but using 10" picture tube. Less tubes of the second five fit of the second fit of t ALLIGATOR PORTABLE CABINET. For any changer, 171/2"X171/2" X10". Cutout for 8" \$75.00 2.50 9.00 SPEAKERS SPEAKERS

450 ohm

PM with 50L6 output transformer

2750 ohm or 450 ohm with
50L6 output transformer

Permatic Speaker

PM VERY SPECIAL

PM 1000 ohm or 1800 ohm.

PM 1000 ohm or 1800 ohm. \$14.00 1.39 13,00 5 " 1.59 .49 1.39 3.25 15.00 4.50 13.00 30.00 50.00 53.00 500M Chgo. Tel. Vol. Cont. & Sw. 500M Chgo. Tel. Vol. Cont. & Sw. 3" shaft.
All other sizes Vol. Cont. & Sw. 3" shaft.
All other sizes Vol. Cont. & Sw. 500M of the state of the stat \$3.50 .59 5.50 .69 6.50 .40 3.75 .39 3.75 .85 8.00 16.50 17.50 68" Auto Aerial 3 Section one
Cowl
68" Universal Mount 3 Section
Auto Aerial
8 watt AC Ampliner with cover
using tubes No. 6X5, 616, and
6SC7. Less tubes. 1.49 14.00 16.00

Lake Radio Sales Co.

Write for our new 1948 Illustrated Catalog

615 W. Randolph Street DEPT. A Chicago 6, III.



PARTS JOBBERS ARE SWITCHING

TO THE COMPLETE SCIENTIFICALLY BALANCED ECONOMY-PRICED PEERLESS TRANSFORMER LINE

Here's the line to live with, to do business with! Built to the industry-honored standards of the famous Altec Lansing leadership in design, Peerless is the coming leader in transformer replacements. Stock Peerless!

AGGRESSIVELY ADVERTISED

in Electronics, Radio News, Audio Engineering, Elec. Equipment, Elec. Manufacturing!

EYE-APPEAL PACKAGING

improves the appearance of your salesroom, actively sells your Peerless transformer stock. Transportation will be prepaid anywhere in the U.S. on orders totalling 100 lbs. or more.

PEERLESS ELECTRICAL PRODUCTS DIVISION



6920 McKinley Avenue, Los Angeles 1, Calif. Frazar and Hansen, Ltd. 301 Clay Street, San Francisco 11, Calif. Exclusive Export Agent

"ELECTRIC EYE CIRCUITS AND RELAYS IN THEORY AND PRAC-TICE" by A. Edelman. Published by Eby Specialty Sales Co., New York. 36 pages. Price \$1.00 paper.

For years servicemen have been augmenting their income by building, installing, and servicing photoelectric relay equipment. Undoubtedly more of these technicians could enter this lucrative field with suitable training.

This book answers many of the questions about electric eyes that the engineer, electrician, technician, serviceman, inventor, experimenter, and student have been asking for many years. The text covers such subjects as light sensitive elements, light projectors, optical systems, photoelectric amplifiers, relays, stability, permanence, maintenance, power supplies, and typical photorelay circuits. The discussion has been confined solely to photoelectric devices.

Fifty diagrams have been used to illustrate the text material. A variety of circuits have been diagrammed covering various operating conditions and applications.

The book is written in non-technical. easy-to-understand language and should prove of value to persons interested in the rapidly expanding field of photoelectric equipment.

"LISTENING" by Albert N. Williams. Published by The University of Denver Press, Denver. 152 pages. Price \$2.75.

This book is a compilation of a series of essays by one of broadcasting's most interesting and interested critics.

For years Mr. Williams has been "the voice crying in the wilderness" although now many columnists have entered the field as "radio critics." These essays while not unfriendly manage to hang the sword of public censure over the heads of the broadcasters by a very delicate thread.

Much of the material is howlingly funny but the point under discussion is well made and the quip doesn't detract from the question. Readers seeking technical information on radio won't find it here, but the listener, which means most of us, will find plenty of meat to digest for the future of radio is hanging in the balance whether we like to admit it or not.

"ELECTRON-OPTICS" by Dr. Paul Hatschek, translated by Arthur Palme. Published by American Photographic Publishing Company, Boston. 180 pages. Price \$3.50. Second Edition.

* * *

This is a fundamental text on the science of electronics written for the layman and the student. No mathematical knowledge is required to understand the author's complete and simplified explanation of such phenomena as electricity flowing in a

RADIO & TELEVISION NEWS

vacuum, the recording beam, the nature of a light beam, refraction and the optics of image formation, photometric optics, lenses produced by electric and magnetic fields, the motion of electrons in the magnetic field, elementary and applied optics, resolving power and limit of enlargement, the television tube and the recording tube, the principles of amplifying tube design, electron multipliers, light-controlled multipliers, and voltage-controlled multipliers.

Two new chapters dealing with later developments and the shape of things to come have been added by the translator and Dr. Walter Hausz of General Electric Company.

The text is well and interestingly written and persons seeking a "speaking" acquaintance with electronics are invited to investigate this book. Numerous line drawings and photographs add clarity to the textual presentation. -30-

MIDWEST VIDEO NET

NETWORK television reached the Midwest late in September with St. Louis, Chicago, Milwaukee, Toledo, Detroit, Cleveland, and Buffalo linked by Bell System coaxial cables and radio relay systems.

By the end of the year, the Midwestern network will be linked to the East Coast Network, making it possible for one program to be broadcast by television stations connected to the hookup from the Atlantic Coast to the Mississippi River.

Service is provided in both directions between St. Louis, Chicago, Toledo, Detroit, and Cleveland and branches carry programs to Buffalo and Milwau-kee. The television channels are furnished by coaxial cables, with the ex-ception of the Toledo-Detroit and Chicago-Milwaukee links where radio relay systems are employed.

Work on the coaxial cables in the Midwestern network began in May, 1946, with the laying of the Buffalo-Cleveland cable. The Terre Haute-St. Louis cable project was started before the war but its completion was delayed until 1945.

Work on the Chicago-Terre Haute and Cleveland-Toledo sections was begun in February, 1947. In August of that year, the Chicago-Toledo segment was started. All cable segments have been in use for long distance telephone service for some months, while additional channels were being equipped

for television transmission.


Construction of the radio relay systems in the network was begun during the spring of this year. Three intermediate towers were built between Chicago and Milwaukee and two between Toledo and Detroit. Terminal equip-ment was installed at the Michigan Bell Telephone Company building in Detroit, the Ohio Bell Telephone Company building in Toledo, the Illinois Bell Telephone Company's long distance center in Chicago, and at the Wisconsin Telephone Company toll building in Milwaukee.

The Eastern television network now in operation includes Boston, New York, Philadelphia, Baltimore, Washington, and Richmond. The New York-Boston route is radio relay, the remainder is coaxial cable.

make henry your hallicrafters headquarters

COMPLETE STOCKS

Henry has everything in the ham field




QUICK DELIVERY

Shipments 4 hours after receipt of order

Hottest ham performance ever at this price. All essential ham frequencies from 540 kc to 108 Mc. In the band of 44 to 55 Mc, wide band FM or narrow band AM, just right for narrow band FM

reception is provided.....

\$189.50



SX-42 Greatest continuous frequency coverage of any communications receiver-from 540 kc to 110 Mc. Six bands; AM, FM, CW. Combines in one superb unit a top-flight standard and VHF communications receiver; standard short wave and FM broadcast receiver. Finest Hallicrafters \$295.00 equipment.

HENRY RADIO STORES

11240 Olympic Blvd. LOS ANGELES 25

"World's Largest Distributor of Short Wave Receivers"



RADIO and TELEVISION

Thorough Training in All Technical Phases

APPROVED FOR VETERANS

EKLY RATES DAYS—EVENINGS
RCA GRADUATES ARE IN DEMAND **WEEKLY RATES** For Free Catalog write Dept. RN-48

RCA INSTITUTES, Inc.

A Service of Radio Corporation of America
350 West 4th St., New York 14, N. Y.



CORRESPONDENCE COURSES IN RADIO and ELECTRICAL ENGINEERING

ELECTRICAL ENGINEERING Get good grasp wide electrical network of the course. So simplified anyone can understand quickly. RADIO ENGINEERING Extra fine course in radio, work. Trains you to be super-service main, real vacuum tube technician. Servicemen needed padly. Diploma on completion. Many graduates earning big pay.

WRITE Send postcard for Free Copies of \$25 Either school catalog full details, all \$25 Course about deterred payment plan, experimental kirs, etc.

SIGNAL CORPS JACK BOXES

TYPE BC-1366M



Each box contains Mic. Jack, Phone Jack, Vol-ume Cont., 5 Pos. Dble. CCT. Rotary Switch, 11 Contact bayonet plug and receptacle — all mounted in 3-3/16" W x 4-3/8" H x 2-3/16" D, beautiful metal, grey enameled box.

Has many uses in the radio shack, service shop, laboratory, mobile installations, or wherever meter, etc., circuits are switched.

Brand new in original cartons only \$1.00 each postpaid anywhere in the U. S. Special — 6 boxes for \$5.00. Send check or money order. No C.O.D.'s.

THECTRONICANT

5 WAYERLY PLACE TUCKAHOE 7, N. Y. PHONE: TUCKAHOE 3-0044

LOOK at these

3-Post Intermix Record Changer

Made by Seeburg for a prominent manufacturer. Has all the BIG features. 10" and 12" records may be intermixed. Automatic stop turns off changer after last record. Control switch for reject, automatic and manual, 'off' and "start". This is one of



and "start". This is one of the finest changers ever made. Pickup arm complete with Astatic QTM cartridge. Perfect for either replacement or for building your own high-quality record player. Only

MAGNETIC PICKUP ARM

Hi-impedance magnetic phono pickup arm. Has variable adjustment for low record wear. Provides highest quality output. Priced far less \$139 than cost of many inferior units

455 KC I. F. Transformers

A real buy in standard replacement units. 3" x 1% square. Stock up now! **38c** each. **3100 350 38c** only .

SAVE MONEY on PARTS KITS

- (1) 100 asstd. mica condensers; pigtail \$1.95 and lug types. .000005 to .01 mfd . . .
- (2) 40 asstd. push-on knobs for knurled \$1.29

- (3) 25 asstd. 10 and 20 watt vitreous enameled resistors. Values up to \$1.69 (4) 100 asstd. 1/2-1-2 watt carbon resistors. All RMA color-coded. Most \$1.49 ORDER BY KIT NUMBER!

Value of the Year! **100 MICROAMPERE METERS**

Made by Simpson especially for use in famous i-166 Test Set. 100 microamp full-scale deflection; 1000-ohm internal resistance. 3' round bakelite case. Scale is calibrated for ohms, DC volts and AC volts. Complete with diagram for volts-ohm-milliameter. Brand new and worth several times \$550 this low price .

REPLACEMENT FILTER CONDENSERS

20-20 mfd 150 WVDC (4 leads) 48 ceach-10 for \$4.50 8- 8 mfd 450 WVDC (3 leads) 48 ceach—10 for \$4-50

LINE CORD SPECIAL

6 ft. brown rubber cord with brown bakelite plug. Finest quality at lowest cost. Have 'emon hand. 13c each. 10 for

SPEAKER VALUES



5" PM, heavy duty type; 1.47 oz. Alnico 5 magnet; 3/4" voice coil. Rated 5 watts. ONLY \$140 4'x6" PM, Alnico 5, 1 oz. mag- \$1 40 net. Fine replacement speaker

PUBLIC ADDRESS SPEAKERS

10" PM, 18 oz. Alnico 3 mag-net. Rated 10-12 watts \$445 12" PM, 6.8 oz. Alnico 8 mag- \$595 net. Rated 14-18 watts . . .

12' dynamic speaker with 900-ohm field. Rated 15 watts. Excellent tonal response. A bargain \$695

ORDER FROM THIS AD!

Select what you need from the big values listed here—and send your order now! Quantities are limited. Send 25% deposit with order. We ship C. O. D. for balance, all advertised items F.O.B. Chicago. GET YOUR NAME ON OUR MAILING LIST. We carry complete stock PA equipment—BOGAN, MASCO Amplifiers—Shure. Turner Mikes—University Speakers, etc. Write for complete list.



Manufacturers' Literature

Readers are asked to write directly to the manufacturer for the literature. By mentioning RADIO & TELEVISION NEWS, the issue and page, and enclosing the proper amount, when indicated, delay will be prevented.

BROADCAST EQUIPMENT

Federal Telecommunication Laboratories, Inc. has just issued five new data sheets covering three radio links and two pieces of broadcast test equipment.

One pamphlet covers the FTL-10-A 23 voice channel radio link system which is designed primarily for use as a simplex or duplex telephone circuit. The system uses the pulse-time method of modulation with time-division multiplex. The primary carrier of energy is a microwave radio frequency signal utilizing highly directed beams. This publication covers overall operation, general characteristics. terminal equipment, radio frequency equipment, antenna equipment, auxiliary equipment, and installation information. This data sheet has been designated "Radio Links 1."

The second publication, "Radio Links 2" deals with a frequency modulation u.h.f. radio link and covers special features, general details, receiver, transmitter, mechanical equipment, antenna, and technical characteristics. The unit is designated the FTL-11-A.

The FTL-13-A frequency modulation u.h.f. broadband radio link for multichannel telephone service is covered in the third publication, "Radio Links 3." Features, general applications, transmitter, receiver, antenna, application diagrams, and technical characteristics are discussed.

The two publications dealing with test equipment cover the FTL-15-A all-metal dummy antenna for FM broadcast transmitters and the FTL-12-A, a television broadcast transmitter monitor. These pamphlets have been designated "Test Equipment 1" and "Test Equipment 2" respectively.

Copies of any or all of these data sheets may be secured by writing Federal Telecommunication Laboratories, Inc., 67 Broad Street, New York 4, New York. Please request these publications by pamphlet designation and equipment number.

MINIATURE TUBES

A new folder cataloguing the complete RCA line of miniature electron tubes has been prepared by the Commercial Engineering Section of the RCA Tube Department and is now available for distribution.

Covering 64 miniature types, the new folder, MNT-30B, supersedes the Tube Department's MNT-30A and includes sixteen additional types. Complete and up-to-date technical data is provided.

For quick and easy reference, miniature tubes are listed numerically and alphabetically, with short descriptions and metal and GT equivalents of each tube opposite the listings. Tubes are classified by type and function in a simplified chart on the first page.

Complete characteristics on each tube, together with operating conditions for typical use, are provided in a characteristics chart which is arranged for easy reference. Base diagrams furnish a quick guide to terminal connections.

The new MNT-30B Miniature Tube Folder is available free of charge from RCA Tube Distributors.

SOLDER BULLETIN

Points to consider in determining solder grade and size for a given job, melting points, and feet-per-pound of various sizes and grades, together with other information of value to solder users are described in a new solder bulletin just issued by Division Lead Company of Chicago.

Also included are four-color illustrations of the company's unique new "Solder Saver Snap-On Metal Covers" used on Divco one-pound solder spools. The metal spool cover snaps on and off easily. The cover protects the solder from dents and abrasions, keeps it bright and clean, and prevents uncoiling and waste.

Illustrations and descriptive material covering the company's acid core solder with non-liquid flux and the rosin core solder with the rosin dimer flux are also included.

A copy of the bulletin may be secured by writing Division Lead Company, Dept. 208, 836 W. Kinzie Street, Chicago 22, Illinois.

QUARTZ CRYSTALS

A new catalogue covering a complete line of quartz crystal units has just been released by Reeves-Hoffman Corporation of Carlisle, Pa.

The new bulletin, RHC-X, illustrates the variety of crystal holders available for special purpose calibration, mobile, aircraft, commercial, and marine radio use. Featured in this new publication is a small, universal crystal holder with a frequency coverage from 50 kc. to 100 mc.

For a copy of Bulletin RHC-X write to Reeves-Hoffman Corporation, 321 Cherry Street, Carlisle, Pa.

RADIART PROMOTION

The Radiart Corp. of Cleveland is currently using a new counter card to promote its line of Radiart Aerials for

The card displays four of the company's line of aerials which feature

RADIO & TELEVISION NEWS

chrome plate finish and quality leads for noise-free performance. The aerials are weatherproof and will not short out from rain or snow.

Dealers wishing further details on these counter cards should write the company, The Radiart Corp., Cleveland 2. Ohio.

SALES AID

The Electrical Division of Olin Industries, Inc. is offering two new pointof-sale aids for dealers handling the company's new Winchester-Olin interlocked flat cell radio batteries.

An appealing window streamer, in color, features an attractive girl in a bathing suit holding a portable radio, a sales message, and reproductions of the Winchester "A" and "B" batteries.

The second item is a lithographed card, in color, for a counter display. Space is provided for the insertion of a live battery.

Dealers interested in securing these sales aids should address their requests to Electrical Division, Olin Industries, Inc., New Haven, Conn.

RCA SOUND CATALOGUE

The Engineering Products Department of Radio Corporation of America has just issued an 84-page illustrated catalogue listing the company's complete line of sound equipment.

The new booklet is divided into sections dealing with such sound products as microphones, amplifiers, speakers, program control and distribution facilities, and specialty products. Each section, in turn, presents a comprehensive list of products designed to meet needs ranging from those of portable systems to those of giant sound installations.

Concise descriptions of each model include such information as special features, uses, and specifications, as well as photographs and diagrams.

Copies of the new catalogue may be obtained on request by writing Sound Products Section, Engineering Products Department, Radio Corporation of America, Camden, N. J. Please specify the "Sound Products Catalogue #218-P."

AMPHENOL CATALOGUE

The new issue of Amphenol's catalogue A-1 covering AN connectors and fittings is now available to manufacturers and those engaged in procurement of these items for the Armed Services and industry.

Comprehensive in content, the catalogue contains a wide assortment of Army-Navy electrical connectors presented in a simplified manner. Each page gives specifications as to number of contacts, current or wire size, voltage or contact spacing. Illustrations show the assortment of insert arrangements available, and the number and size of contacts and mechanical spacing is tabulated.

AN fittings are presented with information required to make a selection and are indexed in numerical sequence for ready reference, dimensions, and functional diagrams. In-

THIS GRAVY TRAIN Below Wholesale Cost !!! WESTERN ELECTRIC Better Buy 4

You'll Need 10



35 Watt Driver Unit Orig. Govt. Cost \$40.00

8 ohm voice coil will handle up to 55 watts

10 for \$49.50

Built to the highest atandards of electrical and mechanical tolerances to insure peak efficiency and perfect alignment for greater efficiency. A breakdown proof diaphragm of plastic replaces the old metal type. Completely impervious to climatic changes and corrosion.

FULL FREQUENCY RESPONSE

The most ruggred unit ever built, shockproof construction can be used as Iweeter with your wooder one a driver with your own projector. Outdoors or in.

SEND POSTCARD FOR OUR LATEST BULLETIN

TELEVISION SCOOP



\$495 ea.

Wave Trap & Booster Clarifies picture,

Clarifies picture, increases signal strength, helps eliminate ghosts and all external picture interference. Simply hook up in series with T. V. antenna. No power supply required. Housed in beautiful Black Crackle finish all steel case. steel case.

Size: $3\frac{1}{2}$ " x $4\frac{1}{2}$ " x $3\frac{1}{2}$ " with large 3" Black Plastic Rotary Dial.

A sensational buy in quality reflex speakers. Blasting and blarwatts will handle 55 watts safely without blasting. A new plastic diaphram replaces the standard metal type and is unconditionally imperious to climatic hanges and free from atmospheric corrosion. Min. power. Max. coverage. reduces cost of installation. Full frequency response driver unit, ormatic with projector. Excellent for concessions, ball parks, mobile, P.A. work. ing completely

\$1995 ea. 4 for \$75.00

MAKES AN EXCELLENT D. C. GENERATOR

GENERAL ELECTRIC AMPLIDYNES

MANUFACTURED FOR

U. S. Air Forces

INPUT 27Y DC OUTPUT 60 Y 530 WATTS \$495

Shaft app. 1" Dia. ½" Air cooled by removable fan. Unit measures 11¾"x5½" Brand New in Sealed Carrons.

WIRE 15,000 Feet



All Prices F.O.B. N. Y. C .- 20% deposit, Bal. C.O.D.

74 CORTLANDT STREET NEW YORK 7, N. Y.

RADIO ENGINEERING DEGREE IN 27 MONTHS

COMPLETE Radio Engineering Course. Bachelor of Science
Degree. Courses also in Civii
Electrical, Mechanical, Chemical, Aeronautical Engineering, Business Administration, Accounting, Secretarial
Science. Graduates successful. 65th year. Enter Sept.
Jan., March, June. Write for catalog.

TRI-STATE COLLEGE

16118 College Ave. Angoia, Indiana

POCKET TALKIE

REALLY WORKS—talk and hear 2-10 miles or more—FITS IN YOUR POCKET! Uses flashlight batteries. ABOUT SIZE OF 2 PACKS CIGARETTES! Wt. 1 LB.1 (cash, check or M.0.) or pay to so, picture blueprints, instruction book, parts price lat with Datales (ask) or parts price or company of the control of gar Box Transmitter ers
OTOR INDUSTRIES CO., Dept. RW-11, Kearney, Neb

PERFECT XMAS GIFT FOR KIDS YOUNG OR OLD SPEED MOTORS



ONLY \$7.95

Calif. please add 20c for sales tax Plus \$1.00 and shipping

Approx. 11° long of the control of t

MONEY BACK GUARANTEE Pulleys, Mandrels, Belts, Etc., Available,

TROUP ENGINEERING CO. 2221 B Grand Avenue Long Beach 4, Calif.

WINTER SPECIALS

EXCEPTIONAL VALUE

SWITCHES

01111 01120	
SPST AN-3022-2B Bat Handle, Lum. Tip. \$	0.25
SPDT AN-3022-6B One side Mom. Center	
off, Lum. Tip	.25
DPDT Slide Sw. Stackpole 5 A 125V	.15
SPDT Momentary, center off, 6A 125V	
Long Bat Handle	.30
SPDT Center off, #AN-3022-1B Lum. Tip,	
6A 125V	.30
SPST Bat Handle, 6A 125V	.25
SPDT Bat Handle, 6A 125V	.30
DPDT Momentary, center off, 10A 125V	.50
DPST #AN.3023-2, 10A 125V	.45
DPST Momentary, Push Type, 6A 125V	.35
SPST Rotary (enclosed) 6A 125V. 1/4"	.33
	.25
Shaft	
SPDT Phone Switch, 1/4" Shaft	.20
Micro Switch WZ-2RL2T1 normally closed	
each	.50
each	.50

G. E. SWITCHETTES

CR-1070C1C3-B3 normally op	en\$0.35
CR-1070123-C3 normally oper closed CR-1070C103-K2 normally cl	

SURPLUS SPECIALS

Small 110V AC 60 cycles open frame mo-
tor 1/8" shaft, 2700 RPM, 1/70 HP mfg.
by Barber Colmann Co\$2.00
Synchronous Motors: 1/8" shaft 110V AC
60 cycle, 4/5, 1/5 & 1/2 RPM 2.2
Watts, mfg. by Hayden Mfg. Co 2.00
(Specify speed desired)

WIRE WOUND RHEOSTATS

1.1	ohm	50	Watt	with switch \$1.25
6	ohm	25	Watt	
8	ohm	50	Watt	
250	ohm	50	Watt	1.00
2500	ohm	25	Watt	

CONDENSERS & CAPACITORS

Standard Brands

							S	
4	mfd.	2000	٧	DC	liO	Filled	Cond	3.75
10	mfd.	1500	٧	DC	0i1	Filled	Cond	2.95
- 1	nıfd.	2500	٧	DC	0 i l	Filled	Cond	1.25

MISCELLANEOUS PL-259A Coax Connector & Socket silver

Variable ceramicons 4-30 mmf 7-45 mmf	.25
T-1	.23
Telescoping Antenna 7 foot	1.00
Rectifier, Copper oxide, full wave 110V AC	
input, 100 V DC output IA	3.50
Solenoid, 6 V DC complete with plunger	
and mtg. bracket	1.25
Pilot Light Assy, complete with 1/2" jewel,	
white or red, & 6V bayonet socket	.25
Flexible Shaft 81/4" long with spline ends	-25
PL-55 Phone plug with 4' cord	.30
Di-Heptal sockets (less mtg. ring)	.50
2X2 socket	.35
Octal Steatite socket	.15
4 Prong socket	.12
Shock Mounts (Lord) cap. 75 lbs	.60
Stepdown Transformer UTC Type 63823	
220V to 110V, 100 Watts, 60 cycles	4.00
Octal plug	.20
T-17 Microphone with press to talk switch,	
cord & plug	.79
Phantom Antenna, Model A 27	1.25
Foot Switches, 110VEach	1.00
Goggles (Resistal Non-Shatterable)Pair	1.00
Circuit Breakers, 110V 5 Amps. Mfg. by	
HeinemanEach	1.00
Meter Multiplier, 4 megohms, 14 watts	.00000
Mfg. by SpragueEach	1.50

No sale less than \$2.00. All prices F.O.B. N.Y.C. Add 25c to cover postage. 20% deposit required with all orders.

A. M. RADIO SALES CO.

345 Canal St. New York City 13, N. Y.

serts are numerically listed by the Army-Navy numbers and cross-checked by page reference as to available types of shells and constructions.

Requests for catalogue A-1 must be made on your business letterhead. Write direct to *American Phenolic Corporation*, 1830 South 54th Avenue, Chicago 50, Illinois.

MASCO SOUND SYSTEMS

Mark Simpson Manufacturing Company, Inc. of Long Island City, New York has just released its catalogue No. 48 covering the company's complete line of sound equipment.

Included in the 24-page catalogue are amplifiers, portable sound systems, microphone mixers, remote-control amplifiers, mobile equipment, disc recorders, transcription players, musical instrument amplifiers, speaker cabinets, microphones, speakers, magnetic horn units, and accessories.

Complete specifications, application data, and descriptive material is provided for each item covered. A price list is included with the catalogue.

For a copy of catalogue No. 48 write to *Mark Simpson Manufacturing Company, Inc.*, 32-38 Forty-ninth Street, Long Island City 3, New York.

ALLIED'S 1949 CATALOGUE

Allied Radio Corporation of Chicago has just released its 1949 catalogue, a 180-page buying guide to "Everything in Radio and Electronics."

Designated catalogue No. 117, the new publication contains complete listings of radio and electronic parts, test equipment, batteries, p.a. systems, ra-

dios, radio-phonographs, televsion sets and components, recording equipment and accessories, changers and playback equipment, phono motors, amateur equipment, radio builders' kits and supplies, tools, books, diagrams, and a wide variety of other items in the electronics field.

The new 1949 catalogue is available free on request from Allied Radio Corporation, 833 West Jackson Boulevard, Chicago 7, Illinois.

BUSINESS AIDS KIT

Sixteen of the *RCA* Tube Department's most valuable "aids to better servicing" have been combined into a single "Business Aids Kit" now being made available to radio dealers and servicemen through *RCA*, *RCA* Victor, and Cuningham tube distributors.

An 8-page cartoon brochure describes how the service aids package is designed to help servicemen speed up repair work, cut corners, and eliminate some of the "bugs" that bottleneck shop operation.

The brochure lists each of the most common service shop "bugs" and shows how one of the service aids can be used to handle the problem. Included are the company's new "Triple Pindex," the resistor code automatic pencil, the RCA Receiving Tube Manual, the companion quick reference booklet on receiving tubes, the Tube Movement and Inventory Guide, the RCA "Radio Service" decal, etc.

Interested dealers and servicemen should see their *RCA* tube distributor for full information on the "Business Aids Kit."

The Twenty-Fifth Board of Directors of the Radio Manufacturers Association are from left to right (top row) Ray H. Manson, Ernest Searing, E. A. Nicholas, J. J. Kahn, Vice-President R. E. Carlson, Vice-President W. J. Barkley, Vice-President G. M. Gardner, Frank M. Folsom, R. C. Sprague, Larry F. Hardy, and Benjamin Abrams. Second row (left to right) H. C. Bonfig, W. A. MacDonald, Joseph Gerl, Walter Evans, W. R. G. Baker, President Max F. Balcom, Treasurer Leslie F. Muter, Paul V. Galvin, E. Alschuler, F. R. Lack, and G. W. Thompson. The third row includes: H. C. Mattes, Thomas A. White, Ray F. Sparrow, J. H. Stackpole, Vice-President Allen Shoup, Vice-President A. D. Plamondon, Jr., W. P. Hilliard, Allen B. DuMont, G. Richard Fryling, and H. L. Hoffman. The bottom row (from left to right): H. J. Hoffman, Herbert W. Clough, S. Insull, Jr., A. Blumenkrantz, John W. Craig, Executive Vice-President and General Manager Bond Geddes, Gen. Counsel John W. Van Allen, George Lewis, Lloyd H. Coffin, D. Wald, Geo. R. Haase, and H. G. Sparks. This board will serve for term of 1948-49.

TWENTY-FIFTH BOARD of DIRECTORS R.M.A. 1948-49



What's New in Radio

(Continued from page 84)


stub until the point of best signal is

A data sheet and chart of antenna lengths for different bands is available. Write to *Marino Radio Co.*, 203 Greenwich Street, New York 7, New York.

VERTROD ANTENNA

Vertrod Corporation of New York is currently marketing a new series of rod-type, all-channel TV-FM-AM antennas which represent a departure from the dipole theory.

The new unit mounts on the outside of a window where it projects no more



than 45 inches and selects a stronger signal. The unipole, according to the company, has proven effective in cases where rooftop installations are impractical or not allowed, such as in multiple dwellings, private homes, etc.

Each of the rod antennas has a patented adjustable base allowing 180 degree rotation in the horizontal or vertical plane. The rod-type antenna makes a simple, low-cost installation, and is circuited for 300 or 72 ohm transmission lines. Two models (TV-FM and TV-FM-AM) feature weather-resistant aluminum alloy parts. The models differ in the network contained within the hermetically sealed housing.

Descriptive literature and further information is available from *Vertrod Corporation*, 11 Park Place, New York, New York.


CHASSIS PUNCH

The Pioneer Broach Company of Los Angeles is marketing a new chassis punch which cuts square holes in sheet metal and simplifies the job of attaching otherwise "hard to mount" parts by allowing this work to be done in a rapid and easy manner.

The new punch method is not limited to square holes. In addition, angular, rectangular, L-shaped, or any square corner pattern type hole can be cut with precision and ease. It is merely a matter of making combination cuts, if necessary, to achieve the desired pattern.

November, 1948

We're GILDING the LILY!



the NEW, IMPROVED Model 7-B-I, engineered to meet YOUR needs!

Carefully engineered, and manufactured of the finest materials, the ESPEY Model 7-B-I is specifically designed to meet the most exacting requirements for a replacement chassis, and will lend itself to any type of installation. This model is drift-compensated, AM/FM, with 10 tubes plus rectifier. Supplied complete, ready to operate.

Send to DEPT. A-11 TODAY for FREE LITERATURE



In
Indiana
IT'S
Stanton Radio Supply
521 State St.
HAMMOND, INDIANA

RADIO ENGINEERING 27 MONTHS

Intensive, specialized course, including strong basis in mathematics and electrical engineering, advanced Radio Theory and Design, Modern laboratory, Low tuition. Self-help opportunities, Also 27-month courses in Aeronautical, Chemical, Civil, Electrical and Mechanical Engineering, Goy't approved for G.1.'s. Enter Dec., March, June, Sept. Catalogue.

INDIANA TECHNICAL COLLEGE.

FOR BEST UHF PERFORMANCE TROUGH-LINE FRONT ENDS Television—F.M.—Amateur 2-meter

• Model 1 40-220 MC

- Model 2 80-120 MC
- Model 3 140-150 MC
- High gain, low noise factor
- A quality product



65 Glenwood Rd. Upper Montclair, N. J.

187

"America's Best Buy"

12-24 VOLT TRANSFORMER

Just the transformer for the filaments of ARC transmitters and receivers or other surplus equipment. Strap mounting, 110 Volt 60 Cycle Primary Secondary has two 12½ Volt 2½ Amp. winding. Can be paralleled to give 12½ Volts at 5 Amps., or series to produce 24 Volts at 2½ Amps

SPECIAL \$2.95



CRYSTAL PHONOGRAPH CARTRIDGE

L72-A High output crystal cartridge. The best for all around replacement use. While they last.

\$1.49 Each.

10 for \$13.00

SUPER-BUY

100 1/4-WATT RESISTORS 39¢

No kidding, 100 assorted ¼-watt carbon resistors from 10 ohm to 10 Megohm for only **39c.** These resistors are NOT color coded, so use your ohmmeter and save pleaty.



PHONO AMPLIFIER \$2.49

With Tube

1 tube, AC-DC phono amp.
with 117L7 tube. Good tone
and volume for small phonographs. Only ... \$2.49
PHONO. OSCILLATOR with tube. Similar to
the phono amp but an oscillator with a tuning
range from 550 to 800 KC. Priced with 117L7
tube at only \$3.95. Not kits but assembled and

tube at only \$3.95. Not kits but assembled and tested units.
78 RPM standard Phono Motor. \$2.79
Crystal Phonograph pick-up arm 1.98

SPECIALS

50L6 Output Transformers	3.90 1.89
25 Assorted Knurl type Knobs	.98

TUBULAR ELECTROLYTICS Fresh Stock. Fully Guaranteed

Capacity		Each	per 10	100
25 mfd	25V	\$0.17	\$1.59	\$14.95
50 mfd	50V	.21	1.79	16.95
100 mfd	50V	.24	2.29	19.98
20 mfd	150V	.21	1.89	17.95
30 mfd	150V	.22	1.95	18.95
40 mfd		.23	2.04	19.74
50 mfd		.24	2.14	20.45
20-20 mfd	150V	.29	2.49	22.98
30-20 mfd	150V	.32	2.95	25.98
40-20 mfd		.36	3.25	29.95
50-30 mfd	150V	.39	3.49	32.98
8 mfd		.21	1.99	19.50
8-8 mfd		.42	3.98	35.76
16 mfd	450V	.39	3.74	33.78

BY-PASS CONDENSERS

01 600V	\$0.06	\$0.55	\$ 4.60
.02 600V	.06	.55	4.75
.05 600 V	.06	.55	4.95
.1 600V	.07	.65	5.49
.25 600V	.11	.98	8.95
.005	.14	1.25	9.95
.0071700V	.14	1.25	9.95
.01	.15	1.30	10.20
.021700V	.18	1.40	10.95

An assortment of 50 of the above By-pass condensers. Fine value for the small shop or experimenter, only \$2.98



CRYSTALS 98c each

Your frequency plus or minus 10 KC

80	Meter, 3500-1000KC
4 0	Meter, 7000-7300KC
	for multiplying into
20	Meter, 7300-7425KC
10	Meter, 7300-7425KC
$2\frac{1}{2}$	Meter, 8000-8222KC

Postage extra 20% deposit on COD. Write for latest bargain list featuring "America's Best Buys."

POTTER RADIO CO.

1314 McGee St., Kansas City 6, Mo.

This chassis punch was designed specifically for the radio and electronics field although it may be used equally well in mechanical fields. At present the punch is made in two square sizes, $\frac{1}{8}$ " and $\frac{3}{4}$ ".

Complete descriptive material is available on request to *Pioneer Broach Company*, 1424 South Main Street, Los Angeles 15, California.

NEW MOBILE UNIT

Communications Company, Inc. of Coral Gables, Florida, is currently introducing the Model 275-C mobile radiotelephone unit which has been especially designed for police, taxicab, fire department, railroad, and other mobile applications in emergency service operating in the 152-162 mc. FM band and other FM services operating above 30 mc.

The Model 275-C is of single unit construction and measures $13" \times 11" \times 11"$



5". It is completely self-contained with the transmitter, receiver, and power supply in one compact unit. The unit may be mounted either flat or vertically and weighs only 20 pounds.

For automobile installation it is mounted on the firewall like a broadcast receiver thus conserving trunk space. A small control box with microphone hangup mounts on or under the dash. The set uses new, low-cost receiving tubes throughout and uses three low-priced transmitting tubes. Transmitter power output is 8 to 10 watts. The set employs a single heavyduty vibrator power supply using only one long-life non-synchronous vibrator supplying two high voltage outputs. Only 13 amperes total drain from the car battery is required to produce the 8 to 10 watts output.

For complete data on the Model 275-C address your inquiries to *Communications Company, Inc.*, 300 Greco Avenue, Coral Gables, Florida.

NEW SCREWDRIVER

Of interest to radio servicemen is the new *Vaco Products Company's* duplex reversible screwdriver which accommodates both the Phillips and regular type screws by merely reversing the blade.

A positive spring action clutch in the center of the shaft provides foolproof chucking which allows no wobble yet permits easy and fast reversing operation. The "Amberyl" handle is Slo-Burning for safety, has fluted edges chamfered for comfort, with deep flute vacuum grip, and bears the Underwriters' Laboratories reexamination service marker. It is shock and

LIFE-SIZE TELEVISION

is here!

Naw, here's really great news in television! The a m a z in g C O R T L EY PROJECTION TELEVISION RECEIVER—a set capable of throwing an image, varying in size from several inches up to 6 x 8 feet, onto a screen. This compact, highly mobile C O R T L EY R E C E I V ER

enables hun-



CORTLEY MODEL No. 720

dreds to view a telecast without straining at images previously measured in inches. And, its operation is os simple as a home movie projector—with only 4 operating controls furnished.

THESE ARE YOUR SALES OPPORTUNITIES

Every Bar, Club, Restaurant, Hotel, Resort, School, etc.—has been clamoring for television that can be seen by large groups of people at one sitting. And now you can supply them with LIFE-SIZE television at an amazingly low price.

The market is wide open. Be the first to take advantage of the enormous need. Send for full information and price right now!

A limited number of Cortley Distributorships are still available. Write—wire—phone for particulars today.

CORTLEY TELEVISION CORP.

Dept. A, 15 West 27th Street
New York 1, N. Y. Tel. MU 3-3624

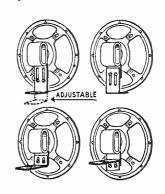
YOU DON'T HAVE TO

GRUNT & SWEAR & SWEAT

when installing Wright Verified Speakers
with the new

Adjustable Mounting Bracket

They fit on like an old shoe



Write for literature and name of nearest distributor

WRIGHT

Inc.

2232 University Ave., St. Paul 4, Minn.

break resistant and is impervious to most alkalies and acids.

The new tool is available in two sizes, one with a No. 1 Phillips point and $\frac{1}{16}$ " regular point, and the other



with a No. 2 Phillips point and a $\frac{1}{4}$ " regular point.

For further information on the new reversible blade screwdriver write to *Vaco Products Company*, 317 East Ontario Street, Chicago 11, Illinois.

HIGH "Q" CHOKES

Chicago Transformer, Division of Essex Wire Corporation, is currently marketing two new compact high "Q" chokes.

Although designed specifically for use in dynamic noise suppressor circuits, the NSI-1 and NSI-2 reactors can be used in any tuned circuits requiring the given inductance.

Inductance values, 2.4 and .8 henrys respectively, are accurate within plus or minus 5% with up to 15 ma. of direct current. Units have a minimum "Q" of 20.

The two chokes are mounted in identical drawn steel cases and are very



compact, measuring only $11\frac{1}{16}$ " by $2\frac{3}{8}$ " by $1\frac{7}{16}$ " over-all.

For complete data on the new high "Q" chokes, write direct to *Chicago Transformer*, 3501 W. Addison Boulevard, Chicago, Illinois.

NEW TV ANTENNA

A new television antenna which the manufacturer claims will increase the range of television and FM sets in fringe areas by as much as 15 to 25 miles has been developed by *Eastern Transformer Company*, *Inc.* of New York.

The "Double U" antenna uses three reflector elements, two director elements and two collector elements. The new unit features case of assembly and installation; mechanical stability of design and operation; correction of ghost images; comparatively low cost; and elimination of unwanted sound and picture disturbances caused by


November, 1948



Biggest Values in TELEVISION Easiest to Assemble—Lowest in Cost

All prices are for complete kits with all parts, tubes, antenna, 60 foot lead-in wire.

Mode	l No. Description	Net Price
7	7" TV kit with wood front panel—5 channels	149.50
7BL	7" TV kit with table cabinet and built-in lens for 60 sq. in picture—5 channels	
	Same as 7PL, but with 13 channel TV/FM tuner—75 sq. in. picture	198.00
10FL	150 sq. in. picture TV/FM kit, complete with new all-angle lens built into a lucite frame—13 channels	



Model No. Description Net Price

7CL Same kit as 7BL—cabinet is console, 2piece swing-top. \$199.00

with cab.

7PL Same kit as 7BL—NEW ALL ANGLE LENS
is built into lucite front panel—75 sq. in.
picture. 179.00

299.00 with cab.



TERMS—10% net with order, balance C.O.D., or remit in full to save C.O.D. charges.

DEALERS

Write in on your stationery for best dealer net prices.

Store
149 Riverdale Ave.
Yonkers
New York

Radiomart

Phone TRafalgar 7-4487 Write Dept. RN11 Store & Warehouse
1919 Broadway
(at 64th)

New York 23 New York

TRAIN IN FLORIDA TO BE
TELEVISION TECHNICIAN

Plenty of jobs—G.I. approved

The Institute of Radio & Television

Jacksonville, Florida

PEN-OSCIL-LITE

Extremely convenient test oscillator for all radio servicing; alignment • Small as a pen • Self powered • Range from 700 cycles audio to over 600 megacycles u.h.f. • Output from zero to 125 v. • Low in cost • Used by Signal Corps • Write for information.

GENERAL TEST EQUIPMENT
38 Argyle Buffalo 9, N. Y.

STEADY PROFITS



Your Own
Business with
CORADIO

The Coin Operated Radio

Place these specially built radios that play 1 or 2 hours for 25c in the thousands of available hotel rooms, tourists courts, etc. They yield immediate profits and steady income. Install Coradio, the finest made. Limited capital required. Send for further information. Write today.

CORADIO Coin Operated Radio Dept. "J"

212 Broadway, Phone: BEekman 3-0038-9 NEW YORK 7, N. Y.

189

SCOTT

Famous Marine Receivers, built like battleships to last a lifetime. Each is thoroughly rebuilt & carries the standard RMA guarantee. Rack case measures 20" wide, 19" deep, & 131/2" high. Audio output to match 500/600, 300, 200, 150, & 120 ohms. All sets shipped complete with tubes, Priced at a fraction of their original Gov't cost these sets will make ideal Christmas gifts. Quantity is limited. All sets operate at 117 V. 50/60 Oyc. A. C. only. 5LR 12 A . . 12 Tubes, variable bandwidth, sensitivity control, gain control, phone jack, Noise limiter. Tone control, Phone input, Slide rule dial, Magic Eye. Extremely sensitive. Uses two 65K7, two 635, two 573, 65A7, 65J7, 6K7, 6V6, 6E5, 6H6. Continuously covers 540 Kc. to 15 Mc. on Three \$99.75

covers 540 Kc. to 15 Mc. on Three \$99.75 bands.

5LR 12 B . Similar to above, except that a High Fidelity Push-Pull amplifier is incorporated into this model, making it a wonderful buy for music lovers. Uses two 6V6, two 6SK7, two 6J5, 6SA7, 6K7, 6H6, 6SN7, \$114.50

CZC . Frequency Range: 80 to 560 Kc., 1.9 to 24.0 Mc. on Five bands. Uses 6K7, 6SA7, 6SQ7, two 6H6, two 6SK7, 6V6, 5U4. The real McCoy in communications receivers. Large Rotary dial, BFO, Variable bandwidth, Phone jack, Dial Lock, Ant. Trimmer, etc. Absolutely tops in construction, operation and sensitivity.

WHLCOX 7 tube AC receiver. Originally designed for fixed frequency operation, but with our conversion instructions it will make a Dandy 4 band communications set. Uses two 6K7, two 6C8, 6K8, 6SN7, 80. Comes in original crate, complete \$16.95 manuals and instructions.

HOWARD AC RADIO CHASSIS

RADIO-PHONO CABINETS

AUTOMATIC RECORD CHANGERS

Motors shut off after last record. MAGUIRE, completely mounted on beautiful wooden base, with permanent needle. \$12.95

FARNSWORTH HEAVY DUTY. Efficient, quiet, foolproof. Will provide countless hours of trouble-free entertainment \$17.95

FIVE TUBE FAMOUS MAKE RADIO CHASSIS U.L. APPROVED. NATIONALLY ADVER-TISED \$13.85 Original Plastic cabinet for

THREE TUBE AC-DC AMPLIFIER

MAGNAVOX SPEAKERS

WITH 6V6 OUTPUT TRANSFORMERS. 5 Inch—1000 Ohm Field. \$1.95 6 Inch—1000 Ohm Field. 2.45 6 Inch—1400 Ohm Field. 2.45 6 Inch—Heavy Slug P.M. 2.45

TUBULAR ELECTROLYTIC CAPACITORS

VOLUME CONTROLS

FIGH FREQUENCY TELEVISION ANTENNA
Folded dipole, with reflector, with universal mounting clamp. Light weight
but solid enough to weather the fercest
storms and ice formations. List \$9.45,
each \$4.65, three for \$12.75.

Further details on these and other specials can be obtained by writing for bulletin R3.
Minimum order \$5.00, Minimum C.O.D. order \$10.00 A 20% deposit is required on all C.O.D. orders.

ETUDE ELECTRONIC LABORATORIES

366 E. 167 St., New York 56, N. Y. Telephone JErome 7-0601

automobiles, x-ray, and diathermy equipment, according to the manufacturer.


The elements are packed ready for assembly on a galvanized steel 10 foot pole which, in most cases, gives sufficient height when used in any chimney or other mounting base. All connecting screws and hardware are heavy chromium plated to withstand corrosion. It is said that two men can assemble the new antenna in 30 to 45 minutes with only a screwdriver and a socket wrench.

For further information write Eastern Transformer Company, Inc., 147 West 22nd Street, New York 11, New York.

SHURE MICROGROOVE PICKUP

The new 900MG crystal phonograph pickup for Microgroove records is currently being marketed by Shure Brothers, Inc. of Chicago.

The pickup tracks at 7 grams and has a needle force of 9 grams as an added safety factor. The unit uses a



special offset osmium-tipped needle with a point radius of only .001" and has an output of 1 volt.

The Shure lever system has been adapted in the development of this new pickup thus providing high needle compliance.

For further information on the 900-MG pickup write direct to Shure Brothers, Inc., 255 West Huron Street, Chicago 10, Illinois.

TV ANTENNA ADAPTER

A high frequency television antenna adapter for those wishing to tune in Channels 7 to 13 has been announced by Technical Appliance Corp. of Sherburne, New York.

The new unit, consisting of a halfwave folded dipole with reflector as well as a quarter-wave connecting link with the existing antenna, has a matching network so designed that instead of the usual loss that occurs when loading one antenna with another, a gain is achieved over the low band.

The Type 445 high frequency antenna adapter is supplied with an aluminum tubular mast extension which

PLAY MICROGROOVE AND STANDARD RECORDS WITH THIS DUAL SPEED PHONOGRAPH

SPECIAL **39**90 incl. Fed. Tax **RCA**

Licensed



Has Dual Speed Motor and Dual Crystal Pickups. Powerful Hi-Fi 3 Tube Amplifier with Volume and Bass Controls. Heavy PM Speaker. 2 Tone Leatherette Carrying Case. We absolutely guarantee this unit to meet with your satisfaction, or your money back in 10 days. MODEL JH-3: 117 Volts A.C.

MODEL DA-2: Same case as above. Plays new microgroove records only. Attaches to your Phonograph, Radio or Console. 117 Volts A.C. \$1990 SPECIAL

\$10 with order, rest C.O.D.

DEALERS: WRITE FOR NET PRICES SARVI ELECT. MFG. CO. 297 BROADWAY, BROOKLYN 11, N. Y.



smart all-metal crackle finish case sparkling chrome trim




TABLE MODEL

Made for hotels, tourist camps, institution use—ORIGINALLY SOLD FOR \$100.00.

- 6 tube superheterodyne
 2-wave bands, foreign and domestic
 Made by world's largest radio manufacturer (name is on each set)
 Built-in antenna

turer (name is on each set)

Built-in antenna

A terrific scoop . . . we pass the savings on to you. These excellent radios originally sold for \$100.00. We bought the entire overstock at a fraction of production cost. MAIL ORDERS FILLED IMMEDIATELY, while stock lasts. Send 25% with order.

BRADLEY ASSOCIATES, INC., Dept. RN

1652 N. Damen Ave., Chicago 47, Illinois

mounts to the mast of the existing low frequency antenna assembly by means of a coupling clamp.

The adapter may be oriented independently of the low frequency antenna thus providing satisfactory reception by minimizing ghost troubles.

For further information on the Taco Type 445 high frequency antenna adapter write to Technical Appliance Corp., Sherburne, New York.

SOLDERING ELECTRODE

The Cal-Perry Corporation of East Orange, New Jersey, is currently markcting a new and improved soldering iron tip for use with electric soldering guns.

The new tip, which has been successfully field tested in the radio and television fields, features a chromium plated copper electrode with only the surface of the tip exposed to prevent heat loss. Heating time is only 9 seconds. The heat generated is sufficient to cover average soldering needs and often eliminates the need for heavier

For further details on the new tip write to Cal-Perry Corporation, 62 Franklin Street, East Orange, New Jersey.

International Short-Wave

(Continued from page 130)

land, FOVA, Radiosektionen, Germany, via Denmark. (Engdahl, Sweden) However, a more recent report on a Swedish DX Program said this station had "left the air for good."

Greece-Radio Athens, 15.345, is an excellent signal in daily beam to the United States beginning 1730, news at start. (Ormond, N. C., Glenn, Pa.) Is using 9.605 to relay Home Service in its "morning" transmission, replacing 6.175; on at 0000 with Greek recordings; 0015 Greek National Anthem followed by news in Greek; 0030-0100 music. On Sundays only relays religious program at 0100-0130 then fades out in North Africa; may not be complete schedule. (Bluman, North Africa, via Radio Australia)

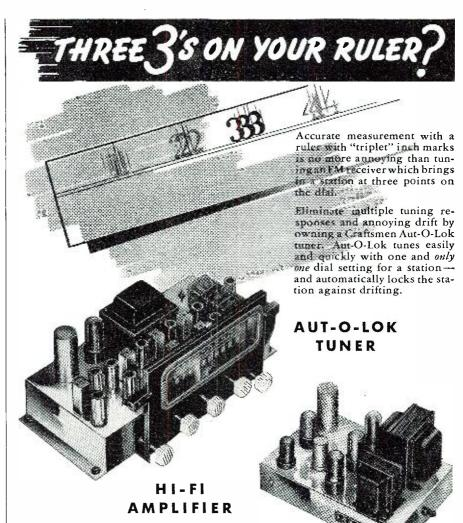
Pearce, England, reports he hears the Democratic Greek Radio on approximately 6.835; has news in French 1400; closes down 1410; frequently says "Vive la Republique et vive Gen. Markos."

Haiti-A new outlet in Port-au-Prince, reported by Kary, Pa., is on 6.406, heard to 2030 sign-off; programs appear mostly recorded symphonic music; poor modulation.

HH2S, 5.94, Port-au-Prince, is heard 1830-2035; at least some days has English talk 2030-2035. (McPheeters, La.)

Hawaii-Latest schedule of KRHO, Honolulu, relaying programs from continental U.S. is—15.250, 0400-1005, to China-Philippines; 17.800, 0230-0345 (not Mondays to China-Philippines with UN broadcasts.

Honduras-Kary, Pa., reports HRA,



FM-AM TUNER RC-8. Features automatic frequency control, most revolutionary development in FM design—entirely eliminates drift and multiple tuning responses. Nine shielded miniature tubes plus rectifier include double limiter and tuned RF stage in both FM and AM. Low-impedance loop, enabling flexibility in mounting, provides low-noise AM reception. Rear socket provides easy access to 6.3-volt AC and exceptionally well-filtered DC for supplying external pre-amplifiers, additional pilot lights, etc. Controls include separate bass, treble and switch positions for phonograph and television audio inputs. Polished chrome chassis. Audio cable, escutcheon, decals, antennae, and detailed installation instructions furnished. FM-AM TUNER RC-8. Features automatic fre-

HI-FIDELITY AMPLIFIER RC-2, High-impedance input; 12 watts output at 1% distortion. Taps: 4, 6, 8, 15, 500 ohms. 65 db gain, including inverse feedback. Uniform frequency response from 20 to 20,000 cycles up to 8 watts output. Hum 65 db below rated output. Tubes: 6J5, 6SN7, (2) 6V6, 5Y3. Durable polished chrome chassis.

> Sold by the Better Distributors. Write for Circular "A".



The RADIO CRAFTSMEN, Juc. 1341 S. MICHIGAN AVE., CHICAGO 5, ILL.



WANTED

Western Electric Vacuum Tubes, types 101F, 102F, 272A, 274A or B, 310A or B, 311A, 313C, 323A, 328A, 329A, 348A, 349A, 352A, 373A, 374A, 393A, 394A, 121A Ballast Lamps. Box 470, % RADIO & TELEVISION NEWS, 185 N. Wabash Ave., Chicago I, Illinois.

34 RPM, HI-TORQUE ELECTRIC MOTOR

Frand New Surplus! Guaranteed:

For rotating ham. FM. Television
antennas and many other uses.

Operates on 110 V AC, 60-Cycles
(Requires only 12 MFD condenser)
Reversible. No Free Swing. Quiet
With Instructions. Gov't Cost \$40.

- \$1 Dep. \$5.95 Postpaid in \$5.05 Cont. U.S.A. ALVARADIO, Dept. RN-12 907 S. Alvarado, Los Angeles 6, Calit.







Dept. RD

November, 1948

Valparaiso, Ind.



7-A **TELEKIT** \$59.50 10-A **TELEKIT** \$99.50




Completely redesigned 7-A Telekit features an R. F. 6000 Volt high voltage supply to assure brilliant pictures. Factory built and aligned 13 channel tuner Miniature high frequency tubes used throughout R. F. and I. F. circuits. 7JP4, 10HP4 or 10JP4 cathode ray. tubes can be used without circuit change. Completely new redesigned sweep circuits. Comes complete with instructions, less tubes and cabinet. 7-A cabinet \$21.00. 7-A tube kit with picture tube \$39.58.


New 10-A Telekit has electro-magnetic scanning and focusing, A.F.C. horizontal hald control, factory built 13 channel tuner, 10,000 volt Fly-Back high voltage supply. Comes complete, less tubes and cabinet. 10-A cobinet \$23.50. 10-A tube kit with picture tube \$57.30.

Fomous Telekit easy-to-follow illustrated instruction books come with each kit. Tested and proven at Television Training Institute by more than 5,000 students, and successfully followed by more than 18,000 Telekit builders

ALL WAVE **ANTENNA** \$7.95 COMPLETE

NEW TELEKIT ALL WAVE ANTENNA has both high and low frequency folded dipoles which can be positioned independently. Rugged all-aluminum construction and high frequen-





No. 20 I. F. TELEVISION COIL KIT is perfect for o custom receiver. Fifteen coils include: 4 video I. F. coils, 2 sound I. F. transformers, convertor transformer cathode trop, descriminator transformer and 6 peak ing coils. This kit con be used in 7, 10, 12, 20 inch or projection receivers. \$14.50 complete.



Tegucigalpa, on a new frequency of 6.049, announcing "Transmita HRA, La Voz de Lempira en Tegucigalpa, capital de la Republica de Honduras." News in Spanish of Central and South America 2055-2100, usually preceded by bugle call; with identification announcement, normally three chimes are sounded. Signals are only fair with considerable static and rather severe teletype and CWQRM.

India-Radio Australia reports the new Decan Radio, Hyderabad, on 730 kc. and 3.335 at 2200-2330, 2330-0330, and 0630-1300; and on 6.170 at 0730-1230.

Iran-Radio Teheran now closes on 6.155 at 1300; re-opens to Europe on 15.100 at 1330, runs to 1430; news 1410. (Bluman, North Africa, via Radio Australia) However, some days the 15.100 runs as late as 1500, usually last half hour being Western dance music. (Pearce, England) I have heard it that late recently here in West Virginia. The 15.100 channel also carries news 0615 now.

Israel--In verifying by letter for Kary, Pa., Kol-Israel, Tel Aviv, Broadcasting Station of the State of Israel, stated the transmitter is not of only a few hundred watters power, but a medium-size station (they did not list actual power); antenna is a dipole which has a general direction towards the United States; transmissions scheduled 2145-2230 (this one is heard fairly well in Eastern U. S.), 0000-0015, 0230-0500, 0600-0630, 0930-1330. It was explained "There is no other official broadcasting station in Israel for the time being besides a very small experimental one in Jerusalem which surely you can not receive as its power is in the order of 50 watts." Asked for further reports and was particularly interested in learning identity of the A1 teletype which sometimes blocks signals (6.830).

Woman reads English news 1230-1245. (Pearce, England)

Italy-Radio Italiana, 11.810, is an excellent signal in North Carolina in the daily beam to South Africa 1600-1630. news 1645. (Ormond)

Beams 1030-1200 on 15.120, 11.810, to East Africa; 1215-1550 on 9.63, 11.810, to Europe and North Africa; news 1450; beams to South Africa 1600-1630 on 6.085, 11.810, news 1615. (Bluman, North Africa).

Java-Radio Indonesia, 17.630, 19.-345, 15.145, still signs on French program at 1200 with "March Lorraine." (Pearce, England)

Korea-HLKA, 7.935, Seoul, 5 kw., in verifying by letter for Pearce, England, gave schedule 2100-0000, 0300-0900, 1600-1830; no English but does broadcast some classical Western music. Is being heard again early mornings on both East and West Coasts of U. S. May announce occasionally in English as Korean Broadcasting System.

Libya—ISWC, London, reports Forces Broadcasting Station, 11.850, around 1545.

Manchuria-Dilg, Calif., reports

BRAND NEW WAR SURPLUS

\$12.95 ... 25.00

75.00

75.00

9.25

3.50

3.00

4.75

.50

.15

Pair Ew SCR-269F, automatic direction finder, complete with components... EW RA-10, an 8 tube Superhei, tunes 150 kc to 1400 kc and 2 mc to 10 mc, available in 12 and 24 volt models, complete with control box, tuning shaft and plugs (an excellent companion receiver for the BC-375 transmitter)

panion receiver for the BC-375 transmitter)

NEW BC-375 General Electric transmitter, a complete installation containing tubes, all tuning units, dynamotor and plugs.

NEW BC-22 IAA Frequency meter.

Philoo Mfg.

NEW MN-2CC. Manual direction finder receiver. Bendix Mfg.

NEW MN-2BC. Control box for MN-2BC.

NEW MN-2BC. Antenna loop for MN-2BC.

NEW MN-2CE, Antenna loop for MN-2BC.

NEW Loop transmission line, for MN-2BC.

NEW MC-124, flexible tunion. 75.00 32.50 8.50

NEW MC-124, flexible tuning shaft, 60" and 85" lengths. NEW MC-136, Right angle drive. NEW BD-77 Dynamotor, 12 volt, export Packed NEW PE-103, Dynamotor, 6-12 volt, ex-

NEW PE-103, Dynamotor, 6-12 volt, export packed
NEW Antennas, 25 ft. length consists of 8 sections with Mast base MP-37, per set
NEW 1-48 keys, green crackle finish.
NEW 1-30, Deadset extension cords.
S ft. length with the set of t 19.95

NEW Mand antenna reel, for use with SGR-284
SYLVANIA, KENRAD, TUNGSOL TUBES, BRAND NEW. INDIVIDUALLY PACKED.
INS..\$.45
IA7..\$.45
IA5..\$.45
NOTE TO ALL TUBES, USERS AND SUPPLIERS: We have available a quantity of spare parts kits and components, write for details and prices.

ITEMS GUARANTEED AS ADVERTISED AS: 25% with order, balance C.O.D. Ship-F.O.B. our Chicago warehouse, minimum order \$5.00

ACOUSTICRAFT CORPORATION
2144 S. Kedzie Ave. Chicago 23. Illinois
Phone: Blshop 7-6340

TUBES

10 ★ SPECIAL

12SQ7 35L6 50L6 6SF7GT 6SQ7GT

Orders for 100 asst. tubes \$35.00 All tubes carry standard RMA guarantee,

SPEAKER SCOOP

6" P.M. Speaker with 50L6 output transformer....ea.

Matched set input and output 456 \$1.25 K.C. I.F. transformers, per set Oscillator coils tapped for 12SA7..... 15 ea. AC-DC Choke

TUBULAR CONDENSERS

.01 mfd 200 V. .05 .03 mfd 200 V. .05 1 mfd 200 V. .06 3 mfd 200 V. .06 .002 mfd 400 V. .05 .01 mfd 400 V. .06 .015 mfd 400 V. .06 .25 mfd 400 V. .08 .0025mfd 600 V. .05 .004 mfd 600 V. .05 .005 mfd 600 V. .05 .006 mfd 600 V. .05 .016 mfd 600 V. .06 .017 mfd 600 V. .06 .015 mfd 600 V. .08 .05 mfd 600 V. .08 .25 mfd 600 V. .10 .5 mfd 600 V. .12

20 mfd 25 Volt tubular electrolytic. 8 mfd 250 Volt tubular electrolytic... .28 5 for 1.00

Minimum order \$3.00

LIFETRON COMPANY

91 GOLD STREET

NEW YORK, N. Y.

XNNR, approximately 7.097, heard mornings with news 0800, announcing location of "Liberated Manchuria." Announcer is on "nightly at 10 o'clock Shanghai Daylight Saving Time." Dilg first heard this station on about 8.844, hence seems to have moved. Appears to sign off 0930. Announced frequency of 7.100. Signal this fall has been fairly good, Dilg reports. A check by Radio Australia's monitor in Singapore revealed this station announces both 7.100 and 10.258, is heard daily and Sundays from around 0800 to 0920 sign-off; news 0805-0815, followed by program in Japanese.

Mauritius-Despite much publicity recently to schedules of a station said to be operating from Mauritius, Laubscher, South Africa, has received this information from the station: "At present we have only a 5 kw. Marconi for medium-wave transmission. I hope that by March next year (1949) we will be in a position to launch a 1.5 kw. new short-wave transmitter." Letter was signed by the manager, Mauritius Broadcasting Service.

Monaco—Radio Monte Carlo, 6.035, recently was heard by Pearce, England, in English, when woman announcer asked for reports. Heard well in England 1300-1715 sign-off, also in "morning" session which signs on 0100 with march; signs off with dance tune. French is mostly used.

Mozambique—Gillett, South Australia, says Lourenco Marques is heard on about 9.725 around 0820 then has interference from XGOA, Nanking, 9.730; programs are in English with usual advertisements. Identifies as "Lourenco Marques for happy listening." Has been heard for some months by West Coast listeners. (Dilg, Calif.)

Northern Rhodesia-Lusaka's 9.710 channel has been a good signal lately on West Coast, opening 1000 with news. Seems much stronger than same time last year; increased power? (Dilg, Calif.)

Norway-Oslo is again using 6.130 for its Home Service. (Bengtsson, Sweden)

Oslo has advised Worris, N. Y., that the fanfare used at the beginning and end of programs has no name. "The fanfare has been specially composed as signature tune for our short-wave transmissions," it was pointed out, "and is built around a very old motif from a Norwegian folk-tune.'

Okinawa-OJYN, 19.845, has been heard frequently around 2200 contacting San Francisco; low level and uses but a few words of straight speech, then switches to inverted speech; frequency measured 19.870. (Kary, Pa., Arthur, W. Va.)

Pakistan-Geo. Major, W. Australia, airmails me that Radio Pakistan has been heard on approximately 6.062 from 0900, news in English 1030-1045; announces "This is Radio Pakistan." Signal good but has sideband interference from Radio Tananarive (listed 6.064). Gillett, South Australia, also reports this one and says it carries Indian-type program at 1000; Gillette ree Catalog PARTS &

EOUIPMENT

185 185 174 6BE6 6K5GT

Your Price...

6SK7GT 6SQ7GT **6V**6GT 6X5GT

12BA6 12BE6 12SA7GT 12S 17G T

12SO7GT 35L6GT 35W4 35Z5GT

CONDENSERS

Brand New Stock! (No Government Surplus) FAMOUS MAKE **ELECTROLYTICS (Tubular)**

25 mfd	@ 25 vol	ts			30с
20/20 mfd	@ 150 vol	ts			45C
50/30 mfd 8 mfd @	@ 150 Vo.	IS 1	6 mfd 6	a 450 volt	. 50c
12 mfd @	450 volts	40c 8/	8 mfd 6	a 450 volt	s 55c

PAPER (Tubulars)

.1 mfd @ 600 volts .15c .01 mfd @ 600 volts 12c .05 mfd @ 600 volts .13c .005 mfd @ 600 volts 9c

S/C LABS HF-TV ANTENNA



A folded dipole TV antenna with reflector for channels 7 to 13. Provision for clamping easily and quickly to existing mast of any diameter. Connect to LF antenna with short length of twin-lead, Essential for best results on HF band. Your \$3.75 Price.

NEW VERTROD HE ARRAY

Model HFR. HF array plus reflector...... Model HFRD. As above but with dividing

MEISSNER MODEL 8C FM RECEPTOR

The FM tuner that everyone's talking about! Audio Fidelity = 2 db from 50 to 15.000 cps! Output better than 3 volts—enough to drive any standard amplifier or the audio system of any receiver. Attractively finished cabinet in polished walnut veneer. Contain own power supply. Simple connections \$38.33 to any AM receiver. Your Price.....

Because of tremendous purchases from a nationally known, first-line manufacturer we are able to bring you these most popular tube types at prices you've never before seen on standard stock. Each tube is individually tested. You'll find no seconds—no defects. Standard RMA guarantee. Money back if not completely satisfied. Take full advantage of this sensational offer today!

WEBSTER MODEL 156-27

The Famous Webster 56 with the equally famous G.E. Variable Reluctance pickup built-in. Plays 10-12* records or 12-10* records at one loading. For highest quality reproduction and longest life. \$28.50

WEBSTER MODEL 256

NEW! This newly released Webster model is the same sturdy, dependable 56 but with the added feature of two speeds for playing the new 33½ RPM microgroove long playing records as well \$34.60 as the standard 78 RPM. Your Price... \$34.60

G. E. PRE-AMPLIFIER

MINIMUM MAIL ORDER \$3.00, PLUS POSTAGE TERMS: 20% with order, Bal. C.O.D. STORE OPEN DAILY 9 to 6, SATURDAY 9 to 5

All RCA and TRANSVISION parts in stock



2-0421

Radionic Equipment Co., Dept. 511 170 Nassau Street, New York 7, N. Y.

☐ Send at once your free catalogs, supplements and Bargain lists as published—listing products of leading manufacturers of radio—electronic parts and equipment.

P.O. BOX or STREET

AUTOMATIC M-90 AUTO RADIO

- Six Tube Superheterodyne
- Three Gang Condenser
- Powerful, Long-Distance Reception
- Fits All Cars, Easy Installation
- Mounting Brackets Included, Net \$29.97

MAIL US YOUR ORDERS

All orders filled within 24 hours Illustrated parts list on request Sylvania and Cunningham tubes 50% off list

Sill Suttons Wholesale Electronics Fifth at Commerce Fort Worth, Texas MILLION RADIO PART

McClintock Meters-0-500 MA, 3" Sq Square... 0-500 MA, 5 Square... MLPI Crystal Cartridges, Permanent Needle. LIST, \$8.50. Our price.... 1.95


Speaker Cones....5", 19c; 6", 24c; 8", 29c Thousands of other bargains. Write for our bulletin No. R 1148

letime Sound Equipment Co. BII-913 Jefferson Ave., TOLEGO 2, OHIO

193

SURPLUS MATERIALS

While a Few Items Listed Are War Surplus Most Items Are Standard Materials, Materials Which Are Merely Surplus with Us



#1-TRANSFORMER: 2-Winding (insulated) 115 Volt. 60 Cy. Primary» #1 secondary is wound for 2.2 volts. 18 amperes, continuous. #2 secondary is wound for 7 amperes continuous (up to 12 amperes internitent), with 11 taps of approximately 4 volts each from 18 to 60, or other end of winding may be used in aparticle of the secondary o

gransformer at a fraction of the usual cost. 87: 2 for \$12. Supplied with all leads tagged at \$1 extra. \$2.2-PIPE TYPE BLOWER: 1/6 HP, 115 V. AC-DC. Made by G.E. A powerful blower by the as shown as the state of t

#6-SELENIUM RECTIFIER: 50-80 ampere fan cooled G-E unit for 6 volt output. May be used at less current without fan cooling and up to 12 volts. \$20: 2 for \$45.

28_MAGNET WIRE: We have surplus magnet wire in sizes 44 HE, 31 SCE, 31 DC, 30 SCE, 29 SCE, and larger sizes at greatly reduced prices especially for quantity shipments, Write for prices on sizes and quantities desired.

#9-MOGUL BASE BULB SOCKET: Cleat Type. 60c: 2 for \$1.

#10-TRANSFORMER COILS: Approximately 525 turns ±25 Formex wound on 11/2x11/4x11/2" opening. 50e.

ing. 50c.

11.5 HOUR-TIMERS: M. H. RHODES 10 amperc.

11.5 Volt. 60 Cy. May be set for operating decertical items up to 5 hours. \$4:3 for \$1.0 to \$1.0

rLais-80 S2, PLA-70 \$1.50.

#3-SELENIUM RECTIFIER: 150 Mils. 36 volt DC output. \$2: 2 for \$3.50. Similar but HW made by W.E. 200 mils. 80 to 90 volts when 2 used together connected directly to 115 volt line for full wave. \$2: \$3.50 for necessary set of 2.

#14-AMMETER: 0-15 No. 321 Triplett DC. \$4: 3 for \$10.

15-SPAGHETTI TUBING: Plastic clear #10, in 250' hanks, \$1.75: 4 hanks for \$6.

#16-SOLDERING LUGS: 25 ampere, \$1 per hundred: \$6 per thousand. 90 ampere, \$3.50 per hundred: \$3.50 per thousand, 125 ampere, \$4 per hundred: \$35 per thousand.

dred: \$35 per thousand, 125 amperé, \$4 per hundred: \$35 per thousand.

#17-5-POINT DIAL SWITCHES: Good for 10 to 20 amperes. On transformer applications should be used as 3-point. \$1: 5 for \$4.

#18-BELLS: Monitor type Edwards for 24 volts DC but operates equally as well on AC. Can be used directly on 11 volts: Plated. \$2: 2 for \$3.00 ampered. The person of the pe

STRICKLAND ELECTRIC COMPANY 1427 E. 18th Ave., Columbus 11, Ohio gives frequency as 6.085 and says appears either quite low-powered or is beamed away.

Panama—In verifying for Seebold, Calif., HP5A, Panama City, gave frequency 11.700, power 1 kw.

HP5K, 6.005, Panama City, is heard in Louisiana around 0630. In verifying via airmail QSL card, HOLA, 9.505, 1 kw., Colon, Radio Atlantico, listed schedule in English 0900-1100, 1500-1800, 2100-2200; in Spanish 0800-0900, 1100-1300, 1800-2100. (McPheeters. La.)

Philippines-Dilg, Calif., has received some interesting information from WVTM regarding reception of that medium-wave station on high frequencies last spring. The latter stated, in part, "Our answer is the same as your suspicion—Signal Corps radiations; that is, with the exception of April 14, 1948, on 9.790, which was planned. WVTM is a standard broadcast station with a power of 1 kw., operating on 1300 kc. We have no authorized short-wave frequency, except on special occasions when we operate as a relay station for other AFRS stations. Our transmitter and antenna are located at the Air Force Short-Wave Antenna Field, and although all equipment is supposed to be well shielded, evidently our signal is 'leaking' through to other transmitters, resulting in radiations. We would be interested to note if you are still reading us on short-wave frequencies which you had previously noted." In spring Dilg heard this station about every 7 kc. in vicinity of 10.50 and on 9.790 on April 14 (when seemed a fundamental according to quality at that time); not heard lately. Dilg says. QRA of WVTM is Hq. 13th Air Force, A.P.O. No. 710, San Francisco, California.

First reported to me by Dilg, Calif., and later confirmed by Gillett, South Australia, is KZMB, 6.005, "The Voice of Manila," heard best around 0730. Gillett says this station formerly operated only on medium-wave. Radio Australia says is heard from around 0500, announcing "This is MBC, the Manila Broadcasting Company, the Voice of Manila.''

KZPI, approximately 9.500, has been a good signal lately in South Australia to closing 1105; announced power is still 250 watts with 1 kw. used on medium-wave 800 kc. outlet in parallel. (Gillett)

"Voice of America" stations in Manila are scheduled—Manila I, 11.890, 0400-1105 to Far East; Manila I,

IMPROVING BASS RESPONSE OF G.E. MAGNETIC PICKUP

BY DR. JAMES LASSITER

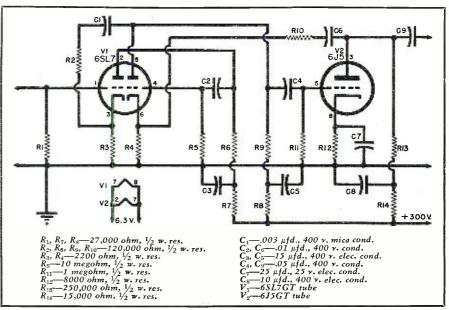
THIS circuit was devised by the author for improving the bass response of a General Electric magnetic pickup.

The output of this circuit is adequate to drive an ordinary amplifier and is remarkably clean. All parts fit into a chassis 7 by 3 by $1\frac{1}{2}$ inches, bent from a sheet of galvanized iron. The placement of parts is not critical but care and the liberal use of spaghetti will reduce hum.

Regeneration is not noticeable at any usable room volume, but becomes severe at very high power. The high frequency response is controlled by the value of R₁ and in some cases dropping the value to 10,000 ohms may be desirable.

The design is such that an extra low frequency boost comes in at 100 c.p.s. although this may be varied by the value of C6. Filament and plate power may be obtained from the associated amplifier power supply and grounding should be done close to the cathode of the first audio stage. To fully appreciate the value of this extra bass, try this circuit with a recording of a good drum solo.

Diagram of circuit for improving bass response of the G.E. magnetic pickup.



15.330, 0215-0345 (not Mondays) to South East Asia with UN programs.

Poland-Despite the fact that "Radio Polskie" wrote Kary, Pa., some time ago disclaiming broadcasts on approximately 9.530 that were believed to come from Warsaw. Miss Dorothy Sanderson, Australia, has now received a reply to her report on these transmissions and the station confirms they had run tests on 31.48 meters. Heard there recently?

Portugal—CS2MF, 9.724, Lisbon, comes in well in Chicago in its daily 1900-2030 transmission to America

The Portuguese outlet on 15.100 broadcasts daily for Portuguese in Africa 1230-1530 in parallel with CS2-MK, 11,027, Lisbon. (Radio Australia)

Rhodes-Kary, Pa., has received verification from the portable mobile station with UN on Rhodes; call is 4UN, frequency of 14.996, and transmitter used was SCR 399 (U.S. Army), 400 watts, with whip antenna.

Roumania-Bucharest, 11.900, 9.520, has news 1500-1530. (Pearce, England)

Sweden—SDB-2, 10.780, and SBT, 15.155, have been good signals lately in the 1900-2000 program to North America, news at start; have DX session Saturdays at 2000. (Glenn, Pa.) The DX program is also heard well Saturdays $10\bar{0}0$ on SBT, 15.155.

Switzerland — International Cross, 6.345, Geneva, has information news bulletin daily 1240, 1540. (Pearce, England)

European Service is heard on HE15, 11.715, and HER3, 6.165, Berne, 0400-0140 (Sundays) and daily 0020-0140, also at 1200-1700. No English noted. (Pearce, England)

Trinidad-Radio Trinidad, approximately 9.625, has improved signals early mornings; BBC news relay 0600.

Has been heard in Australia with excellent signal. (Sanderson)

United States - WRUX, 25.600, is now scheduled on 25.600, 1100-1400, to Europe.

USSR-Radio Moscow's North American periods are announced for 0745-0815, 11.81, 11.88, 15.17, 15.39, 15.41, 17.83; 1820-1930, 11.71, 11.87, 11.88, 11.96, 15.23, 15.39; 1930-1950 only 11.71, 11.96. (McPheeters, La.)

The Moscow beam to Latin America is 2000-2029 in Portuguese (presumably for Brazil) and 2030-2230 in Spanish on (announced) 11.89, 11.72, 11.96, 11.63, 9.66. (Worris, N. Y.)

Petropavlosk, 6.070, has recently been one of the best signals in East in 49-m. band around 0530; easily recognized by poor modulation. (Kary, Pa.)

Huse, Washington, reports Khabarovsk, 8.820, with good signal 0400-0500, but has code interference, noise, and poor modulation; no English noted.

Fargo, Ga., reports Radio Moscow with an English session 1230-1330 on approximately 15.40. (This is probably beamed to Britain.)

Vatican—HVJ's 31-m. outlet has

NEW SURPLUS SPECIALS

- TUBES -THYRATRONS

TRANSMITTING	THYRATRONS
RK75/307A\$4.50	2D21 Min
450TH/6C2122.50	3C23
750TL47.50	FG81A
WL533 750W U.H.F.	C6A
Triode17.50	
714AY Magnetron 9.50	All Tubes New Box
730A Magnetron10.75	Standard M

....\$1.25 475 4.75 8.50

xed and of Standard Mfg.

RECTIFIERS FG32.....\$4.00 3/1B..... 5.95 531.....18.00 3B22 2.73 4B28/289414 6 Amps 3.95

RECTIFIERS—DRY DISC TYPE

Continuous Duty Ratings 3.5 V.A.C. 1.8 V.D.C. 1.0 Amp. Full wave bridge....... \$0.90 6.5 V.A.C. 2.2 V.D.C. @ 3.0 Amps. Full wave center tap. 1.20 36 V.A.C. 200 Mil. D.C.H.W.... 36 V.A.C. 2.2 Amps D.C. Full wave bridge...... 3.75 54 V.A.C. 1.6 Amp. D.C. G. E. Full wave bridge 4.40 154 V.A.C. 600 Mil. D.C. Full wave bridge..... 6.85 180 V.A.C. 400 M.A. D.C. G.E. Full wave bridge 6.90



T-102 - Filament Trans, ormer. American Transformer Co. Spec. 29106, Type WS .050 KVA, 50/6J cyc. Single phase, 35 KVA test, 12 KV D.C. operating. Primary 115 V, secondary 5 V., 10 amps with in-tegral standoff insulator and socket for 250T, 371, 872, 5563, etc. recubes \$12.50

Net wt., 15¾ lbs. Dim. 6½" W x 6 D x 12" H.O.A.

CONDENSERS

COMPENSERS	
• 150 Mfd 50 V. Dry Electrol	ytic \$0.4 0
• 500 Mfd 200 V. Dry Electro	
 2 Mfd 600 V, Tubular oil 	
• 10 Mfd 600 V. oil	
	1.09
	2.40
• 50 Mmf 32 K.V. Tubular	Vac. Jenning #VC-50 4.99
 250/250 Mmf 3000 V. Varia 	

TD A NICT A TC

IKANJIAIJ
•*115 V. 50/60 cycle input 103-126 V. output @ 2.17 Amps
• 115/230 V. 50/60 cycle input 0-260 V. output @ 2½ Amp
 *GR Variac, 11.5 V. 50/60 cycle input 0-135 V. output @ 5 Amps. Cased
• 115 V. 50/60 cycle input, 0-135 V. output @ 10 Amp
*0-115 V. @ 100 Amp. or 230 V. @ 50 Amps. 11.5 KW

TRANSFORMERS

•	Power 80-110-220 V. Pri. 50-1600 cycle 422 V. 25 Mil. C.T. @ 6.3 V. 3 Amp. Secondary	1.25
•	110 V. 24 V. @ 1.0 Amp. Uncased	
•	Mic input double carbon, 18-6000 ohms	.70
	*Removed from new equipment.	

Onan Gasoline Generator Type CDO-73004-A (for TBW Radio Equip.) 120 V. 800 cycle, Single Phase @ 9.8 Amps 14 V.D.C. @ 20 Amps. New in watertight metal case... \$140.00
Telescoping Antenna AN-75R 1/2" to 7'


Telescoping Antenna AN-75B 17	
solid brass clamp on	
Thermostat Switch, Fenwall,	50°
+400° F. 110/220 V. 2500 Wat	tt con-
tacts, adjustable	. \$1.60
K.V. Meter Multiplier resisto	r meg
1/10% Noninductive w.w	. \$1.25

Sound power phones, Navy type Complete w/microphone, headset 50' cord.

NEW RA38 POWER SUPPLIES

115V., 60 cyc. input adjustable output 0-15, 000V. A.C. or D.C. @ 500 Mils. Complete with extra set of new tubes and remote control. Shipping weight 2100 \$250.00 lbs.....

1527 E. SEVENTH ST. LOS ANGELES 21, CALIF.



No Orders Under \$3.00 Please 30% With Order Balance C.O.D. All shipments made Express Collect. Write for additional information on above items or for Special Quantity Discounts.

TELEVISION RECEIVER-\$1.00

Complete instructions for building your own television receiver. 16 pages—11*x17* of pictures, pictorial diagrams, clarified schematis, 17*x22* complete schematic diagram and chassis layout. Also booklet of alignment instructions, voltage and resistance tables and trouble-shooting hints.—All for \$1.00.

CERTIFIED TELEVISION LABORATORIES 5507-13th Ave., Brooklyn 19, N. Y.



ORIGINALLY sold up to \$55

Sacrificed Because They're
POST-WAR Surplus
Waterproof Shockproof

Waterproof Shockproof
Luminous dial , sweep second hand anti-magnetic
, imported Swiss precision
movement and case.
You get them now for a small
faction of original prices.
Don't delay! Order now
while they last. Send only \$i
down payment with order. Pay
balance to postman on arrival,
plus postage. Or we pay postage at you enclose \$12.95 plus
\$1.30 Fed. Tax.

Receive Reg. \$2 expansion band FREE with Drepald
order. Moncy back in 5 days it not delishted. Order now.

MARYLAND DISTRIBUTORS, Dept. 175

MARYLAND DISTRIBUTORS, Dept. 175
501 E. Baltimore 5t. Baltimore 2, Md.

398-2 BROADWAY, NEW YORK 13, NEW YORK

BARGAINS IN SURPLUS

BC-603 RECEIVER, 10 tube, superhet FM receiver; Loster Seely discriminator, 10 channel; pretuned, push-button selector; optional manual tuning; adjustable squelch control; speaker mounted in receiver; freq. range 20.0 to 27.9 Mc. Few small changes in RF Patterns will cover 10 and 11 meter bands. Complete w/tubes but \$13.95 w/o power supply, LN. \$13.95 BC-604 TRANSMITTER, wide or narrow band FM 30 watt power output. Excellent possibility for 10 or 11 meter exciter. 10 channel, crystal controlled, push-button selector frequency range 20-27.9 Mc. Complete w/tubes but w/o power \$11.50 supply and crystals. LN. 604 TRANSMITTER \$22.50 12 Volt Dynamotor for BC-603 Receiver LN. \$8.50 12 Volt Dynamotor for BC-604 Transmit-Volt Dynamotor for BC-604 Transmit Model 905
SCR-178 TRANS. & REC., 2400-3700 KCS, w/spare parts
RC458 TRANS. PO/274N, 5.3-7 MC.
LN
STREAMLINED CABINET RACKS. Chrome decorated, hinged door on top w/catch and hinged door on back. Amateur or W.E. notched panels fit. Black crackled 28½" high, 18" deep. Panel space 26¼" LN
STREAMLINED CABINET RACKS. Chrome decorated, hinged door on back. Amateur or W.E. notched panels fit. Black crackled 28½" high, 18" deep. Panel space 26¼" LN
STREAMLINED CABINET RACKS. STREAMLINED CABINET RACKS. Chrome Stream S Model 905 SCR-178 TRANS. & REC., 2400-3700 KCS

25W. 1500 KC—12 MC A3 Emission 10W LN. \$75

RCA Audio Freq. Meter, Type 306A. Direct reading 0.50,000 cy. Input voltage 1.200 volts RMS. Input Impedance 25.000 ohms. Accuracy ± 2%. Recorder output 5.0 MA, 1000 ohms max. Power supply 105-125V, 50-60 cycles. LN. \$75

Transtats, 11.5KVA, 50/60 cycles commutator range 0.115V, Max. Amps. 100. Can be reconnected for 230 Volts 50 Amps. \$75

"S" METER, 0.1 MA DC 11½". \$3.50

FIL TRANS, 110V/60 cy. input 20 Volts 10 Amps. out. \$3.995

BATTERY CHARGER, input 110VAC output 7.5V 6 Amps. sclenium type. \$8.25

MOTOR GENERATORS, ALLIS CHALMERS, in

put 7.5V 6 Amps. sclenium type. \$8.25

MOTOR GENERATORS, ALLIS CHALMERS, input 115VDC 14A 8600 RPM bail bearing. Output
1.25 KVA 80% P.F. 120V/80cy/lph, 10.4 Amps.
With resistive control of voltage output and frequency built-in. Centrifugal automatic controller
built-in, permitting line-start operation. Fully enclosed. Splashproof. \$100

Same machine for 230 Volt DC operation. \$120

Spare Parts Kit for above consisting of brushes,
brushholders, ball bearings, field colls, etc., in
steel case. \$10

ATR Inverters 6 VDC to 110 VAC 85W...\$17 ATR Inverters 12 VDC to 110 VAC 125W \$14.50

Elec. Lab. Inverters 12 VDC to 110 VAC 150W \$16 Elec. Lab. Inverters 110 VDC to 110 VAC 250W \$26.50

to 110 VAC 125W \$14.00 | HELIPOTS, Model A, 1.8" D, 10 turns, 3600°, 5W, Slide Wire Length 46½", 20,000 Ohms \$4.50 5W, Slide Wire Length 46½", 20,000 Ohms res. \$4.50

G. E. AIRCOOLED TRANS. 1 KVA, 60 cy 460/230-230/115 Volts. \$19

WEST, AIRCOOLED TRANS. 1½ KVA. 60 cy 460/230-230/115 Volts. \$19

PENNA. AIRCOOLED TRANS. 10 KVA, two windings, 220/115 Volts. \$65

G. E. OUTDOOR TRANS. 10 filled, 3 KVA, 60 cy type 118, 3000/3209Y-115/230V \$36

WEST, OUTDOOR TRANS., oil filled, 7½ KVA, 60 cy, type 118, 3000/3209Y-112-20/240V \$100

WEST, OUTDOOR TRANS, same as above only 3 KVA. 500 WEST, OUTDOOR TRANS, same as above only 3 KVA. 500

WEST, OUTDOOR TRANS, same as above only 1½ EVAC STAND RES. \$100 KVA STAND RES. \$100 KVA

 BC-749A Receiver
 \$14.95

 BC-429 Receiver
 7.25

 BC-688A Receiver
 15.95

 BC-230 Transmitter
 5.95

All items new except items noted LN (meaning Like New). If not rated 25% with order, balance C.O.D. F.O.B. Boston. Let us quote on your re-quirements. Write for catalog on company's letter-

ELECTRO SALES COMPANY Dept. R.N., 110 Pearl St., Boston 10, Mass. moved from 9.660 to 9.640. (Fransson, Sweden)

Gillett, South Australia, has heard HVJ on approximately 15.100 calling Madrid at 1115.

Venezuela — Y V K C, Radiodifusora Nacional de Venezuela, has notified Morgan, Pa., that "at present our programs are broadcast in Spanish but soon we shall begin transmissions in English. We have purchased a RCA short-wave transmitter of 50 kw. power which will be installed soon."

YV5RM, 4.915, and YV5RN, 4.920, are in dual to closing 2030; Spanish only. * *

Last Minute Tips

Edward Bonong, chief engineer, Radio SEAC, Colombo, Ceylon, confirms to me that the 15.230 transmitter radiates with 7.5 kw. while the 15.120 outlet uses 100 kw. Current schedules are Main Program, 2330-0130 and 0530-1115 on 15.120, 17.730 (except between 0700-0715), 6.075, 9.520, 3.395; on Saturdays and Sundays transmissions begin at 1930; Ceylonese Forces Program, 0700-0715 on 17.730; the special Sunday transmission to Great Britain at 1230-1430 is carried on 15.120 and 17.770 to British Isles, and on 3.395, 6.075, and 9.520 to other areas (India, Asia, etc.). The 15.230 channel is used only for special broadcasts—such as the recent relay of cricket matches from the BBC, London.

The New Zealand Radio DX League lists XOPB, Chekiang, China, 12.120, 500 watts, 1930-2230, 0030-0930; XKPB, Shansi, 9.500, 200 watts, 1930-2030, 2200-2300, 0430-0955. (Cushen, New Zealand)

Laubscher, South Africa, has received a reply to his report to Radio Diamang, Angola; address is Director, Companhia de Diamantes de Angola, Dundo, Angola. Radio Diamang is operated solely for the entertainment and culture among personnel (company staff and diamond-mine workers). Is scheduled 1330-1430 daily and 0400-0500 Sundays; call is CR6RG and frequency is 8.242. Uses a locally-constructed transmitter pushing 300 watts into Zepp half-wave antenna. They so appreciated Laubscher's report that on August 21 they dedicated a special period of classical music (half-hour) to him, announced in English and presented outside regular broadcasting hours, that is at 1500-1530.

Latest Angola outlet reported by Laubscher is Radio Club de Bie, Silva Porto, Angola, on approximately 7.550, heard with strong signals 1200-1300. Laubscher points out, incidentally, that CR6RS is not Radio Clube de Angola but Radio Clube do Sul de Angola.

Anyone abroad wishing pen-friends through the Swedish Radio should write to "My Friend Abroad," Stockholm C, Sweden. (Skoog)

Sanderson, Australia, reports XNCR. Communist-controlled Chinese outlet on approximately 9.390, heard at 0615 with Chinese news followed by Western music.

Among frequencies being used by

TE ECTRON

TELEVISION COMPONENTS

 \star \star \star

NEW CATALOG NOW AVAILABLE

Describing Our Complete Line of

- Deflection Yokes
- Yoke Match. Transformers
- Blocking Osc. Transformers
- Focus Coils
- R-F Power Supply Coils
- Other Misc. Television Parts

See your jobber TODAY for your free copy, or write direct to

THE TELECTRON CO.

4019 Prospect Ave.

Cleveland 3, O.

-SAVE AT R. P. D.-

Write for Our Free Bulletin!

MICA CONDENSERS

Receiving type .00001-.01......100 for \$2.59 Transmitting type .001-.03......10 for 1.95

STEP DOWN AUTOFORMERS

130-190V	to	110V	25	cycle-160Wea.	\$2.79
200-250V	to	110V	25	cycle- 70Wea.	2.79
70-115V	to	110V	60	cycle-160Wea.	2.79
130-190V	to	110V	60	cycle-160Wea.	2.79
200-250V	to	110V	60	cycle-200Wea.	2.79

FRACTIONAL MOTORS

4 to case....

AMPHENOL COAX. CONNECTORS

TERMS: Remittance with order plus postage or 25 % deposit, Balance C.O.D.

RADIO PARTS DISTRIBUTORS

925 E. 55th Street

Chicago 15, III.

EASY TO LEARN CODE

It is easy to learn or increase speed with an Instructograph Code Teacher. Affords the quickest and most practical method yet developed. For beginners or advanced students. Available tapes from beginner's alphabet to typical messages on all sublects. Speed range of the 40 WPM. Always ready—no QPM.

ENDORSED BY THOUSANDS!

The Instructograph Code Teacher literally takes the place of an operator-instructor and enables anyone to learn and master code without further assistance. Thousands of successful operators have "acquired the code" with the Instructograph System. Write today for convenient rental and purchase plans.



INSTRUCTOGRAPH COMPANY

4711 SHERIDAN ROAD, CHTCAGO 40, ILLINOIS

CONE PATCH

A MUSICAL CEMENT

Saves you Time and Money. Positively does not warp cones. I bottle repairs 50 cones. Postcard Brings Folio. Only \$1.00 a Bottle, Postpaid.

Free 30 day offer with order of Cone Patch "Voicoil" solution. Stops hum. rounds out oval warped V. C. Cores and permits increased wattage without jamming.

RADIO RESEARCH PRODUCTS 6417 Harper Ave. Chicago 37, III.

RADIO & TELEVISION NEWS

Paris for relaying UN General Assembly broadcasts are 17.765, 11.845, 15.100. (Stibb, Wisc.) Transmitters are located 150 kms. from Paris.

Tashkent, Uzbek, USSR, 6.820, has extended its English service for the Far East, now broadcasts each Wednesday, Friday, Sunday at 1200-1230; station is heard well in Sweden, asking for reception reports and comments on programs. (Swedish DX Program)

Bandoeng, Java, is heard by Woodruff, Calif., on approximately 10.40 to closedown 1000.

Beirut, 8.030V, "The Arab Voice of Lebanon," has English period now 1100-1140, news 1100. (Bluman, North Africa, via Radio Australia)

YDC, 15.150 (announced, but actually 15.145), Batavia, Radio Indonesia, is scheduled 0300-1300; English 0600-0700 to Australia; 1000-1100 in French to Indo-China; 1200-1230 French to Europe: 1100-1200 Dutch for Holland; 1230-1300 Arabic for Middle East; 0800-0830 Arabic. (Dilg, Calif.) Sometimes around 0925, $11.\overline{767}$ and 7.275 are in parallel.

Some time ago, Radio Australia announced that Radio Athens had been heard testing on announced 17.745 at 0900-0945, actually on 17.75, according to Herbert Bluman, North Africa; used

Greek, French, English.

P. Jankowski, Radio Officer, European Office of the United Nations, Geneva, Switzerland, informs me that UN programs are scheduled in English daily at 1300 and 1600, followed each period by French language transmission; not on Sundays; each language takes 10 minutes. Russian is scheduled Mondays, Thursdays 1340-1350, and Polish is used those days 1350-1400. The English and French transmissions are carried on both 6.672 and 18.450, but the Russian and Polish transmissions are radiated on only 6.672. Mr. Jankowski comments that "We have been broadcasting regularly for about six months, and judging by fan-mail, have quite a considerable and faithful audience." In a letter to Kary, Pa., it was stated "Many people have said that they would like to hear news about international cooperation and about the United Nations, from a completely objective source. This is what United Nations Radio, Geneva, is trying to give them. We work with a small personnel and do not attempt to compete with larger broadcasting systems. By being absolutely impartial and friendly in its approach, United Nations Radio is trying in a modest way to provide listeners in many countries with reliable information about world affairs. Comments, criticisms, and suggestions are always welcome and should be addressed to United Nations Radio, Geneva, Switzerland. Callsigns are HBF for 18.450 and HBQ for 6.672.

PCJ, Hilversum, Holland, was heard testing recently to Indonesia at 0600 on 15.220, 17.775, 21.480. (Carlberg, Swe-

Bluman, North Africa, has informed Radio Australia he has been hearing



RG8U-500 ft. reels. Brand

New\$16.00

HALLICRAFTERS U.H.F.

New \$225.00 each

WE STOCK A COMPLETE LINE OF ELECTRONIC EQUIPMENT Write for detailed information: TRANSMITTERS, RECEIVERS, CAPACITORS, RADAR, SONAR, FACSIMILE EQUIPMENT, COMPONENTS, TUBES.



TO CHANGE

\$7.25

Per

Pair

Brand New! SCR274N-VHF TRANSMITTER, \$12.95!

Model T23/ARC-5. 4-Channel Crystal Control, complete with tubes, crystals. Tunes 100 to 156 MC. Covers CAA Range Tower and Engry. Freq.—Amateur 2-meter band, etc.

E. M. JOHNSON COMPANY
Distributor Radio Electronic Products W. 615 First Ave. Spokane 8, Wash.

TALK ANYWHERE INSTANTLY TO ANYONE INTER-TALKIE! JUST PL TTONS AND TALK TO OR FR 7 DIFFERENT PLACES! NO INTITION ANY OF THE PROPERTY O GUARANTEED! WRITE FOR MIDWAY SALES CO., RN-11

SELSYN MOTOR VALUE

115 Volts 60 Cycles

From NEW gun directional control units. Bendix, Diehl, size 5, excellent for rotary beam directional control and indication. Operate in pairs as transmitter and receiver. Diameter 31/4",

length 41/2". Designed to connect direct to your 115 volt, 60 cycle, A.C. line.

Pair (2 units), with diagram....\$7.25

WEBER ELECTRIC

150 Maple Ave. Dept. 4, Hershey, Penna.



TUBE BA	RGAINS
10DF DA	KOMIII
3BP1\$ 3.00	803\$ 8.00
3EP1 3.50	826
6AJ5	827R 60.00
7/100	
101012 711111111111111111111111111111111	
316A	954
350A 2.00	955
350B 2.00	957
371B 2.00	162640
531 2.50	1638
723A/B 5.00	7193
725	9002
726A 12.50	9006
71074 12.30	7000 700
METER S	DECIAL
3"0-150 v. D.C. (10 :	ma. movement) \$2.50
Minimum order \$5.00	FOR New York
Write for listings of ot	
LERU LABORA	TORIES, INC.

BEVERLY HILLS, CALIF.

New York 14, N. Y.

GOODHEART

Sharq-al-Adna (which he lists as now located at Amman, capital of Trans-Jordan) on 18.510; believed to be harmonic of 6.170. He says this station now uses a fourth channel, 9.650, in parallel ZJM5, 6.170, ZJM6, 6.790, and ZJM7, 11.720, to 1530 closedown daily.

Chavez, Cuba, reports Manta, Manabi, Ecuador, on 9.860 at 1930-2200, announcing "La Voz de la Democracia;" all Spanish; good level in Cuba but has CWQRM at times.

Our thanks go to Hans F. Breitbarth, a columnist for the widely-circulated newspaper, "El Panama America," in Panama City, in encouraging through his column that Latin-American broadcasters use the English language more freely.

Huse, Washington, reports HLKA, measured 7.933.5, Seoul, Korea, at 0300-0715; no English heard except occasional station identification.

XEFT, 9.548, Vera Cruz, Mexico, generally has strong signals after 0000; news in Spanish at 0000; announces "XETF, La Voz de Vera Cruz" (medium-wave call). (Kary, Pa.)

Paris, 6.200, opens 0000 with news in French; Strong signal. The 9.550 channel parallels; 6.200 leaves the air 0015. but the 9.550 outlet leaves A carrier on to 0030 when begins again in French. Apparently 6.200 is used only 0000-0015 for this transmission. (Kary, Pa.)

The Forces Broadcasting Station, Cyprus, is heard by Kary, Pa., on measured 7.214.5 apparently opening 2200. Berkstrom, Sweden, says this is definitely JCKW, moved from Jerusalem, and now located at Nicosia; heard in Sweden at 1700.

Late tips from Balbi, Calif., include Bandoeng, 4.855, Java, 0800-0930, weak to fair; XGOA, 5.985, Nanking, fair 0500-0915; KZMB, 6.000, Manila, 0430-0930, bad CWQRM usually; Indo-China on 6.095, all French, 0830-0930, QRM bad at times; Chinese outlet on 11.850 at 0430 and later, weak to fair, may be XORA, Shanghai (?); CBFX, 9.610, Montreal, signs on 2300, replacing CBLX, 15.090; XGOY, 11.913, Chungking, has replaced 15.170 for 0830-1040 period. Balbi is hearing a station on

ELECTRON-RAY INDICATOR FOR DYNAMIC **NOISE SUPPRESSOR**

By ROBERT W. TIMMERMAN, W8YIF

USEFUL addition to a dynamic noise A suppressor is an electron-ray indicator tube such as those commonly used as "tuning eyes" in radio receivers. This tube can be made to indicate the opening and closing of both the high-frequency and low-frequency gate circuits. Ability to observe both of these variables continuously and simultaneously is very helpful in adjusting the circuits for optimum performance, and is advantageous in demonstrating the operation of the unit.

The type 6AF6G tube is actually a double vacuum-tube voltmeter, which indicates by the shadow angles on its fluorescent screen two independent voltages applied to the respective control electrodes. With zero voltage on a control electrode the corresponding shadow is a sector of approximately 90 degrees. Increasing the voltage between the control electrode and cathode causes the angle to decrease, until at about 160 volts the angle reaches zero and the eve is closed."

A reactance tube, as used in the dynamic noise suppressor, is connected so that when the gate circuit is closed, the control grid voltage is near zero, the tube is conductive, and because of the high resistance (470,000 ohms) in the plate circuit the voltage at the plate is very low. As the gate is caused to open by increased negative grid voltage, the tube becomes less conductive, the plate current decreases, and the voltage at the plate increases. As the grid voltage approaches the value necessary to cause plate current cut-off, the potential at the plate of the tube approaches the supply voltage (250 v.). Therefore, to obtain an indication of the gate circuit conditions, it is necessary only to measure the reactance tube plate voltage. The circuit diagram (Fig. 1) shows how this may be done with the 6AF6G tube.

In order not to disturb the functioning of the reactance tubes, high-resistance measuring circuits are used. R1-R2 and R₃-R₄ constitute voltage dividers which limit the maximum voltage that can be applied to the control electrodes to a value just sufficient to close the eye. Slightly different values of R2 and R₃ from those shown may be necessary in a particular installation. Closing of the sector should be checked with the suppression control switch in the "off" position. With the circuit adjusted for maximum suppression and no signal applied, the shadow angles should be at maximum, around 90 degrees. If the shadow angle remains small under these conditions, the reactance tube is not conducting as it should. If it is certain that the control grid voltage is correct (approximately zero), a slight adjustment in screen voltage may be required.

After a little practice the conditions and performance of the D.N.S. can be ascertained by a glance at the ray-tube patterns. The dynamic range is indicated by the magnitude of the shadow fluctuations. The absolute frequency range at any instant is also shown, wide angle indicating restricted range and narrow angle wide range. In addition to its value in adjusting the controls, the action of the shadows is quite entertaining, and vividly demonstrates the difference in time constants of the low-frequency and high-frequency con-trol circuits. The high frequency indicator fluctuates rapidly, with each note of music; the low frequency indicator opens and closes only with the general trend of loudness.

-30-Fig. 1

B+ 250 V. 6AF6 5 TO PLATE OF HE GATE TUBE R4 R2 § - 2.2 meg. R2,R3 - 5.6 meg.

RADIO & TELEVISION NEWS

360 Bleecker Street

9.840 at 0500-0930, bad CWQRM, announcing "Radio Sario" and "Radio Nederlands;" says may be Java. This one has been heard for some time by Stark, Texas, who believes it to be Menado, Celebes. Can anyone confirm location?

DAKU, 15.920, commercial transmitter formerly operated by RCA Communications, Inc., now is owned and operated by Press Wireless, Inc. Has 7.5 kw. power using rhombic antenna; located in Germany. (Kary, Pa.)

German radio telephone channels to Argentina and Brazil operate daily on DFU, 17.520; DFB, 14.410, DFM, 19.460, and DLO, 19.975; telegraphy transmissions from Germany to various South American countries operate on DGM, 9.795; DFR, 15.593; DGQ, 20.500; DGJ, 13.375; DFV, 19.443, and DGS, 22.800. (Kary, Pa.)

The Control Commission in Germany now has a transmitter radiating the Nordwestdeutscherrundfunk programs from Hamburg on 7.290 with 50 kw. Antenna is an omni-directional for Europe; scheduled 2300-1730. (Kary,

Karl Schwarz, Vienna, informs me the new Bogota station on 9.520 is heard in Austria at 1830-1930, good level. Karl also reports BFEBS, 15.300, Singapore, fine signal at 0930-1130 closedown.

Dilg, Calif., reports a station on 4.985 announcing "Radio Malaya," location unknown; bad CWQRM; relays Singapore Red and Blue Networks, but when heard was not in dual with either Kuala Lumpur (approximately 6.030) nor Singapore's 4.825 outlet. At 0745 carries Malayan program and has English 0745-0900; fades out around 0930. Station heard by Dilg on 4.845 is believed to be Medan, Sumatra, probably moved from 7.210; takes relay from Holland 0800 and Dutch news from Batavia at 0900. Dilg flashes that XNNR is at Harbin, Manchuria, on measured 7.098, scheduled 0500-0935.

Acknowledgement

Many thanks for the fine reports coming in. A new DX season is just getting under way for many readers. May it be a successful and profitable one! . . . K. R. B.

IT'S HERE THE SENSATIONAL NEW INEXPENSIVE

"GONSET All Channel"

TELEVISION BEAM ANTENNA



DESIGNED BY ANTENNA ENGINEERS

- 20 Second Assembly
- 9 Foot Mast
- High Gain
- Special Radials
- Low Priced
- New Type Mounting Base
- Premium Performance
- Complete with "GONSET Line Tuner

PAT. APPLIED FOR

MANUFACTURED BY



COLUMBIA SCOOPS THE FIELD

INTERPHONE AMPLIFIER & COMPONENTS

COMPONENTS

Operates on 12 V.D.C. at 3.5 amps.
Uses two 6V6GT tubes, dynamotor
for high voltage. Two T-30-8
throat mikes. Two control cords.
Two control boxes. Two HS-30-B
headsets with 3' extension cords.
Complete with mounting screws,
bolts, clamps, washers, etc. Includes instruction manual. BRAND
NEW in overseas

C1/4 OF. cludes instruction NEW in overseas \$14.95

BC 746 TUNING UNITS COMPLETE WITH CRYSTALS

FT type, 243 crystals. No. 3: 3995 and 4450 kc. No. 8: 3525 and 3980 kc. No. 10: 3735 and 4190 kc. **79c** Each

7 FT. TELESCOPIC MOBILE ANTENNA
Solid brass. 7 sections. Coax cablemotorola plug. BRAND NEW in overseas pack. \$1.49

3-CHANNEL OSCILLATOR

3-CHANNEL OSCILLATOR
Audio oscillator with built-in vacuum tube keyer. Will furnish audio signal for transmission of local keying signals over telephone lines to remotely key any transmitter at other end by means of a tone keyer or similar vacuum tube keyer. Complete with instruction book and schematic Minus tubes. Operates on 120 volts AC 50/60 cycles BRAND NEW in original box 12.95

SIGNAL HOWLER

Time interval, automatic signal howler. Use as field calling system. Contains time delay relay. Operates on 2 No. 6 dry cells. Contains terminals for remote opera-tion. BRAND NEW \$8.95

ELECTRONIC MEGAPHONE Complete Conventional-type amplifier. Dry-battery operated. Easy to carry. Use for PA, pienies, fairs, ship loading and construction jobs 1,000 uses.

\$19.95

PEERLESS MATCHING TRANSFORMER

A4233Q. Mike or line to line or mixer, 50/125/200/250/333/500 to 50/125/200/250/333/500. BRAND NEW in original

FIELD TELEPHONE
RM 29-A field telephone unit with
hand crank ringer. Comes complete
with handset and jack for phones.
BRAND NEW in canvas \$9.95
bag. Special at ... bag. Special at ...

BRAND NEW TUBES!

211	5 .39	8012\$2.95
GAC7	.59	95739
6K7	.39	371-A. 1.19
814	2.95	371-B 2.75
1616	-79	833A. 34.50

And Hundreds More!

All prices F.O.B. Los Angeles. 25% deposit with order, Balance C.O.D.

COLUMBIA



It's MORE than LUCK

It's more than luck—that, for 23 years, Quam Speakers have been manufactured by the same management in a field that is noted for rapid, and sometimes sudden, changes.

It speaks well for the sound business policies of the company, its progressive engineering developments and the consistently high quality that has distinguished Quam Speakers.

It, also, explains the confidence in the stability of the company and in its product, Quam Speakers, by service men and manufacturers alike.

Always specify Quam for Speaker replacements. You can depend on their quality, their performance and their guarantee!

Write for Catalog of Quam Adjust-A-Cone Speakers.

QUAM NICHOLS COMPANY


522 East 33rd Place, Chicago 16, Illinois

Quam Speakers are listed in the Radio Industry Red Book.



ASSEMBLING COIN RADIOS

Thousands of dollars have been made during the post year by wide awake radio amateurs who have installed coin radios in Hotels, Hospitals, Motels and Tourist Cabins. Great demand—No experience





Steps

If Sold Outright Much More If Operated on a Rental Basis!

We supply complete chassis with 6 tubes, quarter coin slot and one or two hour timer ready to place in walnut cabinet. Furnished with foolproof lock and coin box. Fill out order blank and mail to:

EICHEL ELECTRONIC CORP. **EVANSVILLE 8, INDIANA**

FILL OUT ... MAIL

EICHEL ELECTRONIC CORP. EVANSVILLE 8, INDIANA

No.	PLEASE SHIP ME	Amt.
	Cabinets with lock @ \$6.75	
	6 Tube Chassis @ \$18.65	
	5 Tube Chassis (including plastic auxiliary case) @ \$16.50	
	Timers @ \$6.50	
the times	rstand either of the above char r and cabinet include all of t latest model coin operated ra	he parts

Street No. City and State.....

RADIO COURSES

- RADIO OPERATING CODE RADIO SERVICING ELECTRONICS F.M. TELEVISION
 - REFRIGERATION SERVICING

Write for Catalog and Picture Brochure Y.M.C.A. TRADE & TECHNICAL SCHOOLS 15 W. 63rd St. (N'r B'way) New York City

Wanted

Wanted

2 sets of ARC5 equipment as follows: R25 Receiver (1.5 - 3 mc.) MT7A Receiver Rack, MT5 Receiver Base, T18 Transmitter (2.1 - 3 mc.), MT69 Transmitter Rack, MT68 Transmitter Base, MD7 Modulator Dy8 Dynamotor, MT76 Modulator Base, MT77 Relay Base, T17 Microbhone, HS33 Headset, E39 Receiver, local tuning knob, PL152 Plug, PL147 Plug, PL151 Plug, PL148 Plug, 9377 Plug, Box 468, % Radio & Television News, 185 N. Wabash Ave., Chicago 1, Illinois.

AM-FM Receiver

(Continued from page 64)

quired for a stated output gives the transfer impedance of the first i.f. transformer. The deviation of this value from the value obtained with subsequent circuits heavily loaded gives an indication of the amount of feedback present, insofar as the first i.f. transformer is involved. In the receiver described, the indicated transfer impedance changes from 7050 ohms to 6500 ohms when the plate winding of the second i.f. transformer is shunted with a resistor of 5100 ohms. The amount of feedback required to produce this change is considered small enough to be satisfac-

The primaries of the i.f. transformers for both AM and FM are connected in series, but in the FM position, the AM winding for the first i.f. transformer is short-circuited. In the AM position, it was noted that a considerable d.c. voltage develops across the electrolytic stabilizing condenser of the ratio detector at a number of discrete frequencies. Investigation showed these frequencies were amplified harmonics of the AM oscillator frequency and corresponded to oscillator frequencies of one-fifth, onesixth, etc., of 10.7 megacycles. The AM performance did not seem to be impaired, but it may be preferable to arrange the switch to short-circuit or disconnect the FM i.f. transformer winding when the AM system is in

From Fig. 2, it can be seen that the oscillator-grid circuit of the 12BE6 is switched to change from FM to AM. The diagram is shown for the FM band. The oscillator circuit for FM is of the Colpitts type to avoid switching the cathode. In an earlier design in which a Hartley-type oscillator circuit was used for both AM and FM, considerable difficulties with parasitic oscillation were experienced in trying to switch the cathode lead. A trifilar choke, consisting of three wires twisted together and then wound as a coil, provides impedance to ground for the catnode and the two heater leads. The ratio of the internal capacitance between cathode and screen grid to the capacitance between oscillator grid and cathode determines the feedback. It was found that when a small amount of capacitance is added between cathode and oscillator grid, the oscillation is increased. Use of a 4.7 μμfd. condenser gives a minimum d.c. voltage at the oscillator grid of 3.5 volts, a plate current of 1.9 milliamperes, and a screen current of 7.5 milliamperes. The sensitivity can be increased 10 per-cent by omitting the external grid-to-cathode capacitance, but the added margin of safety obtained by maintaining the higher oscillator voltage is considered more important than the improvement in gain.

Operating the heater and cathode of the converter tube at the same r.f. potential avoids microphonics caused by variations of heater-cathode capacitance due to vibration. The resistance in the signal grid of the 12BE6 is kept low so that any grid current will not bias the tube and thus reduce the conversion gain.

For both FM and AM the oscillator is operated at its fundamental frequency which is above the signal frequency. The FM tuning range is 86 to 111 megacycles and the AM range is 530 kilocycles to 1620 kilocycles.

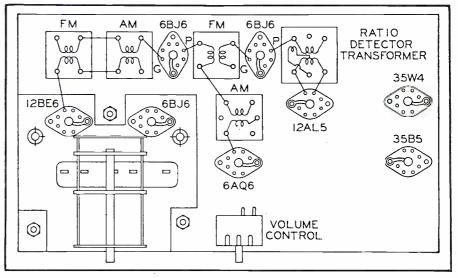
The r.f. stage is tuned for the FM band and untuned for the AM band. The wafer switch simply connects the FM tuned circuit in parallel with the AM untuned circuit. An AM i.f. trap is included as part of the AM interstage circuit.

The grid of the 6BJ6 r.f. amplifier is switched from the AM tuned input circuit to the FM tuned input circuit. The FM antenna winding is coupled closely to the FM r.f. coil.

Gain and Noise Measurements

The over-all gain of the r.f. and converter unit at FM frequencies can be defined as the ratio of the i.f. volt-

Fig. 4. Mechanical layout of chassis viewed from the bottom.





Two **NEW** Radio Screw and Nut Driver

NO MORE HUNTING THE RIGHT DRIVER!

VACO ZB 50 KIT



5 screw drivers in 1! 1/8", 3/16", and 1/4" regular blades and No. 1 and No. 2 Phillips blades snap into break-proof, shockproof handle. Preci-

sion built throughout ... no wobble. Oil tempered Chrome Vanadium steel blades ... comfortable grip fire-safe Amberyl* plastic handle. Fully Guaranteed! Price, including leatherette tool roll, \$2.22

VACO ZS 60 KIT



5 nut drivers in 1! Interchangeable sockets fit into same Amberyl* plastic handle to provide 4", 5/6", 11/2", 3/8" and 1/6" hex, wrenches, Super

hard steel for long socket life! Large, comfortable-grip handle is deep-fluted for greater torque. Whole kit including leatherette tool roll fits comfortably into back pocket. Fully Guaranteed! Price \$2.22.

*Trade Mark Registered



See Your Jobber. Or Order Direct

Plant Managers ... Write for New Catalog. More than 250 types and sizes of drivers!

317 E. Ontario Street Chicago 11, Illinois

Prepare for a Good Job Now in



LEARN QUICKLY IN THE GREAT SHOPS OF **U**

NOT A "HOME STUDY" COURSE

Get ready for a better job, bigger pay NOW in Radio-Television. Cash in with "All-around" knowledge of Radio-FM.—Television. Train on actual equipment not by "Home-study". You learn quickly at COYNE because it's a real SHOP coursel

G.1. APPROVED . . also Finance Plan for NON-VETERANS. Don't let lack of cash hold you back. Many earn while learning. Special plan for men of draft age. Get facts today!

SEND COUPON FOR FREE BOOK

Send at once for Big Free Book on Radio, Television, F. M., Electronics and facts about our Finance Plan.

--- MAIL THIS COUPON TODAY Coyne Electrical and Radio School 500 S. Paulina St., Dept. 88-1K, Chicago 12, III. Please send Big FREE Book and complete details.

NAME		•	•						•			•			٠								

STREET.... CITY.....STATE.

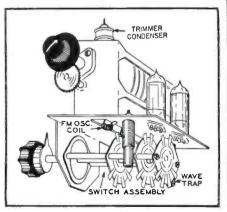
age at the first i.f. grid required to produce a specified output to the r.f. input voltage required to produce the same output. The r.f. input voltage is measured at the signal generator terminals with a 300-ohm dummy antenna connected between the generator and the antenna terminals of the receiver. The value obtained by dividing the current input required at the converter plate by the voltage r.f. input is a better index of r.f. unit performance, because the first i.f. transformer is thus excluded. Neither measurement, however, can give information about the performance of the separate stages and the individual components used. The procedure used to obtain this information follows.

An r.f. signal is introduced at the signal grid of the converter through a 300-ohm resistor and an adjustable series condenser. The condenser consists of two lengths of hookup wire twisted together. Fig. 6 is a sketch of this arrangement with the equivalent circuit applicable to the type of measurement discussed. The series condenser is adjusted to the value requiring the minimum input for a given output by twisting, untwisting, and cutting the wires. The amount of capacitance used may be measured, and from this value the approximate conductance reflected from the 300-ohm resistor can be computed. This data is useful in pointing out excessive circuit losses. This measuring technique has the advantage that the input required for a given output does not depend critically on the point at which the condenser is connected. Estimates of conductance made by this method do, however, apply to the specific connection points.

The same method may be used to introduce a signal into the grid circuit of the r.f. tube. Comparison of the input required for such a test with the input required when the signal is introduced through the antenna terminals gives information as to the efficiency of the antenna coupling circuit provided.

Performance data for the r.f. unit is given in Table 3: Data for the FM band was obtained by the method described. Conventional methods were followed in obtaining the AM data. A uniform gain of 4 for the 12BE6 con-

Fig. 5. Sketch of r.f. sub-assembly.



GREAT NEW FEDERATED SMASH VALUES

for YOU!



8-DRAWER EQUIPTO STEEL SHOP CABINET Now in Stock!

Despite current steel shortages, we have a limited quantity of these remarkably useful cabinets in stock NOW. Contains 8 drawers, each with 4 compartments. Overall: 25½° wide, 10° high, 12° deep. Olive green baked enamel finish. Can be stacked up to six high. Your Cost. each

LEACH AC RELAY

DPDT, works on 110 volts AC. fa" silver contacts. Heavy construc-tion. Your Cost \$1.39





SAPPHIRE NEEDLE

Playback. Precision ground. Good for 10,000 plays! 79c

JUST OUT!

HALLICRAFTERS Model T-67



10-Inch TELEVISION RECEIVER \$295

Complete with 22 tubes and picture tube Here is Halli-crafters new 10" Direct View Tele-

vision set, with pushbutton tuning on 12 channels, inter-carrier FM sound system. Attractive speaker grill in top. Handsome polished wood cabinet. Now in stock!

CERAMIC PLATE CAP

Millen type #36001 for use on high volt terminals of tubes such as 866A, etc. \$1.50 TEN FOR.....



3 GANG COND Compact RF variable, 365 mmfd, with trimmers.
Only a few left at this 98c terrific low price!

Famous Make RF CHOKE

2.5 Milhenrys 500 Ma DC. Six thin universal pies, isolantite core, insulated mig brackets. Very special, at.... 59c



ACORN TUBES, types 954, 955. \$3.90 957. Your Choice, TEN for..... \$3.90

Please Include 25% Deposit with order. C.O.D. Minimum Order \$5.00. DEPT. 28-N

ederated **NEW YORK CITY** 80 PARK PLACE

Digby 9-3050

Purchaser ALLENTOWN, PA. 1115 HAMILTON ST.

Allentown 3-7441

LOOKING FOR RELAYS? RADIO NOISE FILTERS?

Thousands Available These and Many More Items Listed in Catalog R 10 SENT FREE.

TUBES! GUARANTEED!

	1		
TYPE	PRICE	TYPE	PRICE
ILA6	\$1.65	843	\$0.65
ILAU	.65	851	49.50
11.4	.65	860	2.75
1 V	.05		2.13
1L4 1V 2X2/879	.65	864	.65
OILT.		866A	.75
6AC7	.95	872A	1.65
6AG7	.95	954	.45
6C4	.55	957	.45
6F8	.95	968	.25
6G6G	.85 .55	1613	.85
6H6GT	55	1616	.95
6L6	1.10	1625	.45
	.65	1626	.45
6SA7	.45	1629	.18
6SD7			:18
6SQ7	.65	1632	.19
6SJ7	.65	1641/RK60	.65
6Y6	.75	1644	1.25
6X5	.65	1294/1R4	.65
7B7	.65	3D6/1299	.65
7C7	.95	388A	3.95
7F8	.95	394A	2.95
7N7	.85	1044/1R4 1294/1R4 3D6/1299 388A 394A 9002 9003 9006	.35
7Ÿ4	.75	9003	.25
12K8	.95 .55	9006	.35
1207	55	8013	2.95
1207 12SL7	.65	RK60/1641	
13C N/7	65	RK72	.75
30 SPECIAL	.00	RK73	.45
(VT52)		1B24	
32	.65		
32	.85	2C46 3B27/836A	.95
25Y5	.85	3B27/838A	2.95
25Z6	.75	3C23	2.95
35L6	.65	4827	2.95
38	.65	4C33	2.95
45 SPECIAL		4D32	9.50
(VT52)	.35	14E6	.55
56	.55	23 D4	.45
210	.65	HY114B	.45
250	.65	3C23 4B27 4C33 4D32 14E6 23D4 HY114B 5CP1 2J1005	3.95
350B	4.95	2J1005	.35
801	.95	Amperite V	
814	4.95	Regulator	13-4 .25
826/2J	.95	E1148	.95
841	.65	VR78	.45
041	.05	V 11.70	.43
		1	

IRC PRECISION RESISTORS

Types WW3, WW4, and WW5

		F	ollov	ving size	s ar	e	
in	1%	and	2%	toleran	ce	Price	\$.35
	1	mea		66,00	0	15	00
	.8	**		54,50	0	14	00
	.75	**		46,00	0	12	00
	.7	**		40,00	0	10	00
	.6	**		33,00	0	7	50
	.268	44		13,30	0	2	35
	.22	44		12,00	0	1	30
	125.	000		10,00	0	1	25
	120			7,50	0	1	10
	109	000		4,50	0		55
	100	000		4,30	0		22
	95	.000		4,00	0		20
	92	000		2,50	0		14
		000		2,23			12
		,000		2,20	0		10
		,000		1,70			6
		_					

		Follo	owing sizes	are	
5%	or	better	tolerance,	Price	\$.15
	22	2,000	70	50	•
		40	2.5	30	

40	35	. 30
The	following size	:5
1% or	better. Price	\$.10
17,300	105.8	4.4
4.285	63.96	4.35
1,123	53.32	4.3
988	33.22	3.94
414.3	23.29	3.5
366.6	13.52	1.563
220.4	13.333	.29
147.5	10.2	.268
	5.1	.25

TRANSTAT VOLTAGE REGULATORS

Model #29144
Fixed Winding 115 Volts—60 cycles
Commutator range 75-120 Volts
Maximum output .25 KVA
Housed in shielded case 5" x 6" x 6" Price \$6.95

Type RH
Fixed Winding 115 Volts—400 cycles
Commutator ranges 75-120 Volts
Load—72 KVA
Housed in Shielded case 5½" x 6" x 6½"
Price \$1,95

EDLIE ELECTROÑICS, INC. 154 Greenwich St. New York, N. Y.

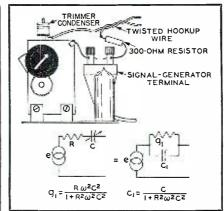


Fig. 6. Setup for making r.f. measurements.

verter is obtained over the FM band. The over-all FM front-end gain measured with a 300-ohm dummy antenna varies from 24 at 105 megacycles to 28 at 90 megacycles.

Receiver noise in the FM band was measured by determining the signal input at which a change from zero to 30 per-cent frequency modulation increases the audio power output by 30 db. The required signal level at 96 megacycles is 31.0 microvolts. In the AM band, the equivalent-noise-sideband input is 3.1 microvolts per meter at 1000 kilocycles.


Frequency Stability

The oscillator frequency drift during the first 15 minutes of chassis warm-up is 75 kilocycles at a signal frequency of 100 megacycles. Compensation for this drift can be effected by connecting a 5 $\mu\mu$ fd. condenser having a negative temperature coefficient of 750 parts in a million per degree C between the screen-grid terminal and oscillator-grid terminal of the 12BE6 socket.2 With this compensating condenser, the warm-up drift is reduced to approximately 20 kilocycles. These tests were made with the receiver in the open, so it is probable that further adjustments would be required to obtain compensation when the receiver is in a cabinet.

Conclusions

The problems encountered in the construction of this a.c.-d.c. receiver were not too much different from those of an a.c. design. The 6BJ6 tubes give good performance in the r.f. and i.f. stages. The current required for the receiver is below the maximum rated value for the 35W4 rectifier and the rectified voltage obtained is sufficient to give satisfactory operation of the 12BE6 and 6BJ6 tubes. The 12BE6 can give as good performance in a circuit which includes high-frequency switching as it can in a circuit without switching. The circuit and the physical layouts must, however, be such as to permit short leads; the penalty for failure to observe this precaution is low gain and, frequently, parasitic oscillations.

As to whether an a.c.-d.c. receiver ² RCA Application Note No. 122, "Compensation of Frequency Drift."



FREE to every reader of RADIO ing to buy. "How to Use Diag tions, short cuts on the use of d The 26-page INDEX will tell vo cluded in SUPREME "Most-Ofte manuals. If you need a circui cluded in SUPREME "Most-Orten-Needed manuals. If you need a circuit at any ti will tell you where to get it. Get both volume FREE, just send 2c stamp for post

SUPREME PUBLICATIONS 3727 West 13 St. Chicago 23, ILL.



MODEL 300



BRADSHAW INSTRUMENTS CO. Dept. RN 348 Livingston St. Brooklyn 17, New York

ALL-ALUMINUM ANTENNA

\$971

New 13 channel television antenna features all aluminum construction. Has sturdy all weather insulators, weather insulators, comes complete with all hardware. Nothing else to buy. Quantity limited. Order yours





ALMO RADIO COMPANY

509 Arch Street

Phila. 6, Penna.

BROADCAST ENGINEERING

Practical training in modern broadcast station operation and maintenance: including disk jockeying and sound recording—under supervision of licensed Broadcast Engineers. On-the-job type training in our well-equipped Broadcast Station Workshop and laboratories with commercial equipment; also, training films. Enrollment limited to high school graduates. Approved for veterans. Investigate and compare. Send for Bulletin B.E.—no obligation.

WESTERN RADIO COMMUNICATIONS INSTITUTE 341 West Eighteenth St., Los Angeles 15, Calif.

for both AM and FM reception will cost less to manufacture than an a.c. AM-FM receiver the answer is problematical, but there is no doubt that both will cost considerably more than a receiver for the AM broadcast band alone. An a.c.-d.c. AM-FM receiver does have the features of being smaller in size and lighter in weight than an a.c. receiver employing a power transformer.

SCHONING NEW RPEES PREXY

WILLIAM O. SCHONING of Lukko W Sales Corp., Chicago was elected president of the Radio Parts and Electronic Equipment Shows, Inc., sponsors of the annual Radio Parts Show. Robert C. Sprague, Sprague Electric Co., North Adams, Massachusetts was elected vice-president; John L. Robinson of Croname, Inc., Chicago was named secretary, while Walter W. Jablon of Espey Mfg. Co., New York will serve as treasurer.

Mr. Schoning represents NEDA on the board, Mr. Sprague represents RMA while Mr. Robinson and Mr. Jablon represent the Association of Electronic Parts and Equipment Manufacturers and Sales Managers Club, Eastern Division, respectively.

Other directors elected include Jerome J. Kahn, Standard Transformer Corporation (RMA); Les A. Thayer, Belden Mfg. Co. (EP&EM); Aaron Lipp-man, Aaron Lippman & Co. (NEDA); Charles Golenpaul, Aerovox Corporation (SMED); and Lew Howard, Triad Transformer Co. (WCEMA).

The Show Corporation confirmed a four-day Show plan for 1949 at the Stevens Hotel in Chicago to run from Tuesday, May 16th through Friday, May 19th. On Thursday, May 18th, the Show Corporation will join with the Radio Manufacturers Association in an all-industry dinner to honor RMA's twenty-fifth anniversary. Leslie F. Muter of the Muter Co., Chicago, was named a guest member of the Show Committee's banquet and publicity committees to facilitate arrangements for the dinner program.

The Board also voted to recommend to the sponsoring groups that the 1950 trade show be held at the Hotel Waldorf-Astoria in New York.





has left?"

"Don't Get Your Fingers Burnt"

SAYS SPEEDY

Use the NEW

9C Amo Miniature TUBE PULLER

"Prevents Tube Breakage and Burned Fingers'


It's easy to remove or insert miniature tubes with the new G-C Amo Miniature Tube Puller. Inserts or extracts tubes where fingers will not reach—into hardto-reach places. Saves time and money.

No. 5093—Miniature Puller Net . . . 99c

Write for catalog, Dept. H, or see your distributor. (DISTRIBUTORS: WRITE FOR DETAILS)

Manufactured by

GENERAL CEMENT MANUFACTURING CO. ROCKFORD, ILLINOIS, U.S.A.



AC POWER SUPPLY AND SPEAKER



Completely wired power supply and speaker, with volume control C. W. and on & off switch, housed in metal cabinet. For Command Receivers, with connections to plug into receiver or rack, and 110 Volt 60 cycle line.

Price: Completely \$14.95

BC-454 COMMAND RECEIVER

to 6 Megacycles. Price with chematics. \$6.95 NEW TUNING CRANK for Comand Receivers

65c Each. TRANSFORMER FOR

RECEIVERS 115 Volt. 60 cycle Primary: Sec. 250-0-250 Volt. 50 MA; 6.3 Volt and 24 Volt. with AC Schematic. NEW. 52.95 DUAL RECEIVER RACK \$1.25



TRIPLE RECEIVER RACK 1.50 MOBILE DYNAMOTORS FOR COMMAND

COMMAND TRANSMITTERS WITH SCHEMATICS:

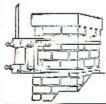
BC-696-3-4 Megacycles. NEW: \$15.95. USED . \$14.95 BC-457-4 to 5.3 Mc. 11 - 45/-4 to 5.3 Mc. 1 ED 55.95 BC 458 - 5.3 to 7 Mc. NEW 87.95 1 SED 55.95 BC 456 MODULATOR for



TRANSFORMER FOR

COMM. TRANSMITTER—Primary 110 Volts, 60 Cycle. Sec. 525-0-525 Volt, 250 MA; 12-12 or 24 Volt, 3 amp., 5 Volt, 3 amp. DUAL TRANSMITTER RACK, NEW

ANTENNA MAST MOUNT



Multiple Mast Mount. Can be mounted on chimneys, on gable, or flat roots, or on sides or corners of brick or frame walls. Ideal for holding all popular types of television and FM Antennas in sizes up to 1½ diameter. Made of aluminum, with steel hardware plated. Completed with banding for chimney mounting. Price 54.50 Less banding 3,00

SELSYN TRANSMITTER AND INDICATOR





Ideal as Radio Beam position indicator, for Ham, Television, or Commercial use. Complete with 1-82 five-inch indicator. Autosyn Trans. 12 Volt 60 Cycle Transformer and wiring instructions. 1-82 Indicator only 4.95

DYNAMOTORS—INVERTERS—MOTORS
PE 98—DYNAMOTOR
14 Voit for SCR 522.
PE 94—DYNAMOTOR
28 Voit for SCR522.
MG-149F—INVERTER—Input 24 Voit DC: Output
26 Voits, 400 Cycle, 250 VA. or 115 Voit, 400 Cycles, 400 VA.
Reconditioned and tested.
MOBILE DYNAMOTOR—9 Voit input, output 405 Voit, 95 MA. 6 Voit input, output 405 Voit, 95 MA. 5 NEW.
MOTOR—6 Voit AC-DC Motor, ideal for auto fans models, etc. Shaft ¼ xx%. USED: (Tested). 51.50

TRANSFORMERS

IRANSFORMERS

24 V. 1 amp. Sec. 110 V. 60 cyc. Pri. 1.50

24 V. 5 amp. Sec. 110 V. 60 cyc. Pri. 1.50

12 V 1 amp. Sec. 110 V. 60 cyc. Pri 1.50

ADDRESS DEPT. RN. PRICES ARE F.O.B. Lima, Ohio. 25% deposit on C.O.D. orders.

132 SOUTH MAIN ST. LIMA, OHIO

TECHNICAL KOS

OIL FILLED CONDENSERS	TRANSMITTING MICAS
.05 MFD 1000 V \$0.35	.00005 2500 V \$0.15
.05 500 V .14	.00005 3000 V .35
.1 2500 V .75	.000 0 5 5000 V .85
.1 7500 V f.65	.000067 2500 V .20
2x.1 7000 V 4.10	.00007 2500 V .20
.12 15000 V 7.95	.00025 2500 V .25
.25 1000 V .35	.00025 5000 V .85
1.25 4000 V 2.15	.0005 2500 V .25
1 .25 6000 V 3.75	.00072 5000 V .85
10x.25 600 V 1.05	.0008 5000 V .85
.5 600 V .28	.0001 2500 V .25
.5 1000 V .40	.0011 5000 V .85
.5 2000 V .75	.002 1200 V .20
.75 2000 V .60	.002 3000 V .65
.77 330 VAC .30	.003 2500 V .30
1.0 1000 V .45	.003 3000 V .65
2.0 200 V .20	.004 2500 V .35
2.0 600 V .40	.005 1000 T.V15
2.0 1000 V .60	.005 3000 V .65
4.0 600 V .60	.006 2000 V .35
4.0 1000 V 1.00	.008 1200 V .15
5.0 220 VAC .55	.01 1200 T.V15
6.0 1000 V 1.45	
8.0 600 V .85	
8.0 1000 V 1.75	TUBES-CHOKE-POTS
10.0 600 V 1.00	
30.0 90 VAC 1.40	Tubes: 12K8
30.0 330 VAC 3.75	Metal\$0.29
	Choke: 100MA-
	10II, 250 Ohm .59
25.0 Electrolytic	Pots: 20K-50K-
25 V .40	10010
100.0 Electrolytic	Dual: 1/2 Meg.
25 V .50	′ 250K-50K ′

TELEVICION		
0.1 600V PAPER8	for	1.00
.01 150V PAPER (MIDGET)60		1.00
MICAS .01, .002, .005, etc. ALL VALUES		.08
CONDENSER KIT .0100001100	for	2.99
BATHTUB KIT 3x.15, .05, etc10	for	.58
RESISTOR KIT ASSORTED %&IW100	IOL	1.49

SHIELDED WIRE #22.......50 Ft. for \$0.65

TELEVISION	
ANTENNA with 5' Mast Dipole and Reflector\$	6 95
High Frequency Adapter	4.65
300 Ohm twin lead-100 Ft	1.75 5.50
Standoff ins. 3"-300 Ohm or co-ax Expantion Bolts 4"x3"	.08
Carbolov Drill %"	1.65
%" Friction Tape 1/2 lb. Roll BOOSTER-ALL CHANNELS	16.50

\$2.00 min. order F.O.B., N.Y.C. Add postage 50% deposit, balance C.O.D. with all orders. Manufacturers' inquiries invited. Send for Flyer. Prices are subject to change without notice.

TECHNICAL RADIO PARTS CO.

265 Greenwich St. Dept. RN-6 N. Y. 7, N. Y.

Trained Men Needed In TELEVISION

INSTALLATION - - - OPERATING SERVICE

also Radio Servicing; Airline Radio; Broadcasting; F.C.C. License Preparation. Over 800 graduates placed in Television, Radio and Airlines in past nine months. Train with the school that has the high placement record. Member National Council of Technical Schools.) Mail coupon for full information. TODAY

Central Radio & Television Schools Kansas City, Mo.

	Central Radio & Television Schools 17th & Wyandotte Streets (Dept. RN Kansas City 8, Mo.
	Please send information about your training and your record of placement of graduates.
	Name
ĺ	Address
	CityState
	AgePhone

AFCA PROCES COMMINICATION NEWS

This Association is a patriotic non-profit organization, with chapters in most of the larger cities, dedicated to developing and maintaining efficient personnel, commissioned, enlisted, civilian, for the supply (including design and development), installation, maintenance and operation of communications and electronic equipment for Army, Navy and Air Force and their supporting civilian activities. It publishes a magazine "SIGNALS" at its national headquarters in Washington. Every American interested in any way in communications is eligible and invited to join.

AFCA News

1949 Convention

Initial plans for next spring's annual meeting were made at a conference held on September 9th. Present were: General S. H. Sherrill, AFCA Executive Secretary; Admiral Earl E. Stone, Chief of Naval Communications; Admiral Edward C. Ewen, Chief of Naval Public Realtions; Capt. Robert Foley and other members of their staffs; Mr. Frederick G. Macarow and Col. E. C. Cover, President and Secretary of the Washington Chapter which will be host to the convention.

Amateur Radio Organization

Lt. Col. George R. Call of Sioux City, Iowa, appointed last May as chairman of the AFCA committee to study the possibility of radio "hams" being better organized for an emergency, has submitted his first report and has made two visits to Washington to gather necessary information. On August 25th and 27th he conferred with the Executive Secretary and with officials of the Army, Navy, and Air Force.

September "Signals"

This issue of AFCA's magazine was dedicated to the Navy in honor of Navy Day, October 27th. It included articles on the Navy Electronics Laboratory, Coast Guard communications, the Marines' code talkers, Navy communications training, and other interesting articles.

Chapter Notes

European

On August 14th, 168 members and guests of the European Chapter boarded the yacht "Gutenberg" at Frankfurt and attended the second quarterly meeting of the chapter which was combined with an eight hour cruise of the Main and Rhine Rivers. Major General Jerry V. Matejka, Chief Signal Officer of EUCOM, addressed the members and commended the progress being made by the chapter.

A European Advisory Committee, to represent the three services, was appointed as follows: Col. R. W. Raynsford, Army; Col. D. C. G. Schlenker, Air Force; and Commander R. B. McCurdy, Navy. Representation on the Membership Committee was extended to include the Air Force; OCSigO, EUCOM: Frankfurt Signal Office; Constabulary; 1st Division; and the Navy. It was decided to extend guest membership in the European Chapter to Generals Clay, LeMay, Keyes, Milburn, Huebner, White; Admiral Schuirmann; Ambassadors Murphy and Erhart; and the Post Commanders and Commanding Officers of the Naval Advance Base at Bremerhaven.

Los Angeles

The initial meeting to form a Southern California Chapter of AFCA was held on October 15th at 8 p.m. at KMPC Studio A, 5939 Sunset Boulevard, Los Angeles. The meeting was preceded by a dinner at the Palms Grill. The main speaker was Capt. Harry C. Butcher, Naval Aide to General Eisenhower and author of the book, "My Three Years with General Eisenhower."

Richmond

Officers and committee chairmen of the Richmond Chapter met on September 9th to formulate plans for fall activities. The first dinner-meeting of the chapter was held on October 12th. General S. H. Sherrill, National Executive Secretary, came down from Washington to address the members.

Sacramento

The Board of Directors of the Sacramento Chapter met on August 25th at the Sutter Club. Present were: Lt. Col. Wesley E. Calkins, McClellan Field, Air Force Counsel; Milton G. Mauer, Div. of Commercial Engineers, PT&T; Paul Carrington, PG&E; Robert D. Livingston, President, Junior Chamber of Commerce; George H. Brereton, Chief, State Div. of Identification; Waldeman E. Doyal, Sierra Camera Club; George H. Melvin, Executive Secretary, Sacramento Chapter; and H. M. Skidmore, Public Information Officer, Sacramento Signal Depot. 'Col. Stewart W. Stanley, Commanding Officer of the Sacramento Signal Depot, who attended as a special guest, was appointed Signal Corps Counsel for the Chapter.

Seattle

The Seattle Chapter held a dinner meeting on August 5th at the American Legion Hall. The speakers were Col. Fred Andrews, former Commanding Officer of the Alaska Communication System, and Major Joyce B. James of ACS. The feature of the evening

RADIO & TELEVISION NEWS

was a talk and demonstration on Micro-wave Phenomena presented by Mr. J. Key, Demonstration Supervisor of the Pacific Telephone & Telegraph Company.

Spanish War Veterans Division

The officers of the Spanish War Division of the U.S. Veterans Signal Corps Association have accepted an invitation to become an honorary division of AFCA. The U.S. Veterans Signal Corps Association was organized by Signal Corps veterans of the Civil War in 1867. The Civil War Division was disbanded in 1919 and the Association has been continued in existence by the Spanish War Division, which was organized in 1899.

There are some 300 members of this Association throughout the United States, of whom about thirty attended the annual encampment of the United Spanish War Veterans in Washington, August 22nd to 26th. At the Veterans luncheon at the Hotel Hamilton on August 24th, John White of Dallas, Past Commander, United Spanish War Veterans, was the principal speaker. Col. E. C. Cover, Secretary of the Washington Chapter of AFCA, spoke concerning the activities of his chapter, and Brig. Gen. S. H. Sherrill, Executive Secretary of AFCA, addressed the delegates, outlining the aims and purposes of AFCA, and extended the invitation for the Spanish War Signal Corps Veterans to become an honorary division. Officers of the Spanish War Veterans Division, AFCA, were elected as follows: Asa T. Pierce, Commander, and George A. Marshal, Adjutant.

-30-

SHIELDED WIRES

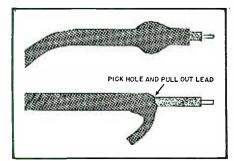
BY FREDERICK BAUER

TO make a neat end on shielded wires, that is, to separate the shield from the wire near the end which is to be connected, the following technique can

First, push the shield back so that the bulge is about where you wish to have the point of separation. Next, bend both the shield and wire almost double. Now, with an ice pick or other sharp pointed tool enlarge a hole at the top of the bulge sufficiently to allow the double wire to be pulled out through the side of the shield.

The shield and wire can then be straightened out, leaving a neat end to be connected to your equipment.-30-

Method of preparing a shielded cable in order to make a neat and safe connection.



Nothing Finer.

CHICAGO FEATHERWEIGHT MULTI-TESTERS

Highest Quality—Chicago "Featherweight" Multi-testers are made with the precision of a fine watch. Strict tolerances provide accuracies far above commercial standards—readings are absolutely dependable.

Most Compact—Chicago "Featherweights" are the smallest multi-testers in the world. They are truly pocket-size instruments, weighing only a few ounces . . . a pleasure to use in or out of the shop.

Lowest Cost—Chicago "Featherweights" guarantee more real usefulness and dependability at considerably lower cost. There is nothing like a "Featherweight" for standing up under hard daily use. They are built to "take it."

Chicago "Featherweights"

Model 450A

Volt-Ohm Milliammeter for DC Volts 0-5/10/50/500/1000 Mils 0-1 Ohms Full Scale 5000/50,000/500.000
Ohms Center Scale 30/300/3000

Net price \$10.90

Model 451A

Volt-Ohmmeter for AC and DC Volts DC 0-10/50/100/500/1000 AC & Output 0-10/50/100/500/1000 Ohms Full Scale 500,000 Ohms Center Scale 7200 Volts AC

Net price \$14.90

Model 452A

High Sensitivity DC Volt-Ohmmeter 0-10/50/100/500/1000 10,000 Ohms per Volt Ohms Full Scale 2000/20,000/200,000/2,000,000 Ohms Center Scale 30/300/3000/30,000 Volts 0-10/50/100/500/1000

Net price \$14.90

There is a Chicago Multi-Tester for every purpose Write for our complete catalog

CHICAGO INDUSTRIAL INSTRUMENT CO., 536 W. ELM ST. CHICAGO 10, ILL.



205 November, 1948

Earn the big pay of an expert radioman.

> This Self-study BASIC RADIO COURSE



trains you at home

EXPLAINS

the principles of operation of vac-uum tubes, their basic circuits and other essentials of radio

PROVIDES

the electrical background you must

FILLS IN

the radio and electrical mathematics you need, taking you in easy steps from simple fractions to logarithms

• Let this self-study course prepare you right at home for a successful future in the RADIO field. It home for a successful future in the KADAO held. According all the information you need . . . radio—electrical—mathematical—to handle all types of radio sets, test equipment and electronic devices. Explains everything from time delay circuits to the most recent advances in the field . . . mechanthe most recent advances in the field . . . mechanical and wire recording sound systems—frequency

modulation—multiunit and multielectrode tubes. etc.

A 3-Way Set!

A 3-way ser:

Even as you learn the fundamentals of radio work you absorb the practical electricity and electrical theory you need. And as you go along the set fills in the mathenatics you must know . . . gives you the essentials of algebra, geometry, trigonometry.

This basic course includes

McGraw-Hill Book Co., 330 W. 42 St., NYC 18 Send me your 3-volume course in BASIC RADIO for 10 days' examination on approval. In 10 days I will send \$4.95 and \$3.00 a month until I have paid \$13.95 or return the books postpaid. Name.... Address City.....Zone...State..... Position





This extra long life rechargeable battery is ideal for portable radios, mobile units, bell circuits, alarm systems, rural telephones, Strobo bulbs, etc. 2V. 20 Amps. Only 5" high. Visible ball flaal hydrometer built in Lucite case. Shipped dry. Any battery service will supply standard battery elec-trolyte. Used singly or in multiples. Shipping Wgt. 3½ Lbs. All new. \$2.75 Each

Lbs. All new. 52.75 Ed.

SEND CHECK, MONEY ORDER OF C45 H.

20 GAUGE STRANDED WIRE: Especially good for radio pushback wires and hook-ups. Also useful for telephone wiring, low-horsapower motors, and similar electrical installations. Manufactured by G. E., Packard, Belden. _ __ Insulated, per 1,000 feet \$3.75

Same as above but with ROCKBESTOS (fireproof) covering.
Per 1,000 feet \$4.00

١	25%	DEPOSIT	REQUIR	ED (ON C	.O.D	. ORD	ERS
	1	MICROSV	VITCH	HIG	H SF	EED	DRILL	BITS



Type Z · 2"x1"x #" Used open orclosed. Forautomatic contact ing-light, sound, model train systems, . New.____3 for \$1.

Like new! Original value over \$16.00 25 assort-

ed sizes & lengths \$2.50. ALL PRICES F.O.B. CULVER CITY, CALIF.



4 in 1 SCREWDRIVER-3 smaller sizes fit into 6" overall size. Fine steel bits. Solid brass handles. All new __ \$1.00

CLAMPS---Adel Aluminum Co., Rubber lined, hundreds of uses in any shop. Assorted sizes, all new _______5 Doz. \$1 — 500 \$5

AIRBORNE SALES CO., INC. CHURR CITY, CALIF 206

Classif

Rate 20c per word. Minimum 10 words

RADIO ENGINEERING

RADIO Engineering Broadcasting, Aviation and Police Radio, Servicing, Marine Operating and Electronics taught thoroughly. Expenses low. Write for catalog. Valparaiso Technical Institute, Dept. N., Valparaiso, Ind.

SALE

ROYAL Beams for Television, FM, Amateurs, \$11.95 to \$29.95. 350 watt 813 final All-Band CW and Fone transmitter. Write. Royal Radio Supply, 1800 Frazier St., R 4, Madison, Wisc.

WIRE Recorder Magazine W.E. 1 hr. Spool Less motor \$25. Lots parts. Manly, 200 S. Ave. 56, Los Angeles 42, Calif.

BC-348-L. Receiver with power supply. Best offer. L. S. Moore, Quitman, Ga.

L. S. Moore, Quitman, Ga.

(2) N.R. SCOPES with 5BPIA Tubes only, new, \$20.00 each. (1) 7CPI Oscilloscope Kit, new, Complete, \$75.00. (1) Western Electric 18A Police Xmitr & Recr. used, \$12.00. (1) 15 inch Operaido Speaker, new, \$14.00. (1) 12 inch Speaker, new, \$7.00. (4) Surplus Vibrators, \$1.75 each. \$150.00 for the lot or will trade for test equipt. C. A. Kuznicki, 5353 Nelson St., Chicago 41, Ill. GOOD BC-654-A Transmitter and Receivers, all Tubes and Crystals, 80 meters. Your low cost, \$24.50. J. H. Radio Shop, Box 486F, Ojai, Calif.

12B8 AND 25B8 Tubes: Adaptors using 2 miniature tubes (6AT6 & 6BA6 for 12B8 and 12AT6 & 12BA6 for 25B8). Takes less space than original tube, and adaptor fits in same socket. Nothing else to buy, just plug in & it works. Sold on money-back guarantee. 12B8 or 25B8 unit, complete, \$2.49 each: 10 units for \$22.50. Write for new free bargain catalog. Commercial Radio. 36 Brattle St., Boston, Mass.

HALLICRAFTER S-39, 3-way portable, long and short wave, new condition, \$72.00. Lawrence Cole, West Corinth, Vt.

AIRCRAFT Surplus. Sighting Stations, Amplidynes, Servos Computers. Get list. W7RK. Everett, Wash.

HALLICRAFTERS Receivers. Easy payments. Atlas Radio Jobbers, Nashville, Tenn. Tel. 6-3800.

HEARING Aids. Zeniths, others. All used but working. Make miniature transmitters or receivers. Complete with cords, ear piece. \$20 ea. Shelby Instrument, 321 W. 7th, Long Beach, Calif. RADIO as a hobby can pay its way, and yours too. Write, Grand Federal, Argentine, Box 57N, Kansas City 3, Kans.

SHIP Auto Alarm RMCA, AR8600, \$200.00; RMCA Transmitters ET-8002C, \$40.00; ET-8003, \$10.00; L.F. ship receivers; All excellent condition. J. Wasiewicz, 14 "D" Coyne Park, Yonkers 5, N.Y.

NEW and used Collins, Hallicrafters, National Hammarlund, RME. Meissner, other receivers, transmitters, speakers, television receivers, test equipment, etc. Lowest wholesale prices. Terms. Write. Henry Radio, Butler, Mo. and 11240 W. Olympic Bivd., Los Angeles, Calif.

YOU can accurately align superheterodyne receivers without signal generator. Complete instructions. \$1. Money-back guarantee! Chas. Gates, tions. \$1. Mon Pecos 1, Texas.

PANELS for experimenters, custom builders. Gilpin. Box 638R4, Mt. Clemens, Mich.

GRILL Cloth. Celanese, light and dark pieces. 1000 square inches for \$1 bill. Write for list of lowest priced national brand parts in nation. Bursma Radio, Route 5, Grand Rapids, Mich.

LOWEST Prices. Radio Tubes, parts. Bargain lists, 3c. Potter, 1314 McGee, Kansas City 6, Mo. NO.M. ASSEMBLY, consists of 18 wire-wound non-inductive, precision resistors mounted and fully wired on low-loss, wafer-type, rotary switch, ready to connect to your meter to make highest grade instrument. While they last, price, \$2.50. Radioco, 1110 Marshall Bldg. Cleveland, Ohio.

WRITE Dept. RN18 for our free wholesale list of Radio parts & accessories. R. C. Radio Parts & Distributing Co., 731 Central Ave., Kansas City 6,

COANIAL Cable. Identical characteristics as RG-58/U. Send dime for 3 foot sample. Harry H. Van Dick, Box 236, Little Falls, New Jersey.

PHOTO Electric Relay and Amplifier Kit, includes emissive type gas photocell, sensitivity control, SPDT relay, amplifier, punched chassis, condensers, resistors, diagrams, etc. Industrial type circuit applicable to counting, sorting, burglar alarms, advertising displays, window demonstrations, Xmas tree or model railroad control. Visible and infra-red sensitive. Special \$7.50 Postpaid. Electric Controls Co., 3002 Fulton St., Brooklyn 7, N. Y.

GIVE Hallicrafters Receivers. Lay-away. Easy. Tel. 6-3800. Atlas Radio Jobbers, Nashville, Tenn. VARIABLE Condensers, Dual 365 MFD., with tuning knob, suitable for crystal sets. 50c plus postage. Spera Radio Labs., 37-10A 33rd St., Long Island City, N. Y.

WANTED

AUGUST 1928, October 1928 and December 1931 copies of "Proceedings of the I.R.E." Offer \$2.50 each. Write, George C. Davis, 504 Munsey Building, Washington, D.C.

G. I. FLYER motor model 818 double field two speed: also Blue Flyer model E, contact W. Dacosta, Sound Dept., WOR, New York 18, N. Y.

TO buy the Eight Experimental Lessons with or without kits. Address Radio Instructor, Ricker Junior College, Houlton, Maine.

RADIO tubes in exchange for things Chinese (curios, pictures, embroideries, silks, etc.). Mc-Chang, Postbox 341, Shanghai, China.

HIGH impedance earphones R-14 or R-2. Used, but in workable condition. Also wanted, Tubes 3A4 in original cartons. Large Quantity required. Box 471, % Radio & Television News, 185 N. Wabash Ave., Chicago 1, Ill.

SITUATIONS WANTED

SELECTED group of men, graduates of well-known trade school, desire employment in Radio Field. Will travel anywhere. Qualified in radio servicing, installation, test instruments, circuit operation, etc. Contact Placement Dept., Eastern Technical School, 888 Purchase Street, New Bedford, Mass.

HELP WANTED

INSTRUCTORS in Electronics and Radio. Prefer former Navy Radio Technician instructors willing to locate in the Detroit. Mich., area. Write to Box 452, % Radio & Television News, 185 N. Wabash,

PATENT ATTORNEYS

LANCASTER. Allwine & Rommel, Registered Patent Attorneys. Patent practice before U.S. Patent office. Validity and Infringement investigations and opinions. Booklet and form "Evidence of Conception" forwarded upon request. Suite 414, 815 15th St., N.W., Washington 5, D. C.

CORRESPONDENCE COURSE

LEARN Railway Telegraphy at home. Instrument furnished. Operators needed. Jobs waiting. Bell Telegraph Ry. Institute, 10 Parker Ave., San Francisco 18, Calif.

USED Correspondence courses and books bought, sold, rented and exchanged. Catalog free. Lee Mountain, Pisgah, Alabama.

AMATEUR radio licenses. Complete code and theory preparation for passing amateur radio examinations. Home study courses. American Radio Institute, 101 West 63rd St., New York 23, N. Y.

MISCELLANEOUS

SWL-QSL CARDS, 100 for \$1.50; 500 for \$4.00; 1000 for \$6.50. Surprise "Electronics Parts" kit \$1.48, Tubes and condensers. Write for flyer. Royal Radio Supply, 1800 Frazier St., R4, Madison 5, Wisc.

IN ARIZONA (Douglas). Well established Radio Repair & Sales business, living quarters in con-nection. W. K. Meloy, Realtor, Douglas, Ariz.

RIGHTHANDED Pianists, Left hand is easy. No exercises. Complete system, \$2. Sample and song, 25c. Musicraft Hall, 239 55th St., Brooklyn 20,

RUBBER Stamps, any copy circular. Jones, 1210 N. Dudley, Utica, N.Y.

MULTICOLOR Maps. U.S. or World 50" x 38", either type, 75c. Both \$1.25 or on approval. Powell, 68 Lyall Road, Clifton, N.J.

EMBED Radio parts and sub-assemblies in clear liquid plastic. Solidifies at room temperature. Insulates mechanically, electrically, and chemically. Easy to handle, just mix and pour. Use for resistors, condensers, chokes, plug-ins, etc., \$2.65 per lb. Instructions included. Send money with order, no C.O.D.'s. We pay postage. Plastics Laboratories, 3324 Park Blvd., Oakland 10, Calif.

RADIOMEN, Servicemen, Beginners. Make more money, easily, quickly. \$250 weekly possible. We show you how. Information free. Merit Products, 216-32R 132 Ave., Springfield Gardens 13, N. Y.

26 YEARS' experience radio repairing at your fingertips. I've repaired 45,000 radios. Have perfected simple system you can follow step by step. No calculations or formulas. Total price, \$2.00, postpaid or C.O.D. Money-back guarantee. Ross Radio, 14615-P Grandriver, Detroit 27, Mich.

RADIO & TELEVISION NEWS

BRITISH Radio developments. Experts in Britain are producing many new ideas. Details of these advances, fully explained by leading technicians are included regularly in foremost British radio monthly, Practical Wireless. Features include constructional details, help and advice columns, and much of unique interest to both amateur and serviceman expert. Read everywhere by enthusiasts who wish to "keep ahead" in International trade or amateur DX field. Rush order now. For annual subscription mailed direct from London, send only \$2.00 to George Newnes Ltd.. (PW 21), 342 Madison Avc., New York 17, N.Y. EXPERIMENTERS, beginners. 3 issues "Radio-builder," 25c. Laboratories, Eye-H, San Carlos, Calif. Calif.

SELL: "Radio" 1927-29, 1936-39; "R/9" 1934-35; broken files other radio magazines 1924-41. Newhouse, 4412 Walton, Chicago, Ill.

ERRATUM

In the article "A Portable, Lightweight, I-Tube Stroboscope" by Rufus P. Turner, appearing on page 38 of the September issue, the strobotron tube used in the instrument was given as a type 2D21. This is in error and should be the type 1D21. Our thanks to Sylvania Electric Products Inc. for calling this matter to our attention.

Photo Credits

E HOLD THE CHIES
Page Credit
35 Federal Telecommunications Laboratories
36, 38 American Telephone and Telegraph Co.
37 (Fig. 4)
37 (Fig. 5)
37 (Fig. 6)Southern California Telephone Co.
37 (Fig. 8)
45 Allen B. DuMont Laboratories, Inc.
46 United States Television Mfg. Corp.
48Kay Electric Co.
49Station WKRC
50
55, 56 Howard W. Sams & Co., Inc.
62, 64, 142Radio Corporation of America
65 Copenhagen
70 The Hickok Electrical Instrument Co.
100Bradshaw Instruments Co.
122
169
180
186 Association

GET ON THE BANDWAGON!

N	IATIC	NALL	Y AD	VER	ISED	TUBES	5
609	% OR	MORE	OFF.	INDIV	DUALL	Y BOXE	D.
12SA 12SK	7			12BA	6		68
12SQ: 35Z. 50L0			.45	12AT 35W4	21.611		.59 .45
NATL		COND.	30-20	MFD	150V.	20 MFD	
257	V. F.P					20 MFD CH	.79
	0.02407	00.01		RMAN	CHILLI		
GE'	r on	OUR A			ING I.	IST NO	W!
		osit Re	quire	d Wi	th C.O	.D. Ore	ders
10	Y	F	RADIO	DIS	TRIB	UTING	CO.
_ ~	-		HOLL	/W00t) 28. (CALIFOR	RNIA

Mass. Radio School

273 Huntington Ave., Boston 15, Mass.

Offers Training Courses for Radio Technician (Pre-Television) and Licensed Radio Operator (All Types) including maintenance and operation of General Electronic Equipment. Over 20,000 Alumni and 28 years radio training EXPERIENCE. Courses approved for G. I. Training for Veterans.

Licensed by Commonwealth of Mass. Department of Education

FULL WAVE SELENIUM RECTIFIERS

ı						
	SEL 12030	16vac ii	n 12v	@	.30 A \$	1.49
	SEL 12045	16vac i	n 12v	@	.45A	1.69
	SEL 24045	32vac i	n 24v	@	.45 A	2.25
	SEL 24120	32vac i	n 24v	@	1.2A	2.95
	SEL 30060	38vac i	n 30v	@	.60 A	2.49
	SEL 48120	68vac ii	n 48v	@	1.2A	4.95

Cash with order ESEGE SALES CO., LTD.

1306 Bond St.

Los Angeles, California



INSTRUMENT COMPANY
BURLINGTON, IOWA

FULL 13 CHANNEL TV-FM COVERAGE!

It's Here ... **NEW JFD** Super-Beam HI-LO **Duo-Orienting Array**

FEATURES!

- ↓ JFD All-Angle Steel Mounting Bracket for erection of masts anywhere.
- √ Corrosion-proof 7½ mast.
- Frequency Range 44-216 mc. and 4- 4.2 DB gain.
- **√** Minimized ghost effects.
- **√** U-Bolt Clamp securely attaches array to mast, provides unlimited spacing of bays and allows them to be oriented independently.
- **♦** Unbreakable polystyrene Rotolock insulator insures high frequency insulation.

Folded Dipole with Reflector No. TA115



For use with Hallicrafter, Philco. RCA, Stromberg-Carlson, Emerson, Admiral, Crosley, Dumont, DeWald, Motorola, Teletone, Fada, Garod and other television





Covers All Twelve Channels



THE PROFITABLE TV ANTENNA

Premax No. T-448 Television Antenna is radically new and has been severely simplified in design for quick, easy assembly and erection—for its rugged strength and service—plus a low cost that means real profit for the dealer or service man.

It covers ALL 12 CHANNELS! Tests show a relative response (db.) of about 1 to 3.25 on Channels 2 to 6, with a drop from 0 to -8 after 90 meg.—coming back to +2 to 3.5 on Channels 7 to 13.

Consists of two separate arrays on same mast, each fully adjustable in vertical and horizontal planes. Interconnected by a NEW circuit licensed under AA&K patents. Can be had for all frequencies or either band.

Write for complete details and price.

PREMAX PRODUCTS DIVISION CHISHOLM-RYDER CO., INC. 4909 HIGHLAND AVE., NIAGARA FALLS, N. Y.



REVEALING BOOK shows how "crack" operators develop high speed and proficiency. Learn code for Amateur or Commercial Radiotelegraph License, or improve your sending and receiving with the Candler System, which develops radiotelegraph experts and

CANDLER SYSTEM Box 928, Dept. 2-M, Denver, Colorado



OF advertisers NOV.

A.M. Radio Sales Co. 186 Aberdien Auto Farts. 136 Aberdien Auto Farts. 136 Acora Electronics Corp. 173 Aconstierart Corporation 192 Air King Electronic Corp. 173 Air King Electronic Corp. 173 Air King Electronic Corp. 173 Air King Electronic Corp. 193 Air King Electronic Corp. 9 Allied Radio Corp. 9 Aller Radio Company 202 Alter Lansing 121 American Floating Composition 121 American Floating Corporation 121 American Floating Corporation 121 American Floating Corporation 121 American Floating Corporation 121 American Stales Co. 130 Aris Malliera Stales Co. 130 Alliera	ADVERTISERS Page No.	ADVERTISERS Page No.
Aberlien Mart Dearts. 136 Aber Sarplus Sales Co., Inc. 136 Ace Surplus Sales Co., Inc. 136 Ace Surplus Sales Co., Inc. 136 Ace Surplus Sales Co., Inc. 137 Acousileratic Corporation 197 All Ka Electronic Corp. 173 Acousileratic Corporation 197 All Ka Electronic Corp. 190 All Radio Corp. 9 6 Alme Radio Corp. 9 9 Alme Radio Company 202 All Radio Company 202 Ampriler Corp. of America 18, 116, 193 Ander Panibler Corp. of America 18, 116, 193 Ander Paniblers 202 Andel Paniblers		8
Acon Electronics Corp		Etude Electronic Lab
Second Company 197		Fair Radio Sales
Acousticraft Corporation 192		Farwest Trading Company
Air king Radio, Division of Hytron Radio & Electronic Corp.		
Airbone Sales, Inc. 906 Allied Radio Corp. 9 G & Radio Parts Service. 104, 105 Allied Radio Company 202 Alme Radio Company 202 Alme Lansing 182, 106 Ceneral Cemetal Mfc, Co. 203 Alvaradio 101 American Phenolic Corporation. 171 American Radio Institute. 120 American Sales Co. 130 American Sales Co. 131 Asia Radio Co. Walter. 139 Andel Publishers 122 Andivew Radio Parts Co. 134 Andio Development Co. 134 Baltimore Technical Institute. 112 Bradio Development Co. 136 Billes Electrical School 140 Biles Electrical School 140 Biles Electrical School 140 Biles Electrical School 140 Biles Electrical School 140 Bradio Development Co. 136 Bradshaw Institute of Radio & Television. The. 188 Bradio Development Co. 136 Bradshaw Institute of Radio & Television Company 109 Bradshaw Institute of Radio Balt Company 109 Bradshaw Institute of Radio Electronics 130 Commercial Radio Institute 132 Gommerical Radio Institute 132 Gommerical Radio Institute 132 Gommerical Radio School 148 Belectronic Soles Co. 140 Allied Radio Replaced 141 Belectronic Soles Co. 140 Blance Radio School 140 Blance Radio School 140 Blance Radio School 140 Blance Radio School 140 Blance Rad	Air King Radio, Division of Hytron Radio	
Alline Radio Corp	Airborne Sales Inc. 206	
Almo Radio Company	Allied Radio Corp	
Alter Lansing	Almo Radio Company	
American Phenotic Corporation. 171 American Radio Institute 120 American Sales Co. 130 American Television and Radio Co. 179 Amperite Co. 180 Amplifer Corp. of America. 18, 116, 105 Amplifer Corp. of America. 18, 116, 105 Amplifer Corp. of America. 18, 116, 105 Amblifer Corp. of America. 191 Ashe Radio Co. Walter 119 Ashe Radio Co. Walter 119 Ashe Radio Co. Walter 119 Andie Perblahers 122 Andie Perblahers 122 Andie Perblahers 122 Andie Perblahers 123 Baltimore Technical Institute. 112 Bradiey Associates, Inc. 104 Bliss Electrical School 140 Bliss Electrical School 140 Bliss Electrical School 140 Bradiay Associates, Inc. 106 Bradshaw Instruments Co. 207 Brasch Electronics Co. 125 Brook Electronics Co. 126 Brook Electronics Co. 126 Bray Syndicate 136 C. & H. Sales 119 Cal-Perry Corp. 172 Cannon Electric Development Co. 140 Central Television & Radio School 204 Centrale Division of Globe Univ. 21 Central Television & Radio School 204 Centrale Television & Radio School 204 Centrale Television Corp. 188 Corp. 140 Commercial Radio Institute. 132 Communications Engineer Co. 140 Comet Electronic Scio. 140	Altec Lansing	
American Radio Institute	Alvaradio	
American Sales Co		
Amerite Co	American Sales Co	Greenwich Sales Co
Mapplifer Corp. of America. 1.8, 116, 155 Arrow Sales, Inc.		Greylock Electronic Supply Co 158
Amplifier Corp. of America. 18, 116, 195 Arrow Sales Inc. 110 111 Ashe Radio Co., Walter 119 Ashe Radio Co., Walter 119 Andel Publishers 122 Andiview Radio Parts Co. 124 Andio Development Co. 181 Harrison Radio Corporation 182 Harrison Radio Company, Inc. 124 Harrison Radio Company, Inc. 124 Harrison Radio Company, Inc. 124 Harrison Radio Company Inc. 183 Harrison Radio Corporation 183 Harrison Radio Company Inc. 183 Harrison Radio Corporation 183 Harrison Radio Company, Inc. 184 Harrison Radio Company Inc. 184 Harrison Radio Company Inc. 184 Harrison Radio Corporation 184 Harrison Radio Company Inc. 184 Harrison Radio Corporation 184 Harrison Radio Company Inc. 184 Harrison Radio Corporation 184 Harrison Radio Company Inc. 184 Harrison Radio Corporation 184		
Ashe Radio Co., Walter 119 Andel Publishers 122 Andeliev Radio Parts Co. 124 Andisiver Radio Parts Co. 124 Andio Development Co. 181 Battimore Technical Institute 112 Belden 83 Bell Telephone Laboratories 24 Belden 83 Bell Telephone Laboratories 24 Boline Electrical School 140 Bliss Electrical School 140 Bliss Electrical School 140 Bradiay Associates, Inc. 190 Bradiay		
Ashe Radio Co., Walter Andel Publishers . 122 Andiel Probleshers . 123 Andie Development Co. 124 Andie Development Co. 124 Battimore Technical Institute . 124 Battimore Technical Institute . 125 Battimore Technical Institute . 126 Battimore Technical Institute . 127 Battimore Technical Institute . 127 Battimore Technical Institute . 127 Battimore Technical Institute . 128 Battimore Technical Institute . 129 Battimore Technical Institute . 129 Battimore Technical Institute . 129 Battimore Technical Institute . 120 Battimore Technical Institute . 121 Battimore Technical Institute . 121 Battimore Technical Institute . 122 Battimore Technical Institute . 124 Battimore Technical Institute . 125 Battimore Technical Institute . 126 Battimore Technical Institute . 127 Battimute of Radio Company . 128 Battimore Technical Institute . 128 Battimore Technical Institute . 129 Brook Electronics . 140 Blise Electric Revelopment . 140 Blise Electric Revelopment . 140 Blise Electronic Scorp . 141 Bustructe of Radio Company . 128 Bustructe of Radio A Television, The . 183 Bustructe of Radio A Television, The . 183 Bustructe of Radio A Television, The . 183 Bustructe of Radio A Television, The . 184 Bustructe of Radio A Television, The . 185 Bustructe of Radio A Television . 186 Bustructeral A Radio School . 129 Bustructed Radio School . 120 Bustructed Radio School . 1		
Andio Development Co. 134 Andio Development Co. 134 Baltimore Technical Institute 112 Beliden 83 Beliden 83 Billey Electric Co. 169 Billise Electrical School 140 Billise Electrical School 140 Billiand & Boyce, Inc., Publishers. 142 Bradiey Associates, Inc. 190 Bradshaw Instruments Co. 202 Bradshaw Instruments Co. 203 Bradshaw Instruments Co. 204 Brook Electronics Co. 156 Brooks Radio Dist, Corp. 128 Bruren Syndicate 116 Bruren Stando Dist, Corp. 128 Buyers Syndicate 116 Capitol Radio Engineering Institute. 27, 191 Cannon Electric Development Co. 146 Capitol Radio Engineering Institute. 27, 191 Central Television & Radio School 294 Centralsh, Division of Globe Union, Inc. 205 Chicago Transformer, Division of Sesex Wire Corp. 30, 31 Cinaudagraph Speakers, Division of Alexon Mfc, Corp. 179 Cinex, Inc. 140 Commercial Radio Institute 122 Communications Equipment Co. 155 Cornalio Institute of Radio Electronics 34 Columbia Electronics Co. 140 Connet Electronic School. 148, 201 Creyel Television Corp. 189 Cort-ley Tele		
Andio Development Co. 181 Baltimore Technical Institute 112 Belden		Heath Company, The 90, 91, 92 93
Baltimore Technical Institute		
Bellden		
Belliey Electric Co. 16 Biliss Electrical School. 140 Bradiley Associates, Inc. 190 Bradshaw Instruments Co. 202 Brook Electronics Co. 156 Burdington Instrument Co. 207 Burstein-Applebee Co. 125 Burlington Instrument Co. 207 Burstein-Applebee Co. 125 Burlington Instrument Co. 207 Burstein-Applebee Co. 125 Ca. H. Sales 112 Cal-Perry Corp. 172 Candler System Co. 208 Cali-Perry Corp. 172 Cannon Electric Development Co. 146 Capitol Radio Engineering Institute. 27, 101 Central Television & Radio School. 204 Centralah. Division of Globe Union, 205 Chicago Transformer, Division of Essex Chicago Industrial Instrument Co. 205 Chicago Transformer, Division of Aieron Mfg. Corp. 179 Cinex, Inc. 140 Commercial Radio Institute. 132 Communications Equipment Co. 156 Cornatio 180 Commercial Radio Institute. 132 Communications Equipment Co. 155 Cornatio 180 Cortey Television Corp. 188 Corne Electronics Sales Co. 140 Deliver Sales Co. 140 Electronic		
Bilise Electric Co.		Institute of Radio & Television, The 189
Boland & Boyce, Inc., Publishers. 142		Instructograph Company
Bradsley Associates, Inc. 190		
Bradshaw Instruments Co. 2028 Brook Electronice Co. 1.56 Brooks Radio Dist, Corp. 128 Buriington Instrument Co. 207 Jensen Mfr. Co. 1.35 Burstein-Applebee Co. 1.25 Buryers Syndicate 1.36 Johnson Company, E. F. 8 Johnson Company, E. M. 1.97 Johnson's Fair 1.52 Johnson Company, E. M. 1.97 Johnson's Fair 1.52 Johnson Company, E. M. 1.97 Johnson's Fair 1.52 Joseph, Irving 1.15 Johnson Company, E. M. 1.97 Johnson's Fair 1.52 Joseph, Irving 1.15 Johnson Company, E. M. 1.97 Johnson's Fair 1.52 Joseph, Irving 1.15 Johnson Company, E. M. 1.97 Johnson's Fair 1.52 Joseph, Irving 1.15 Johnson Company, E. M. 1.97 Johnson's Fair 1.52 Joseph, Irving 1.15 Johnson Company, E. M. 1.97 Johnson's Fair 1.52 Joseph, Irving 1.15 Johnson Company, E. M. 1.97 Johnson's Fair 1.52 Johnson Company, E. M. 1.97 Johnson's Fair 1.52 Joseph, Irving 1.15 Johnson Company, E. M. 1.97 Johnson's Fair 1.52 Joseph, Irving 1.15 Johnson Company, E. M. 1.97 Johnson's Fair 1.52 Joseph, Irving 1.15		
Brook Raido Dist, Corp. 128	Bradshaw Instruments Co	
Burstington Instrument Co. 207 Burstein-Applebee Co. 125 Buyers Syndicate 136 Buyers Syndicate 136 Buyers Syndicate 136 C. & H. Sales. 112 Cal-Perry Corp. 172 Canller System Co. 208 Cannon Electric Development Co. 146 Capitol Radio Engineering Institute 27, 101 Central Television & Radio School. 204 Central Television of Globe Union. Inc. 20, 21 Certified Television Laboratorics 195 Chicago Industrial Instrument Co. 205 Chicago Institute Inc. 206 Mars Radio Co. 130 Lifetime Sound Equipment Co. 130 Maryland Distributiors 200 Ballory & Co. Inc. P. R. Third Cover Martin School of Radio Arts, Don. 102 Maryland Distributiors 200 Maryland D		
Burstein-Applebee Co. 125 Buyers Syndicate 136 Ca H. Sales 112 Cal-Perry Corp. 172 Candler System Co. 208 Cannon Electric Development Co. 146 Capitol Radio Engineering Institute 27, 101 Central Television & Radio School 204 Centralab. Division of Globe Union. Inc. 20, 21 Certified Television Laboratories 195 Chicago Industrial Instrument Co. 205 Chicago Industrial Instrument Co. 205 Chicago Transformer, Division of Essex Wire Corp. 33, 31 Claraudaraph Speakers, Division of Aieron Mfg. Corp. 179 Cinex. Inc. 107 Comet Electronies Sales Co. 149 Commercial Radio Institute 132 Communications Equipment Co. 155 Coradio 189 Cortley Television Corp. 188 Cortley Television Corp. 188 Coryee Electronies Sales Co. 140 Crystal Devices Co., Inc. 124 Davis Development Co. 144 Deforest's Training, Inc. 177 Dow Radio 117 Dow Radio 118 Dunn-Wright Electrice S. 200 Electronie Sales Co. 196 Electronies Inc. 202 Electronie Sales Co. 196 Electronies Corp. of America 118 Electronic Forducts Co. 150 Electronic Sales Co. 140 Electronic Sales Co. 196 Electronic Supplies 169 Electronic Institute, Inc. 126 Emmons Radio Supply 130 EPCO 195 Erree (Dick Rose) 176 Ohniti Manufacturing Co. 194 Ohniti Manufacturing Co. 196 Ohniti		
Solution		
Cal-Perry Corp. 172 Cal-Perry Corp. 172 Candler System Co. 208 Cannon Electric Development Co. 146 Capitol Radio Engineering Institute. 27, 161 Central Adio Engineering Institute. 27, 161 Central Television & Radio School 204 Centralab. Division of Globe Union. Inc. 20, 21 Certified Television Laboratories 195 Chicago Industrial Instrument Co. 205 Chicago Transformer, Division of Essex Wire Corp. 30, 31 Cinaudagraph Speakers, Division of Airon Mfg. Corp. 179 Cinex. Inc. 140 Cleveland Institute of Radio Electronies 34 Columbia Electronies 199 Columbia Wire & Supply Co. 176 Comet Electronie Sales Co. 149 Commercial Radio Institute 132 Communications Equipment Co. 155 Caradio 189 Cortley Television Corp. 188 Coyne Electrical & Radio School 143 201 Crystal Devices Co., Inc. 124 Davis Development Co. 144 DeForest's Train'ing, Inc. 17 Dow Radio 151 Dunn-Wright Electric Co. 132 Editors & Engineers, Ltd. 95 Editor S& Engineers, Ltd. 95 Edite Electronies Inc. 202 Electro-Voice, Inc. 127 Electronic Products Co. 150 Electro-Technical Industries 192 Electro-Voice, Inc. 127 Electronic Sales Co. 140 Electronic Products Co. 150 Electronic Products Co. 150 Electronic Products Co. 150 Electronic Sales Co. 140 Electroni	Buyers Syndicate	
Candler System Co. 208	C. & H. Sales	Johnson's Fair
Cannon Electric Development Co. 146		
Capitol Radio Engineering Institute. 27, 101 Central Television & Radio School		
Central Television & Radio School 204		
Certified Television Laboratories 1.95		
Certified Television Laboratories 195 Chicago Industrial Instrument (° 0. 205 Chicago Transformer, Division of Electronics Transformer, Division of Sesex Wire Corp. 30, 31 Cinaudagraph Speakers, Division of Aleron Mfg. Corp. 179 Cinex. Inc. 140 Cleveland Institute of Radio Electronics 34 Columbia Electronics	Centralab, Division of Globe Union,	
Chicago Industrial Instrument Co.		
Cinaudagraph Speakers, Division of Aieron Mfg. Corp. 179 Cinex. Inc. 140 Cleveland Institute of Radio Electronics 34	Chicago Industrial Instrument Co 205	
Life Electronics Sales 134	Chicago Transformer, Division of Essex Wire Corp. 30, 31	
Cinex. Inc. Cleveland Institute of Radio Electronies 34 Columbia Electronies 199 Columbia Wire & Supply Co. 176 Comet Electronie Sales Co. 149 Commercial Radio Institute 132 Communications Equipment Co. 155 Coradio 189 Cortey Television Corp. 188 Coyne Electrical & Radio School 148 201 Crystal Devices Co., Inc. 124 DeForest's Training, Inc. 17 Dow Radio 151 Dunn-Wright Electric Co. 132 Editors & Engineers, Ltd. 95 Editors & Engineers, Ltd. 95 Edite Electronics Inc. 202 Electro-Technical Industries 192 Electronic Products Co. 150 Electronic Sales Co. 140 Electronic Supplies 169 Electronic Supplies 169 Electronics Institute, Inc. 126 EPCO (Dick Rose) 176 Iifetime Sound Equipment Co. 193 Lincoln Engineering School 188 Lifetime Sound Equipment Co. 193 Lincoln Engineering School 188 Lincoln Engineering School 184 Mallory & Co., Inc., P. R. Third Cover Martin School of Radio Arts, Don 102 Maryland Distributors 195 Maryland Prove Nation 195 Maryland Distributors 195 Maryland Distributors 195 Maryland Prove Nation 195 Maryland Prove Nation 195 Marylan	Cinaudagraph Speakers, Division of Aieron	
Cleveland Institute of Radio Electronics 148		
Columbia Electronics 199		
Columbia Wire & Supply Co. 176 Comet Electronic Sales Co. 149 Commercial Radio Institute 132 Communications Equipment Co. 155 Maryland Distributors 195 Coradio 188 Correct Television Corp. 188 Coyne Electrical & Radio School 148 201 Crystal Devices Co., Inc. 124 Crystal Devices Co., Inc. 124 Crystal Devices Co., Inc. 124 Milwaukse School of Engineering 148 DeForest's Training, Inc. 17 Minwaukse School of Engineering 148 DeForest's Training, Inc. 17 Morts Radio & Television Corp. 121 Morts Radio & Television Corp. 121 Morts Radio & Television Corp. 121 Morts Radio & Television Corp. 125 Midwaukse School of Engineering 148 Minwaukse Sch	Columbia Electronics	
Commercial Radio Institute		
Communications Equipment Co. 155		
Cortiely Television Corp. 188 Coyne Electrical & Radio School 148, 201 Crystal Devices Co., Inc. 124 Devices Co., Inc. 124 Devices Co., Inc. 124 DeForest's Training, Inc. 17 Dow Radio		
Corney Electricis & Radio School 148, 201 Crystal Devices Co., Inc. 124 Davis Development Co. 144 DeForest's Training, Inc. 17 Dow Radio 151 Dunn-Wright Electric Co. 132 Editors & Engineers, Ltd. 95 Edite Electronics Inc. 202 Eichel Electronics Inc. 202 Electro-Technical Industries 192 Electro-Technical Industries 192 Electronic Corp. of America 118 Electronic Instrument Co. 164 Electronic Sales Co. 156 Electronic Sales Co. 156 Electronic Instrument Co. 164 Electronic Sales Co. 156 Electronic Sales Co. 156 Electronic Instrument Co. 164 Electronic Instrument Co. 165 Electronic Sales Co. 166 Electronic Sales Co. 169 Electronic Instrument Co. 164 Electronic Instrument Co. 165 Electronic Sales Co. 169 Electronic Supplies 169 Newark Electric Company, Inc. 177 Newark Ele	Coradio	
Crystal Devices Co., Inc. 124 Midway Sales Co. 197, 208 Midwest Radio & Television Corp. 1.35 Milwaukee School of Engineering. 1.48 DeForest's Training, Inc. 17 Minnesota Electronics Corp. 1.21 Morts Radio Shack 1.16 Dunn-Wright Electric Co. 1.32 Motor Industries Co. 1.85 Murray Hill Books. Inc. 26, 96, 112 MeGee Radio Company. 1.26 MeGea Radio Company. 1.26 MeGraw-Hill Book Company, Inc. 2.26 MeGraw-Hill Book Company, Inc. 1.26 Medical Electronic Corp. of America 1.18 National Equipment & Supply Co., Inc. 84 National Radio Institute 3 National Schools 2.3 Newark Electric Company, Inc. 1.77 Newark Radio & Television 1.36 Newcomb Audio Products Co. 86 Niagara Radio Supply Corp. 100, 175 Merco Collect Rose 176 Ohmite Manufacturing Co. 144 Minnesota Electronic Corp. 125 Offenbach & Reimus Co. 165 Ohmite Manufacturing Co. 144 Minnesota Electronic Corp. 126 Ohmite Manufacturing Co. 145 Ohmite Manufacturing Co. 146 Ohmite Manufact		Mid-America
Midwest Radio & Television Corp. 135		Midway Sales Co
DeForest's Training, Inc.	Davis Davelonment Co. 144	
Dow Radio		
Editors & Engineers, Ltd.	Dow Radio	Morts Radio Shack
Editors & Engineers, Ltd. 95 Editie Electronics Inc. 202 Eighel Electronics 200 Electro Sales Co. 196 Electro-Technical Industries 192 Electro-Voice, Inc. 127 Electronic Corp. of America 118 Electronic Instrument Co., Inc. 164 Electronic Products Co. 150 Electronic Sales Co. 140 Newark Electric Company, Inc. 177 Newark Radio & Television 136 Electronic Supplies 169 Newcomb Audio Products Co. 86 Electronics Institute, Inc. 126 Niagara Radio Supply Corp. 100, 175 Emmons Radio Supply 130 Oelrich Publications 116 EPCO 195 Offenbach & Reimus Co. 146 Coherich Rose 176 Ohmite Manufacturing Co. 144	Dunn-Wright Electric Co	
Eichel Electronics 200 McGraw-Hill Book Company, Inc. 206 Electro Sales Co. 196 McMurdo Silver Company, Inc. 12 Electro-Technical Industries 192 Nation Wide Radio 184 Electronic Corp. of America 118 National Equipment & Supply Co., Inc. 84 Electronic Instrument Co., Inc. 164 National Radio Institute 3 Electronic Products Co. 150 Newark Electric Company, Inc. 177 Electronic Sales Co. 140 Newark Radio & Television 136 Electronic Supplies 169 Newcomb Audio Products Co. 86 Electronics Institute, Inc. 126 Niagara Radio Supply Corp. 100, 175 Emmons Radio Supply 130 Oelrich Publications 116 EPCO 195 Offenbach & Reimus Co. 165 Ereco (Dick Rose) 176 Ohmite Manufacturing Co. 144	Editors & Engineers, Ltd 95	
Electro Sales Co. 196 McMurdo Silver Company. Inc. 12		73, 74, 75, 76, 77, 78, 79, 80, 81
Electro-Technical Industries 192 Nation Wide Radio 184 Electro-Voice, Inc. 127 National Equipment & Supply Co., Inc. 84 Electronic Corp. of America 118 National Equipment & Supply Co., Inc. 84 Electronic Instrument Co., Inc. 164 National Schools 23 Electronic Products Co. 150 National Schools 23 Newark Electric Company, Inc. 177 Newark Radio & Television 136 Electronica Supplies 169 Newcomb Audio Products Co. 86 Electronics Institute, Inc. 126 Niagara Radio Supply Corp. 100, 175 Emmons Radio Supply 130 Oelrich Publications 116 EPCO 195 Offenbach & Reimus Co. 165 Ereco (Dick Rose) 176 Ohmite Manufacturing Co. 144		
Electronic Corp. of America 118		
National Radio Institute 3		
Electronic Products Co. 150 National Schools 23		National Radio Institute 3
Newark Electric Company, Inc. 177 Electronic Supplies 169 Newark Radio & Television 136 Electronic Supplies 183 Newcomb Audio Products Co. 86 Electronic Institute, Inc. 126 Niagara Radio Supply Corp. 100, 175 Emmons Radio Supply 130 Oelrich Publications 116 EPCO 195 Offenbach & Reimus Co. 165 Ereco (Dick Rose) 176 Ohmite Manufacturing Co. 14		National Schools
Newcomb Audio Products Co. 86	Electronic Sales Co	
183 Niagara Radio Supply Corp. 100, 175		Newcomb Audio Products Co
Emmons Radio Supply 130 Oelrich Publications 116 EPCO 195 Offenbach & Reimus Co. 165 Ereco (Dick Rose) 176 Ohmite Manufacturing Co. 14		Niagara Radio Supply Corp 100, 175
Ereco (Dick Rose)	Emmons Radio Supply	Oelrich Publications
		Offenbach & Reimus Co,,
wind and the state of the state		
		Will illustrics, Inc.

ADVERTISERS Page	e No.
Onan & Sons, Inc., D. W	
Opad-Green Company	
Peak Electronics Co	180
Phillips Mfg. Co., Inc.	
Photocon Sales	
Potter Radio Company	
Precision Apparatus Co	
Progressive Electronics Co	
Quam Nichols Company	199
R.C.A. Institutes, Inc	
R & M Radio Company	
R & T Electronics Company, Inc	. 126
Radcom Engineering Co	
Radiart Corp., The	
Radio Corporation of America10	, 11
Radio Craftsmen, Inc., The	
Radio Ham Shack, Inc	113
Radio Parts Distributors	
Radio Research Products	. 196
Radio Supply & Engineering Co., Inc	
Radiomart, Inc	
Radolek Company	
Rauland Corp., The	
Raytheon Mfg. Co	. 28
Rose Company	
Sams & Company, Inc., Howard W San Francisco Radio & Supply Co	
Sarvi Electronics Mfg. Co	
Schuh's Radio Parts, Inc	.150
Sence Radio, Inc.	
Servo-Tek Products Co	.133
Sightmaster	
Smith, Wardell	
South River Metal Products Co Spellman Television Co., Inc 134,	
Sprague Products Company	
Sprayberry Academy of Radio	. 7
Stahl, Inc., Michael	
Standard Radio & Electronic Products Co Stanton Radio Supply	
Strickland Electric Co	
Sun Radio & Electronics Co., Inc	
Sun Radio of Washington, D. C Supreme, Inc	
Supreme Publications103,	
Sutton's Wholesale Electronics, Bill	. 193
Sylvania ElectricFourth ('over
TAB89,	
Tapetone Manufacturing Corp.	
Technical Radio Parts Co	
Telemark Electronics Corporation	. 182
Television Assembly Co	. 87
Television Industries	
Transvision, Inc	
Tri-State College	.185
Triplett Electrical Instrument Co 29,	
Troup Engineering Co	
United Surplus Materials	
Vaco Products Company Valparaiso Technical Institute	
Walmar Distributing Co	
Ward Leonard	n
of The Gabriel Company	. 99
Warren Distributors	
Weber Electric	
Weller Manufacturing Co	. 150
Wells Sales, Inc	
Wholesale Radio Parts Co., Inc	
Workshop Associates Incorporated	.168
World Radio Laboratories, Inc	
Wright, Inc.	
Y.M.C.A. Trade & Technical Schools	, ≈00





This attractive all-steel storage display cabinet

with purchase of 12 most popular types HALLDORSON vacuum-sealed TRANSFORMERS.

Assortment includes input, output and power transformers as follows (see Halldorson catalogue):

1-D4-600 1-T-341 1-B5-853 1-D4-604 1-B5-816 1-S-66 1-K4-800 1-A4-777 1-S-67 1-D4-602 1-A4-775 1-S-40


Dealer Net \$24.90

Just the thing for your service bench or can be mounted on the wall . . . an all-steel storage-display cabinet that holds 12 most frequently used Halldorson vacuum-sealed transformers as per list above . . . You pay only for the transformers . . . the cabinet is included in the deal at no extra cost to you . . . saves trips to distributor's counter . . . makes stock keeping easy . . . Good for limited time only. Act now . . .

SEE YOUR RADIO PARTS DISTRIBUTOR OR WRITE

The HALLDORSON COMPANY 4500 Ravenswood Ave. Chicago, Ill.





A size, type, style Triplett-made for every need

"Half a Century of Instrument Know-How Is Built into These Fine Electrical Meters" More than 30 case sizes and styles in standard stock.

No matter how specialized your requirements may seem, the chances are that Triplett has already engineered and tooled up for a design so nearly akin that a few inexpensive changes or additions will suffice.

Triplett A Self Contained Electrical Instrument Factory . . . From screw machine parts to plastic moldings, from moving elements to dial faces, all are fabricated in Triplett's modern airconditioned factory. Equipped with special humidity and dust controls in assembly rooms. This self-con-

tained factory means one overall profit markup with better quality control and consequent savings to you.

Complete meter satisfaction is yours in performance, appearance, and dependability. Let Triplett add lustre and give precision performance to your instrument panel.

"Complete Engineering Service"... Triplett maintains a field engineering staff available on short notice. These engineers are ready to help you with your problems and to bring you the latest practices in instrumentation from the Triplett laboratories. Complete facilities for shock, vibration and humidity testing as required under JAN specs.

Miniatures through 7"
Round or Square

A.C., D.C., R.F., Rectifier or Dynamometer

Triplett can supply on short notice electrical meters in 2",3",4",5",6" and 7" sizes in round, rectangular, square and fan shapes; wide flange, narrow flange, flush, projection and portable. Molded and metal cases. Rear illumination, special dials and other features available on most models.

Be sure your files are up-to-date with current Triplett catalog and descriptive literature. Address, Dept. N11 and specify any particular types in which interested.

Precision first...to Last

TRIPLETT ELECTRICAL INSTRUMENT CO. . BLUFFTON, OHIO

In Canada: Triplett Instruments of Canada, Georgetown, Ontario

Precision linst...to Last

RADIO & TELEVISION NEWS



with the

BIG

Advantages?

G

The All New Mallory Midgetrol



ACTUAL

Offers These BIG Advantages...

BIGGER MARKET The small size of the Mallory Midgetrol lets you service portables, auto radios and small AC-DC receivers which require 15/16" controls.

SIMPLER INSTALLATION The unique shaft design of the Mallory Midgetrol saves installation time with all types of knobs.

SIMPLER **STOCKING**

Electrical characteristics let you use the Mallory Midgetrol to replace $11\!/\!\!8''$ as well as $^{15}\!\!/_{16}''$ controls. Stocks are further reduced because no special shafts are needed.

The Mallory Midgetrol is unusually quiet, both mechanically and electrically -and tests prove it stays quiet. In addition, the Mallory Midgetrol has nine all new features.



It's the NEW Standard in Carbon Controls. See your Mallory distributor.



SNOW-FIGHTERS GO SMASHING THROUGH MOUNTAIN PASSES OF WASHINGTON!



Motorola FM and Sylvania Lock-Ins help man the husky plows!



Battling through giant drifts, the snow-plows of the State of Washington's Department of Highways force their way through high, remote mountain passes to open the roads for traffic. Automotive equipment couldn't have a tougher assignment.

To keep the plows in constant touch with Department Headquarters, Washington counts on Motorola 2-way FM. And for tubes that will stand up under the most severe conditions, Motorola counts on Sylvania Lock-Ins in its mobile units. These tubes stay firmly in place, no matter how rough the going. There's no warping or weaving of elements. Connections are short and direct; there are few welded joints,

no soldered ones. Top location of getters cuts down losses . . . separation of getter material from leads reduces leakage.

See Sylvania Distributors, or write Radio Tube Division, Emporium, Pa.



RADIO TUBES; CATHODE RAY TUBES; ELECTRONIC DEVICES; FLUORESCENT LAMPS, FIXTURES, WIRING DEVICES: PHOTOLAMPS; ELECTRIC LIGHT BULBS