



YOUR

9 OUT OF IO TY SHOPS HAVE THEM!

**DOES YOURS?** 

TV modules are doing little more than collecting dust in service shops all over the country. Check your shop! Whether you have one or 101, they are worth good money. PTS wants to buy or trade your TV modules for instant cash or credit!

**CREDIT:** With each tuner you send to any PTS Servicenter for repair, include one TV module and get a \$4 credit toward your repair charges.

**CASH:** If you have a quantity of TV modules, send us a list of brand and model numbers and we'll advise you of the value . . . for instant cash!

Acceptable brands are Admiral, GE, Magnavox, Montgomery Ward, Philco, Quasar, RCA, Sears/Warwick, Sylvania and Zenith. Do not include ceramic encapsulated, broken or cannibalized modules. PTS reserves the right to reject any or all modules.



PTS ELECTRONICS, INC.

PRECISION TÚNER SERVICE

THE COMPLETE LIST OF ALL PTS SERVICENTERS APPEARS ON THE NEXT PAGE

#### **EDITOR'S MEMO**

#### **Electronics Self-Tests:** You've Asked For Them, So You're Going To Get'em



■ In response to the flood of letters we received from readers requesting more Electronic Self-Tests like the one on capacitor replacement selection which we published in the May issue, beginning in August we will publish a self test in each issue.

Many of the letters we received also pointed out that the answer given for question 16 in the May self-test is incorrect. (Oh, those typographical errors that slip by!) Consequently, I am herewith repeating question 16, with the correct answer:

Q16) Which of the following statements is not true about the two parallel-connected electrolytic capacitors in Fig. 9?

a) Their combined capacitance is greater than 20mfd

b) The DC voltage applied across them does not exceed their individual voltage ratings

c) Because their total combined internal resistance is less than that of either capacitor used separately, their total combined leakage is also greater

d) If one of the capacitors opens, the total capacitance will increase

The correct answer to question 16-in other words, the only untrue statement among the four choices—is (d). The total capacitance of the two capacitors in Fig. 9 is 40mfd. If one of the capacitors opens, the total capacitance will not increase. Instead, it will decrease to the value of the remaining good capacitor, or to 20mfd.

Many of the letters we received also questioned the answer we gave for question 2, which I am also repeating herewith:

Q2) What is the maximum DC voltage which can be applied across the two capacitors in Fig. 2 without exceeding the DC voltage rating of either capacitor?

a) 100VDC

b) 200VDC

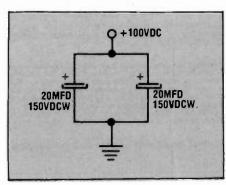
c) 50VDC

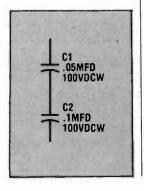
d) 150VDC

The answer given for this question in the May issue—(d)—is correct. The voltage applied across capacitors connected in series divides between them in inverse proportion to their individual capacitances. Consequently, because the value of capacitor C2 in Fig. 2 is twice that of C1, the voltage developed across C2 will be half that developed across C1. Therefore, to avoid exceeding the 100VDCW rating of C1, the maximum voltage which can be applied across the two capacitors without exceeding their individual voltage ratings is 100VDC (the rating of C1) plus 50VDC (half the rating of C2), or a total of 150VDC.

The same division of voltages across the two capacitors also will occur if the applied voltage is AC, because the capacitive reactance (Xc) of C1 is twice that of C2 at any given frequency.

J.W. Phipps





# THE WORLD'S LARGEST TUNER REPAIR

#### SERVICENTER LOCATIONS

MIDWEST

Home Office BLOOMINGTON, IN 47401 5233 S. Hwy. 37, P.O. 272 812-824-9331 CLEVELAND, OH 44134 216 845-4480 KANSAS CITY, KS 66106

19A Merriam Lane, P.O. 6149 257 913-831-1222

913-831-1222 MINNEAPOLIS, MM 55408 815-W, Loke 51, P.O. 8458 612-824-2333 ST. LOUIS, MO 63130 8456-Page Blvd, P.O. 24256 314-428-1299 DETROIT, MI 48235 13707-W, 8-Mille Rd. 313-862-1783 GRAND RAPIDS, MI 49501

CINCINNATI, OH 45216 8172 Vine St., P.O. 15491 513-821-2298 MILWAUKEE, WI 53218 7211 Fond du Lac 414-464-0789 COLUMBUS, OH 43227 4005A E, Livingston 614-237-3820 INDIANAPOLIS, IN 44202

28 E. 14th St. 317-631-1551 DAVENPORT, IA 52805 2024 E. River Dr., P.O. 187 319-323-3975 OMAHA, NE 68132 5008 Dodge Street 08 Dodge Stre-402-558-1800

402-558-1800 CHICAGO Berkeley, IL 60163 1756 S. Taft Street 312-449-2082

SOUTH ATLANTA, GA.30311 2180 Campbellton Road P.O. 42558 404-753-0007

JACKSONVILLE, FL 32210
J918 Blonding Blvd, P.O. 7923
904-389-9952
WASHINGTON DC
Silver Spring, MD 20910
8880 Brookville, Rd.
301-565-0025
CHARLOTTE, NC 20225
724 Seigle, 84va. P.O. 5512
704-323-8007
BIRMINGHAM, AL 35201
210 N. 9th St., P.O. 1801
205-322-2657
MEMPHS, TN 38118
301-465-1918
NORFOLK, VA 23504
3118 E. PERWESS Anne Rd.

804-625-2030 NEW ORLEANS TAMPA, FL 33690

813-839-5521 NASHVILLE, TN 37214 615-885-0688

NORTHEAST

SPRINGFIELD, MA 01103 191 Chestnut, P.O. 3189 413-734-2737 413-734-2737
PHILADOLPHIA
Upper Darby, PA. 19082
17424445 state Road
215-352-6609
PTTSBURGH, PA. 15202
17 Riverview Aves., P. O. 4130
412-761-7648
E. PATERSON, MJ. 07407
158 Market St., P.O. 357
201-791-6380
BUFFALO, NY 14212
92 Sycomore St., P.O. 1241

993 Sycomore St., P.O. 1241 716-891-4935 BOSTON

arrington, MA 02174 313-802-1783 1167 Massachusetts Ave., P.O. 371 GRAND RAPIDS, MI 49501 A37.4:e 2110 1134 Walker Arrival and Arlington, MA 0217-

617-648-7110 5YRACUSE, NY 13204 418 Solar St., P.O. 207, Salina Sta. 315-475-2330

BALTIMORE, MD 21215 5505 Reisterstown 301-358-1186

PACIFIC

SACRAMENTO, CA 95841 4611 Auburn Blvd., P.O. 41354 916-482-6220 SAN DIEGO, CA 92105 LOS ANGELES, CA 90023 213-266-3728 PORTLAND, OR 97213

5220 N.E. Sandy Blvd. P.O. 13096 503-282-9636 SEATTLE, WA 98109 2 Yale Ave. N, P.O. 9225 206-623-2320

MOUNTAIN

MOUNTAIN
DENVER
Arvado, CO 80001
4958 Allison 51, P.O. 672
303-223-7080
SALT LAKE CITY, UT 44106
1233 Wilmington Ave.
P.O. 6218
801-484-1451
PHOENIX, AZ 85009
291A West McDrawell Rd

2916 West McDowell Rd. 602-278-1218

SOUTHWEST

LONGVIEW, TX 75601 Mopoc Rd., P.O. 7332 214-753-4334 OKLAHOMA CITY, OK 73106 405-947-2013 HOUSTON, TX 77207 4326TelephoneRd, P.O. 26616 713-644-6793

CANADA

MONTREAL, PQ 8400 St. Lawrence Blvd., Room 205 514-381-5838



PTS ELECTRONICS, INC. PRECISION TUNER SERVICE

...for more details circle 102 on Reader Service Card

J.W. PHIPPS Editor 1 East First Street

Duluth, Minn. 55802 (218) 727-8511

ALFRED A. MENEGUS

Publisher 757 Third Avenue New York, N.Y. 10017 (212) 754-4382

TOM GRENEY

Publishing Director

DONALD W. MASON Managing Editor

JOHN PASZAK Graphic Design

**DEBI HARMER** 

Production Manager

BERNICE GEISERT **Production Supervisor** 

LILLIE PEARSON Circulation Fulfillment

**GENE BAILEY** Manager, Reader Services

SUSAN HELLERMAN Classified Ad Manager

**DISTRICT MANAGERS** 

DAVE HAGELIN 43 East Ohio Street Chicago, III. 60611 (312) 467-0670

**CHUCK CUMMINGS** Ad Space South/West 613 North O'Connor Irving, Texas 75061 (214) 253-8678

ROBERT UPTON Tokyo, Japan C.P.O., Box 1717

### **ELECTRONIC** TECHNICIAN/DEALER

JULY 1977 • VOLUME 99 NUMBER 7

THE COVER: An auto radio technician is pictured in his hunt for the source of 'tough dog' noise. The job should be easier because he's using a new tool from Channel Master called the "Sleuth". (see story on page 21)

#### 13 Common Discrete Industrial Electronics Semiconductors—A Review—Part 2

We continue our review of common discrete semiconductors on the basis of their application in the field of industrial electronics. A TAB BOOK condensation of a book by Alfred Haas.

21 External Sources of Auto Radio, Tape Player and CB Noise

Here is a troubleshooting guide to common and uncommon sources for noises in mobile radio and tape player installations, plus a look at a new noise-locating tool. By Joseph J. Carr, C.E.T.

26 Prolonging the Life Of TV Picture Tubes

When should a brightener be installed—when should you rejuvenate—and how—and when should you recommend a new tube or new TV set? By Bernard B. Daien.

32 Effective Advertising For The Electronic Sales & Service Dealer—Part 2

We take a look at the factors that make up a successful advertising approach—and how to develop an effective advertising budget. By Don W. Mason.

#### **DEPARTMENTS**

1 EDITOR'S MEMO

40 NEW PRODUCTS

6 NEWS OF THE INDUSTRY

46 CLASSIFIED ADS

11 TECHNICAL LITERATURE

**48 ADVERTISING INDEX** 

36 TEST INSTRUMENT REPORT 38 DEALER SHOWCASE

49 READERS SERVICE

51 TEKFAX

### A HARCOURT BRACE JOVANOVICH PUBLICATION

SABP (ABC)



ELA

HARCOURT BRACE JOVANOVICH PUBLICATIONS. Robert L. Edgell, President, Lars Fladmark, Senior Vice President, Richard Moeller, Vice President/Treasurer, Thomas Greney, Vice President, Ezra Plncus, Vice President, James Gherna, Vice President; Lols Sanders, Vice President; George Glenn, Editorial Oirector.

ELECTRONIC TECHNICIAN/OEALER is published monthly by Harcourt Brace Jovanovich Publications. Corporate offices; 757 Third Avenue, New York, New York 10017. Advertising offices: 43 East Ohio Street, Chicago, Illinois 60611 and 757 Third Avenue. New York. New York 10017. Editorial, Accounting, Advertising Production and Circulation offices: 1 East First Street. Ouluth, Minnesota 55802. Subscription rate: one year, 581 two years, 514; three years, 518 in the United States and Canada. Other countries: one year, 515; two years, 524; three years, 530. Single copies: 75 c in the U.S. and Canada; all other countries: 52. Second Class postage paid at Duluth, Minnesota 55806 and at additional mailing offices. Copyright (© 1977 by Harcourt Brace Jovanovich, Inc. All rights reserved. No part of this publication may be reproduced or transmitted in any form or by any means, electronic or mechanical, including photocopy, recording, or any information storage and retneval system, without permission in writing from the publisher. writing from the publisher.

POSTMASTER: Send Form 3579 to ELECTRONIC TECHNICIAN/OFALER, P.O. Box 6016, Ouluth, Minnesota 55806.



# With Everything You Need for Fast CB Service in One Lower Priced, Compact Instrument . . .

AVOID TIME-WASTING MULTIPLE INSTRUMENTS
AND CONFUSING CABLE SYSTEMS. GET AT THE
PROBLEM IN A JIFFY WITH THE

# AUTOMATIC CB ANALYZER

#### It's a CB Profit Center All in One Handsome Instrument

The CB service market is growing and more "on the ball" technicians are getting into the act every day. Competition for the CB business is getting tougher and you'll want to be sure you can compete. Knowledge alone won't be enough. You'll want to get ahead by simplifying your work to get the most jobs out with the least effort. You'll want to concentrate on your troubleshooting and not fiddle with 15 cable connections and 28 knobs on different instruments. So you will want to get an instrument that takes you from antenna input to speaker, and from mike to antenna load in one neat package.

To top that off, the complete CB42 is hundreds of dollars below the nearest competition, and thousands below most. We've got our competition beat, and you'll beat your competition, too, by saving these six ways with this CB42 Profit Center.

#### AVE ON REPAIR TIME:

One simplified tester in a single case saves time on every test on any CB that comes in your door, including Single Sideband sets; you won't even need a scope.

#### AVE ON READOUT TIME:

One direct-reading digital readout saves interpretation time and reading errors. You'll know the CB's frequency, generator frequency, Percent Off-Channel, positive/negative modulation and distortion, RF output, and audio output with a simple flick of a switch. Only the CB42 is this simple and complete.

#### AVE ON CHANNEL CHECKING:

Simply rotate the CB42 and CB selectors through all 40 channels and read "percent off center frequency" on the direct-reading digital meter (.005% FCC maximum deviation) in less than two minutes for all 40 channels.

#### **PAVE ON TIME CONSUMING CONNECTIONS:**

Three cables, provided with your CB42, do the entire job; audio cable, transmitter cable, and receiver cable.

#### AVE ON ANNOYING HOWL:

Why get a screwdriver in the back from the guy next to you, when you can substitute for that annoying speaker how!? Just plug the built-in, non-grounded speaker sub cable into the transceiver and quietly monitor the audio output on the meter.

#### AVE ON BENCH SPACE:

The CB42 takes less than one-third the bench space of other equipment. You can even take it to the field with you, for on-the-spot mobile checks, since it is also 12 Volt battery powered.



VALUE LEADERS IN RADIO-TV, 2 WAY AND MRO INSTRUMENTS

# Services the latest solid state chassis! chassis! And is even designed to service

# All-new Zenith Universal Color TV 800-880 Test Rig

Comes completely assembled and ready for use. Not a kit. No troublesome switches to fail.

Features a 19TT 30KV 19" Chromacolor picture tube with a limited one-year warranty.

A quick and easy-to-use plug positively locks-in to allow you to match the 800-880 Test Rig to the TV chassis being tested.

Magnetic shield helps eliminate the effects of stray magnetic fields.

Built-in 35KV constant voltage monitor with 2% accuracy aids servicing. Ideal for performance verification after work is completed. Helps prevent needless call-backs.

No need for an external Univerter or Transverter. Vertical and horizontal matching networks are built-in.

Built-in, too, are static convergence and blue lateral assemblies in addition to a highly efficient deflection yoke for quick and accurate bench work.

Adjustable focus control is provided to focus the 800-880 if the receiver under test does not provide focus voltage.

Even incorporates a built-in speaker to check the audio of chassis being tested.

And the proper adapters are included with the 800-880 to allow servicing of virtually all Zenith TV chassis, while optional Zenith adapters are available to permit servicing 110° Zenith sets as well as other brands.

Additional adapters available from Zenith increases its versatility to over 10,000 sets from 52 manufacturers. Zenith adapters currently on your shelf can also be used.

Also included is a complete up-to-date Instruction and Cross-Reference Guide with each and every unit.

Ask your Zenith distributor about this latest and most versatile of all Zenith Universal Color TV Test Rigs, the Model 800-880!

You need one...if not two or more!

# Virtually all the earliest tube and hybrid the new 100° 'ABLE" tube sets!



25¾" wide; 20" deep; 18¾" high.



#### Plug-in Yoke Matching

Quick and accurate matching of the yoke circuitry to the chassis. Ranges 16 to 12mh horizontal – no ringing – 2 to 34 OHM vertical.



#### Built-in 35KV Constant Voltage Monitor

Monitors the voltage of the chassis under test. It's ideal for performance verification after work is completed, plus the monitor is a great aid in servicing.



#### Adapters and Extensions

All the current Zenith adapters necessary to service most Zenith chassis are supplied with the rig. A complete up-to-date Cross-Reference Guide is included to cover most all other TV brands. A special optional adapter is available to cover the 13-inch sets.



The quality goes in before the name goes on®

#### **NEWS OF THE INDUSTRY**

#### Warranty Law Is In Force In Rhode Island

The State of Rhode Island —after a long, hard-fought contest —has a Warranty Law in force. The Rhode Island Legislature passed the bill and it was signed by Governor Garrahy in May. Thus, Rhode Island joins California as the second state to pass warranty legislation. The Electronics Technicians Guild of Rhode Island, in a news release, summarized the effects of the bill. Briefly it means that:

• The manufacturer must: 1) have service in Rhode Island, 2) furnish parts within 30 days, 3) pay the same price as a Rhode Island consumer, both for labor and parts, 4) have parts and service information available from distributors in Rhode Island, 5) have parts

available for at least 4 years after the last sale of any model.

• The servicer must: 1) handle warranty repairs and out of warranty repairs equally, 2) complete repair within 30 days, or within ten days after receiving ordered parts, 3) charge a manufacturer the same price he would charge a Rhode Island consumer, both for labor and parts, 4) order any needed part(s) within two days of receiving the unit for repair, and notify customer, unless customer agrees otherwise.

In a statement concerning the new Warranty Law, the Guild stated that "The Rhode Island Warranty Law has given the Rhode Island servicer the opportunity at last to be fair to everyone—Manufacturer—Consumer—and even himself! What we do with the opportunity will affect not only ourselves and our customers, but many of our fellow servicers and their customers across the country. We have the law—now let's make it work!"

#### "Mini-Service" Manuals To Be Packed With Each GE TV Set



General Electric has come up with an innovative 'plus' for TV servicemen. It will include a "mini-service" manual in all its new 1978 color televisions. The new mini-manuals will be located in a specially-designed enclosure on the back of each set. Access to the enclosure is by two screws on the inside of the back, meaning that only the service technician will have access to the service information.

These new mini manuals include adjustment procedures, safety information, symptom/cause troubleshooting charts, parts lists, parts ordering

information, and a full-sized schematic diagram of the particular chassis. If the set has a special feature such as electronic tuning or GE's VIR color system, another complete minimanual is included on that feature.

"These new mini manuals should be a great help to service technicians since they provide the needed service information when the technician needs it most," comments "Dutch" Meyer, manager of GE's television produce service operation. "We decided on this approach after many service technicians told us that there was a real need for more detailed, more easily readable service information packed right with the set."

#### 1978 Winter Consumer Electronics Show Will Be Double The Size

The 6th annual Winter Consumer Electronics Show, to be held for the first time in Las Vegas—January 5-8, 1978—will use over 250,000 square feet of exhibit space, compared to 110,000 square feet of exhibit space used in Chicago at the 1977 show. Some 375 exhibitors have already asked for space at the 1978 show.

Although the main body of the show will be staged in the Las Vegas Convention Center, an additional 160 exhibits will be available in the new Pavillion Exhibition Hall of the Las Vegas Hilton, only a minute's walk from the Convention Center.

Special events of the '78 show will be daily conferences and a New Years Champagne

Gala in all exhibit areas.

Over 15,000 hotel rooms and suites have been allocated to the Winter CES. The Las Vegas Hilton, MGM Grand and Caesar's Palace will be the CES headquarter hotels.

#### NESDA National Electronic Service Convention To Feature Two Training Programs

Two worthwhile training sessions are scheduled for this year's NESDA convention in Orlando, August 16 through 21. The first is a business management school that will take up the first day of convention business—and the second session is two-hour training seminar on August 21st on "Frequency Synthesizers and Phase Locked Loops (PLL): Their Applications in TV & CB Service Work."

Topics to be presented and discussed at the management session include: (1) "Everything You Need To Know About Cash Flow," (2) "The Problem With P & L's," (3) "What



New OSHA®
#750 Three-Wire
Grounded Handle
is easy to use,
lightweight and
biomechanically
des gned to remain
coo and
comfortable during
continuous use.

Unique, spring-loaded heat reflecting ground plate eliminates electrostatic tip potential. Ungar's new "S"
anc "HP" steel,
thread-together
heaters taper-fit
firmly into the
handle and are
available in several
wattages and types.
1. For thread-on
Standard Line tips.
2. Integral heater/ tips.

The rew loadmod\_lated "HP" H gh Performance Ser es Heaters respond auromatically to temperature changes and provide the capacity of much larger irons.



Heat resistant, three-wire, flexible cord and NEMA plug assure long life, easy handling and a positive ground from tip to plug.



Can A Balance Sheet Show Me About Profit?", and (4) "How To Turn Warranty Contract Losses Into Profits." Fee for the day-long school is \$20.00 for NESDA & ISCET members, \$40.00 for non-members.

The two-hour technical seminar will be conducted by J.A. "Sam" Wilson, CET, NESDA/ISCET national technical training director. The seminar will be recorded on video tape for use later at service technician associations around the country. The seminar is open to all attending the convention, at no charge.

Registration for the NESDA convention and the business management school can be

made by calling the NESDA office, 317-241-8160.

#### Certification Program For Service Shop Managers Is Announced

The National Electronic Service Dealers Association (NESDA) has developed a certification exam and qualification program for consumer electronics service shop owners, managers and operators. It is called the Certified Service Manager (CSM) program, and involves an examination that will test the business knowledge and management skills of service managers and operators in areas such as: customer relations, advertising and promotion, record keeping, financial understanding, demographics of the service business, personnel management, product sales, safety and shop layout and design.

The first CSM exams will be given at the NESDA convention in Orlando, Florida, August 16-21. Later testing will be conducted by officials and organizations that administer the Certified Electronics Technician (CET) program. Fees for the exam have not

yet been established.

#### Reduced Power Consumption Is New Feature of RCA Color TV

The RCA Consumer Electronic Division has announced the development of color TV circuitry that will reduce average total energy consumption of a 19-inch diagonal color tv model to less than that of a 100-watt light bulb. The new series of XL-100 19-inch models have a chassis that operates about 24 per cent cooler than previous sets. David E. Daly, division vice president, as quoted in *Radio & Television Weekly*, said "This factor alone significantly lowers the stress on vital components in the set which should lead to improved reliability and longer life."

The new chassis use eight plug-in modules. Previous XL-100 19-inch diagonal models

used 12 modules.

#### Sales To Dealers Of TV & Radio Up Substantially From Last Year

Total U.S. market sales to dealers of television and radio products showed a strong increase through April of this year, the marketing services department of the Electronic Industries Association reported.

Total TV sales for this April were up 29.7 percent over last April—total radio sales for this April showed an increase of 25.3 percent over last April. TV sales for the first 17 weeks of 1977 were up 21.1 percent and total radio sales in the first 17 weeks were up 13.3 percent over last year.

The following statistical chart on sales to dealers is from the EIA.

	A	SALES TO APRIL 1977 (In								
				17 Weeks						
	API	RIL		Year To Date						
			Percent			Percent				
Product	1977	1976	Change	1977	1976	Change				
B & W TV	355,773	301,196	+18.1	1,630,964	1,452,402	+12.3				
Color TV TOTAL	577,142	418,133	+38.0	2,584,159	2,029,701	+27.3				
TELEVISION	932,915	719,329	+29.7	4,215,123	3,482,103	+21.1				
AM Radio	335,057	349,109	- 4.0	1,721,917	1,432,351	+20.2				
AM/FM or FM	1,336,249	853,981	+56.5	5,650,020	4,797,992	+17.8				
Auto Radio TOTAL	962,003	898,620	+ 7.1	4,146,883	3,939,359	+ 5.3				
RADIO	2,633,309	2,101,710	+25.3	11,518,820	10,169,702	+13.3				

#### New National Service Manager Named at Sharp Electronics

Dewey J. Heil has joined Sharp Electronics Corporation as the national service manager. He will be responsible for directing the firm's network of 3600 independent service stations. Heil has more than 25 years of experience in the service field. He formerly was a regional service manager for Panasonic in Chicago. Prior to Panasonic, Heil worked in the service field for W.T. Grant, Montgomery Ward and RCA. ■



# every electronic hand tool you'll ever need



The new, ultra-modern Xcelite manufacturing plant... the most advanced in the world for producing top quality forged tools... is now turning them out in record numbers to meet the evergrowing demand for the world's finest family of electronic hand tools. And at no-nonsense, competitive prices.

Employing the latest in manufacturing technology and quality controls, with every step in the production process under one roof, this new, large facility is continuing evidence that Xcelite... the

pioneer that brought you so many Innovations in electronic hand tool design . . , is also the front-runner in production innovations.

Whatever your needs for electronic product assembly, service, or maintenance, the Xcelite line, finest and most diverse available anywhere, offers your best answers... perfectly aligned, hand-honed pliers and cutters, precision-machined screwdrivers and nutdrivers, exclusive thin-pattern adjustable wrenches, plus dozens of related tools and kits you might require.

It was no accident that Xcelite long ago earned . . . and still holds . . . "Preferred Status" among electronics professionals. So keep expecting leadership from Xcelite . . . and see your distributor for today's most wanted hand tools made by tomorrow's production methods.



... for more details circle 129 on Reader Service Card

## **TUNER SERVICE CORPORATION**

SIIRSTITUNER



WITH CABLES



PROVIDES YOU WITH A COMPLETE SERVICE FOR ALL YOUR TELEVISION TUNER REQUIREMENTS.

#### **FEATURES**

- A UHF Tuner with 70 channels which are detented and indicated just like VHF channels.
- A VHF Hi Gain Solid-State Tuner
- AC Powered
- 90-Day Warranty

Demonstrate the SUBSTITUMER to your customers and show improved reception with their TV sets.

You may place your order through any of the Centers listed below.

#### TUNER REPAIRS

VHF OR UHF ANY TYPE UHF/VHF COMBINATION

.....(U.S.A. ONLY) \$10.95 .....(U.S.A. ONLY) \$17.95

MAJOR PARTS AND SHIPPING CHARGED AT COST

Fast, efficient service at any of the conveniently located service centers listed below.

ONLY ORIGINAL FACTORY PARTS USED

All tuners ultrasonically cleaned, repaired and realigned.

#### **EXACT REPLACEMENT**

Exact Replacement Tuners are available at a cost of \$14.95 and up. (U.S.A. Only)

 Send in your original tuner for comparison purposes to any of the Centers listed below.

#### UNIVERSAL REPLACEMENT

UNIVERSAL REPLACEMENT TUNER ...... (U.S.A. ONLY) \$13.95

- This price buys you a complete new tuner built specifically for this purpose.
- All shafts have a maximum length of 101/2" which can be cut
- Specify heater type parallel and series 450mA or 600mA.

NOW AVAILABLE \_\_ TUNER SERVICE PARTS CATALOG OF ALL SARKES TARZIAN YHF AND UHF TUNERS, INCLUDING EXPLODED VIEW DRAWINGS. OVER 200 PAGES. ORDER YOUR COPY TODAY. SEND \$2.50 WITH ORDER TO BLOOMINGTON HEAD OFFICE.



WATCH US GROW

HEADQUARTERS	. BLOOMINGTON, INDIANA 47401 537 South Walnut Street Tel. 812-334-0411
ALABAMA	BIRMINGHAM, ALABAMA 35212 5623 1st Ave., N
ARKANSAS	LITTLE ACK, ARKANSAS 72204 4200-C Asher Avenue Tel. 501-641-0393
CALIFORNIA	RORTH HOLLYWOOD, CALLE 91601 10654 Magnolia Boulevard Iel. 213-71 1-2720
C. S.	MODESTO, CALIF. 95351
	SAM MATEO CALLE 94402 AND S AMPRICAD BLUE
FLORID#	. TAM PA FLORIDA 33606
	FI. EAUDERDALE, FEA. 33309 3516! N.W./ 10th Apartia / / Tal 305-806-4892
GEORG(A	. ATLANTA, GEORGIA 30310 646 Evans Street 3.W Jel. 404-758-2232
ILLINOIS	- SKOKIE   LLINOIS 60076   5110 Wast Brown Kirest   701 317 475-0230
1	URIANA, ILLINOIS 61801 908 8. Main St Tel. 217-384-2052
INDIANA	INDIANAPOLIS, INDIANA 46204 112 West St. Clair treet 317-632-3493
KENTUCKY	LOUISVILLE, KENTUCKY 40205 2244 Taylorsville Rd
LOUISIANA	SHREVEPORT, LOUIS ANA 71104 2423 Southern Avenue To 318-221-3027
WASSACHUSEIIS	SPRINGFIELD, MASSACHUSETTS 01108 405 Dickinson Street Id 713-788-8206
MISSOURI	. 11 LOUIS, MISSOURI 63132 9577 Page Avenue
NEW IEDCEY	LAS VEGAS, NEVADA 89101 Tel. 702-384-4235
NEW YERSEI	TRENTON, NEW JERSEY 08538
NEW YORK	ROCHESTER, NEW YORK 14615 37 Pulman Ave Tel. 716-647-9180
NO. CAROLINA	GREENSBORO, NO. CARO INA 27405 2914 E. Market St Tel. 919-273-6276
оню	. CLATELAND, OHIO 44109
OREGON	PORTLAND OREGON 97210
PENNSYLVANIA	PITTSBORGH PA. 15209 515 Grant Avenue
IENNESSEE	. MEMPHIS TENNESSEE 38111 3158 Barron Avenue
CANADA	. ST. LAURENT, QUEBEC H4N-2L7 305 Decarie Boulevard 101, 514-748-8803
	CALGARY, ALBERTA T2H-1Y3 P.Q. Box 5823, Stn. "A"

## TECHNICAL LITERATURE

A New Insulation Tester-Ohmmeter-AC Voltmeter product bulletin is available from A. W. Sperry Instruments. The literature describes and illustrates the specifications and uses for the firm's new Meg-O-Volt instrument, which is available in two models, the 510 with a 100 megohm scale with a 2 megohm midscale, and the 520, which has a 1,000 megohm scale with a 20 megohm midscale. The pamphlet. SP-85, is available free from A. W. Sperry Instruments. Inc., 245 Marcus Blvd., Hauppage, N.Y. 11787.

A Merchandising Idea Book for electronic tool displays is now available from Vaco Products. This 40-page full-color display catalog lists shelf, counter, wall and floor standing displays of tools, solderless connectors and other problem solvers. The book is available to dealers, resellers, and distributors. It contains over 140 merchandising ideas, including suggested display arrangements, product assortments, and compact shelf and counter merchandisers. In addition an entire section of the Idea Book shows the reseller how to create and organize

custom merchandisers for any showroom. Merchandise assortments include screwdriver displays, nutdriver
displays, plier displays, wrench displays, fastener displays, solderless
connector displays, plus a complete
selection of pouched tool kits and service kits. Available free from Harmon
D. Motch, Assistant Marketing Mgr.,
Vaco Products Company, 510 North
Dearborn St., Chicago, Illinois 60610.

A Technical and Do-It-Yourself Catalog, from Tab Books, describes over 400 current and forthcoming books, plus 14 of the firm's Electronic Book/Kits. The 44-page catalog includes books in a wide range of subject areas from: Amateur Radio License Study Guides to Communications -2-Way, Shortwave and CB radio. Among new and forthcoming titles described are: "Build Your Own Working Robot," "Modern Electronics Math." VHF/UHF Fire, Police, Ham Scanners-Schematic Servicing Manual, and the "Electronic Musical Instrument Manual." The catalog is free from Tab Books, Blue Ridge Summit, Pa, 17214.

A Solid State Replacement Guide For 1977 is now available from RCA. The book, SPG-202T, is intended for use by engineers, service technicians,

experimenters and others who work with solid-state devices. The new publication cross references more than 123,000 domestic and foreign solidstate devices which can be replaced with RCA SK-Series types, consisting of transistors, rectifiers, thyristors, and integrated circuits. Additional features of the guide are an index of SK-series semiconductors and accessories, significant characteristic and application information which specifies areas of operation and capability of specific RCA types, line drawings of dimensional outlines and terminal arrangements, and a listing of mounting hardware. The new guide also contains a cross reference to other competitive universal replacement devices. Available from RCA SK distributors, or from RCA Distributor and Special Products Division, P.O. Box 85, Runnemede, N.J. 08078, for

CB, Automotive and Appliance Noise Filters are described in the new selector guide from Cornell-Dubilier. Basic definitions and applications are presented plus descriptions of the complete CDE line of alternator/generator filters, co-axial feed-thrus, L-C tuned filters, appliance filters, and low pass TV filters. Also described are the firm's heavy duty rotors for

# Everything you've dreamed of in a scope...including a sensible price.



See them at your VIZ distributor.

Whether it be for servicing or scientific research, the new WO-527A 15MHz 5" triggered-sweep oscilloscope is designed for a wide range of applications. With its host of useful functions and its advanced solid-state integrated circuits, it's hard to believe it's so reasonably priced.


- · Easy-to-use pushbutton controls
- · Triggered or automatic sweep; ac or dc triggered
- Unique trigger level control with LED polarity indicators
- 10mV to 20V/cm in 11 ranges
- 19 calibrated sweep ranges
- · Preset, automatic TV sync separation circuits
- · Built-in calibrated time-base
- Special line selector for TV line-by-line display
- · 10 times sweep magnifier

VIZ Test Instruments Group of VIZ Mfg. Co.

335 E. Price St., Philadelphia, PA 19144

Formerly R. A. Instruments

© VIZ 6883



base stations. Free from Mr. William Carlson, *Cornell-Dubilier*, 150 Avenue L, Newark, N.J. 07101.

Do-it-yourself Electronic Kits are described in the latest 96-page catalog from the Heath Company. New products introduced in the new literature include: a 3-way bookshelf speaker system, a battery monitor device for radio control modelers, 40-channel CB radios, a two-way freezer alarm and mount-anywhere touch control light switch. The new catalog is available free from *Heath Company*, Benton Harbor, Michigan, 49022.

The New Electronics Catalog from Mouser Electronics is now available. The 64-page catalog features a wide variety of electronic components, transformers, electronic tools. test equipment, hardware and related items. Capacitors, resistors, potentiometers, and switches are featured in a range of sizes from sub-miniature to full size. Complete with prices. Available free from Mouser Electronics, 11511 Woodside Avenue, Lakeside, CA 92040.

**Increased Air Time And Improved** Communications for FM two-way radio users is discussed in a new booklet from Motorola. Titled "Introducing a New Dimension in Radio Communications, the booklet discusses the advantages of using Spectrum 800 MHz Radio, a new dimension in FM twoway radio. Spectrum 800 MHz radio offers interference-free communication, through assignment by the FCC of an exclusive channel to any user who can meet the 800 MHz channel load requirements. The new booklet is available free from Barbara Bennett, Motorola Communications Group, Literature Distribution Center, 1301 E. Algonquin Rd., Schaumburg, IL 60196.

Breadboarding And Test Equipment for the professional and hobbyist is described in the 1977 catalog from Continental Specialties. The 16-page catalog features the firm's line of QT Stockets, Proto-clips, Proto-boards, logic probes, logic monitors, and introduces a new type of Experimentor sockets. The catalogs are available free from: Continental Specialties Corporation, 44 Kendall Street, P.O. Box 1942, New Haven, CT 06509.

A New Antenna Reference Chart that illustrates and outlines antennas and accessories for commercial two-way radio is now available from Antenna Incorporated. The chart describes the company's antennas for the 25-30 MHz, 30-36 MHz, 36-42 MHz. 42-50 MHz and 130-174 Hz frequency ranges, as well as the various mount-

ing configurations available. Also included are quarter wavelength antennas for the 136-512 MHz frequency range, base station antennas covering the 25-54 MHz and 130-174 MHz frequency ranges and monitor antennas. A section on antenna accessories is also included. Available free from Randall J. Friedberg, *Antenna Incorporated*, 23850 Commerce Park Road, Cleveland, Ohio 44122.

The Latest Test Instrument Catalog-BK-78-is now available from B&K-Precision. The new 44-page catalog features a broad range of test instruments such as oscilloscopes, frequency counters, digital and analog multimeters, audio and R-F signal generators, semiconductor testers, power supplies, and CB and TV test instruments. Included is the firm's complete line of oscilloscope and instrument probes. New products include three new frequency counters, ranging from a \$120 30MHz portable to a 520MHz counter with period measurement capability. Two new 31/2 digit portable digital multimeters and two new analog VOM's are also listed. The catalog is free from B&K-Precision, Dynascan Corporation, 6460 West Cortland Avenue, Chicago, Illinois 60635.

A new Recorder Care And Maintenance Catalog is now available from the Nortronics Company. The 20-page catalog is designed to aid dealers in the merchandising of recorder maintenance products. Called the Recorder Care Catalog, the new literature is well illustrated to show self-standing displays, counter racks, supporting literature and products grouped by application on individual pages. Merchandising and selling information is carried across the top of each page; product description appears along the bottom. The catalog has been designed so that individual reprinted pages may be supplied to dealers separately for use as stuffers or handouts. Available free from Nortronics Company, Inc., 8101 10th Avenue North, Minneapolis, Minnesota 55427.

Exact Replacement Products for CB and TV Equipment are cross-referenced in a new replacement guide from Thordarson-Meissner, Inc., The guide lists 44 flame-retardant flybacks and 14 yokes for the TV replacement market, of which 7 yokes and 19 flybacks are designed for imported TV sets. Also included is information on CB replacement parts, including 19 chokes, 16 driver transformers and 34 output/modulation transformers. The cross reference guides—for TV, TVPG 9, and for CB, CBRG 2—are available free from Thordarson distributors. ■

#### **TECH BOOK DIGEST**

Condensed from a single chapter of a recently introduced TAB book, by permission of TAB BOOKS, Blue Ridge Summit, Pa. 17214

# Common Discrete Industrial Electronics Semiconductors-A Review-Part 2

By Alfred Haas

## THYRISTORS AND OTHER SOLID-STATE SWITCHING DEVICES

■ The 4-layer diode is a 2-terminal semiconductor device comprised of three junctions between regions P1N1, N1P2 and P2N2. If a voltage of the polarity shown in Fig. 18 is applied to its terminals, junctions P1N1 and P2N2 are forward-connected to conduct. The central junction, N1P2, however, is reverse-connected and it blocks current. Hence, the device is nonconducting.

If now we gradually increase the applied voltage (VBO of, say, 80v), avalanche multiplication takes place, and the leakage current increases rapidly, putting the device in the high conduction region where it will stay as long as anode current I at least equals holding current Io (Fig. 19). The device immediately will revert to its forward blocking state if I drops below Io. VBO is called the forward breakover voltage. The lefthand reverse characteristic is similar to that of ordinary silicon rectifiers; a reverse blocking region ends with the maximum reverse voltage point where the reverse avalanche conduction region starts. Most P-N-P-N devices are designed with a peak reverse voltage capability at least equal in magnitude to the forward breakover voltage.

The flexibility of this device is greatly increased by connecting one or more of the intermediate layers N1 and-or P2 to a terminal to be used as a control elec-

trode or gate G. The 3-electrode device obtained is called a 4-layer switch, thyristor or silicon controlled rectifier (SCR).

Now consider the fundamental circuit in Fig. 20. If switch I is open, there is no gate current and the device behaves like a 4-layer diode. To put it into conduction, a voltage at least equal to VBO is applied, and the characteristic BAOCDEF in Fig. 21, corresponding to the unique diagram in Fig. 19, is obtained. If now we close I to have G pass current Ig, the breakover occurs at a voltage where V1 is less than VBO, and the forward characteristic changes to OC'D'E'F (the reverse characteristic, of course, remains unchanged). Hence, increasing Ig reduces the forward breakover voltage and shifts Point D to the left. For a given value of Ig, the forward blocking region disappears altogether, and a normal rectifier characteristic, such as indicated by the dotted line, results.

This peculiar characteristic explains the use of the thyristor as a "solid-state thyratron." Consider a supply voltage VO between VBO and V1. With Ig equal to 0 (switch I open), the working point is H; the thyristor operates in its forward blocking region and passes but a small leakage current. If I is closed, a gate current develops, and with Ig sufficiently positive, the working point changes from H to D' and, this being a breakover point, from D' to the Branch E'F in the high-conduction region where it settles at a point corresponding to the load current drain. If this cur-

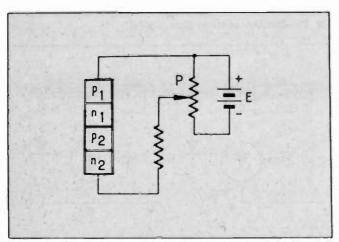


Fig. 18—Sketch showing the arrangement of the N and P regions in four-layer diode.

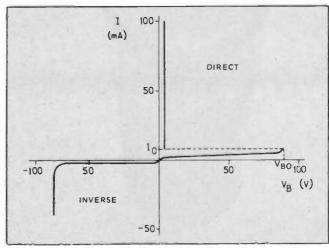


Fig. 19-Current (I) voltage (VB) characteristic of a 4-layer diode.

# If you like our chemicals, you'll love our solder.

That's because we make it the same way we make our chemicals—with "Total Control."

We control its quality at every step from pure raw tin to hermetically sealing every spool to prevent contamination. That's why Chemtronics solder is so pure it exceeds Federal and Milspecs. And it's why Chemtronics solder takes high temperatures, yet flows evenly at low temperatures. Good flow gives you control. No crumbling, no beading, no cold joints. Instead, a bright, strong bond.

Unlike ordinary solders, Chemtronics solder won't sputter or spatter. On old soldered joints, it works in and makes a solid connection.

You know us for our chemicals. Now try us for our solder. Ask your distributor for Chemtronics "Total Control" solder. For valuable tips on soldering, use the Reader Service number below.

You know us for our chemicals. Now try us for our solder our solder. Total Chemtronics "Total Control" Solder. For valuable tips on soldering, use the Reader Service number below.

POLDER

... for more details circle 108 on Reader Service Card

rent exceeds the rating, the junctions overheat and the thyristor is destroyed. As heating takes time, a very short strong current transient may be better supported than a much lower continuous DC current.

Just as in a thyratron, the gate looses control once the thyristor has been fired. To return it to the blocking state, the anode current must be reduced momentarily below holding current Io (corresponding to the ionization voltage Vi of the thyratron). In AC-fed circuits, this automatically occurs at the end of every

(From Chapter 3, "Industrial Electronics Principles & Practices," by Alfred Haas, TAB BOOKS, Copyright 1977.)

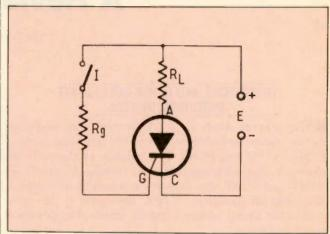


Fig. 20-Basic DC-fed thyristor circuit.

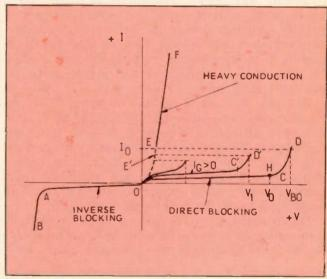


Fig. 21—Transistor switching characteristics.

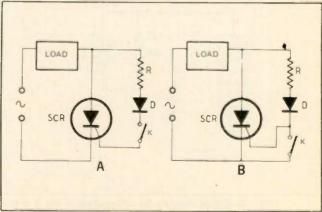


Fig. 22—Two methods of controlling an AC-fed thyristor (SCR).

# THE SECOND THE SEASON THE SEASON




YOU CAN DO WITH A
NEW TECH SPRAY
PRICING GUIDE

IS TO CONVINCE YOUR CUSTOMER TO USE ONE!

THE FIRST BEST THING? USE IT YOURSELF, OF COURSE!

Use this new **Tech Spray Pricing Guide** to increase your profitability. It gives you a method to price out all your service jobs uniformly. You get paid what you're worth because it lets you charge for all the repairs performed. Simple to learn and use, it takes ten minutes to understand and seconds to use. Packaged complete with forty-one different **Pricing Stickers** to fit your own labor rates. Rates range from \$12.00 per hour to \$36.00 per hour. **Stock Number 2007**, and just \$4.95.



Also, check into the unique TECH SPRAY SYSTEM OF SERVICE INVOICES, inexpensive PURCHASE ORDER LOGS, SERVICE CALL CONTROL CARDS and many other paper products. All are designed to make your shop more efficient and more profitable, to keep better track of things, and to make your life easier.



SPRAY supplying the technician's daily needs...better

P. O. BOX 949 - AMARILLO, TEXAS 79105 - PH. 806/372-8523

positive half wave, and conduction resumes only at the next positive half wave if there is sufficient gate current (corresponding to the thyratron grid voltage). In DC-fed circuits, there are several ways to stop conduction: the anode current can be interrupted or the device can be shorted momentarily, or a suitably injected pulse can reduce the anode current below Io.

Thyristors are serviceable in applications covering an extremely wide variety, their massive use in electronic controls for industry (and in appliances, too) is just starting now. Fundamental circuits for AC supply are indicated in Fig. 22. (There are commercial thyristors rated for a direct 117 or 220v mains con-

switch a series-connected load, RL. Devices designed to pass hundreds of amps while standing more than one thousand volts are marketed. Two such devices directly fed by a 480-volt (RMS) line are able to control a 300-kilowatt load!

In Fig. 22A, the thyristor is fired when switch K is closed. Gate current Ig is limited by series resistor R. The device passes current only during the positive half waves, and diode D will not inject a reverse voltage into G during the half waves of nonconduc-

tion. (This diode also can be connected between gate

nection, so that a step-down transformer can be

saved.) The thyristor is used as a static power relay to

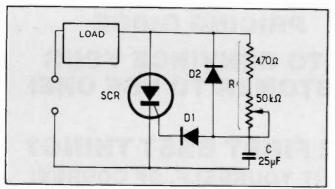


Fig. 23—Variable half-wave load current control circuit, useful as a light dimmer or motor control.

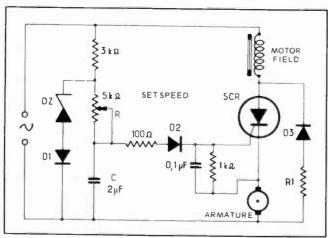
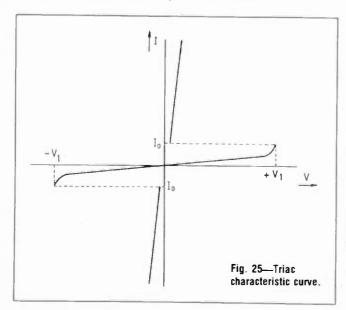


Fig. 24—Half-wave series motor speed control circuit.



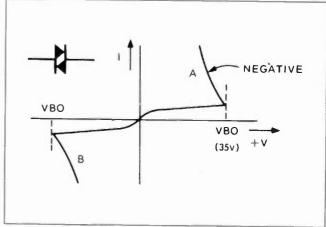


Fig. 26—Diac characteristic curve.

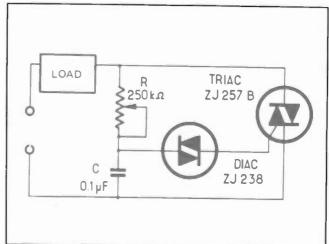


Fig. 27-Full-wave load control with phase adjustment.

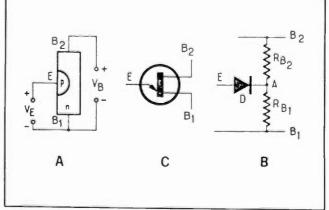


Fig. 28—Structural diagram, equivalent circuit and symbol of a unijunction transistor (UJT).

and cathode.) When K is opened, the device, already de-energized during the negative half cycles, will not strike again at the next positive half cycle. In Fig. 22B, switch K' (normally closed) ties the gate to the cathode, hence Ig equals 0, just as in Fig. 22A, with switch K open. Now K' must be open to fire the thyristor.

Because of the very low control current (Ig), a thyristor can be controlled by a low-power switch such as a sensitive relay or a contact-closing thermometer, or a static control resistive transducer (photoconductor, thermistor) can be used as well.

The circuits described are on-off controls. In AC-fed

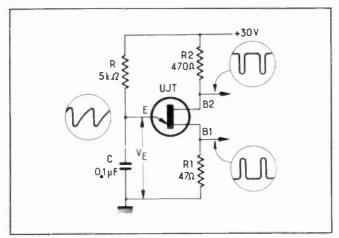


Fig. 29-UJT relaxation oscillator circuit.

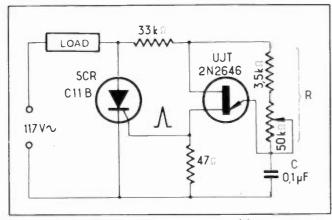


Fig. 30—Thyristor control using a unijunction transistor.

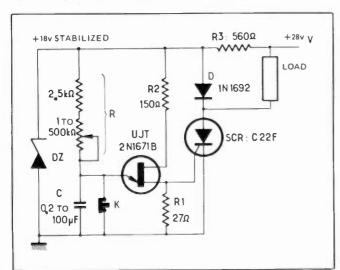


Fig. 31—Timer circuit using a UJT-controlled thyristor.

thyristor circuits, a stepless variation of controlled power, however, is easily obtained by displacing the thyristor firing point along the time axis during the positive half cycle (de-energizing takes place anyway toward the end of that half cycle). By delaying the firing point, a smaller portion of the half wave is used and less power is delivered to the load. This allows for controlling the speed of an electric motor or dimming a light. The simple stepless half wave power control in Fig. 23 is typical for such applications. At the beginning of the positive half wave, capacitor C charges through variable resistor R, and the thyristor anode voltage rises simultaneously. After a time

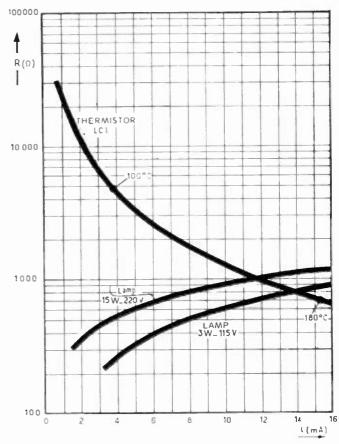


Fig. 32—Resistance variation in terms of current for a thermistor and two small-power lamps.

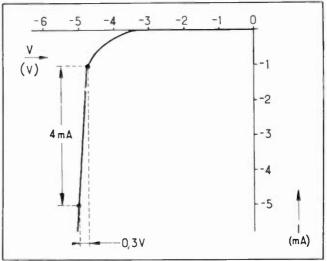


Fig. 33—Curve showing the steep reverse characteristics of a zener diode.

delay, mainly depending on time constant RC, a current flows through diode D1 into the gate and fires the device. The thyristor conducts up to about the end of the half cycle. The 50K variable resistor allows for a phase shift of nearly 180 degrees, making for a gradual control of rectified power from about zero to full power. During the negative half cycle, C charges in the opposite direction and blocks the thyristor at the beginning of the next positive half cycle.

The universal motor-speed drive in Fig. 24 is just another application of this principle. Universal or AC-DC motors are used in applications requiring high torque during starting and at low speeds (the armature and field are series-connected). In the present circuit, thyristor SCR is inserted between them, allowing half-wave operation. The degree of power

rectified and the motor speed depend on the SCR firing angle during the positive half cycle as formerly, and is a function of time constant RC. Variable resistor R allows for speed adjustment. Voltage across RC is stabilized by zener diode DZ during positive half-cycles (diode D1) to avoid the effect of mains fluctuations on the speed setting.

Stabilization of the preset speed is obtained by applying the counter-electromotive force developed across the rotating armature to capacitor C with a polarity opposing that of the charging current. Thus, moter acceleration has the same effect as a reduction in charging current and results in a slightly smaller amount of power delivery by the SCR, which slows down the motor. During the blocking state of the SCR, the field coil is fed through D3 and R1. (Though

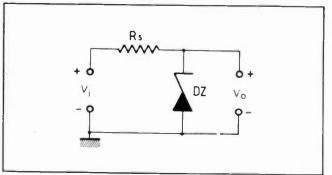


Fig. 34—Zener diode used as a voltage stabilizer.

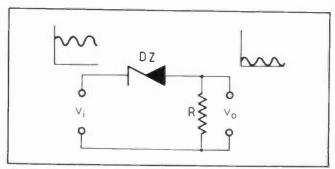


Fig. 35—This zener circuit exaggerates voltage fluctuations and can be used to provide a convenient error signal.



the universal motor is reversible by crossing armature or field connections, this stabilization principle works only for one direction of rotation.)

#### **Photothyristors**

If a small glass window is fitted in the opaque SCR casing to let an external light impinge upon the light-sensitive junction, a photothyristor or light-activated silicon controlled rectifier (LASCR) results. Such a device can be triggered by a light ray as well as by an electric signal. An LASCR can replace a photoelectric transducer followed by a thyratron or a thyristor. While LASCRs are sensitive to visible light, their peak sensitivity is well within the infrared region of the radiation spectrum. If its rating is inadequate for energizing a power device, an LASCR can be used to drive a higher-power SCR.

#### **Triacs**

The thyristor is a half-wave device; for full-wave control, two such devices are connected back-to-back. The Triac (General Electric), a full-wave switch with but one control gate, behaves as two back-to-back connected thyristors. This 3-terminal device with electrodes T1, T2 and G is triggered by a positive or negative control current flowing between G and T1. Its characteristic, shown in Fig. 25 is the now familiar thyristor characteristic symmetrically displayed in the first and third quadrants. This bidirectionality allows for considerable simplification of AC control circuits.

#### **Oiacs**

Another component, the Diac (General Electric) or bidirectional diode, has been developed as a full-wave control device. Its characteristic (Fig. 26), displaying the same symmetry as that of the Triac, shows that up to a threshold voltage of VBO of some 35v positive as well as negative, the device is blocked and passes only a negligible residual current. Then, the breakover takes place at both polarities, and the current greatly increases while the voltage drop actually decreases, indicating a negative-resistance region (A and B). A variable full-wave load control, using a Triac triggered by a Diac, is shown in Fig. 27. Just as in the half-wave counterpart (Fig. 23) of this circuit, the firing angle is varied by a gate voltage phase-shift determined by RC. As soon as the rising slope of the positive as well as the negative half-cycle reaches breakover voltage threshold VBO, the Diac sharply begins conducting and transmits to the gate a steep voltage that immediately fires the Triac.

#### THE UNIJUNCTION TRANSISTOR

The little world of semiconductors definitely is rather complicated, for here comes the unijunction transistor (UJT), still another 3-terminal semiconductor device exhibiting very different characteristics. As shown in Fig. 28A, an UJT is made up of a tiny N-type silicon bar with electrodes called baseone (B1) and base-two (B2). Also, there is a small P-type region called the emitter (E), arranged in the center of the bar. The UJT symbol is shown in Fig. 28C and Fig. 28B is its equivalent circuit, composed of voltage divider RB1 and RB2. Midpoint A is connected to diode D.

B1 is common to input and output circuits. Positive voltages are applied to E and B2. As long as VA, the potential at Point A, is lower than emitter voltage VE, the diode is blocked, and the emitter current IE is 0. This condition makes for a comparatively high value of RB1 of, say, 4,600 ohms. If VA is greater than VE, the diode begins conducting, a current passes from E to B1, and RB1 decreases. If IE is 50 ma, RB1 should be 40 ohms. The main UJT applications is as a relaxation oscillator, especially for thyristor triggering

The fundamental UJT relaxation oscillator circuit diagram appears in Fig. 29. Capacitor C charges through resistor R, and VE rises gradually. When VE equals VA, the junction begins conducting, the resistance of RB2 decreases, and C rapidly discharges through base-one resistor B1. At the end of the discharge, VE increases again, and a new relaxation cycle sets in. The waveforms on the electrodes are indicated on the diagram—an approximate sawtooth wave on E and pulses of opposite polarity on B1 and B2. The repetition frequency depends on time constant RC. This circuit is used as a trigger pulse generator, as a timer and as a time base (sawtooth linearization provided). It can be synchronized by injecting negative pulses into E.

A simple AC-fed thyristor control triggered by a UJT is shown in Fig. 30. Capacitor C charges through variable resistor R and fires the UJT which delivers a triggering pulse to the SCR gate. The pulse strikes the SCR, switching it to conduction until the end of the half wave. Thus, RC sets the firing angle of the SCR and the power delivered to the load.

Slightly modified and DC-fed, this circuit becomes a timer featuring fair accuracy. (Fig. 31.) Pressing normally-closed push-button K removes the short across capacitor C and allows C to start charging. After a time delay, depending on time constant RC, the UJT fires and triggers the SCR. All of the supply voltage (except for the low voltage drop across the SCR) is then applied to the load. Diode D and series resistor R3 deliver a holding current (IO) to the SCR to make sure it stays in the conducting state should the load be disconnected. The delay-determining charging voltage is stabilized by zener diode DZ.

#### **NONLINEAR OEVICES**

A conventional ("linear") resistor is defined by Ohm's law as a device in which R equals E over I. This means that should E or I vary, the E over I ratio will always remain constant and equal R. A device is called "nonlinear" if its resistance varies in terms of applied voltage, current drain or any other parameter. (Photoconductors in which the resistance varies with illumination can be considered nonlinear resistors, too.) These devices are extremely useful in regulation and control systems, either for voltage or current stabilization, or rather to exaggerate their variation in order to provide a healthy-amplitude error signal for control purposes.

A cheap and easy to use positive-t.c. component is the ordinary metallic-filament lamp. The R over I characteristic curves plotted in Fig. 32 represent two lamp types. The resistance of such a lamp varies from about 200 ohms at a cold start to some 1,500 ohms when hot. There is no point in heating the filament to the normal operating temperature, for the curved segment at the very beginning where nonlinearity is highest is preferred. Low-voltage and high-power lamps present high thermal inertia (and thus slow action) because of the mass of the comparatively thick filament.

#### **Thermistors**

Thermistors are nonlinear resistors composed of sintered metallic oxides; they feature a negative comparatively high t.c. of about 4 percent per degree C according to composition. The characteristic of a typical 100,000-ohm thermistor (the rated value is for a 20-degree C or a 68 degree F ambient) is plotted on the same R over I diagram in Fig 32. (Notice the logarithmic ordinate.) This device yields a resistance variation exceeding 100:1, a "honey" for control purposes. Thermistors are available with rated resistances of from a couple of ohms to about 0.2 meg, and they are marketed as discs, rods and tiny pinheadsize pearls for low time constants (some seconds). This component can be heated by a current (Joule effect) as well as by heat radiation of conduction (temperature transducers). There are indirectly heated thermistors composed of the sintered pearl surrounded by a tiny insulated heater winding. Positive-t.c. thermistors are available, too.

#### **Varistors**

The varistor or Thyrite (General Electric trade

VORLD'S MOST PRACTICAL SOLDER HANDLING TOOLS SOLDERING + DESOLDERING + RESOLDERING = **ELEMENTARY TO ELITE** FELOCK HING STATION WITH LONER SOLDERING INSTRUMENT EDSYN projects the Soldering Technician into the 21st Century with the ultimate Deluxe Base 1 IDLE-REST SAFELOCK Soldering Instrument Holder. 16 Exclusive features never before available include: clean, safe, energy saving static environment, wide base stability, convenient fluid reservoir, force pump, larger sponge and twin cleaning basins, plus solder storage and feeder system, all protected by dual safety locks. Everything the professional would look for tomorrow is here today!

\* contact your local DISTRIBUTOR inquiries invited
For UL Listed CL080 Closed Loop LONER@and ER140 ERSA Tip 16 only



...for more details circle 110 on Reader Service Card

name) is another nonlinear component; its resistance rapidly decreases when the applied voltage increases. This property makes it useful for overvoltage protection, and Thyrites, made of sintered oxides, make economic high-power lightning-arrestors. Low-power varistors are inverse-parallel connected diodes. Both devices have similar characteristics, including two forward conduction segments in the first and third quadrants; one diode conducts for each polarity.

The nonlinear devices examined above are not polarized; therefore, they are serviceable with AC and DC. Semiconductor, vacuum and gas diodes are highly nonlinear devices; they pass current in the forward direction, but very poorly or even not at all in

the reverse (blocking) direction.

On the blocking side, the vacuum tube is best, for there is no possibility for a reverse current. Silicon is nearly as good, especially if the voltage applied is low compared to the rated peak inverse voltage. Germanium has a slightly higher reverse current, and selenium has appreciably more. However, all types are satisfactory if they are chosen in terms of the rectifying characteristics required.

#### Zeners

The zener diode is a silicon diode featuring a particular reverse characteristic as shown in Fig. 33. (It is this branch that is used for voltage regulation. Notice the forward conduction is the same as that of any other silicon diode.) For low voltages, the reverse current practically is zero. Then suddenly, for a voltage exceeding a threshold, called zener voltage (about -5v on the diagram), the current increases rapidly (a voltage increase of 0.3v corresponds to a current increase of as much as 4 ma), making for a differential resistance of dV over dI equals 75 ohms, and sufficient series resistance must be provided to limit the current to a safe value.

With a series resistor Rs, the Zener diode (DZ) forms a voltage stabilizer (Fig. 34). This actually is an attenuator coil. If Rs is 7,500 ohms, with a differential resistance of 75 ohms for DZ, input voltage fluctuations will be reduced to one one-hundredth of the original amplitude. Permuting Rs and DZ results in a circuit that exaggerates the input fluctuations and thus yields a fair-amplitude error signal (Fig. 35). The resistor is of low value here in regard to the differential resistance. Thus, a constant voltage drop, preferably only slightly lower than the input voltage, develops across DZ, leaving mainly the fluctuating component across the output. For control purposes, it is necessary only to amplify this component and reinject it into the input.

Zener diodes are made for stabilizing voltages up to 100, but devices designed for zener voltages of 5 to 6 feature the lowest differential resistance and a practically zero temperature coefficient and are, therefore, preferred. For voltages between 65 and 150, gas regulator tubes (glow lamps) are used. Nowadays, Zener diodes have superseded glow lamps as regulators in most applications, but glow-type indicators, of course, will survive as long as gallium arsenide injection diodes are not mass-produced.



Fig. 1A—The Ignition system forms the most powerful source of RFI/EMI in auto electronics. Early "wireless" pioneers, in fact, used a Model T Ford spark coil coupled to an antenna as a radio transmitter.



Fig. 1B—Often overlooked by the inexperienced servicer are small DC electric motors such as this one used in the automobile heater system.

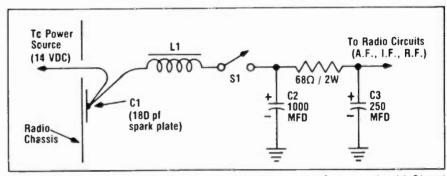


Fig. 2—Typical carradio power supplies have several noise suppression features such as L1, C1, and C2. Capacitor C3 is usually used for audio, I.D., and R.F. stage decoupling.

# External Sources of Auto Radio, Tape Player and CB Noise

Common and uncommon causes of noise and how to cure them, plus a look at a servicing aid which is particularly useful for tracking down otherwise hard-to-find noise sources.

By Joseph J. Carr, C.E.T.

■ The first step in troubleshooting auto radio or CB noise is to attempt to identify the *types* of noise. Is it ignition noise? Is it alternator noise? Or is it the 'sloshy sounding' ticking of gas gauge noise? (Do not make the mistake of assuming that only one type of noise is present; many noise sources can create more than one type of noise in the radio)

The most common types of noises and their most probable sources, along with the recommended cures are shown in Table I. Be aware, though, that many car manufacturers have their own recommendations. A call to the

local dealership, or auto manufacturer's service representative often can be helpful. Also, let me point out that a bypass capacitor on the ignition coil works fine for those vehicles equipped with traditional Kettering coil/breaker-point ignition systems, but it can be totally ineffective on modern solid-state systems.

Note also that the ignition system is not the only cause of sparklike noises. Figures 1A and 1B show some sources, such as the automobile's ignition system and numerous small DC motors. Often overlooked, incidentally, are the blower motors in the heating/air

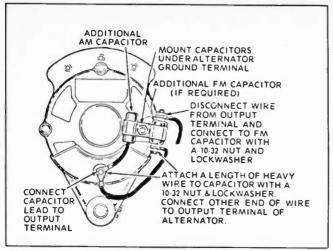


Fig. 4—Capacitors are connected to the output terminals of an alternator for noise filtering. (Courtesy Motorola.)

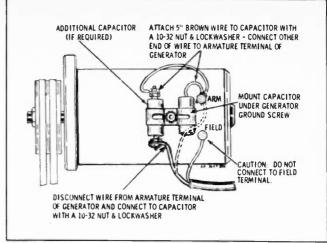


Fig. 5—Capacitors are connected to the field terminal on a generator to eliminate noise. (Courtesy Motorola.)

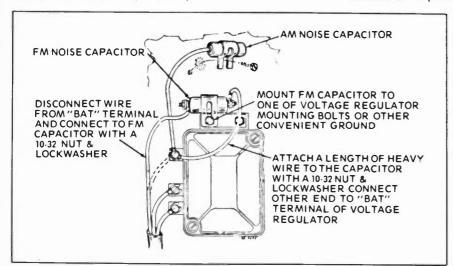


Fig. 6—Noise-filtering capacitors are connected to the voltage regulator. (Courtesy Motorola.)

conditioning system.

#### **DEFECTS IN THE RADIO**

It is also wise to realize that radio defects can create noise problems. Typical internal causes of noise in automotive broadcast receivers and tape players were discussed in an article titled 'Noise Sources In Auto Electronics' in the January 1977 issue of ET/D. The most common of these internal noise-generating defects are failure of the noise suppression components in the power-input circuit of the radio (for example, a shorted L1 or open C1 or C2 in Fig. 2) and incorrect positioning of the antenna-input choke so that it is parallel to the power input ('A') lead of the radio, which causes any noise pulses on the A-lead to be coupled directly into the input of the receiver.

To find out if a defect in the radio is the cause of the noise, the substitution method can be used. It is best if the same make and model of

radio can be used, but any model will do. Connect the new set in place of the old, and check to see if the noise is still present. Remember, though, because the substitution radio will probably not mount in the same way as the original, there might be some noise present. So look, instead, for a reduction in the noise level.

#### ANTENNA & RADIO GROUNDING

Do not overlook the grounding connections for the antenna and the radio as possible sources of noise. The antenna should be checked by substituting it with a known good antenna. Do not actually mount the substitution antenna to the vehicle, but be sure to ground the base of the test antenna against the car body. You can usually reach some chrome trim or other conductive surface from inside the car while making the test.

When checking the ground connections, never depend totally on

readings from your ohmmeter. They can be highly misleading. Like the tube tester, if it says "bad", then it is bad; but if it says "good", then it may still be bad. In the case of the radio antenna, an ohmmeter may say that the outer shield of the antenna cable is open, in which case you believe it—and replace the antenna. But, if the ohmmeter reads some low resistance, then believe it only after you have made the substitution test.

Similarly—to the DC power supply—a radio chassis may look grounded. But to RF, it actually might be a relatively high impedance.

Modern automobiles frequently use a clay-like anti-rattle compound between the dashboard and the firewall. If the dashboard and firewall make up the ground return for the radio, noise will be the result.

The solution is to connect a heavy conductor between the radio chassis and the firewall. Use battery braid or the outer conductor of a heavy grade of coaxial cable (RG/8, RG/11, etc.).

The problem of noise caused by poor chassis grounding has been compounded in recent years by the use of lock-type mounting brackets and anti-theft consoles over the transmission hump. Many less experienced installers—and that frequently includes some in the industry—will use the coaxial cable's outer shield as the ground return. The radio has a ground wire, and it should be used. If the copper connectors on these brackets are in good shape, little problem should result from their use. Just

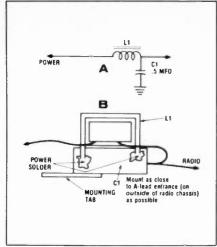


Fig. 7—A diagram of the L-section filter circuit (A) that will take the alternator whine out of radios and tape players in cars. DC resistance of the choke must be very low. The filter is installed as shown in part B.



Fig. 8—Insulated mounting hangers for the tailpipe, coupled with a length close to resonance at 27 MHz in many cases, forms a situation made for the re-radiation of motor noise.

make sure the ground wire goes directly to the firewall (or, at least, to a major dash brace).

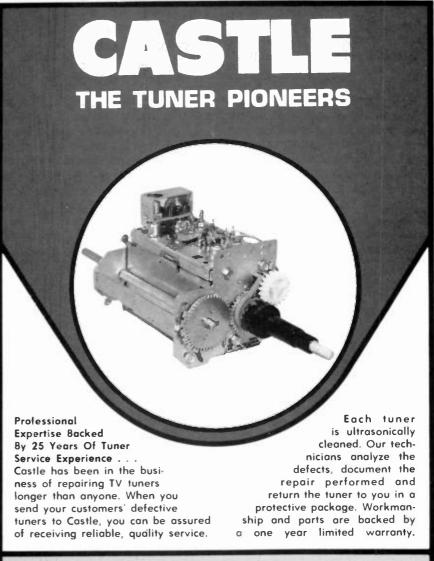
#### **NOISE VIA ANTENNA OR POWER LINE**

Once the antenna, radio and chassis grounding connections have been eliminated as possible sources of noise, the next consideration is whether the noise is entering via the antenna or the power line.

This is done by disconnecting the antenna and noting whether or not the noise level is reduced. Some technicians erroneously believe that the *type* of noise will tell you where it gets into the set. Ignition noise can enter the set by either route, and the corrective action for each is different.

Antenna-born noise, for example, is most likely caused by inadequate shielding action of the hood, body panels, or it might be caused by re-radiation of RF noise from the tailpipe.

Noise that enters via the power



#### Consider Castle's Services

TUNER REPAIR \$12.95

Any make or model. Tubes and transistors extra. Send defective tuners directly to Castle. Remove all accessories.

U/V COMBO... \$20.95

#### CASTLE REPLACEMENT TUNERS \$17.95

In-stock replacement tuners, engineered by Castle for a wide variety of makes and models, provide original or improved performance. Purchase outright—no exchange required.

### TUNER EXCHANGE/REBUILDING VHF \$21.95 UHF \$17.95

When the original tuner is unfit for repair and a stock replacement is not available, the tuner can be exchanged for an exact replacement, rebuilt to original specifications, or tailored to a custom order.

All prices are f.o.b. our plant.



### CASTLE TUNER SERVICE

CHICAGO, IL 60645 5744 North Western Avenue Phone 312-728-1800 SAN JOSE, CA 95112 466 Reynolds Circle Phone 408-289-1117 line, on the other hand, may be caused by incorrect dress of the power cable itself or by induction from another cable. Once you realize just what this can mean, you will understand why one old timer in auto electronics claims that "once the most probable causes are eliminated, finding the source of the motor noise is a lot like trying to nail ice cream to a wall."

Also determine whether or not the car has been recently serviced, or has been in an accident. The extensive use of fiberglass and plastic components to repair the damage and an antenna ground that was not reconnected can cause all sorts of problems.

The author recalls a Corvette Sting Ray (with all fiber-glass body) that had recently been to the body shop for left rear quarter panel repairs. The bodyman had

neglected to reconnect the ground connection between the base of the antenna and the tail pipe. The result was tremendous motor noise.

#### AFTER THE TUNE-UP

Another possible cause of radio noise is that which is encountered after an improper ignition tuneup. For this reason, it is wise to find out from the customer if the car has had a tune-up recently. In most cases, just the mere mention of 'tune-up' will prompt the customer to remember that the noise appeared right after the tune-up.

In most noise cases related to a recent tune-up, you probably will discover that the mechanic improperly substituted straight wire for the carbon 'radio-TV' wire specified by the manufacturer. An ohmmeter check will reveal this rapidly. First check the wire from the coil to the distributor, because it is typically easier to reach and remove. If the ohmmeter check indicates a short instead of several K-ohms, refer the customer back to his auto mechanic for correction of the noise by installation of proper coil and spark plug wires.

It is equally as important to determine if the car has not been tuned up in the last 25,000 miles. If the car seems to be running roughly, this is probably the case. The carbon wire used in the ignition system probably has deteriorated to a point where it arcs internally. This will, of course, create RFI/EMI in the radio.

Besides rough idling of the engine, the best telltale sign of a bad ignition cable set is a "pop-poppop" sound made by just having one open-circuited spark plug. If you have ever seen the fire parade

TR	OUBLESHOOT	ING CHART FOR AUTO	RADIO NOISE
Sound Made	Cause	Cure	Comments
Popping static at regular rate, varies with engine speed	Ignition system	Check condition of Radio-TV high voltage wire. Bypass capacitor (0.5–µF) from ignition coil's battery terminal to ground	Also check antenna and radio chassis grounding
High pitched, raucous howl which varies with engine speed	Generator	Bypass armature terminal to ground with 0.5—μF. DO NOT bypass field wire. The correct wire is the heavy cable	Only found in older American-made cars and some current foreign cars
High pitched whistle, varies with engine speed. More "pure" than generator noise	Alternator	Check manufacturer's service manuals and bulletins. Install L- section filter (1) in radio power lead	
Flutter at low engine RPM and when receiver set to low volume	Breaker points	Bypass battery terminal of igni- tion coil with 1000-µF capacitor (i.e. Motorola AK300)	May also indicate that vehicle needs, or just had, a tune-up. The cause seems to be too wide a gap across breaker points.
"Frying Eggs" Sound	Voltage regulator (non-solid-state)	Bypass the input and output terminals to ground through 0.1 — mfd capacitors	Also may indicate a faulty regulator
Popping at irregular rate. Does not vary with engine speed. Sounds like sloshing.	gas gauge sending unit	Bypass lead-in wire as close to the tank as possible with 0.5—mfd capacitor	Usually accessible through the trunk. Some car makers also have a repair kit for this problem
Popping sound when brake is pressed	Brake light switch	Bypass across the switch, or from light wire to ground with 0.5 – mfd capacitor	
Horn Noise	Horn	0.5-mfd capacitor across horn terminals	
Electrical motor whine, usually does not vary much with engine RPM	Motors (see Fig. 2B)	0.5-mfd capacitor across motor winding terminals	
NOTES:			

(1) See Automotive Electronics Servicing Guide, Sams No. 20927

(2) Use only automotive bypass capacitors. For FM radios and CB sets the author recommends coaxial bypass capacitors

of a multicylinder engine on the mechanic's oscilloscope when this was the problem, you will recall seeing the amplitude of the pulse from the offending plug swing upward completely off the screen.

Other sources of noise in a car's ignition system are the alternator or generator and the voltage regulator. The whine and other noises produced by these ignition system components can be reduced and sometimes eliminated by the installation of bypass capacitors or an L-section filter. In Fig. 4, a bypass capacitor has been installed on an alternator, and in Fig. 5, on a generator. In the case of the alternator, it is wise to consult the car maker's suggestions for capacitor value to be used. With the wrong capacitor, you could resonate the circuit. In Fig. 6, a capacitor has been installed on Here's an example. A few years ago I was troubleshooting a CB installation that had a tremendous amount of 'motor' noise. My boss and I spent several hours trying to find the problem, and frankly admitted defeat by mid-afternoon. To ease the ache in my back caused by bending over the automobile engine for what seemed like hours, I leaned against the side of the car—and the noise stopped.

Inspection revealed that a decorative chrome strip was loose, and its few remaining fasteners were badly corroded. To add insult to injury, the strip was exactly 104 inches long, or about a quarter wavelength at the 27-MHz CB spectrum. The chrome strip was picking up the noise, and reradiating it because of the resonant length.

Inductive and capacitive pick-



Fig. 9—A new service tool called the Channel Master "Sleuth" (Model 5270) helps pinpoint tough dog noise source.

a voltage regulator to filter out noise. And in Fig. 7, an L-section filter has been used on an alternator. The choke may be almost any car radio input choke that has a DC resistance low enough to prevent excessive voltage drops.

#### INDUCTIVE AND CAPACITIVE PICKUP

At this point we have covered all of those problems that have traditionally caused most auto electronics noise problems. Those which remain can be unprofitable—and are often very difficult to find.

up, coupled with re-radiation, cause some of the most difficultto-find motor-noise problems. Noise suppression is usually a simple matter of rerouting a wire, shielding something, or adding a ground wire. Fig. 8 shows a very common source of re-radiation: the exhaust pipe. It is a conductor, and hangs from insulated supports. Furthermore, it often has a length that is a quarter- or half-wavelength of 27-MHz, so it may not act grounded, even though it is attached to the engine block. Besides, many tailpipes are not even

DC grounded, because of rust or the type of fittings used. To cure this type of noise-radiating problem, it is necessary to ground the tailpipe to the frame at intervals that are short, relative to a quarter wavelength of 27 MHz, (i.e., less than 5 feet).

#### A NEW NOISE-SEEKING TOOL

A new device that is probably the first service tool designed especially for tracking down sources of motor noise has been developed by Channel Master. It is Model 5270 RF Noise Detector, also called the "Sleuth". Shown in Fig. 9, I call it the "magic wand."

The Sleuth, which costs only \$16.95, is approximately 25 inches long and about 1 inch in diameter. It has a 17 foot coaxial cable fitted with the standard connector (PL-259) used in most CB antenna systems. You can also make an adaptor, which I feel Channel Master should develop as an accessory, to go from PL-259 to a Motorola auto radio plug. I made this adaptor in the shop by using a short piece of RG/59U coaxial cable. The PL-259 was connected to one end and the Motorola plug to the other. The PL-259 was then connected to the PL-259 on the Sleuth's cable through a double-ended female barrel adaptor, which is also called a 'through-wall' if it's over 3 inches

Don't bother trying to mount a PL-259 or any related type of connector on one end of a conventional car radio antenna cable, even though it may seem to be an appealing way to go. Auto antenna cable is hollow (for low capacitance), and will not easily mate with the PL-259. This is why I used a piece of coax.

The Sleuth is then connected to the antenna jack of the radio in the vehicle, or to a test radio. If the radio is a CB set, do not key the transmitter, or some damage to the Sleuth could result.

When the Sleuth, which is a directional RF detector, comes in close contact with the offending noise source, it lets the operator know through the test radio's speaker. The device will pinpoint noise sources wherever they are on the vehicle, even re-radiation sources, such as the emergency brake cable, a cable bundle, or the



## Prolonging the life of TV Picture Tubes

When and how it should be attempted

By Bernard B. Daien

■ With the exception of open tube base connections, which often can be permanently repaired by applying the tip of a hot soldering iron to the related pin, the best approach to most defective TV picture tubes is to recommend either replacement of the picture tube with a new or rebuilt one or, if the receiver is more than 6-8 years old, purchase of a new receiver.

#### Nonrepairable Defects

Some picture tube defects are absolutely nonrepairable. These include a burned phosphor screen, a loose or warped shadow mask, a gassy condition, and an internally open gun element whose ends have shifted out of position enough to preclude 'welding' with the element closing provision with which some of the CRT tester/rejuvenators available are equipped.

When these defects are encountered, the only two options you can recommend to the set owner are: 1) replacement of the picture tube or 2) replacement of the entire re-

#### Repairable Or Temporarily Restorable Defects

On the other hand, some types of picture tube defects often can be repaired or the technician can temporarily lessen the effects of the defect so that the operating life of the tube is prolonged for at least a few months. These possibly repairable or temporarily 'restorable' defects are:

- Low emission-This condition is not always 'repairable' but, depending on the degree to which emission is reduced, it frequently can be temporarily restored to a usable level by use of a brightener (Fig. 1) or by one of two types of rejuvenation (Fig 2): 'cooking' or 'arcing'. (These methods of rejuvenation and their recommended applications are described in detail later in this article.)
- Heater-To-Cathode Shorts-The effect of this defect (Fig. 3) frequently can be eliminated by installation of an isolation transformer, which electrically isolates the heater, and therefore the cathode, from ground.
- Cathode-To-Control Grid and Control Grid-To-Screen Grid Shorts-These defects occasionally can be eliminated by the shortsclearing provision (Fig. 4) built into most CRT tester/rejuvenators.
- Internally Open Gun Elements-If the two ends of an internally open gun element are partially or intermittently touching, the break sometimes can be 'rewelded' by use of the element closing (or shorts removing) feature with which some CRT tester/rejuvenators are equipped.

• Open External Connections To Gun Elements-As noted previously, these defects frequently can be cured by application of a hot soldering iron tip to the related tube pin.

#### Get The Set Owner's Approval

Attempts at temporary restora-

tion of emission by the rejuvenation process, and opening shorts or closing open elements with the 'shorts clearing' provision of a CRT tester/rejuvenator usually involve a risk of damaging the picture tube in a manner that will make it completely inoperative and, consequently, worthless except as a trade-in dud for a replacement tube. For this reason, before attempting these procedures it is advisable to explain the inherent risk to the set owner and then let him or her decide whether or not the procedure should be attempted.

#### Is The CRT Covered by A Warranty?

There is also one other very important factor which should be considered before any repair or restoration procedure is attempted: Determine whether or not the picture tube is still under warranty-even if the CRT obviously is not the original. (All new replacement CRTs and most rebuilts have warrantys which range from 90 days up to 3 years or more.) The best procedure is to ask the set owner if he or she has a copy of the original sales invoice and/or the new-set warranty—or at least ask the owner how old the set is.

#### Candidates For CRT 'Restoration'

CRT's with low emission in sets that are 6 or more years old are prime candidates for restoration. In such sets the PC boards are probably dried out, the tuner probably is worn, and you almost always find several other failing components.

Although replacing only the CRT usually will not restore a 6-8 year-old set to top operating condition, most customers expect this from the large bill which they must pay for CRT replacement. When the need for the other repairs crops up, the customer is dissatisfied. The alternative is a complete overhaul, which is usually not worth the money, compared to the purchase price of a new set.

CRT restoration, on the other hand, is relatively inexpensive, and permits the repairs needed elsewhere in the set to be per-

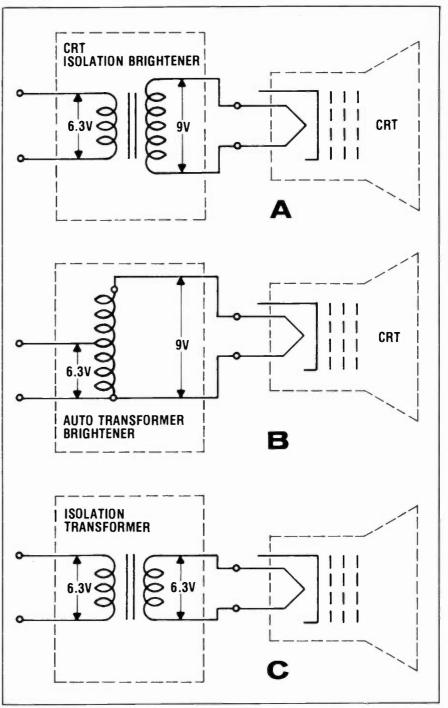


Fig. 1—A) Isolation brightener, which provides both CRT filament boost and isolation of the filament from ground, for use with CRTs with reduced emission and heater-to-cathode short. B) Autotransformer-type brightener, which provides only CRT filament boost and no isolation. C) Isolation-type transformer, which provides only CRT filament isolation and no boost.

formed for a modest total bill, giving the customer another year in which to prepare for the purchase of a new set.

Many of the latest model sets are not suitable for CRT restoration by means of a booster, since the picture tube heater may be powered by the horizontal sweep source (15,750 Hz). Present designs of boosters do not function

well in these circuits. For example, certain models of Philco Sets use the 60-hz power line for instant-on preheating of the CRT filament when the on/off switch is in the 'off' position (Fig. 5). However, when the set is turned on, the horizontal sweep source powers the CRT filament with a non-sinusoidal 15,750-Hz waveform. Boosters do not even light up the CRT under

these conditions. Since the homecall technician usually does not carry a full schematic file, he has no way of knowing what CRT filament-power circuitry is utilized in the set, and may assume that the newly-installed booster is defective.

Further compounding the home-call technicians problems is the fact that a number of different filament voltage and base pin configurations are employed by b/w CRTs, and some have series filament connections while others employ parallel connections.

It is therefore advisable that the home-call technician check the CRT data in a tube manual before selecting and installing a CRT booster, just as he uses such data to set up tube checkers and determine tube interchangeability.

Many of the sets made in the mid-1960s and earlier, are equipped with pix tubes which respond well to boosters, or to 'cooking'. Cooking consists of running the filament at higher than nor-

mal temperature under carefully controlled procedures, and is described later in this article. Cooking brings more electrons from the interior of the cathode to the surface, thus increasing emission. Newer tube types do not respond to this procedure as frequently, because of a different manufacturing technology.

The new CRTs respond to the third method, which consists of a variation of "arcing" to the surface of the cathode. This removes the top surface of the cathode emitting material, exposing fresh emitting material beneath. Under certain conditions, a non-emitting layer can form on the surface of the cathode, acting very much like an insulator. Arcing, unlike the previously-described methods, has greater risk and, if carried too far, can actually reduce emission by destroying the relatively thin emitting layer on the cathode. However, it is used in many of the commercial CRT tester/rejuvenators in use today.

To sum up: older sets respond best to boosters, cooking, or both. Newer sets do not respond as well, or at all, to boosters and cooking, and may need arcing, with greater risk and less chance of success.

### Recommended Restoration Procedures

There should be no guesswork involved in the restoration of a CRT. The tube should be first tested in your CRT tester in the conventional manner. If the tester indicates that the CRT has a heater-to-cathode short, install an isolation brightener (Fig. 1). Some CRT brighteners have a switch which permits selection of either isolation only or both isolation and filament boost. Such isolation boosters are larger, heavier, and cost more.

If the CRT fails to reach "Cutoff," or has low emission at its rated filament voltage, turn the filament voltage up 20% (i.e., 7.5 volts for a 6.3 volt tube), wait a full minute, and retest. If the tube now reads good, it will work with a booster. The booster is a quick and profitable sale, and the customer is satisfied with having avoided the expense of a picture tube replacement.

Some purists insist that the CRT must also "track" on all three guns of a color tube. If you think a bit, you will recall that tracking determines the amount of color shift that occurs when the brightness changes. A tube that is otherwise satisfactory may not track perfectly from full brightness down to cutoff (black). If poor tracking is due to a weak gun, then the weak gun's color will drop off at higher levels, causing a loss of that color at these levels. Obviously, this is not satisfactory. On the other hand, if the three guns have satisfactory emission, then the drives and screens can be set to give a good picture at both normal and bright viewing levels, and the mistracking will occur only at low brightness levels. If you recall your color TV theory, the human eye does not perceive color at low brightness. (Thus, you do not see colors when driving at night.) The customer will not see the mistracking near cutoff. I have had



# Bottoms Up premium catalog

premium catalog and get busy!

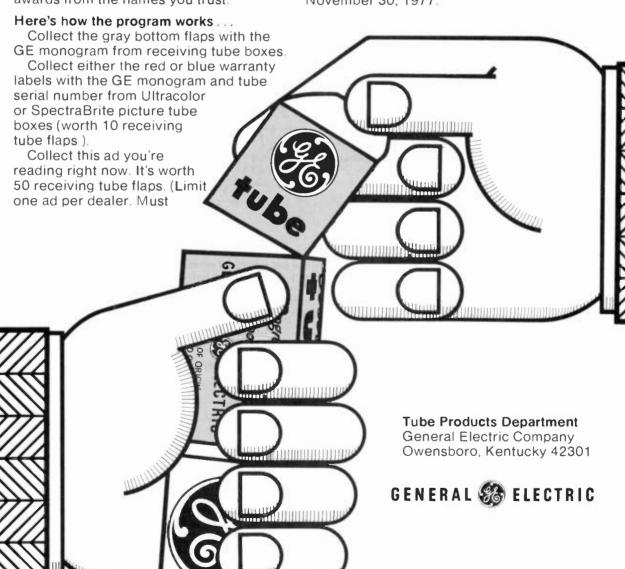
Busy collecting for the '77 GE Tube Flap Award Program. It's better than ever!

Choose fabulous gifts from GE's Award Catalog or from S&H. Just for using the name your customers trust you'll get awards from the names you trust.

be accompanied by gray flaps.)

Get full details at your authorized GE tube distributor. He has your official catalog.

Stay busy because the deadline is November 30, 1977.



complete customer satisfaction under such circumstances, and do not hesitate to recommend that you set up tracking to give a good white raster at medium to high brightness levels, then turn to an active channel and view the picture. You usually will find that it is quite satisfactory. Tracking alone is therefore not a good reason for replacing a CRT which has otherwise been restored.

If raising the filament voltage 20% does not result in the picture tube passing the emission test, 'cooking' is in order. As mentioned previously, before you attempt cooking, or more drastic methods, you should obtain the *set owners* permission, after explaining that there is a certain element of risk involved. He may prefer to view a green screen rather than risk hav-

ing no TV set at all.

Following is a procedure that minimizes the risk and maximizes the results: With your CRT tester hooked up and set for rated filament voltage, wait a full minute, then raise the filament voltage 50%—i.e., about 10 volts for a 6.3 volt tube. (If you apply the 10 volts immediately, the surge current to the cold filament may burn it out.) After one minute, drop the filament voltage back to rated voltage for a full minute, then retest the tube, looking especially for shorts which may result from heat warping the gun elements, or from breakdown of the insulation between heater and cathode. Watch the emission on each gun carefully for a minute or so. It should stabilize in the 'good' region. If it continues to drift downward, even very slowly, the emission of the tube will not hold up. At this point, raise the filament voltage 20% to see if a booster will work now that the filament has been cooked. If the emission reading holds steady, a booster (or, as it commonly is called, a 'brightener') will probably provide satisfactory emission.

If the combination of cooking and a booster do *not* produce sufficient emission, you must use the rejuvenator in your CRT tester, which is usually the arcing type. (Some testers use the cooking method, and of course, we have already considered that, but trying

once more may do some good.) If your tester uses the arcing method (which results in a small blue flash in the CRT neck when the 'rejuvenate' button is pressed), what follows is for you.

Remember, we said that arcing holds greater risk than boosters or cooking. CRT tester/rejuvenators using arcing usually have a switch which permits "Low" or "High", or else have three positions corresponding to 'low', 'medium' and 'high' strength. These switches determine the amount and duration of the high voltage applied between cathode and control grid, and must be used in sequence, starting with the lowest strength. (During this arcing, higher than normal voltage usually is also

applied to the CRT filament.)

If the CRT responds to the lowest strength, repeat again at that strength. If the emission of the tube is improved, see if it will work satisfactorily with a booster, using the method previously described. If so, *stop*.

If some improvement is noted with two attempts on 'low' on a three-position tester/rejuvenator, but the results are not satisfactory with a booster, go to position two. If position two does not result in a "good" reading, even with a booster, stop! Position three usually destroys whatever emission the tube has, and should be avoided. On two-position rejuvenators, the high level should also be avoided for the same reason.

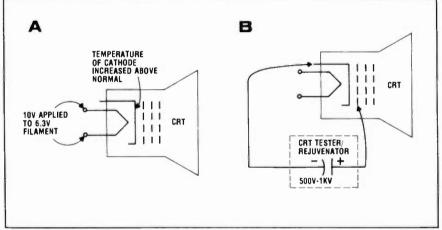


Fig. 2—Illustration of two methods of rejuvenation: A) 'Cooking', in which a higher-than-normal filament voltage heats the cathode to a level that 'boils' emission-reducing oxide coating off the cathode. B) 'Arcing', in which a high potential (typically 500V-1KV) is applied momentarily between the cathode and the control grid, and the resultant arc 'pulls' the emission-reducing oxide off the surface of the cathode, thereby exposing more of the emission-producing material beneath it.

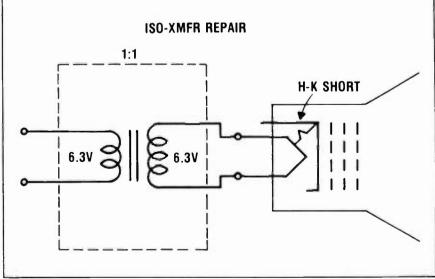


Fig. 3—Illustration of the use of an isolation transformer to 'cure' heater-to-cathode short in CRT.

Never arc a good gun! Confine arcing to guns which definitely need 'strong medicine'. If only the red gun is weak, then are the red gun only. Repeated arcing on position, two on a three-position machine, should also be avoided.

Retest the CRT after rejuvenation, again waiting a full minute. As before, there must be no indication of fall off in either the cut-off or emission indications. If the readings stabilize in the "good" region, the tube will perform satisfactorily. Again, if rejuvenation results in improvement, but a booster is required to bring it into the good region, use a booster.

To recap: Do not guess. Use a CRT tester. Retest after each step. Do your procedures in the described sequences.

#### What You Can Expect

Based on my own experience with older sets which had not been previously restored, 50% of those with poor emission responded to boosters and cooking. Sets which already had boosters on the CRT (or which had previously been restored by other means) did not respond satisfactorily to any method. Another 10% with heatercathode shorts, or low emission, were restored with isolation boosters and/or with arcing.

On newer sets, the ratio was not as good, since boosters could not be used on many models. Further, the newer CRTs did not respond well to cooking. Arcing on low power did result in dramatic improvement of some tubes. Many of the CRTs tentatively diagnosed as defective, actually were good, the trouble being in one of the DCcoupled circuits associated with the CRT input.

One question often asked is, "How long will a CRT remain good after restoration?" Of those with which a booster alone restored emission and the defect was faulty emission, cut-off, or a heater-tocathode short, 75% of the CRTs restored were still operating satisfactorily a year later. Of the CRTs that were cooked, only 60% were still performing satisfactorily a year later. Of the CRTs that needed cooking plus a booster,

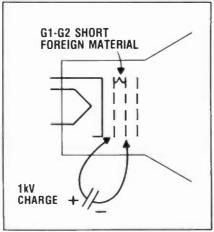


Fig. 4-Illustration of the basic principal of operation of the shorts-removing provision with which most CRT tester/rejuvenators are equipped.

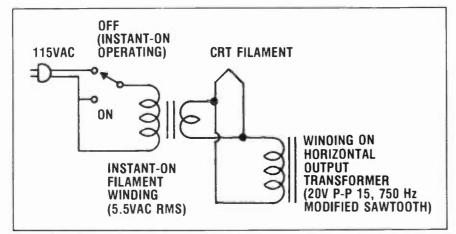


Fig. 5—Simplified schematic diagram of CRT 'dual' filament supply circuit employed in Philco TV chassis. In 'on' position of set's on/off switch CRT filament is powered by 15,750-Hz modified sawtooth from horizontal sweep system. In 'off' position instant-on winding supplies 60-Hz sinewave to keep CRT filament warm, for 'instant' raster when set is switched on. Instant-on winding is shorted out in the 'on' position, to prevent the winding from acting as a choke and limiting filament current from the 15,750-Hz source. CRT brightener will not function in sets equipped with this and similarily powered CRT filaments.

50% operated satisfactorily for a year. Of the CRTs that needed arcing, 35% operated normally for a year. Only 10% of the sets that needed arcing plus a booster, were still good a year later.

Thus, it can be seen that the more drastic method of restoration required, the shorter the life of the restored tube.

#### The Economics Of Restoration

If a grade 1 rebuilt CRT runs about \$125 installed, for the most popular types, and is warranteed for two years, we will assume the tube will last for four years, at a yearly cost of about \$31. Restoration, including a booster, runs about \$31, and should last a year if done properly. Therefore, the cost to the customer per year of operation is the same.

As far as the shop is concerned, the sale of booster and the time charges incurred in rejuvenation provide extra income. Remember, the technician should have a CRT tester with him on service calls anyway. The extra money provided by this use of the tester therefore does not require additional test gear. There is no sure fire way to detect a bad CRT without a tester. I have seen CRTs that looked like classic cases of CRT failure, but were caused by leaky solid-state focus rectifiers, leaky high-voltage rectifiers, gassy rectifier tubes, etc. As long as you have a CRT tester/rejuvenator, use it to make extra income.

#### **Cautions Repeated**

Even though your CRT tester has a built-in rejuvenator, resist the temptation to use it until you have determined first if the tube responds to gentler treatment ...i.e., boosters or cooking. Once you have arced the tube, there is no going back to other methods.

If you have a favorite tester, by all means use it, in the order described. The 'results' data presented in this article is the summation of carefully kept records, on many CRTs, over a two-year period. Only original equipment CRTs, or 'standard brand' grade-1 rebuilts, were tested, since others were of unknown quality to begin with.



# For The Electronic Sales & Service Dealer -Part Two

The factors that make up a successful advertising approach—and how to develop an effective advertising budget.

By Don W. Mason

■ There are a number of different avenues by which the average electronic sales and service shop owner can get his advertising message to the people he wants to serve. The media available includes: daily and weekly newspapers, neighborhood shopping newspapers, radio and television stations, direct mail and handbills, billboards, and the Yellow Pages of the local telephone directory.

The task of selecting the right advertising method for your particular operation is, as pointed out in the first part of this series last month, simply a matter of determining who and where your present and potential customers are, and then picking the advertising method that gets your sales message to the largest number of these customers at the lowest cost.

The size of the community in which you operate is a major factor in media selection.

For example, if you are located in a small to medium size town, you probably cover the whole community and surrounding area with your products and/or service.

In this case, the local newspaper and the local radio station will probably give you good advertising coverage with little waste.

On the other hand, if you are located in a section of a large city. it is likely that you provide product and service coverage to only part of the city. If this is the case you could be wasting your money to advertise in the city newspapers, or on radio or television because you'd be buying too many readers or listeners and viewers who could not conveniently use your services, or buy your products. In this situation, more effective use can be made of a community shopper or direct mail. These will allow pinpoint advertising coverage of potential customers who can conveniently get to your

To further pin down this matter of media selection on the basis of the location of your business, remember these observations from the Small Business Administration (SBA):

• The average independent retail business draws customers from not more than a quarter of a mile.

• The average chain store draws customers from not more than three quarters of a mile.

 The average shopping center draws customers from as far away as four miles.

Of course, if you do home service calls and use a mobile service van you can extend your customer coverage according to how much equipment you have and how large a staff you employ.

Finally, on this matter of media selection, here are the questions you should ask yourself about present and prospective customers if you want to avoid the purchase of *waste* advertising coverage:

- Who are your customers or potential customers?
- What income groups are they in?
- Why do they buy, or use your services? (On price or quality? By word of mouth, or through advertising?)
- How do they buy your products or service? (Do they prefer carry-in service, or home calls? How often do they use your services, or buy your products?)
- Where do they live?
- Are your present customers sat-

### THE IMAGE OF A BUSINESS

CHEAP ... YS... EXPENSIVE

NEAT ... YS... SLOPPY

THOUGHTFUL ... YS... INDIFFERENT

HIGH INTEGRITY ... YS... QUESTIONABLE METHODS

FRIENDLY ... YS... IMPERSONAL

isfied with your products and services?

Let's examine that last question about customer satisfaction.

What your present customers, and the community in general, think about you and your operation is an important fact to consider in the development of your advertising approach. It is the image your business presents to the community and your customers.

Depending on a lot of factors such as the inside and outside appearance of your shop—its location—your appearance and that of your employees—your treatment of customers—and the quality of your service, your business "image" can be:

- "Cheap" or "expensive"
- · "Neat" or "sloppy"
- "Thoughtful" or "indifferent", and
- "Warm and friendly" or "cold and impersonal."

Your business image is created by how you operate. Advertising is the method by which you reinforce that image with your present and future customers. When you've correctly discerned your "business image", you should include that image in your approach to advertising.

#### WHAT TO ADVERTISE?

Your 'business image' must certainly be a part of your advertising message. But there is a lot more—and, again, you must ask yourself some questions, such as:

- Should I advertise products and/or service? (This one is easy if you run a service-only operation)
- (If sales and service) Should I always feature a price-cut (or sales) come-on?
- (If service only) Should I feature "fast" service, or "high quality" service?

• Should I advertise myself and my employees?

The answers to these and other questions about what to advertise depend on exactly what kind of operation you have. In other words, think about your business and determine its good points.

In what ways is it unique or outstanding? Do you specialize in a certain type of electronic service that no one else in your area offers? Do you sell and service a certain name brand product exclusively in your area? Do you offer radio-dispatched home repair service?

What are its strengths? Have you and/or your employees spent many years in electronic service work? Do you have an unusually convenient location? Are your 'openfor-business' long than others? Do you employ all state-licensed servicemen? Are they C.E.T.'s?

What do you have to offer that the competition can't or doesn't duplicate? Do you have diagnostic equipment that your competition doesn't have? Do you offer a speedy drive-in service with plenty of free parking? Do you have a special demonstration show-room for the electronic products you sell and service?

There are a lot of other questions your can ask about your business, but the idea is to determine all your strong points—and

ADVERTISING

CAN'T-
IMPROVE A POOR PRODUCT

MAKE UP FOR POOR TREATMENT

BRING ABOUT A CHANGE OVERNIGHT

BUILD CONFIDENCE ON HALF-TRUTHS

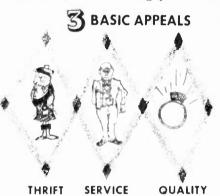
as a popular song that's long-gone states— "Accentuate the positive, and eliminate the negative" in your advertising. Above all, don't copy the advertising of your competitors. Don't be afraid to be different.

Also remember—in advertising, say only one thing at a time. Choose the major point you want to make, and make it as effectively as you can. In other words, if the story you've chosen to tell is worth the telling, don't dilute it by mix-

ing in a second or third one at the same time. If you try to feature everything in the same ad, you'll end up by featuring nothing.

#### Name Brands and Product Advertising

You can give your advertising dollar a running start by featuring nationally advertised brands in your ads, whether you're advertising product or service. Manufacturers spend millions of dollars to advertise their products. By using these brand names and symbols in your own promotion, you can associate your firm with this national advertising and reap the benefits of the drawing power of



household names, and the holding power of what the public regards as quality products or services.

Obviously, honesty is necessary in using brand names in your advertising. If you don't sell or service a particular brand don't say so in your ads. But if you do sell and/or service on a regular basis certain brand name products, and especially if you are an authorized sales dealer or service station for one or more brands, include that information in every ad.

#### Something About Advertising Appeals

In trying to decide what to include in your advertising copy, a little bit of the psychology of advertising might be helpful.

To understand the job your advertising will have to do, you must look beyond material features or the obvious and search out the intangible appeals that cause people to buy your products and/or services.

People don't buy things—they buy goods that satisfy their wants. Every product or service that is marketable has some benefit that the potential customer must see and want before you can ring up a sale. In other words, "people buy want-satisfaction".

For example, a toothpaste maker uses these appeals in his advertising: "It helps to remove dingy film"—"It penetrates crevices"—
"It washes away food particles"—
and "It cleans and beautifies the teeth."

And a motor oil refiner uses these appeals: "It gives a motor pep and power"—"It provides a quicker get-away"—"It saves up to 15 percent in gas and oil"—and "It frees sticky valves and rings."

#### Things People Want

People's wants are fairly standard. Most will react to one or another of the following appeals:

- Convenience or comfort
- Love or friendship
- Desire for security
- Social approval or status
- Life, health, and well being
- Profit, savings, or economy
- Stylishness

than women.

And these may be further simplified to the 3 Basic Appeals: *Thrift* (bargain appeal); *Service* (convenience appeal); and *Quality* (snob appeal).

Interpret your products or services in terms of these appeals. As you advertise, some appeals will get better results than others. Stick with these and reject the weaker ones. In deciding on appeals, remember that women (1) generally read, see and hear advertising more than men, (2) buy approximately 80 percent of the necessities, and (3) greatly influence all other purchases. Only at the lowest income levels

### HOW TO BUDGET YOUR ADVERTISING DOLLARS

do men assert greater influence

Promotion (or advertising) is a part of your operating expense, and it should be budgeted just as other operating expenses are. In order to avoid overspending or underspending, set up an advertising budget that can be used as an effective policy guide.

First, include the expense of advertising in your markup calculations. Secondly, put a definite amount into your operating budget to cover the cost of promotion. Then, use the national average of advertising percent of net sales for appliance and radio-TV

	SALES LAST YEAR	%OF YEAR'S SALES	LAST YEAR	% OF YEAR'S ADVERTISING	13 %	_								_
Jan.		%		%	12	-	$\vdash$	-	-	_	_			_
Feb.		%		%										
Mar.		%		%	11									
Apr.		%		9/0	10	+	+	-	-	$\dashv$	-	-		_
May		%		%	9									
Jun.		%		%										
July		%		%	8									
Aug.		%		%	7	+-	-		-	-	_			
Sept.		9/0		%	6									
Oct.		9/0		%										
Nov.		%		%	5									
Dec.		%		%	4	+	+		$\dashv$		_			
TOT	AL	100%		100%	3 22	no an	want	anu		m	m	am	0	27/1

dealers, which is 2.45%, and adjust it to your local situation. (A little comparison with friendly, successful competitors might be helpful, if available.)

Make provisions in your budget for: 1) the time or duration of your advertising program, 2) the size, type, and layout of the ads you intend to use, and 3) the media you plan to use.

Finally, check your budget periodically to be sure that your policy is getting results and that your estimated expenses were realistic. A convenient method of matching results with expenses is the chart shown in Fig. 1.

Using this chart, record your sales figures for last year month-by-month. Then figure the percentage for each month by dividing the year's sales into the month's sales. Record those percentages on the chart.

Now, decide what your sales goals for this year should be. Good yardsticks for figuring sales goals are: 1) increased population, income, employment, etc. in your community; 2) new or expanded departments or services in your shop; 3) changes in prices; 4) what competitors are doing; 5) stock on hand; and 6) increased selling and advertising efforts.

Now, on the chart, record the dollar amount month-for-month that you spent on advertising. Then figure the percentage figure by dividing your total advertising amount for the years into each month's figure. Record the advertising percentage on the chart.

To get a visual record of how well your last year's advertising matched sales opportunities, make a simple graph as shown in Fig. 1. Plot in each month's percentages for sales with a dot on the

graph. Connect the dots with a black line.

Now do the same with your advertising percentages. Connect your advertising dots with a red pencil to make the comparison stand out. If your sales and advertising lines don't run fairly close together, you are probably missing selling opportunities. Something is probably wrong with the 'mix' of your advertising media, or in verbal and visual advertising methods. Also, your advertising could be appearing too early or too late to do the best selling job. In other words, your timing may be off

#### DOES ADVERTISING PAY ITS WAY?

If the advertising you have already used does not pay its way, something is either wrong with what you are saying or where you're saying it. Effective advertising, properly placed, should pay you dividends—in the form of greater sales volume, in proportion to the amount of money you spend on it.

Remember these two guide-

(1). Your additional dollars of sales volume should total enough to pay for the advertising and the merchandise, operating expense, and net profit on your sales.

(2). The amount of money you plan to put into advertising should be based on the business objective you hope to achieve, the type of business you have (whether it's service only, or service & sales), and the advertising medium you decide is the most economical for reaching your particular goals effectively.

#### The Holding Power of Advertising

The question always comes

up—"Why should I advertise? I'm happy with the volume of business I have now."

"Now" is the key word in the answer to that question. Now is all right—but how about tomorrow? No business can stand still for long. It must do better or it will do worse. It must grow or it will diminish. It must attract new customers because the market itself is in a constant state of flux. Consumer tastes and loyalties change, people are continually moving into or away from a trade area. An older generation dies or retires and a younger one takes its place.

Stop advertising and, in other ways, promoting your business and see what happens.

The National Retail Merchants Association estimates that the average store would have to go out of business in 3 or 4 years if it did no advertising because the average store loses between 20 and 25 percent of its customers each year, and these must be replaced just to maintain the status quo. This means that if you have 1,200 customers, you must add one customer a day to replace the one you lose.

#### THINGS TO REMEMBER ABOUT ADVERTISING

The two main objectives of advertising for any business—large or small—local or national are to draw in new customers—and to help hold old ones.


Remember that advertising can:
• Identify a business with the

- goods and services it offers.Build confidence in a business.
- Create good will for the business.
- Increase sales and speed turnover.
- Reduce your expense by spreading them over a larger volume.

And remember that advertising cannot:

- Make a business prosper if that business offers only a poor product or an inferior kind of service.
- Lead to sales if the prospects which it brings in are ignored or poorly treated.
- Create traffic overnight, or increase sales with a single ad. (Too many small businesses use a touch-and-go advertising policy).
- Build confidence in the business if the advertising is untruthful or misleading.

# How do you really use a multimeter?



Usually at your bench, in the shop, shared with others. And, if it's a Fluke multimeter, you use it with confidence.

Now you can carry that same bench precision on the job. Introducing the new Fluke 8020A DMM for only \$169.\*

This rugged beauty packs more field-valuable features than any other DMM available, at any price. And that means field versatility when you need it most.

The 8020A has six resistance ranges, including a 20 megohm range for those special high-resistance TV components. Plus, you can measure focus dividers, pcb and capacitor leakage clear up to 10,000 megohms with the new conductance function. And conductance allows you to measure transistor beta—unique

with the 8020A.

Ever damaged your meter in the flyback circuit? Rest easy. The 8020A is MOV-protected to 6000V against hidden spikes and transients.

Your 8020A comes with a full-year warranty, with worldwide service backup. Regardless of what happens to it, we'll fix it inexpensively and quickly, making the 8020A a truly cost-effective investment.

Call (800) 426-0361, toll free. Give us your chargecard number for immediate delivery. Or, we'll tell you the location of the closest Fluke office or distributor. (Buy ten 8020As for only \$1521!\*)

\*U.S. price only.

#### Command Performance: Demand the Fluke 8020A.

1807-7007



...for more details circle 113 on Reader Service Card

#### TEST INSTRUMENT REPORT



#### DIGITAL FREQ CDUNTER

■ Simpson Electric Company's Model 710 digital frequency counter has a measurement capability of 10Hz to 60MHz, a resolution of 1Hz in the 'Hz' range and 1KHz in the 'MHz' range, and a rated accuracy of +1 count (+ the 10 ppm time base accuracy), yet costs only \$150.

The Model 710 is equipped with a 6-digit, .35-inch-high LED readout, a pushbutton-selectable low-pass input filter (which eliminates error-producing noise), a standard BNC-type input connector, and a built-in bench stand.

Sampling times of the Model 710 are 5 times per second in the 'MHz' range and .5 times per second in the 'Hz' range.

Dimensions of the new frequency counter are 2 inches by 5.6 inches by 4.6 inches.

Optional accessories available for the Model 710 include a 4-foot shielded input cable, a 50-ohm dummy load, an adapter for 12 VDC operation from a vehicle cigarette lighter receptacle, standard and low-capacitance probes, and a carrying case.

For more information about this test instrument circle No. 148 on the Reader Service Card in this issue.

#### BATTERY-POWERED SEMICONDUCTOR TESTER

Sencore recently announced a portable, battery-powered version of its 'Super Cricket' type of semiconductor tester.

This latest addition to Sencore's line of ease-of-use-oriented semiconductor testers is designated the TF46 Portable 'Super Cricket' and features a provision which automatically turns off the instrument after twenty minutes of continuous operation, to extend battery life.

The TF46 also can be powered from AC via an AC-to-DC power adapter (Model PA202), which is available for \$9.95. The adapter automatically bypasses the power-off-after-twenty-minute feature of the TF46, so that during bench use the user will not have to bother with turning the instrument back on every twenty minutes.

Testing capabilities of the TF46 include in-and-out-of-circuit good/bad testing of bipolar and field-effect transistors (FETs) and semiconductor diodes, plus outof-circuit direct measurement of bipolar transistor beta and leakage. FET transconductance (in microhms, and leakage (ICBO of bipolars, and IGSS and IDSS of FETs). In addition, the TF46 also provides identification of transistor polarity (NPN or PNP for bipolars, and N- or P- channel for FETs), plus element identification.

Six definitively-labeled pushbuttons provide function selection, and transistor polarity and element identification are accomplished by a 12-position rotary switch.



Price of the TF46 Super Cricket is \$195.

For more information about this test instrument circle No. 149 on the Reader Service Card in this issue.

#### PORTABLE FET VOM

The VIZ Test Instruments

Group of VIZ Manufacturing Co. has introduced a new analog-type FET VOM that is especially useful in servicing solid-state equipment.

The new portable electronic VOM operates either on AC or on self-contained batteries. It is equipped with a FET (field-effect transistor) differential-amplifier circuit for accurate measurement of AC and DC current from 0.005 milliamperes (5 microamperes) to 1.5 amperes in nine ranges.



Called the VoltOhmyst Model WV-543A, the new FET VOM features a 'low-power' resistance function which limits both voltage and power supplied to solid-state devices under test. Thus, because semiconductor junctions in the circuit do not conduct, resistances in-circuit can be accurately measured. An ohms/polarity indicating meter is provided on the front panel as well as an ohms-polarity switch for convenient circuit testing.

The new electronic VOM also features auto-polarity on all DC voltage and current ranges. Regardless of the actual polarity, all readings are upscale, with polarity shown on a separate front-panel meter.

The new VOM features a 10-megohm input impedance; overload protection of the FET circuit and the meter movement; a large, easy-to-read color-coded meter scale; a 100° arc mirrored scale, to prevent paralax-caused errors in readout; pushbutton function switches combined with a 24-position detent-type range selector switch; a shielded probe and case; and decibel measurement from -50 dB to +56-dB with a standard 0 dB reference of 1mW into 600Ω.

The VoltOhmyst V comes com-

plete with one AC/DC ohms probe, one set of test leads with banana plugs, and an AC adapter. Power in the resistance-measuring mode is derived from eight 1.5 V "AA" cells and one 1.5 V "C" cell (batteries are not supplied). The price is \$150.

For more information about this test instrument circle No. 150 on the Reader Service Card in this issue

#### WIDEBAND TEST INSTRUMENT PRORE

A new wideband instrument probe has been announced by B&K-Precision. The new probe, Model PR-37, is designed for use with oscilloscopes and frequency counters in applications through 100 MHz.

The PR-37 is a slim-body probe of lightweight construction. A three-positions switch selects 10:1 or direct modes, or a reference position that grounds the tip through a 9 megohm resistor.

A complete set of accessories is supplied with the PR-37, including a spring-loaded retractable tip-cover, insulating tip, BNC tip




adapter, IC tip and an insulated compensation capacitor adjustment tool. The insulating tip is designed for probing dense solidstate circuitry with no danger of shorting nearby components.

For interface with test points or output jacks, the BNC adapter converts the probe tip into a push-on BNC connector. The IC tip guides the probe contact onto any pin of a standard DIP, making it almost impossible to short two pins of an IC. The PR-37 and accessories, in a convenient zippered vinyl case, is priced at \$40.

For more information about this test instrument circle No. 151 on the Reader Service Card in this issue.

### The reasons for giving up analog.



The best reason is accuracy of 0.25% dc. The 8020A digital multimeter has it, and that's ten times better than most analog meters!

And we guarantee that accuracy for a full year, plus we've calibrated your 8020A with equipment that's NBS traceable. A tradition with Fluke.

But you're also buying performance. Like high/low power ohms and conductance—the missing function on other multimeters. Ten megohm input resistance on both ac and dc. Plus more, for only \$169.\*

The tougher your job gets, the more you need resolution, and the 8020A offers a full 2000 counts. The large 31/2digit liquid crystal display is readable

anywhere. Inexpensive 9V battery power means continuous operation for up to 200 hours.

The new 8020A is especially suited for TV service. Measure transistor voltages within 10 millivolts, even when they float as high as 20V. With the  $200\Omega$  range, you also can measure circuit breaker resistances within  $0.1\Omega$ . Try that with analog.

Get your hands on an 8020A today: Call (800) 426-0361, toll free. Give us your chargecard number for immediate shipment. Or, we'll tell you the location of your local Fluke office or distributor. (Buy a ten-pack of 8020As for only \$1521\* and save \$169!)

\*U.S. price only.

#### Fluke 8020A DMM for TV Service:\$169.

1807-7008



... for more details circle 114 on Reader Service Card

#### **DEALER SHOWCASE**

Descriptions and specifications of the products included in this department are provided by the manufacturers. For additional information, circle the corresponding numbers on the Reader Service Cardin this issue.

#### CB MICROPHONE CONNECTORS 131

A new point-of purchase merchandiser featuring a dealer stock of Eltratec CB microphone connectors is now being marketed by *Workman*. Designated Model WD491, the wire counter display offers 14 different



types of connectors that cover 95% of the CB transceivers on the market today. A cross-reference feature permits counter sales personnel to select the proper connector by CB model number. Each WD491 display includes 90 individually packaged mike connectors. The display inclused a colorful header sign.

#### COMPUTER-CONTROLLED CB 132

A new 40-channel single sideband/ AM mobile CB radio and base station that are controlled by two microcomputers has been announced by



Texas Instruments. Designated model SM-172 for the mobile radio and SB-173 for the base station, the new radios feature operating controls located on a small, lightweight bandset, with memory-stored, push-button selective calling. The handset control head comprises a keyboard for digital control; five-digit LED display for quick data response on channel and SSB mode selection; signal strength and standing wave ratio (SWR); a microphone and rocker switches for squelch, channel select, volume control, and push-to-talk. One microcomputer is in the control head; the other microcomputer controls the transceiver by reacting to commands from the control head. Suggested retail price for the mobile radio will be \$325 and \$375 for the base station.

#### HOME SMOKE ALARMS 133

A new AC-powered home smoke alarm featuring a nine-foot cordset has been introduced by *General Electric*. Called the Home Sentry, the new smoke alarm monitors surrounding air 24 hours a day. When combustion particles, small enough to be barely visible, reach the vicinity of the alarm system, the system is activated and triggers the alarm. The new alarm, of the dual chamber ionization type, features a signal indicator light which shows that the unit is energized and



working. The alarm system can be checked by pushing a test-fire drill button that simulates smoke. The new corded model features a plug retainer, which fastens under the electrical outlet plat screw to help prevent accidental unplugging. Suggested retail value for the corded alarm is \$39.95.

#### VOICE REINFORCEMENT SYSTEM 134

A new voice reinforcement system that offers sound column audio penetration in a completely portable version is being introduced by *Perma Power*. Called the Model S-230, the new system features a 35 watt solid state amplifier, a professional dynam-



ic cardioid microphone, and a six loudspeaker sound column. It is said that it will cover audiences up to 3,000. To use, the speaker simply opens the carrying case, plugs the components together and positions them where they are wanted, and starts to talk. No electrical plug-in is necessary because the amplifier is powered by 10 D-size flashlight batteries. However, a 120 VAC adapter is available if desired. The sound column of the S-230 uses six high efficiency 5-inch loudspeakers, positioned in a frequency tapered sound column. Amplifier is rated at 35-watts output and is of transistor and IC design. Inputs are provided for microphone, phonograph, tuner, or tape recorder, with outputs for 4 to 16 ohm speakers. Priced at \$349.50.

#### HOME & OFFICE INTERCOM SYSTEM

A new wireless, two-station intercom system that requires no installation for use in home and office has been introduced by *GC Electronics*. This lightweight, portable system permits 2-station communication between 20 feet and ¾ of a mile. A single control regulates the volume and the "on" light. A lock button allows for dictation or continuous monitoring of children's playroom. An automatic squelch and factory pre-set frequency are additional features. Single units may be added on later. The system

135



(30-6025) has a four transistor circuit, 150 mW output, 2½ inch dynamic speaker and operates on a standard 180 KHz frequency.

#### GIANT SCREEN VIDEO PROJECTION

136

A new version of large screen projection TV for home use has been introduced by the Amtron Video Corporatin. Called the Epic 100, the new unit utilizes a direct beam, as opposed to mirror reflection, and is said to produce a bright, crisp, clear image. The Epic 100 features a 51 inch diagonal



screen, is modular solid-state, and receives both VHF and UHF broadcasts. It is adaptable, without modification, for cable and closed circuit TV, video tape cassettes or discs, video games and features an optional remote control unit. Contemporary cabinet styling is available in ivory or coffee finish.

#### AEROSOL FIRE EXTINGUISHER 137

A new fire extinguisher in an aerosol can that's ideal for small fires involving oil, wood, electricity or gasoline has been introduced by *Mountain West Alarm*. Designated A-20, the new aerosol power carbon dioxide spray is not a conductor of electricity and will not damage cloth, varnish or paint outside the fire area. Each can weighs 1½ pounds and is priced at \$3.50.



# Don't let size and price get in the way of digital.



The new 8020A, at only \$169,\* packs a lot of capability for a small, lightweight (13-oz.) digital multimeter.

Carry it in your pocket, or your parts caddy. Anywhere. But it's in your hand that you'll appreciate the 8020A's performance, reliability and ease of operation.

And the 8020A is as simple to repair as it is to operate. Fix it yourself if you like, with all 47 parts available at Fluke service centers worldwide. But for the first year, don't worry—our solid guarantee covers it.

The 8020A's usefulness is extensive—use it with our 80K-40 high voltage

probe, for example—a good match. With accuracy of  $\pm 1\%$  at 25 kV, it's just right for precise CRT measurements.

And for a limited time, buy both the 8020A and the 80K-40 for only \$199,\* and save \$20 off the price of individual units.

Clip the special coupon below and rush to your local Fluke office or distributor. Call (800) 426-0361, toll free. We'll tell you the closest office. Or, give us your chargecard number and we'll ship both today!

\*Price and offer good in U.S. only.



**SAVE \$20** 

off the list prices of the 80K-40 probe and the 8020A DMM by presenting this coupon to your local Fluke office or distributor.

Price and offer good in U.S. only; coupon expires October 31, 1977.

1807-7009



...for more details circle 115 on Reader Service Card

#### **NEW PRODUCTS**

Descriptions and specifications of the products included in this department are provided by the manufacturers. For additional information, clicle the corresponding numbers on the Reader Service Card In this Issue.

#### UHF BROADBAND AMPLIFIER 152

A new UHF broadband MATV amplifier that delivers an output of 50dBmV on each of 5 UHF channels at 0.5% cross modulation is now available from the *Winegard Company*. Designated Model DA-4300, the new amplifier features a high gain of



+32dB that can overcome higher systems losses by taking weak signals and building them up to a usable picture level. The DA-4300 has a 20dB variable gain control that allows the installer to reduce the gain in areas where there's a stronger signal than is needed, preventing cross modulation. The amplifier has a noise figure of 10dB avg., including UHF translator frequencies. It lists at \$119.00.

#### AUDIO LOAD KIT 153

A new audio load kit for service technicians, manufacturers and audiophiles is available now from the Heath Company. Designated Model ID-5252, the new product provides audio loads of 2,4,8,16, or 32 ohms for amplifier testing according to manufacturer's specifications and the IHFM. A series of five-way binding posts allow it to handle up to 240 watts mono or four 60 watt inputs, both into 8 ohms. In addition to the various resistor values, there are jacks for connecting a voltmeter, oscilloscope or other instrument at the load in use. The ID-5252 includes four 3-foot No. 12 gauge leads with spade lugs. Priced at \$44.95.





#### SERVICE & ASSEMBLY BENCHES


A new series of benches designed to permit selection of optional features for electronic assembly, testing, service, and lab work has been introduced by *Advance Engineering Systems*. The series starts with a stable, vibration-free bench in 30 or 36 inch depth and 30 of 34 inch height. From this basic bench, it is possible to add an instrument shelf and electrical circuits at up to 9 optional locations. Bench top is covered with non-glare, white thermosetting plastic. They are available in 4,5,6, and 8 foot lengths, and priced at \$89.00 for the basic bench.

154

155

#### WIRE DISPENSER

A new wire dispenser that has cutting and stripping capability is now available from the *O.K. Machine & Tool Corp*. When the wire is drawn out



to the required length, a built-in plunger cuts the length free from the roll and a gentle pull through a stripping blade removes the insulation. Repeating the procedure strips insulation from the other end. The new WD Series dispenser includes a 50 foot roll of AWG 30 top industrial quality, silver plated copper wire. Insulation comes in blue, white, yellow or red.

#### JOB SCHEDULE BOARD

A new 2-week magnetic job scheduling board has been introduced by *Methods Research*. The new scheduling board makes the time schedule for


each job visible to all persons involved, showing job description, job number, and day and time job will run. The light grey, lithographed gridded boards come in two sizes, 2 foot by 3



foot and 4 foot by 3 foot. They come equipped with colored acetate tape for making lines and headings printed with month, day and hour. Each board features magnetic cardholders with card inserts in 5 colors.

#### COMMUNICATIONS RECEIVER 157

A new all-wave, synthesized communications receiver covering the entire frequency range of 50 KHz to 29.7 MHz has been introduced by McKay Dymek Company. Designated Model DR-22, the new digital readout receiver features high sensitivity coupled with wide dynamic range and high selectivity. It is said to receive weak stations in the crowded high and medium frequency bands where overload, intermodulation and cross modulation can cause reception difficulties. It is equipped with switch selectable 4 or 8 KHz band width ceramic filters. The DR-22 has a digital phase



locked loop tuning system for tuning in AM broadcast stations, international short wave, ham radio and CB. AC power consumed is 30 watts. It is priced at \$995.

#### SEMICONDUCTOR REPLACEMENTS

158

A number of solid-state devices have been added to the ECG semiconductor line from *GTE Sylvania*. The new types include: ECG172A, and NPN silicon darlington amplifier for audio pre-amp and switching applications; ECG322 thru 326, a series of silicon transistors for use in CB, audio, and industrial equipment; ECG426, an assortment of metric hardware found in imported entertainment equipment;



"I personally read the service 'report cards' returned by customers; their comments keep our technicians conscientious."



"We designed a classroom into our service center to help our people keep abreast of new technical



"We think physicians have an easier job than we do: They treat the same old body all the time. Our

## "Over 60% of our sales is repeat business. Most people mention good service as the reason they came back."

Charles Marling, Ed Marling's TV, Topeka, Kansas 66603

"We believe that it's better to lose money on a customer who honestly believes he's right than to insist he's wrong and save a couple of bucks. If you lose that customer, you lose his family and friends too. We bend over backwards to make sure our customers are satisfied..." says Charles Marling, President of Ed Marling's stores.

Ed Marling started in 1936.

Marling's service center covers over 15,000 sq. ft.; ten times larger than the original facility. Bill Weidner, supervisor of the service operation will retire soon. He began working for Ed Marling, Charles' father, in 1936 when they specialized in radio/phono repair. Bill has played a major role in planning the efficient new service center using his long years of experience to good advantage.



The nerve center of the service operation is the radio dispatch desk. Mrs. Rita Halderman talks with Service Manager Bill Weidner before relaying a call to one of 18 radio-equipped trucks.

Ed Marling's Stores, Inc., is a multi-million dollar business. The new service center, located in a former warehouse, serves four Marling retail stores—three in Topeka and one in Lawrence.

It's equipped to provide service on all electronic and appliance products, ranging from microwave ovens and refrigerators to lawn mowers and TV's.

And even though Marling's doesn't sell "fish-finders," their service expertise on fish-finders has earned a "word-of-mouth" reputation among fishermen as far away as Texas.

Eighteen RCA radio-equipped vehicles average a total of 135 service calls a day. About 43,000 in-home calls a year provide

service on TV's and "appliances" to customers within a radius of 45 miles.

A team effort is the key to Marling's success. After completion of their new building, Bill Weidner prepared rough floor plan layouts. From there, Electronics Service Manager Roy Bassett and Asst. Service Manager Everett Alfrey developed the final plans for the major appliance service area and the customer service counter. Assisting them, individual technicians provided input describing their needs for work space in several areas including television, white goods, and mower repair. They also had to consider the needs of the parts department, storage areas for new and used merchandise, water facilities, gas, electricity, and antenna systems.

The efficient shop is divided into well lighted, mirror lined U-shaped work spaces.

The office and reception area was added to the front of the revamped structure, with the parts department placed between the customer desk and the service area, making parts readily available to both customers and technicians. Parts manager Tom Waters designed his own department layout which maintains an inventory of \$175,000 in parts.

Special listening room for sound problems. A small roomnext to the service area is used to handle especially troublesome audio problems in any sound system or television. It is equipped with four large speaker enclosures. An acoustic tile ceiling and carpeted floor provide optimum listening conditions for quadraphonic work.

The mower repair shop is located at the far end of the building because of the noise level. For his convenience, the mower specialist maintains his own parts supply there.

Busy but efficient dispatch desk.

The dispatch desk maintains two-way radio contact with the 18 service vehicles on Marling's own radio frequency so "traffic" is never a problem. Each driver is listed on the master call-board where service requests are clipped and relayed by radio as soon as possible. Nearby is the "Service Schedule" blackboard. It lists product category and the day service is expected to be available. This enables the office staff to tell customers when they can expect service.

Customers know the charges prior to actual service calls.

Marling's customers are informed in advance about all costs to avoid surprises. The service ticket is designed for itemized estimates of parts and labor with space for the final charges. Basic data on the form includes whether the unit was picked up, brought in or serviced in the home, where the set was purchased, and warranty information with model and serial numbers.

After service is completed the customer gets an "Electronic Service and Parts Warranty" form explaining the 30-day labor and 90-day parts Marling guarantee. Service records are kept in an active file for two and one half years, then transferred to inactive files for five years, and finally to a microfilm file for up to 12 years.

"Report Cards" keep courtesy at the top of the class.

Marling's customers receive a post card asking them to rate Marling's on telephone courtesy, promptness of service, quality and neatness of work, delivery service and the attitude and appearance of the serviceman

Maintaining customer satisfaction in neatness, courtesy, etc. is only part of the continuing training program. Bill Weidner also keeps his team of technicians well-informed Bill says, "With a variety of brands and product categories being handled our people are going to school constantly."

The "school room" is outfitted with forty desk-chairs Bill bought at a school board auction. There is also a slide projector and movie projector for training films.

Every first and third Tuesday of the month, Marling techs attend different product category training sessions. Bill says, "Just to keep up with the pace of technology is a challenge. And if we're going to provide the kind of service that brings people back, we're going to have to keep up with that pace."

RGЛ

Consumer Electronics Division 600 N. Sherman Drive Indianapolis, IN 46201

#### Better Service Through Better Communications.

tor more details circle 121 on Reader Service Care

ECG 501A, a selenium tripler for TV sets; ECG 601 and 604 varistors used in a variety of imported equipment: ECG 973 thru 976, a series of linear integrated circuits for use in communications equipment; and ECG 1161 thru 1167, linear integrated circuits for CB radios and TV sets.

INDOOR CB BASE STATION **ANTENNA** 

159

A new CB base station antenna that doesn't require roof, window or balconv mounting has been introduced by New-Tronics. Designated the Hustler HP-27, the antenna is contained in a decorative housing, and installs instantly between any floor and ceiling like any pole lamp. Tuning of the

**CB REPAIR PACKAGE** 

\$77.00 value for only \$59.00

Now repair almost all CB's with this package of Japanese Transistors

2 pcs

4 pcs

10 pcs

4 pcs

2SB 415 2SB 463 2SB 471 2SB 474

2SB 492 1 00

2SC 183 2SC 184

2SC 184 2SC 371 2SC 372 2SC 373 2SC 380 2SC 381

2SC 387 2SC 394

ZSC 394 ZSC 403 ZSC 454 ZSC 458 ZSC 460 ZSC 461 ZSC 481

2SC 482 2SC 495

59 .70 .70 .70 .70

2SC 1306

2SC 1239

2SC 1307

2SC 756

CHECK OUR NEW REDUCED PRICES!

2SC 776 2SC 777 2SC 778 2SC 781

2SC 781 2SC 784 2SC 785 2SC 789 2SC 793 2SC 799 2SC 802 2SC 815

2SC 828

2SC 829

2SC 838

2SC 509 2SC 517 2SC 535 2SC 536

2SC 620

2SC 620 2SC 668 2SC 696 2SC 710 2SC 711 2SC 717 2SC 732

2SC 733

2SC 734

59

59

2SC 562 2 15 2SC 619 59

59 59 1.95 .59 .59 .59 .59

.59 .59

4 pcs

3 pcs

4 pcs

3 pcs

2 65

59

1 40

Original Japanese Transistors, FET, IC, Diodes

2SK 19 FET

2SD 235

2SC 710

2SC 775

TRANSISTORS

2SA 495

ZSA 495 ZSA 562 ZSA 628 ZSA 634 ZSA 640 ZSA 643 ZSA 683 ZSA 719

2SA 720

2SA 721

2SA 733

2SB 54

2SB 337

2SB 367 1.50 HP-27 is accomplished by adjustment of two free sliding tuning sleeves. One setting covers all channels and no tools are required. SWR at resonance is adjustable to 1.1:1 or better. For 40 channel operation, SWR averages well below 2:1. The new antenna, complete with 17 foot coax cable and factory installed connectors, lists for \$42.95.

#### DIGITAL FREQUENCY COUNTER 160

A new digital frequency counter designed to indicate the frequency of any signal from 5 kHz to 40 MHz with a level of 50 microvolts or more has been developed by Siltronix. Called the



model FC-1, the new counter features one-half inch high easy-to-read light emitting diodes (LED) numbers and a two-position sensitivity switch for hard-to-read signals. A two-crystal controlled time-based switch provides resolution to either + .1 kHz or + 1 KHz. The FC-1 is powered from 117 AC or a 12-volt battery. Priced at

SPECIAL PACKAGE OF MOST

2SC 756

2SC 799

2SC 1239

2SC 1307

TA 7061AP TA 7062P TA 7205P

DIODES

3.40

3.70

.45 .45 .45 .45

.32 .45 .45 .45 .45

BA 511 BA 521

IS 84 IS 84 IS 188 IS 332 IS 953 IS 1007 IS 1209

15 1211

IS 1555

IS 1555 IS 1588 IS 1885 IS 2076 IS 2093 IS 2473

2.25

2.25

COMMON DRIVERS & FINALS

\$140.00 value for Just \$99.95

COD ORDERS WELCOME

2SK 30 2SK 33

2SK 47 2SK 49 2SK 55 2SK 68 3SK 22 3SK 35 3SK 39 3SK 40 3SK 41 3SK 45 MK 10

66

3.00

This kit contains 6 each of.

2SC 775

2SC 1018

2SC 1226

2SC 1306

2SC 1675 1.55 2SC 1678 2.25 2SC 1679 4.25 2SC 1684 59

2SC 1679 4.25 2SC 1684 59 2SC 1728 2.00 2SC 1760 2.00 2SC 1816 4.25 2SC 1908 59 2SC 1909 4 40 2SC 1957 1.20 2SC 1975 4.40 2SC 77 1.00 2SC 142 2.00

2SD 142 2SD 180

2SD 187

\$169.95 with parts and labor under warranty for six months.

#### **PULSATING CLEANER** & DEGREASER

161

A new device that provides pulsations for aerosol cleaners and degreasers is being introduced by Chemtronics, Inc. Called the Vibra-Jet, the new product works on the principle of the "venturi effect" which creates a pressure differential in an aerosol spray, producing a pulsating solvent jet. When connected to an aerosol cleaner or degreaser, the pulsating action provides the mechanical force necessary to dislodge hard-to-remove contaminants. It is claimed that the device will remove dirt from horizontal surfaces, increase solvent penetration of surface pores and remove con-



taminants not normally removed by the cleaners themselves. Comes complete with a 26 inch flexible polyurethane hose and 12 inch probe for reaching inaccessible areas. The new device is being offered with the purchase of two cans of the firm's product, Tun-o-Wash.

#### **FORTY-CHANNEL RF GENERATOR 162**

A new RF generator designed for 40-channel CB transceiver service is now available from Hickok. Designated Model 256, the new generator offers 5-band frequency tuning, covering channels 1 to 40. Frequencies of 100 kHz through 16 MHz are covered on the other four bands to provide all IF requirements including 455 kHz

#### ZSC 838 ZSC 839 ZSC 900 ZSC 930 ZSC 943 ZSC 945 ZSC 1014 2SC 1318 2SC 1330 2SC 1359 2SC 1364 2SC 1377 2SC 1449 2SC 1475 2SD 187 2SD 188 2SD 227 2SD 234 2SD 235 2SD 313 59 ZSC 734 59 ZSC 735 59 ZSC 756 59 ZSC 763 1 60 ZSC 773 1.50 ZSC 774 1.00 ZSC 775 59 | 2SC 930 2.80 | 2SC 943 59 | 2SC 945 70 | 2SC 1014 1.60 | 2SC 1017 1.95 | 2SC 1018 1.10 SN 7490 1.10 SN 7490 1.20 TA 7045M 1.20 1.20 2SC 1674

PRICES MAY CHANGE WITHOUT NOTICE

2SC 1060 2SC 1061 2SC 1096 2SC 1166 2SC 1173 2SC 1173 2SC 1175 2SC 1213 2SC 1226 2SC 1237 2SC 1239 2SC 1239 2SC 1306 2SC 1307 2SC 1317

2SC 1318

1.00

1.40

4.90

59

1.40

1.55 ZSD 360

Seeking Original Japanese Replacement Parts for CB Repair Use?

#### IMMEDIATE DELIVERY WITHIN 48 HOURS ON ALL TRANSISTORS IN STOCK

Minimum order \$10.00. Ohio residents add 4% sales tax. Add SI.00 postage and handling. Ouantity discount prices.
ASK FOR OUR COMPLETE PRICE LIST MANUFACTURER INOUIRIES WELCOMEO All Parts Guaranteed Against Factory Defects

#### FUJI-SVEA ENTERPRISE

Dept. ET P.O. Box 40325 Cincinnati, OH 45240 (513) 874-0220 (513) 874-0223

#### ... for more details circle 116 on Reader Service Card


#### FREE ALARM CATALOG

Huge selection of burglar & fire sys-tems, supplies. Motion detectors in-frared beams, controls, door switches, bells, sirens, 900 items, 64 pp, packed with technical details, notes. Phone (602) 263-8831





mountain west alarm 4215 n. 16th st., phoenix, az. 85016



and 10.7 MHz. Frequency selection is accomplished by connecting the counter output jack to a frequency counter for continuous monitoring. A calibrated/attenuated output control provides RF signal output of 100,000 μV down to less than 1 μV for receiver sensitivity checks. The attenuated output is variable in 20 dB steps and by a 20 dB continuously-variable control calibrated in microvolts. Internal modulation at a frequency of I kHz is variable from 0 to 100%, calibrated at 30%. Provision is also made for use of external modulation at frequencies from 20 Hz to 10 kHz through frontpanel out/in jacks. Priced at \$199.

#### COAX EXTENSION CORD 163

A new extension cord that extends coax cable without having to use a

double female cable splice, is available now from *Gold Line*. The new cord features a plug on one end and a receptacle on the other end. It is furnished in lengths of 5 feet (MF585), 12 feet (MF812), 20 feet (MF820), and 50 feet (MF5850).



#### FIELD STRENGTH ANALYST

164

A new test instrument that combines the features of an all channel field strength meter and a TV tuner analyst has been introduced by *PTS Electronics, Inc.* Designated Model 5001, the new instrument, when used as a Field Strength Meter, is tunable to all UHF and VHF channels and has a three-position attenuator switch which allows signal measurement from 0 to 100,000 microvolts. The meter scale is calibrated in microvolts and dB's, and the analyst portion can be used to substitute the VHF and

#### **TUNER SUB \$19.95**

Since all tuner subs that we know of are modfied TV Tuners, we decided to market an excellent performing yet very low cost sub for the technician who has to get all he can for his money...a "Poor Boy's Sub" for only \$19.95. This was not an easy task since cabinets,

This was not an easy task since cabinets, knobs and controls would push the price far above \$19.95...We searched for a tuner that needed no cabinet and no controls...one that the tech could scrounge the knobs from most any old TV...

It took over two years but we finally found it. The gain is excellent...Battery drain is very low (only 18 mils). It's self blasing so there is no R.F. gain control to fiddle with...It works equally well on tube or transistor sets...b/w or color...and is as easy to use as starting a fight with your wife (well, almost). All you need do is hook the set's IF cable to the "Poor Boy" and view the picture...That's it...no set up controls to confuse you.

We compared the "Poor Boy" with other subscosting over twice the price and found it to work just as well on all the comparison tests we made...and often a lot easier to use...Even though instructions aren't needed...you get those too.


The "Poor Boy" is small enough to easily hold in one hand...no wires or controls dangling around. It comes completely wired and tested including batteries and ready to use. Send a check for only \$19.95, and we even pay the shipping (how about that?) or we will ship COD.

Try it for 10 days...If not completely satisfied ...return for full refund.

#### TEXAS TUNER SERVICE

4210 N.E. 28th Street, Fort Worth, TX 76117

...for more details circle 125 on Reader Service Card



#### A Platt tool case won't fall apart at the seams because there are no seams.

Unlike other tool cases, the pockets on a Platt Pallet are molded without any seams, stitches or rivets to form a one-piece unit. It's practically indestructible.

The case itself has that same rugged construction. It comes in either tough, lightweight ABS Thermoplastic, rich looking expanded vinyl or a combination of both.

Platt also has rugged hardware. Like an aluminum rim for extra strength. Steel core handles. And tough brass locks.

Inside there are compartments for larger tools, parts boxes and testing equipment. And multiple lid pockets for paper and order books.

Besides having a tough case Platt has a tough 5-year guarantee on both the case and pallet.

plat

Pat. No. 3,880,285 Cases for business and industry
 2301 S. Prairie Ave., Chicago, Ill. 60616 (312) 225-6670

...for more details circle 120 on Reader Service Card



(The New VOM For Today's Needs.)

- 0.25% Accuracy
- Full Overload Protection
- Really Drop-Proof
- Full One Year Battery Life



Dana Laboratories, Inc.

2401 Campus Dr, Irvine, Ca 92715, (714) 833-1234

...for more details circle 109 on Reader Service Card



UHF and/or any combination of the two for any 41 MHz television receiver. It can also be used to check the IF and AGC stages of a TV receiver. Powered by either AC or DC, the Model 5001 has a 300 ohm input for standard home installations and a 75 ohm input for maintaining and installing CATV and MATV systems.

#### POLYETHYLENE TOOL CASE 165

A new blow-molded tool case that is dent-proof, shatter-proof, and scuff-proof is now available from *Platt Luggage*. Designated Model 615T, the new case is compact and lightweight and



designed for tools, parts and equipment. Constructed of polyethylene, the case features single unit construction with a strong double wall, molded locks, handle and hinge. It comes with a molded pallet to hold a large selection of tools, weighs 3½ pounds, and is guaranteed for five years. Priced at \$30.50.

#### CORDLESS SOLDERING GUN 166

A new heavy-duty cordless soldering gun with automatic feed has been



introduced by the Wahl Clipper Corporation. Called the Iso-Tip gun, the new tool is said to have the power reserve and versatility to solder everything from #12 electronic connections to micro circuitry. It contains a built-in refillable .062 solder spool and selffeeding mechanism that operates by fully depressing the trigger. If the self-feeding feature is not needed, another model of the Iso-Tip gun is available without the self-feed. A plug-in battery charger is standard equipment with the gun and will recharge the unit overnight. Each charge will make up to 400 electronic joints. The tip comes up to 700° within 5 to 10 seconds.

#### HAND-SIZE VOM

167

A new hand-size VOM with a  $-50^{\circ}$  to  $+300^{\circ}$  F temperature range has been introduced by the *Triplett Corporation*. Called model 390, the new meter features five AC/DC voltage ranges from 0-1200 Volts, four DC milliamp ranges from 10k to 10 megohms. Two direct reading temperature scales from  $-50^{\circ}$  F to  $+150^{\circ}$  F and  $+50^{\circ}$  F to  $+300^{\circ}$  F are included along with a temperature probe. The bare probe is used for surface temperature measurements and an aluminum shield is used to protect the probe from damage

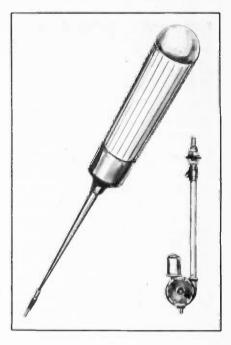


when taking air temperature readings, or when the probe is stored in the meter case. Included with the meter is the leather carrying case, temperature probe, VOM leads, a clamp-on AC ammeter, and a plug-in line separator for current readings on standard line cords. Priced at \$120.

#### NESTING CB/AM/FM ANTENNA WITH SIGNAL LAMP 168

A new automatic, motor driven CB/AM/FM mobile antenna that features a nesting function and a transmit-actuated neon lamp that glows when in use, has been introduced

by EV Game, Inc. Called the Breaker Beam, the new antenna retracts in the housing when vehicle ignition is turned off. The transmit-actuated neon lamp glows whenever the user



keys the microphone. The antenna extends to a 40 inch length, has an above center loading coil situated on the 4th section of its 5-unit mast. It has an extremely low SWR. Breaker Beam sells for \$79.


#### **EXTERNAL NOISE**

continued from page 25

various rods and linkages that pass through the vehicle's firewall.

After using the Sleuth for several months, I concluded that it was a valuable tool for troubleshooting the less obvious motor noise problems. The new device isn't really necessary for the standard, uncomplicated noise problems, but that one unstandard problem that keeps you working all day for too little money will more than justify the Sleuth's relatively low cost. In fact, the cost is so low that I would place it on the list of necessary tools and equipment for the auto electronics shop-right along with the drill, VOM and portable soldering iron.

Once the auto radio noise is found, with whatever means, suppression will depend on the source of the noise. In most re-radiation cases, grounding or redressing will be the cure. Bypass capacitors in most cases are almost ineffective, even when the re-radiation is from a wire or cable-bundle.



ay we send you your choice of these 3 practical. It time-and-money-saving books as part of an unusual offer of a Trial Membership in Electronics Book Club?

Here are quality hardbound volumes, each especially designed to help you increase your know-how, earning power, and enjoyment of electronics. Whatever your interest in electronics, you'll find Electronics Book Club offers practical, quality books that you can put to immediate use and benefit.

This extraordinary offer is intended to prove to you, through your own experience, that these very real advantages can be yours. That it is possible to keep up with the literature published in your areas of interest, and to save substantially while so doing. As part of your Trial Membership, you need purchase as few as four books during the coming 12 months. You would probably buy at least this many anyway without the substantial savings offered through Club Membership.

To start your Membership on these attractive terms, simply fill out and mail the coupon today You will receive the 3 books of your choice for 10-day inspection. YOU NEED SEND NO MONEY! If you are not delighted, return the books within 10 days and your Trial Membership will be cancelled without cost or obligation.

ELECTRONICS BOOK CLUB, P.O. Box 10, Blue Ridge Summit, Pa. 17214

#### Facts About Club Membership

- The 3 introductory books of your choice carry publishers retail prices of up to \$51.75. They are yours for only 99e each (plus postage and handling) with your Trial Membership.
- You will receive the Club News describing the current Selection. Alternates and other offerings, every 4 weeks (13 times a year).
- Selection received the selection of nothing it will be sent to you automatically if you do not wish to receive the Selection, or if you want to order one of the many Alternates offered, you simply give instructions on the reply form (and in the envelope) provided, and return it to us by the date specified fins date allows you at least 10 days in which to return the form. If because of late mail delivery, you do not have 10 days to make a decision and so receive an unwanted Selection, you may return 41 Club expense.
- Personal service for your account—no computers used!
   To complete your Trial Membership, you need buy only four additional monthly selections or alternates during the next 12 months. You may cancel your Membership any time.
- after you purchase these four books

  All books—including the Introductory Offer—are fully re turnable after 10 days if you're not completely satisfied
- All books are offered at low Member prices plus a small postage and handling charge Prepaid orders shipped
- postpaid

  Continuing Bonus If you continue after this Trial Membership, you will earn a Dividend Certificate for every book you purchase. Three Certificates plus payment of the nominal sum of \$1.99, will entitle you to a valuable Book Dividend of your choice which you may choose from a list received Members.

#### **ELECTRONICS BOOK CLUB**

P.O. Box 10

Blue Ridge Summit. Pa. 17214

Please open my Trial Membership in ELECTRONICS BOOK CLUB and send me the 3 books circled below. I understand the cost of the books I have selected is only 9c each, plus a small shipping charge. If not delighted, I may return the books within 10 days and owe nothing, and have my Trial Membership cancelled. I agree to purchase at least four additional books during the next 12 months, after which I may cancel my membership at any time.

101	563 636	1.5	510/628	582		743
780/790	754		785	800		841
861	905	909	913	919	1010	

Name	Phone			
Address				
Cib.				

State Zip

(This offer valid for new Members only. Foreign and Canada add 10° b) T-77

... for more details circle 111 on Reader Service Card

#### CLASSIFIED

RATES: 40 cents per word (minimum charge, \$10). Bold face words or words in all capital letters charged at 50 cents per word. Boxed or display ads charged at \$46 per column inch(one inch minimum). For ads using blind box number, add \$3 to total cost of ad. Send ad copy with payment to: Susan Hellerman. ELECTRONIC TECHNICIAN/DEALER, 757 Third Avenue, N.Y., N.Y. 10017.

BOX NUMBER REPLIES: Mail box number replies to: ELECTRONIC TECHNICIAN/DEALER, Classified Ad Department, One East First Street, Duluth, MN 55802. Please include box number in address.

#### **Business Opportunities**

Television Sales & Service Business in Sthn. Calif. desert community! Located in newest & largest shopping center in the area. Huge Marine base nearby. Heavy service work. Zenith & RCA lines (no competition in area!). Very comfortable net shown! Owner asking \$59K. Write P. O. Box 91916, L.A., CA 90009.

TV SERVICE STATION FOR SALE. Small town in North-Central Oklahoma. Near Cushing with over 7,000 population, Stillwater with over 30,000, and Oklahoma State University. Very little competition, due to lack of TV technicians in area. Paul Brower, P.O. Box 249. Perkins, Ok. 74059. Phone (405) 547-5000.

BUILD ELECTRONIC DEVICES IN YOUR HOME. GET STARTED IN YOUR SPARE TIME. BIG PROFITS—EXPERIENCE NOT NECESSARY. WRITE FOR LITERATURE TELLING HOW. ELECTRONIC DEVELOP LAB. DEPT. B, BOX 1535, PINELLAS PARK, FL 33565.

TV REPAIR business in sunny Tucson, Arizona. Complete and modern up-to-date shop and van. Retiring at age 74. Excellent reputation in fast growing community. All for \$22,500 which is one year's net. Write Bob's TV Service, 6418 E. Malvern St., Tucson, Ariz. 85710.

TIRED OF CUSTOMER ABUSE? EXPAND INTO LUCRATIVE PATENTED MATV. PRELIMINARIES \$3.00. BOX 809, BOYNTON BEACH, FLA. 33435.

TV and CB SERVICE STATION FOR SALE. Eastern New York State, rural area near large cities. 52 year old business. Owner must sell, health reasons. Little competition. Plenty of work for two good technicians. Apartment over shop available. Also appliance sales/service in adjoining building available. Good TV CB and appliance franchises. For more information write Box 107, ELECTRONIC TECHNICIAN/DEALER, 1 East First St., Duluth, MN 55802.

#### PICTURE TUBE MACHINE

We buy and sell NEW AND USED CRT rebuilding machinery. COMPLETE TRAINING. Buy with CONFIDENCE from the ORIGINAL MFGR. For complete details, send name, address and zip code to:

#### LAKESIDE INDUSTRIES

3520 W. Fullerton Ave., Chicago, IL 60647 Phone: 312-342-3399

ELECTRONICS TECHNOLOGY IN-STRUCTOR: Teach basic electronics. B. S. degree desirable. Electronics service experience necessary. Contact M. R. Halsey, Head, Electrical/Electronics Department. Ferris State College, Big Rapids, Michigan 49307, (616) 796-9971, Ext. 208. AN EQUAL OPPORTUNITY/AFFIRMATIVE ACTION EMPLOYER.

TV REPAIR AND SERVICE. Super College Park Location in Orlando, Florida. Established 15 years. Grosses \$50,000 annually. Reasonable rent. \$28,000 including inventory, equipment and van. Double D Realty, REALTOR. 1136 Edgewater Dr., Orlando, Fla. 32804. 1-305-422-5189. 7/77

TV Repair. 5½ years—Good Reputation! Good Location! Sale includes 12x44 bldg., equipment, stock, gross \$16-18K per year—some sales. For fast sale—\$7,500. Cash only! Lane's TV, 602-889-4910, 918 S. Fordham Dr., Tucson, AZ 85710.

send a message... ...write here. 1. Number of insertions: (circle) 1 2 3 6 12 2. Start with (month) \_\_\_\_\_issue (Copy must be in by 1st of month preceding) 3. Amount enclosed: \$\_\_\_\_ PAYMENT MUST ACCOMPANY ORDER. WE'LL BILL RATED FIRMS. NO AGENCY COMMISSION. NAME\_ STREET \_\_\_\_\_STATE\_\_\_\_ ZIP. MAIL AD COPY TO: SUSAN HELLERMAN, ELECTRONIC TECHNICIAN/DEALER, 757 THIRD AVENUE, NEW YORK, N.Y. 10017. RATES: 40 cents per word(minimum charge, \$10). Bold face words or words in all capital letters charged at 50 cents per word. Boxed or display ads charged at \$46 per column inch (one inch minimum). For ads using blind box number, add \$3 to total cost of ad.

### ELECTRONIC Classified

Virgin Islands shop expanding TV/ Stereo/Antenna techs needed, solid state experience required. Resume to Glenn, Box €-L, Sunny Isle, St. Croix, U.S.V.I. 00820. 977

#### **Alarm Systems**

CALL THE POLICE (or anyone else) AUTOMATICALLY. Model 672 dialing unit \$29.95. Send today for your free catalog of high quality burglar and fire alarm equipment at low prices. S&S Systems, 5619 E St. John, Kansas City, MO 54123.

#### **Construction Plans**

REPAIR TV TUNERS-High earnings, Complete Course Details, 12 Repair Tricks, Many Plans, Two Lessons, all for \$2. Refundable. Frank Bocek, Box 3236, Ent., Redding, CA 96001.

#### For Sale

FOR SALE: UHF TUNERS. Complete line of solid state plus some RCA KRK66AM and Philco UT-51. \$10.00 plus postage and handling. Metropolitan TV, 3341 Kensington Ave., Philadelphia, PA 19134. Phone 215 423-2502.

REPLACEMENT COLOR YOKES-DEALERS ONLY. Zenith 95-2501-2532-2638-2667-S89633 etc. \$14.95. Magnavox 361380-1 \$18.95 etc. Sylvania, G.E. etc. \$14.95 to \$19.95. Request for price list on your letterhead. David Sims Enterprises, Inc., 665 Jerricho Turnpike, Huntington Station, N.Y. 11746.

SEEKING ORIGINAL JAPANESE TRANSISTORS, IC, FET AND DI-ODES FOR CB REPAIR USE? Write or call for our list and compare prices. Fuji-Svea Enterprise, Dept. ET, P.O. Box 40325, Cincinnati, OH 45240. (513) 874-0220.

Speaker Reconing. 20 years experience. Send for price list. Extra discount on 10 or more. Sorensen TV, Box 38, Plymouth, Iowa 50464.

SHOP OWNERS/SERVICE MANAGERS: No "off season" layoffs for your personnel. Lock in your customers "yearround" with a service and maintenance agreement. Details \$5.00 and a copy of your letterhead to PECK'S PLAN, Box 64, Route 23, Hillsdale, NY 12529.

Transistors, IC's,
Communications - CB
"Buy Dependability" at Low Costs
Send for your dealer confidential price list.
B&D Enterprizes, Box 32, Dept. 1
Mt. Jewett, PA 16740. 7/77

B&K Model 415 Alignment Generator, \$270. Sylvania Model CK3030 Color Test Jig with many adaptors, \$240. Both Like New. Ray McPeak, Route 2, Box 223, Nyssa, Oregon 97913.

TV AND RADIO TUBES .36¢ EA!! Send for free color parts catalog. Your order free if not shipped in 24 hours. Cornell Electronics 4215-17 University San Diego California 92105.

LINEAR AMPLIFIER for C.B., 2-meter, walkie-talkie. Tiny Solid-State Portable Unit produces 100 Watt PEP from Milliwatts and can be inserted inside existing unit. Build for about \$20. Send \$5.00 for plans to: J. Martin Peter, P. O. Box 07071, Milwaukee, WI 53207.

Japanese Transistors, I.C's Parts, Original parts for less. Examples: 2SC1678 Transistor 2.50, 2SC1306 3.30, 2SA699.85, TA7205P 3.00, 2SC828.50. Free list, Ora Electronics, Box 7548, Van Nuys, CA


Competent field and bench technician, 20 years experience; specialized on Zenith and RCA TV products, seeks to grow roots in a meaningful & secure position. University educated, teaching-writing experience, single, dependable, enjoys work, 39 years old. Reply to box no. 109.

#### Wanted

RIDERS MANUALS WANTED. Volumes I, II, III, IV and V or I-V in one volume. Please send price and condition. C. Kirsten, 1659 Kenwood Ave., Alexandria, VA 22302.

MOVING? BE SURE TO LET US KNOW YOUR NEW ADDRESS

## Perform a death-defying act.



Have regular medical check-ups.

Give Heart Fund American Heart Association



### FREE CATALOG **3000 ITEMS**

**INCLUDING** B&K. EICO. RCA. FLUKE, SENCORE. SIMPSON, HICKOK and LEADER

plus a complete line of tubes, tools and electronic supplies at prices you won't believe.

RADIO SUPPLY CO. INC. 855R Conklin St., Farmingdale, N.Y. 11735 Tel: (516) 752-0050

... for more details circle 123 on Reader Service Card





Pencil style. Safety light. Two heats — 20w and 40w. 6 tips, Unbreakable handle. 2 and 3 wire neoprene cords.



Pencil style. Safety light. Some operate at 40w, idle at 20w. 8 tip sizes. 2 and 3 wire neoprene cords.



See your distributor or write

#### **Enterprise Development Corp.**

5127 E. 65th St. . Indianapolis IN 46220 PHONE (317) 251-1231

... for more details circle 112 on Reader Service Card

#### READER SERVICE INDEX **ADVERTISER'S INDEX**

	105	Antler Antennas12
	106	Castle Electronics23
	107	Charous & Niebergall, Inc48
	108	Chemtronics, Inc14
ı	109	Dana Laboratories, Inc43
ı	110	Edsyn, Inc
	111	Electronic Book Club45
ı	112	<b>Enterprise Development</b>
ı		Corp48
l	113-	115 Fluke Mfg., John
	400	35, 37, 39
	123	The state of the s
	116	Co., Inc
	110	GTE Sylvania Cover 3
		General Electric
		Tube Div29
	117	Hunter Tools28
	118	Lampkin Laboratories, Inc18
	119	The state of the s
		Supply Co
	101	NESDA48
	102	PTS Electronics,
	100	IncCover 2, 1
		Platt Luggage43
ĺ	121	RCA Corp., Consumer Electronics Div
	122	Sencore, Inc
		Tech Spray
		Texas Tuner Service
		Triplett Corp.
		(for demo.)Cover 4
	104	Triplett Corp.
		(for info.)Cover 4
	126	Tuner Service Corp10
		Ungar, Div. of Eldon Ind7
	128	VIZ Mfg. Co11

This Index is furnished for the readers' convenience. However, the publisher can not guarantee its accuracy due to circumstances beyond our control

129 Weller-Xcelite Electronics

130 Zenith Radio Corp., Service,

Div. .....9

Parts & Accessories Div. ...4-5

## APPLIANCE



Thirteen Handbooks written in easy-to-under stand language by experts in the service field with illustrations and diagrams! Acclaimed by instructors and professionals alike! How to diagnose and repair air conditioners, refrigerators, washers, dryers, ranges, microwave ovens, dishwashers, vacuum cleaners, electrostatic air cleaners, RV gas appliances, hair dryers, motors, water heaters, coffeemakers, can openers, floor polishers, steam irons, food mixers, lawn care appliances, electric knives, electric and digital clocks and many others. Also fundamentals of solid state, setting up a shop, using test instruments and more. Only \$2.65 to \$4.90 ea.

#### SEND FOR FREE PRICE LIST

C & N. Dept. ET 5841 W. Montrose Avenue Chicago, Illinois 60634

.. for more details circle 107 on Reader Service Card

#### PLAGUED!! BY TOUGH DOGS?

Come on down to the Service Industry Convention and find how successful technicians solve problems.

August 16 - 20, 1977

Workshops for Technicians Thursday, August 18 Sheraton Twin Towers Hotel

- Video game servicing
- CB
- TV
- Tuner Repair
- Meet Manufacturer Service Managers
- Take the family to Disney World.


For Convention Information write: ISCET

1715 Expo Lane Indianapolis, IN 46224 317-241-8172

... for more details circle 101 on Reader Service Card

## In replacement parts nothing is foreign to us.





We know the problems in finding the right semiconductor replacements for imported TV, CB and other electronic equipment.

That's why we have a line of thick-film modules and ICs that will replace over 3,000 devices in 139 brands of foreign-made equipment.

And we've made them easy to find in two ways. One is through our new Module and IC Replacement Guide that cross references the original part number with


our ECG® semiconductor part number.

The other way we've made it easy is by making sure your local Sylvania distributor has access to a full stock of semiconductor replacements.

Pick up a copy of the replacement guide at your distributor today, so you'll be able to pick up all the parts you need in just one stop tomorrow.

**GII** SYLVANIA

Triplett
310 mini-VOM's
fit your hand
and your
wallet...





The high quality Triplett 310 is a little all-in-one VOM. This made in the U.S.A. VOM gets around a lot for half fare. It packs most of the features you'd expect to find only on a meter twice the size and price. It fits in your shirtpocket easily. The small size and its versatility is a boon to field servicemen as well as circuit designers, technicians, electrical maintenance engineers, and the price is right for vocational and hobbyist use.

A newly designed high impact, drop resistant case makes it practically indestructible . . . 20K ohms/volt DC and 5K ohms/volt AC ranges provide plenty of sensitivity for most applications . . . and, there's diode overload protection with a fused R X 1 ohm range. The single range selector switch is a real time saver for reading 0 - 1200 DC or AC volts, 0 - 20 megohms, and 0 - 600 micro-amps or 0 - 600 milliamps at 250 millivolts.

Comes complete with 42" leads, alligator clips, batteries and instruction manual. Accessories triple the versatility of a 310. Adding the Model 10 clamp-on ammeter allows you to measure AC currents easily with one hand.

visit your local distributor or Mod Center and shake hands with, a real bargain.

...for more details circle 104 on Reader Service Card ...for FREE demonstration circle 103 on Reader Service Card



TRIPLETT

BLUFFTON, OHIO 45817

**Triplett. The easy readers** 

