

The Best of Everything Has It's Price... Even Tuner Service!

The best tuner repair service ... that's our goal. You get only what you pay for even with tuner repair service. The price you pay at PTS is peanuts when you consider reliability and the standards of excellence we apply to every repair order. When you are comparing tuner service companies, price alone doesn't tell the story.

> SAME DAY SERVICE ORIGINAL OR SUPERIOR PARTS ONE YEAR LIMITED WARRANTY

We Repair Them All . . . Any Make Or Model . . . Color, Black & White, Tube, Transistor or Electronic/Varactor

DI PTS ELECTRONICS, INC.

THERE'S A PTS SEFVICENTER IN MOST MAJOR METROPOLITAN AREAS. CHECK THE LIST AT THE RIGHT FOR THE ONE NEAREST YOU!

Circle No. 102 on Reader Inquiry Card

PTS SERVICENTER GUIDE

MIDWEST

Home Office BLOOMINGTON, IN 47401 5233 5. Hwy, 37, P.O. 272 812:824-9331 CLEVELAND, OH 44134 5682 State Road 216-845-4480 KANSAS CITY KS 66106 Priam Lane, P.O. 6149 25 913-931-1222 MINNEAPOLIS, MN 55408 815-W. Loke 51., P.O. 8458 612-824-2333 51. LOUIS, MO 63130 8456 Poge Blvd., P.O. 24256 314-428-1299 DETROIT, MI 48235 12702 W. 8461 P.d. 13707 W. B-Mile Rd 313-862-1783 GRAND RAPIDS, MI 49501 1134 Wolker Northwest P.O. 1435 616-454-2754 CINCINNATI, OH 45216 TO Mine St. P.O. 16057 513-821-2298 MILWAUKEE, WI 53218 7211 Fond du Loc 414-464-0789 COLUMBUS, OH 43227 4005A E. Livingston 614-237-3820 INDIANAPOLIS, IN 46202 28 E. 14th S 317-631-155 DAVENPORT IA 52803 2024 E. River Dr. 319-323-3975 OMAHA, NE 66132 08 Dodge Street 402-558-1800 CHICAGO, IL 60659 5744 N. Western Ave 312-728-1800

SOUTH

ATLANTA GA 30318 1240 Techwood Drive N.W P.O. 93887 404-873-1787 404.873-1787 JACKSONVILE, FL 32210 18 Blanding Blvd., P. O. 7923 904.389.9952 WASHINGTON, DC Silver Spring, MD 20910 8880 Brookville Rd, 301:565-0025 301-565-0025 CHARLOTTE, NC 28225 726 Seigle Ave., P.O. 5512 704-332-8007 BIRMINGHAM, AL 35201 210 N. 9th 51., P.O. 1801 205-323-2657 MEMPHIS, TN 38118 MEMPHIS, TN 38118 3614 Longer Aves. P.O. 18053 901.365 1918 NORFOLK, VA 23504 3118 E. Princess Anne Rd. 804.625-2030 NEW ORLEANS Metolrie, LA 70004 3920A Airline Hury, P.O. 303 504.837.7569 TAMPA EL 33490 TAMPA, FL 33690 2703 \$ Mocdill, P.O. 14301 813-839-5521 NASHVILLE, TN 37214 2426 A Le n Rd 615-885-0688

NORTHEAST SPRINCFIELD, MA 01103 191 Chestnut, P.O., 3189 413/734/2737 PHILADELPHIA Upper Dorby, P.A.19082 1742-44 Stote R.G., P.O. 207 721:532.6609 PHTTSEURGH, P.A. 15202 9 257 River/uwa Ave, W. P.O. 4130 412/761/7648 E. P.ATESON, NJ 07407 158 Market St., P.O. 421 201/791-6380 BUFFALO, NY 14212 903 Sycamore St., P.O. 1241 716-891-4935 BOSTON Arlington, MA 02174 1167 Massachusetts Ave., P.O. 371 617-648-7110 BALTIMORE, MO 21215 SOS Stenstension Rd. 301-358-1186

PACIFIC


SACRAMENTO. CA 95841 43510 Auburn Bivd., P.O. 41354 916.482-6220 SAN DIEGO. CA 92105 5111 University Ave., P.O. 5794 714 280 7070 US ANGELES, CA 90033 4184 Posifik Way 213-266-3728 PORTLAND, OR 97213 5220 N.E. Sandy Bivd. P.O. 13096 503-282-9636 SEATTLE, WA 93188 988 Industry Dr. (8169, 28) P.O. 88831. Tukwilo Branch 206:575-3060 SAN JOSE, CA 95112 466 Reynolds Circle 408-289.1117

MOUNTAIN

DENVER Arvado, CO 80001 4958 Allison St. P.O., 672 303-423-7080 SATLAKE CHTV, UT 84166 1233 Wilmington Ave. P.O. 6218 801-484-1451 PHOCENIK, AZ 85009 2016 West McCbowell Rd. 602-278-1218

SOUTHWEST

LONG VIEW, TX 75601 110 Mopoz Rd, P.O. 7332 214-753-4334 OKLAHOMA CITV, OK 73106 3007 N, May, P.O. 60566 405-947-2013 HOUSTON, TX 77207 4326 Telephone Rd, P.O. 26616 713-644-6723



Circle No. 102 on Reader Inquiry Card

INDUSTRY REPORT

Zenith Eliminates Vertical and Horizontal Hold Controls in Late Model J-Line Chassis

Newly designed vertical and horizontal sweep sections with phase locked looped synchronization, a new high voltage arrangement, and elimination of horizontal and vertical hold controls are the new features in Zenith's late model J-Line receivers.

According to Zenith's service division, a new master scan oscillator operating at 32 times the horizontal frequency (503KHz) is beat down to the proper operating frequencies in the vertical and horizontal sections and is controlled by external phase-locked loop circuitry.

Advantages of the system, Zenith said, are better performance and greater picture stability through reduction of cochannel or adjacent channel interference, airplane flutter and ghosts.

In addition, Zenith reports, the horizontal and vertical hold controls are eliminated, although a factory adjusted horizontal oscillator will perform the horizontal hold control function.

Also new, Zenith said, is the horizontal output transformer—and, in the late model J-Lines, a revamped high voltage tripler section.

In the new circuit arrangement, three tertiary coils and their associated diodes successively amplify and rectify 10, 20 and 30KV spikes. The inductances of the tertiary coils and their distributed capacitance are important factors in developing the 30KV high voltage. The advantage of this system, Zenith said, is the elimination of capacitors in the high voltage system.

Electron Tube Market Tightening

On a worldwide basis the electron tube market should remain strong for the next five years. Additionally, while tube prices will escalate at the rate of 5 to 7 per cent each year, significant shortages now being experienced will continue.

At least that's the opinion of one world wide distributor-importer, Robert P. Grossman, president of Electron Tubes International. ETI is now introducing a new "Pro/Comm" line of electron tubes.

Grossman, who maintains an inventory of some 4 million (mostly imported) tubes at his Farmingdale, N.Y., headquarters and at other plant locations, said although certain facilities will maintain an inventory of some 500 tube types, "basically we should look at the top 200 types (in popularity) ... these types must be made available to the industry." Essentially, these types will cover some 3,000 consumer and industrial replacement applications, he said.

A fairly accurate feel for the tube business may be garnered simply by looking at some basic industry figures. According to Grossman, 15 years ago some 15 major electron tube manufacturers were in the business. Today there are "less than" half that number. "During this period, sales of electron tubes in the U.S. for the OEM and replacement market totaled over 300 million a year ... currently ... there are less than 100 million sold," he said.

However, some basic trends tending to indicate a strong tube market dollarwise during the next five to six years are the advent of video display games in the U.S. and the tendency of residents of comparatively underdeveloped countries to retain older home entertainment electronic devices such as television sets and tube type stereos.

Regarding video games, Grossman said he has discovered a tendency on the part of the viewing public to retain older type black and white television receivers, many of them tube types, for use with such video games.

Moreover, he said, "there are hundreds of millions of tube sockets in equipment manufactured over the past 10 to 15 years in sophisticated products such as hybrid color TV, tuners, scopes, instrument and test equipment ... these are expensive devices, and we shouldn't expect them to be scrapped for the sake of a tube replacement."

Tube quality and interchangability will increasingly become a more significant problem in the future as demand and supply, through the attrition of manufacturers, continue to decrease. This is one reason, Grossman said, why ETI plans to import only one high grade "industrial quality" product.

For instance, Grossman contends, the dual triodes—12AX7-12 AU7-12AT7—are generally listed as being interchangeable with the European made ECC83-ECC82-ECC81. These dual triodes were widely used in home entertainment and industrial applications. Yet the American made versions, Grossman said, were manufactured with a hairpin type heater as opposed to the coiled heaters in the European versions and subsequently produced higher hum and noise levels than the European versions.

Grossman, whose firm supplies OEM, distributor and supplement brands manufactured by American tube manufacturers, said with the Pro/Comm line the user will be assured of an industrial grade tube capable of a broader range on a type for type basis.

Summer CES Set for June 11-14 The sponsoring Electronic Industries Association says it expects some 800



ELECTRONIC TECHNICIAN DEALER LEADING THE CONSUMER AND INDUSTRIAL SERVICE MARKETS

MAY 1978, VOL. 100, NO. 5

Magnetism	
The role of coils, chokes and transformers in common circuits	
Servicing stereo	
Tips on alignment and troubleshooting modern receivers	26

RICHARD W. LAY Editor

DON W. MASON Managing Editor

ALFRED A. MENEGUS Publisher


> DAVID J. HAGELIN Associate Publisher

TOM GRENEY Publishing Director

> JOHN PASZAK Graphic Design

RONI SEGER Production Manager

LILLIE PEARSON **Circulation Fulfiliment**



On the cover: The first evidence many of us had of the forces of magnetism was gained from playing with an old 'horseshoe' magnet. Here-it is a symbol of magnetically-activated electronic components. (See 'Magnetism', page 20).

DEPARTMENTS

INDUSTRY REPORT	1
NEWSLINE	
FROM THE EDITOR'S DESK	10
LETTERS	12
SERVICE SEMINAR	14
BULLETIN BOARD	34
TEST INSTRUMENT REPORT	36
DEALERS SHOWCASE	.38
NEW PRODUCTS	40
CLASSIFIED ADS	
ADVERTISING INDEX	
READERS SERVICE	.57
TEKFAX	59

A HARCOURT BRACE JOVANOVICH PUBLICATION SABP

(EM

HARCOURT BRACE JOVANOVICH PUBLICATIONS. Robert L. Edgell, Chalrman, Richard Moeller, President/Treasurer, Lars Fladmark, Senior Vice President, Joe Bilderbach, Vice President, James Gherna, Vice President, George Glenn, Vice President, Thomas Greney, Vice President, Ezra Pincus, Vice President, Harry Ramaley, Vice President, Lois Sanders, Vice President.

ELECTRONIC TECHNICIAN/DEALER is published monthly by Harcourt Brace Jovanovich Publications. Corporate offices: 757 Third Avenue. New York, New York 10017. Advertising offices: 757 Third Avenue, New York, New York 10017 and 43 East Ohlo Street, Chicago, Illinois 60611. Editorial offices: 43 East Ohio Street, Chicago, Illinois 60611. Accounting, Advertising Production and Circulation offices: 1 East First Street, Duluth, Minnesota 55802. Subscription rates: one year, S9, two years, S15, three years, S19 in the United States and Canada. All other countries: one year, S20, two years, S35, three years, S45. Single copies: S1 in the United States and Canada; all other countries: 33. Second class postage paid at Duluth, Minnesota 55806 and at additional mailing offices. Copyright = 1978 by Harcourt Brace Jovanovich, Inc. All rights reserved. No part of this publication may be reproduced or transmitted In any form or by any means, electronic or mechanical, including photocopy, recording or any information storage and retrieval system, without permission in writing from the publisher. ELECTRONIC TECHNICIAN/DEALER is a registered trademark of Harcourt Brace Jovanovich, Inc. System, without permis Brace Jovanovich, Inc.

POSTMASTER: Send Form 3579 to ELECTRONIC TECHNICIAN/DEALER, P.O. Box 6016, Duluth, MN 55806

AVAILABLE NOW! ONLY \$ 5.90 MAY SPECIAL

ORDER NOW



- An invaluable Japanese to Japanese substitution guide for appromixately 3000 transistors.
 - * Covers the 2SA, 2SB, 2SC, and 2SD series * Introduction includes a guide
 - to understanding Japanese transistors.
 - A 90-page, 8%" by 11", soft cover book.



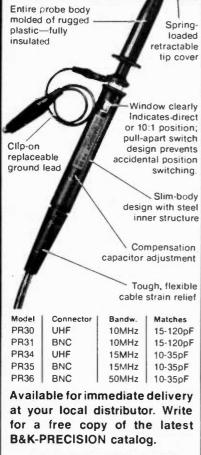
2SC1306 \$1.90 REG \$2.90 2SC1307 \$2.90 REG \$3.90 TA7205P \$1.90 REG \$2.90

> NO FURTHER DISCOUNT ON SPECIAL OFFER

Seeking Original Japanese Replacement Parts for CB, TV and Stereo Repair Use? 2SA ZSC 642/ 4 46 156 40 AN 315 7108 2SA 745R 4.90 256 529 .90 2SC 644 4 2SC 1060 1584 2SD 261 2SD 287 .40 2SC 60 AN 328 3 50 3.90 7109 .40 2SA 49 ΤA 25A 747 5.80 2SB 530 2SC 645 70 2SC 1061 2SA 52 59 1.40 2SC 1586 7.60 3.70 AN 348 3.70 TA 7120P 1.90 2SA 748 1.00 SUB 2SB 541 2SC 650 1.30 2SC 1624 1.30 2SD 288 1 40 AN 362 TA 7120PC 00 2SA 53 2.15 .59 2SA 750 59 2SB 531 3.40 2SC 665H 2SC 1080 2SC 1626 2SD 300 2SD 313 4.40 8.50 2SA 70 1.10 5.60 **BA 511** 2.90 TA 7122AP 1.90 1.10 2SA 755 2SA 101 1.60 2SB 536 1.60 2SC 668 2SC 1096 1.00 2SC 1628 1.10 BA 521 UPD8580 HA 1137 .90 60 1.30 TA 7124P .45 2SA 756 2SB 537 250 680 2.80 2SC 1098 2SD 314 9.50 3.70 .60 1.20 1.10 2SA 102 .59 2SC 1647 1.00 TA 7129P 1.90 2SA 758 2SC 681A 2SB 539 2SD 315 59 5.80 4.90 5.80 2SC 1111 3.40 2SC 1669 1.20 2.80 2SA 234 1.60 TA 7130P HA 1135 4 40 2SA 764 4.40 2SB 541 4.40 **2SC 684** 1.10 3.70 4.40 2SD 325 1.10 2SC 1114 2SC 1115 TA 7136P 1.30 2SA 235 1.00 2SC 1674 59 HA 1149 5.60 2SA 774 2SC 6938 2SB 554 59 2SD 330 2SA 240 .59 10.00 2SC 1675 2SC 1678 59 1.00 TA 7146P 90 4 20 HA 1151 4 40 2SA 777 1.00 2SB 556 4 90 **ZSC 696** 1.95 2SC 1116 4 90 2SD 341 5 60 TA 7150P 4.40 2SA 329 70 2.25 HA 1156 3.00 25A 794A 2SB 557 2SC 708 1.90 2SC 1116A 6.60 2SD 350 3.40 2SA 342 2SA 353 1.00 5.90 2SC 1679 4.25 TA 7159P 2.50 90 HA 1158 5.30 2SA 798 70 2S8 561B 70 2SC 710 45 2SC 1124 1.30 2SC 1681 2SD 352 TA 7200P 90 4.60 70 70 HA 1159 HA 1196 5.80 2SA 810 1.40 2SB 554 2SC 711 45 ZSC 1 1.40 2SD 356D 70 1127 1.10 2SA 377 2.00 2SC 1682 45 TA 7201P 4.60 2SA 814 2SC 712 4.90 **ZSB 566** .59 2SA 440 1.90 2.80 2SC 1161 1.90 2SC 1684 2SD 3570 1.00 TA 7203P 3.70 59 90 HA 1197 3.90 2SA 815 1.00 2SB 595 2SC 717 59 250 162 1.10 2SD 358 1.30 3.40 2SA 473 70 2SC 1687 70 TA 7204P HA 1201 1.50 2SA 816 2SC 727 2SB 596 .90 2SC 1166 59 2SA 483 .70 2SC 1688 70 2SD 359 1.00 TA 7205P 2.90 3 00 2.25 HA 1202 2SA 818 1.30 SUB 258 507 2SC 730 4.40 2SC 1167 6 60 250 360 1.20 TA 7310P 3.95 2SA 484 2.50 2SC 1708 59 HA 1211 25A 839 2SA 841 2SC 731 2SC 732 2SB 60 7.00 5.80 2SC 11708 6.60 2SD 361 2SA 485 2SA 489 2.15 2SC 1728 2SC 1730 1.00 TA 78005M 5.80 2.00 1.90 HA 1306W 3.70 59 59 2SC 11728 8.50 2SD 370 5.80 2SC TA 80056 1 60 59 HA 1312 3.90 2SA 844 59 250.733 59 2SC 1173 90 SUB 2SD 427 2SA 490 2SC 1756 1.40 TA 78012M 6.60 90 2SA 847 2SC 734 59 HA 1322 4 40 2SA 493 .59 2SC 183 59 2SC 1175 90 2SC 1760 59 2SD 3715 TA 78012P 2.80 1.90 HA 1339 4.40 2SA 850 59 2SC 184 2SC 281 59 2SC 735 59 2SC 1177 14.00 2SA 495 45 2SC 1765 8'80 2SD 380 7.60 TA 78015M 6.50 HA 1339A 25A 872A 59 2SC 738 59 1.20 4.40 2SA 496 59 2SC 1189 2SC 1209 2SC 1775 2SD 382 TA 78015P 1 10 1.40 5.80 45 HA 1342A 4.40 2SA 885 2SC 756 70 2SC 283 2.80 2SA 497 TBA 810SH 1.60 2SC 1816 3.90 2SD 388 3.40 3.70 HA 1452 2SA 908 2SA 913 SUB 2SC 2SC 756A 2SC 1211D 6,0 3.40 11.00 458 2SA 505 2SA 509 1.20 2SC 1846 70 2SD 3884 4.40 LA 1111P 2.50 1.20 2SC 284 1.20 2SC 763 59 2SC 1212A 1.40 TD 3505AP 8.5 2SC 1885 70 2SD 389 90 LA 1201 2.50 2SC 317 250 772 45 2SC 1213 70 2SA 525 70 20 2SC 1908 2SD 390 UPC 41C UPC 554C 2SE 59 1.00 370 2SC 773 2SC 1215 70 LA 1221 2 80 2SA 530 2SA 537A 2SC 352A 70 2 50 2SC 1909 1 30 390 2SD 424 8.50 LA 1364 4 40 2SB 22 2SC 353A 2 50 2SC 774 2 00 2SC 1222 45 6.50 2.25 2SC 1913 1 20 5 60 2SD 425 **UPC 555H** 2.25 2SB 54 2SC 775 LA 3300 3 00 1.95 2SC 1226A .00 2SA 539 2SA 545 59 59 2SC 367 90 2SC 1945 2SD 426 UPC 566H 1.60 4.60 LA 3301 3 00 2SB 55 **5**9 45 2SC 369 59 2SC 776 2 65 2SC 1237 4.25 .59 UPC 575C 2SC 1951 1.10 2SD 427 3.00 2.80 LA 4030 2SB 75 2SC 371 2SC 777 3.50 2SC 1239 3.90 340 UPC 576 UPC 577H 2SA 561 59 2SC 1957 20 2SD 525 1.60 3.70 LA 4031P 3 00 2SA 562 2SB 77 45 2SC 372 45 2SC 778 3 60 2SC 1279 .70 59 2SC 1969 4.90 250 526 1 10 LA 4032P 2SB 173 2SC 373 2SC 781 2.90 3.40 45 45 2SC 1306 2SA 564A 59 2SC 1973 2SC 1974 10 2SD 555A UPC 592H2 1.60 6.60 2SB 175 LA 40516 3 70 2SC 783R 3.90 2SA 565 45 2SC 374 59 70 3.60 2SC 1307 UPC 1001H 1 10 1 90 2SD 610 1.90 LA 4400 3.70 2S8 176 45 2SC 377 2SC 784 59 2SC 1310 59 4 40 90 SG 613 (TV) 2SA 566 340 2SC 1975 5.95 UPC 1008C 7.00 59 LD 3120 2 50 2SB 178 2SA 606 70 2SC 380 59 2SC 785 59 2SC 1312 2SC 2028 UPC 1016C 1 60 00 M 5111AP FET 2 80 2SB 186 2SC 381 2SC 789 1 0 0 2SC 1313G 59 59 2SA 607 1 60 2SC 2029 3 90 UPC 1020H .70 M 5112 2SB 187 2SC 793 2 80 2SC 1317 45 7.00 2SA 624 2SA 627 45 2SC 382 59 2SC 2076 UPC 1025 UPC 1026C 4.40 59 2SK M 5115PB 4.90 2SB 202 1 60 2SC 383 2SC 387A 90 2SC 799 3 6 0 2SC 1318 45 3.60 2SC 2091 2.80 2SK 23 1.10 M 51513L 7.60 2SB 220 2SC 1325A 4.90 254 628 70 59 2SC 802 2SC 2092 2SC 2098 2SK 30 UPC 1032 2.25 59 3.90 70 M 5152L 2.50 2SB 303 59 2SC 388A 1 00 2SC 1327 UPC 1156 2SA 634 **SUB 2SC 799** 70 4.90 2SK 33 1.10 M 51841P 2.80 2SB 324 70 2SC 394 2SC 1330 70 2SC 815 2SK 34 2SK 40 2SA 640 59 70 59 59 1.10 UPC 1152H 2SD M 5320 OF 2 25 2SA 643 2SA 653 2SB 337 1 60 2SC 403 50 2SC 828 2SC 1335 70 PLL 01A 4 8.80 70 M 5327 3P 2.80 2SC 430 2SC 454 2SB 346 70 90 2SC 1342 59 2SC 829 2.80 2SD 16 5.90 2SK 41 1.10 M 53274P 8.80 258 367 2SC 1344 59 1 50 2SA 659 59 2SC 830H 5.90 2SD 28 2 50 SN 7400 59 2SK 49 19 60 8.80 M 54730 P 2SA 661 2SB 368 2.15 2SC 458 59 59 2SC 838 59 2SC 1345D 59 SN 7490 2SD 72 1.10 2SK 58 3.60 M 53393 2SC 460 70 7.60 2SB 379 2SC 1346 2SA 663 4 90 2SC 839 59 2SD 75 2SK 61 1.40 2SB 381 2SC 1347 20 STK 011 7.60 DIODES 2SA 666 2SC 461 59 250 867 4.25 2SK 68 SU8 2SD 187 STK 014 SUB 2SB 415 2SC 478 1 10 2SC 870 250 1358 5.90 2SA 672 .59 70 2SD 77 90 3SK 22Y 2.55 IS 84 .60 **STK 015** 2SB 400 6.60 2SC 1359 59 254 673 59 2SC 481 1 60 2SC 871 59 2SD 81 25 70 3 00 2.25 IS 188 3SK 35 STK 0168 STK 022 8.50 1.00 2SB 405 59 2SC 487 2SC 897 2SC 1360 2SA 678 1.50 3 40 45 70 2SD 90 1.60 3SK 37 3.00 IS 332 2SB 407 1 40 2SC 484 2SC 1362 59 11.00 2SC 898 4 40 2SD 91 1.60 2 25 15 953 25 2SA 679 3SK 39 STK 032 14.00 70 2SB 411 SUB 25C 756 250 900 45 2SC 1364 IS 1007 45 **SUB 2SA 744** 2SD 92 1 90 3SK 40 2.25 STK 435 2SC 1377 4.90 8.50 DISC B R 2SC 485 1.60 2SC 923 45 2SD 93 2 80 4 40 2.50 **FS 1209** 45 3SK 41 2SA 680 59 **STK 437** 9.80 2SC 1383 2SB 415 59 2SC 486 2SC 929 45 IS 121 45 SUB 2SA 744 61 2SD 118 3SK 45 2.50 STK 439 11.00 2SB 434 2SC 493 2SC 930 45 2SC 1384 59 20 3 90 2SD 130 1 20 3SK 48 3SK 49 5.90 IS 1555 25 STK 502 2SC 1396 8.80 2SA 682 258 435 10 1.50 1.40 2SC 495 2SC 941 59 2SD 141 140 IS 1588 25 25 2 50 STK 503 9.60 110 2SA 683 70 70 2SB 440 1 00 2SC 497 1 60 2SC 943 70 2SC 1398 2SD 147 2 00 MK 10 2.00 IS 1885 TA 7027N 2SA 684 2SB 449 2SC 1400 59 2SC 509 45 1 60 20 2SC 945 2SD 143 2 80 15 2076 25 TA 7045M 3.00 2SA 695 2SC 515A 2SC 517 2SC 959 2SC 971 2SC 1402 4.90 70 2SB 461 1.20 1 40 IC IS 2093 45 2SD 178 1 10 TA 7054P 2.50 2SA 697 2SB 463 250 1403 4 90 70 3 95 1.00 2SD 180 2 50 IS 2473 25 AN 203 TA 20556 3.00 2SA 699A 2SC 1407 90 2SB 471 90 1.60 2SC 535 2SC 982 90 2SD 187 IN 34 25 59 59 AN 211 2.50 .60 TA 7060F 2SA 705 70 2SB 472 2 80 2SC 536 2SC 98 1 00 2SC 1419 1.10 59 2SD 188 3.00 AN 2140 AN 217 3.00 IN 60 25 2SA 706 2SC 1444 TA 7061AF 1.90 2SB 473 2 80 1.20 2SC 537 59 2SC 984 90 2SD 201 3 40 1001 40 .90 TA 70678 .90 2SA 715 140 2SB 474 2SC 538A 250 994 3.90 2SC 1447 1.60 .00 10010 60 2SD 205 1.40 AN 234 4 90 TA 7063P 2SA 719 59 2SB 481 2SC 936 2SC 1448 1.60 1.60 5 90 4 40 1 20 2SC 562 70 340 2SD 213 AN 239 V068 40 7.00 TA 7064P 90 2SC 1449 2SC 1451 2SC 1452 2SA 720 59 256 497 1.00 250 563 1 10 2SC 1000BL 59 1.00 V06C 40 2SD 217 AN 240 2.15 TA 7066P 2SA 721 2SA 725 2.00 2SB 50 2SC 1012 1 50 2 25 59 2SC 605 2SD 218 2SD 220 7SD 223 3 40 2 50 1 90 AN 241 AN 245 AN 247 1 60 2 80 WZ 050 45 TA 7074P 4.90 .60 59 2SB 509 1 60 2SC 619 5.9 2SC 1013 1.10 WZ 052 4 4.90 4.90 4.90 3.00 TA 7075P TA 7076P TA 7089P 59 2SA 726 2SB 511 2SC 620 2SC 1014 10 2SC 1475 140 45 10 59 WZ 061 4.40 2SA 733 2SC 14785 70 2SC 1017 AN 264 AN 274 59 2SB 514 1.90 2SC 627 2 25 1 40 2SD 224 1.90 2.00 WZ 070 45 2SC 1509 2SA 738 2SB 523 2SB 5260 2SC 631 2SC 632A 2SC 1018 2SC 1030C 1 20 1.10 2SD 226 1 60 70 WZ 075 45 .00 90 45 3.40 TA 7092P 4.90 2SC 1567 1 10 1.10 2SA 740 2 65 .30 2 80 250 227 45 AN 2778 240 TA 7102 5.80 WZ 081 45 2SC 1567A 2SA 743A 1.60 2SB 527 1.60 2SC 634A .59 2SC 1047 70 2SD 234 1.00 AN 288 6.60 WZ 192 45 TA 7106P 4.90 PRICES MAY CHANGE WITHOUT NOTICE COD ORDERS WELCOMED Less than \$500 no deposit required WZ 260 45 Minimum order \$5.00 Ohio residents add 4% sales tax. Arid \$1.00 postage and handling Duantity discount prices. Ask. For Dur Complete Price List. Manufacturer inquiries Welcomert IMMEDIATE DELIVERY WITHIN 48 HOURS ON ALL TRANSISTORS IN STOCK ALL PARTS GUARANTEED AGAINST FACTORY DEFECT TOLL FREE TELEPHONE FUJI-SVEA ENTERPRISE a Division of Fuji-Svea Incorporated Nationwide 800/543-1607 LOCAL 513/874-0220 Dept. ET Ohio 800/582-1630 874-0223 P.O. Box 40325 Cincinnati, Ohio 45240 Hours: Mon.-Fri. 10-7 Sat. 11-5 Telex · 21-4732

New Slim-Body scope probes from B&K-PRECISION ...cost effective and really rugged!

B&K-PRECISION's new line of 10:1/ direct scope probes is designed to be compatible with most scopes available, up to 50MHz. All are rated at 500Vp-p. B&K-PRECISION slimbody probes range in price from \$25-\$35.





Circle No. 107 on Reader Inquiry Card 4 / ET/D - May 1978 exhibitors to fill more than 400,000 feet of floor space at Chicago's McCormick Place for the annual Summer Consumer Electronics Show (CES).

Exhibitors already lined up for the summer event include 250 high fidelity related manufacturers, 75 from the TV and video area, 300 radio, audio and compact type exhibitors, 200 auto sound, CB and telephone exhibitors, and some 100 personal computer, calculator and watch exhibitors.

An EIA spokesman said attendance is expected to match last year's 50,000 figure.

According to a news release, completely new to the show will be afternoon retail workshops covering such areas as advertising and promotion, in-store display, financial management, and salesman and service technician training.

In addition to McCormick Place, the CES will also house exhibit areas in the nearby McCormick Inn and the Pick Congress Hotel.

Electro '78 Expects 25,000

Some 25,000 engineers, scientists, technicians and manufacturers are expected to attend the three-day Electro/78exhibition in Boston May 23-25.

The counterpart of WESCON, which alternates each year between Los Angeles and San Francisco, and MID-CON, which fluctuates between Chicago and Dallas, Electro 78 will feature state of the art electronics technology and products.

These shows, coupled with NEW-COM (coverage of which will appear in the July issue of ET/D) are critically important to the consumer and industrial service and design markets in that much of the new test equipment that will be showing up in shops and plants in the near future is unveiled for the first time.

Electro's theme this year is "Look Ahead" and seminars such as "high density packaging in equipment design," "bridging the gap between analog and digital electronics," and "microprocessor applications in instrumentation" are scheduled for Boston's Hynes Auditorium.

Keynote speaker for the event will be Bernard Gordon, president of Analogic Corporation.

CB Import Tariffs: Too Little Too Late?

Conspicuous by its absence in a recent Electronic Industries Association news release on CB was the word "profit." Under the headline, "1977 A Big Year for CB License Applications," was a rather unemotional story indicating that CB license activity in 1977 had dropped off from the more than 5 million issues in 1976, though not by much.

That's why the Administration's recent move to impose stiffer tariffs on CB imports by most standards would be con-



Richard W. Lay, Editor (Chicago)

Don W. Mason, Managing Editor (Duluth)

Alfred A. Menegus, Publisher (New York)

David J. Hagelin, Assoc. Publisher (Chicago)

Tom Greney, Group Vice President (Chicago)

John Paszak, Graphic Design

Roni Seger, Production Manager

Lillie Pearson, Circulation Supervisor

Gene Bailey, Reader Service

Dawn Anderson, Classified Ad Mgr.

Please submit editorial manuscripts to: Editor, ET/D, 43 East Ohio St. Chicago, III., 60611

ADVERTISING SALES

Please send all advertising material to: ET/D, Production Mgr. 1 East First Street Duluth, Minn. 55802 (218) 727-8511

East Region Alfred A. Menegus 757 Third Avenue New York, N.Y. 10017 (212) 888-4382

Midwest Region David J. Hagelin 43 East Ohio Street Chicago, III. 60611 (312) 467-0670

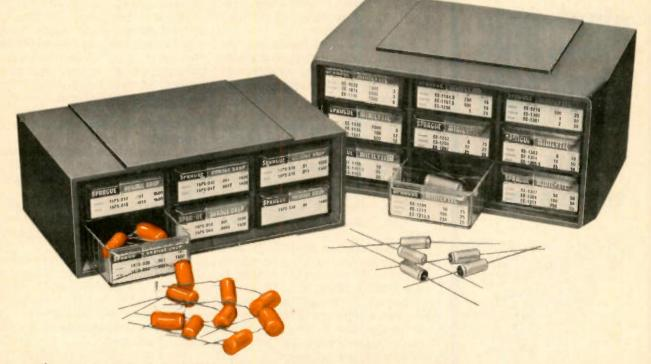
South/West Region Chuck Cummings 613 N. O'Connor Irving, TX 75061 (214) 253-8678

HEL

HARCOURT BRACE JOVANOVICH PUBLICATIONS

Robert L. Edgell, *Chairman* Richard Moeller, *President/Treasurer* Lars Fladmark, *Senior Vice President* Joe Bilderbach, *Vice President* James T. Gherna, *Vice President* George A. Glenn, *Vice President* Thomas Greney, *Vice President* Ezra Pincus, *Vice President* Harry D. Ramaley, *Vice President* Lois Sanders, *Vice President*

Reach for Sprague parts instead of running for them.



Now it's easy for you to build and maintain a practical-sized inventory of capacitors, resistors, transistors, diodes, and switches for service work.

You don't have to buy huge quantities of electronic components to keep on hand the parts you need. With these assortments, you'll save valuable time by having replacement parts within an arm's reach.

All assortments come in 6- or 9drawer attractive, durable, compact, blue plastic cabinets. Prelabeled drawer fronts identify contents of each drawer. Clear plastic drawers are compartmentalized with adjustable dividers, letting you check your stock in seconds. And you pay for the components only ... time-saver cabinets are yours at no extra cost!

Component	Assortment Number	Number of Components	Number of Ratings/Types	Net Price
Aluminum Electrolytic Tubular Capacitors	KE-10	25	18	\$18.30
Aluminum Electrolytic Tubular Capacitors	KE-11	61	27	44.79
Aluminum Electrolytic Tubular Capacitors	KE-13	18	18	29.19
Aluminum Electrolytic Tubular Capacitors	KE-14	18	18	29.45
Vertical-mounting Tubular Electrolytic Capacitors	KE-16	27	18	16.05
Vertical-mounting Tubular Electrolytic Capacitors	KE-17	61	27	29.90
Miniature Aluminum Electrolytic Tubular Capacitors	KE-19	27	18	13.29
Miniature Aluminum Electrolytic Tubular Capacitors	KE-20	61	27	29.90
Dipped Tubular Radial-lead Film Capacitors	KF-10	80	15	34.17
Dipped Tubular Radial-lead Film Capacitors	KF-11	104	21	46.50
Dipped Tubular Radial-lead Film Capacitors	KF-13	49	10	35.52
Dipped Tubular Radial-lead Film Capacitors	KF-14	20	11	13.92
Dipped Tubular Radial-lead Film Capacitors	KF-16	20	9	13.59
Dipped Tubular Radial-lead Film Capacitors	KF-18	96	13	37.44
Dipped Tubular Radial-lead Film Capacitors	KF-19	136	18	61.56
Mylar-sleeved Axial-lead Film Capacitors	KF-21	45	17	20.55
Polypropylene/Polycarbonate Film Capacitors	KF-28	43	20	38.91
Ultra-miniature Single-ended Film Capacitors	KF-30	115	23	29.25
Film-wrapped Tubular Film Capacitors	KF-31	52	26	59.66
General Application & High-K Ceramic Disc Capacitors	KC-20	110	18	23.40
General Application & High-K Ceramic Disc Capacitors	KC-21	167	27	28.80
Temperature-stable Ceramic Disc Capacitors	KC-22	85	18	18.63
Dipped Radial-lead Mica Capacitors	KM-10	28	14	7.80
Radial-lead Solid Tantalum Capacitors	KT-10	70	16	39.45
Carbon-film Resistors, 1/4 Watt	KR-10	130	23	13.00
Carbon-film Resistors, 1/2 Watt	KR-15	127	24	12.70
Zener Diodes, One-Watt	KS-20	37	18	31.45
Small-signal and Power Transistors	KS-25	40	27	80.94
Toggle & Push-button Switches	KX-11	18	18	40.69

65-8102

See these assortments at your Sprague Distributor today...or...write for Assortment Brochure M-946A to Sprague Products Company, 65 Marshall St., North Adams, Mass. 01247.

SPRAGUE PRODUCTS COMPANY Distributors' Division of Spraque Electric Co.

AMERICA'S PRIME SUPPLIER OF ELECTRONIC PARTS

Circle No. 140 on Reader Inquiry Card



Prices subject to change without notice.

J electronic short cuts

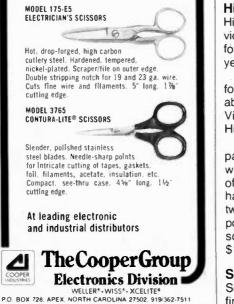
Wiss[®] Shears & SNIPS



On the bench or assembly line, in service kits or the hands of skilled technicians, experimenters, and hobbyists, you'll find these Wiss shears, scissors, and snips keeping company with the best electronic hand tools in the business. And no small wonder:

MODEL 1570 QUICK-CLIP®

SPEED CUTTERS (above) Fit palm of your hand. Spring-action, selfopening blades. Sturdy, lightweight. Delrin[®] frames. Replaceable stainless steel blades. Ideal for fine wires and filaments. 4 %⁻¹ long. 14^a cutting edge.



Circle No. 110 on Reader Inquiry Card

sidered good news.

But you have to wonder, at this stage of the CB game, if the move might not amount to too little too late.

What President Carter's tariff adjustment amounts to is to increase the 6 per cent rate to 21 per cent, immediately. This rate will remain in effect for one year at the end of which time it is scheduled to drop to 18 per cent and then to 15 per cent a year after that.

According to White House sources, the "moderate" moves by Carter will enable U.S. companies to compete with foreign imports while working off excess inventories.

Zenith to Rely on New Picture Tube and Chassis To Stem 1977's Low Financial Results

Zenith Radio Corporation, which last year moved its module/chassis operations to foreign shores and laid off about one-fourth of its U. S. workforce (SEE ET/D,11/77),has reported a \$4.7 million loss.

The loss, which amounted to 25 cents per share accrued as operating income for fiscal 1977, fell from \$41.4 million in 1976 to \$19.8 million.

However, Zenith said, "reductions in overhead and personnel expenses are expected to lower Zenith's costs by an amount approximating \$10 per color television receiver produced."

In addition, Zenith said it is expected to begin quantity distribution of its newly designed K-line chassis (introduced this month), which will house its new 25-inch and 19-inch, in-line color picture tubes, sometime during the second half of 1978.

In another move, Zenith is reported to have completed an arrangement with K-Mart stores to supply a line of color and black and white sets of various sizes carrying the Zenith name, but unavailable to other sizes.

Hitachi in with New VCR Offering

Hitachi has unveiled its Model VT 4000 video tape recorder which is scheduled for introduction in this country later this year.

While U.S. pricing plans remained foggy, the unit is retailing in Japan for about \$980, some \$80 less than another Victor made unit previously marketed by Hitachi there.

The VT 4000 is designed to be compatible with Matsushita's VHS format, which has garnered most of the support of U.S. television manufacturers who have entered the VCR game. It is a two-hour maximum tape format—and a portable color television camera to be sold with the unit is being priced at \$1,000 in Japan.

Sony's Earnings Off

Sony Corporation is saying its reported first quarter earnings drop of 50 per cent

is largely based on the plunge of the value of the U.S. dollar compared to the Japanese Yen.

Earnings for the fiscal period ending January 31 were \$23.5 million, or 11 cents per share of common, compared with some \$46.6 million a year earlier.

However, the company also said its television set sales, which accounted for 31 per cent of total sales, were down 4.2 per cent during the first quarter. Video tape recorder sales, on the other hand, were reported up 52 per cent and a company official reported that Sony hopes to double production of VCRs this year to about 600,000 units.

TV Repair Licensing Probe Stopped

The Federal Trade Commission has given up its investigation of state licensing practices of television-radio repair shops.

According to a commission spokesman, "Several states have rejected licensing and there appears to be a trend against it."

The commission's probe was begun in 1975 when an FTC economic analysis concluded the regulation of TV repair shops in California and Louisiana increased consumer costs without providing any substantial safeguards against improper practices.

It was also noted that only seven states currently license television and radio repair persons, fewer than when the investigation was begun three years ago.

GTE to Make TV Parts for Algerian Plant

General Telephone and Electronics Corporation, the parent of GTE Sylvania, has announced receipt of a \$35 million contract from Algeria for the manufacture of television components.

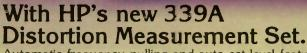
The components, CRTs, tuners, speakers, transformers, semiconductors and printed circuit boards, will be used in the making of black and white television receivers at a new Algerian home entertainment manufacturing facility.

Eventually, a GTE spokesman said, the plant will make color televisions, car radios, phonographs, cassette players, and outdoor antennas.

Video Recorders: Changing America's Habits?

And finally, this quote from a recent *Wall* Street Journal article: "The video recorder is seen by many analysts as more than just a hot product. Like the television set itself, it bears the seeds of radical change in the way people spend their leisure time. Industry analysts say that because the machine releases viewers from TV schedules, it will greatly affect television viewing habits over the next decade." **ETD**

SPEED transceiver, audio or broadcast testing...



ORTION MEASUREMENT SE

()

Automatic frequency nulling and auto set level features of the 339A speed your total harmonic distortion measurements (THD). And true-rms detection means accurate measurements as low as 0.0018% (-95 dB) from 10 Hz to 110 kHz. Just select the frequency of the built-in oscillator and the 339A's "tum signal" indicators show you how to make the proper range settings. Whether you're testing transceivers, sophisticated audio equipment or broadcast performance, here's how the 339A, priced at \$1900*, can help you make quick and accurate measurements.

Transceiver testing. Automatic setting of the 100% reference level over a 10 dB input range means fewer critical adjustments, saving you a considerable amount of test time. And true-rms detection lets you accurately determine thermal noise and harmonic components in making SINAD measurements.

Audio testing. In addition to the time-saving convenience of auto set level and auto null, you have the benefits of a built-in tracking oscillator. This means you have a low-distortion source for testing high-quality audio equipment and you tune one instrument instead of two. **Broadcast compliance testing.** An AM detector, 30 kHz low-pass filter, switchable VU meter ballistics, and a+2 to -12 dBM (600 Ω) meter scale let you quickly isolate the cause of out-of-limit readings. And they reduce your set-up time when checking your equipment for compliance with operating regulations.

Contact your local HP field engineer for further details.



For a separate low-distortion oscillator, investigate HP's new 239A, priced at \$575. Like the built-in oscillator of the 339A, it provides less than -95 dB THD over the audio range. And it includes a calibrated output attenuator. For details contact your local HP field engineer.

197/5.4

* Domestic U.S.A. price only



1507 Page Mill Road, Palo Alto, California 94304

For assistance call: Washington (301) 948-6370, Chicago (312) 255-9800, Atlanta (404) 955-1500, Los Angeles (213) 877-1282

Circle No. 123 on Reader Inquiry Card

NEWSLINE

HIGH POWER TRANSISTOR DEVELOPED BY GE. As reported by GE's research and development department, General Electric has developed "the world's most efficient high power transistor, capable of switching 400 volts and up to 350 amperes on and off in less than a microsecond." And the transistor can be activated with only onetenth of an amp. The first application of the new transistor will be in two electric prototype cars that GE is producing under a government contract. Not only is the new unit expected to make the GE car cheaper to operate, a Department of Energy official in Washington said that the new transistor will allow longer life for the car's batteries. The two electric cars are scheduled for delivery in the spring of 1979.

RCA'S FIRST QUARTER BEST IN HISTORY. RCA achieved the best first quarter in history in 1978 -- up 13 percent in earnings and 10 percent in sales over the same period a year ago. It was the fifth consecutive quarter of record earnings. Net income for three months ended Mar. 31, was \$54.9 million, or 72 cents a common share. Edgar H. Griffiths, president and chief executive officer, said the record was achieved despite the impact of a severe winter, energy cutbacks caused by the coal strike and a decline in earnings by the National Broadcasting Co. The seven operating units of the company earning record profit were: Hertz Corp., RCA Records, Coronet Industries, Oriel Foods Group, Solid State, Commercial Systems and Picture Tubes.

HY-GAIN DECLARED BANKRUPT. After operating for several months under Chapter 11 of the Bankruptcy Law -- but failing in an attempt to get necessary funding -- Hy-Gain Electronics Corp. has been declared bankrupt. Now the four lender banks -- Citibank, Citibank International, Security Pacific National, and Columbia Union National -- can start to sell the CB company's assets to try to get back as much as possible of the \$23 million owed. In addition, the company owed about \$7 million in unsecured debts. Liquidation value of the firm's assets has been estimated at from \$6 to \$10 million.


MAGNAVOX IS NOW HIGHLY PROFITABLE. The annual report of North American Philips, parent firm to Magnavox, indicates that it took just one year for North American Philips to convert Magnavox from an unprofitable firm to a money-maker. The major improvement in profitability came in the area of consumer electronics. Sales in that area last year rose 14.4% to \$569.3 million.

DUTIES IMPOSED ON JAPANESE TV IMPORTERS. Antidumping duties of \$46 million have been imposed on importers of Japanese television sets shipped to this country in the years 1972 and 73. Action is a result of a 1971 finding that the sets were dumped in the U.S. at prices below fair market value. The U.S. Treasury is trying to eliminate a five-year backlog of actions. Now, they're working on the years past 1973. Since last July, of course, a Japanese-U.S. accord restricts Japanese imports.

New SIMPSON Dual-Trace

15 MHZ DUAL TRACE DECILLOSCOPE

with triggered sweep. Reliable, versatile and easy to use. It's your best scope buy.



model 452

 For design, development and service of digital circuitry, communications, audio, TV equipment . . . in lab, shop or field.

impson

6

- Differential vertical amplifier stages provide wide DC to 15 MHz bandwidth with smooth rolloff useable thru 27 MHz.
- Reliable integrated circuitry, allsolid-state (except CRT)
- Triggering-internal, external, TVV, TVH, VITS
- Automatically shifts between CHOP and ALTERNATE as you change sweep time.

- 24 nanosecond rise time
- Front-panel X-Y operation, dual matched vertical amplifiers.
- Displays CH A, B, A&B, A + B, A-B
- 0.5V peak-to-peak 1kHz square wave calibrator
- Voltage-calib rated vertical and horizontal inputs (eleven steps in 1-2-5 sequence)
- X5 magnification
- Human-engineered front panel controls

See Your Local Electronics Distributor or Write for Bulletin T-837.



SIMPSON ELECTRIC COMPANY 853 Dundee Avenue, Elgin, Illinois 60120 (312) 697-2260 • Cable SIMELCO • Telex 72-2416





Check logic including countdowns and PLL

Display composite video and AGC pulse

Display op-amp input/output, A/D





Check phase shift and distortion in amplifiers

FROM THE EDITOR'S DESK



As you read this, the editorial staff of ET/D will have just returned from the 1978 version of the New Communications (NEWCOM) show in Las Vegas, Nev. (A full report will be carried in the July issue of ET/D). Next month, we will be visiting the Summer Consumer Electronics Show in Chicago, a report of which will be carried in an upcoming issue, also.

Combined with the three regional industry gatherings (WESCON, MIDCON, and ELECTRO), and the annual meetings of the service industry's two national associations, NATESA and NESDA, these gatherings form the backbone of ET/D's communications link with the electronics industry itself.

Visits to these yearly meetings, ranging as they do from coast to coast, north to south, do not, I assure you, constitute travel for travel's sake.

Rather, this is where we are able to keep our fingers on the pulse of what is happening *now*. At such meetings we are able to talk face-to-face with the owners, the sales reps, even the design engineers of all of the vast array of electronic products and test equipment that is coming into the market and that you—our readers—ultimately will play such a vital role in either accepting or rejecting.

Such meetings, of course, allow us to keep you abreast of the very latest technological developments concerning new test gear and serviceable consumer electronic components. But they also allow us to give you a better insight into how your service business profession may shape up in just a few short years.

Such industry trade shows also serve another purpose—and a very important one—from ET/D's point of view. They allow us, the editorial staff of ET/D, to interface with the manufacturers on a one-to-one basis so that we may tell them exactly what is on your mind as you tell it to us.

This is one reason I consider it very important that ET/D not only relate to you with our editorial feature articles and new product information, but equally important is the fact that it is in your interest to "get through" to ET/D, to let us know what you think through your letters to the editor.

In this way, the staff of ET/D is able to be in a position to keep all of the industry leaders more aware of your concerns and wishes in areas such as new test equipment you would like to see, what types of servicing help you may need, what particular kinds of problems you may be experiencing, etc.


I guess what I am trying to say in a roundabout way is that we at ET/D are eager to hear from all of you who read our pages and we encourage your letters. In this way not only will we be able to understand your problems better, but we'll be in a better position to let your feelings be known directly to those in the electronics industry who can really do something about it ... the manufacturers themselves.

Sincerely

Richard M. Lay

Get your fastening act together with Mallory-Richco.

Clamps, clips, wire saddles, spacers, cable hangers, circuit board supports, guides and dozens of other accessories. Your Mallory distributor has them. Packaged the way you want them. See him soon. Or contact Mallory Distributor Products Company, a division of P. R. Mallory & Co. Inc., Box 1284, Indianapolis, Indiana 46206. (317) 856-3731.



Circle No. 127 on Reader Inquiry Card



Capacitors • Controls • Fastening Devices • Resistors • Security Products • Semiconductors • Solderless Terminals • Sonalert® Signals • Switches

LETTERS

WANTS NEW EMPLOYER

According to your magazine and U.S. News & World Report there is a shortage of electronic technicians. I have been operating my own television and radio repair service for about fifteen years and would like to become employed by someone else.

If you can supply me with some names of companies that are in need of technicians, I will appreciate it very much.

Donald E. Simmons R.R. No. 2, Box 329 Harrisburg, Illinois 62946

NEEDS HELP

I am trying to locate a tube tester chart for a Century tester Model No. FC-2, also for a Superior tube tester Model No. TV-11. I would appreciate any information I could get. If someone has such charts, I would appreciate their address.

Wesley J. Wimes, Sr. 123 Lebanon St. Springfield, MA 01109 The recent inquiry of Mr. Edward Scribner in your February issue about repair and parts for his voltmeter has prompted this letter. Could you possibly provide me with any information concerning parts and/or repair of a Paco Model S-55 oscilloscope. I understand this was a division of Precision Apparatus Co., Inc. of Glendale, N.Y. Any information will be appreciated. Carl V. Allen R.D. #3 Corry, Pa. 16407

I am in need of the complete name and address for the company that manufactures the General Instrument tuners for television receivers. Thank you for whatever help you can provide. Paul Capito 637 W. 21st St. Erie, Pennsylvania 16502

We are very pleased that you have begun to put back into the magazine some articles on TV servicing. There are so many innovations—including shortcuts and how to service modular and new type circuits in TV—in the past years. For too long ET/D had all but stopping printing easy to understand service techniques on TV equipment. The long drawn out theory and circuit articles are of little help. Articles like those in recent issues by Bernard Daien and Paul Shih, written in easy-tofollow-and-understand style is what is needed. More of the same, please. Keep up the good work. I. Isenberg

428 W. Roosevelt Blvd. Philadelphia, PA 19120

A CORRECTION

E in

E feedback

EDITOR'S NOTE: In response to reader questions concerning typographical errors in the January 1978 issue of ET/D (Looking Into Industrial Electronics), the following corrections are being printed.

Readers who are saving their copies may paste the corrected versions over the original version.

Correction to Page 23, column 1, last paragraph, where copy was garbled: "Now we have the ideal amplifier, high input impedance, low output impedance, stability, low distortion, good bandwidth, exact gain, immunity from line voltage changes and temperature changes. The operational amplifier differs only in that it has several stages of gain, and one output terminal (instead of two, as in the true differential amplifier). Let's see what we can do with our "op amp" now that we have made it.

E out

Technicians-RCA Flameproof Film Resistors simplify your replacement problems.

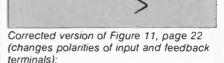


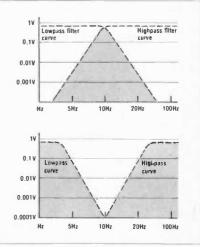
More and more technicians are switching to RCA Flameproof Film Resistors. Here are 5 important reasons why:

- Many of today's circuits require flameproof resistors.
- Simplified inventory: RCA's 2% tolerance flameproof resistors replace many conventional types having 5% and 10% ratings.
- High quality service demands high quality replacement parts.
- They're available in the popular wattage ratings 1/4, 1/2, 1 and 2 watts.
- Values run from 1.0 Ohm to 1.5 Megohms. Altogether there are 523 film resistors to choose from.

And, RCA's convenient, preloaded and prelabeled Flameproof Resistor Kit makes it easy to store and locate your resistors. See your RCA Distributor for details or write to RCA Distributor and Special Products Division, 2000 Clements Bridge Road, Deptford, NJ 08096.







Corrected versions of Figures 12 and 13 (correcting improperly shaded bandpass areas.)

12 / ET/D - May 1978

Circle No. 137 on Reader Inquiry Card

Tuner Service Corporation



MODULE REPAIRS

TSC has been repairing private brand TV modules for over 3 years.

Expanded facilities now include modules for

- RCA
- GE
- ZENITH
- W.T.GRANT
- J. C. PENNEY
- WESTERN AUTO
- GAMBLES

as well as Zenith IF subchassis.

For free Price List and complete information write or phone; TSC HEADQUARTERS, BLOOMINGTON, IND. or any of the TSC locations listed below.





Major Parts and Shipping Charged

at Cost.

One Year Guarantee

> PROVIDES YOU WITH A COMPLETE SERVICE FOR ALL YOUR TELEVISION TUNER REQUIREMENTS.



VHF OR UHF ANY TYPE (U.S.A. ONLY) \$10.95 UHF/VHF COMBINATION (U.S.A. ONLY) \$17.95 MAJOR PARTS AND SHIPPING CHARGED AT COST

- · Fast, efficient service at any of the conveniently located service centers listed below.
- ONLY ORIGINAL FACTORY PARTS USED
- All tuners ultrasonically cleaned, repaired and realigned.



Exact Replacement Tuners are available at a cost of \$14.95 and up. (U.S.A. Only)

· Send in your original tuner for comparison purposes to any of the Centers listed below.

UNIVERSAL REPLACEMENT

UNIVERSAL REPLACEMENT TUNER (U.S.A. ONLY) \$13.95

- This price buys you a complete new tuner built specifically for this purpose.
- All shafts have a maximum length of 101/2" which can be cut to 11/2"
- Specify heater type parallel and series 450mA or 600mA.

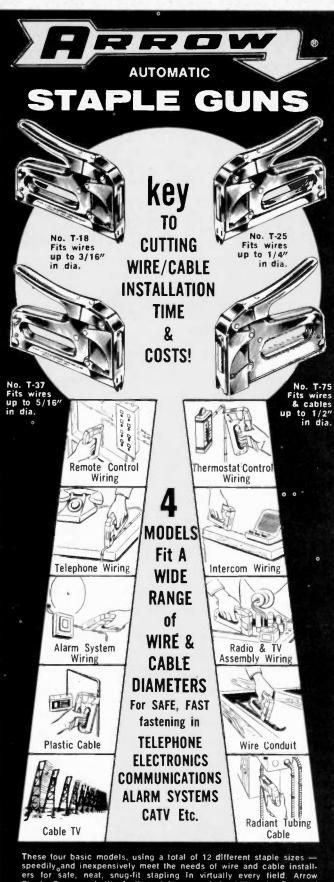


WATCH US GROW

i	NOW AVAILABLE TUNER SERVICE PARTS CATALOG OF ALL	
Ā	SARKES TARZIAN VHF AND UHF TUNERS, INCLUDING EXPLODED VIEW	
S	DRAWINGS. OVER 200 PAGES. ORDER YOUR COPY TODAY. SEND \$2.50	
H	WITH ORDER TO BLOOMINGTON HEAD OFFICE.	
HEA	DOUARTERS BLOOMINGTON INDIANA 47401	

WITH ORDER	TO BLOOMINGTON HEAD OFFICE.
HEADQUARTERS	BLOOMINGTON, INDIANA 47401 537 South Walnut Street
ARKANSAS	BIRMINGHAM, ALABAMA 35212
CALIFORNIA	NORTH HOLLYWOOD TALIF. 91601 10554 Magnolia Boulevard
a k	SAN AAFEO, CALLE, 94402 600 S Amphlett 1990 Tol 415, 369 3200
	TARIPA, FLORIDA 33606
ILLING	ATLAN DA GEORGIA 30310
INDIANA	URIANA, ILLINOIS 61801
LOUISIANA	LOUISVILLE, KENTUCKY 40205 2244 Teylorsville, Rd. 1 Tel. 502-452-1191 SHREVEPORT LOUISTANA 71104 2423 Southern Avenue
MASSACHUSETTS	SARINGFIELD, MASSACHUSETTS 01109 . 144 Boston dd
NEVADA	AL VEGAS, NEVADA 89102
	VERLEY CITY NEW JERSEY 07307 454 Central Avenue Tol 201 702 2720
NO. CAROLINA	ROCHESTER, NEW YORK 14505 23 Howard Pd Tel. 716-647-9180 GREENSBORO, NO. CAROLINA 27405 2914 E. Market St. Tel. 9-273-6276 CLEVELAND, OH O 44109 4525 Pearl Road Tel. 216-741-2314
UREGUN	PORTANNA ORIGON 97710 1792 N.W. Telb Ave. D.O. Del 101/15747 FOR 200 0000
IENNESSEE	MUTSBURGH, PA. 15202
CANADA	DAUGAR ERAS /5218
	CALGARY, ALBERTA T2H-1Y3 P.O. Box 5821, Str. 140'

IF YOU WANT TO BRANCH OUT INTO THE TY TUNER REPAIR BUSINESS WRITE TO THE BLOOMINGTON HEADQUARLERS ABOUT A FRANCHISE.



These four basic models, using a total of 12 different staple sizes — speedily and inexpensively meet the needs of wire and cable installers for safe, neat, snug-fit stapling in virtually every field. Arrow Staple Guns are built of all-steel for rugged durability with Patented Jam-proof Mechanisms, for continuous, trouble-free performance.

SEND FOR CATALOG AND PRICES TODAY.

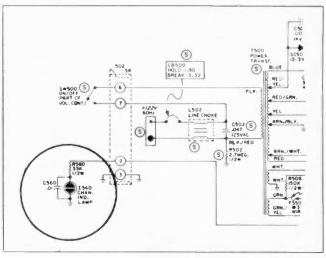
ARROW FRSTENER COMPANY, INC. 271 Mayhill Street, Saddle Brook, N. J. 07662

SERVICE SEMINAR

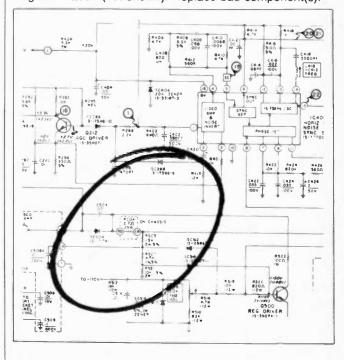
GTE SYLVANIA

Color Chassis E41, E42, E44, and E45-Dial light flickers; low light output, or fails.

Caused when C560.01 capacitor causes a high peak current to the neon bulb. To repair, replace neon bulb with part 30-33062-3. Then remove C560.01 capacitor and replace with a .001/600Vcapacitor, Sylvania part 43-14017-337. The capacitor is located on the tuner cluster. Whenever this set requires service, capacitor C560 should be replaced.



Color TV Chassis E08—The chassis is dead. Probable cause is an open resistor R504 and/or a shorted B+ Regulator Q502 (not shown). Replace bad component(s).



GENERAL ELECTRIC

Color TV Chassis HE-Picture shifted to right, color shifting or streaking, horizontal hold critical, and high voltage

Circle No. 106 on Reader Inquiry Card 14 / ET/D - May 1978

Electronic tube



Carl Meyer President, A to Z TV Service Clinton & Harlem Streets Buffalo, New York 14224

1 1 1

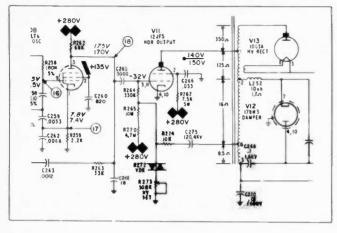
"I buy from the source-GE. They're the world's largest supplier of receiving tubes."

Your reputation is our reputation Tube Products Department - Owensboro, Kentucky 42301



lower than normal.

Resistor R264 in horizontal output stage is probably changing value. It should read greater than 150K ohms. Replace with 330K, 1/2W, carbon resistor.



Color TV Chassis MB-75-A herringbone interference pattern.

First, check for good ground connections and short lead length on the lead from emitter of Q1701 (Hor.Output) to chassis ground, then.

1.) Add a special ferrite bead (EP12X2) to emitter lead if one isn't already there.

2.) Remove any other connections from emitter and connect them to chassis ground.

3.) Remove top cover of IF module.

4.) Remove small cover over input circuit, on right side of



How To **Protect Your** Independence

Protect yourself from being swept away by O.E.M. service organizations. Help keep your independent status. You can . everytime you replace a flyback, yoke or vol-

tage multiplier. How? Specify Thordarson - the leading independent supplier of flame retardant replacement flybacks, yokes and voltage multipliers for all brands.

Thordarson replacements fit exactly. They are designed and built better than the original being replaced. The replacement is fast and easy because Thordarson offers you accurate crossreference data that is constantly updated.

To stay independent ... buy replacements from your independent electronic parts distributor - where your best buy is Thordarson



Thordarson Meissner, Inc. **Electronic Center** Mt. Carmel, Illinois 62863 In Canada-

GTE Sylvania Canada Corporation

Color TV Chassis KE—Power supply diode failures.

Whenever a CR109 or CR110 Power Supply Diode failure occurs, check to see if there is a 1000pf capacitor across the diode. (Early production did not use these capacitors.) If there



Circle No. 142 on Reader Inquiry Card 16 / ET/D - May 1978

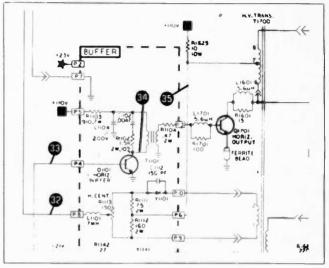
module.

5.) Solder fold of inside shield to main internal shield which it is touching.

6.) Bend 'fingers' of top cover so they'll make positive contact with all internal shields.

7. Reinstall small cover and top cover.

8.) Do not attempt to align any coils without alignment equipment, except the AFC coil.



Circle No. 101 on Reader Inquiry Card

How to tell the parts apart.

When you've got the industry's broadest line of parts, one replacement guide is not always enough. That's why we've got a library.

We've got the book, our "ECG Semiconductor Master Replacement Guide," the most complete handbook available.

And then there's our specialized manuals: The "CB Replacement Guide" that cross-references more than 5,500 parts for 73 different brands of CB equipment; our "Industrial MRO Replacement Guide" that lists ICs and power devices used in machine applications; our "Module & IC Replacement Guide" cross-referencing 3,000 non-repairable units used in 139 brands of consumer electronics equipment; and the "Linear Modules & IC Tech Manual" that gives 992 pages of design data for linear circuit applications.

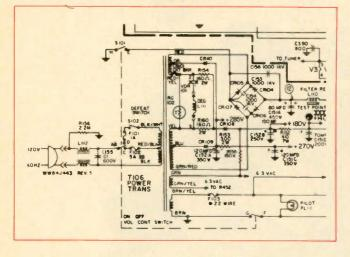
You can get them at your local Sylvania distributor.





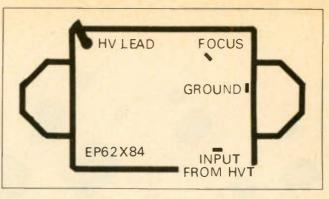
TECHNOLCSA SAMUA

are no capacitors in these locations you should add an EP18X81 (1000pf, 1KV) across the replacement diode. The correct part number of these diodes is EP57X4. Addition of the capacitor will provide added protection against voltage surges which might result in future diode failures. Also, certain diodes operating without the added capacitor will develop "switching transients" which appear as a narrow black or gray horizontal bar, which floats up the screen.



Color TV Chassis MB-2—New high voltage multiplier (EP62X84).

The new multiplier is a replacement for EP62X41, but, the terminal placement is slightly different and it doesn't have a connection diagram printed on the side. Connections should be made as shown below.



MAGNAVOX

Color TV Chassis T989—Brightness variations.

Replacement B panels (P.N. 703574-11) with clean, lubricated and crimped contacts solve most brightness variation problems in this chassis. However, other components may also cause problems. Also check the following: antenna connection (one lead may be loose); high brightness preset control may be misadjusted or intermittent; LDR may be defective; videomatic switch may have contaminants on contacts; service switch may need to be cleaned or replaced; transistor sockets may need cleaning; or the connector P/J5 may have intermittent pin contacts.

Color TV Chassis T995—An extra pin in vertical output socket.

Damage may occur to some early production T995 chassis if

RCA pays you to win Enter our fabulous RCA SK Rebate/Contest that pays you cash for every time you enter.

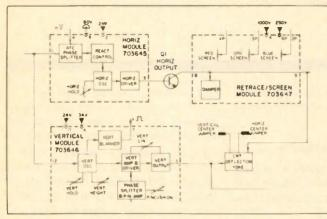


Contest starts April 1, and expires June 30, 1978.

Win one of ten RCA SelectaVision Video Cassette Recorders.

Get cash rebates from RCA for 20, or more, RCA SK bags.

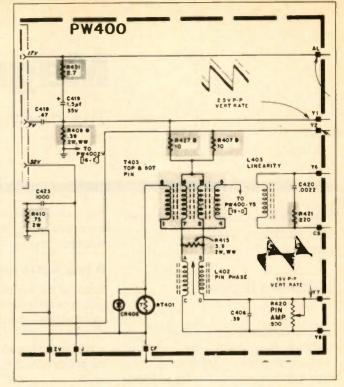
care is not exercised in replacing the Vertical Output module. In these early production sets, pin 5 was installed in the mother board. In later production, pin 5 was removed and a nylon key was installed in the hole for pin 5. If too much force is applied when installing a module with the key into a set with the extra pin, the mother board can be broken. If one of these sets is encountered, either snip off pin 5 at the board, or remove the key from the module.



RCA

Color TV Chassis CTC 62—Vertical sweep intermittently collapses to four inches and both vertical hold and height act as centering control. Also, unstable vertical size.

To correct, repair open connection, between winding and lug, on L402, and repair open connection at junction of R407, R427, and T403.



ZENITH

Color TV Chassis 19HC55—Shrunken picture (insufficient width). Solution is to replace R233 in the pincushion circuit.



Here's a contest where you can't lose!

Because you earn generous cash rebates for RCA SK bags, and you can enter every time you send in at least 20 RCA SK bags. Your entry can win one of *ten* RCA SelectaVisions we are awarding. All you have to do is complete this statement, in 25 words or less: "I prefer RCA SK's because ..." It's that easy!



You can win an unsurpassed home video recording system.

RCA SelectaVision gives you 4 full hours of record/playback in a

single cassette. A built-in digital timer. A remote pause for chairside editing. Record one channel while you watch another, or record while you're asleep or away. You and your family will love it.



generous cash rebates.

Save your RCA SK plastic bags for cash rebates, as follows:

- \$2 rebate for 20 bags
- \$5 rebate for 45 bags
- \$10 rebate for 80 bags
- \$15 rebate for 115 bags
- 13¢ rebate for each bag over 115

With each purchase of RCA SKs from your RCA Distributor you get an official entry blank. All entries will be judged by a panel of independent judges. Prizes will be awarded on the basis of dealer's expression of demonstrated and proven usefulness of RCA SKs.



See your RCA Distributor for full information.

He will have all the details on RCA's complete line of replacement semiconductors and RCA SK Rebate/Contest rules. Or write to: RCA Distributor and Special Products Division, PO Box 250, Deptford, NJ 08096.

This contest is open to all electronic service technicians except RCA employees or members of their immediate families, RCA's affiliates or subsidiarles, its advertising agencies, and the judging organization. Vold where prohibited or restricted by law. This contest subject to all federal, state and local laws. All prizes will be awarded.



SK Replacement Solid State

Magnetism

The irresistable force

The role of coils, chokes and transformers in common circuits

By Bernard B. Daien

I have observed over the years that magnetic components are not always well understood by the technician. Let's face it, the usual texts are dry and fairly difficult to follow. Part of this is due to the fact that many different systems of measurements are used interchangeably; gilberts for ampere turns, webers for maxwells or lines, etc.

This article is intended to remove most of the pain from magnetics, in short, a practical discussion that makes magnetics as easy to understand as ohms law. Such an understanding is important if you consider there are only three passive devices; resistors, capacitors, and inductors.

Failure to understand magnetic devices then constitutes a substantial (33 per cent) gap in our basic knowledge of passive devices. We know the average technician has a reasonable understanding of the capacitor. He knows about voltage ratings, and the characteristics of many different types of capacitors, but usually cannot recite the equivalent characteristics of magnetic devices.

Let's see if we can correct this situation with this article.

Magnetic components cannot be employed to any significant degree inside integrated circuits. The iron cored magnetics are generally large, heavy, and costly. Thus the trend today is towards "active filters" and other circuitry which simulate *some* of the characteristics of inductive circuits. These "synthetic" inductors can shift phase and act like tuned circuits, but they cannot store energy the way an inductor does, and therefore cannot replace magnetic components in power supplies, ignition systems, etc. Despite this, current literature has emphasized the newer active filters, and neglected magnetic devices.

A few basic questions

Suppose we ask ourselves a few very simple questions about things we have taken for granted, and mentioned, many times.

Why is the impedance ratio of a transformer the square of the turns ratio?

Can you define a "henry" in practical terms?

What is "critical inductance"?

If a resistance is put in series with an inductance, will the time constant of the circuit *decrease* if the resistance is increased? These, and many other basic questions are answered in the text that follows. More importantly, the reasons these things act the way they do is made clear.

If we put a coil, a battery, and a switch in series, there is no current flow until we close the switch. Upon closing the switch, current begins to flow. The flow of current causes a magnetic field to start expanding outward. As the field expands outward it cuts the turns of the coil, inducing a

counter-electromagnetic-force (CEMF) ... another name for an opposite voltage. The applied EMF and the CEMF oppose each other, thus the actual voltage is quite small. This results in a *small* current flow. But, you say, "I know all this" ... and so you do. But read on a bit more ...

The CEMF is said to be "self induced" for obvious reasons. The property is "self inductance", therefore ... but we always have to shorten or abbreviate terms ... so it becomes simply, "inductance". Now we know what inductance is, so we need practical measurement units for it. As you know, the lines of force of the magnetic field expand outward when the current increases. And, when the field expands it produces a CEMF. The measurement unit chosen is the amount of inductance that produces one volt, when the current through it changes one ampere per second. Thus, if we start with zero current, and at the end of one second have one ampere, increasing to two amperes at the end of two seconds, 3 amperes at 3 seconds ... continuing thus indefinitely ... we will measure a steady one volt of CEMF across the coil if we have adjusted the turns to have one "henry". (The unit is called the henry after the man who did so much basic work in magnetics.) A very simple definition.

An inductor opposes any change in the current flowing through it because of the CEMF. The CEMF depends upon the number of turns in the coil, and the rate at which the magnetic field cuts the turns ... which depends upon the frequency of the change in the applied current. Since the field expands slowly at/ow frequencies, it takes many turns to produce a useful amount of CEMF. This is why magnetic components for use at low frequencies, such as high fidelity transformers, are larger, heavier, and cost more than public address grade transformers. It also partly explains why you cannot use a PA transformer in a hi fi system.

Stored energy

Energy is stored in the magnetic field. Opening the switch causes the magnetic field to collapse rapidly, cutting the turns of the coil, and inducing a high CEMF, (the principle of the auto ignition coil). The high CEMF causes an arc across the switch contacts, releasing the stored energy in a short time as high peak power, the current through the arc continuing to flow until the stored energy is discharged.

Let's consider the action of a power supply choke input filter in the light of the above. The rectifiers act as switches, turning on and off at the power source frequency.

During the "off" interval, the energy in the reactor discharges as a current flow ... (the reactor acts as a generator during

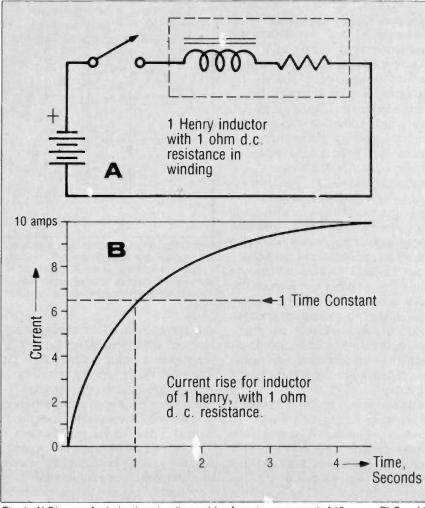


Fig. 1–A) Diagram for inductive circuit capable of maximum current of 10 amps. B) Graphic representation of the current rise in the circuit of 1-A. Note current reaches 63 per cent of maximum in one time constant, or 6.3 amps in 1 second.

this time.) If there is sufficient

inductance, the discharge will continue until the rectifier "switch" closes on the next cycle, at which time the rectifier will supply current again. If the reactor has insufficient inductance, there will not be enough stored energy, and the reactor's discharge current will drop to zero before the rectifier turns back on ... in which case the current will not be a steady flow, but rather a series of pulses. The amount of inductance required to maintain an uninterrupted flow of current is called the "critical inductance". As a practical point, the amount of inductance required to be "critical" for a full wave 60 cycle supply is given to the formula:

Critical L = load resistance in ohms 1000

Notice that as the load resistance increases, the choke has to be made larger also. This is because a high value of load resistance means a small current, and a small current results in a small magnetic field, which is another way of saying there is very little stored energy in the filter reactor. To put it another way, high currents require less inductance for critical inductance, because high currents result in large amounts of energy storage in the field. But that makes sense when you remember that inductors are current operated devices.

In the power supply filter systems you are familiar with, capacitors are used to store and smooth *voltage* variations. It is advantageous to also store and smooth *current* variations, and this is done in industrial equipment, broadcast apparatus, and other applications where efficiency and performance are important. Where cost, size, and weight are paramount, inductors are omitted. We will continue the discussion of chokes later, but we have to detour a bit first in order to pick up a few more basics.

The electromagnetic force

The magnetic field strength depends upon the number of turns, and the number of amperes flowing. The turns, multiplied by the amperes is referred to as "ampere-turns". Thus ten turns times one ampere is the same as one turn times ten amperes, in field strength. Again we need some practical unit for measurements of this *magnetizing force*. The unit is called the "oersted", and is approximately two ampere-turns per inch of winding length. The symbol for the oersted is the letter, "H".

The above magnetizing force creates a magnetic "flux" around the coil, and the concentration of this flux is termed, "flux density", (sometimes also called "magnetic induction"). The *flux density* is measured in units called "gauss" which are defined in the number of magnetic lines induced per square inch of area. When a magnetic core is used, the lines also appear in the core. By definition, approximately 6.5 magnetic lines per square inch of area = one gauss. The symbol for the *flux density* is "B".

To review what we have stated so far, as the magnetizing force (in oersteds) is increased, the resulting flux density (in gauss) also increases. Let's build on that. If we use an air core, the relationship is ... a magnetizing force of one oersted (two ampere-turns per inch) produces a flux density of one gauss (6.5 magnetic lines per square inch). If you recall your capacitor theory, different insulating materials between the plates of the capacitor had different dielectric constants. Air had a dielectric constant of 1. By using mica, the dielectric constant was increased by a factor of 5, and the capacitance increased five times. So it is with air as a magnetic core. Air is the "standard" with a "permeability" of 1.

Iron core coils

If we use an iron core, then one oersted produces a flux density of more than one gauss. Air is a poor magnetic core, ... even the cheapest of iron cores results in hundreds of gauss with a magnetizing force of just one oersted. This ability of certain core materials to increase flux density is called, "permeability" and has the symbol "Mu". We can now write a magnetic equivalent of ohms law ... "The flux density produced = the magnetizing force, multiplied by the permeability of the core", or B (in gauss) = H (in oersteds) X Permeability. And, like ohms law, it can be rearranged to-Permeability = gauss

oersteds

Permeability is the measure of the ease with which flux density can be achieved. It is similar to conductivity in a resistive circuit ... and since resistance is the opposite to conductance, so "reluctance" is the opposite of permeability. Therefore an iron core with high permeability would have low reluctance. If we insert an air gap in series with the iron core we lower the overall permeability of the series magnetic path, just as placing a resistor in the center of a wire raises the series resistance of the entire circuit. If this is so, why do so many transformers and reactors have gapped cores? The loss of permeability is a deliberate trade-off for other characteristics, as noted below ... so keep this in mind.

Since a high permeability core increases flux density, the CEMF also increases, which increases the inductance. By changing the core material we can therefore change the inductance. If we use an iron core, and steadily increase the current, the flux density also increases ... up to a point! After that, further current increases do not result in increased flux density, because the core has become "saturated" ... it can contain only a certain level of gauss and no more.

When saturation is reached there is no further change in flux, without changing flux there is no CEMF, the inductance drops, input current rises sharply and the coil heats. By using a small air gap, core saturation can be prevented at useable current levels. Air has a low permeability, but it does not saturate in normal use. Thus the air gap trades off some of the permeability of the iron core for the ability to handle much higher flux densities without saturation. As a matter of fact, various core materials have widely varying permeabilities, and also vary greatly in their ability to handle higher magnetizing forces without saturating.

For power transformers we need the ability to handle high magnetizing forces without saturating, while for small signal use we may need high permeability. (Since high permeability reduces the need for many turns on a coil, the reduced length of copper wire needed reduces the DC resistance of the coil, which increases the coil "Q", and thus the selectivity of a tuned circuit.

Q = Inductive reactance resistance

Controlling flux densities

It should be noted that most core materials do not saturate abruptly, but rather approach saturation gradually. The permeability of the core shifts, the inductance starts to fall off, etc. By adjusting the amount of air gap in the core we can deliberately operate in this region, and we do. One example of this is the "swinging choke" used in many choke input filtered power supplies. The swinging choke deserves to be used more, since it has many substantial advantages, especially in industrial and other performance oriented uses.

As we mentioned earlier, a choke input filter needs to have "critical" inductance, or more, in order to be effective for current filtering action. But, unfortunately, critical inductance is not a constant factor. The amount of inductance required is dependent upon the load resistance. If the load resistance increases, the inductance must be increased. Thus a fixed inductance is useful only for a fixed load ... or ... the inductance must be chosen to be as large as the greatest inductance that will be required under the worst circumstances. Thus if the load changes from 11 milliamperes to 1 ampere, the choke must have the high inductance required at low current, (high R load), along with the large current carrying capacity of the maximum current (low R load). This means a choke with many turns of heavy wire that is large, heavy and costly.

If we use a small air gap in the core of the choke, so that as the current increases the inductance will drop due to partial saturation ... then as the current decreases, the inductance will increase. Thus we can use a choke with "swinging" inductance. The inductance changes to meet changing load conditions. When needed, the inductance is high. When the current through it rises, the inductance falls but at high currents we do not need much inductance ... (see the formula earlier for critical inductance). By this means we can use a smaller, lighter, cheaper reactor, yet still retain the advantages of a choke input filter with critical inductance.

Transformers

If we apply an AC voltage to an air core coil, a current flow results. When we insert an iron core in the coil, the current flow decreases, because the high permeability of the core causes an increase in the inductance. If we place a secondary winding on the core, we have a transformer, but so long as no load is placed on the secondary, the same small current flows in the primary. This is called the "exciting current" (no load current), and is the amount of current needed to overcome the losses in the core, plus the inductive current due to the primary which acts like any reactor. (This article will not discuss eddy currents in the core, laminations, copper losses, etc.).

Some of the transformer losses are

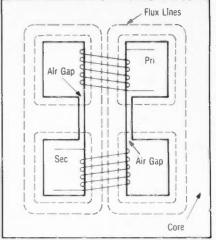


Fig. 2–Representation of voltage regulating transformer now found in some TV power supplies. Secondary is made to saturate early thus limiting its voltage output even through voltage in the primary may increase.

due to hysterisis, a form of magnetic "friction" in the core. When the core is magnetized in one direction by the A.C., it takes work to demagnetize it, and then remagnetize it in the other direction. Since this is done each cycle, at higher frequencies it occurs more times per second ... thus, as you would expect, hysterisis losses increase with applied frequency. Cores for higher frequencies are therefore chosen not only for permeability, but also for low hysterisis losses. This explains why different core materials are used for AF, IR, RF, VHF, UHF, etc. It also makes it plain that a slug from a TV IF coil cannot be used in the horizontal oscillator phasing coil.

Maximum current

In order to understand the practical considerations relating to core saturation, we need only look at the "time constant" of an inductor. You know that a capacitor and resistor combination require a definite time to charge (or discharge). The time for a capacitor to charge to 63% of the applied *voltage* is stated to be one time constant. When we apply voltage to an inductor and resistor in series, the current rises gradually. The time it takes for *current* to reach 63% of the maximum is also one "time constant", since the inductor is a current operated device.

Note that we have stated, "63% of the maximum current". What is the "maximum current"? If we assume that the voltage source is capable of supplying sufficient current, the limiting factor is the resistance of the coil. Thus if we have ten volts applied, and a coil of one ohm resistance, the maximum current will be 10 amperes. The time for the current to rise to 6.3 amperes is thus

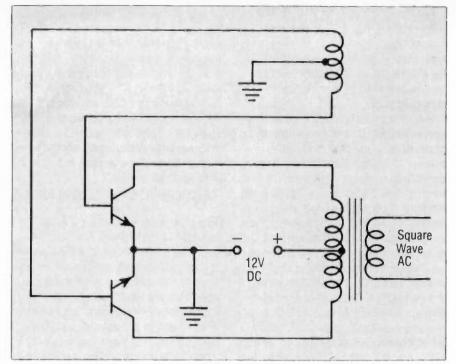


Fig. 3–Typical diagram showing a saturating feedback coil in an oscillator circuit.

one time constant. The circuit is shown in Figure 1A, and the current rise is shown graphically in Figure 1B, for an inductor of 1 henry with 1 ohm of resistance. We can calculate the time for one time constant with the formula: Time Constant = Inductance (in henrys) Resistance (in ohms)

By now you have probably noticed that if the inductance is increased, the time is increased, but if the resistance is increased, the time is decreased ... and you may think that is not quite right, since in capacitive circuits, increasing either the capacitance or the resistance gives a longer time constant. This is easily understood if you consider a circuit where the resistance is much greater than the inductance ... such a circuit is practically all resistive. How fast does the current rise in a resistive circuit? You know it rises almost instantly. On the other hand, if we had a purely inductive circuit (no losses) the counter EMF would just about equal the applied EMF, and the current would rise very slowly, (a perfect inductor). So you see, adding resistance actually speeds up the rise time. Remember, capacitors and inductors behave oppositely in a circuit, which further reinforces our argument.

Transformer ratings

Now look at Fig. 1A again. Suppose the iron core saturated at 5 amperes of applied current. The core would saturate long before we reached one time constant. In order to prevent this occurring we can do one of two things

with the chosen coil. (1) We can cut off the applied voltage before the current reaches 5 amperes, or, (2) we can reduce the applied voltage to less than 5 volts, which means that we will never reach 5 amperes due to the resistance of the coil. This is exactly what we do with a transformer. We rate the transformer for maximum applied voltage, and we also rate it for applied frequency.

Thus a power transformer would be rated for 60 cycles in the U.S. One cycle at 60 cycles is 16.6 milliseconds, and a half cycle is 8.3 milliseconds. Every 8.3 milliseconds the polarity of the applied voltage reverses. If the transformer core has not saturated in 8.3 milliseconds, it's safe for 60 cycles. But if we try to use it on Canadian power of 50 cycles, where a half cycle is 10 milliseconds, it may saturate. What can we do about that? We can increase the inductance, which increases the time constant (current rises more slowly), so that the core does not saturate in 10 milliseconds. The inductance can be increased by using more turns, or a bigger core, or a core material that can hold more magnetic lines. Thus a 50 cycle transformer is bigger, heavier, and costlier than a 60 cycle one. Also, the 50 cycle transformer can be used on 60 cycles, but not vice versal

If you examine an AC power transformer you will find no air gap in the core. We simply design it so that it does not saturate in the period of a half cycle. What about an audio output transformer, or an interstage transformer, where there is a steady D.C. component due to

the fact that the supply source is rectified and filtered D.C.? In that event an air gap is put in the core, which prevents saturation, as we discussed earlier. A little understood point is that the current in both the primary and secondary circuits of a full wave rectifier is A.C., but the secondary current in a half wave rectified circuit, is pulsating D.C. and will saturate the core. Thus a filament transformer can be used with a full wave bridge rectifier to provide low voltage D.C., or, a filament transformer with a center tapped secondary can be used with two diodes in a full wave configuration ... but ... you cannot successfully use a half wave rectifier with the same transformer. The reason is that it has no air gap, having been designed for AC use only. Most transformers will run hot, and be limited to low output currents, unless designed for such half wave use.

Volt regulating transformers

In recent years saturation has been used to accomplish voltage regulation inside the transformer itself, and a number of TV sets have employed such transformers. How this is done is explained with the help of Figure 2. A close examination of Figure 3 reveals that it is different from the usual power transformer in core structure, having two magnetic shunt legs. The magnetic lines in the core, due to the primary, are divided, some taking the short path through the shunt, and some going the "long way" around the entire core path. Only the lines which go the long way link the secondary to the primary. When a load is placed on the secondary, current flows in the secondary, causing lines in the core. As was the case with the primary, some of these lines link the primary to the secondary.

Thus, only part of the primary flux links the secondary, and only part of the secondary flux links the primary. If a capacitor is placed across the secondary winding, with the proper capacitance to resonate with the secondary winding inductance at the line frequency, a current will flow in the secondary. This causes the core under the secondary to saturate, but since the primary is not fully coupled to the secondary, the core under the primary does not saturate.

Previously, we learned that reducing the frequency could cause saturation ... at low frequencies we needed a bigger core. Now we see that we can arrange a trade-off. Our 60 cycle transformer cannot work on 50 cycles at a nominal 115 v AC line ... but it can work if we reduce the line voltage to a nominal 90 volts or so.

Adjusting specifications

Stated another way ... if we raise the frequency applied, we can raise the voltage applied. Experimenters found this out with military surplus transformers. A 400 cycle transformer rated at 120 volts primary and 24 volts secondary, could be used at other frequencies if the voltage applied was adjusted accordingly, ... for audio use down to speech (telephone quality) frequencies of 300 cycles, the voltages would have to be 90 volts on the primary and 18 volts maximum on the secondary ... so using the transformer backwards. as a modulation transformer, or forwards as an output, it worked OK. A practical application of this principle can be utilized when foreign made (50 cycle) equipment is to be repaired. The original transformer may be costly, or unavailable in the U.S., but one of our 60 cycle substitutes will be perfectly OK so long as the equipment is used on 60 cycles only.

Another way saturation is used to advantage is in saturating-core oscillators. Some of the less expensive DC to AC converters use this principle. The output transformer of a push-pull amplifier is arranged so that it will saturate. A feedback winding is placed on the same core (basic circuit configuration shown in Figure 3). When the core reaches saturation the circuit switches similar to the action of a multivibrator, except that the time it takes to saturate is determined by two factors; the transformer design and the applied voltage. A higher input voltage causes more current to flow, and quicker saturation, hence faster switching, resulting in higher output frequency. With proper design, the output is 60 cycles at 12 volts applied from a storage

battery (stable source). For auto use, the auto voltage regulator holds the voltage fairly steady, and thus we have the basis for the 12 DC to 120 AC 60 cycle converters seen in many electronic supply houses.

Saturation can be used in other ways very effectively, and one example will be given here ... called a "saturable reactor", a device with high power gain, capable of handling high power at line frequencies. As shown in Figure 4, an inductor is placed in series with a load, across the AC line. At high inductance, very little current will flow to the load, but at low inductance, the circuit will behave as if the reactor is shorted out of the circuit. A secondary winding is placed on the same core, fed from a DC source. through a resistor, so that the DC causes the core to saturate, or partially saturate, when desired, by adjusting the amount of DC applied. If the control winding has many turns, a very small DC current can saturate the un-gapped core, controlling a very heavy current. The dc for the control can be derived by rectifying the AC source, making the device self-sufficient. The same principle is used in "magnetic amplifiers" (magamps). These devices are large, heavy, and take a cycle or two to operate, but are useful where reliability and ruggedness are paramount, and thus are still encountered in industry and utilities.

You can readily see that saturation is an important, if sometimes undesirable phenomenon, which must therefore be considered the same way a technician considers voltage rating in dealing with capacitors.

Charging an inductor

We have already examined the time constant of an LR circuit. Just as a capacitor stores its energy in the dielectric field, so the inductor stores its

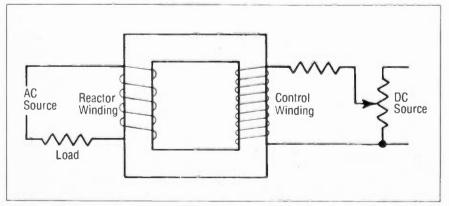


Fig. 4–The typical "saturable reactor" with an inductor in series with a load across the AC line. This circuit is capable of high power at line frequencies.

energy in the magnetic field. This stored energy depends upon the current ... and the current flowing depends upon the time constant curve. How much energy is stored in the coil? The energy is rated in Watt-seconds. One watt for one second is one Watt-second, and ten watts for a tenth of a second is also 1 watt second. Watts times seconds = watt seconds. The energy in a coil, in watt seconds =

 $\frac{\text{Inductance (in henrys)} \times \text{current squared}}{2}$

Thus the energy is doubled if the inductance is doubled. The energy becomes four times greater if the current is doubled. This also shows the energy storage capability of a reactor used as a power supply filter. You should now appreciate that solid state "active filters" which perform phase shift and tuning functions, do not have the capability of storing this energy, which can be guite large. This is a point that is often confused. We can make complex circuits that "look like" inductances, and have some of the characteristics of inductances, but there is no substitute for an inductance when energy storage is a factor.

Impedance matching

Too many technicians know, parrot-like, the formula, impedance ratio = turns squared thus a turns ratio of 3 to 1 results in an impedance ratio of 9 to 1. The question is, why? Let's use a little of the knowledge we already have. We know that impedance equals the voltage divided by the current, $Z = \underline{E}$. We also

know that transformers can change voltage and current, but that they do not amplify power. Thus if a transformer has a 3 to 1 ratio, the output voltage will be 3 times greater than the input voltage, ... but since the transformer cannot increase the power level, and power = E \times I, the available current is *reduced* to one third of the input current. To sum up, as the voltage is increased, the current is decreased by the same ratio. Now let's look at our impedance again, with the voltage increased by 3, and the current decreased by 3. $Z = \frac{3E}{1/3}$ which = 9E.

Notice that the turns ratio comes up as a multiplier twice, once because the voltage is multiplied, and again because the current is divided.

This same principle holds for transmission line matching by means of "stub" cables, etc. Whenever we use a "passive" (non amplifying) device, the *continued to page 52*

PERFORMANCE that leads to **PROFIT** at a price you can easily afford

In the home or on the bench, Hickok means more profit per minute. Ask the old timers as well as the "new timers" in your business in your town and they'll tell you . . . Hickok dependability means extra credibility for you . . . and that means acceptance of your recommendations to right what's wrong. Write for exciting free catalog of new Hickok test instruments and name of your nearest distributor.

ніскок

the value innovator Instrumentation & Controls Division The Hickok Electrical Instrument Co. 10514 Dupont Avenue • Cleveland, Ohio 44108 (216) 541-8060 • TWX: 810-421-8286

IF YOU ARE OUTSIDE OF OHIO AND YOU DON'T KNOW WHO YOUR LOCAL DISTRIBUTOR IS, CALL US TOLL FREE AT 800-321-4664 Circle No. 124 on Reader Inguiry Card

Troubleshooting FM-Stereo

A step-by-step method

Here are some diagnostic and alignment procedures based on the use of an FM/Stereo generator.

By Robert L. Goodman, C.E.T.

AM-FM Stereo systems—be they console or component—now represent a large segment of the home entertainment electronics market. Many faults in these systems are caused by a failure in the FM decoder or some component drift. In many cases, just by realigning the receiver, the problem can be located and corrected. To troubleshoot these stereo systems, you must have some means of evaluating their performance. In other words, some type of standard test signal generator is needed to evaluate the total system.

Procedures for alignment and troubleshooting FM stereo systems will be listed in this article, as well as tips on using a special piece of test equipment, in this case, Sencore's SG165 A/FM/Stereo Analyzer (Fig. 1) You'll also see some square-wave techniques for testing audio amplifiers.

In Figure 2, we see a block diagram showing how a stereo signal is generated by an FM station. The left and right channel signals are added together in adder 1 to produce the sum of the two, or the L + R signal. The L + R signal is then fed to the mixer. Next the right channel signal is inverted and added to the left channel signal in adder 2. The result of adder 2 is the L-R signal. The L-R signal is AM modulated on a 38 KHz carrier using a balanced modulator. The output of the balanced modulator (upper and lower sidebands) is then fed to the mixer. A 19 KHz sine wave is generated from the 38 KHz used in the balanced modulator and also fed into the mixer. The output of the mixer, called the composite signal, is then used to modulate the RF carrier.

The composite signal is injected into

the center top of the 38 KHz transformer where the 38 KHz carrier is reinstated to the sidebands containing the L-R information.

The result of the carrier reinsertion is the modulation envelope shown in Figure 3. Note that the positive side of the modulation envelope looks exactly like the L-R signal generated at the transmitter, while the negative side of the modulation envelope is a mirror image of the L-R signal, or a -(L-R) signal.

During time A (Fig. 4) when point 1 is positive, diodes D1 and D3 will be on, allowing the positive side of the modulation envelope or the L-R signal to develop across the left channel load resistor R1. The L + R signal which is also present at points 1 and 2, would also be developed across R1, so that both L + R and L - R are present at the left channel output. The sum of L - R and L + R is 2L or the left channel signal.

During the time B—when point 1 is negative and point 2 is positive, diodes D2 and D4 will be on, allowing the negative side of the modulation envelope or the -(L - R) signal to develop across the right channel load resistor R2. The L + R signal would also develop across R2 so that both L + R and -(L - R) are present in the right channel output. The sum. of L + R and -(L - R) would be L + R - L + R, or 2R which is the right channel signal.

Evaluating the stereo amp

Stereo amplifiers can often come up with some very elusive problems, and you need full testing capabilities to locate some of these troubles. Distortion, unbalance between channels, poor frequency response and other faults can require a lot of time to locate. The customer is generally interested in the stereo's output power and tonal quality.

For a complete evaluation of an audio system, some method of determining frequency response, and effectiveness of tone controls is necessary. This evaluation can take the form of a complete plot of the sine wave frequency response, which is time consuming, or the analysis of the stereo amplifiers response to a square-wave test signal input. A 400 Hz square-wave output from a function generator or from the Sencore analyzer is an ideal signal for testing any audio system. High frequency performance is indicated by the response to the leading edge of the square-wave and low frequency performance by the tilt to the top of the square-wave. All tone controls that would affect the audio response should be adjusted for a flat response.

Square-wave tests in conjunction with a wideband triggered-sweeped oscilloscope are a very rapid way of checking the response of an audio or stereo amplifier. Since a square-wave is composed of many harmonics of the fundamental frequency, an amplifier that passes a square-wave without distortion has, in effect, responded to all of the harmonic frequencies that go to make up the square-wave. The square-wave signal can be used to measure such characteristics as frequency response, phase shift and transient response in amplifiers.

Let's now look at a few square-waves, with the help of a scope, and see what they look like as they pass through a stereo amplifier.

The bottom square-waveform shown in Figure 5 is the normal uncompensated 400 Hz signal as it has passed through the stereo amplifier. Note that the square-wave is almost perfect, indicating a flat amplifier response.

The top scope trace in Figure 5 is the same amplifier response, with the treble tone control adjusted for maximum boost. Note that the square-wave has a large spike on the leading edge, indicating the increased amplification to higher frequencies. Also, note that the top of the square wave is flat, indicating normal response to low frequencies.

In the top scope trace of Figure 6 we see the amplifiers response through a



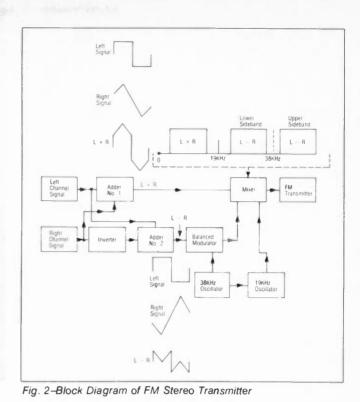
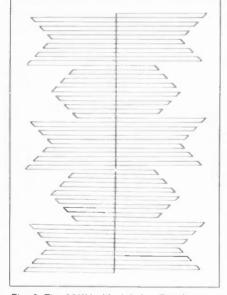


Fig. 1-The Sencore SG165 AM-FM Stereo Analyzer



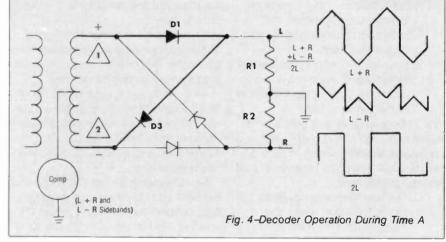


Fig. 3-The 38KHz Modulation Envelope

crystal phono input. Note that the square-wave has the slope of the RIAA playback curve, and that in addition there is a peak on the leading edge. The peak on the leading edge indicates a high frequency boost to compensate for the normally lower high frequency response of the crystal type cartridge.

The bottom square-wave trace in Figure 6 was produced when the stereo amplifier's loudness contour was switched on. Note that the top of the square wave has an upward slope, indicating increased response to low frequencies. Note also that the leading edge of the square-wave retains its normal rise, indicating a normal or slightly increased response to higher frequencies. The loudness contour is intended to compensate for the human ears reduced sensitivity to low frequencies at low volume levels. As the volume control is advanced toward maximum, the effect of this control dimishes until the square-wave pattern returns to normal and indicates a flat amplifier response.

The dual-trace scope sine-wave patterns shown in Figure 7 were taken at the left and right stereo speaker output terminals. The top trace is a normal output, but the bottom trace is caused by a distorting stage or some type of noise. Look for poor solder connections or a noisy transistor stage. Also, an open power supply filter could cause this type trouble, but it will usually appear on both channels.

Now that we've found some ways to determine overall amplifier response,

let's take a look at some other problems we may run into.

Stereo separation checks

Many factors can influence a receiver's stereo separation. Signal strength, antenna rotation, IF alignment, stereo decoder alignment, and even power supply faults, may be responsible for poor stereo reproduction. The station air signal is not very good for determining receiver performance so an FM stereo test generator is best for this evaluation. In most cases the chassis will not have to be removed from the cabinet in order to check stereo separation.

1—Remove the antenna from the receiver, but leave the speakers connected. Turn the receiver volume or loudness control up so that even a weak signal is audible, and with the receiver's AFC off, and all other controls set for a

flat audio response, tune the receiver to a quiet spot around 98 MHz.

2—Turn the receiver off, the remove the speakers, and connect the analyzer left and right channel meter leads to receiver speaker jacks. Set for proper speaker match. Now set the meter watts range switch to separation test.

3—Connect generator signal output to antenna terminals of receiver with a matching pad.

4—Adjust microvolt output controls for 500 microvolts.

5—Switch the left and right 400 Hz switches on, and set the pilot 19KHz switch to 10 per cent.

6—Turn receiver on and adjust RF tuning control for a maximum indication on the left and right channel output meters. Reduce receiver volume control as required to keep output meters below full scale.

7-Fine tune the receiver as follows:

- A./For receivers with a zero center tuning indicator, adjust the receivers control tuning for zero center indication.
- B. For receivers with a peak turning meter, adjust the receiver tuning control for a maximum indication of the tuning meter.

NOTE: On receivers with both a zero center and peak tuning meter, both indications should coincide. If they do not, misalignment of the receiver IF's or detector is indicated.

C. For receivers with no visible tuning indicator, adjust the receiver tuning control for a maximum indication on the SG165 output meters.

8—Adjust the receiver volume and balance control for a full scale (Odb REF.) indication of the left and right channel output meters as seen in Figure 8. If it is necessary to adjust the receiver balance control more than 20% from center, a fault is indicated either in one audio channel, or in the MPX decoder circuit.

9—Alternately turn on and off the left and right 400 Hz switches, and observe the left and right channel output meters. Read the separation directly in db for the channel with the 400 Hz off. Note figure 9. The readings for both channels should be at least 20db, with a maximum difference between readings of 10db.

10—Check the effect of the receiver tuning control on the separation. If better separation is obtained at some tuning point other than that in step 7, *misalignment of the receivers IF's* or detector is indicated.

11—Check the "lock in range" of the receiver MPX circuits by switching the pilot 19 KHz to 5% and observing the effect on receiver separation. A properly operating receiver should produce nearly the same separation with the pilot 19KHz at 5% as it did with 10% pilot. If difficulty is encountered, make stereo separation adjustments as follows.

Separations adjustments

The most common reason for poor stereo separation is misadjustment of the receivers 19KHz and 38KHz circuits. The phase relationship for proper stereo is very important, and even a 10% phase error on the 38 KHz signal will nearly eliminate the stero effect.

1—Hook up the all signals output to the tuner input adjustments.

2—Connect an oscilloscope to measure AC voltage to the output of the secondary of the last 38KHz transformer.

3—Adjust the receiver 19KHz and 38KHz coils for a maximum indication on the scope. Remove the scope from the output of the 38KHz transformer.

4—Turn the analyzer left 400 Hz off and the right 400Hz on, and observe the left channel output meter. Make these adjustments carefully, turning all adjustments a small amount, rather than one a great deal.

5—Now switch the left 400 Hz on and the right 400 Hz off, and observe the right channel output meter. Adjust the receiver 19KHz and 38KHz coils for a minimum meter indication. Make these adjustments carefully, turning all adjustments a small amount.

6—Repeat steps 4 and 5 until equal and maximum separation between channels is obtained.

7—If the receiver has a separation or balance adjustment in the decoder, adjust this control for optimum separation on both channels.

8—If proper separation cannot be obtained, the faulty circuit component must be located and replaced.

Running an FM-IF alignment

For the following IF alignment we will use the sweep and market method which gives the best results.

1—Tune the receiver to a quiet spot on the dial, connect speaker to loads in analyzer in place of the receiver speakers, adjust the receiver volume control to minimum. Set the generator output selector switch to the 10.7 MHz

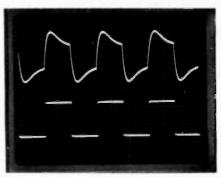


Fig. 5-Upper trace shows treble adjusted for maximum boost; bottom trace is uncompensated 400 Hz square wave.




Fig. 6–Amplifier response through a crystal input (top); and with the "loudness contour" switched on.


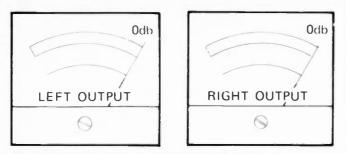


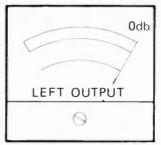
Fig. 7–Dual trace scope pattern at output of speaker terminals. Bottom trace shows evidence of a distorting stage.

sweep and marker position.

2—Use the phone plug and clip lead to connect the - to scope, - jack on the analyzer to the vertical input of a scope, and adjust the scope's vertical gain controls for .2 volts per CM. Set the oscilloscope horizontal frequency switch to the 60 Hz line sweep position, and adjust the scope's line sweep phase control for a pattern with no indication of foldover. Adjust the AM/FM IF rocker to center the markers on the trace. Refer to FM 10.7 MHz IF circuit in Figure 10.

3—Temporarily disconnect the capacitor, C3, from across the detector load resistors. Now connect the detector probe to the cathode output of one of the detector diodes. Plug the detector cable





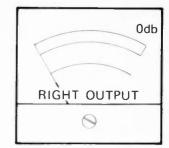


Fig. 8-Both channels on receiver adjusted for reference

Fig. 9-Right channel off, measure separation

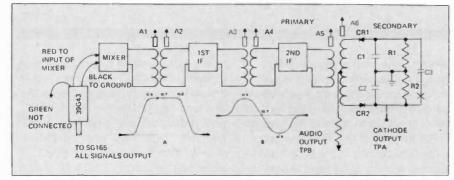


Fig. 10-A typical 10.7MHz IF Circuit

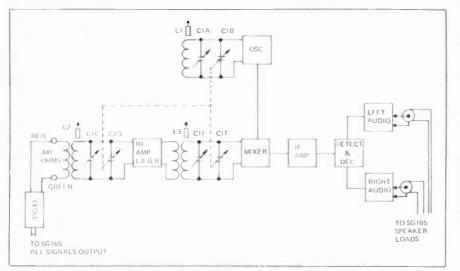


Fig. 11-Typical FM RF Circuit

into the "from detector" jack on the analyzer.

4—Use the matching pad to connect the all signals output to the input of the mixer. Connect the red lead to the input of the mixer and black lead to ground.

5—Adjust the IF interstage transformers, A1 and A4, and the primary of the detector transformer A5, for a response curve as shown in Figure 10-A. The peak of the curve should fall at 10.7 NHz, and the 10.6 MHz and 10.8 MHz limit markers should be at least 90% high on the curve. Adjust the microvolt output controls to inject just enough signal for a noise free response curve.

6-Reconnect the capacitor C3, and

connect the red lead of detector probe to the audio output test point (TPB).

7—Adjust the secondary of the detector transformer A6, for the Symetrical "S" Curve as shown in (Fig. 9-14B). Retouch the primary of the detector transformer, A5, to obtain the best possible curve.

FM RF alignment

There are as many variations in FM RF circuits as there are receiver models out in the field. FM RF adjustments are usually located in three places. As you refer to Figure 11, this would be the input to the RF amplifier, the input of the mixer, and the local oscillator. The adjustments take the form of a trimmer capacitor and/or an adjustable coil slug. Either or both forms of adjustments may be found in any of three locations. If both forms of adjustment are present at a given location, the coil should be adjusted at a frequency near the high end of the band. If only one adjustment is present in a given location, it will be necessary to optimize its adjustment for best receiver performance across the band. The following alignment procedure is typical for many FM receiver front ends.

1—Connect generator signal output to the receiver's antenna terminals with the proper matching pad.

2—Connect the speaker loads in place of the receiver speakers and select the proper speaker load resistance. Set the power range switch to the separation test position. Switch the receiver AFC off.

3—Set generator output selector to the FM RF, the FM modulation switch to STD MPX, switch the left and right 400 Hz on, and set the 19 KHz pilot to zero. Use the lowest output setting of the microvolt output control that will produce a usable indication on the output meter.

4—Set FM receiver and analyzer frequency to 108 MHz. Adjust trimmer CIA. Tune for maximum indication on left and right channel output meters.

5—Set FM receiver and analyzer frequency to 88 MHz. Adjust coil L1. Tune for maximum indication on left and right channel output meters.

6—Repeats steps 4 and 5 until the receiver tunes properly at 88 MHz and 108 MHz.

7—Set frequency of FM receiver and analyzer to 108 MHz. Adjust trimmers CIC, CIE for maximum indication on left and right channel output meters.

8—Set frequency of FM receiver and analyzer to 88 MHz. Adjust coils L2, L3 for maximum indication on left and right channel output meters.

9—Repeat steps 7 and 8 until no further improvements can be obtained in the receiver's sensitivity. **£7/D**

Servicing audio components

A bright spot in consumer electronics

Profitability bumps against reliability, but for retail sales centers, service can be the critical factor.

By Dick Glass, C.E.T.

Stereo Components are big business. Quality speaker systems; tape recorders; AM/FM tuners; turntables; auto-sound equipment and other accessories are being bought by the young and old alike. The prices paid for many of the systems are well above the cost of a quality color tv console. TV servicers often are found "crying the blues" because tv set owners are unwilling to pay for required service. The set owner in many cases paid less for the TV than it will cost to repair it, so often the set owner chooses to buy a new one and the servicer-loses a repair job. The same problem has been prevalent in the CB business. It is tough to perform a \$30 to \$40 repair job on a CB radio that is selling for \$39.95!

One bright spot in the electronics industry is Audio. Reversing the TV-CB trend, the marketers of high quality audio equipment have created an exciting and highly profitable segment of the electronic sales industry. That success in sales should have a beneficial effect on the business of repairing these products. The owner of a thousand dollar stereo system does not hesitate having competent repairs made to his valued equipment. Another plus for service technicians is that since virtually all the audio equipment is solid-state it requires a good technician to repair it. The hi-fi buff of a few years back, who tinkered with the tubes and speakers in his hi-fi gear, is "lost" now when he looks into solid-state stereo components. Where he formerly was

able to make simpler repairs even though he had only a smattering of technical knowledge, now he knows he can do more damage than good and had better leave repair work to the experts.

The majority of the TV repair shops across the country in the recent past adopted a policy of refusing service for all those "off-brand" changers and recorders. One reason was that much of this equipment was very low priced and appeared to be unprofitable to service. Then too, parts and service data seemed to be even more difficult problems than they were for TV repair. Coupled with the shortage of good technicians (a shortage caused by too low wages for technicians) the audio component repair business was not considered seriously by many servicers.

Today, service businesses specializing in audio repair are often found to be doing well. In fact most would not trade places with TV or CB servicers. They rarely have burdensome outside work; have very few heavy units to transport; and as a rule have more dollars worth of test equipment than the TV/CB shops. Most of them regularly service dozens of brands and seem to have no major problems doing this.

A look at one large stereo sales/service business may be helpful in understanding how repairs are handled and how good service is used to enhance sales.

CMC stereo centers

CMC STEREO CENTERS are currently located in six major cities: Indianapolis; Kansas City; Atlanta; Memphis; Houston; and the headquarters city: St. Louis. Expansion is planned in other major midwest and southern markets. There are several CMC STEREO CENTERS in each of these cities. Site selection is extremely important so each one of the retail stores is located in heavy traffic areas in suburban sections of town. While CMC's policy is to make the service departments profitable (As opposed to J.C. Penny's "breakeven" policy) the company is primarily sales oriented. I did not ask what the chain of over 47 stores produces in product sales, but my guess is that total annual sales are over \$30 million. Each retail location is managed by a professional sales team consisting of a store manager, assistant store manager, several full time and part time audio sales people, and an installation technician who is responsible for installing auto sound and CB products.

Each of these team members is goal oriented—doing all the things it takes for sales success. Among the criteria are: attention getting store front identification; consistent heavy advertising in media; special sound rooms for good demonstrations and comparison; sales award programs and commissions.

The brands you will find at a CMC Stereo Center are: Pioneer, Dual, BOSE, Kenwood, Technicis, Marantz, BIC, Clarion, DLK, plus many others.

All CMC Stereo Centers (except for mall stores) have a well equipped indoor auto-sound installation bay. In-dash and under-dash radios and tape players, CBs, speakers and so forth are installed in cars in this room which is large enough to handle many recreational vehicles.

The repair service department is located in the district office, serving all stores. Store Managers, each of whom have a company van, deliver and receive repair units daily from the district service department.

A typical service department

Twenty-six year old Chuck Norton, a licensed Indiana electronics technician, manages the Service Department



Fig. 1-Distinctive and obvious identification are key factors in attracting new business.



Fig. 3-Complete "Sound Room" displays, speakers plus tuner/amplifiers, permit instant demonstration and comparison.



Flg. 2–A typical electronic service department at CMC.



Fig. 4–The upside down world of auto sound, another CMC service.

located in the District Office, Service and Warehouse facilities which services the six CMC STEREO CENTERS in Indianapolis. Chuck has two part-time technicians who assist him. He has an associate degree in electronics technology from ITT Technical Institute in Indianapolis. He also holds an FCC first class license with radar.

It appeared to me that this was a small crew to handle repairs for six stores. A major reason is that the state-of-the-art reliability of electronic products is high. Yet this service department produces near \$50,000 of labor income per year. That amount of labor per year is very good compared with most service businesses. It is doubly good when you consider that nearly one-half of the repair work at CMC is warranty service for manufacturers.

You might assume that this CMC District Service Department would have every piece of audio-tape-tuner test equipment available. After all, to be an efficient technician you cannot get by with one test speaker and a VOM. CMC Stereo Service Departments do have the latest equipment, but it is not, in some cases, immediately available. To procure a distortion analyzer, or a dual trace 30 MHz scope, Chuck must call the St. Louis headquarters and have one sent up the next day. It is borrowed from any one of the five other Service Departments. The various CMC Service Departments share test equipment that is ordinarily used only infrequently.

Typical equipment

The equipment on hand in each center is the ordinary assortment of items you might expect: DMM's; 10 MHz scopes; "control" units with speaker hookups; and antenna hookups; voltage and current meters; Variacs; an Eico 1064S battery eliminator; and a receiver used for testing speakers, turntables and amps. Also a CB SWR-dummy load-output meter; am/fm RF generator; frequency counter; test records and test tapes.

Service data is kept in file cabinets that take up a 6 to 8 foot section of one wall. Complete data on brands sold is kept. Other service data can be obtained through the St. Louis Parts and Service Headquarters in one day.

Trying to obtain parts for any one of the ninety brands CMC might encounter for service could be maddening and could reduce Chuck's productivity. The problem has caused many a good shop to give up servicing some products and some brands. For good or bad, the public seems to be recognizing, more and more, that there are very few places where they can get parts and service for their stereo products. (This may be good for those seriously in the stereo service business.) For CMC Service Departments, parts are all ordered from the headquarters in St. Louis. This might seem, at first, to be a bother. Why not order direct from the manufacturer or from local parts houses, if they exist? CMC's secret is that they have an expert Electronics Technician named Jim Proffitt, in St. Louis, who receives all the parts orders from all of CMC's 19 Service Technicians. He has over 4,000 square feet of space devoted to parts and he specializes in having on hand the part that is needed.

When the St. Louis parts center is out of a part Jim makes a "crash effort" to get it immediately. By virtue of dealing in

I'VE GOT A SECRET.




DID YOU KNOW THAT WE ARE "THE" MODULE REBUILDERS?

M.E.S. WILL GIVE YOU A HIGHER GUARANTEED PROFIT RETURN. PLUS, WE'LL THROW IN THAT WORKMANSHIP WE'RE BECOMING FAMOUS FOR!

WE...Specialize in all MAGNAVOX & G.E. MODULES.

- SERVICE ALL MAGNAVOX REMOTE CONTROLS, INCLUDING THE STAR.
- FINAL CHECK ALL MODULES ON AN OPERATING CHASSIS.
- USE ONLY FACTORY SPECS PARTS FOR REPAIRS.
- HAVE BEEN IN TV SERVICING FOR 20 YEARS.
- ARE FACTORY TRAINED, CET'S & STATE LICENSED.
- GIVE YOU A 1 YEAR LIMITED GUARANTEE.

SEND YOUR MODULES NOW..! 48 HOURS IN SHOP SERVICE



4024 W. 10th St Indianapolis, IN 46222 (317) 243-8347

Circle No. 128 on Reader Inquiry Card 32 / ET/D - May 1978 large quantities on a regular basis with the various stereo manufacturers, Proffitt has a close relationship with many of the manufacturers and can cut through most of the "red tape" ordinarily associated with small quantity boys. Obviously, by using a large amount of parts, CMC also can receive larger parts discounts than infrequent buyers.

Service's contribution

Since all the service departments are required to be profit centers for CMC, they are good competition for other legitimate service businesses, but they contribute more than service dollars to CMC. They are a vital part of CMC's sales program. CMC has a written and conspicuously posted policy on the floor which reads as follows:

"CMC Stereo Centers hope to offer you not only the best initial value on stero components and systems, but the assurance that you will continue to be satisfied with your CMC system."

And that is not just "sales talk". CMC backs it up with the following: When you purchase a complete stereo system you get:

A. Free parts and labor coverage for 5 years on the receiver and 7 years parts and labor on speakers.

B. Free 1-year speaker exchange (If you want to trade).

C. 90 day exchange privilege on the pieces purchased in a system. D. 30 day price guarantee-if you find an identical unit elsewhere at a lower price, CMC will refund the difference.

Since the service department has the responsibility to honor warranting the products for much longer than the manufacturer's guarantee, CMC allows the service departments a credit for service performed during this period at the current manufacturer's rate.

Norton averages 48 minutes per repair, counting paperwork. The average labor income-per-repair for the company is \$14.00. For the company as a whole, warranty repairs average less than one-half the dollar income-per-repair vs. out-of-warranty repairs. Because of the relatively few shops where customers can have stereo components repaired, and because of CMC's long warranty, the company does count on warranty repair work eventually producing more profitable after-warranty repair work in the future.

Repair turnover

Norton tries to make repairs on a one or two day basis. The customer who leaves a repair product at one of the six CMC Stereo Centers in Indianapolis will be told that it will be approximately 10 working days before the equipment can be expected back from the service department, but in most cases it is back in five days. Occasionally a repair will be made immediately if it is an emergency.

I asked Chuck if he would feel "overpaid" if CMC announced they were going to start paying him \$25,000 per year in wages. He said "No". That is a shocking question to point-blank ask a technician, but self-confidence and recognition of technical worth is frequently a quick measure of the enthusiasm and achievement expectations of a good employee.

CET Norton is not being paid that much yet, but CMC does have a good compensation system. A technician is guaranteed a base salary and given commissions on actual billing totals, which together with fringe benefits may average 50% of his labor billings. If he is a Service Manager he may receive additional income depending on the number of technicians working under him. With high productivity and what seems to be low overhead expenses in the service departments, CMC's basic \$25.00 per hour "ballpark" service rates and certain manufacturer's warranty payments are all that is standing in the way of above average technician wages at CMC.

CMC will not repair "just anything" or any brand. Certain brands of audio and CBs not sold by CMC must receive service manager authorization first before being accepted for repair. Also the paperwork used is excellent. Customers are alerted to "Customer Repair Information" sheets that spell out the qualification for warranty repair; guarantee; the estimate repair options (of which the customer has five choices); the anticipated repair time; and handling of unclaimed repaired products.

A sheet showing the Estimate/Minimum cost, and the "average" cost of repairs by type, is available for customers and is explained to them by the salespeople who take in the equipment for repair. A written estimate is automatically mailed to the customer if the average repair cost is to be exceeded. That letter must be signed and returned to CMC prior to repair proceeding. (No phone calls).

Does all of this eliminate customer "hassles" and occasional "free" repairs? No. But it does eliminate most of the problems and is an important reason for the success of the CMC Stereo Centers. ETD

1978 Cross Reference Guide Cal Replacement Semiconductors For Realizations who

SERENAL CALICIPIE

Sam M. Patrick Patrick's TV & Radio, Inc. 227 East Michigan Avenue Or, ando, Florida 32806

"The new GE Replacement Semiconductor Guide is one of the most valuable tools in my shop."

Your reputation is our reputation

Tube Products Departments Owensboro, Kentucky 42301



BULLETIN BOARD

Packaged Portable Sound Systems are described in a new brochure from Perma Power Electronics. The literature contains a detailed rationale for application and advantages of packaged sound systems and battery powered audio equipment, as well as a detailed summary of the benefits and applications of such units. Products are arranged by category of usage. Free from Perma Power Electronics, Inc., 5615 West Howard Ave., Chicago, Illinois 60648.

An Electronic Work Station is described in detail in literature available now from GTE Sylvania. The three-page brochure describes the construction and features of the firm's new free-standing, self-contained work station which can be used by up to three technicians at one time. It requires only electrical and antenna connections for immediate operation. Features discussed in the brochure include: the unit's rotating microfiche viewing screen; built-in bin stock drawers; isolated and non-isolated outlets for lights, test equipment, and chassis power, and optional equipment such as roll-about carts and test jigs. The brochure is available free at *Sylvania distributors*.

"Methode Briefing", a folder recently published by Methode Electronics, features technical details and application hints for their line of Term-Acon miniature connectors. Problem-solving applications include the use of PC card receptacles, interconnection receptacles and headers, flying lead and cable-tocable connections, plus wire wrap plugs

A Test Accessory Catalog-described as the largest test accessory catalog in the firm's history-is available now from ITT Pomona Electronics. The 86-page catalog lists such products as: molded patch cords, cable assemblies, test socket adaptors, spaced molded accessories, molded test leads, connecting leads, banana plugs and phone plugs. Some 23 new products are incorporated in the color publication that also includes cable and wire description, metric conversion charts and a quantity price discount schedule. Available free from ITT Pomona Electronics, 1500 E. Ninth Street, Pomona, California 91766.

and receptacles. Available free from *Methode Electronics, Inc.*, 1700 Hicks Road, Rolling Meadows, III. 60008.

Japanese Transistor Substitutions are detailed in a new manual just published by Fuji-Svea Enterprises. The manual cross-references Japanese-to-Japanese transistors in the 2SA, 2SB, 2SC and 2SD series, so that if a technician needs a Japanese transistor which cannot be easily obtained, or has been discontinued in Japan, he can find other Japanese numbers which might be possible substitutes. The manual covers approximately 3000 transistors, and is a guide to understanding Japanese transistors. The 90-page book is available for \$5.90 plus \$1 for postage and handling from Fuji-Svea Enterprise, Dept. ET, P.O. Box 40325, Cincinnati, Ohio 45240.

A Metric/Inch Gear Computer, in convenient, pocket slide rule form, is available free now from PIC Design. The slide rule is capable of indicating 18 different gear functions instantly; inch gear data on one side and metric module data on the other. One quick setting gives simultaneous readings of metric modules, diametral pitch, tooth dimensions and circular pitch plus pitch diameter



and outside diameter for both metric and inch gears. It contains 16 basic gear formulas plus drawings which show tooth size and configuration for both metric module and inch gears with 20° pressure angle. Free from Catalog Dept., PIC Design Div., *Benrus Corp.*, P.O. Box 335, Ridgefield, Connecticut 06877.

Electronic Counters are described and illustrated in a new six-page, four-color guide from Hewlett-Packard. The brochure summarizes the specifications and characteristics of 15 of the firm's counter line. Included are models from simple, low-cost, "frequency only" counters to sophisticated high-speed universal and microwave counters. Described are two new microprocessor controlled models: Model 5342A for automatic measurements to 18 GHz, and the Model 5370A Universal Time Interval Counter with a resolution of ± 20 picoseconds. Available free from: Inquiries Manager, Hewlett-Packard Co., 1507 Page Mill Road, Palo Alto, California 94304.

Replacement Belts for tape recorders, video tape recorders & players, projectors and other audio-visual equipment are detailed, illustrated and priced in the latest catalog from Projector-Recorder Belt Corp. The new catalog lists over 1000 types of belts and wheels for over 3500 models, plus a complete line of aerosol chemicals, adhesives and lubricants. The belts are listed by firm name and model number. Available free from *Projector-Recorder Belt Corp*, 200 Clay Street, Box 176, Whitewater, Wisconsin 53190.

Sound System Speakers for public address, background music and general sound system applications are detailed in a new specification sheet from Quam-Nichols Co. The literature describes 11 different eight-inch loudspeakers that cover virtually any performance, installation or price requirement. Included are single cone public address speakers, single and dual cone background music speakers, and flame retardant models. *Free from Quam-Nichols Co.*, 234 E. Marquette Road, Chicago, Illinois 60637.

Coil Replacements are detailed in a new 100-page guide for entertainment electronics and CB equipment that is available from Bell Industries. Replacement Guide No. 178 provides crossreference for some 32,000 replacement coils for TV, stereos, radio and car radios by over 400 manufacturers. Coils for equipment under 67 CB trade names have been added. Most of the coils listed are available nationwide from local distributors. The guide is free from Jerry Hall, Operations Mgr., *Bell Industries*, J.W. Miller Division, 19070 Reyes Ave., Compton, California 90224.

Current, Voltage and Insulation Testers are covered in the latest short form catalog and price sheet from a.w. Sperry Instruments. The catalog contains detailed information and specifications for snap-around ammeters, multi-testers, insulation testers, voltage indicators, and accessories. Free from a.w. Sperry Instruments, Inc., 245 Marcus Boulevard, Hauppauge, N.Y. 11787.

A Personal Communications

Catalog, covering the complete CB line from the Turner Division is now available. The new 28-page catalog has sections on microphones, stainless steel antennas, fiberglass antennas and accessories. Also included is a section on the firm's new no-solder microphone connectors. Engineering specifications are included. Available free from *Turner Division*, Conrac Corporation, 716 Oakland Road N.E., Cedar Rapids, Iowa 52402. €170

Here's a TOP DEAL for you! Buy RCA Entertainment Receiving Tubes, save the carton tops and earn valuable awards*

RCA's got the TOP DEAL of 1978 for service dealers ... a completely new collection of great merchandise awards, in exchange for RCA entertainment receiving tube carton tops. You choose from a wide selection of gifts for yourself, your family, and your home.

When you buy RCA receiving tubes, save the carton tops that bear the letters RCA and the tube type number. They are redeemable in required quantities for gifts of your



choice. Just a few are shown here.

Pick up your copy of the RCA TOP DEAL Prize book, saver envelope and award order form at your participating RCA Distributor. Save the proper number of carton tops for the prize you want, and mail with your award order form to: RCA Top Deal Headquarters, Box 154, Dayton, Ohio 45401. The award you select will be mailed to you promptly. Your order must be postmarked no later than



November 30, 1978 to take advantage of this great gift offer. Quality RCA Tubes mean a Top Deal for you. RCA Distributor and Special Products Division, Deptford, N.J. 08096.

*Save the carton top that bears the letters RCA and the tube type number.




ET/D - May 1978 / 35

TEST INSTRUMENT REPORT

If ease of operation is what you are looking for in a scope oriented toward television service work, then the VIZ WO-527A single trace oscilloscope may be just what you are looking for. Its pushbutton simplicity make it ideal for locking in standard video patterns instantly.

Equipped with a bandwidth of 15MHz, the WO-527A provides a bright, easily



For more information about this Instrument, circle 155 on the Reader Service Card in this issue.

The WO-527A oscilloscope by VIZ

Pushbutton convenience

By Richard W. Lay

readable, 5-inch, light blue display and there is minus 1,950 volts of CRT acceleration voltage. This was easily capable of pulling in the sometimes elusive broadcast VITS signal, which as you know, can be such a valuable service aid in checking proper IF amplifier response.

The WO-527A is a benchtype scope with TV V, TV H, and TV Line sweep rates that eliminate the need for time consuming stability adjustments. Triggering is indicated by the presence of a green LED and whether it occurs on the positive or negative slope is indicated by either of two red LEDs, again by pushbutton action.

The unit is basically controlled through just 14 front panel pushbuttons, plus the horizontal calibrated sweep control, the vertical volts/division control and a "times 10" horizontal magnifier which increases sweep speed ten fold for more critical viewing of waveforms.

In addition to beam centering controls, a special .4 volts P-P square wave may be fed into the vertical input for calibration purposes. This vertical input jack is one of two BNC connectors located on the front panel. A second "Ext H/Trig In" is used for connecting external signals to the horizontal deflection amplifier—such as when working with Lissajous figures—or the sweep triggering circuits. The vertical input, of course, may be used in conjunction with one of three front panel pushbuttons, one for DC coupling to the vertical amp, another for AC coupling, and the third grounds the input signal.

DC bandwidth, incidentally, is rated zero to 15 MHz, minus 3 dB, and the AC amplifier response is 20 Hz to 15 MHz.

The vertical volts/Division knob provides 11 calibrated input ranges: 20, 10, 5, 2 1, .5, .2, .1 volts and 50, 20, and 10 mV.

The horizontal position control knob is set for 19 calibrated sweep speeds, including the very handy TV horizontal and TV vertical sweep rates when the calibration knob is turned fully clockwise. Sweep rates are from .5 second to .5 microsecond.

The eleven function pushbuttons include "TV V" for full viewing of composite video waves triggered at the vertical rate; "TV H" for video waveforms triggered on horizontal pulses; "EXT" which disables the sweep and trigger circuits allowing external signals to be fed into the scope; and "NORM" which may be used in combinations with six other buttons for various triggering modes.

Additionally, the "TV Line" display button allows the full composite video waveform to be viewed one line at a time used in combination with the proper triggering source. This mode is basically the same as the TV V mode except that the trigger signal can be varied. According to the manufacturer, this is accomplished through a comparator circuit which feeds back a portion of the vertical sync pulse and thus generates a ramp voltage for differing triggering points.

The last five main control functions are "In Trig/Out Auto," the DC and AC buttons for coupling to the trigger source, and the "Trig Source" pushbuttons.

When the trigger "In" button is pushed, a trigger signal is required for sweep while sweep will continue in the absence of a signal when the button is in the out position. The "Trig Source" pushbutton allows internal triggering of the vertical amplifiers, line frequency triggering, external triggering and another pushbutton allows 10-fold attenuation of the external source.

continued on page 53

DODGE, NO.1 IN VANS, ANNOUNCES 1978.

AND THE NEWEST, MOST VERSATILE, MOST MANEUVERABLE VANS YOU CAN BUY.

THE NEW DODGE VANS **GIVE YOU SOLID REASONS** WHY DODGE IS THE NO.1 SELLER OF VANS.

ALL-NEW SEATS.

• They're more comfortable, they're more colorful, and now you can order them in plush fabrics. Mounted on curved tracks, the new seats allow a higher position for the shorter driver and more headroom for the taller driver. Optional high-

back Command seats are shown.

MORE DOORS MORE WAYS.

L. Now you can have your choice of optional sliding or standard hinged side cargo doors on all our



vans. And we offer the only full-width single rear coor in the industry. Maxivan with the Vision Van option gives you

rear quarter windows that wrap around the corners for ease in backing up

Z HIGHLY MANEUVERABLE.

J•Our turning circle, tighter than Ford's or Chevy's, gives you greater maneuverability.

23MPG HWY/ 17MPG CITY. • EPA estimates for Dodge

Tradesman B100, with standard 225-cubic-inch six-cylinder engine and manual transmission. Not bad for such a hard-working machine. Your mileage may vary according to vehicle condition, equipment, and how it is driven. California mileage lower.

5. Of all the Dodge trucks


registered in the past ten years, 96 out of 100 are still in operation. (Source: Trucks in Operation.) That's better than Ford . . . better than Chevy.

6. MORE ROOMINESS. Maxivan is eight inches longer this year for extra cargo space. And all our vans have more room up front this year.


SOME NEW OPTIONS.

• Trailer-towing packages for up to 7000 pounds gross trailer weight. Six different kinds of radios including two units with 40-channel CB. Sky Lite sun roofs, air conditioning, and more.

Buy or lease one or a fleet . . . at your Dodge Dealer's.



DEALER'S SHOWCASE



Bulk CB Antennas Circle No. 156 on Reader Inquiry Card

Disguise antennas for CB/AM/FM are now available in installer's bulk packages from Antenna Incorporated. In addition to lower cost compared to individually packaged units, the bulk packs of 24 disguise antennas are reported to provide the dealer added economy since he saves inventory space and unpacking time. By installing the bulk packaged CB/AM/FM antenna, the installer can give his customer CB capability—for now or later—at no extra cost. The antenna is pre-tuned at the factory for all 40 channels with no field tuning required. It comes preassembled with cable harness, PL-259type connector and phono plug for AM/FM broadcast radios.

Video program system

Circle No. 157 on Reader Inquiry Card

An automatic video programming system utilizing microprocessor control has been introduced by *Panasonic*. The new unit, Model TY-M100P, turns a television set or VTR on and off and repeats a weeklong schedule continuously until modified. Up to 11 channels can be programmed by pushing two buttons. Should an incorrect channel be selected by mistake, the unit automatically tunes the next highest channel. Other features are: lighted digital indicators for channel and time, seven LED lamps correspond-



ing to each day of the week, and an audible time indicator which features a clock that indicates each hour with the appropriate number of electronicallygenerated chimes.

Small Car speakers

Circle No. 158 on Reader Inquiry Card

A new line of speakers designed to fit the newer, smaller car models being produced is being introduced by *Acoustic Fiber Sound Systems*. Klassic models 2031 and 2032 are 4 inch by 10 inch bulk pack speakers designed to fit where 6



inch by 9 inch speakers used to go. Model 2031 is a dual cone speaker and Model 2032 is coaxial. The new speaker size is said to fit nicely into the rear posts in most station wagons, under the dashboard up front in many cars, truck and RVs, or anywhere in a boat or airplane. Model 2031 retails for \$17.50 and 2032 at \$24.60.

Perma Power Color-Brites show the weighto profit! Save money now on a four-pack of Perma Power C-511 Color-Brite and get this convenient

letter postage scale

This letter scale will help you save money by using the right postage. Using a Color Brite will help you save customers and build double profits...on the britener installation now, on a color picture tube sale later.

For a limited time you can save \$4.65 on a four-pack of your most popular color britener, the Perma Power Color-Brite Model C-511, boost unit for rectangular tubes. Stock up now while our postage scale supply lasts. Hurry to your distributor today!



5615 West Howard Avenue Chicago, Illinois 60648 (312) 647-9414

CB Power Supply

Circle No. 159 on Reader Inquiry Card

A new power supply designed for conversion of mobile CB transceivers into base station units has been introduced by *GTE Sylvania*. The new unit features a custom, heavy-duty transformer with full-wave bridge rectification, FET-zener regulation, and a Darlington output for regulation and thermal characteristics as well as minimum hum and ripple. Large heat-sink areas are incorporated into the heavy gauge aluminum and steel chassis and housing of the unit.



Complete overload protection is provided by a ¾ Amp, plug-in fuse located in the transformer primary winding. Designated Model PS3-AR, the supply is also suitable for powering vehicular amateur radios, tape players, and AM-FM radios.

AM/FM Stereo receiver

Circle No. 160 on Reader Inquiry Card

Two new AM/FM stereo receivers which are reported to be improved in performance at a lower cost have been introduced by *Kenwood*. The two models, KR-6030 and KR-5030, utilized what is called a new "currentmirror" type differential amplifier circuitry in the power stage that brings out the full wattage potential without loss of stability. No more than 0.1% total harmonic distortion is


C.C.C.H.C.C.HHL

reported, measured into 8 ohms across the frequency range from 20 to 20,000 Hz. Transient response is said to be excellent over the entire dynamic range, and performance quality holds, even at sustained high volume levels over long periods of time. Model KR-6030 retails at \$500 and KR-5030 sells for \$400.

Foreign Plug Kit

Circle No. 161 on Reader Inquiry Card

For world-wide travelers, a new foreign outlet plug kit is available now from *Dynamic Instrument.* The kit contains four plugs which will adapt to a foreign power converter to fit any electrical outlet in the world, including those in Australia, New Zealand and the Eastern European countries. The plugs themselves do not convert voltage, but are used in conjunction with a converter also available from Dynamic. The kit is packaged on an attractive blister card.



Beta-format videocassettes

Circle No. 162 on Reader Inquiry Card

A new line of Beta-format videocassettes from the *3M Company* are now in national distribution. They include a 30/ 60minute version (L-250) and a 60/ 120minute version (L-500). The tape used is of the same quality used in the Scotch video tapes for broadcast and industrial/educational applications. It is made of a specially-formulated highenergy oxide, and features the patented Posi-Trak backing. The L-250 length retails for \$12.45 and the L-500 sells for \$16.95. ETD





For a limited time only WESTON participating distributors offer this handsome carrying case ... FREE ... with any Model 6000 DMM you buy.

That's right! With any Weston Model 6000 DMM you buy from May 1 through August 31, you will get ... absolutely FREE ... this handsome, sturdy carrying case. This leather grained expanded vinyl pouch-style case, worth over \$15, comes with a carrying handle and a snap-loop for hanging from a belt.

The Model 6000 is the renowned "Drop-Proofed" digital multimeter with its standard built-in autoranging feature for its five measurement functions over 26 broad ranges. All ranges, including resistance, are provided with complete overload protection and automatic zero calibration.

The Model 6000 DMM comes with its unique reading "Hold" feature. It is housed in a high impact molded plastic case for extra protection, and has a sturdy, patented plastic 3-way carrying handle for greater versatility.

You get all of these standard built-in features, and two new optional ones on the Model 6000. And for a limited time only, you can also get ... absolutely FREE ... a sturdy, handsome carrying case. Call your nearest distributor now.



WESTON INSTRUMENTS a DIVISION of SANGAMO WESTON, INC. 614 Frelinghuysen Avenue, Newark, New Jersey 07114 Tel. (201) 242-2600 Canada: 1480 Dundas Highway, MIssissauga, Ontario (416) 277-3191 Europe: Ingolstadter Str. 67a 8Münch#n 46, W. Germany (49-89) 31-70-31

NEW PRODUCTS



Catalog Tool Case Circle No. 163 on Reader Inquiry Card

A new type of tool case that will allow the carrying and storing of a large number of tools and parts has been introduced by *Platt Luggage*. Called the 'catalog tool case', the new case features three separate inside sections—two tool pallets and a three-tier tool and parts tray. The


pallets are molded into a solid one-piece unit without the use of stitches seams or rivets. The parts tray is easily removed from the case and unfolds horizontally to make tools and parts easy to get at. The case itself is produced by what is called the soft-molding process to give the look of soft covering. A one-pallet or a twopallet model is available.

is factory set and non-adjustable. It features a solid jaw stop to prevent over crimping, and a cycle-controlled ratchet mechanism. It also has a retainer plate for the insulation tine, a nylon floating contact locator, a metal contact stop plate, and a metal wire stop.

Hand Crimping Tool

Circle No. 164 on Reader Inquiry Card

A new hand crimping tool with two cavities for crimping wire sizes AWG No. 18 through AWG No. 26, has been introduced by *Elco*. The upper cavity accepts sizes No. 18 and 20 gauge, while the lower cavity accepts sizes No. 22 through 26. The tool, called the Varilok,



CATV Modules Circle No. 165 on Reader Inquiry Card

A new series of hybrid CATV modules featuring all-gold metallized transistors, wires and substrates is now available from *Motorola*. Designated the MHW1000 series, the new modules feature improved geometry transistors in the push-pull configuration, reducing 35 channel cross modulation distortion by a factor of 3 dB, and 35 channel composite "triple beat" distortion by 3½ dB. While Noise Figure has been improved by over ½ dB, precise 75 ohm impedances are

Another reason to join RCA's QT Parts Program! You get four free information packages every year.



RCA's QT-150 Parts Program is better than ever! Registered dealers receive four free information mailings per year through RCA's Direct Information Service program. Quarterly mailings include: Complete Dealer Price Book — RCA Consumer Parts • Latest Price Supplement • RCA Drawing Number to Stock Number Cross Reference

Color TV Module Cross Reference • B&W TV Module Cross Reference Dealer QT Inventory Control Form; and many other useful publications. To join, contact your RCA Distributor and register as a QT Dealer. You will receive your package of 150 of the most-needed, fastest-moving parts to repair older TV sets. You will also receive your first quarterly information package. Every information mailing will include the latest price publication, plus additional infor-mation about RCA Parts required in your servicing business.

Don't forget, your QT Parts inventory program has automated annual drop-ship updating for your convenience. A special QT Parts Rack is also available to save time and space.

OT Parts

Call your RCA Distributor or write to RCA Distributor and Special Products Division, Deptford, N.J. 08096.

 \mathbf{H}

Circle No. 135 on Reader Inquiry Card



"It seems like some instrument companies expect the customer to do the quality control testing on <u>their</u> instruments. I've heard of a case where someone had to buy three or four DMMs before he got one that worked right. Not so with VIZ.

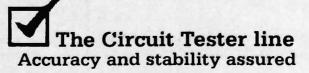
"We test and calibrate every instrument before it leaves the factory. No company can beat that, and few come close. The circuit-tester seal on each VIZ instrument ensures that you're getting the highest accuracy and long-term stability possible. "In fact, in the two years since VIZ took over the test instrument business, returns for repair have been almost nonexistent. However, should you have a problem, our nation-wide network of sophisticated service centers guarantees that you'll get your instrument back <u>fast</u>. Check this out with your VIZ distributor — he'll confirm our reputation.

"Because I test all circuits here, you can

be confident when you test your circuits with VIZ instruments."



335 East Price Street Philadelphia, PA 19144 (215) VI-4-2626



7000

said to reduce cable reflections. Frequency response flatness are reported to make the series ideal for use in extensive CATV systems, where small irregularities, or "signatures", in a long cascade of identical amplifiers can cause cumulative degradation. Included in the series are Input and Output Trunk Amplifiers, Line Extenders, and a Reverse Amplifier.

Torque Tool

Circle No. 166 on Reader Inquiry Card



A new hand tool designed for loosening those "frozen" screws and screws set with power or impact type drivers is new from *Hunter Tools*. Called the "Tork-it", the tool features a swivel handle that allows it to function also as a standard screwdriver. Tork-It blades are made from special shock resistant alloy tool steel, electronically heat-treated and tempered. All blades are 1/4-inch hex drive. The new tool is actually a six-piece set, including the handle, 3 phillips blades and 2 slotted type blades. It comes in a plastic case that can hang on the wall or fit in a tool box.


Extension Speaker

Circle No. 167 on Reader Inquiry Card

A new small extension speaker system for mobile and home use is new from *Electronic Industries*. The system, called the HF7 Goliath, is contained in a damped, hermetically sealed aluminum enclosure and boasts a 4-inch acoustic suspension woofer and a one-inch direct radiating advance design tweeter. Both woofer and tweeter are equipped with a high temperature voice coil. The system has a 30 watts per channel RMS speaker capacity, 50 watts peak, and an impedance level of 4 ohms. Specifications include a 55-22,000 Hz fre-

000

000



quency response, a crossover at 2500 Hz with 12 dB per octave slope and an 89 SPL at 1 watt RMS input at 1 meter. Suggested list is \$69.95 each, or \$139.95 a pair.

Digital Multimeter

Circle No. 168 on Reader Inquiry Card

Two new digital multimeters—the 3-digit Model LM-300 and the 31/2-digit Model LM-350—have been added to the *NLS* line. Both instruments feature LCD numeric readouts which are said to provide ease of viewing in bright sunlight. The LCD's also reduce power consumption. Measurements include AC and DC volts, resistance and AC and DC current. Options include a leather carrying case, a tilt stand case, and panel mount flange, a 45kV high voltage probe, an RMS probe, rechargeable batteries and charger unit. LM-300 is priced at \$99.50 and Model LM-350 at \$125.



Logic Probe Circle No. 169 on Reader Inquiry Card

A new logic probe for digital testing that accumulates multiple pulses in pulse trains for frequency response greater than 50 MHz has been introduced by *AVR Electronics*. Called the Catch-a-Pulse Experimentor, the new probe features LEDs that will respond to single pulses up to 20 µsec. It is compatible with RTL, DTL, TTL, CMOS, MOS and microprocessors using a 3.5V to 15V power supply. Thresholds are automatically programmed. No adjustments are required, and there is visual indication of

The RF testing kit for professionals. The WATT-KIT puts RF equipment testing all together. Kit consists of a Type 1000 RF

Directional Wattmeter, 100 watt plug-in elements to measure from 25 MHz to 1 GHz, UHF con-

nector, two-foot patch cable with connectors and luggage style carrying case. Available with 100 watt dry terminat-

Wattmeters

A UNIT OF GENERAL SIGNAL RAWNOND, MAINE 04071-TEL 207-655-4555

Ford announces the new Super Van.

Ford goes out front in van design again by adding 20 more inches in length! Advanced design for roomy comfort—the engine's moved forward for more move-around room up front. Even a new tilt steering wheel option! Plus swivel Captain's Chair option.

Body-on-frame construction—built like no other van! Only Ford has this separate frame! Rubber mounts cushion, insulate the body. Engine range: 4.9L (300 CID), 5.8L (351 CID) and 7.5L (460 CID).

Carry cargo you couldn't before—thanks to Super Van's extra length! Long load or heavy load—Ford vans really deliver!

There are more Ford vans on the road today than any other make. Based on cumulative registrations as of 7/1/76.

FORD D SISION

75" ANEIVERSAFY



Of all Ford Trucks registered over the last 12 years, 95 out of 100 are still on the job. (Based on cumulative registrations as of 7/1/76.)

C cle No. 119 on Reader Inqu ry Card

Urgent.


Other phone answering machines only take calls. Ours calls you.

Dictaphone announces a system that not only records messages, but calls you and delivers them.

It's our new Ansafone 696 telephone answering system.

After it records a message, it will rjng any number you tell it to — including a beeper service, if you have one.

Ansafone 696 means you never need to miss an urgent call — no matter where you are.



For more information on Ansafone 696, fill in the coupon or call toll-free:

800-431-1710

(In New York call 914-967-3810)

Name	_				
Title					
Phone					
Company _	_				
Address					
CityStateZip					
	Oak Stree				
Dictaphone and A Corporation, Rye,		demarks of Dictaphone IET-058			

Circle No. 113 on Reader Inquiry Card 44 / ET/D - May 1978



logic levels, using LEDs to show HI, LO, Bad Level or open circuit logic and pulses. The instrument has shirt-pocket portability, with a protective cap over the tip and a removable coiled cord. Priced at \$22.95.

Audio Connectors

Circle No. 170 on Reader Inquiry Card

A new line of audio connectors that feature interchangeable and add-on components has been introduced by *Philips Audio Video Systems*. Manufactured in Switzerland under the name of Neutrik, the connectors feature housings of a zinc, molybdenum, copper and aluminum alloy. Inserts are of fibre-glass rein-



forced high temperature, hard plastic. They have a matte nickel finish with corrosive-resistant silver plated contacts, with an alternative choice of black finish with gold plated contacts. The new connectors feature a cable collet-type clamp that accepts cables from 4.5 to 7.0 mm in diameter, and interchangeability of components.

Triggered Oscilloscope

Circle No. 171 on Reader Inquiry Card

A new 20 MHz triggered oscilloscope that is reported to offer maximum display stability with minimal adjustments has been introduced by *Leader Instruments*. Designated Mode LBO-507, the new scope is said to offer also a trigger sen-



sitivity over the entire operational range. It offers pushbutton switch selection for all functional demands: 10 mV/cm vertical sensitivity calibrated in 11 steps-in a 1-2-5 sequence up to 50V/cm with variance control; and a 17.5nanoSec rise time to help achieve laboratory grade performance. Accuracy is ±3% with input impedance rated at $1M\Omega$ shunted by 35pF. Bandwidth is DC - 20 MHz (-3dB) and AC-2Hz-20MHz (-3dB). Sweep speed for the LBO-507 is 0.5µSec/cm, 18 steps in a 1-2-5 sequence-up to 500µS/cm with variable control, and with X5 magnification that delivers 100nanoSec/cm maximum speed to facilitate quick precise readings. Priced less than \$500.

Frequency Indicator

Circle No. 172 on Reader Inquiry Card

A new "add-on" universal received frequency indicator for RDF's and multiband communication receivers is available from *Gemini Electronics*. Designated Model NM 14-15, the new indicator can be used with any transistorized super-heterodyne receiver with an IF of 455 kHz employing subtractive mixing. A simple two wire connection to the receiver's VFO is the only electric connection required. The indicator can be mounted on the rear of most portable RDFs, or bulkhead mounted for fixed



installations. Model NM 14 is a 4 digit unit with a range from 100 kHz to 9.9MHz. Model NM15 is a 5 digit unit with a range from 100 kHz to 35.000 MHz. NM14 is priced at \$139.95, and NM15 is priced at \$149.95.

Ultrasonic Parts Cleaner

Circle No. 173 on Reader Inquiry Card

A new ultrasonic cleaner for small electronic components is new from the *Branson Company*. Designated Model B-3, the new unit has a one-pint capacity and is reported to remove dirt, tarnish, oils, wax and other residue from small sub-assemblies in seconds. It is a tabletop unit that plugs into any 115 volt out-



... It's a textbook for the independent electronics service technician who is actively engaged in consumer and industrial service markets.

Prepared by the editors of ELEC-TRONIC TECHNICIAN/DEALER, this comprehensive management guide is must reading for all service technicians and dealers who have to cope with the day-by-day problems of running a small business. ET/D "Modern Serviceshop Management" will focus on three major categories:

 BUSINESS MANAGEMENT – with chapters on basic accounting procedures, ratio analysis, planning for profit in the business environment and current asset management.
 SERVICING OF ELECTRONICS EQUIPMENT – with chapters on troubleshooting transistorized circuits, modern test equipment, digital electronics, industrial control systems and modern serviceshop layout. • NEW BUSINESS HORIZONS with chapters on whether to expand your business, contract service, business opportunities in medical electronics and service business opportunities in small industrial settings. This manual is in the works now, so order your copy now by sending in your order with remittance. No service shop should be without this manual from one of the outstanding book publishing houses in the country.



CLIP AND MAIL TO:

ET/D MAGAZINE 1 East 1st Street Duluth, Minnesota 55802

Please send______copy(ies) of ET/D's Modern Serviceshop Management at \$12.95" per copy Enclosed is a check for S______to cover the cost of the textbook plus shipping and handling expenses. ET/D Modern Serviceshop Management will be shipped immediately following publication:

NAME_

COMPANYNAME

ADDRESS

CITY_____STATE ____ZIP ____ Mail this order blank along with your payment to:

Book Dept. ET/D Magazine 1 East 1st St.

Duluth, Minnesota 558O2

 Please add \$1.50 per order to cover postage and handling. On multiple copy orders add 25c for each additional copy (for example, two copies would cost \$1.75 for postage and handling).

Publication Date: September 1, 1978-Orders will be fulfilled within 60 days of the publication date or within 60 days of the date of order, if received after publication date.



let. It features a stainless steel tank and a shock and flame resistant housing. Common water base cleaning solutions are suitable for use in the B-3, which converts AC current into ultrasonic bubbles that clean the components.

Stereo Cassette Deck

Circle No. 174 on Reader Inquiry Card

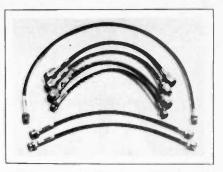
A new stereo cassette deck that features ferrite heads and a Dolby noisereduction system, has been introduced by *Sony*. Designated Model TC-K3, the new unit also has a DC servo-controlled motor and bias and equalization settings for standard, ferri-chrome and chromium-dioxide tape. The deck has a wow and flutter level of only 0.08%, an S/N ratio of 58db and a wide frequency response of 30Hz (± 3db). The total harmonic distortion is only 1.3%. The TC-K3 also features automatic end-oftape shut-off, large illuminated VU meters and a removable cassette compartment lid for easy cleaning and demagnetizing. Suggested list price is \$220.



Test Cables

Circle No. 175 on Reader Inquiry Card

A new line of test cables for laboratory, service bench and systems use is now available from *Compac*. The new cables come in many different types, including: RG 55, 58, 142, 172, 188, 214 and 223.



Six standard lengths from 12 inches to 72 inches are offered, with other lengths obtainable on order. Various connectors such as type N, BNC, TNC, SMA, SMB, SMC, and UHF are available. These connectors meet MIL-C-39012 specifications, where applicable. Custom semi-rigid cables are also available. Single piece prices range from \$12.95 to \$17.35.

Small Parts Cabinet

Circle No. 176 on Reader Inquiry Card

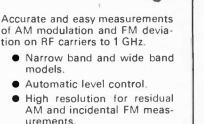
A new nine drawer steel parts cabinet that should solve problems of storing, maintaining and organizing stocks of small electronic parts, components, nuts, bolts, etc. is available from *Ready Metal Company*. The new cabinet is 24 inches high, 121/2 inches wide and 12

modulation

COPENHAGEN

meters





• Low internal distortion.

Contact us for complete information.



Circle No. 126 on Reader Inquiry Card



Circle No. 117 on Reader Inquiry Card

Top Of The Line-

And Internet

181

Always!

Quality control is a way of life at Workman and their new WEP semiconductor line is no exception.

Because of the sophisticated materials, critical tolerances and intricate components in entertainment semiconductors, WEP Semiconductors are subjected to quality control inspections far above industry standards — both in-process and pre-packaging. In using Workman WEP Semiconductors you are assured of the finest product available.

Back this up with Workman's new WEP Semiconductor Catalog and Cross Reference Guide listing over 137,000 crosses from manufacturer's part numbers you're assured of accurate replacement and guaranteed satisfaction with Workman's emphasis on individual component excellence.

Packaged in either attractive space-saving stock boxes or blister hanger cards carrying complete cross reference and technical specifications, the new WEP line is available through the nationwide chain of Workman distributors.

Your business card or letterhead will bring immediate response from one^oof our factory representatives.

Ask for Catalog X78.





SARASOTA, FLA. 33578 P.O. Box 3828 (813) 371-4242 TWX 810-864-0401 Workman Sara




inches deep. Each of the nine drawers is divided into three sections, and each section has nine adjustable dividers, providing individual compartments for up to 270 different parts. A bar lock secures all drawers, and the bar includes provision for a padlock to be used for total maximum security. Priced retail at \$88.88.

DIP Plugs & Covers

Circle No. 177 on Reader Inquiry Card

For anyone who builds their own interconnect assemblies, new 14 and 16 pin plugs that fit into standard DIP sockets are available from OK Machine and Tool. The plugs feature U.L recognized glass-filled thermoplastic bodies and solder lugs on the top side are slotted for easy attachment of cable leads. Rectangular legs assure dependable insertion in DIP socket. The leg/solder lug is




Circle No. 146 on Reader Inquiry Card

one-piece of gold plated phosphor bronze. Packed two to a package, the plugs come with slotted top-entry covers. Package of two 14-pin units are priced at \$1.45, and the 16-pin version is \$1.59.

Removable CB Antenna

Circle No. 178 on Reader Inquiry Card

A new hatchback/multi-mount base load CB antenna is now available from Channel Master. The new antenna features a Quick Lock removal system that allows the unit to be installed or removed with just a twist of the wrist-handy




when parking or driving through car washes. Includes an adjustable S-mount for installation of antenna on trunk lip, trunk groove, hatchback or hood groove of most cars. The antenna comes with 17 feet of RG 58U low-loss coaxial cable and a factory installed PL 259 connector. Overall height of complete unit is 46 inches. Retai price is \$26.95.

Tie Mounts

Circle No. 179 on Reader Inquiry Card

A new nylon tie mount that is reported to have a pull-away force of a half pound per square inch is new from Tyton. The new mount is molded from 6/6nylon and features an adhesive backing with a

Circle No. 133 on Reader Inquiry Card -----



EL ELTRON

Grab the book for Grabbers.

electronic test accessories is up for grabs.

In it, you'll find a complete line of GrabberTM test clips, designed to simplify testing of everything from conventional components to maximum density DIP's.

Unlike some test clips. Grabbers provide a positive connection that won't pop off. And its gold plated hook has no sharp teeth to damage wires.

Plunger type action makes the Grabber easy to operate. And

Our big 90-page catalog of the spring is stainless steel for extra long life.

Grabbers are available in a wide range of sizes. You can choose between various other-end connectors, such as banana and pin plugs, or you can wire your own test leads using our simplified assembly procedure. Models accepting 6-32 threaded leads are also offered.

Send for free catalog or see your favorite electronic parts distributor. See our pages in EEM.

AVAILABLE THROUGH YOUR FAVORITE ELECTRONIC PARTS DISTRIBUTOR

ITT POMONA ELECTRONICS

1500 East Ninth St., Pomona, Calif. 91766 Telephone (714) 623-3463 • TWX: 910-581-3822

You can be sure

more times in more circuits in more places than with any other multimeters on the market today

Each Sencore DVM is backed with 15 Megohm input impedance for one third less cir-

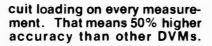
DVM38

\$395 3½ DIGIT .1% DCV ACCURACY AUTO-RANGING DVM

A "prime" standard at your fingertips for measurements you can trust. Auto-ranging for extended low-level range and ease of operation. 15 Megohm input impedance assures .1% reading accuracy is maintained in solid state circuits. Highly sensitive, yet fully protected to 2000 VDC overloads. Hi-Lo Power Ohms circuit simplifies in-circuit resistance measurements.

DVM37 New \$268 3% DIGIT .1% DCV ACCURACY PORTABLE DVM

Prime standard .1% accuracy on the bench or in the field for less than \$250. The DVM37 is the most accurate portable DVM you can buy, with 15 Megohm input impedance for 50% more accuracy. Includes automatic features-Auto Zero, Polarity, Decimal, Overrange. Fully protected inside to over 2000V on all functions, including Ohms, and protected outside with superrugged case. Full ranges for every test, Fingertip "Push-On" switch in probe saves batteries as power is applied only when needed.



\$225 **DVM32** 3½ DIGIT .5% DCV ACCURACY PORTABLE DIGITAL MULTIMETER

Bench and field master for digital accuracy measurements anywhere. 0.5% DCV accuracy, backed with 15 Megohm input impedance. Exclusive battery-saving Auto-Display turns the display on automatically when you make a measurement. 2000 V input protection on all functions and ranges-including Ohms.

DVM36 \$158 3½ DIGIT .5% DCV ACCURACY POCKET PORTABLE DVM

Pocket portable lab accurate performance that fits every budget with highest performance-to-price benefits of any meter. .5% DCV accuracy, backed with 15 Megohm input impedance for lowest circuit loading. Full protection to 1000 V on all functions and ranges-including ohms. Drop-proof case. Battery-saving "Push On" button in probe.

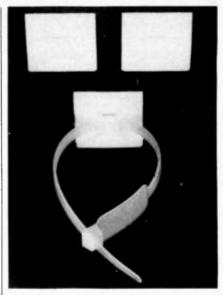
DVM35 \$134 **3 DIGIT 1% DCV ACCURACY** POCKET PORTABLE DVM

Fast, direct reading digital accuracy for the man on the go. Same features as DVM36, except 3-digit, 1% DCV accuracy, backed by 15 Megohm input impedance that is ten times more accurate than analog meters.



DIGITAL MULTIMETER SPECIALISTS 3200 SENCORE DRIVE SHOUR FALLS SD 57107 (605) 339 0100

Circle No. 138 on Reader Inquiry Card



paper backing that is easily peeled off before mounting. The new mounts are available in 3/4 inch and 1-1/8 inch sizes. Both sizes have a low-profile head. The ties can be inserted from four sides.

Bench-top Repair System

Circle No. 180 on Reader Inquiry Card

A new portable bench-top repair system for rework, repair and modification of circuits boards and other electronic assemblies is available from Pace. Designated Model PRC-150A, the new system has an integral motor pump which



permits controlled desoldering for removal of solder joints via pressure, vacuum and hot air jet. Also provided is a high torque, low RPM output for abrading, milling, drilling, grinding and cutting. A universal power cord is connected to a variable AC output to operate a thermal parting tool and a lap reflow soldering tool. Also an optional Integral Cycle Zero power switch is available which eliminates transients and spikes that can damage C-MOS and MOS/FET devices. Priced at \$895.


Two-way Splitter

Circle No. 181 on Reader Inquiry Card

A new two-way splitter for indoor/ outdoor use has been introduced by Multi Products International. Designated Model 1003, the new splitter fea-



In stock at your favorite local Sencore Full Line Distributor. In Canada: Superior Electronics




tures a rugged zinc die-cast body with nickel-over-copper plating and fully machined connectors. Model 1003 has a frequency range of from 5 to 100 MHz. and is rated at a 3.5 db insertion loss with a minimum of 30 db of isolation and a return loss of over 20 db.

Power Amplifier

Circle No. 182 on Reader Inquiry Card

A new solid-state power amplifier that delivers 125 watts with less than 2% harmonic distortion from 50 to 15,000 Hz has been introduced by Bogen. Designated Model MT-125B, the new amplifier is only 81/2 inches wide and can be used in every type of sound reinforcement and paging system, and in indus-

trial applications. Frequency response is ±2 dB from 20 to 20,000 Hz. Hum and noise is at least 85 dB below rated output. Output regulation is better than 2 dB from no load to full load. Only 200 millivolts input is required for full rated output. The MT-125B offers multiple balanced or unbalanced outputs: 4, 8, and 16 ohms; 25 and 70 volt constant voltage; and 110 volts, for industrial applications.



Portable Oscilloscope

Circle No. 183 on Reader Inquiry Card

A new portable, dual-trace oscilloscope with triggered sweep is new from B&K-Precision. Designated Model 1432, the new scope has a bandwidth of 15MHz with a vertical sensitivity rating of 2 mV per division. Usable response extends



beyond 30MHz. Model 1432 features an optional battery pack that mounts inside the case. A built-in universal power supply provides operation on 117VAC,

TECHNO ELECTRONICS 63-02 39th Ave. P.O. Box 277 Woodside. N Y. 11377 (212) 899-3902 ORIGINAL JAPANESE TRANSISTORS							
2SA509 2SA545 2SA545 2SA643 2SA663 2SA663 2SA683 A649 2SA747 2NB324 A31 2SB305 B415 B414 2SB492	69 594 69 69 849 849 849 5 59 59 59 59 59 59 59 84 5 99 5 99	25C458 25C460 25C460 25C482 25C493 25C536 25C537 25C711 25C715 25C756 25C756 25C755 25C756 25C758 25C758 25C839 25C839	58 58 1 49 3 89 99 58 39 58 2 79 49 3 59 49 49 49	25C900 25C945 25C1030 25C1030 25C1061 25C1096 25C1096 25C1126 25C1126 25C1123 25C1226 25C1239 25C1279 25C1306	49 49 1 19 2 79 99 3 99 1 29 3 99 1 29 3 99 3 99 3 99 3 49 3 49 3 29	25C1307 25C1312 25C1419 25C1419 25C1674 25C1675 25C1675 25C1678 25D92 25D235 25D235 25D261 25D325 25D471 25K19	3 29 49 58 1 09 84 1 25 58 2 2 3 1 49 84 59 1 09 84 74 79

Ircle No. 141 on Header Inquiry Card



ATTENTION SERVICE DEALERS

Buy directly-Top Line Solid State Replacements

40% Off Dealer Cost 2 Year Warranty Devices



These are professional devices which replace over 130,000 industry types, and ycu buy them at substantial savings.

To Order: Send us the ECG. SK, or GE numbers and we will promptly ship you the premium PR direct Replacements,plus a free PR Replacement

Guide. Remember, these are top quality, no culls, no seconds. Orders over \$25.00 shipped free. Orders up to \$25.00 add \$1 UPS. All orders over \$100.00 receive 5% discount. To approximate amount of you order, deduct 40% from dealers cost of ECG, SK or GE types. All orders shipped within 24 hours. Also, send or call for our free catalog of original Japanese transistors at substantial savings,

P.O. Box 270, Garwood, NJ 07027 DEVCO (201) 688-0300



A Platt tool case won't fall apart at the seams because there are no seams.

Unlike other tool cases, the pockets on a Platt Pallet are molded without any seams, stitches or rivets to form a onepiece unit. It's practically indestructible.

The case itself has that same rugged construction. It comes in either tough, lightweight ABS Thermoplastic, rich looking expanded vinyl or a combination of both.

Platt also has rugged hardware. Like an aluminum rim for extra strength. Steel core handles. And tough brass locks.

Inside there are compartments for larger tools, parts boxes and testing equipment. And multiple lid pockets for paper and order books.

Besides having a tough case Platt has a tough 5-year guarantee on both the case and pallet.



Pat. No. 3,880,285

Cases for business and industry.

2301 S. Prairie Ave., Chicago. Ill. 60616 (312) 225-6670

Circle No. 132 on Reader Inquiry Card

ET/D - May 1978 / 51

Circle No. 111 on Reader Inquiry Card

234VAC, 12VDC or the optional internal batteries. Both high and low-voltage power supplies are fully regulated, maintaining time base and amplitude accuracy over a wide range of input voltages. Also has capability for algebraic addition and subtraction of channel A and B input signals. Price at \$750.

UHF/VHF Preamplifier

Circle No. 184 on Reader Inquiry Card



A new solid state UHF/VHF all channel preamplifier with an indoor mounted power supply and two-way splitter is being introduced by Blonder-Tongue. Called the Voyager II Dual, the new preamplifier features separate UHF and VHF inputs for service where individual UHF and VHF antennas are installed.

Weak signal performance, or noise figure, of the new unit plus the mast mounting feature, is reported to result in a reduction of snow on weak TV channels. Four silicon transistors are used in three independent amplifying sections, and the two-way splitter allows connection to two TV sets with minimum interaction.

Hex Crimp Tool & Connectors

with 12 complex toks in the 3/2" could find and a 1226 Foll bits child f a 1226 Foll bits child f

Circle No. 185 on Reader Inquiry Card A new improved hex crimp tool, No. CR-596, that is said to eliminate problems of misaligned connectors which frequently occur with ratchet type tools, has been introduced by RMS Electronics. The lightweight tool fits installers belts for working with one hand. It incorporates a "positive homing action" design that is said to assure a full crimp everytime. Introduced along with the new tool is a line of new 'F' male connectors with an attached one-half inch crimp ring. Both connectors are designed for a secure grip for coaxial cable connections

Frequency Counter

Circle No. 186 on Reader Inquiry Card



A new six-digit EMI-proof frequency counter with direct count to 225 MHz and a nominal sensitivity over this broad spectrum of 50 mV is new from Ballantine Labs. Designated Model 5725C, the new counter has a non-blinking display using jumbo 0.43 inch bright orange LEDS. It has a simple single switch for selection of readings in Hz, kHz, and MHz. The unit provides frequency, totalize and ratio capabilities, with resolution from 1 kHz to 0.1 Hz through four selectable gate times. Case is shock resistant and flame retardant. Priced at \$295.

Wide-band Splitter

Circle No. 187 on Reader Inquiry Card

A new wide-band splitter for TV cable systems that is said to eliminate the need for a second cable for video or AM radio signals has been introduced by Extronix, Inc. The new unit handles any signal from audio or video through the whole spectrum of AM and FM radio, VHF and UHF television. It has a DC to 890 MHz response which permits combining services on one cable. Model 1502A provides a two-way split for 75-ohm lines, with 6 dB nominal loss and with typical return losses of 30 dB to 300 MHz and 25 dB to 890 MHz. ETD

MAGNETISM

continued from page 24

power out cannot exceed the power in. Assuming small losses, if we raise the voltage, we lower the current, and vice versa. This results in an impedance ratio which is the square of the transformation ratio. ET/D



EXACT MEASURING is a must when you retail coaxial cables, audio cables, and electronic/electrical wires. You can work confidently and quickly ... yet keep close control with HYKON WIRE METERS and REELS set up on a counter or as a portable combo. Wire up to 1" diameter pulls from stock through the meter onto take-up reel for neater delivery. Write for details or call us at AREA 216 821-2320

MANUFACTURING CO. ET-161 East State Street ALLIANCE, OH 44601

Circle No. 125 on Reader Inquiry Card

This article was intended to take some of the confusion out of practical magnetic device theory, which is neglected in most literature for service technicians. It is beyond the scope of an article of this length to cover magnetics in greater depth, but the reader should find it possible to read more advanced texts, using this article as a 'stepping stone."

Test Instrument

continued from page 36

VIZ's unique trigger level adjustment control utilizes the red LEDs (previously mentioned) for quick identification of either positive or negative triggering. Rotating this trigger control button triggers the sweep—illuminating the green LED for verification—and then simply by centering the vertical and hor zontal position controls the beam is brought into full view. Thus, there is no need for beam finders.

The WO-527A is fully compatible with 50/60Hz 115 or 230 volt supplies through a simple back compartment switch and is capable of 600 volts P-P at both the vertical and horizontal amps.

It's also capable of "Z axis" performance through a special connector, also located in the back compartment, when used in conjunction with a second signal source.

The unit retails at \$525. ETD

SPECIFICATIONS

FREQUENCY RESPONSE: Vertical Amplifier DC ... DC to 15 MHz (-3db) ... 20 Hz to 15 MHz (-3db) AC Horizontal Amplifier AC ... 50 Hz to 1 MHz SENSITIVITY: Vertical Amplifier ... 10mV P-P/cm Horizontal Amplifier ... 100mV P-P/cm "Z" Axis typical 5V P-P to cutoff INPUT IMPEDANCE: Vertical amplifer, 1 Meg/28pf with X1 probe, 1 Meg/56pf with X10 probe, 10 Meg/6.5pf Horizontal amplifier, 1 Meg/30pf TRIGGER FUNCTIONS: Trigger Input ... 1 Meg/30pf Trigger Modes ... Internal positive Internal negative External External/10 TV V low pass TV H high pass TV Line 60 Hz Trigger Sensitivity ... 10m, DC to 15 MHz Trigger Stability + or - 10 mV Trigger Adjustment Range ... 20-to-80% P-P Trigger Display, + or - LED. SWEEP OSCILLATOR.

Time 0.5 uSec/cm ot 0.5 sec/cm in 19 steps with + or - 1% accuracy Oscillator speed is expandable to 10 times.

9)) YI	EAF	S		-		
()) N		RA	NT	YI	UNIT SHITT	Ľ
EX	ACT						
							~
	SY	LV	АГ	A I P	l E		7
		Se	mico	nduc	tors		
ECG.		ECG.		ECG		(OG)	
100	. 94	163	8.10	220	1.90	289	. 88
101	.98 1_04	165	5.75	221	1.90	290 291	.98
102A		171	1.37	223	2.79	292	2.26
103	1.05	172A	. 72	224	5.06	293	1.08
103A	1.11	175	1.62	225	4.36	294	1.14
104	1.20	176	2.06	226	1.67	295	2.02
105	2.60	177	.49	228	1.21	297	1.13
107	. 79	180	6.39	229	1.06	298	1.13
108	.89	181	5.40	231	4,40	300	2.02
121	2.38	182	3.35	232	.70	302	2.80
123	. 79	183	3.63	233	. 76	306	2.80
123A		184	1.37	234	. 72	307	2.57
124	1.53	185	1.70	235	3.83	308	7.65
126	1.16	186A 187A	1.46	2 36	7.57	309K	3.63
128	1.37	188	1.59	237	5.07	310	7.65
129	1.56	189	1.59	238	8.95	311 312	2.13
130	1.95	190	1.85	241	1.71	313	1.00
131	1.98	191	2.07	262	1.90	314	7.85
132	1.01	192	. 98	276	8.72	315	2.01
133	1.14	193	1.04	278	2.36	316	2.74
152	1.43	194 195a	.82	279	5.85	317	24.20
154	1.85	196	2.06	280 281	5.06	318	20.60
155	2.02	197	1.89	282	4.24	320	1.11 26.00
157	1.63	198	1.95	283	6.32	321	7.65
158	1.08	199	. 59	284	7.35	322	1.80
159	.86	210	1.37	285	7.99	323	3.53
160	1.43	211	1.56	286	5.75	324	3.53
161	.98	218	3.08	287	. 69	325	27.50
				288	.74	326	. 96
1 • F-	A-S-T S	ame D	ay Shi	pping	In Sto	ck!	
FR	EE Fre	ight or	all p	repaid	orders	5	
• EX	CLUSI	VE 3 Y	EAR C	ONDI.	TIONA	L	
	ARRAN						
1 • Li	mited (ime of	nly-Dis	t. pric	ing for	Deale	ers .
• NO	O Min.	Order	-Quan	tity Di	scounts	Avai	lable
+ EX	CLUSI	VE INV	ENTO	RY AD	JUSTM	ENT!	
1 · Lo	nger H	ours-M	on-Sal	, 9a-1	Op, Su	n. 1-7	p
	—CAL	L TOD	ΑΥ	. To	place 77-560	your	order
	(518) 4	77-556	8 or 4	77-560	0	
1 Ca	mmu	nicati	ione	ETI	/ 11-	limit	bod
28	5 Colui	mbia T	pk., R	enssela	aer, N.	Y. 12	144
	EX	ACT J	APANE	SE AN	AILAB	LE	
T.					10-S		
	MON	VITOR	-ELE	CTRO	NIC PA	RTS	
Cir	rcle No	100		oade	Inoui	n. C.	rd
		J. 109	On H	eauer	inqui	iy Ca	u u



Circle No. 120 on Reader Inquiry Card

CLASSIFIED

RATES: 40 cents per word (minimum charge, \$10). Bold face words or words in all capital letters charged at 50 cents per word. Boxed or display ads charged at \$46 per column inch (one inch minimum). For ads using blind box number, add \$5 to total cost of ad. Send ad copy with payment to: Dawn Anderson, ELECTRONIC TECHNICIAN/ DEALER, 1 East First Street, Duluth, MN. 55802.

BOX NUMBER REPLIES: Mail box number replies to: ELECTRONIC TECHNICIAN/DEALER, Classified Ad Department, One East First Street, Duluth, MN 55802. Please include box number in address.

WANTED

Wanted—Used picture tube rebuilding equipment. Send description, asking price and phone number to Telcolor, 2600 Crispin Ave., Charlotte NC 28208. 5/78

HELP WANTED

Outside Service Technicians. Paying top wages for best qualified men. Qualifications for position: total honesty, industrious, ten or more years direct television experience, nondrinker, non-smoker, must be able to work without supervision. Present employees grossing over \$20,000 yearly. Send resume to American Television Service, 1032 South State, Orem, Utah 84057. 678

FOR SALE

REPAIR TV TUNERS-High earnings, Complete Course Details, 12 Repair Tricks, Many Plans, Two lessons, all for \$2. Refundable. Frank Bocek, Box 3236, Ent., Redding, CA 96001. T/F

PICTURE TUBE MACHINE

We buy and sell NEW AND USED CRT rebuilding machinery. COMPLETE TRAINING. Buy with CONFIDENCE from the ORIGINAL MFGR. For complete details, send name, address and zip code to:

LÄKESIDE INDUSTRIES 3520 W. Fullerton Ave., Chicago, IL 60647 Phone: 312-342-3399 TF

FREE MONTHLY LISTING of IC's, transistors, regulators, opamps at super savings e.g. SN7400-.08, 2N2222A-.08, LM309K-.50, LM709C-.13. Many, many more great buys. Write us to be put on our monthly m/l. Industrial Semiconductors Inc., 97 Rantoul St., Beverly, MA 01915. 9/78 TUBES—Receiving, Industrial and Semiconductors, factory boxed. Free price list. Low, low prices. TRANSLETERONIC INC. 1365-39th Street, Brooklyn, N.Y. 11218E 800-221-5802, 212-633-2800. 4/79

WHY PAY MORE? Now buy an original part # (Japanese or American type) for your ECG, SK, GE, WORKMAN or HEP transistor needs for 35% to 55% off regular dealer net price. Contact us with your needs and quantities used now and we will quote you immediately. Discounts vary with quantities used.

Bescor, 547 S. Broadway, Hicksville, NY 11801 (516) 822-3988 7/78

TV AND RADIO TUBES .36¢ EA!! Send for free color parts catalog. Your order free if not shipped in 24 hours. Cornell Electronics 4215-17 University San Diego California 92105. TF

THERE'S NO NEED TO BUY ORIGINAL JAPANESE TRANSISTORS WHEN OUR REPLACEMENTS WILL DO THE JOB of many original types. Phyltron's LX123A replaces over 50 Japanese types in our catalog. Don't tie yourself up with excessive inventory, buy Phyltron Electronics replacement transistors and save.

Write for free catalog. One year unconditional guarantee. Phyltron Electronics, 487 Springfield Ave., Summit, NJ 07901. TF

MAKE PC BOARDS. Step-by-step "How-to" manual with build-it-yourself equipment plans, charts, and illustrations. For Polyez and Film-Chemical processes. \$4.98 plus 50¢ P&H. Century American Instruments, Dept. 516, Box 1014, Placentia, CA 92670. 5/78

DIRECT ECG REPLACEMENTS

AR Semiconductors replace all ECG transistors and IC's at <u>50% below regular cost</u>. One year unconditional guarantee. These are all top of the line solid state devices. To order, send in the ECG number and your AR replacement will be promptly shipped. Minimum order \$15.00, add \$1.00 UPS. AR SEMICONDUCTORS P. O. BOX 976

UNION, NJ 07083

TE

IF YOU'RE A PROFESSIONAL, you need a professional Service Invoice. Write for our Catalog of Service Forms, Pricing Guides and Invoices and see why they're better. Tech Spray, Box 949, Amarillo, TX 79105.7/78

GENUINE SONY SEMICONDUCTORS— CHECK THESE PRICES!!

EG. 1-9/ 10-24—SG613-8.50/7.30-SID 30-15 2.60/2.30, -2SC867A 5.10/4.90-2SC1114 5.50/4.80-2SC1358 6.50/5.70, -2SC1124 1.50/1.30-2SC634A 0.45/0.41. Contact us for complete list of Japanese semiconductors and pricing information. Bescor, 547 S. Broadway, Hickville, NY 11801 (516) 822-3988 7/78 Sencore—CB42—analyzer-walk through. Complete test for CB repairs. Regular net \$1075.00—will sell for \$775.00. 3413 Dempster, Skokie, IL 60076. (312)677-8870.5/78

SAMS SET FOR SALE! Set contains 1185 of the most current folders. \$2370.00 for the complete set. Contact Valley TV Electronics, Box 432, Lamar, CO 81052 5/78

TV-117 NPN same as ECG-196 90 V 7 Amp 50 watt better repl for SK-3054 GE-66 .75-TV-116 PNP complement .75-AC-100 NPN TO-3 case same as ECG-283 excellent vert defl repl 800V 15Amp 100Watt 2.95-2SC1172 Hor output same as ECG-165 ECG-238 121-831 121-1015 SK3115 GE-38 3.99-2SC685A NPN TO-66 repl ECG-124 GE-12 SK-3021 .75-Varo tripler—excellent repl for 221-128 32-33057-4 14.95-Zenith tripler 212-139 8.95 7/78

SEEKING ORIGINAL JAPANESE TRAN-SISTORS, IC, FET AND DIOES FOR CB AND STEREO REPAIR? See our full page ad in this issue. ORDER TOLL FREE. Write or call for our complete price list and compare prices. FUJI-SVEA ENTERPRISE, Dept. ET, P.O. Box 40325, Cincinnati, OH 45240. 6/78

MATHEMATICS. ELECTRONICS. AD-VANCED MATHEMATICS. ENGINEERING MATHEMATICS. INDIANA HOME STUDY, DEPT. TD, BOX 1189, PANAMA CITY, FL 32401. 6/78

TRANSISTOR REPLACEMENT. PHYL-TRON ELECTRONICS LX REPLACEMENT LINE REPLACES THE MOST POPULAR REPLACEMENT TYPES AT OR BELOW DISTRIBUTOR COST. One year unconditional guarantee. Buy direct and save. Write for free catalog. Phyltron Electronics, 487 Springfield Ave., Summit, N.J. 07901. TF

BUGGING & WIRETAPPING is a growing public concern. Are you equipped to answer your customers' questions—and get your share of the 'de-bugging' profits? 'ELEC-TRONIC SPYING' is the most simplified and comprehensive book ever written on the subject of electronic surveillance, and will tell you all you need to know. Order direct from publisher for only \$7.95: MENTOR PUBLICA-TIONS, Dept. 120, 135-53 No. Blvd., Flushing, N.Y. 11354. 778

SAVE SSSS. F.M. two way radio equip your vehicles. Do it yourself. We offer top quality at low prices, licensing assistance, technical know how, terms. Write ET/D Box 119. 5/78

REPLACEMENT COLOR YOKES-DEAL-ERS ONLY. Zenith 95-2501-2532-2638-2667-S89633 etc. \$16.95. Magnavox 361380-1 \$18.95 etc. Sylvania, G.E. etc. \$14.95 to \$19.95. Request for price list on your letterhead. David Sims Enterprises, Inc., 665 Jerricho Turnpike, Huntington Station, N.Y. 11746 Values of Profit and Loss, Balance Sheets in your Business. \$3.00 to Century 22, Box 10516, Phoenix, Arizona 85064. 5/78

BUSINESS OPPORTUNITIES

TV and appliance store and TV repair in beautiful foothill town in the California Sierra Nevada Mountains. Major brand franchises, great lease, fantastic opportunity. Call evenings (209) 736-4421. 6/78

MECHANICALLY INCLINED INDIVIDU-ALS-BUILD ELECTRONIC DEVICES IN YOUR HOME. GET STARTED IN YOUR SPARE TIME. \$300 TO \$600/WK POSSI-BLE. EXPERIENCE NOT NECESSARY. WRITE FOR FREE LITERATURE. ELEC-TRONIC DEVELOPMENT LAB., BOX 1535 (B), PINELLAS PARK, FLA., 33555.

ELECTRONICS/AVIONICS EMPLOYMENT OPPORTUNITIES. Report on jobs now open. Details FREE. Aviation Employment Information Service, Box 240Y, Northport, New York 11768 8/78 RCA TV Sales & Service, established 21 years, including 11/2 bath home on 11/3 acres in country in northwest Missouri. Gross 40.000+. Potential unlimited. Reply ET/D Box 120. 5/78

COMPUTER FUTURE-We are looking for qualified radio-television and electronic shops to handle our sales, service and supplies. We provide training and a protected area. S/D COMPUTER TECHNOLOGY, P.O. Box 1283, Albany, N.Y. 12201. 9/78

T.V. Business for sale. 20 years in large shopping center in So. Fla. Zenith-Sony-RCA sales and rental service. Year round. Over \$100,000 gross. Excellent opportunity. Write to Jeff Cohen, 19B Madeira Ave., Coral Gables, Fla. 33134. TE

Willmar Area Vocational-Technical Institute has Service Electronic Technicians with two years of training specifying in T.V. & Radio Repair available for job placement in June, 1978. For further information, contact Fred Hanson, Placement Coordinator, P.O. Box 1097, Willmar, MN 56201. Telephone no: (612) 235-5114. 5/78

"Rent Lease TV's anyone can!" Easy to start and operate. Even from your home. Send \$2.00 for basic information. Perry's TV. P.O. Box 1407, Santa Maria, CA 93454.5/78

TV SALES & SERVICE—In same southern Oregon location for 19 years. Bldg. 1200 sg. ft. with full basement on 1 acre of land. Zenith dealership. Bldg, land, truck, and inventory \$55,000.00. Write ETD, Box 117. 6/78

Busy TV service business-includes shop, 3 bedroom house, 105' frontage on major highway close to downtown Brownwood, Texas. \$20,000 total buys business and property. (915) 646-2405. 5 78

ALARM SYSTEMS

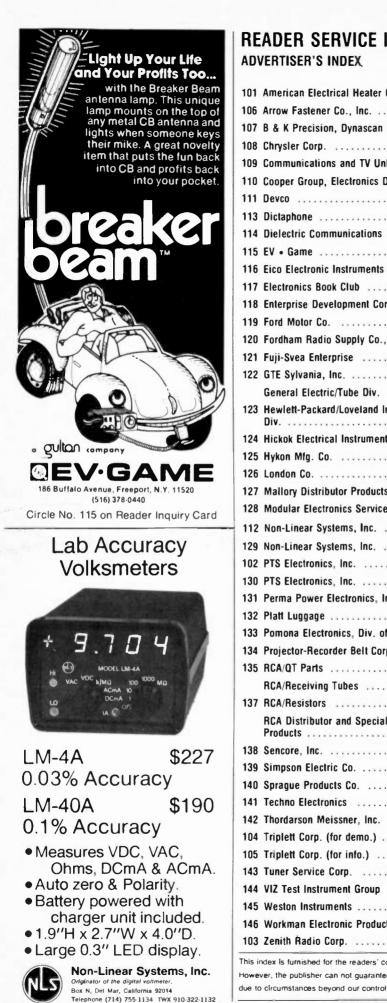
DON'T PURCHASE any burglar-fire alarm equipment before getting our free value packed catalog. Super savings on Dialers, master controls, infrared detectors, wireless Automatic panic buttons and much more. No shipping charges. Sasco, 5619-E. St. John, Kansas City, MO 64123. (816) 483-4612. 5/78

send a message write here.					
Number of insertions: (circl Start with (month) Amount enclosed: \$ PAYMENT_MUST_ACCOMPANY	iss	sue (Copy m	ust be in by 1	st of month preceding)	
NAMESTREET		COMF	PANY		
MAIL AD COPY TO: DAWN AN STREET, DULUTH, MN. 5580	NDERSON,)2.	ELECTRON	IC TECHNICI	AN/DEALER, 1 EAST FIRST	

RATES: 40 cents per word(minimum charge, \$10). Bold face words or words in all capital letters charged at 50 cents per word. Boxed or display ads charged at \$46 per column inch (one inch minimum). For ads using blind box number, add \$5 to total cost of ad.

ET/D Classified

ET/D - May 1978 / 55



Circle No. 112 on Reader Inquiry Card-Unit LM-4A Circle No. 129 on Reader Inquiry Card-Unit LM-40A

READER SERVICE INDEX ADVERTISER'S INDEX

101	American Electrical Heater Co
106	Arrow Fastener Co., Inc14
107	B & K Precision, Dynascan Corp4
108	Chrysler Corp
109	Communications and TV Unlimited53
110	Cooper Group, Electronics Div6
111	Devco
113	Dictaphone44
114	Dielectric Communications42
115	EV • Game
116	Eico Electronic Instruments Co56
117	Electronics Book Club
118	Enterprise Development Corp
119	Ford Motor Co
120	Fordham Radio Supply Co., Inc53
121	Fuji-Svea Enterprise
122	GTE Sylvania, Inc
	General Electric/Tube Div15, 33
123	
	Div
	Hickok Electrical Instruments, Inc25
125	Hykon Mfg. Co
126	London Co46
127	Mallory Distributor Products Co11
128	Modular Electronics Services, Ltd32
112	Non-Linear Systems, Inc56
129	Non-Linear Systems, Inc56
102	PTS Electronics, IncCover 2, 1
130	PTS Electronics, Inc46
131	Perma Power Electronics, Inc
132	Platt Luggage51
133	Pomona Electronics, Div. of ITT49
134	Projector-Recorder Belt Corp
135	RCA/QT Parts
	RCA/Receiving Tubes
137	RCA/Resistors12
	RCA Distributor and Special
400	Products
	Sencore, Inc
139	Simpson Electric Co
140	Sprague Products Co
141	Techno Electronics
142	Thordarson Meissner, Inc
104	Triplett Corp. (for demo.)Cover 4
105	Triplett Corp. (for info.)Cover 4
143	Tuner Service Corp
144	VIZ Test Instrument Group
145	Weston Instruments
146	Workman Electronic Products, Inc48
	Zenith Radio CorpCover 3
	ndex is furnished for the readers' convenience. ver, the publisher can not guarantee its accuracy
	the publisher can not guaraniate its accuracy

C 100% Solid State • Includes 10:1 Probe More Professional scope performance for your money! DC to 10 MHz bandwidth, AC and DC coupling, 11 position calibrated attenuator, 10 mV/cm sensitivity, pushbutton operation. Outstanding features: Built-in TV Sync Separator; Digitally controlled trigger circuits; reference baseline display; calibrated 21 step sweep speed; Fully regulated power supply; Custom Bezel for standard camera mounting. Assembled \$425.00 FREE '78 EICO CATALOG Check reader service card or send 50¢ for first class mail. See your local EICO Dealer or call (516) 681-9300, 9:00 a.m.-5:00 p.m. EST. Major credit cards accepted TEICO EICO-108 New South Rd. Hicksville, N.Y. 11801 Circle No. 116 on Reader Inquiry Card 9 reasons why the real pros prefer Endeco desoldering irons 2 Flexible 1 Operates at 120v burn resistant 40w. Idles at 20w for longer tip life Neoprene cord set 3. Cool, unbreakable polycarbonate handle 4. Exclusive bracket insures alignment. prevents damage 5. Safety light MODEL 510 in handle tells when 6. Stainless it's on steel construction 7. Temperature 8. Eight tip sizes. control Comes with Low, high or off. 063 I.D.

Enterprise Development Corp. 5127 E. 65th St. • Indianapolis IN 46220 PHONE (317) 251-1231

Circle No. 118 on Reader Inquiry Card

See your distributor or write

9. Converts to soldering iron with 1/4" shank type tip

The safest way to get your share of the more than \$300 million replacement business in receiving tubes:

Don't get caught short of Zenith Receiving Tubes in your caddy.

You know as well as anyone that the market for receiving tubes, even in this day of solid-state technology, is still sizeable. Not only for all-tube receivers...but even for hybrids.

Capitalizing on this market is not only profitable, but also easy.

One sure way to make the most of it is to stock your caddy with receiving tubes bearing the one TV brand name that for years has won endorsement by top service technicians just like you.

It's the simple, sure-fire way to protect your reputation and insure your customers' satisfaction.

Best of all, you don't have the problem of trying to sneak in an off-brand in a day and age when consumers are as well aware of Zenith quality as you are.

Call your Zenith distributor now for details on Zenith's Receiving Tube program.

> For your own reputation and in your customers' best interest, always specify Zenith exact replacement parts and accessories.



Zenith Radio Corporation/Service, Parts & Accessories Division/11000 Seymour Avenue/Franklin Park, IllInois 60131 Circle No. 103 on Reader Inquiry Card

The reader that can stay on, and on, and on. The 603.

The price of the Model 603 V-O-M is only \$185.

The one V-O-M you can forget about forgetting to turn off. The incredible Model 603 FET V-O-M with exclusive Triplett Micro-PowerTM draws only 10 uA, can stay on indefinitely without impairing performance. Ideal wherever frequent test changes, interruptions, distractions-or gremlins-keep your V-O-M working when you're not.

Truly outstanding features:

- 1. Exclusive Triplett Micro-Power (TMPTM) provides battery life in excess of a year for carbon batteries with unit left on continuously 24-hours a day.
- 2. Low-Power Ohms (LP Ω^{TM})-6 ranges with 70 mV power source for in-circuit measurements without damage to components.
- 3. FET V-O-M with Patented Auto-Polarity-convenient and time-saving, always reads up scale.

Accurately measures electric and electronic circuits on production lines, in quality testing, during maintenance, in service shops and on calls, in the laboratory or classroom, in the field.

One range selector switch operates the unit. One probe handles all functions-AC, DC, MA, Ohms-and a simplified scale utilizes only 4 arcs for all 44 ranges. The Low Power Ohm circuit permits fast circuit measurements without biasing semiconductor device junctions. The

Model 603 also has a unique, Patented Auto-Polarity circuit: push a button, measure either plus or minus voltages without switching leads. Make very fast voltage checks where polarity is known or doesn't matter.

See for yourself. Try the 603. Have your Triplett distributor or sales representative give you a free

... for more details circle 104 on Reader Service Card ... For FREE demonstration circle 105 on Reader Service Card

demonstration of the tester that can stay on indefinitely without impairing Bluffton, Ohio 45817.



its testing performance. You'll be glad you did. Triplett Corporation,

