an. 3, 1925

10 Contra

THIS EDITION OVER 100,000

RADIO

Title Rog. U. S. Pat. Off.

WORLD

VOL. 6. NO. 15.

ILLUSTRATED

EVERY WEEK

Adding RF to a
Regenerator
By
Chas. H. M. White

Tim Turkey's Silk Hat Circuit for Dress Occasions

> A 3-Tube Portable By A. J. Gelula

Cross-Word Puzzle



"GREAT EXPECTATIONS," WITH APOLOGIES TO CHARLES DICKENS



Inthe EROSLEY Grirdyn



Crosley One Tube Model 50, \$14.50 With tube and Crosley Phones \$22.25

SINCE the inception of radio, the results obtained with INCE the inception of radio, the results obtained with comparison for all others. Trick circuits have been designed to get around the Armstrong Patent hoping to obtain results "just as good." This has resulted in the use of more tubes, necessary without, but unnecessary with regeneration.

This is one reason why Crosley Radios, licensed under Armstrong U. S. Patent No. 1,113,149 have performed everywhere so remarkably on so few tubes.

The Crosley Trirdyn, employing Armstrong Regeneration combined with tuned non-oscillating radio frequency amplification and reflexed audio frequency amplification and using only three tubes, consistently gives greater selectivity, more volume and wider range than can be obtained where five or six tubes are employed without regeneration. With no regeneration, two stages of radio frequency amplification, requiring at least two additional tubes, must be employed in front of the detector tube to get the same results as furnished by one tube where regeneration is used.

Every additional tube means additional expense; an added dial to tune, greater difficulty in operation, more distortion and more tube noises. The three tube Crosley Trirdyn has only two dials. These operate but two circuits, making tuning and logging very easy.

You can't beat the results obtained from an Armstrong Regenerative Crosley Radio. A trial will convince you.

BEFORE YOU BUY-COMPARE YOUR CHOICE WILL BE A CROSLEY

For Sale by Good Dealers Everywhere

Crosley Regenerative Receivers are licensed under Armstrong U. S. Patent 1,113,149. Prices West of Rockies—Add 10%

Write for Complete Catalog

THE CROSLEY RADIO CORPORATION

Powel Crosley, Jr., President Cincinnati, Ohio

Crosley Owns and Operates Broadcasting Station WLW





Model 51, \$18.50 With tubes and Crosley Phones \$30.25

Croslev Head Phones Bettter-Cost Less \$3.75



Crosley Three Tube Model 52, \$30.00 With tubes and Crosley Phones \$45.75



Crosley Trirdyn Regular, \$65.00 With tubes and Crosley Phones \$80.75

Mail This Coupon At Once

The Crosley Radio Corp'n. 1401 Sassafras St. Cincinnati, Ó. Mail me, free of charge, your catalog of Crosley receivers and parts


Address



With tubes and Crosley Phones \$115.75

"Get the Amerex Ace"

This was the order of the radio engineer of one of the largest merchandising concerns in the world



\$59

And a Written
Guarantee Protects You

The Truth

is that this 5-tube tuned radio frequency receiving set was selected in a competitive test of many well-known makes.

It is superior to most 5-tube sets no matter how costly in

Appearance, Construction and Performance

Distinct reception on loud speaker with plenty of volume, clarity of tone and the ability to cut out interfering stations at will—these are qualities of the Amerex Ace.

Once a station is brought in—you can pick it up again on the same points of the dial. So simple, a child can operate it.

Appearance is what you should seek—after performance is assured. This set is constructed of the finest materials obtainable. The low-loss apparatus used is triple-tested and then is assembled into a solid mahogany cabinet.

If your dealer cannot supply you, write direct.

Distributors and dealers, write for profitable proposition.

AMEREX ELECTRIC CORP.

232-B Greenwich Street

New York, N. Y.



VOLUME SIX OF

RADIO WORLD

[Entered as second-class matter, March 28, 1922, at the Post Office at New York, N. Y., under the Act of March 3, 1879]

A Weekly Paper Dated Saturday and Published by Hennessy Radio Publications Corporation from Publication Office, 1493 Broadway, New York, N. Y.

Radio Publications Corporation from Phones: Lackawanna 6976 and 2063

Vol. VI. No. 15. Whole No. 145.

January 3, 1925

15c per copy, \$6.00 a year

A 3-Tube Portable That Needs No Outdoor Aerial

"Listen in Wherever You Hang Your Hat"

One Stage of RF, Tube Detector, One Reflexed AF Stage and One Stage of Straight AF

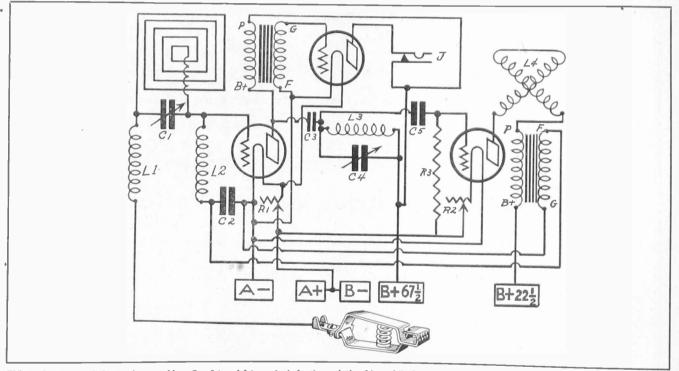


FIG. 3, the circuit of the 3-tube portable reflex L1 and L2 are in inductive relationship, while L3 must be placed wholly outside the field of the primary and secondary coils—at least 4 inches away and at right angles to the other coils. This circuit is unusually sensitive as well as selective when properly tuned.

By Abner J. Gelula

O the travelling man, the camper, the chauffeur, the tourist and the man at home, this set is dedicated. It has three controls. The range is about 300 miles under good conditions. A loop and a water-pipe ground are used. With a good outdoor aerial and a good ground, the distance reception may be doubled, but in one's travels aerials, unlike bath, don't go with your room.

Physically, there are three tubes. However, because one of the tubes is reflexed, the set has a 4-tube value—one radio stage, detector and two audio-frequency

It is unusually selective as well as being very sensitive. With an outdoor aerial, it will receive DX stations quite regularly. However, this set is designed primarily

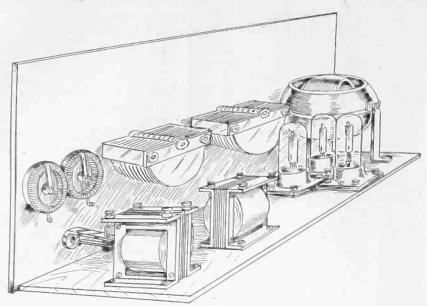
for local reception, i.e., within a radius of 50 miles, on a loop. No speaker operation need be expected unless an outdoor aerial is used.

The set is very compact, therefore the utmost care should be taken in properly placing the instruments so as to prevent interacting currents. Fig. 2 shows the placing of the instruments for the maximum results, with the minimum stray currents which tend to make the set noisy. Note that the transformers are at right angles to each other.

Everything Inside the Set

Fig. 1 gives a perspective view of the panel and case. The entire set is self-contained, no extras to carry. The loop is wound inside the cabinet as indicated by the lines on the right side. Of course, the wires go the entire length of the case. There are 16 turns, the wires

A Set for Those Who Travel



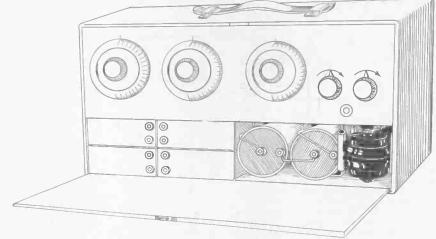
ASSEMBLY PLAN of the reflex

LIST OF PARTS

One loop. Two 23-plate variable condonsers (C1, C4) Two AF transformers: 6 to 1; 3½ to 1. Three sockets Two rheostats, (R1, 20 ohms, R2, 30rhms) Three 199 tubes. One variometer. One 7 x 21" panel. One 7 x 20" baseboard. Fixed condensers .00025, .001 .0005, (C5, C2, C3 respectively) One single-circuit jack, (J) One 2-megohm grid-leak. R3. Three 4" dials. Miscellaneous: Clip, coil-forms, No. 22 wire, flexible leads, 5 binding posts,

What the Set Did

T is in response to a heavy demand that we print herewith data for the construction of a 3-tube portable outfit. This set was thoroughly tested under average conditions that the radio man operating a portable outfit is likely to encounter. With the clip on any ground or aerial connection good distances were brought in. ever, on a set of this type distance is not as desirable as volume. On stations of 500-watt power, and re-ceiving within a radius of 35 to 40 miles, loudspeaker volume is attainable. With a good outdoor aerial and the standard water-pipe connection distance obtainable with this 3-tube outfit. Extreme care should be taken in wiring so connections won't loosen.



HOW the set looks in the case

spread out and requiring the entire width of the cabinet, which must not be shorter than 7 inches.

Four small size B batteries are shown, each having a voltage of 22½. Two dry-cell A batteries are also shown. The phones are placed in a compartment at the side of the A battery.

The overall dimensions are 7x21", although the measurements may differ if you happen to have a case on hand and prefer to use that. However, it should be 18 inches at least.

The set itself will be found to be slightly directional, i.e., better reception will result if the loop is pointed toward the station.

In Fig. 3 note the clip. This is used to clip to a ground or counterpoise connection whenever possible. For the sake of portability, type 199 tubes are sug-

gested. If the set is to be used in the home, storage battery tubes may be used with slightly better results.

Two audio-frequency transformers are used.

Connect the aerial to the movable (rotor) plates of the condenser C1. Connect the fixed (stator) plates of C1 to the beginning of the stator of the split variometer L4. The end of the variometer stator goes to one side of the grid condenser (C3). The leak is mounted on the clips of the grid condenser. The unconnected side of the grid condenser goes to the grid via the G post on the socket. The beginning of L1 goes to the stator

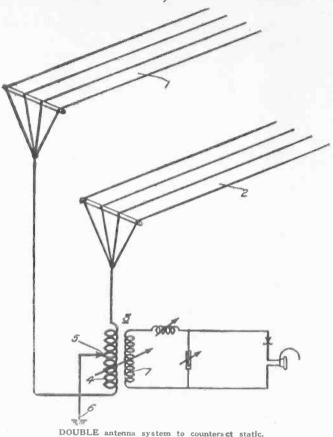
plates of C1 and the end of L1 to the ground. Thus L1 and the variometer stator make a common connection to C1. The side of the grid condenser opposite the grid (that is, NOT the socket side) goes to the stator plates of C2 and the other side of C2 to the A+. Connect A+ and ground.

etc.

The A+ goes direct from battery to F+ on the socket of the first tube. The A— is connected to one side of the rheostat R1, the other side of the rheostat to the F— post on socket No. 1. The A+ on battery goes to one side of the amplifier rheostat R2, the other side of that rheostat to both F+ posts on the two AF sockets. The A— on battery goes direct to the F— posts of both AF sockets and to both F posts (marked S2 on same AFT) of the transformers.

B+ on the first AF transformer goes to the 22½-volt B battery. G of that AF transformer goes to the grid of the second tube, F— to the negative side of the A battery. The plate of the second tube goes to the P on the second AF transformer, the B+ on the second AF transformer connects to the 45 or 90-volt B battery. G of the second AF transformer goes to the grid of the third tube. The plate of the third tube connects to the one side of the jack, the other side of the jack to the B+ 45 to 90-volt battery. Connect the negative sides of both B batteries to the plus A binding post.

Double Antenna System Cancels Static, Inventor Claims



DOUBLE antenna system to counteract static.

WASHINGTON

METHOD of eliminating static by the employment of two antennas for the receiving set has been invented by Frank Conrad, of the Westinghouse Company, and a patent granted. Mr. Conrad said:

"The receipt of transmitted impulses is frequently seriously disturbed by chain."

frequently seriously disturbed by static charges produced upon the antenna by the passage of wind thereover, these static passage of while thereover, these static charges flowing to ground through the receiving apparatus. Similarly the passage of electrostatically charged clouds over the antenna attracts or repels charges from the ground, these also passing through the receiving apparatus and confusing the opera-

Antenna Heights Important

"I find that the static charges and static induction in antennas of different heights is substantially the same, whereas the intensity of the impulse set up in an antenna by incoming signals varies with the height, being much stronger for an antenna of considerable height than for one of moderate height. I make use of this phenomenon in eliminating the disturbing effects of static electricity by employing two antennas for the receipt of messages, these antennas being so associated with receiving apparatus that the substantially equal charges imparted thereto by static influences cancel each other within the receiving apparatus, thus being rendered imperceptible to the operator. The unequal amounts of energy imparatus, the statement of the control of parted to the antenna by incoming signals fail to cancel each other and thus a residual effect is imported in the receiving apparatus which may be amplified if desirable in order to render it more clearly perceptible to the the operator."

The Diagram Explained

Referring to the drawing, 1 is a relatively high antenna and 2 is a relatively low antenna. These antennas are of the flat-top antenna. These antennas are of the flat-top type, but any antenna of the open-circuit kind may be used. A receiving transformer is shown at 3 and the antenna 1 is connected to one end of a primary winding 4 thereof, whereas the antenna 2 is connected to the other end thereof. An adjustable tap 5 is provided at an intermediate point in the primary winding 4 and is grounded at 6. The secondary winding 7 of the transformer 3 is connected to a receiving set of the usual form.

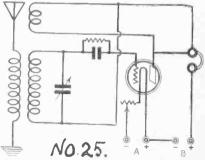
Assuming equal sizes for the two antennas, the amounts of energy received therein are substantially equal with undesired disturbances, but are quite unequal with transmitted impulses, the high antenna developing much more energy in the latter

developing much more energy in the latter case. The point of attachment 5 is, under these circumstances, placed at substantially the mid point of the winding 4, so that, with a given static impulse, the upwardly flowing current in the lower half of the winding 4 magnetically neutralizes the downwardly flowing current in the upper half of this winding, the current of both antennas flowing to ground through the tap 5 and the lead 6. As a result, with a static impulse, no flux is developed in the transformer 3, and consequently, no electromotive force is produced in the winding 7 and no effect is produced in the local receiving circuit.

(Copyright, 1924)

WHAT'S WRONG HERE?

THE wiring in the accompanying diagram is wrong. If you find what you think is the error, write to Wrong Diagram



Editor, Radio World, 1493 Broadway, New York City. Mention Wrong Diagram No. 25.


The names of those sending in the correct answers will be published.

Max H. Hopf, Harper, Tex.
R. C. Carter, 9 Pintz St., Dalton, Ia.
Homer Sims, Box 184, Malden, Me.
Milton J. Luther, 544 Logan St., Denver, Colo.
Stanley Aebersold, 1217 Silver St., New Albany,

Stanley Aebersold, 1217 Silver St., New Albany, Ind.

Everett E. Lindsey, 805 E. Spring St., Boome-Charles Zirkel, 539 Liberty Ave., Brooklyn, N. Y. J. Govendo, 584 S. Orange Ave., Newark, N. J. Robert Evans, 432 13th St., Brooklyn, N. Y. Adolo de Miguel, Gloria 197, Havana, Cuba. Robert J. Fogg, Hillsdale, Mich.

Radio Cross-Word Puzzle



your solution to Radio Cross-Word Puzzle Editor, Radio World, 1493 Broadway, New York City. The names Broadway, New York City. of those sending the correct solution will

be published. Refer to Radio Cross-Word Puzzle No. 5. Horizontal

1. Containers of tubes.

9. For shielding.

10. Direction the signal comes.

14. Call letter of a Kansas station.

20. Old man (radio abbr.)
22. The standard dielectric.

Newly-mined metal.

Signals often broadcast.

Vertical

Sound heard in phones.

A set of unconnected parts.

England (abbr.)
The time of the year reception is worst.

20. Unrefined metals.

24. A part of a wheel. 25. A contraction of over.

Tony Peterson, 517 S. W. Ry. Bldg., St. Paul, Frank A. Graf, 62 Lexington Ave., Jersey City, N. J.
J. W. Sells, 136 State St., Auburn, N. Y.
J. D. Burke, 94 3rd Ave., Rensselaer, N. Y.

Making Your Set Efficient

By Neal Fitzalan

R ADIO cannot be fully appreciated unless every instrument of the set is operating at full efficiency. The noises and crackling sounds that are the bane of the listeners' existence need not be pres-ent in the set—indeed, a radio set operating efficiently is as clear and perfect as the original sound. However, to attain this desire the utmost precautions should be observed in wiring, selection of the tubes and the correct application of the A, B and C batteries.

All instruments should be thoroughly inspected and tested before placing them in the set. Sliding contacts should be of such construction as to insure permanent, positive contact throughout the rotation. The contact device must be of such workmanship that wear will have no effect upon the efficiency of the instrument. Pig-tailed connections are good because of the soldered wire contact. However, a good sliding contact will not cause the instrument to be less effective.

In aperiodic windings, it is a safe practice to wind the secondary coil, then put a piece of dry paper over it, winding the primary over the paper. This will not affect the close coupling but will prevent a possible short between wires not well insulated. Play safe and use double-cov-ered wire. Test all fixed condensers before placing them in circuit. A direct short-circuit in a fixed condenser is dangerous, as it is likely to blow out the tubes and short the batteries. The phones in series with a 11/2-volt battery, the condenser in series with the phones, will afford a good test. If a click is heard loud and sharp, throw the fixed condenser away. However, due to the utmost sensitivity of the phones, a faint click will be heard with every good condenser, fixed or variable. Solder all leads, if you can solder well. If you are dubious about your ability to solder, use Fahnestock clips for flexible leads, or solderless lugs, with Morsing Bus-Bar Union for bus-bar.

The Batteries

Now for the batteries, the life-blood of the set. The current supplied by the B battery may be likened to the blood in the body. Normally, when the heart (the wacuum tube) is not placed under any strain (incoming signal), the blood (the current) travels through the system (the tube circuit) with an even flow. However, as soon as any action (incoming sig-nal) takes place, the heart (the vacuum tube) responds with greater emphasis, thus supplying the necessary blood (current) to the part of the body (circuit) requiring it.

Although the B battery is the blood of the set it would be of little use without the A battery—the battery that supplies the current for the tube filament. The A battery current may be likened to the food we eat, supplying energy for the work of the body. So the A battery supplies current for the filament which, in turn, emits electrons, which is the energy

of the receiving circuit.
In the early days of radio the impression was widespread that the B battery, while necessary for the proper operation of the vacuum tube, did little or no actual Nowadays we know differently. How much B battery current a set draws is an important item, and methods of cutting down the drain on the B battery should be interesting to all not already familiar with the subject.

The B Battery at Work

The vacuum tube contains three ele-

How a Worn-Out B Battery Looks



NOTICE how the cells of an old B battery look when deteriorated.

ments, (1) the filament in the center, surrounded by a wire mesh known as the grid, (2) and this surrounded by the plate, (3) The action of the vacuum tube was discussed in the issue of November 29.

The B battery current flows from the plate to the filament and back through the phones and battery, thus completing the circuit. However, to do this it must jump the space between the plate and the filament. This space is a non-conductor of electricity so long as the filament is cold. However, as soon as the filament is heated by the A battery, the filament shoots off myriads of tiny particles, each perfectly formed, called electrons. Nobody has ever seen an electron, but their effects are well known. They make it possible for the B battery current to flow across the space between the plate and the filament.

However, this current, to reach the filament, has to pass the grid, which is receiving impulses from the aerial. These impulses on the grid change the resistance of the tube to the flow of B battery current and thereby change the current.

Now, when the phones or loudspeaker are actuated, it is the B battery that transmits the current. The incoming current, picked up by the aerial, is fed directly to the grid of the first tube. It is the duty of the grid, in controlling the flow of electrons, to operate the B battery voltage, i.e., transmit the impressed grid energy, which is far too small to operate the phones, to the B battery which, in a way, is applying to the phones the same variations in current as the aerial energy impresses upon the grid.

The use to which the B battery is put

determines how long it will last. However, use is not the only thing to be taken into account if you are to figure the ap-

proximate life of the B battery.

The quality of the cells of the battery.

The larger the cells the more electrical energy they contain, and the longer they last. Size should be proportionate to use.

The amount of current used. The more

current drawn, the shorter will be the life of the battery.

The amount of daily use. The battery will recuperate if it has long resting hours between use.

Location of the dry B battery. Dampness will kill a dry battery sometimes quicker than months of hard service. Keep the battery in a cool, dry place. Don't place them near a hot radiator or heater or on the window-sill where dampness is liable to corrode them.

Use a C battery on all amplifying tubes. This not only conserves the life of the B battery but improves tone and valume.

Using a C battery often cuts the B battery drain in half, as shown in the following table:

	WD-11 and	WD-12	
			. Plate Cur-
	В	C	rent, Milli-
Circuit	Volts	Volts	Amperes
Detector	221/2	+1	0.7
Detector	45	+1	1.75
Amplifier	45	0	1.5
Amplifier	671/2	0	2.5
Amplifier	90	0	4.5
Amplifier	90	$-4\frac{1}{2}$	2.5
	155 100		
	UV-199 and	C-299	

Circuit Detector Detector Amplifier Amplifier Amplifier Amplifier	Volts 22 ¹ / ₂ 45 45 67 ¹ / ₂ 90	Volts +1 +1 0 0 0 4 ¹ / ₂	Plate Current, Milli- Amperes 0.6 1.65 1.4 2.4 4.0 2.25
	UV-200 and	C-300	
			Plate Cur-

Circuit Detector	Volts 22½	Volts +1	rent, Milli- Amperes 0.75
	UV-201 and	C-301	Dist. C
Circuit	B Volts	C Volts	Plate Cur- rent, Milli- Amperes
Detector	221/2	+1	0.6

Circuit	B Volts	C Volts	rent, Milli- Amperes
Detector	221/2	+1	0.6
Detector	45	+1	1.8
Amplifier	45	0	1.5
Amplifier	671/2	0	2.5
Amplifier	90	0	3.9
Amplifier	90	$-4\frac{1}{2}$	2.1
113	/ 201 A	1 C 201	A

• .	-01 11 01	C-JUL .	
Circuit	R Volts	C Volts	Plate Cur- rent, Milli- Amperes
Detector Detector	22½ 45	+1 +1	0.5 2.0
Amplifier	45	0	1.5
Amplifier	671/2	0	3.5
Amplifier	90	0	6.0
Amplifier	90	-4 ¹ / ₂	2.0

White Bill Has Little Chance at Short Session

WASHINGTON. WITH the convening of Congress the interest of radio fans is again becoming centered on legislation providing for Government regulation of radio. Letters are already beginning to reach Senators and Representatives either urging passage of the White radio bill or suggesting some alternative.

Since the present session of Congress is a continuation of the last, all bills carried over are still pending. This applies to the White radio bill.

During the last session, the White radio bill was approved by the House Merchant Marine and Fisheries Committee and favorably reported to the House as an amendment to the Howell bill, which declared for Government ownership of the ether. A request for a special rule for immediate consideration of radio legislation is still pending in the House Rules

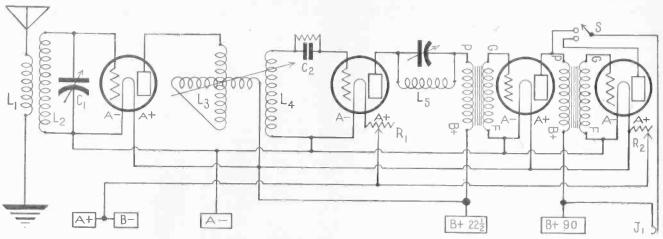
To Radio Subscribers:

Please note the expiration date on the label of your RADIO WORLD wrapper and renew your subscription before it expires.

This is an important matter, because if you renew before your subscription expires, you will be sure to receive RADIO WORLD without a break and your file will be complete.

Subscription Manager, RADIO WORLD, New York City

288



THE HOOKUP (Fig. 1) for Tim Turkey's Silk Hat Circuit. Four tubes are used, one RF, detector and two AF. The coupling transformer is of the tuned type because of the variometer in the circuit. The coil L4, which is in inductive relationship to L3, the variometer, is fastened directly to the variometer. It is very important that the winding be in the same direction as that of the stator of the variometer.

together so as to act thrugh inductive coupling, and L5 is joined with the 23-

By Tim Turkey

ELL, folks, since you heard from me last I've developed several things, notably my chest expansion

form, L3 and L4 are on two forms hooked

and a great system of using four tubes.

Speaking of chest expansion I might say



that before I began working on this hookup I could breathe 4½" of air into my lungs, but as, during my four recent weeks of radio development I hauled in 4½" of smoke instead of oxygen, I've got to begin all over again. I'll feel repaid plenty if I hear of good results from using this hookup. There are 5 coils. L1L2 are on one

plate variable condenser and is entirely controlled by it. Don't miss that neat system of cutting out the jacks. Switch from tube No. 3 to tube No. 4, or versavice, by turning the switch lever from tap No. 1 to tap No. 2, or vice-versa. I think I like this switching over from one stage of audio to the other better than the plug and jack method. It's snappy and works great. Three controls to this set, but believe me, it sure gives control. I fixed it so that C1 would control the wavelength, L3 the RF coupling and C3 the regeneration.

What could be sweeter?

A soft-boiled tube is used for the detector; type 200. Hard-boiled tubes for the RF and AF departments.

What Coils Are Used

Now let's make the coils (or buy them if the bank-book says so). Wind L2 first. 42 turns on a cobweb—I mean spiderweb—form. After the 42 turns are turned, wind 10 turns over it. This coil will then

have four distinct and separate leads, two from L1 and two from L2. L3 is any standard, good, everyday and night variometer. L4 equals 35 turns. L5 is 30

ometer. L4 equals 35 turns. L5 is 30 turns, spiderweb.
L3, L4 is a trick instrument. Many's the night I lay awake, rolling hither and thither, pounding and propounding my weary brain trying to think up a way of getting these two coils in inductive relationship, and lo, and behold, here is the answer. That little, ordinary variometer became a variable transformer by merely sticking a coil on it so that the winding on L4 would be in the same diwinding on L4 would be in the same direction as the stator winding on L3. It's a corking idea, I think.

Keep L5 Out of Field

Don't let L5 get into the field, inductively speaking, of any of the other coils, or you'll spoil the whole game. This fact is important enough to get a whole para-

graph by itself.


If the filaments are too light, use a storage battery. This idea of using a line-up of dry-cells to supply the necessary juice is hokum when there is a tube drawing one amp. Get a good storage battery, I

90 volts of B battery on the plates of the hard tubes; 22½ on the plate of the soft tube.

Only three condensers in the whole set: C1, C2 and C3, 23 plates, .00025 mfd. fixed grid condenser and 23 plates, respectively. Hitch up a 2-meg. grid-leak across the C2 condenser. Use a single-circuit jack for the phones of the output of the lact stage. the phones at the output of the last stage

of AF.

If you haven't a good aerial and ground, get one—I don't mean take your neighpet one—I don't mean take your neighbor's—but set one up on the roof yourself. One length, 75 feet long, insulated at the ends, soldered leadin, and everything will be hotsy-totsy. Ground the set to the rodictory of the self water. radiator or even better to the cold water



THE PANEL layout (Fig. 2) for Tim Turkey's Silk Hat Circuit. The control of the circuit is accomplished with two dials. The third dial is merely a final adjustment. Filament control is not critical, although two rheostats are provided, one for detector and one for the amplifying tube. The dials should be of the vernier type.



'The Set Tuned So Sharp," Says Tim Turkey, "That it Cut the Insulation Off the Coils

pipe. Scrape the pipe first so that contact will be firm and good.

It's no use telling you the distance I get on this circuit, because you wouldn't believe me. Anyway, here on the Bowery in New York I get nearly everything east of Hong Kong. I get Chicago, anyway, any time I want it. Locals come in so loud that the vibration blew the horn apart. It was reported on Fast 53rd St.

loud that the vibration blew the horn apart. It was reported on East 53rd St., about three miles up, that people had to close the windows when I was receiving, so that they could sleep. However, the set gave volume of sufficient quantity as to be heard in a fairly large house.

Selectivity? I can tune within a quarter of a meter. (I don't mean a quarter gas meter.) However, I don't feed the meter quarters unless the soldering iron needs heat. The set tuned so sharp it cut the insulation off the coils. Nevertheless, I can tune out entirely any local station and get distance.

get distance.

Is it easy to control? Say, listen. My brother's son, who is about 6 months, two days and an hour old, visited me the other days and an nour old, visited me the other day with his pa, and he (the son) saw the set and immediately began tuning it. He had never tuned a set before yet he cut out WEAF and listened to WOR, cut out WWOR and in with WHN, out with WHN and listened to WFBH. His pa complimented me highly upon producing a set that requires so little knowledge to a set that requires so little knowledge to run. But, no fooling, after a couple of evenings of tuning it will be as simple as a Neutrodyne, and it costs much less

In wiring the set connect the aerial to the beginning of L1, the ground to the end of L1. The beginning of L2 goes to the stator plates of C1 and to the grid of the first tube. The end of L2 connects to the rotor plates of C1 and to the negative filament of the first tube. A lead is taken from this point, going to the negative filament terminals of the second, third and fourth tubes. The positive filament and fourth tubes. The positive filament lead goes to the positive filament terminals of the third and fourth tubes. At this point on the fourth tube one side of the rhearth is account to the characteristic seconds. this point on the fourth tube one side of the rheostat is connected, the other side of the rheostat to the positive A battery. The F+ on the second socket goes to one side of a rheostat; the other side of the rheostat to the A+. The plate of the first tube joins to one side of the variometer, the other side to the plus 22½ to 9D R battery. The beginning of 14 to 9D B battery. The beginning of L4 connects to one side of the grid leak, and one side of the grid-condenser, the other

side of the grid-leak-condenser combina-tion to the grid of the second tube. The plate of the second tube goes to the begin-ning of L5, the end of L5 to the P on the first AF transformer, one side of C3 to the beginning of L4, the other side of C3 to the end of L4. G on the first AFT goes to the grid of the third tube, F to the negative filament terminal on the third tube. The filament terminal on the third tube. The plate of the third tube connects to one tap on the switch, also to the P on the second AFT. B on the AFT goes to the plus 90 B battery. G on the second AFT goes to the grid of the last tube, F to the negative filament. The plate of the fourth tube goes to the other tap of the switching arrangement. The switch-arm connects to one leaf of the jack, the other leaf to the positive 90-volt B battery.

LIST OF PARTS.

Two 23-plate variable condensers.

Four vacum tubes.

Four sockets.

Two rheostats.

One variometer.
Two AF transformers: 6 to 1; 3½ to 1.
One .00025 mfd. fixed condenser.
One 2-megohm grid-leak.
One single-circuit jack.

Two taps, one switch-arm.
One 7 x 21" panel.
One 7 x 20" Cardboard.

One cabinet. Three 4" dials.

Miscellaneous: 5 binding posts, x coil forms, No. 22 wire, screws, bolts, flexi-5 binding posts, x coil

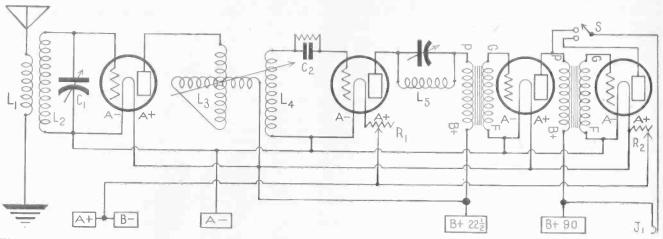
New Device Records Programs



"CANNING" RECEPTION—N. J. Wilcox, of San Francisco, has perfected an ingenious device for recording a radio program. The set is hooked to the dictaphone, without any intermediate device. Mr. Wilcox says the greatest difficulty was in harmonizing the dictaphone with the radio voice vibrations. He is the only person in the country known to have overcome the problem. The President's pre-election speech, on two cylinders, was presented by Mr. Wilcox to the Chief Executive.—(Wide World)

"Locals Come in so Loud that People Three Miles Away Had to Close the Windows to Sleep"

288



THE HOOKUP (Fig. 1) for Tim Turkey's Silk Hat Circuit. Four tubes are used, one RF, detector and two AF. The coupling transformer is of the tuned type because of the variometer in the circuit. The coil L4, which is in inductive relationship to L3, the variometer, is fastened directly to the variometer. It is very important that the winding be in the same direction as that of the stator of the variometer.

By Tim Turkey

ELL, folks, since you heard from me last I've developed several things, notably my chest expansion

and a great system of using four tubes,

Speaking of chest expansion I might say that before I began working on this hookup I could breathe 4½" of air into my lungs, but as, during my four recent weeks of radio development I hauled in 4½" of smoke instead of oxygen, I've got to begin all over again. I'll feel repaid plenty if I hear of good results from using this hookup. There are 5 coils.



form, L3 and L4 are on two forms hooked

together so as to act thrugh inductive coupling, and L5 is joined with the 23-plate variable condenser and is entirely controlled by it. Don't miss that neat system of cutting out the jacks. Switch from tube No. 3 to tube No. 4, or versavice, by turning the switch lever from tap No. 1 to tap No. 2, or vice-versa. I think I like this switching over from one stage of audio to the other better than the plug and jack method. It's snappy and works great.

Three controls to this set, but believe me, it sure gives control. I fixed it so that Cl would control the wavelength, L3 the RF coupling and C3 the regeneration.

What could be sweeter?

A soft-boiled tube is used for the detector; type 200. Hard-boiled tubes for the RF and AF departments.

What Coils Are Used

Now let's make the coils (or buy them if the bank-book says so). Wind L2 first. 42 turns on a cobweb—I mean spiderweb—form. After the 42 turns are turned, wind 10 turns over it. This coil will then

have four distinct and separate leads, two from L1 and two from L2. L3 is any standard, good, everyday and night variometer. L4 equals 35 turns. L5 is 30

ometer. L4 equals 35 turns. L5 is 30 turns, spiderweb.
L3, L4 is a trick instrument. Many's the night I lay awake, rolling hither and thither, pounding and propounding my weary brain trying to think up a way of getting these two coils in inductive relationship, and lo, and behold, here is the answer. That little, ordinary variometer became a variable transformer by merely sticking a coil on it so that the winding on L4 would be in the same diwinding on L4 would be in the same direction as the stator winding on L3. It's a corking idea, I think.

Keep L5 Out of Field

Don't let L5 get into the field, inductively speaking, of any of the other coils, or you'll spoil the whole game. This fact is important enough to get a whole para-


graph by itself.

If the filaments are too light, use a storage battery. This idea of using a line-up of dry-cells to supply the necessary juice is hokum when there is a tube drawing one amp. Get a good storage battery, I

90 volts of B battery on the plates of the hard tubes; 22½ on the plate of the

Only three condensers in the whole set:
C1, C2 and C3, 23 plates, .00025 mfd. fixed
grid condenser and 23 plates, respectively.
Hitch up a 2-meg. grid-leak across the C2
condenser. Use a single-circuit jack for the phones at the output of the last stage

If you haven't a good aerial and ground, get one—I don't mean take your neighbor's—but set one up on the roof yourself. One length, 75 feet long, insulated at the ends, soldered leadin, and everything will be hotsy-totsy. Ground the set to the rodictor or even better to the cold water. radiator or even better to the cold water



THE PANEL layout (Fig. 2) for Tim Turkey's 5ilk Hat Circuit. The control of the circuit is accomplished with two dials. The third dial is merely a final adjustment. Filament control is not critical, although two rheostats are provided, one for detector and one for the amplifying tube. The dials should be of the vernier type.



'The Set Tuned So Sharp," Says Tim Turkey, "That it Cut the Insulation Off the Coils

pipe. Scrape the pipe first so that contact will be firm and good.

It's no use telling you the distance I get on this circuit, because you wouldn't believe me. Anyway, here on the Bowery in New York I get nearly everything east of Hong Kong. I get Chicago, anyway, any time I want it. Locals come in so loud that the vibration blew the horn apart. It was reported on Fast 53rd St. apart. It was reported on East 53rd St.,

apart. It was reported on East 53rd St., about three miles up, that people had to close the windows when I was receiving, so that they could sleep. However, the set gave volume of sufficient quantity as to be heard in a fairly large house.

Selectivity? I can tune within a quarter of a meter. (I don't mean a quarter gas meter.) However, I don't feed the meter quarters unless the soldering iron needs heat. The set tuned so sharp it cut the insulation off the coils. Nevertheless, I can tune out entirely any local station and get distance.

get distance. Is it easy to control? Say, listen. My brother's son, who is about 6 months, two days and an hour old, visited me the other days and an nour oid, visited me the other day with his pa, and he (the son) saw the set and immediately began tuning it. He had never tuned a set before yet he cut out WEAF and listened to WOR, cut out WOR and in with WHN, out with WHN and listened to WFBH. His pa complimented me highly upon producing complimented me highly upon producing a set that requires so little knowledge to run. But, no fooling, after a couple of evenings of tuning it will be as simple as a Neutrodyne, and it costs much less to build.

to build.

In wiring the set connect the aerial to the beginning of L1, the ground to the end of L1. The beginning of L2 goes to the stator plates of C1 and to the grid of the first tube. The end of L2 connects to the rotor plates of C1 and to the negative filament of the first tube. A lead is taken from this point, going to the negative filament terminals of the second, third and fourth tubes. The positive filament and fourth tubes. The positive filament lead goes to the positive filament terminals of the third and fourth tubes. At this point on the fourth tube one side of the rheostat is connected, the other side of the rheostat to the positive A battery. The F+ on the second socket goes to one side of a rheostat; the other side of the rheostat to the A+. The plate of the first tube joins to one side of the variometer, the other side to the plus 22½. to 9D B battery. The beginning of LA connects to one side of the grid leak, and one side of the grid-condenser, the other

side of the grid-leak-condenser combination to the grid of the second tube. The plate of the second tube goes to the beginning of L5, the end of L5 to the P on the first AF transformer, one side of C3 to the beginning of L4, the other side of C3 to the beginning of L4. Gon the first AFT goes to the grid of the third tube, F to the negative filament terminal on the third tube. The plate of the third tube connects to one tap on the switch, also to the P on the second AFT. B on the AFT goes to the plus 90 B battery. Gon the second AFT goes to the grid of the last tube, F to the negative filament. The plate of the fourth tube goes to the other tap of the switchtube goes to the other tap of the switching arrangement. The switch-arm connects to one leaf of the jack, the other leaf to the positive 90-volt B battery.

LIST OF PARTS.

Two 23-plate variable condensers.

Four vacum tubes.

Four sockets.

Two rheostats.

One variometer. Two AF transformers: 6 to 1; 3½ to 1. One .00025 mfd. fixed condenser.

One 2-megohm grid-leak.

One single-circuit jack.

Two taps, one switch-arm.
One 7 x 21" panel.
One 7 x 20" Cardboard.

One cabinet. Three 4" dials.

Miscellaneous: 5 binding posts, x coil forms, No. 22 wire, screws, bolts, flexi-

New Device Records Programs



"CANNING" RECEPTION—N. J. Wilcox, of San Francisco, has perfected an ingenious device for recording a radio program. The set is hooked to the dictaphone, without any intermediate device. Mr. Wilcox says the greatest difficulty was in harmonizing the dictaphone with the radio voice vibrations. He is the only person in the country known to have overcome the problem. The President's pre-election speech, on two cylinders, was presented by Mr. Wilcox to the Chief Executive.—(Wide World)

"Locals Come in so Loud that People Three Miles Away Had to Close the Windows to Sleep"

Sidelights On the Superdyne




FIG. 1, top view of a 4-tube Superdyne. The grid lead from the RF tube to the variable condenser at left is shown in white, passing behind the plate coil.




FIG. 2, panel view of a 4-tube DX Superdyne.

GREAT DX, FINE QUALITY FROM 4-TUBE SET Tickler Dial Not Critical

By Brewster Lee

S O fine have been the results from the 4-tube DX Superdyne that fans all over the country are being won over to it.

Brewster Lee

One of the tubes is used in a stage of regenerative radio-frequency amplification, one as a detector and two as transformer-coupled stages of audio. Fans are taking great pains in the construction of these sets and many fine-looking specimens are the result. One example is the set made by C. W. Flower, of Richmond,

Mich. As he wrote in a letter published recently in the Results Column of Radio World, he has his plate coil so balanced with the grid coil of the RF tube that they tune in step. Also, the tickler dial is always set at 68 or 70, and he gets marvelous distance, with the volume and tonal quality for which the Superdyne is famous.

Fig. 1 shows the assembly plan as worked out by Mr. Flower. The coupler is at left.

To these inductances the aerial, ground, the grid and plate leads of the RF tube are connected. The plate coil is of the low-loss spider-web type and is mounted behind the variable condenser that tunes it. The tube in the rear of the panel is for the radio-frequency stage. The tubes in front, from left to right, are the detector, first audio and second audio. Note that the audio transformers are mounted at right angles to each other, to prevent stray coupling. At left, rear, are two binding posts for connection to aerial and ground. The terminal block at right has binding posts for connection to the batteries. There are three rheostats, one for the RF tube, one for the detector and one common to the two audio tubes. There are three jacks, one for the detector, one

for the first audio and one for the second or last audio stage.

The panel layout is shown in Fig. 2. The dial at left is the one controlling tickler or lotary coil of the Superotary dyne coupler. Mr. Flower happened to use a recon-structed Tuska coupler, but other good makes work just as well. The dial in the center actuates the 23plate variable condenser connected to the secondary the coupler. That is the large winding on stator. The stator. last dial controls the variable conden-ser, also 23 plates, that tunes the spider-web plate coil. By adding to or reducing the number of turns on the spider-web this condenser may be made to tune in step with the variable con-denser controlling the secondary of the coupler. There three tapswitches, one of which is entirely optional and which taps the aperiodic the

primary of the coupler. The other switches are for tapping the secondary of the coupler and the

plate coil, respectively.

The wiring diagram for a circuit like this, with the audio stages omitted, is shown in Fig. 3. The aperiodic primary of the coupler, represented by L1, is untapped in this diagram. L2 is the secondary of the coupler, while L3, reversely connected, is the tickler. If the plate coil is connected in conventional fashion, that is, the beginning of the coil L4 to the plate of the RF tube, and the end of L4 to the END of L3, then the reverse feedback is obtained. The beginning of L3, which normally would go to the plate of a tube, is connected instead to the B+ amplifier voltage. The Superdyne effect would also be obtained if the plate coil connections

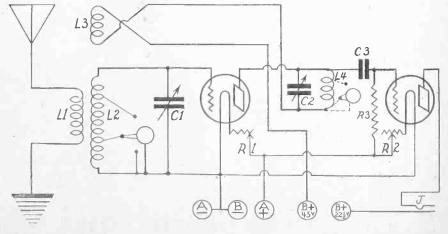


FIG. 3, circuit diagram of a Superdyne like the one used by C. W. Flower, who built the set pictured above. The two audio stages are omitted from the diagram.

Assembly of 4-Tube Set




FIG. 4, rear view of 4-tube Superdyne.

were reversed, but the tickler connections made in standard fashion. Sometimes, but made in standard fashion. Sometimes; but not usually, the control of regeneration is improved if that method is used. The different ways of making these connections may be tried by the experimenter. Notice that the grid leak is connected from the grid post of the detector socket to the A+. The jack J is a single-circuit affair, but if a set were being constructed with two stages of audio, this would be a double-circuit jack instead, and the single-circuit jack would be used in the last audio stage. If a jack were to be included for the first audio stage, too, as was done by Mr. Flower, that jack would have to be the double-circuit kind.

What Rear View Shows

What Rear View Shows

The rear view of the Superdyne built by Mr. Flower, Fig. 4, clearly shows the relative positions of the coupler, the plate coil and the binding post blocks. The aperiodic primary is represented by the heavy black lines on the white secondary and consists of six turns. No. 20 double silk-covered wire will do nicely here. The tickler is shown at the angle at which Mr. tickler is shown at the angle at which Mr. Flower uses it most of the time. The bold white line from the secondary to the small terminal block shows the aerial lead.

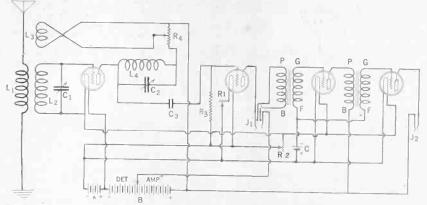
The ground lead is not visible.
Telling about his Superdyne, Mr. Flower

relling about his Superdyne, said:
"During the transcontinental tests I picked up 2LO, London, on Thursday night at 11:38, also the station at Newcastle, Eng., at 11:17, and a German station whose call letters I could not distinguish, as I do not understand German. Also I worked many other foreign stations on the earphones. but could not determine on the earphones, but could not determine on the earphones, but could not determine what their call letetrs were, due to my unfamiliarity with the foreign languages. This hookup is the same as the regular Superdyne, except for the grid return of the detector tube, which goes to the positive A, and the use of a low-loss plate coil. The set works just as well with four 201A or 301A tubes as it does with three of these tubes and a 200 or 300 in the detector. I use 90 volts of B battery on the amplifier tubes. I have never had a set that produces the volume that this set does. There is no distortion. The condenser dials tune notch for notch, which makes it an easy matter to log stations. The stations always come in at the same dial settings. I work PWX and the Pacific Coast stations on the loudspeaker. tive A, and the use of a low-loss plate coil.

Care in Wiring

"In wiring the set keep all plate and grid leads well separated and forget the fancy bends. Variable condensers should not be (Concluded on next page)

A Superdyne Using Home-Made Coils

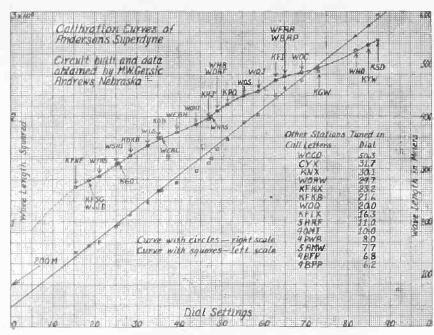


THE 4-TUBE SUPERDYNE, using resistance-controlled regeneration. The reverse feedback is obtained by connecting the end of L3, a fixed coupled coil, to the end of the plate coil, and the beginning of L3 to the high B voltage.

A SUPERDYNE may be made without using a variocoupler, the regeneration being controlled by a variable resistance that has a range of from about 1,000 ohms to 100,000 ohms, although a 1,000 ohms to 100,000 ohms, although a 5,000 minimum will sometimes work satisfactorily. If a 4-inch diameter tubing 3½ inches high is used for the tuning coil, L2 would consist of thirty-one turns of No. 22 double silk covered wire over which the primary, L1, consisting of five turns, is wound for the entire length of the secondary winding. In other words, the turns of L1 are widely spaced. L3 would consist of 3 turns, either above or below the secondary, and spaced therefrom about ½ inch. The same kind of wire is used for all the windings and all are in the same direction. The variable resistance, designated R4, is connected, one side to the end of the plate coil, L4, the other side to the end of L3, with the movable arm of the resistance, or corresponding variable post, connected to the beginning of L3. Regeneration is controlled by varying the amount of resistance in the plate circuit. The plate coil, on a 4-inch diameter tubing 2 inches high, would consist of thirty-three turns of the same wire. Wind it in the same direction as L1, L2, L3 were wound, the terminal of L4 corres-5,000 minimum will sometimes work satis-

ponding to the beginnings of L1, L2, L3 being connected to the plate. Both variable condensers are .0005 mfd., low-loss, normally 23 plates. L4 must not be in inducmally 23 plates. L4 must not be in inductive relationship to the other coils. In the audio stages a C battery is used. Try from 4½ to 9 volts. C3 is the grid leak, preferably variable, R1 the detector rheostat to match the tube, and R2 the amplifier tube rheostat, controlling tubes Nos. 1, 3 and 4, left to right. The tubes may all be 201A, although the 11 and 12 types will work about as will the 199. The audio transformers may be of any good make, about 5-to-1 ratio for both stages. The Federal 65 and 65A, which are matched, were used with satisfaction. R3 should be a 3-ohm rheostat, in fact may even be omitted without danger, a push-pull battery switch being substituted. This set enables the use of coils all of which are home-made, the home construction of a variocoupler not being an easy mechanical understained. are home-made, the home construction of a variocoupler not being an easy mechanical undertaking for some fans. By removing or adding turns to or from L4 the variable condenser C2 may be made to tune in step with C1. The position of the fixed resistance will vary even for the same station receiving the same station, but this is not bothersome.

Curves for Anderson's Superdyne



CURVES of wavelength as against dial settings for Anderson's Superdyne.

By J. E. Anderson

T HE 4-tube Superdyne receiver which RADIO WORLD published Nov. 22 and 29 has made a decided hit with the

radio fans.

M. W. Gersic, Andrews, Neb., wrote that he assembled the circuit, using, Signal condensers, Benjamin sockets, All-American transformers, Bradleyleak and Frost rheostats. His report convers the results obtained during the four days of trial, and all the stations listed were received on a Magnavox speaker. The received on a Magnavox speaker. volume was good and the quality excep-tionally clear, he says. He has built many other receivers of similar type, and he speaks very favorably of this one in comparison.

The data he supplied have been committed to a cross-section paper and are reproduced herewith. On the graph are two curves, one giving the wavelength in meters against dial settings and the other the wavelength squared against the dial readings. The former is the curve in which the observed points are centered in little circles and the latter is the curve in which the points have been enclosed in small squares. The wavelength curve should be a section of a parabola provided the condeaser wavelength curve. vided the condenser used had semi-circular plates. The wavelength squared curve should be a straight line under the same conditions; and it was drawn to supply additional information about the circuit, and particularly to investigate the lower limit of the tuner.

All the stations for which the wave

length was given have been placed directly on the curve; and the stations for which the wavelength was not given, but which were tuned in during the four days, have been placed in a column under the curves, together with the dial settings at which they came in. From these values the wavelength may be determined ap-

The tuning range of the circuit is entirely satisfactory for broadcast reception, KSD is operating on the longest wave in the broadcast range, and this station comes in at 87.3 degrees. There is, therefore, a

considerable margin at the upper end of the dial. A turn or two could have been removed from the tuning coil to bring KSD in at about the 95 mark, but in this case it was not necessary because the circuit tunes well below the 200 meter

The lowest wavelength station on the curve is KFNF, operating on 266 meters. Below that point the course of the curves is uncertain. All the six amateur stations come in below this station, but these can-not be placed on the curves directly be-cause the wavelengths are not known. It is probably that the senders themselves did not know, or perhaps they would not have continued violating the law. The best way of investigating the course of the curves at the lower end is to draw the wavelength squared curve. It appears that all the squares follow the line closely enough so that we may assume that the line is straight. The straight line drawn through these points hits the axis of ordinates at a point where the wavelength square is 20,000, or where the wave length is 144 meters.

The Weekly Rebus

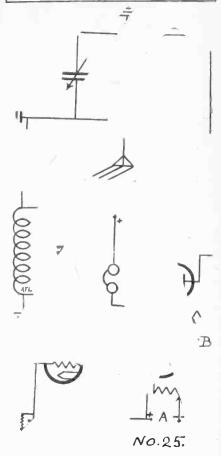
W HAT does this rebus represent?
Send answer to Rebus Editor,
RADIO WORLD, 1493 Broadway, New York



The names of those sending the solution will be published.

NEXT WEEK-RADIO WORLD'S FOUR-TUBE DX SUPERDYNE

Scrambled Diagram



C UT and paste up this Scrambled Diagram. Send your solution to Scrambled Diagram Editor, RADIO WORLD, 1493 Broadway, New York City. The names of those solving this puzzle will be published

Flower's Set

(Concluded from preceding page)

placed less than 51/2" apart, from center to center of the shafts, and should be mounted at a 37-degree angle and not square to the panel.

"Here is the list of parts I used:

One 2x10" Radion terminal block. One 7x24" Bakelite panel.

One 7x23x7½" baseboard.
One reconstructed Tuska coupler.

One low-loss plate coil as described in RADIO WORLD, Aug. 23, page 12.
Two .0005 mfd. General Instrument vari-

able condensers. Four General Radio sockets.

Three General Radio rheostats. Eight Eby Ace binding posts. Two Frost double-circuit jacks.

One Frost single-circuit jack.

One .00025 Dubilier grid condenser.
One 2-megoh mtubular grid grid

(Daven).

Three switch levers.

Six switch points.

Six switch stops. Three 4" NaAld dials. One 5-to-1 All-American audio transformer.

One 3-to-1 All-American audio trans-

former (for second stage). Four 301A tubes.

Three lengths of spaghetti. Bus bar, screws, hardware, aerial, etc.

One Extra Tube Adds to DX and Quells Radiation

How to Add a Stage of RF to a Single-Circuit Regenerative Set

MUFFLING METHOD USED

By Charles H. M. White

Consulting Engineer.

THERE are more single-circuit regenerative receivers of the tickler coil The erative receivers of the tickler coil type in use than any other style of radio receiver. While a well-constructed single circuit regenerative receiver has wonderful efficiency and sensitivity per tube, yet it has the unfortunate ability to create radio chaos in a perfectly quiet neighborhood. One solution of the radiation problem is the use of a muffler tube but lem is the use of a muffler tube, but, many fans do not want to go to the expense of a tube which offers them little more than muffling their oscillations adding next to nothing to distance. Other solutions are constantly offered, but most of the experts pass up the best solution, the addition of radio-frequency amplification, making a regenerator of the entire outfit. This method has so many definite DX-getting advantages that its muffling ability is just a sidelight. It preserves the wonderful sensitivity of the regenerative receiver and adds to it the DX and selectivity advantages of the tuned radio-frequency receivers. lem is the use of a muffler tube, but, tuned radio-frequency receivers.

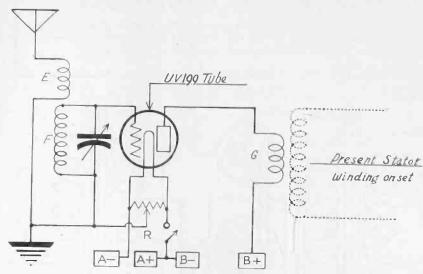
Cost Is Low

The most surprising advantage is the low cost of adding a stage of RF. The major items are, one 199 tube and socket, one automatic self-adjusting rheostat, 199 type; 67½ volts of B battery, three No. 6 dry cells, one 200-ohm potentiometer, and one 17 or 23-plate low-loss condenser, with vernier. The coils E, F, and G are wound with No. 22 DCC magnet wire. The coil unit E-F is wound on a piece of insulated tubing 3" in diameter and 3½" long. The coil E is wound on the top or end and has eight turns in all, while F is wound with 50 turns, leaving ½" space between E and F. The coil G is wound directly over the stator or main tuning inductance coil of the existing receiver and has 10 turns. It is shown dotted on the diagram because it is wound inside the cabinet of the receiver and lead wires are one automatic self-adjusting rheostat, 199 cabinet of the receiver and lead wires are brought to the terminals g and h.

Try Reversing Connections

To get the best results try the circuit with g and h connected one way and then reverse the connections. Note the difference in control and results. One connection will be found vastly superior to the other. A solid connector should be placed from the ANT, to the GND, posts of the old receiver and another wire should be run from GND, to the terminal j of the radio-frequency amplifier unit, which may be mounted in a separate cabinet. In wiring up this unit be sure to see that the movable plates or rotor of C are connected to the ground side of the

Do not attempt to use the same A and B batteries for receiver and unit, since the use of separate ones makes the unit very selective and sensitive. Everything in this regenerative RF receiver is ideal and the combination performs nobly under all conditions.



THIS CIRCUIT shows you how to add a stage of radio-frequency amplification to a single-circuit regenerative set. E is 8 turns; F is 50 turns. There is ¼" space between windings. Both coils are wound on the same tube. The aerial connects to one end of the 8-turn coil, while the ground goes to the other. The ground wire also connects to the ground post of the receiving set. One end of the F coil connects to the grid of the tube, the other end making connection with the ground. A 21-plate condenser is shunted across the F coil. The variable arm of the potentiometer connects with the ground line, the resistance of the potentiometer being across the filament and being too high to cause a short circuit. An automatic rheestat and filament switch control the filament current input. Coil G has 10 turns and is wound directly over the stator or tuning coil of the set proper, one lead being brought out to the plate, and the other to the high voltage B battery.

"I Wonder What Became of Alexandra?"



RADIO PARADISE—The laboratory of J. Elliot Jenkins, Chicago radio engineer of international fame. His wife, formerly Miss Alexandra Carlisle, noted actress, is an able assistant to her husband. At the right is a specially constructed condenser with losses that are as near minimum as possible. In plain view, near the condenser, is a wavemeter and oscillator.—(Kadel & Herbert)

Wise Cracks With Radio Whip

tions written in pencil on applause cards.

O not tune out a girl because she can't sing—she may be good-looking.

O not send out wedding invitations written in pencil on apcompany in the kitchen.

> BROADCAST gym exercises at 7 A. M. are like breakfast at midnight.

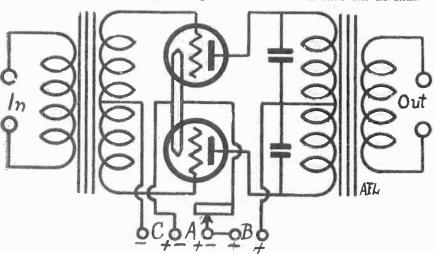
How to Add a Push-Pull Stage

The Radio University

Question and Answer Department conducted by RADIO WORLD for its Readers by its Staff of Experts. Address Letters to Radio University Department, RADIO WORLD, 1493 Broadway, New York City.

CAN you give me a circuit for push-pull audio amplification? Can this be used as a third stage

off a few turns-about 6-and place a 43-plate variable condenser in series with the aerial.



THE PUSH-PULL amplifier (Fig. 70). The input is connected to the posts to which the phones were connected. As a second or third stage of audio amplification the push-pull produces the volume of one extra stage, avoiding distortion.

without shielding?—Henry Spett, New York City.
The circuit you request is shown in Fig. 70. Yes.

IN the standard 3-circuit tuner what connection is there between the primary and secondary?—Clifford J. Inde, Soap Lake, Washington.
No metallic connection, only an inductive re-

I BUILT the Anderson 4-tube Superdyne as described in Radio World, issues of Nov. 22 and 29. I get locals clear and loud, but find it impossible to get distance, even on silent nights.

—L. Chwapil, 2057 Orchard St., Chicago, Ill.

If you get locals clear and loud, the trouble, no doubt, lies in the aerial or ground. Look them over, see if there are any breaks in the wires or corroded connections. See that they are well insulated. To get distant stations, the set must be oscillating.

IN the crystal set described in the issue of Dec. 6, are all coils air core?—H. S. McCormack, 250 Grand Ave., Oakland, Cal. Yes.

15 the Superdyne supposed to oscillate when the regeneration is advanced? Should the RF tube have 90 volts or 22½ on the plate?—R. J. Kempton, Presque Isle, Me.

Yes, the Superdyne must oscillate to work correctly. Use 90 volts on the amplifier.

I BUILT the set described on page 15 in the issue of Nov. 15, but cannot get WNYC with the volume that I get other locals. Can you help me?—Lorenzo Gamarra B., 355 W. 28th St., New York City.

The trouble is, no doubt, that you cannot reach quite as high as \$26 meters. Wind 5 to 10 more turns on the secondary coil. Determine the correct number by experiment.

CAN you give me some information on a wave-trap, constructional details, etc.?—Edwin Rus-sell, 13417 Chapelside Ave., Cleveland, O.

The wavetrap is composed of a coil, shunted by a condenser, placed in series with the aerial flead. A 50-turn honeycomb coil is connected in series with the aerial. To one side of the coil a 43-plate variable condenser is connected, the other side of the condenser to the other side of the coil. A variometer may also be used as a wavetrap by merely placing it in series with the aerial.

I BUILT, some time ago, a 4-tube Superdyne. The only station that I can get with any clarity is WEAF and this was accomplished only after I placed a .0025 variable condenser in the aerial. Can you tell me how I can clear this trouble up? C. Paker, Sea Bright, N. J.

Indications point to the natural wavelength of the coils or the aerial as being too high. Take

DOES the beginning of the secondary coil, going to the grid, go to the stator or rotor plates of the variable condenser? (2) In the second RF transformer, does the beginning of the primary coil go to the plate of the previous tube?—Frank G. Gaughan, 31 Village St., Boston, Mase

Yes, the grid side of the secondary coil always goes to the stator of the variable condenser. (2) The beginning of the primary winding of the coupling transformer goes to the plate of the previous tube.

CAN a loop be used on a 2-tube set? Can you give me a diagram for such?—Ben Morris, Los Angeles, Cal.
Yes, for a reception of 500-watt stations within

believe that I am receiving the volume that I should. Can you tell me some way to increase it? (2) Can basketweave coils be used in place of duolaterals in Bernard's 4-tube set, in issue of Dec. 13?—E. M. Miller, 1115 Highland Ave., Knoxville, Tenn.

Look to the aerial and ground system tor leakage. Be sure that the set is connected correctly. See that the tubes are all good. A soft tube should be used as detector—type 200. The amplifier voltage should be 90. (2) Yes.

amplifier voltage should be 90. (2) Yes.

HOW can I make the coils for the Ambassador set? (2) Is it advisable to use the grid leak on the panel? (3) What causes the home-made Neutrodyne set to whistle even when the dials are in step, for instance, 20-20-20-Robt. L. Gibson, Reynolda, N. C.

The coils for the Ambassador set are made as follows: The entire set of coils are made in the form of a variocoupler. Primary of 10 turns is wound directly over or next to the secondary of 42 turns. The tickler is the rotor of 35 turns. Use No. 22 DCC wire. (2) No. (3) The Neutrodyne will cascillate when not properly neutralized. As the Neutrodyne provides no control for these oscillations it is necessary that the set be abacutely neutralized. It is best to neutralize the set at low wavelengths and on a distant station.

CAN you tell me where I can get some infor-

CAN you tell me where I can get some information on the construction of the metaform unit?—E. H. Arnold, Unionville, Conn.
In the issue of June 21, 28 and July 6, RADIO WORLD, full information on this circuit was given. The June 28 issue is out of print.

I WISH to build the 5-tube reflex by Byrt C. Caldwell, issue of Dec. 6. I have 3 Erla RF transformers. Will they be all right? (2) Where does the 6-to-1 ratio transformer go?—I. F. Bruner, 33 E. 32nd St., Kansas City, Mo.

(1) Yes. (2) First stage of AF.

I HAVE a 5-tube Neutrodyne with a variometer in the plate. How would the low-loss aerial, described in the issue of August 30, work with my set? (2) Is it necessary to have the counterpoise away from the buildings? (3) Would 12 feet be too high for the counterpoise?—Ralph Kendall, box 273, Arvada, Colo.

Very well. Take proper care in construction or you will have trouble in keeping the set from oscillating. (2) No, but do not allow the wire to actually touch any object. (3) Get the counterpoise as close to the ground as possible, not farther than 3 feet away.

MAY resistance amplification be used in the push-pull method? (2) May resistance coupled amplification be used for reflex circuits? (3) May honeycomb or duolateral coils be used in place of the low-loss coils described by Lieut. Peter V. O'Rourke in his 3-tube reflex?—Richard Smith, 1703 W. 14th St., Bedford, Ind.
(1) Yes, but it would be to no advantage. (2) Yes, but it is not practical. (3) Yes.

WE are located in a section of Connecticut which seems to be shielded from New York to a large extent. In fact, Chicago comes in louder than New York. Can you suggest a type of set that you believe would be best for this section?—P. M.

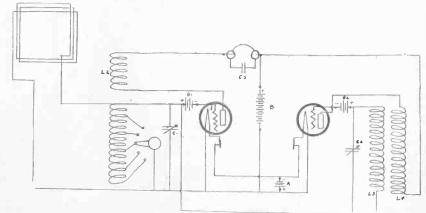


FIG. 71—Using the loop on a 2-tube set. Good results will be obtained within a radius of 20 miles of a 500-watt station. L1 is 48 turns on a 3½" diameter tubing tapped every eighth turn. L2, the variable plate coil, is in inductive relationship with L1. L2 is 35 turns on a rotor. L3 and L4 may be a split Variometer, the rotor in the plate.

a radius of 20 miles the loop may be used. The circuit is shown in Fig. 71.

CAN I increase my present set, it being of the single-circuit type and consisting of regenerative detector and two stages of audio amplification, to five tubes without disturbing the layout?—L. P. Miller, 204 Rogers Ave., Morgantown, W. Va. No. If you want greater range and volume build a 4-tube Superdyne. See issues of Nov. 22 and 29 or next week's issue.

I BUILT Anderson's 4-tube Superdyne and sure proclaim it a wonderful set. However, I don't

Boulon, Ridgefield, Conn. In some such cases no receiver will do what you ask, but try the Neutrodyne, Super-Hetero-dyne or Ultradyne.

I INTEND building Caldwell's Reflex Set described in the issue of December 6 and would appreciate your answering the following questions: (1) Are all the RF transformers of the same number of turns? (2) Do you believe that this set is sufficiently selective to tune through local stations and reach out for distance? (3) Should the RF transformers be at right angles to the condenser plates? (4) What method would

Air University from WGBS

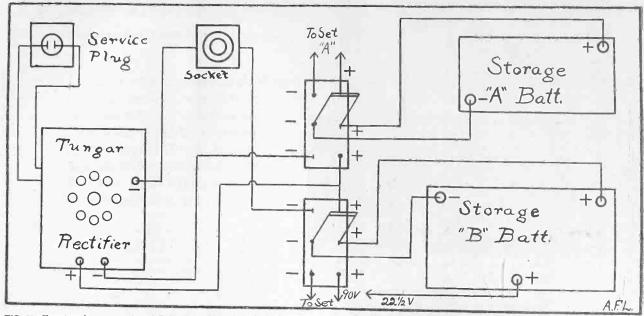


FIG. 72—Charging the storage A and B batteries from the same charger. Two DPDT switches, a 100-watt lamp, a fuse and some No. 14 rubber insulated copper wire is the additional equipment necessary. Extra precautions must be taken to prevent a possible reversing of the polarity of the charger and batteries. The storage B battery should be tested for specific gravity with a hydrometer; the storage B batteries should be tested for voltage with a voltmeter. Keep the batteries always fully charged and you will be rewarded with a continual source of current.

you suggest for mounting tuned RF coils?—William Knight, Jr., 27 Cedar St., New York City.

(1) No. The set may operate more efficiently if the stages of RF have different numbers of turns. Several manufacturers market RF transformers for succeeding stages. But the set will still work well with identical RFT. (2) Yes, unless you live within ½ mile of a broadcasting station. (3) Preferably so. (4) Mount the coils as they are mounted in the Neutrodyne receiver or at right angles to each other.

WILL it paralyze a 201A tube to hook it up in the circuit without a rheostat?—Herbert J. Hause, 507 2nd Ave., Tarentum, Pa.

No, the tube would not become paralyzed, but the filament would certainly be placed under a strain, cutting down the tube's normal life as much as 75 per cent. If you do not care to use rheostats, the automatic filament control devices on the market will be found very useful. If preferable, three tubes are used in parallel, the omission or a rheostat not then being harmful.

IN reference to Byrt C. Caldwell's 5-tube Reflex in the issue of Dec. 6: When mounting the coils are they parallel or at right angles to the back of the variable condenser? (2) How may the shield be grounded? (3) Does the number of plates in a variable condenser make much difference so long as the capacity is the same? (4) What changes would be necessary to use 199 tubes?—A. L. Moore, 302 22nd St., Denver, Colo. (1) Parallel. (2) To the positive B battery or to the ground. (3) No. (4) 30-ohm rheostats, positive grid return on the detector.

*KINDLY tell me what, in your estimation, is the best type rotor to use in the Anderson Superdyne.—J. Kaiser, 2208 Neptune Ave., Coney Island, N. Y.

The unformed rotor gives slightly sharper tuning. A spider web rotor works nicely, as does a hashestered.

Can you tell me how to get my 2-tube Harkness reflex to tune below 300 meters?—Anthony J. Pingitore, R2, Irving, N. Y. Use a 43-plate variable condenser in series with the aerial.

I WANT to make a very small variometer, the rotor of which is 17%". Can you give me the wiring details?—W. H. Johnson, Hilo. Hawaii, Box 605.
Use No. 38 SSC wire. 35 turns on the stator, 35 turns on the rotor. Connect one side of the rotor with one side of the stator. The variometer will then have two leads, one from the rotor and one from the stator.

I ONLY receive signals when I hold my finger on the aerial binding post lightly. Why?—Joe R. Young, Beaver, Dam, Ky. Try placing a variable resistance across the aerial and ground binding posts. This should help in clearing up the trouble, which is body capacity. See that stators of variable condenser go to grids.

IS IT possible to use the basketweave type coll for the Neutrodyne? (2) Will results equal the form-wound coil? (3) How many turns for each

RADIO WORLD'S

Broadcast University

Questions and Answers on the Air Every Wednesday Evening at WGBS. the Gimbel Bros. Station, New York Conducted City.-Department Abner J. Gelula, RADIO WORLD'S Technical Editor.

IS IT possible to charge the storage B battery with a Tungar charger? I should like, if possible, to use a series of switches whereby I can charge either the A or B battery at will.—Abner Epstein, 15 Lincoln Terrace, Yonkers, N. Y. Yes, you may charge the storage B from the regular Tungar charge. See Fig. 72.

I LISTEN to the RADIO WORLD Broadcast University every Wednesday evening through WGBS. Will you kindly answer the following questions: (1) Will resistance-coupled amplification give as much volume as transformer-coupled? (2) Where is KOA? (3) How can I control the oscillation of my RF tubes?—Henry Charles, 1532 Atlantic Ave., Atlantic City, N. J. (1) No; about one-half transformer-coupling. (2) The new General Electric Station, Denver. (3) A potentiometer controlling the grid return.

WGBS doesn't seem to come in as well here as Chicago does, although I am only three miles away from WGBS. Can you explain it?—William Anderson, 124 Beck St., New York City. Some of the buildings about WGBS seem to be

tuned to approximately 316 meters, thus absorbing some of the energy transmitted.

HOW CAN I increase the volume on my set? I now have two stages of audio-frequency amplification, but even on locals I cannot get loud-speaker volume. You stated over WGBS that you answer all questions.—Anthony Salvador, 836 E. 23rd St., New York City.

Doubtless you haven't hooked up the audio amplifier correctly. You should have at least 67 volts on the plates of the amplifier tubes.

AS stated in your WGBS broadcast classes.

AS stated in your WGBS broadcast please answer, should the negative B battery, on the type 200 and 201A tubes, be connected to the positive or negative A battery?—Harry Stien, care J. Isaacs, 836 Dawson St., New York City. Connect B— and A+.

I CAN'T hear WGBS unless I insert a variable condenser in my aerial. I can get up to 550 meters but only as low as 400. As you stated in your WGBS broadcast, you would answer any questions. Will you please answer this?—Geo. Stienberg, 727 E. 158th St., New York City. Your aerial or ground leads or both are too long. Keep the aerial under 100 feet, though not less than 60, and ground upder 30 feet in length.

I GET WGBS, WAHG and WBBR all together. Can I possibly separate them in some way? I certainly enjoy your talks over WGBS.—Jerry Hoffman, Friars Club, New York City. Insert a wavetrap in series with the aerial. See that the secondary is tuned, 23 plate condenser.

I WANT good loudspeaker results, using preferably dry-cell tubes. Can you suggest a good circuit, that is not very expensive?—
For loudspeaker operation a regenerative detector with two stages of audio frequency amplification will give very good volume. If three tubes are desired, build the Superdyne, issue of (Concluded on page 27)

Join RADIO WORLD'S University Club

and Get your own number. Put the number on your queries and they will be answered personally the same day as received.

And Get Full Question and Answer Service for the Coming 52 Weeks,


RADIO WORLD, 1493 Broadway, New York City:

Enclosed find \$6.00 for RADIO WORLD for one year (52 Nos.) and also consider this as an application to join RADIO WORLD'S University Club, which gives me free information in your Radio University Department for the coming year, and a number indicating my membership.

Name	
City and State	

Telegraph queries will be answered collect the same day as received. Be sure to direct in your query that the answer be sent collect.


Bad Way to Mount Your Tubes



AN EXCELLENT way to ruin a good tube. Horizontal mounting will cause the filament to sag, and the filament in time will touch the grid—and—well, you just buy another tube, that's all.



SHE WINS! Olive Rile, 543 Argyle Rd., Brooklyn, N. Y., won the first radio cross-word puzzle test, conducted by WAHG. She is shown here with her cup. She had over 5,000 competitors. (Fotograms)



QRA? Don't know, but he's a typical amateur hard-boiled owl—sleeps in the day time and "clears the hook" at "nite." Amateurs are now transmitting, in large numbers, on low waves, 75 to 80 meters. Before the days of wavelengths, the amateur paved the way to better transmission and reception. After the discovery of such a thing as wavelength, the amateur was legally allowed to transmit below 200 meters only. However that did not squelch him and he proved that low-wave tranmission and reception was possible and practical. Now on 75 meters it will be the amateur who will light the way with low-wave transmission.

By the Rev. S.

America's Most Brilliant Preacher Whose Sermons Are or Congregation

"If one uses the radio merely to preach special doctrinal views he will fail"—"He must not attempt to destroy the faith of any of his listeners"—"It is the American spirit to sympathize with any one who preaches the Universal Good."

M Y radio congregation is variously esti-mated from 500,000 to 2,000,000. It is difficult to visualize this great army. father preached continuously for sixty years, and throughout his lifetime he addressed fewer people than I reach by radio in a single

afternoon.
When it was first suggested that I broadcast my sermons, two years ago, I doubted the efficacy of the new plan for several reasons, and hesitated to adopt it. Many people throughout the country are only too willing to seize upon an excuse for staying away from church, and I did not care to offer them such an opportunity. If my sermons were broadcast from the pulpit in the course of the regular service morning and evening, there was a chance of such a conflict. Some 98 per cent. of the sermons of the country are delivered at practically the same time.

This danger was avoided by broadcasting my sermon on Sunday afternoon, when I preach before the Y. M. C. A. in Brooklyn. The experiment was tried on two Sundays. Success was practically instantaneous. We were simply deluged with letters, thousands of them, testifying to the popularity of the work. The popular appeal was so powerful that the sermons had to be continued, as they

have been ever since.

Extended Scope

The scope of the broadcasting has since been greatly extended. A special line to Boston has made it possible to reach the New England States. On the west the Appallachian Mountains present a more or less serious barrier, but the near Middle West is within effective range. I am heard with good results, for instance, in Cleveland. To the south the radius is even more extended, and the sermons are clearly heard in North Carolina. Thousands of letters of appreciation come to me from the Eastern States. And when I visit the cities, towns or villages throughout this vast region I not only meet people who listen regularly to my sermons but are familiar with my voice.

We are coming to understand more fully the possibilities and limitations of broadcasting. It is a fascinating problem which well repays study and analysis. If one uses the radio merely to preach special doctrinal views, he will fail. On the other hand, if he uses radio to broadcast the great basic principles of religion and of the welfare of the world, he finds in it an agency of unprece-

dented value.

Must Be Judicial

In addressing an audience so large and heterogeneous as that reached by radio, the speaker must be judicial in his attitude.

he preaches narro his audience tune: he will expound intelligently held which has no pas He must not atter

any of his listener Now, the Ameri erant and sympath in the world. sympathize with the universal good expresses a symp life, it will be w audience is an inte American public. that the speaker welfare at heart, t amount of criticis

The American pligious. Here is the unprecedente which listen regula day throughout th troversies in relig that religion is ve troversies are not is merely religion yond question our religious. Radio One of the mos

radio service is th naire. Thousands by mail from the out the country. are considered. some sixty, which Sunday. I think ion of my great that the answers most fascinating p

I preach every woof about 1,200 m twenty-five minu the questions som that the question make it possi le audience. scattere square miles, to t

speak, in the serv It is interesting cent. of all the que great diversified with religion. Or are very commen gence and sympa often repeated con is everywhere an i what will happen comes from all cla

Not Suffic

We fail to app side of radio. It is heterogeneous nat think more or less ence after all has know of a case v noon a curious c Hebrews, two K. lumbus, two M Christians meet by to my sermon, broad. It would be ha

The radio sermo in general, will I long as it preserve

NEXT WEEK—RADIO WORD

Parkes Cadma

the Air Every Sunday Afternoon from WEAF; Pastor of Central Church, Brooklyn, N. Y.

octrine he antagonizes; lm out. Against this, if nerely personal opinions seizes an opportunity to destroy the faith of

public is the most tolto be found anywhere the American spirit to one who preaches for f the message broadcast tic and broad view of received. The radio ing cross-section of the he radio audience feels interests of public will stand an immense

s Religious

le are emphatically reexplanation in part of ize of the audiences to sermons every Sunountry. Even the conmatters merely prove nuch alive. These conays to be deplored. It nergy misapplied. Beple are at heart deeply es it.

portant features of the duence of the questionletters come regularly en audiences throughthose which are signed e are boiled down to ttempt to answer each press the general opin-audience when I say hese questions are the of the weekly program.

lous Queries

directly to an audience My sermon lasts for and the answering of rty minutes. I confess re hard work. They wever, for the entire er many thousands of a personal part, so to

note that fully 60 per ons submitted from the audience have to do e whole the questions e. They show intelli-The question most iable curiosity to know fir death. The question

ly Appreciated

tte, I think, the social twing to unify this great of ours. Good people e. A great radio audicommon sympathy. e every Sunday afterany consisting of two s, two Knights of Coand several other mmon consent to listen ast from the Y. M. C. o beat that,

us well as broadcasting a general appeal as s s dignity and indepen"Fully 60 per cent of the queries to me from the radio audience have to do with religion"-"We fail to appreciate the social side of radio"-"The spirit of the speaker in some mysterious manner is actually broadcast."

dence of mind on great jublic questions. must avoid sensationalism as it would the plague. There is ample evidence to prove this. The great danger threatening radio is that it should seek to be popular in the worst sense.

Has Some Limitations

We must recognize the limitations of the radio. There is the loss of the gesture. Much of the personality of the speaker cannot be broadcast, which is unfortunate. On the other hand, it has been proven, over and over again that if the speaker who transmits is in dead earnest, the spirit of the man in some mysterious manner is actually broadcast. A strong personality gets over.

Programs Carefully Prepared

The preparation of a radio program in broadcasting sermons calls for considerable art. In the great audience will be found those who enjoy a formal service, others who prefer quite the reverse. All these factors must be kept in mind. The program should be popular. There should be music, and good program in the program of the program of the program is a find that a sermon delivered before music. I find that a sermon delivered before congregation broadcasts better than when delivered from the seclusion of a study.

There is a danger in the broadcast sermon, of course, that those who listen in should be merely hearers, not doers, of the Word. It is easy for the man who has listened in to tell himself that he has done his duty by merely hearing a sermon. But, after all is said, there is abundant evidence that the radio has been a great stimulus to the development of life and character.

They Knew Him

The influence of the radio sermon might be illustrated by innumerable stories. One of the most impressive pictures, I think, is that of the radio service held from time to time aboard our battleships at sea. A large congregation gathered on decks hundreds of miles from land have thus followed every word of the sermon, and at the close bowed their heads and repeated the Lord's Prayer at the bidding of an invisible message.

Some time ago I chanced to be motoring alone on a remote mountainside in Pennsylvania when my car suddenly stopped. It was vania when my car suddenly stopped. It was past midnight, and the darkness was unrelieved by a single light. Eventually a car approached, halted near me, and a voice from out of the darkness asked if I had broken down. I answered briefly that such unfortunately seemed to be the case. The reply coming out of the darkness on this remote mountain road was remarkable. "Oh, I know you," said the voice. "You are Dr. Cadman. I know your voice well. I hear you preach every Sunday afternoon by radio."

WOR Opens New York Studio



READY to take their turns at the "mike," after enjoying a party which formally opened the New York City studio, of WOR, Newark, at Chickering Hall. Left to right are, Dai Beueil, pianist; Miss Martin; Edna Kellogg; Penelope Davies; Con Conrad; John Tasker; Harry Osgood; Adam Carroll; Henry Souvaine; Katherine Spaeth; Spencer Armstrong, who made the opening address, and J. Milton Delcamp. (Underwood & Underwood) Underwood)



SAMSON in minature. Sidney Schulman, 19-months, som of Mr. and Mrs. Samuel Schulman, 3607 Belleplain Ave., Chicago. (Underwood)



RADIO, a la 1925. The radio? Oh yes! It's in the room, right behind the curtain. Loud-speaker? Yes, that's there too.

BROADCAST PROGRAMS

Thursday, January 1
WEEI, Boston, 303 (E. S. T.)—6:30 P. M., Dok
Eisenbourg and his Sinfonians. 7, Big Brother
Club. 7:30, musicale. 9, Gillette Safety Razor

Eisenbourg and his Sinionians. 7, Big Brother Club. 7:30, musicale. 9, Gillette Saiety Razor dance orch.

KGO, Oakland, Cal., 312 (P. S. T.)—11:30 A. M., luncheon concert. 4 P. M., concert orch. 8, Bernade Solis, pianist; Frank Miller, baritone; Jenette Genter, viola soloist Bacatolien string quartet; Virginia Treadwell, contralto; Fern Backman, violinist; address, "New Year's Resolutions." by C. S. S. Dutton, minister of the First Unitarian Church, San Francisco; Grace Becker, 'cellist; Selma Mayer, soprano. 10, Henry Halstead's orch, and soloists.

WWJ, Detroit, 317 (E. S. T.)—8:30 P. M., Jean and Theone, song fashions. 10, Jean Goldkette's Victor Recording orch. 11:30, News orch.

WBZ, Springfield, Mass., 337 (E. S. T.)—11:55
A. M., time, weather, market report. 7 P. M., market report. 7:05, bedtime story.

WFAA, Dallas, Tex., 476 (C. S. T.)—6 P. M., Radio Bible Class, Dr. William M. Anderson. 9, singers from church. 8:30, Lee's Foxtrotters.

WGR, Buffalo, N. Y., 319 (E. S. T.)—6 P. M., Hallpryd String Quartette.

WHAS, Louisville, Ky., 400, E. S. T.—4 P. M. Alamo Theater orch. Harry S. Currie, conductor. Police bulletins. Weather. "Just Among Home Folks." selected editorials. News. 4:55 livestock, produce and grain market. 5 time. 7:30 Barney Rapp's orch., Barney Rapp, director. International Sunday scheel lesson. Welfare talk ;news, time.

time.

WCBD, Zion, Ill., 345 (E. S. T.)—8:30 P. M.,
Mr. and Mrs. Sparrow, tenor and contraito;
Grace Windle and Ralph Reed, contraito and
barytone; Ralph Reed, barytone; Gerald Mason,
cornet; Cassie Bedore, reader; Beulah Myhre,
piano; G. R. Sparrow, tenor; Mrs. G. R. Sparrow,
contraito.

piano; G. R. Sparrow, tenor; Mrs. G. R. Sparrow, contralto.

WDAF, Kansas City, Mo., 411 (C. S. T.)—3:30,
The radio trio. 5:50, Marketgram, weather, time and road report. 6, (School of the Air): reading,
Miss Cecile Burton. Tell-Me-a-Story Lady. The Hanlein-Knutson Trianon Ensemble. 11:45 P. M. Nighthawk Frolic.

WHN, New York City, 360 (E. S. T.)—12:30 P. M., Chas. Strickland's Palais D'Or orch. 6:30,
Vincent Catanese and his orch. 7:10, WHN employment broadcasting. 9:30, Radio Cross Word World Puzzle Contest. 10:30, Al. Wohlman and his Club Madrid orch. 11, Leroy Smith's orch.
12, Ted Lewis and his orch. 12:30, Lou Gold and his orch.

is orch.
WRC, Washington, 469 (E. S. T.)—6:45 P. M., WRC, Washington, 409 (E. S. 1.)—6:45 P. M., children's hour. 7, concert by Bernard Levitow's Hotel Commodore Orch. 8, talk, American Automobile Association. 8:30, Lee House Trio. 9:55, time. 10:30, Waldorf-Astoria Orch.
WMAG, Chicago, 447.5 (C. S. T.)—Program to

WMAG, Chicago, 447.5 (C. S. T.)—Program to be announced.

WEAF, New York City, 492 (E. S. T.)—4 P. M., musical program. 6, WEAF instrumental quartet; Stoering string quartet; Waldorf-Astoria orch.; Kiutus Tecumseh, Indian singer; Vincent Lopez and his orch.

WKAQ, Porto Rico, 360 (E. S. T.)—9:30 P. M., musical concert.

WKAQ, Porto Rico, 360 (E. S. T.)—9:30 P. M., musical concert.

KYW. Chicago, 536 (C. S. T.)—2:35 P. M., "New Year's Day Frolic." 8, "Twenty Minutes of Good Reading." 8:20, musical program. 10, anniversary program of the opening of KYW's studio.

WCCO, Milwaukee, 417 (C. S. T.)—4 P. M., "Happy New Year." by Zona Gale. '5:30, children's hour, Gold Medal Lady. 6, Mpls. Athletic Club orch, C. Eddy Fortier, leader. 7:30, lecture, Mame Stevens. 7:45, health talks. 8, Gold Medal radio quartet. 10, Dick Long's Nankin Cafe orch. WGY, Schenectady, 380 (E. S. T.)—6:30 P. M., dinner music. 7:45, "A Few Moments with New Books," by L. L. Hopkins. 8, program by WGY orch., and Nellie A. Bleakley, pianist. 11:30, organ recital by Stephen E. Boisclair.

WMH, Cincinnatl, O., 399 (C. S. T.)—8 P. M., organ selections by Kurt Henkel; Herman Maurer, concertino, and Wm. Schwarz, cornet; soprano solos, Mildred Scott. 9, Woody Beall and his Eastern Hills orch.

Eastern Hills orch.

Friday, January 2

KFAE, Pullman, Wash., 330 (P. S. T.)—Piano solos, Mariam Zimmerman; cornet solos, William P. Hanson; piano solos, Ivar Melasder, Pullman; essentials of successful farm management, Prof. Geo. Severence; present tendencies in automobile design, Prof. A. C. Abell; success or failure with bees, B. A. Slocum; book reviews, Alice L. Webb, KGO, Oakland, Cal., 312 (P. S. T.)—11:30 A. M. luncheon concert. 1:30 P. M., N. Y. and S. F. stock reports and weather 3, studio musical. 5:30, The Girls' Half Hour. 6:45, stock reports, weather, S. F. produce news, and news items.

WFAA, Dallas, Tex., 478 (C. S. T.)—12:30 P. M., address, Dr. Robert Stewart Hyer. 8:30, Mrs. George S. Watson, soprano, and Mrs. Jesse Lee Johnson, contralto; Mrs. Juanita Blair Price, accompanist.

Johnson, Contrator, Arts. Justice 2018. A. M., setting-companist.

WWJ, Detroit, 517 (E. S. T.)—8 A. M., setting-up exercises. 9:30, "Tonight's Dinner." 9:43, Public Health Service bulletin. 10:25, weather. 11:55, time. 3, News orch. 3:50, weather. 3:55, market reports. 8:30, The Detroit News orch.; Anne

Campbell, Post; Claudine Secor, soprano; Francis Firth, baritone.

WBZ, Springfield, Mass., 337 (E. S. T.)—11:55
A. M., time, weather. 7 P. M., market report. 7:05, bedtime story. 7:30, Hotel Kimball trio. 8, Albert D. Edwards, baritone. 8:15, Hotel Brunswick orch. 8:30, Hope Wright, violinist. 8:45, Joan Stuart, soprano. 9, baritone. 9:15, Edward Morgan, songs and pianologues; Robert Day, reader. 9:30, Hope Wright, violinist. 9:45, Hotel Brunswick orch. 9:55, time, weather. 10, to be announced.

Brunswick oreh. 9:55, time, weather. 10, to be announced.

WHO, Des Moines, Ia., 526 (E. S. T.)—7:30 P.
M., Personnel: The Garber quartet and entertainers; Alma Garber Bridges, soprano and pianist; Miss Ruth Garber, contralto. Mr. Paul Garber, tenor and banjo soloist; Mr. Leon Garber, bass; Mr. Leon Garber, cass; Mr. Leon Garber, cass; Mr. Leon Garber, cass; Mr. Leon Garber, accompanist; Mr. Neil Garber, banjo soloist; Mr. M. P. Garber, tenor; M. L. T. Bridges, baritone soloist.

WHN, New York City, 360 (E. S. T.)—6:30 P.
Mr., Vincent Catanese orch. 7, Harry Richman and his entertainers. 9:30, Radio Cross Word World Puzzle Contest. 9, Dan Gregory and his Crystal Palace orch. 10, fashion chats by Mme. Beile. 10:10, Bob Miller, popular songs. 10:20, "Storage Batteries," by H. B. Shontz. 10:30, Roseland adnee orch. 11, Vanity Club revue. 11:30, Sam Wooding and his orch. 12, Ted Lewis and his orch.

Batteries," by H. B. Shontz. 10:30, Roseland adnee orch. 11, Vanity Club revue. 11:30, Sam Wooding and his orch. 12, Ted Lewis and his orch.

WDAR, Philadelphia, 395 (E. S. T.)—11:45 A. M., Daily. 12:02 P. M., Organ recital, Features from the Studio; Arcadia Concert orsh. 2 Arcadia Concert orch. Playlet. 4:30, Blue Ridge Serenaders, Francis Carroll, blind pianist directing. 7:30, Dream Daddy with Boys and Girls. 8, "Turning the Pages." 8:10, "Fifteen Minutes with Sam Wingfield, Humor Editor, a weekly humor column. 10, Meeting of the Morning Glory Club. Features.

KSD, St. Louls, Mo., 546, C. S. T.—8 P. M., Program by Leo T. Boylan, pianist.

WHAS, Louisville, Ky., 400, C. S. T.—4 P. M., Alamo Theater orch. Police bulletins. Weather. "Just Among Home Folks," editorials. 4:55, live-stock, produce and grain market. 5, time. 7:30, Concert, auspices, Arthur Finding, news, time. WDAF, Kansas City, Mo., 411 (C. S. T.)—3:36 P. M., The radio trio. 5:50, marketgram, weather, time and road report. 6, (School of the Air): address, Kansas City Children's Bureau. The Tell-Me-a-Story Lady. The Hanlein-Knutson Trianon Ensemble. 8, Star's radio orch. and minstrels. 11:45, Nighthawk Frolic.

WRC, Washington, 469 (E. S. T.)—4 P. M., Gashion developments by Eleanor Gunn. 4:10, piano, Eleanor Glynn. 4:20, "Beauty and Personality," by Else Pierce. 4:30, Meyer Davis' Trio. 6, children's hour, by Pegy Albion. WMAQ, Chicago. 447:5 (C. S. T.)—12:25 A. M., Y. M. C. A. forum. 4 P. M., English diction by Carlon, and the service of the financial and final markets; Dun's review, and Braderics. Graphy, Mr., and Mrs. Marx E. Obendorfer. 9, Edward G. Tay'or. 9:15, musical program. WEAF, New York City, 492 (E. S. T.)—12:25 A. M., musical program and talk by Arthur Tuckerman; market and weather. 4 P. M., Suzanne Richmond, soprano; French lessons. 6, WEAF instrumental quartet; Jack Albin's Hotel Bossert dance orch.; P. Edward G. Tay'or. 9:15, musical program. WEAF, New York City, 492 (E. S. T.)—6:30 A. M., morning exercises. 9:30, late news and co

Clark, bartone, and Joseph Kreinen, violinist.

Saturday, January 3

KSD, St. Louis, Mo., 546, C. S. T.—8:00 P. M. Program to be announced. 11:30, Dance program by Varsity Club orch
WHAS, Louisville, Ky, 400, C. S. T.—4 P. M. Selections by the Alamo Theater Orch.; Harry S. Currie, conductor. Police bulletins. Weather.

"Just Among Home Folks," Readings, editorials. 4:55, livestock, produce and grain market. 5, time. 7:30, Concert, auspices, Mrs. Nic Bosler, News, time.

7.30, Contest, auspect, time.
WDAF, Kansas City, Mo., 411, C. S. T.—3:30,
The radio orch. 5:50, marketgram, weather, time and road report. 6, speaker to be announced.
The Tell-Me-a-Story Lady. The Hanlein-Knuttson Trianon Ensemble. 11:45 P.M., Nighthawk

The Tell-Me-a-Story Lauy.

Froiles.

WDAR, Philadelphia, 395 (E. S. T.)—11:45 A. M.,
Daily Almanac. 12:02 P.M., organ recital, Arcadia Concert orch. 2, features from the Studio.

4:30, Cotton Pickers. 7:30, Arcadia Concert orch. 4:30, Cotton Pickers. 7:30, Botton Pickers. 7:30, Hotel Concert orch. 8, Arthur Stone, blind jazz pianist.

Mr. Vincent Catanese orch. 7:30, Hotel Carlton Terrace orch. 8, Arthur Stone, blind jazz pianist. 8:10, Anastasia Olympiadoni, dramatic soprano.

8:20, Blanche Vincent and Jack Fagan, songs.

8:30, Strand Roof entertalners. 9, Alfred Dulin,

pianist. 9:10, Max Berman, operatic tenor. 9:25, Kathryne Connolly, soprano. 9:30, Radio Cross Word Puzzle Contest. 9:35, Kathryne Connolly, soprano. 9:40, William Morse, banjo. 9:50, Richard B. Gilbert, popular songs. 10, Jimmy Flynn, dramatic tenor. 10:10, Clarence Williams and trio. 10:30, Jimmy Clarke and his entertainers. 11, Leory Smith and his orch. 11:30, Roseland dance orch.

dramatic tenor. 10:10, Clarence Williams and trio. 10:30, Jimmy Clarke and his entertainers. 11, Leory Smith and his orch. 11:30, Roseland dance orch.

WRC, Washington, D. C., 469 (E. S. T.)—7. M., children's hour. 7:15, Irving Boernstein's Orch. 8:15, Bible talk. 8:30, Cornell Musical Club concert. 10:30, Astor Hotel Orch. 11:15, organ recital by Otto Beck.

WMAO, Chicago, 447.5 (C. S. T.)—6. P. M., Hotel LaSalle Orch. 8:30, Hawaii, Paul P. Hoierman. 9, weekly theatre review.

WEAF, New York City, 492 (E. S. T.)—4. P. M., Dart's Brookdale orch. 6, dinner music by WEAF instrumental quartet; Milstead and Sanchez, popular singers; boys' stories by Fred J. Turner; author's program; Vincent Lopezz and his orch.

KYW, Chicago, 536 (C. S. T.)—6:30 A. M., morning exercises. 9:30, late news and comment of the markets. 10:30, Farm and Home service. 11:35, talble talk by Mrs. A. J. Peterson. 6:02. P. M., news, financial and final markets. 6:35, children's bedtime story. 7, Joska DeBabary's orch. 7:10, Coon-Sanders Original Nighthawks. 7:20, DeBabary's orch. 8, Dorothy Congor, contralto; Dubuque Girls novelty orch.; other artists and detailed program will be announced by radiophone. 9:95, Youth's Companion. 9:35, "Congress Classic." 12, "Congress Carnival"

WCCO, Milwaukee, 417 (C. S. T.)—10:45 A. M., Home Service. 8 P. M., "Fireside Philosophies," Rev. Roy L. Smith. 8:30, program to be announced. 10, Paul Davin's Radisson Hotel orch. WMH, Cincinnatt, O., 309 (C. S. T.)—10 P. M., special program: The Romany reed and string quartet; vocal ducts, r. and Mrs. Roy Myers.

WGCO, Sam Pusiteria; clarinet solos, Earl Whiting; accordion solos, Charles H. Partington; violin solos, Eugene Perazzo, David Brinkmoeller, accompanist; piano solos by Tony Emma; Kocilik-Wallace orch.; tenor solos by Arthur Stanbury; Cleveland banjo and mandolin quintet; Kamiki Hawaiian trio; banjo solos by Eddie Conners.

WGC, Schenettady, 380 (E. S. T.)—12. P. M., Nite-Caps concert; Austin J. Wylie and his Vocalian Recording orch.; soprano solos by June F

School editorial staff, Sunday school publications.

N. School editorial staff, Sunday school publications.

School editorial staff, Sunday school publications.

Scrivices, Dr. Frank Stevenson, Minister. 7:30, services, Dr. Frederick McMillan, Minister. 8:30, concert by the Western and Southern orch.; William Kopp, director.

Soloist, Carl Wunderle, Zither.

concert by the Western and Southern orch.; William Kopp, director. Soloist, Carl Wunderle, Zither.

WHO, Des Molnes, Ia., 526, C. S. T.—11 A. M., Church service, Dr. C. S. Medbury, WCBD, Zion, Ill., 345, C. S. T.—8 P. M., Wiedman sisters, double duet; Erma Reynolds, soprano; Mark Whiteside, barytone and Mrs. R. M. Steel, soprano and tenor; Carl Newcomer, saxophone; Gladys Taylor, piano; Grace Detienne, reader.

17

reader.
KFGZ, Barrien Springs, Mich., 286 (C. S. T.)—
9 P. M., old-time hymns and gospel songs. 5:20,
South African night.
KGO, Oakland, Cal., 312 (P. S. T.)—11:30 A. M.,
service, Rev. William Kirk Guthrie. 3:30 P. M.,
KGO Little Symphony Orch. 7:30, service, Rev.
William Kirk Guthrie.

GO Little Sympnony

(illiam Kirk Guthrie.

WMH, Cincinnati, O., 309 (C. S. T.)—7 P. M.,

digious service, Rev. J. J. Castleberry, D.D.

Monday, January 5
WLW, Cincinnati, 423 (E. S. T.)—10;45 A. M., weather; business reports. 12:15 P. M., Wiliamson entertainment; physical exercises. 1:30, business reports. 3, market reports. 4, Babson reports. 6, dinner concert. 8, The Times Star orhe. Howard Hafford, tenor; Karl Kirksmith, cellist The Times Star orhe. Senator Echultz in monologues.

Bogues.

KOB, State College, M. M., 36, M. S. T.—7:30
P. M., program, The Ariel Trio.

WHO, Des Moines, Ia., 526, C. S. T.—7:30 P. M.,

"Care of teeth" by Emma Weisgarber. Mr. Herman A. Breithaupt, Zither soloist. 8, classical

"Care of teeth" by Emma Weisgarder. Mr. Hei-man A. Breithaupt, Zither soloist. 8, classical program, WCBD, Zion, Ill., 345, C. S. T.—8 P. M. Fred Faassen, organ; Messrs, Biddle, Hampson, Valkenaar, and Serton, trombone Quartet; Arthur Rendall, clarinet; E. B. Paxton, barytone; Mrs. Esther Cook Rendall, soprano; L. J. Hire, viola; Eleanor Pihl, piano; Mrs. S. H. Depew, reader. WWJ, Detroit, 517, C. S. T.—8 A. M. setting-up exercises. 9:30, "Tonights dinner." 9:45, public Health service bulletins. 10:25, weather. 11:55 A. M., time. 3, News orhc. 3:50, weather. 3:55, market. 7, The Detroit News orch., Ina M. Lockhart, contralto; T. Stanley Perry, tenor. WEE1, Boston, 303 (E. S. T.)—6:30 P. M., Big Brother Club. 7, Dok-Eisenbourg and his Sinfonians. 8, program through C. F. Hathaway & Sons. 8:30, Courtney Bird and his "Uke." 8:45, "Buddy's Bostonians." 9:30, Gertrude La Purl Drisko, dramatic soprano; Lillian Breslin,

lyric soprano, accompanied by Alice Walsh Hutchinson. 10, musicale. 10:30, Dok-Eisenbourg and his Sinfonians.

KFGZ, Barrien Springs, Mich., 286 (C. S. T.)—8:15 P. M., Jeanette Richardson, soprano. 8:30, Owen Blake, trombone solo. 8:40, Prof. H. L. Pearson, reader. 8:50, Betty Kelly, pianist. 9:05, Cyril Kellman, clarinetist.

K. G. O., Oakland, Cal., 312 (P. S. T.)—9 A. M., music and lectures 11:30, concert 1:30 P. M., N. Y. and S. F. stock reports and weather. 3, studio musical program, speaker. 4, Henry Haistead's Dance Orch. 5:30, Annt Betty stories. 6:45, stock reports, weather, S. F. produce news, and news items. 8, educational program. 10, Henry Haistead's Orch.

WDAF, Kansas City, 411 (C. S. T.)—3:30 P. M., The Star's radio trio. 5, weekly Boy Scout program. 5:50, marketgram, weather, time, road report. 6, address, C. H. Cheney; Trianon ensemble. 8, "Around the Town With WDAF." 11:45, Nighthawk Frolic.

WFAA, Dallas, Tex., 476 (E. S. T.)—12:30 P. M., address, Dr. J. B. Cranfill. 8:30, Dallas band, Paul E. Ashley directing.

Tuesday, January 6

WLW, Cheinnati, 423 (E. S. T.)—10:45 A. M., weather and business reports. 12:15 P.M., program by the Delta Omicron Sorority; talk on automobiles by Henry Schlensker; dance numbers. 1:30, business reports. 3, market reports. 4, Mah Jongg lecture; recital by pupils of William Kyle. "What is Evolution." 6, dinner houroncert. 10, The Keefer, Kocker Orch. 10:30, concert program, Pat Berryman, banjo; Leonard Henkel, saxophone; Forrest Bradford, piano.

WWJ, Detroit, 517, C. S. T.—8 A. M. setting-up exercises. 9:30, "Tonight's dinner." 9:45, Fred Shaw, pianist and popular songster. 10:25, weather. 11:55, time. 3:50 P. M., weather. 3:55 market reports. 7, Art Black's Pier Ballroom. KFGZ, Barrien Springs, Mich., 286 (C. S. T.)—10:15 A. M., old-time hymns. 10:35, Mrs. Wm. Hanson, contralto; Mrs. H. B. Taylor, soprano. 10:50, Scripture lesson. 10:55, Mr. Andrew Aragona, tenor. 11:05, studio chapel sermon. 8:15. P. M., organ prelude. 8:20, Radio Lighthouse choir. 8:40, Gertru

Wednesday, January 7

WLW, Clncinnati, 423 (E. S. T.)—10:45 P. M., weather and business reports. 12:15, MuPhi Epsilon Soroity; physical exercises. 1:30, business reports. 3, market reports. 4, program from the "Shut-Ins." 6, dinner concert. 8, Billie Waterworth, pianist; Billie Anderson, baritone, trio orch. Vocal duets, Mary Steele, contralto; Fred Raine, tenor; Grace Raine, accompanist. 9, Paul Bachelor's.

KOB, State College, N. M., 360, M. S. T.—7:30 P. M. International code course. WHO, Des Moines, Ia., 526, C. S. T.—7:30 P. M. The Bankers Life Radio orhe., Mr. J. W. Ocker,

minatral singer.

WWJ, Detroit, 517, C. S. T.—8 A. M., settingup exercises. 9:30 "Tonight's dinner." 9:45, public Health Service. 10:25, weather. 11:55, time.
3 P. M. News orch. 3:50, weather. 3:55 market
KFGZ, Barrlen Springs, Mich., 286 (C. S. T.)—
8:15 P. M., miscellaneous program by Spanish

department.

KGO, Oakland, Cald, 312 (P. S. T.)—11:30 A. M., concert. 1:30 P. M., N. Y. and S. F. stock reports and weather. 3, musical program and speaker. 4, concert orch. 6:45, stock reports, weather, S. F. produce news, and news items.

WDAF, Kansas City, 411 (C. S. T.)—3:30 P. M., radio trio. 5:50, marketgram, weather, time and road report. 6, School of the Air; speaker, Health Conservation Association; speaker from the Meat Council; The Tell-Me-a-Story Lady; Trianon ensemble. 8, classical music.

WFAA. Dallas. Tex., 476 (E. S. T.)—12:30 P. M.,

WFAA, Dallas, Tex., 476 (E. S. T.)—12:30 P. M., usical program.

WFAA, Dallas, Tex., 476 (E. S. T.)—12:30 P. M., musical program.

Thursday, January 8

WLW, Cincinnati, 423, E. S. T.,—10:45 A. M. weather forecast. 12:15 P. M., Woody Meyer's orho. 1:30, business reports. 3, market reports. 4, French lesson; piano solos by Adelaide Apfel. 6, dinner hour concert. 10, Civel Service. 10:30, Cooper orch and quartet: Grace Raine, accompanist. 11, selections by Church choir; special program by the Milnor Instrumental trio. Doherty melody Boys.

WCBD, Zion, Ill., 345, C. S. T.—8 P. M. Messrs. Stewart, Sach, Sourby and HeHaffey, string quartet; Celestial bells, four parts and solos; Sweeney and Naffiger and Mrs. Crowe, ladies trio, Misses Edith Carey, contralto; Mrs. J. D.



(International Newsreel) "RUBE" GOLDBERG, the nationally famous comic artist, is telling of the eccentricties of Mr. Boob McNutt at WGBS, Gimbel Bros., New York City. "Rube" certainly takes to the microphone.

Thomas, soprano; J. D. Thomas, barytone; Emelia Nelson, piano; Lillian Dettenne, reader.

WWJ, Detroit, S17, C. S. T.—8 A. M. settingup exercises. 9:30, "Tonight's dinner." 9:45
Public Health Service. 10:25, weather. 15:55, ime. 3, News orhc. 3:50, weather. 3:55, market. 7, The Detroit News orch. 10:00, Dance
music by Jean Goldkette's.

KGO, Oakland, Cal., 312 (P. S. T.)—10:40 A. M.,
classroom instruction. 11:30, luncheon. 1:30 P. M.,
N. Y. and S. F. stock reports and weather. 4,
concert orch. 6:45, stock reports, weather, S. F.
produce news, and news items. 8, "Lady Windermere's Fan," a play in four acts, by Oscar Wilde.
10, Henry Halstead's Orch.

WFAA, Dallas, Tex., 476 (E. S. T.)—12:30 P. M.,
music by Edmund Boettcher, tenor, and William
H. McRaven, pianist; address, DeWitt McMurray.
8:30, Frank Davenport and his eight-piece orch.
11, Adolphus Hotel orch.

WDAF, Kansas City, 411 (C. S. T.)—3:30 P. M.,
The Star's radio trio. 5:50, marketgram, weather,
time and road report. 6, reading, Cecile Burton
from popular poems and esays; The Tell-MeaStory Lady; Trianon ensemble. 11:45, Nighthawk
Frolic.

Farmers Prefer Jazz to Market Reports!

WASHINGTON.

D R. ALFRED N. GOLDSMITH, radio expert and engineer, has learned something new. He has dis-covered just what type of broadcast programs the farmers desire most of

"For a long time I held the belief that the farmers would rather listen in on market reports and agricultural lectures than most anything else," he said. "But I have been set right."

Talking to a farmer from North Dakota a few weeks ago, Dr. Gold-smith asked him what the farmers liked best.

"Why, we like jazz best of all," said the farmer.

said the farmer.

"But how about the market reports?" Dr. Goldsmith asked.

"Oh, we farmers don't believe the market reports," he replied. "We think somebody is trying to put something over on us."

Friday, January 9

KOB, State College, N. M., 360, M. S. T.—7;30
P. M., College male quartet; piano solos, Vesta
Frisch; vocal solos, Wilburn Patrick. Professor
Fabian Garcia. Dr. R. E. McBride, "The Climate
of New Mexico."

of New Mexico."
WHO, Des Moines, Ia., 526 (C. S. T.)—7:30 P.
M., the Williamson Bros., banjo, mandolin and
Guitar. The Y. M. C. A. male guartet, personal;
Rihcard Hyde, boy soprano; Mrs. R. C. Hyde,

accompanist.

WWJ, Detroit, 517 (C. S. T.)—8 A. M., settingup exercises. 9:30, "Tonight's Dinner." 9:45, Public Health Service. 10:25, weather. 3 P. M., News
time. 3 P. M., News orch. 3:50, weather. 3:55
market. 7, News orch. Anne Campbell, News

market. 7, News orch. Anne Campbell, News poet.

KGO, Oakland, Cal., 312 (P. S. T.)—11:30 A. M., concert. 1:30 P. M., N. Y. and S. F. stock reports and weather. 4, concert orch. 5:30, girls' half hour. 6:45, stock reports, weather, S. F. produce news, and news items.

WFAA, Dallas, Tex., 476 (E. S. T.)—12:30 P. M., address, Dr. Robert Stewart Hyer. 4:30, woman's hour, Mrs. Bessie M. Trible. 8:30, vocal recital by G. Haydn Jones.

WDAF, Kansas City, 411 (C. S. T.)—3:30 P. M., The Star's radio trio. 5:50, marketgrams, weather, time and road report. 6, School of the Air; speaker, Children's Bureau; The Tell-Me-a-Story Lady; Trianon ensemble. 11:45, Nighthawk Frolic.

Saturday, January 10

Saturday, January 10

WWJ, Detroit, 517, C. S. T.,8 setting-up exercises. 9:30, "Tonight's Dinner." 9:45, Public Health Service. 10:25, weather. 3 P. M., News orch. 3:50, weather. 3:55 markets. 7, News

orch.
luncheon. 12:30 P. M., stock reports and weather,
4, concert orch. 8, Watsonville Community Orch.;
Dr. C. O. Patterson, tenor; Mrs. Wilbur MacFarlane, pianist; the Apple City Quartet; Agnes
Ward, violinist; M. Fritz, cornetist; Fawn Post
Trowbridge, soprano; address, "The Constitution," by Chas. Wade Snook; musical program
of the East Bay Industrial Exposition. 10, Henry
Halstead's Orch.
WDAF, Kansas City, 411 (C. S. T.) 2:20 4.40.

MDAF, Kansas City, 411 (C. S. T.)—3:30 to 4:30 P. M., radio orch. 5:50, marketgram, weather, time signal and road report. 6, School of the Air; speaker to be announced; The Tell-Me-a-Story Lady; The Trianon Ensemble. 11:45, Nighthawk Frolic.

hawk Frolic.
WFAA, Dallas, Tex., 476 (E. S. T.)—12:30 P. M., address, Jack Lockett. 8:30, musical recital by Dr. Richard Mandell, tenor, and other musicians. 11, Adolphus Hotel orch.

Latest Patents

1,517,277. Signaling System, invented by Omar B. Buchanan, of Wilkinsburg, Pa., and assigned to Westinghouse Elec. and Mig. Co. Provides simple means for controlling the radiation of energy from wireless transmission systems.
1,517,370. Condenser, invented by Ralph E. Marbury, of Edgewood Park, Pa. Provides a method of constructing condensers embodying a solid dielectric, which shall have low power losses and be efficient when used with high frequency currents.

of constructing condensers embodying a solid dielectric, which shall have low power losses and be efficient when used with high frequency currents.

1,517,568. System of Radio Transmission, invented by James O. Mauborgne, and Guy Hill, of Washington, D. C. An improvement in transmitting radio signals whereby a simplification in the equipment required is effected; also more persistent oscillations are obtained in the case of spark discharge methods. A method of obtaining directional sending, and a means of generating extremely low wavelengths.

1,517,599. System of Radio Transmission, invented by J. O. Mauborgne and Guy Hill, Washington, D. C. Provides an antenna capable of efficient radiation for permanent stations of any power occupying materially less space than that required heretofore.

1,517,570. System of Radio Communication, invented by J. O. Mauborgne and Guy Hill, of Washington, D. C. Provides a wave coil wound with a comparatively large number of turns per unit length to secure in a relatively short coil the equivalent condition of a long antenna in its natural electrical period.

1,517,662. Antenna Safety Link. Invented by A. M. Trogner, Takoma Park, Md. Prevents the carrying away of the antenna as the result of an abnormal whipping of the masts such as in collisions, torpedoing, grounding, etc.

1,517,616. Radio Transmitting System. Invented by Ernst F. W. Alexanderson, and assigned to General Elec. Co. Provides a system for transmitting radio signals which will be adapted for high speed telegraphic communication or radio telephony.

1,518,050. Radio Telephone Block. Invented by Walter G. Conger, of Jackson, Mo. Provides a block where a number of telephone receivers may be connected together.

"GREAT DX ON ONE TUBE AND ONE DIAL," by Lieut. Peter V. O'Rourke. Send 15 cents for December 6 issue of RADIO WORLD.

ARE YOU INTERESTED IN CHURCH FAIRS? If so, write Circulation Manager, Radio World, and you will be supplied with copies of this publication for use at your coming fairs. Circulation Manager, 1493 Broadway, New York.

A THOUGHT FOR THE WEEK

THE good year 1925 is bound to add to the sum of human happiness, and who shall say that Radio will not o'ertop all other sciences in great advance and fine accomplishments?

RADIO WORLD



TELEPHONE LACKAWANNA 8978, 2083
PUBLISHED SVERY WEDNESDAY
(Dated Saturday of new week)
FBOM PUBLICATION OFFICE
HENNESSY RADIO PUBLICATIONS CORPORATION
ROLAND BURKE HENNESSY, President
M. B. HENNESSY, Vice-President
FRED S. CLARK, Secretary and Manager
1493 BROADWAY, NEW YORK, N. Y.
Utunam Bidg., Times Square and 43rd Street)
European Representative: The International News Co.,
Breams Bidgs., Chancery Lane, London, Eng. Paris.
France, Brentano's, 38 Avenue de l'Opera.

EDITOR, Roland Burke Hennessy MANAGING EDITOR, Herman Bernard TECHNICAL EDITOR, Abner J. Geluta

SUBSCRIPTION RATES
Fifteen cents a copy, \$6.00 a year. \$3.00 for six months. \$1.50 for three months. \$0 cents of the first copy of RADIO WORLD malled to them after sending in their order, is automatic acknowledgment of their subscription order. Changes of address should be received at this office two weeks before date of publication. Always give old address also. State whether subscription is new or a renewal.

	ADVERTISING RATES
	General Advertising
. 1	Page, 7 ¼ "x11", 462 lines. \$300.00 Page, 7 ¼ "x5 ½", 231 lines. \$150.00 Page, 4 ½ ", D. C. 115 lines. 75.00
29	Page, 7 4 "x5 1/2", 231 lines
74	Page, 4 % ", D. C., 115 lines
- 1	Column, 2 1/4 "x11", 154 lines
Par	inch agate line 10.00
	Times Discounts
52	consecutive issues 209
26	times consecutively or E. O. W. one year 15%
-2	consecutive issues

CLASSIFIED ADVERTISEMENTS

Ten cents per word. Minimum, 10 words. Cash with

Entered as second-class matter, March 28, 1922, at the Post Office at New York, New York, under the act of March 3, 1879,

JANUARY 3, 1925

Dense Announcers

S OME announcers still are at their old practice of being very sparing about revealing the precious secret of the station's call letters. It is indeed a form of egotism for an announcer to assume that those who are listening to his precious program that second have been listening since his own charming voice opened the day's audible doings. The failure to give the call letters is also due in large measure to narrow mindedness of the announcer, for he can not see any farther than his own microphone, and has not enough imagination to carry him out of the humdrum of the day's work. These announcers get tired of saying the same thing repeatedly. If somebody is to make a speech the anti-call letter announcer would not think of asking the speaker to interpolate phrases which will contain the call letters. This type of announcer knows it would be impolite to interrupt the speaker with the old rote about "This is station WXZV," hence can think up no alternative. The radio press is repeatedly inveighing against these preservers of the call letter secret, fans write complaining letters, but all to little avail. It only shows that radio is burdened with some stupid announcers and will continue to be so weighted down until the station proprietors themselves take a hand. Reforming a thick-headed announcer is impossible. He is to busy looking in the mirror to have any time left to be reformed.

"Bad Publicity" Given as Reason for Radio's Retardation

Survey Editor, RADIO WORLD:

NOTICE that RADIO WORLD has started a national survey to determine why radio, the most important invention that ever came upon the face of the earth, should occupy only thirty-second place as an industry, with far more automobiles and phonographs in use than radios, although sets are much cheaper than the other inventions mentioned. I commend you for this undertaking. While it is true radio has grown by leaps and bounds in four short years, that is no reason for remaining contented. You have filled the air with the spirit of progress.

I have given some attention to this subject and will outline my views. I believe that the failure of radio to rank in its just position is due in large measure to the bad publicity that radio gets. This in part comes from dealers who demonstrate what radio is NOT, by using distorting detecting circuits and heinous audio amplifiers. Thus thousands of persons who never get any closer to radio than that have no other information on which to base an opinion, and they blandly tell you that radio doesn't amount to much yet, and they will wait until something worth while in the radio line is produced.

Another factor is the highly competitive nature of the industry. The manufacturers do not unite as they should to "sell" the idea of radio. They are too busy trying to sell their own particular products. This individual energy is very fine, but with it should go broader undertakings.

A good way to improve this condition is to have the manufacturers, through their association, co-operate to boost radio. This could be done in their ads, by circulars and in demonstrations.

WM. J. CARVER, 700 Ocean Avenue, Brooklyn, N. Y.

THE GIRL'S IDEA



HE—How would you like a crystal set for your birthday? SHE—Fine, thanks, if the crystal were

set in platinum.

Index Vol. 5 of Radio World

From January 1, 1924, to September 1, 1924. Full contents, cross indexed, appeared in Radio World dated Oct. 18. 15c. per copy or start your subscription with that number. Radio World, 1493 Broadway, N. Y. C.

JOIN THE A. B. C.

A. B. C. stands for the American Broadcast Club. Join it today. It involves no dues or payment of any kind, and no obligations. It was founded by RADIO WORLD simply to unite the broadcast listeners and radio fans in general in a common bond to promote their welfare as occasion requires. Send your name and address to A. B. C. Editor, RADIO WORLD, 1493 Broadway, New York City.

Robert Elifritz, 513 S. E. 10th St., Des Moines, Ia.
Francis Goddard, 271 Corey Rd., Brookline,

Mass.
Leon Waloz, 615 Madison Ave., Scranton, Pa.
A. B. Kendrick, 47 Butler St., Etna, Pa.
Fred Nutter, 110 Elkins St., Fairmont, W. Va.
Claude C. Powell, 823 S. Elm St., Graham, Tex.
A. L. Boyce, 19 River St., Oneonta, N. Y.
H. Van Ruschen, Salem, S. D.
A. R. Wright, 802 N. Main St., New Lexington,
Ohio.

Myron Adams, Box 137, Navarre, O.
A. F. Kupfer, 2412 Grand Central Terminal,
New York City.

Fill Out This Coupon

A. B. C. Editor, Radio World, 1493 Broadway, New York City.

Please enroll me as a member of the American Broadcast Club. Name

Address

City or Town.....

NEXT WEEK-RADIO WORLD'S FOUR-TUBE DX SUPERDYNE

MR. DX HOUND

A Character Created by RADIO WORLD Artist

By HAL SINCLAIR









The Radio Trade

ANTENNAPHONE, A NEW AERIAL

ANTENNAPHONE, A NEW AERIAL

A BOON to the radio fan who is up against aerial trouble or who cannot get the best results out of a loop is a device placed on the market by the Antennaphone Company, 90 West Street, New York City.

A metal plate, nicely finished, with ample connecting wire for long stretches on which the telephone is set, constitutes the device. The wire is then attached to the aerial post of the set and the tuning is then accomplished in the usual manner. The loudness of signals can be varied and interference eliminated by partly moving the telephone off the antennaphone plate. This action is similar to rotating the plates of a variable condenser placed between the antenna and the set. The Antennaphone will also work well as a ground and can be added to the regular ground with good advantage. Very good results have been obtained with the Antennaphone and the writer obtained a wonderfully mellow and strong tone in experiments with his set.

(Tested and approved by Radio World)

Business Opportunities Radio and Electrical

Rates: 50c a line; Minimum, \$1.00

RADIO OPPORTUNITY—RADIO MANUfacturer offers exceptional opportunity to individual furnishing \$50,000 or more added working capital; we manufacture only highest grade radio receiving sets and distribute through well-known jobber to high-class retailers; our products have established a first-class reputation and additional business can be had for the asking; this is not a speculation, but an investment; owners are business men of standing and can give highest references; only individuals of similar standing need apply; no brokers. Box 60, Radio World.

RADIO—EXECUTIVE DESIRES ACTIVE interest, wholesale jobbing, retail; moderate investment in attractive proposition. Box 111, Radio

THE OWNER OF A LONG-ESTABLISHED business now carrying radio has opened a branch handling radio exclusively in downtown radio centre and would desire a partner for the radio business only; this man must have retail radio experience; all replies treated in strict confidence. Apply by letter to Box R. S. G., Room 500, Tribune Bldg., New York.

WE GUIDE your patent or secret process to success; tell us what you have; international references. Rubenstein Adjustment Bureau, 236 West 55th St., N. Y. C.

RADIO "B" BATTERIES, ALSO SEMI-DRY storage "B" batteries; like to hear from party desiring manufacture this line. Box 241, 1,180 Fulton St., Brooklyn, N. Y.

AN ESTABLISHED WHOLESALE RADIO distributor wishes to expand their business and is interested in hearing from party with necessary capital this is a fine proposition for the right party; no stock promoters need apply. Box IX, Radio World.

New Corporations

Hoover Radio Corp., New York City, common stock, no par. B. Ginsberg, J. Loeb, S. H. Anderson, Jr. (Atty., S. J. Shapiro, 51 Chambers St., New York City.)
Harkness Radio Corp., New York City, 100 shares common, no par. J. L. Nolan, M. A. Muldoon. (Atty. L. S. Gatter, 36 W. 44th St., New York City.
Receptone Radio Corp., New York City, \$10,000. M. C. & A. G. Solomon, G. C. Shapiro. (Atty. L. H. Solomon, 200 5th Ave., New York City.)
Rossiter & Co., New York City, manufacture sets; 1,000 shares preferred, \$100 each; 2,000 common, no par. T. R. Putsche, R. Del, R. W. Branch. (Atty. M. F. Tompkins, 33 Rector St, New York City.)
Midget Radio Co., Wilmington, Del., equipment, \$100,000. (Colonial Charter Co.)

Coming Events

JAN. 19-JAN. 24, INCLUSIVE—Pittsburgh Radio Show, Motor Square Garden.

The Daddy of Them All!

Great DX, Wonderful Volume, Beautiful Signals!

A very inexpensive circuit, based on the Radiola III.

"A DANDY 1-TUBE DX SET"

By Herbert E. Hayden
in Radio World, issue of October 4. Send
15 cents or start your subscription with
that number.

RADIO WORLD, 1493 Broadway New York City

THE 4-TUBE SUPERDYNE

One of the Most Popular Circuits in the World Circuits in the World

By J. E. ANDERSON

One RF stage, Detector and Two One RY stage, Detector and I wo
Transformer-Coupled Audio Stages
in RADIO WORLD, Issues of Nov. 22 and
29. Trouble shooting for this circuit deseribed in Dec. 6 issue. 15 cents a copy.
Send 45 cents, get all three.
RADIO WORLD
1493 Broadway New York City

"HOW TO MAKE A \$1 COIL WINDER," by Herbert E. Hayden. Send 15 cents for December 6 issue, RADIO WORLD.

Literature Wanted

who desire literature from radio jobburs and dealers, are published in RADIO WORLD, on request of the reader. The blank below may be used, or a post card or letter will do instead. or letter will go instead.
Service Editor,
Radio World,
1493 Broadway, New York City.
I desire to receive radio literature. Name City or town State

His Address Burton N. Vance, Jackson, Mich.
R. B. Cooper, Henderson, Ky.
Charles Morgan, care Stephen Bros., Shelbyville, Ind.
E. W. Chappell, 61 Brookland St., Sydney, N. S.
Winston Prices, 318 W. 4th St., Williston, N. D.
F. D. Lesia, 1620 Fulton Ave., Detroit, Mich.
H. Kleinsmith, Onalaska, W.
Wallace M. Davis, College Pl., Walla Walla,
Wash.

Wash.

Jose Castro, Luz & Morell, Vibera, Havana, Cuba.
R. Hyatt, Oakdale, La.
W. F. Eastlack, 5315 Pine St., Philadelphia, Pa. Claude E. Powell, 823 S. Elm St., Graham, Tex. C. Laurence Sherman, 411 E. Green St., Champaign Ill.

C. Laurence Snerman, 411 E. Green St., Saanspaign, Ill.
Roy W. Netling, Rhinelander, Wis.
Jos Ducommin, 1451 W. 57th St., Seattle, Wash.
Melva Steva, Richmond, Mo.
Radio Const'd Laboratory, 71 W. Broadway,
New York City.
J. W. Blizzard, Georgetown, Del. (dealer).
Chas Charmley, 1316 W. Dayton St., Madison,
Wis.

Robert Boggess, Mohall, N. D. Maurice Kidney, 297 Humphrey, New Haven,

Conn. E. L. Doherty, 801 Jones St., San Francisco,

Cal.
Chas. D. Baudenistel, West New York, N. J.
Jay Wagner, 507 E. 108th St., Cleveland, O.
Luiz Lofgren, Rua Maurity 20, Nictherey, Brazil,

A. Brown Brothers & Long, Rexbury, N. Y. (deal-

Brown Brothers & Long, Rexbury, N. Y. (dealer).

N. Wynia, Cologne, N. J.
Joe Cornetski, 24 Roberts St., Bristol, Conn.
J. Howard Hill, 119 N. Palm St., Bell, Cal.
Edwin Mann, 1012 Ohio St., Joliet, Ill.
William Gainer, 272 S. Main St., Pittman, O.
Gayle Kavanaugh, Polsgrove, Ky.
C. E. Finley, 340 W. Washington St., Pekskill,
N. Y.
Dan Robertson, 2960 Grand Ave., Detroit, Mich.
A. O. Arnesen, Ansley, Neb. (dealer).
Barry C. Hawkins, Highlands, Macon Co., N. C.
Grover D. Johnson, Plainville, N. Y.
H. H. Peffenberger, Pine Island, Minn.
Ernest Tremblay, Quebec,
Percy Hansen, Akkron, O.
Wm. Jordan, 242 W. 36th St., New York City.
Richard Newton, 725 W. Fulton St., Grand
Rapids, Mich.
Stanley Szurck, 2412 Casmere St., Hamtrack,
Mich.
Dick Weiss. 312 S. Elmer Ave., Sayre, Pa.

Stanley Szurek, 2412 Casmere St., Hamtrack, Mich.
Dick Weiss, 312 S. Elmer Ave., Sayre, Pa.
J. B. Wright, 915 Siloce St., Philadelphia, Pa.
Sidney F. Kullberg, 88 Canton St., Providence,
R. I.
A. F. Kupfer, Rm. 2412 Grand Central Terminal, New York City.

How First Permanent Radio Was Installed in Railway Car

THE first railroad car in the country to contain a radio receiving set as a permanent integral part of its equipment is the Baltimore, recently built as a private car for the President of the Seaboard Air Line. Many railroad systems have installed receiving sets for the benefit of passengers, but these were makeshift arrangements and not a regular part of the quipment of the cars.

Extensive tests of the efficiency of the set in the Baltimore made by railroad and radio men compared very favorably with tests of the same set before installation in the car. The radio experts, after experimenting with mileage range, effect of car movement on reception and noting quality of reception were convinced that the results were the best they had heard from a moving train. The trial run was from Chicago to Baltimore,

Installation of the radio was made under direction of Ernest Lunn, electrical engineer of the Pullman Car and Manufacturing Corporation.

Avoids Metal Contact

In applying antennae to Pullman cars it is necessary to make sure that the wire does not come in contact with any metal part of the car structure; also that it is located as far from the roof as possible, in order that the message carrying impulses picked up by the aerial will be as little as possible influenced by metal not a part of the electrical circuit. On account of tunnel clearances being limited on some roads, and as Pullman as well as private cars may be operated over any road in the country, the permissible location of the wire in relation to the car roofs is confined to a relatively small space, which is approximately nine inches horizontally from the upper deck and fif-teen inches vertically from the lower.

Various schemes have been devised for supporting the wire, the majority of which have been cumbersome and so conspicuous as to give the car an unsightly appearance. The brackets attached to the car Baltimore were made of flat steel three circumstants. of flat steel three-sixteenths of an inch thick and about nine inches long, which when applied extended horizontally from the edge of the upper deck roof. At the extreme end they carried porcelain knobs through the centre of which the wire was run, terminating at the brackets located at the four corners of the car roof.

The antenna is in the form of a single wire flat loop, the sides of which are kept at proper tension by means of adjustable strain insulators. The circuit was made continuous by means of jumpers at the corners, which were carefully soldered to insure perfect conductivity.

Connection was made to the receiving instrument by means of a wire connected to a standard lead-in insulator installed in

the upper deck. A standard lightning arrester, mounted on the outside of the upper deck, was connected to the lead-in wire. Inside the car a solid No. 8 rubbercovered wire was run from the lead-in in-sulator to a jack-box placed above the molding immediately over the centre panel. The usual flexible connection was made from the jack-box to the instru-

The cabinet was mounted on a sponge rubber mat about one-half inch thick, the purpose of which is to reduce the effect of vibration while the car is en route. The table on which the outfit was placed was specially constructed and supported on two removable legs on one side and provided with standard Pullman table hooks on the other. This was done so the equipment could be set aside when not in use and the space left for chairs. In order that occupants of the rooms might enjoy radio programs after retiring, circuits were run from each room to a jack located near the instrument into which the phone or loudspeaker could be plugged.

It is planned to equip other private cars with a similar installation.

WRITE FOR **NEW CATALOGUE**

Home of Semi-Assembled Kits

THE RADIO SHACK

55 Vesey St.

COAST TO COAST

No Soldering Every Turn STAR A Tap COIL Soldering
SEND FOR LITERATURE
STAR RADIO PRODUCTS CO. 711 S. DEARBORN ST.

THE SUPERDYNE CYCLE

"THE ANDERSON 4-TUBE DX SU-PERDYNE," by J. E. Anderson, consulting engineer. One of the most popular and best DX and quality sets ever designed. Issues of November 22 and 29. TROUBLE-SHOOTING in December 6 issue.

"A 1-TUBE REFLEXED SUPER-DYNE," by Herman Bernard. One stage of tuned regenerative RF, crystal detector and one AF stage, great quality of signals. Good for about 150 miles on earphones. Issue of December 6.

Good for about 100 miles on earpnones. Issue of December 6.

"A SELECTIVE" 2-TUBE SUPERDYNE," by Herman Bernard. Fine quality. Good for about 500 miles on earphones. Two RF stages ahead of crystal detector. Very selective. Issue of Nocember 29.

"THE 1-TUBE DX SUPERDYNE," by Herman Bernard. One of the best 1-tube DX sets ever published. Fine signal quality. Issue of December 20.

"THE 3-TUBE DX SUPERDYNE," by Herman Bernard, explaining how to add two audio atages, transformer coupled, to the 1-Tube DX Superdyne. Issue of December 27. Get December 20 issue, too, for full particulars on the detector circuit.

Any of the above copies at 15 cents each, or start your subscription with any number. RADIO WORLD, 1493 Broadway, New York City.

"Morsing Bus-Bar Union"

Assemble Round or Square Bus Bar and Solder Three Wires at a Time.

Quick Assem-bling Repairs Can Be Made Without Taking Set Apart.

Enough for one set, 25c No. 1 for 14; No. 2 for 12 wire. Ten dozen for \$1.00.

Newark Watch Case Material Co. 15 Ward Street Newark, N. J. DISTRIBUTORS WANTED



from your set if you keep tabs on your storage batteries with the

Perfection HYDROMETER

(Scientifically Perfect)

It's in the float. If the name PERFEC-TION is not on the float it is not a genuine PERFECTION.

Scientifically made for instant, accurate battery testing. Will not leak The ribbed acid proof rubber connections prevent rolling and breakage.

\$.00 List Price Attractive Discounts to Dealers.

Bemco Manufacturing Company

243 W. 55 St. N. Y. City



INDEPENDENT

ALL TYPES

EACH

3 FOR SIX DOLLARS 5 FOR NINE DOLLARS

REPAIRED OR EXCHANGED \$1.75

QUICK DELIVERIES EVERY TUBE CARRIES A MONEY BACK GUARANTEE,

RADIO TUBE OUTLET 207 Market St. Newark, N. J.

Radio and Other Technical Books You Need

\$6.45 THE COLUMBIA PRINT 1493 Broadway, New York City

"THE BEST AERIAL FOR YOU," described by P. E. Edelman in the November 8 issue. Send 15 cents for copy to RADIO WORLD, 1493 Broad-way, New York City.

Worse and More of It in Class B Tangle

T HE problem confronting the Department of Commerce in finding channels for Class B broadcasting stations is getting worse, although from the point of view of radio officials, it is just about as bad now as it could be. The trouble as pad now as it could be. The trouble lies in providing wave lengths for the new stations, which are expected to be ready to operate by the first of the year. At the time of the Third National Radio Conference, it was thought that the total of Class B stations would not exceed 88, and a plan was devised to care for that number. However, reports from inspectors soon indicated that the total number would go beyond 88.

From present indications, it seems that one of three things may result. These

three plans are:
(1) New Class B stations may be assigned Class A wave lengths until there are vacancies in Class B.
(2)—Class B stations may be required

to divide time two, three or even four ways, so as to allow the new stations to

come in on the air.
(3) Stations may be placed closer together on the wave length band, thus creating new channels.

Among the objections to the first plan are that Class A channels should be re-served for Class A stations. To the second, Class B stations will naturally

WD-11

your name.

S. HAMMER RADIO CO. 303 Atkins Avenue, Brooklyn, N. Y.
Please send me FREE, Your NEW
RADIO CATALOG

Liberty M. O. House, Dept. 681-A 106 Liberty St., N.Y

Address City FILL OUT AND MAIL object. The third plan, it is feared, may result in increased interference.

"THE ONE AND ONLY"

I WISH to thank you for answering my several questions. Your magazine is the one and only radio magazine. There are more interesting radio news and hookups in the thirty-five pages than in any other half dozen magazines on the market.

S-U-P-E-R-D-Y-N-E

SPECIALISTS

MICROTOR

Infinitesimal Control of Condensors and Rotors
1 Division of MICROTOR Knob turns Rotor
1-5400 Revolution.

Controls standard dials to and including 4" dia. Easy, Universal application. SOc. Postpaid, on receipt of cash. MANUFACTURERS' & INVENTORS' ELEC. CO. Distributors write for terms. 29-31 Gold Street Dept. RW New York Offy



Bakelite, Engraved, Niskel-plated with logs Panels Cut, Drilled, Engraved Dealers, Write for Terms! CORTLANDT PANEL ENGRAVING CO. 81 Certiandt Street



We experimenters take a great interest in We experimenters take a great interest in the various hookups that are published.

We look forward to the day RADIO WORLD comes out as some do for pay day.

W. HUBLER,

535 Aransas Ave.,


San Antonio, Texas.

SCIENTIFICALLY CORREC VARIABLE; HAND CALIBRATED IN MEGOHMS

Eliminates distortion; increases volume. Oan be read through panel peep-bols and logged. Ask your dealer or write Dest. RW 1220.

DX INSTRUMENT COMPANY HARRISBURG, PA.

LOW-LOSS TUNERS



The Globe Low-Loss Tuner is designed to give maximum efficiency. All metal parts entirely eliminated. Less than 11/2 oz. of insulating material. Anti-capacity windings. Suitable for use in all standard hook-ups. Special unit for the SUPERDYNE circuit.


| PRICES: | Standard Tuner (Broadcast Range) | \$7.00 | Short Wave (70-250 Meters) | \$7.00 | For Superdyne Circuit | \$8.50

Circular on request.

Dealers and jobbers write.

Globe Radio Equipment Co. 217 WEST 125th STREET NEW YORK CITY

"ROUSING DORMANT NEUTRODYNES," by Charles H. M. White, noted radio authority. Send 15 cents for November 22 issue, RADIO WORLD, 1493 Broadway, New York City.



It Equals Any Set!

Super

Clear-O-Dyne Five Tubes \$120.00

It tunes through local and separates distant stations that are only five meters apart; loud speaker volume over great distances; a clear, mellow tone. The solid mahogany cabinet and gold finished front panel give it great dignity and beauty. The materials and workmanship are the very finest.

This remarkable value is due only to the fact that all the parts are made complete in the Cleartone factories.

A few owners who have heard Europe: Carrol Smart, Wilmington, Ohio; J. W. Weeks, Tillsonburg, Ont. Can; Alfred Herschede, Cinelnnati, O.: A. Broerman, Cinelnnati, Carl Ulrich, Cineinnati.

Big production enables us to serve a few more jobbers and dealers. Quick delivery. Write or wire now.

The Cleartone Radio Company, Cincinnati, Ohio

How to Purchase a Radio Set

"Better Than an Aerial"

Say Many Fans and Dealers of

PARAMOUNT LOOP

LIST PRICE \$12

A Marvelous New Antenna, the Popularity of Which is Fairly Sweeping the Country.

Spider-web wound with silk over phospher-bronze wire on genuine Bakelite frame, the PARAMOUNT LOOP gathers and sends direct to the receiver every electron of current, producing.


GREATER VOLUME! GREATER CLARITY! GREATER DIRECTIONAL EFFECT! GREATER RECEIVABILITY!

For results that will add still greater delight to your "Radio Afternoon or Evening,"

Order a PARAMOUNT LOOP from Your Dealer-or Direct from the Manufacturer-To-day!

PARAMOUNT RADIO CORP.

23 Central Avenue, Dept. R.W., Newark, N. J. Big Opportunity for Dealers.



Daven Radio Corp.

"Resistor Specialists"

By Dr. C. B. Jolliffe

Physicist, Bureau of Standards Radio Laboratory

WITH the return of good radio weather and the long evenings of winter, many persons are thinking of taking their first step into the realm of radio by buying a radio receiving set, and others who already have a set may wish to get a better one. To many persons the question naturally arises, "What kind of a set shall I buy?" Radio is a technical subject, and many salesmen in radio stores are fond of using technical terms without realizing that they are not understood. In selecting a set a person is nearly always confronted with a long list of names and detailed descriptions of special circuits. To the average person these names and descriptions mean nothing, and most persons do not care to undertake the study necessary to find out the meaning of them, nor is it necessary to make this study.

The fundamental purpose of a receiving set for broadcast reception is to deliver to the user a complete and faithful reproduction of the program that is being produced in the studio and being sent out by a selected broadcasting station. Most persons are not concerned how this reproduction is accomplished. For this reason, the primary considerations in selecting a receiving set should be: "Can the stations desired be received and are the programs delivered with good quality noises?" and without extraneous

Limitations on Distance

The American public has been led to believe that it is possible to receive any broadcasting station at any time and at any place. With the present power of broad-casting stations this is far from the fact. It is true that stations located on the Pacific Coast are sometimes heard in the East, and some of the European stations were heard in America during the international tests. The reception is not reliable, and when received the signals are usually mixed up with noise, and the volume is so variable that

Jederal RADIO Products

Over 130 standard radio parts, each bearing the Federal iron-clad performance guarantee. Write for Catalog.

FEDERAL TELEPHONE & TELEGRAPH CO. Buffalo, N.Y.

USE

Radio Batterie

Albert Actes Hein de

FILL OUT AND MAIL NOW SUBSCRIPTION BLANK

please find enclosed \$..... SUBSCRIPTION RATES: Single Copy\$.15 Three Months 1.50 Six Months 3.00 One Year, 32 Issues 6.00 Add \$1.00 a Year to Foreign Postage; 50c for Canadian Post-

1493 Broadway, New York Can

GENUINE BAKELITE-

SUPERIOR CONSTRUCTION

United Scientific Laboratories, Inc. 92-94 E. 10TH STREET NEW YORK CITY

identification of the station is usually a matter of luck and guesswork. The purchaser of a receiving set should temper his expectations, for there are many excellent pro-

NEW REFLEX RADIO TUBES \$2.50



And All Other Makes

REBUILT

W. D. 12, \$2.00

U. V. 199, \$2.00

U. V. 200, \$1.75 U. V. 201, \$1.75

U. V. 201-A, \$2.00


Mail Orders Solicited

All Tubes Guaranteed

DEALERS AND JOBBERS

Write for Discounts.

Denning's Radio Mfg. 455 Springfield Avenue **NEWARK**



DUAL

GROUNDED

LOW-LOSS

PRECISION MOVEMENT, ABSENCE OF GEARS OR COMPLICATED PARTS



Improved Type RHEOSTATS POTENTIOMETERS All Sizes

Expert Discusses Buying Set

grams being sent out from stations nearby. With the best modern receiving sets, under good conditions and at night, it is possible at the present time to obtain loud speaker reception from stations within a distance of approximately 1,000 miles. Such reception is subject to large variations in volume (called fading) and noise. Where constant

For a limited time *only*, and to introduce this new and superior Storage "B" Radio Battery to the Public, we are selling it for \$3.50. Regular Retail Price is \$5.50. You save \$2.00 by ordering NOW. A finer battery cannot be built than the

World Storage "B" Battery

(12 CELLS-24 VOLTS)

To ten million homes with Radio Sets-and to countless millions of prospective bugers—this WORLD Storage "Il" Rattery brings a new co. coulting of battery economy and performance. Here is a battery that pays for fuels if in a few weeks-will last for years and camp by recharged at a negligible cost, And put auer \$2.00 by ordering news.

A Superior Battery Solid Rubber Case bery duty 2.1-sin, x.1 ln, x.1-4, in, plates and plenty of triculation. Extra heavy relass jars allow ready observator charge and prevent teleskage and seen spece of current, ids its charge, while idle, at constant voltage, will find this battery a boan to long distance reception. en away with a great many noises so often blamed on it. "Mail your order today."

SEND NO MONEY state number of batteries wanted and we will ship day is received. EXTRA OFFER: 4 batteries in series (% \$13.00. Pay Expressman after examining batteries. 5 int queent for cash in full with order. Send your order

WORLD BATTERY COMPANY
Makers of the famous World Radio "A" Storage Battery
1219 S. Wabash Ave., Dept. 82 Chicago, Ill.

intensity is desired this range is very greatly reduced. The matter of quality of reproduction of the program is usually within the receiving

set. Most first-class broadcasting stations send out a signal that contains a faithful electrical reproduction of the program, and it is up to the receiving set to transform this into a faithful sound reproduction.

Favors Actual Test First

As with phonographs and other musical instruments, the only reliable test, available to the purchaser of a receiving set, is to listen to it and compare it with others, paying attention to quality, ease of adjustment, and the ability it has to select one station and reject all those which have nearly the same frequency or wave length. Such a listening test should preferably be conducted with the complete apparatus that is to be used with the set, and under room conditions that simulate the conditions in the home.

The appearance of the set may be a factor with many persons but this depends on the individual. Many companies are manufacturing sets that are completely self-conthe best furnishings, but it should be noted in passing that the exterior of the set has nothing to do with its operation.

All of us cannot afford the best sets available. The simple crystal set which can be purchased for as low as \$2, will give fine service if used near a broadcasting station.

It cannot, except under very unusual condi-tions, be used to operate a loud speaker, but its quality of reproduction in head phones is extremely good. This set is strictly a set for local reception. To be sure the stronger distant stations are often heard on crystal

Takes the Mystery out of RADIO



JUST OUT 514 PAGES

Compiled by HARRY F. DART. E.E.

Formerly with the Western Electric Co. and U. S. Army Instructor of Radio. Technically edited by F. H. Doane

No MORE need you turn from book to book, hoping to find what you want. It is all here, in 514 pages crammed full of every possible radio detail. Written in plain language, by engineers for laymen. More than 100,000 sold.

IT EXPLAINS: Electrical terms and circuits, antennas, batteries, generators and motors, electron (vacuum) tubes, every receiving hook-up, radio and audio frequency amplification, broadcast and commercial transmitters and receivers, super-regeneration, codes, etc.

Sand \$1 to-day and get this \$14-page 1. C. S. Kadio

International Correspondence Schools
Box 8792.C. Stranton, Penna.

I enclose One Dollar. Please send me—postpaid—the 514-page I. C. S. Radio Handbook.

It is understood that if I am not entirely satisded I may return this book within flye days and
you will refund my money.

Address.

Check here \(\) and enclose \$1.50 if you woish the de luxe edition, bound in Leatheroid.



Send \$1 to-day and get this 514-page 1. C. S. Kedio Handbook—the biggest value in radio to-day.

How to Build ULTRADYDE Model L2 12 page illustrated book with detailed instructions on drilling, wiring, assembling and sperating Model L-2 Ultradyne Receiver. Latest Authentic edition by R. E. Lacault.—A. M. L. R. E., Inventor of the Ultradyne—the mest selective receiver known. Write for descriptive cliravilar.

Phenix Radio Corp. Beekman Street

Tested and approved by Radio World

SAVE \$2.00 BY ORDERING NOW!

RI-TUNER"



Build Your Own Set! Use Arc Rad Products. A Three-Circuit Coil, all Litz wound on natural bakelite.

SENT \$3.00 Panel shield and hook-ups included. Fahne-stock clips used.

Eliminates Soldering

ARC RAD PRODUCTS

48 South 7th Street Newark, N. J. EVERY PRODUCT GUARANTEED

STA-RITE RADIO BATTERIES



Save you 60% and guarantee you he writing 2 years of better battery performance.

IN ALL RUBBER CONTAINERS

Try to Beat These Prices

100 Amp. Hour \$ 9.45 140 10.55185 66

Get Yours Today-NOW-Send No Money

The batteries are fully guaranteed in writing and shipped subject to examination on the day your order is received. You pay on delivery or deduct 5 per cent. If full cash accompanies order. You may deduct 10 per cent, if two or more are erdered at one time.

STA-RITE BATTERY CO., Dept.R.W., Leuisville, Ky

Make BIG MONEY! -IN RADIO

We Need Men-Can You Qualify?

Ozarka representatives make real money because they give real values and deliver a real service. For instance, there is a 4-tube Ozarka Instrument for loud speaker operation, giving wide range of reception at \$39.50. Our men demonstrate Ozarka Instruments and Install. demonstrate Uzarka Instruments and Install.

The Instrument makes the sale easy by its performance. We train you to know radio and our methods, make you worthy to wear the Uzarka button as our accredited representative. Previous experience is not accessary. In fact we prefer to do our own educating. If you have a clean record, are industrious, and have saved up a little cash, here's a real opportunity, if you can qualify for an exclusive territory. We already have 23f representatives. Territory going fast.

FREE, LARGE



FREE, LARGE I'lustrated BOOK

WRITE Today for illustrated book No. 101 that gives the entire Ozarka Plan. Don't fail to give the name of your county.

OZARKA, Inc. 842 Washington Blvd. CHICAGO

Tube Sets As Low \$3950



Regenerative Sets Approved

sets but like long distance reception on the more powerful receiving sets it is usually unsatisfactory. Here as with all sets it is necessary to distinguish between simply hearing a station, and hearing it with sufficient volume to really enjoy the program.

"The Most for the Money"

Next above the crystal set in price and

It isn't a genuine WD-11 unless it's a Radiotron







T. R. F. COILS SELF BALANCED F24 (3), \$4.50

JOURNAL ONE KNOB COIL F25, \$1.25

JOURNAL FILTER TUNER COILS F23 (2), \$2.50

WAVE TRAP FILTER COIL F22, \$1.50

NOLTE MFG. CO.

Dept. C 61 GAUTIER AVE. JERSEY CITY, N. J.

equipped with electron tubes, are the socalled regenerative sets. Most of the one, two and three-tube sets are in this class. They have been very popular and many persons are now operating them with good re-

They are, however, trouble-makers, that is, if improperly operated, they cause squeals and whistles in the neighboring receiving sets: The fact remains, however, that they give the most for the money invested and in sparsely-populated districts, give excel-lent results. Very careful instructions on how to operate such sets without producing disturbances should always be obtained, for they can be operated so as not to cause

Such sets, however, are in general not entirely satisfactory when it comes to tuning in one of two stations operating simultaneously on frequencies or wave lengths not far separated, that is, they are not very selective.

Super-Heterodyne vs. Neutrodyne

More complicated and expensive sets are required if this is desired. Such receiving sets may be put in two general classes, radio-frequency amplifiers and superheterodynes. Choice between the two is largely personal. The distance limit of reception with either of these types of sets, when properly designed and built, is given by the background of noise which is always present in any radio receiving set. Satisfactory reception and amplification only is possible when the receiving signal is stronger than the noise. Most of the radio-frequency amplifiers, including Neutrodynes, operate from an overhead antenna and so are not readily portable. The antenna, however, need not be very extensive. A few feet of wire around the picture moulding along the side of the wall, or elsewhere, is all that is necessary. A larger antenna will probably extend the range of the set somewhat, but will likewise increase the noise. Practically all Super-Heterodyne sets use a coil antenna (loop). When provided with tubes operated from dry cells they are readily portable. Many sets of both classes are so designed that they can be used with either a coil or an overhead antenna

What Kind of Tubes?

The type of tubes for which a set is designed is often times a factor in the purchase. There are sets which may be operchase. There are sets which may be operated entirely from dry cells, and others which require storage batteries. When using storage batteries, facilities for charging should always be provided and the batteries should be so placed and wired that their care is not laborious. If properly cared for, they will last a long time. Dry batteries, on the other hand require no care but when the other hand, require no care but when exhausted they must be replaced. The time which dry cells will last depends on the

extent of use of the set and this cost of upkeep should be considered.

Purchases should be made only from reliable business concerns whose interest in the customer does not necessarily cease when the money is in the cash register. Another point in this respect is the price that is quoted on a receiving set. Advertisements often state a price without what are termed "accessories." These accessories are essential things, that is, antenna equipment, tubes, phones, loud speaker and batteries. The set is inoperative without them. Therefore, before comparing prices, be sure they are on an equal footing in that all sets are

FREE!

Complete

FREE!

RADIO CATALOG

Just send your name. No postage. Let us sur-prise you with our amazing values of all the up-to-date radio apparatus.

COCKADAY 8 TUBE SUPER - HETERODYNE

Our COCKADAY Super-Heterodyne Kit is approved by RADIO WORLD and POPU-LAR RADIO Laboratories. The parts are exactly as specified by Lawrence M. Cockaday.

Positively No Substitutes OUR COMPLETE KIT, including

drilled and engraved Bakelite panel, with Popular Radio Blue

GET DISTANCE while the locals are on with the latest Cockaday 4-Circuit Tuner 5-Tube Set. Complete specified parts for building this set, including drilled and engraved panel...... \$52.58

Positively no Substitutes.

Complete high-grade Parts for Radio World's Anderson 4 Tube Superdyne Circuit,

including Globe Low-Loss Coil, Low-Loss Condenser, Drilled, Engraved Panel,

etc.

Wholesale Radio Service Co. Dept. R.W.

RADIO WORLD'S QUICK-ACTION CLASSIFIED ADS.

10 CENTS A WORD. 10 WORDS MINIMUM

BARGAIN in Radio parts. Write, D. J. Bishop, Littleton, N. H.

THE IDEAL FOUR PHONE BINDING POST made of ¼ brass polished nickel, tapered holes on bevel corner. Weight of cord guarantees good contact. Eliminates jacks, multiphone plugs and soldering. Low loss simplest and best. Radio dealers write. 75c a pair, prepaid. Ideal Mfg. Co., 27/4 Grant Ave., Endicott, N. Y.

CROSLEY one-tube set complete with tube head phones, batteries and aerial. Only \$27.25. Fried Radio Agency, 515 E. Rusk, Marshall, Texas.

LOW-LOSS INDUCTANCE FORMS—Linen Impregnated Bakelite, 50c each. The Kehler Radio Laboratories, Abilene, Kansas.

158 GENUINE FOREIGN STAMPS, Mexico War issues. Venezuela, Slavador and India Service. Guatemala, China, etc., only 5c. Finest approval sheets 50 to 60%. Agents wanted. Big 72-p. Lists Free. We Buy Stamps. Established 20 years. Hussman Stamp Co., Dept. 155, St. Louis, Mo.

AGENTS—Write for free samples. Sell Madison "Better-Made" Shirts for large Manufacturer direct to wearer. No capital or experience required. Many earn \$100 weekly and bonus. MADISON MILLS, 564 Broadway, New York.

DINING & SLEEPING CAR CONDUCTORS (white), Exp. unnecessary. We train you. Send for book of Rules and application. Supt. Railway Exchange, Sta. C, Los Angeles.

PATENTS—Write for free Guide Books and Record of Invention Blank before disclosing inventions. Send model or sketch of your invention for our prompt Examination and Instruction. No charge for the above information. Radio, Electrical, Chemical, Mechanical and Trademark experts. Victor J. Evans & Co., 294 Ninth, Washington, D. C.

RADIO WORLD'S CLASSIFIED DEPART-MENT. If you want to buy, sell or exchange any-thing use RADIO WORLD'S Quiok-Action Classi-fied Department, 10 cents per word, 10 words minimum, RADIO WORLD, 1493 Broadway, N. Y.

COMMERCIAL TYPE RADIO APPARATUS, by M. B. Sleeper. Mailed on receipt of 75c. The Columbia Print, 1493 Broadway, N. Y. C.

Air University

(Concluded from page 15) 27. It gives volume with remarkable clar-Otherwise build the 4-tube Superdyne.

I HAVE a crystal set of the one-slide tuning-coil type. My aerial is 140 feet long. WCK was on 360 meters. Recently they changed their wave to 273 and I cannot get them at all. Can you tell me what the trouble is?—H. A. Wendell, 4529 N. Market St., St. Louis, Mo. Your set will not tune as low as 273 meters. Your aerial is too long. Take off 40 feet. Use

Five Tube Low-Loss Radio Frequency Set Parts.
Cabinet \$38.50
Five Tube Neutrodyne Parts. Cabinet \$38.50
One Tube Knockout Reflex Parts. Cabinet \$21.50
Get My Prices Before You Buy a Set

ELMER GILMER BARNSDALL, Oklahoma

THE BRANDOLA

ONE DIAL

SIX TUBES Distributed by

THE BOWER RADIO SHOP
READING WHOLESALE RADIO MICHIGAN

Send 4e for Catalog-State If Dealer, Freshman Receivers and Tuning Kits.

LOUD SPEAKING CRYSTAL SET

hatima brought in from over 1000 miles and music rd all over the room right from expans set with the ENMITTS AMPLIFIEM. Get our complete entalog. STEINMETZ WIRELESS MPC. CO. 5057 Baum Blvd., Pittsburg, Pa.



LITTLE WONDER

Holds Bms Wire Lite Oilpi Centrect or Disconnect Wires Without Disturbing Terminelel Price 10 for St. Ask year deale Distributions Wanted, Mfd. by PAUL GLAMZO 263 Lafayette St. New Y

FAHNESTOCK CLIPS

"Popular Wherever Radio Is Used" 14 Sizes in Beautiful Display Case Dealers write for big money-making proposition.

FAHNESTOCK ELECTRIC CO.
Long Island City, L I.



Fixed Condensers of Quality

Jobbers, Dealers, Maguiseturers, Write Haleyon Insulator Oc., 168 Front St., N. Y. G.

RADIO WORLD'S

4-Tube DX **SUPERDYNE**

THE 1925 MODEL

"A Set That Scales the Heights"

Great in Power, Clear in Tone, This Set is One of the Best That a Fan Can Build. Read Herman Bernard's article on this marvelous circuit in next week's issue of RADIO WORLD, dated Jan. 10. Send 15 cents for a copy or start your subscription with

RADIO WORLD, 1493 Broadway, N. Y. City

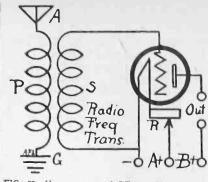


FIG. 73.—How a stage of RF is added to your present set. The output is connected to the aerial and ground binding posts and the rotor, if the hookup be of the 3-circuit type, is placed at maximum coupling. There will be no noticeable difference on local stations, but the distance will certainly be improved with the RF addition.

43-plate variable condenser in series with the aerial lead.

WILL YOU kindly print a diagram showing how to add a stage of RF to a 3-circuit tuner?—Abbott Copeland, 57 W. 75th St., New York City. See Fig. 73 for an untuned stage.

RADIO BARGAINS

Dept. 4, 442 Cliston Ave.,



SAVE \$6.50 ON \$9.50 B

Now \$3.25 Cut out Jobber and dealer.

200% Reduction. Cut out Jobber and dealer, now direct to you for 1/3. Large 4500 M.A. H. Heavy Glass Jars. Rubber Serew Caps and Tray, 24 Volts, New \$3525 cm. This offer is for short time only, so buy your winter requirements while you can. Fully Guaranteed. Send remittance to

ERIE BATTERY SALES

2006 E. 71st St.

Cleveland, Ohio

MONEY SAVING CATALOG SENT. TIMES SOUARE AUTO SUPPLY CO.

BRAINARD FOOTE, noted radio authority, describes his favorite receiver in Radio World, issue of Oct. 18. One stage of impedance RF, one transformer RF stage, crystal detector and two audio stages. Four tubes. Great quality set. Send 15 cents for copy of issue or start subscription with hat number. RADIO WORLD, 1493 Bway., N. Y.

Likes This Hookup

ON July 26 you published a hook-up by Byrt C. Caldwell. I made one of these sets and have been using it for the last few nights. I do not want a better set. It has got them all beat, even the Super cannot come up to this one. When static is bothering Supers and other hookups here, this set goes right on and no static or other noises are heard.

am using a fifty-foot cage antenna and thirty-foot cage lead-in as per instruction on antennas as published in RADIO WORLD for Aug. 30.

I have built and experimented with all kinds of hookups for the last four years and have found nothing better.

> GUSTAVE SIMMONS. Columbus, Mont.

MAHOGANITE and BLACK RADION PANELS

DIALS, KNOBS, TUBING, SOCKETS RADION LOUD SPEAKER HORNS, ETC.

"THAT SPECIAL SIZE" FOR YOUR PHONOGRAPH, PORTABLE OR SUPER

ALL STOCK SIZES

WHOLESALE

RETAIL

Send for Complete Price List

New York Hard Rubber Turning Co. 212 Centre Street New York City

PATENT

Pur Idose. Boad me a sketch or sample model of your invasiles. FREE advise. Write for FREE BOOKLET MANUFACTURERS PATENT CO., INC., 70 WALL STREET, NEW YORK

NEUTRODYNE KIT \$19.75

Complete kit of Heensed Neutredyne parts lesieding pasel, tube sockets, rheotatis, jack, fixed condensers and grid lesis. Neutrofermers somplete with variable condensers and sutrodons. Every part included even to server and swire. Easy read plans Order by Posteard Ne Money Pay the Postman Order.

RADIO SURPLUS STORES MONTANA

BELLTONE RADIO TUBES

199

199 With Standard Base

Life, Tone and Volume With Meney-Back Smarantze

Mall Orders Promptly Filled

Manhattan Lamp Works
Room 411, 824 West 42nd Street, New York Dity

Genuine MASTERTONE TUBES Reduced

50%

LIST, \$4.00 NET. 2.00

Type M200, Type M201A, Type M199, Type M12, 199A All Tubes Guaranteed.

Agents and Dealers Wanted.

RADIOTUBE COMPANY.

903 Broad Street

Newark, N. J.



NEXT WEEK-RADIO WORLD'S FOUR-TUBE DX SUPERDYNE

Whittemore Resigns

WASHINGTON.

AURENS E. WHITTEMORE, Secretary of the Interdepartmental Radio Advisory Committee, has resigned to Secretary Hoover to become effective on January 1, at which time he joins the American Telephone and Telegraph Company in their research department.



For Descriptive
Folder of the

NEW HOWARD 5-TUBE NEUTRODYNE

This Remarkable Set Has Created a Sensation Among Radio Enthusiants.


Beautiful Walnut Cabinet with Special Howard Neutroformers, Tube Sockets and Rheostats.



HOWARD MFG. COMPANY
4248 No. Western Ave. Chicage, III.

The ULTIMA THULE

The Rolls Royce of Loops



Reverse reflex circuit gives maximum volume and neutralizes magnetic current. The result of tests by which the spider web, basket weave, and various other types were discarded. Nearly 200 ft. of high grade wire and full 8 ft. circuit in space 7x21 in.

Base and entire frame of mahogany, taps and switch for wide range. Compact and handsome. Superior tone, volume and selectivity. Price, \$16.00. Patent pending.

Ultima Thule Radio Service

"A 3-CIRCUIT TUNER YOU CAN LOG"
by Herman Bernard. A 3-tube set that gets
speaker DX, described in RADIO WORLD issue of
November 8. One stage of radio-frequency ahead
of this circuit, malking 4 tubes, described by
Mr. Bernard in the December 13 issue. 15 cents
a copy. Send 30 cents for both to RADIO WORLD,
1493 Broadway, New York City.

RESULTS

W HATResults Did You
Obtain from Constructing Sets or Parts Following Data Published in
Radio World? Write to Results Editor, Radio World,
1493 Broadway, New York
City

RESULTS EDITOR:

I N Radio World I note with interest your replies to questions regarding the Radiola III as described for fan construction in the October 4 issue. With this set I get the following stations clearly on loud speaker, with volume varying according to the weather: WBZ, Boston; WEAF, New York; WAHG, Richmond Hill, N. Y.; WCAP, Washington; WSB, Atlanta; Ft. Worth and Dallas, Texas; Denver; Winnipeg; PWX, Havana; Providence, R. I.; and several New York stations whose call letters I do not remember offhand. These are the distant stations that come in with good volume. It goes without saying that Cleveland, Cincinnati, Omaha, Davenport and other stations at similar distances come in well, too, with the exception of KYW, Chicago, which I cannot get on loud speaker, and only fairly well on headphones, although KSD, 546 meters, St. Louis, comes in well, as does the Detroit News' station on 526 meters. Have had Oakland, San Francisco and Hollywood on loudspeaker.

As to selectivity, I get WGR, KDKA and WBZ without any interference from each other, which some of the Neutrodynes around here do not do. I can separate WQJ, 448 meters, from Winnipeg, 450 meters, sometimes absolutely without interference, sometimes with a faint undertone from the other.

At present am using 100-foot aerial, the entire south half of which runs 8 inches above the roof of the building, and the northeast half runs from that point up to a six-foot chimney. Am using radiator on third floor of apartment building for ground. Considering the difference in tubes, I find this set compares favorably with most of the home-made Neutrodynes I have seen.

I might also mention that during the International Tests I got two English stations, while my mother got Brussels and some French station on headphones on the first two tubes. How is this for distance?

Of course this little set has its limitations and faults just as all others have, but on the whole I consider it fairly efficient.

R. K. WHEELER, c/o Baur Carbonic Co., Standard Ave. at Division St. Indianapolis, Ind.

[Herbert E. Hayden described the detector circuit only, to which two audio stages may be added for speaker operation, as R. K. Wheeler did.—Editor.]

RESULTS EDITOR:

I am a reader of your valuable magazine and take great pleasure in trying out the various circuits that appear. I have just completed the 1,500 mile 2-tube circuit by Herman Bernard, published in your July 26 issue. I constructed my own low-loss coils and am using R.C.A. low-loss variable condensers. Also I added two stages of audio-frequency amplification. Now, if I told you what results I am getting and you published this letter the radiophans would say, "He's a D.X. Nut." So I am only going to say I get 1,000 miles on the loud speaker almost any night and locals come in with too much volume. Here's to Herman Bernard.

ard!-J. B. Dagenhardt, 505 E. 9th Street, Chester, Pa.





Did you get a copy of
HOLIDAY GIFTS NUMBER
dated Dec. 6? A really fine special number. Increased number of pages. 15c per copy, or start
your subscription with that number. Radio
World, 1493 Broadway, New York.

Steve Says

"Here's My Idea of a Regular University Department."

THE MAN in the store said my set could get averything from Zion City to eczema, but all I get is a whistle. What

stations?-Orville Boobe.

You were listening to the Katz Canary Bird Co. station KUKU.

DOES it make much difference to which battery I attach the funny thick wires? Joe Sapp,

Not much, only about \$4 per tube.

WHERE does the grid return?-I. Wanner Noe.

Write to the Reparations Committee. Maybe it goes back to Germany.

I BUILT the 4-wheel-brake clutchoflex as shown in your issue of Sept. 33 and can only get about ninety-five stations.—Wotta Hogg.

You are certainly getting poor results with your clutchoflex. Try a two-slid crystal set and advise how it works out.

MY HUSBAND won't leave his old

-tube set, located in the parlor, to take dinner.-Mrs. Meals.

Just tap the family budget for a 12-tube super and place it in the dining room.

IN REGARD to my neutrosimp which I am building from plans I got from the Radio Blaah, will you advise if a rheostat will do instead of the Il-plate variometer in the intermediate circuit, or should I use a vernier binding post?—I. Lee Teknikal. STEVE POWERS.

> For Maximum Amplification Without Distortion and Tube Noises

> use the well known Como Duplex Transformers Push-Pull Send for Literature.

COMO APPARATUS COMPANY
448 Tremont Street Beston, Mass.



Remarkable Two-for-Price-of-One Offer For NEW RADIO WORLD Subscribers Ordering NOW This is the way to get two publications

Radio World has made arrangements

—to offer a year's subscription for —any one of the following publications —with one year's subscription for RADIO WORLD

- -RADIO NEWS or
 -POPULAR RADIO or
 -RADIO BROADCAST or
 -WIRELESS AGE or
 -BOY'S LIFE.
- -for the price of one: -Send \$6.00 today for RADIO WORLD -Canadian or Foreign postage.
- -for one year (regular price -for 52 numbers)
- -and select any one of the other
- -eight publications for twelve months. -Or order thru your newsdealer.
- -Add \$1.00 a year extra for
- -Present RADIO WORLD subscribers
- -can take advantage of this offer by
- -extending subscriptions one year NOW.

RADIO WORLD'S SPECIAL TWO-FOR-PRICE-OF-ONE SUBSCRIPTION BLANK

RADIO WORLD'S SPECIAL TWO-FOR-PRICE-OF-ONE SUBSCRIPTION BLANK
Enclosed find \$6.00, for which send me RADIO WORLD for twelve months (52 numbers), beginning
and also without additional cost, Radio News, or Popular Radio, or Radio Broadcast, or Wireless Age, or Radio Dealer, or Radio Journal, or
two yearly subscriptions.

Put a circle around the other publication you want. Or send \$10 for

Indicate if renewal. Offer Good Until January 15, 1925.

You can have papers sent to two different City and State....

The Carpentry and Plumbing Side of Set-Making

By Ralph C. Powell, Jr.

Assistant Engineer, Station WGBS

COMPLETE plan is necessary be-A fore starting to build a set. The dimensions of the instruments to be

HERCULE **Aerial Mast**

All Steel Construction

Painted black complete with galvanined steel gry wires and masthesd pulley. 30' mast \$18, 46' mast \$25, 50' mast \$45. We pay freight. Ideal for reseiving or transmitting. Greater range. More smilisfactory results. Write for literature and large

FREE BLUEPRINT

S. W. HULL & CO., Dept. E-11
2048 E. 79th St. Oleveland, Chie

THE RADIO XMAS GIFT RECORD YOUR RADIO STATIONS

Copyright 1924 by 8. T. Aston & Son Frankiin 2159



100 Cards, Mahogany Finish or Oak Cabinet, and Index Dividers. A Useful Accessory to Any Set. Give Name of Set and Sketch of Dial Arrangement. Postpald on Receipt of Cash or Money Order. Dealers Write for Terms.

S. T. ASTON & SON

Each

NEW YORK CITY

SAVE \$2.25 ON COST OF NEW TUBES BY HAV-ING YOUR OLD TUBES REBUILT AT \$1.75 EACH. Guaranteed equal to new, Send us your tubes by parcel post. We return TUBES

them parcel post, C.O.D., and try to maintain 24-

HARVARD RADIO LABORATORIES 200 Old Colony Ave. Boston, Mass.

The New Type 54

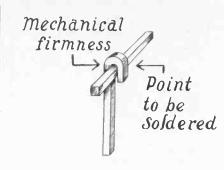


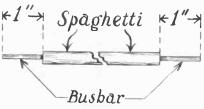
Grimes Inverse Duplex System The only set that has 3 stages of tuned radio frequency ON ONE TUNING DIAL.

23 Other Important Improvements Write for booklet "W." It's FREE.

SLEEPER RADIO CORPORATION 434 Washington Street Long Island City, M. Y.

Do you want to represent RADIO WORLD in your Grammar or High School? You can make money on the side by doing pleasant work after school hours. You can find clients right in your own school. Write for particulars. Sub. Dept., Radio World, 1493 Broadway, N. Y.





HOW TO USE SPAGHETTI

mounted on the panel must be taken and a drawing made on heavy paper upon which is marked every screw hole or shaft When this has been done the dials and binding posts should be drawn with a compass so that the effect of the arrangement may be noted. If this is not done it may be found that dials are touching binding posts or the jacks do not clear the baseboard. If panel-mounting sockets are to be used it should be ascertained beforehand whether the rheostats are small enough to fit in front of them. Make sure that the condenser plates will not make contact with other

when the panel layout is complete make a list of all the instruments and check over their positions to see that none have been omitted. If provision has been made for all of them the paper template may be glued to the panel. Care should be taken to law the research of the state be taken to lay the panel on a flat surface when punching and the holes marked off with a center punch or other sharp pointed tool. The holes should be made deep enough so that the drill will not slip when the hole is being started. It is a good plan to drill every hole in the panel with a smaller sized drill so that the larger one will start in the proper place.

Mark Positions of Parts

The instruments may now be mounted on the panel and made fast, but before any connections are made a diagram of the entire circuit should be made on a large sheet of paper showing all the instrument in the position they are mounted in this particular set. Start with the bat-tery leads and mark off each point to which they are to be connected. Suppose a Neutrodyne is being wired. The posi-

If Your Neut Won't "Neut"

Here's the missing link. Uses same panel, same layout, same (but fewer) parts. Scleetive, deep, resonant volume from "Coast to Coast." Hundreds have bought this kit-mary a kick, but scores of enthusiastic testimoninis. For \$5.00 we will send prepaid the only extra part, 22 feet gold sheathed bus wire, lithographed circuit and complete, simple leastructions, with unfinited privilege of mail consultation. Nothing else to buy. Satisfaction guaranteed. Data about circuit—10c. 48 page radio cattlog—2c. Stamps taken same as cash.

Kladag Radio Laboratories KENT, OHIO

tive 90-volt lead will run from binding post to second stage jack to first stage jack to by-pass condenser to third Neutro-former to second Neutroformer. The negative filament lead runs from binding post to amplifier rheostat and from rheostat to the posts marked F- on the first.



Greater Distance Clearer Reception

Reduced losses, less noise are the results of a good outside aerial. Efficient long distance sets, in-cluding ships at sea, use best pos-sible aerial to get results.

EAGLE RADIO TOWERS

Take the place of unsightly home-made masts. Adjustable to fit single or double slope or flat roof, Additional height added by fit-ting standard pipe to top. Strong, hollow-tube construction.

One Tower FREE

Towers shipped knocked down complete with instructions. Weight 50 lbs. Boy can assemble in an hour. Write for literature, prices and plan whereby you can get one tower free.

Money-Back Guarantee.

J. R. Burrell Co. 356 Folsom Place Dept. 15 Milwaukee, Wis.

RE-NU Radio "B" Batteries RE-FILL-A-BLE ALWAYS FULL VOLTAGE



Use any brand standard flashlight calle. No springs—Ne loose connections. Can replace one or more calls without solidering. Oset less to maintain. Offer dar direct—Mail orders our specialty. Money-back generance. Free descriptive literature upon request. Price complete with cells: 22.5 Volt—\$4.50, pestpaid in U. S. A.

Ten cents (10c) additional when sent C.O.D. STEINER BATTERY CO., Languagter, Ohio

PRE-AMPLIFIER



Makes Distant Stations Sound Like Local Ones

THE TWITCHELL PRE-AMPLIFIER is a Powerful Radio Frequency Amplifier attachable to any make of receiving set.

In bringe in many distant stations which you cannot hear without it.

Brings is with tremendous volume those you new hear only faintly.

Makes your set colestive. Prevents re-radiation.

Price, complete with tube, propaid

\$25.00

Diagram of elrenit, \$1.00

S. A. TWITCHELL CO. Minneapolis, Minn.

"A CRYSTAL SET THAT GOT DX," described by G. N. Barkett in December 6 issue, RADIO WORLD. Send 15 cents for copy.

The Use of Tools

lead is brought from the point where the negative filament connects to the rheostat to the post marked F- on the detector When all leads have been marked socket. off in this manner it will be found that one piece of wire may be used for several connections, thus simplifying the pro-cedure and reducing the number of sol-dered joints. So no connections be for-gotten it is best to number them and connect in order. This may seem like a great deal of unnecessary work but it really saves time and makes for efficiency.

In order to do neat work it is necessary to have the proper tools. Get the follow-

One very small screw driver for adjusting set screws on rheostats and dials.
One long narrow screw driver for tightening screws where the space is too small for the hand.

A pair of long-nose pliers for bending and cutting bus wire and spaghetti.

A set of spintite wrenches for tightening small nuts on sockets and rheostats. A hand drill and drills sizes 6/32", 14", " and 1/4". Other drills may be used but these are essential.

One countersink for drilling the panel where flat-head screws are to be used.

A pair of shears.

It is desirable to use an electric soldering iron. The iron should be allowed to heat to the proper temperature. Then file the end of the iron until all traces of corrosion are gone. Then dip the iron in the paste and apply solder to the end while the paste is running. Rub off with a piece of dry cloth and if the surface of the iron is not evenly covered with a film of solder, file again to remove the rough spots and repeat.

When the entire end surface of the iron



The 5-Tube Tuned Radio Frequency Receiver that represents the greatest value ever offered in (

Write for particulars.

CHAS. FRESHMAN CO., INC. FRESHMAN BUILDING 240-248 W. 40TH ST., NEW YORK



ROYALTRONS NOW \$3.00

Approved by Radio News Laboratories TYPES

TYPES
400-6 V. ½ Amp.—Det.
401A-6 V. ¼ Amp.—Det.
and Amp.
412-1½ V. ½ Amp.—Det.
and Amp.
499-3 V. .08 Amp.—Det.
402-Transpitter 402-Transmitter.

At all good dealers Every ROYALTRON must give satisfaction

ROYAL MFG. CO. Dept. RW, 208 Broadway, New York City is tinned it is ready for use. It will be found that between times when the iron is not in use the surface will become dull. This is caused by oxidization and the film may be removed by rubbing lightly with cloth. A well-coated iron melts solder instantly upon touching it and makes the solder run quickly to all parts of the joint without burning the spaghetti or insulation on the parts themselves.

It is good practice whatever kind of paste is used to wip the joint with a rag dampened with alcohol to remove all traces of flux.

When making joints it is best to form a small hook in the end of the wire and pinch it tightly against the wire to which it is to be connected. This insures a good mechanical joint and will hold the wires in place while the solder is hardening. is very necessary that the wires be kept

from moving while the solder is molten, since a slight movement will cause the solder to crystallize and raise the resistance of the joint considerably. It is just as necessary to heat the parts to be soldered as to heat the solder itself, for if this is not done the solder will not adhere tightly to the pants but rather form in a lump resting on the joint, doing no good at all. Always use as little solder as possible, depending upon the screws or hooks in the wire for the joint's mechanical strength. Solder is not a strong metal.

When spaghetti is to be used the connection should be measured with the spaghetti alone, all proper bends being made. A length of bus wire is then slipped into the tubing and cut so that there is an inch to spare at both ends. Then, without connecting the wire at any point, bend to the proper shape,

From List Price

ALL STANDARD RADIO MERCHANDISE

-NO EXCEPTION- Every type and manufacture, from complete sets to parts, tubes, and loud speakers, such as:

Atwater-Kent A. C. Dayton Balkite Cunningham

Eiseman Magnete Federal Freshman Grebe

Kennedy Malone-Lemmon Magnavox Paragon

Radio Corp. Western Electric Workrite Zenlth, etc.

Mail Orders Promptly Filled; 10% deposit with each order. YOU PAY US ONLY AFTER DEDUCTING 20% OFF LIST PRICE. ECONOMY RADIO SALES CO., P.O. Box 99, Station O, New York, N.Y.



One Pull stantly disconnects anteana.

ground, A and B batteries from your set. One
push reconnects. And it can't be plugged in
wrong! Eight foot sable permits placing batteries
out of way—in basement, closet or slawmare.
Makes your set portable. All leady plainty coded.

Jones MULTI-PLUG

THE STANDARD SET CONNECTOR

Used by

Howard-Workrite-Zenith-Mu-Rad

Write for illustrated folder of Panel Mounting and Binding Post types.

HOWARD B. JONES

418 S. Canal St.

Chicago



"THE INSIDE STORY OF THE TUBE," by Abner J. Gelula. What happens on a tube. What tubes to use for different circuits. Send 15 omis for copy of November 29 issue to RADIO WORLD.

BRAINARD FOOTE, noted radio authority, describes his favorite receiver in Radio World, issue of Oct. 18. One stage of impedance RF, one stage of impedance RF, one audio stages. Four tubes. Great quality set. Send 15 cents for copy of issue or start subscription with that number. Radio World, 1493 Broadway, N. Y.

LARGEST RADIO STORES IN AMERICA



580 S. State St. THIOASO, U. S. A. Dopt. RW-5

We guarantee our new 68-page Catalogue will save you money

on brand new fully guaranteed, nationally advertised radie apparatus. We buy up manufacturer's and generoment surplus stocks, jebber and desire healtrupt stocks, etc. Our enormous buying power permits us to pay spot each and get rosk-bottom prices—even public below manufacturer's casts. Thai's why our catalogue is erammed with thousands of wenderful radio bargains. That's why we GUARANTEE to save you money.



WIRELESS IN THE HOME. Sent postpaid on receipt of 15c. Print, 1493 Broadway, N. Y. C.

INDEX TO VOL. 5, RADIO WORLD A complete index covering all the arthelm that appeared in Radio World from Jea. 5 to Sept. 20, appeared in Radio World from Jea. 5 to Sept. 20, appeared in Radio World fetted Oct. 18, masled on receipt of 15c., or etert subscription with that number. RADIO WORLD, 1493 Broadway, New York City.

TEAR OFF AND MAIL TODAY

8 Weeks' Trial Subscription, \$1.00

KEEP ABREAST OF THE LATEST RADIO DEVELOPMENTS RADIO WORLD

NEW YORK CITY



The World's Greatest Tube Saver!

Endorsed by the foremost technical experts.

A Radeco on the filament terminal of each of the tubes absolutely prevents blow-outs.

PRICE 50 CENTS EACH

At your dealer or sent direct postpaid.

"RADECO FOR SECURITY"

RADIO EQUIPMENT COMPANY

New England's Oldest Exclusive Radio House

20 STUART STREET

BOSTON, MASS.