

Architectural drawing of the circuit of the 334-A Signal Generator.

www.americanradionistory.com

RADIO WORLD

"DUO WONDER"

PAWERIANT

World-Famous

SHORT-WAVE PRODUCTS

### **Quick-Action** Classified **Advertisements**

7c. per word. \$1.00 minimum.

SPECIAL-500 business cards, \$1.25. QSL cards, lowest prices. Cumberland Printing Co., Box 2145, Knoxville, Tenn.

<sup>1</sup>/<sub>2</sub>c RENEWS DRY CELLS. Instructions 10c. Mayer, 407 East 75th Street, New York City.

CAST ALUMINUM RADIO CHASSIS. Send 10-cent stamp for blueprint. Valentine, Stewartsville, New Jersey.

WE MAKE TO YOUR SPECIFICATIONS; chassis, shields, panels, test equipment. Chassis 10" x 12" x 3", \$3.00. Constructors Supply, 303 Furman St., Schenectady, N. Y.

FLASH SOLDERING IRON-Instantaneous sol-dering Weld. Burn all light metals. Uses current only when in Contact. Operates on battery or Delco. \$1.50. Casa Leon, 1401 West Grand Boule-vard, Detroit, Michigan.

LOST KEYS are returned to you promptly when you use our service. Full Ten Year Service for \$5.20. Only one cent a week. Send your order today. Velva Service Bureau, Dept. B, Box 546, Lima, Ohio.

PORTRAITS COLORED, 25c dull prints only. Leon C. Roffe, Laurens, N. Y.

"THE RADIO HANDBOOK," including Tele-vision and Sound Motion Pictures. By James A. Moyer and John F. Wostrel, both of the Massa-chusetts Department of Education. For engi-neers, designers, operators, service men, experi-menters. 886 pages, 650 illustrations, flexible. Price, \$5.00. RADIO WORLD, 143 West 45th St., New York City.

"SWOOPE'S LESSONS IN PRACTICAL ELEC-TRICITY," 17th Edition, Revised by Erich Haus-mann, E.E., Sc.D. Requires no previous technical knowledge; fully explains every question about the entire subject of electricity. New chapters on vacuum tubes, telegraphy, telephony and radio signalling. 709 pages, 542 illustrations, 5½ x 8, Cloth, \$2.50. Radio World, 145 W. 45th St., New York, N. Y.

"MODERN ELECTRIC AND GAS REFRIGERA-TION," by A. D. Althouse and C. H. Turnquist. A timely book of practical and usable information on installation, service, repair of all types of auto-matic refrigerators. 275 pages, 175 illustrations, diagrams in six and eight colors. Price \$4.00. RADIO WORLD, 145 W. 45th St., New York

"RADIO TROUBLE SHOOTING," Second Edi-tion, by E. R. Haan. Contains the latest on A.C. receivers, dynamic speakers and television. A practical book for practical men. Contains a special chart showing all possible radio troubles and the way to detect them. Size 6 x 9 inches. 361 pages, 300 illustrations. Flexible binding. Price \$3.00. RADIO WORLD, 145 W. 45th St., New York City.

"RADIO AND TELEVISION," by James R. Cameron. Over 540 pages, 275 illustrations; cloth bound. The subject of radio and television covered in such a manner that it is easily understood even by a beginner. Price \$4.00. RADIO WORLD, 145 West 45th St., New York City.

2-in-1 short wave receiver. Features the new type "19" tube. Supplied with coils to cover the entire wave hand, without any gaps whatsoever, from 15 to 200 meters. A fifth coil, covering the broadcast band (200-550 meters) supplied for 39c additional.

Kit of parts .....\$4.95 Wired and tested..... 1.00 extra RCA licensed '19 tube..... .60

> Short Wave POWER PACK



Supplies clear, hum-free power, regardless of circuit sensitivity. Especially designed for use with Diamond of the Air battery receivers. De livers 180 volts with taps at 135, 90 and 45. Sup-plies 2½ volts at 10 amps. Uses 280 rectifier tube. Wired and tested with tube ......\$5.95



Battery operated S. W. receiver. Novel rack per-mits placing of five coils in proper band order—no groping for coils. Efficient design permits tuning from 15 to 200 meters. The regular broadcast band can be tuned with a broadcast coil (200 to 550 meters) at additional cost of 39c. Uses a 232 and 233 tube.

Kit of parts. \$5.95 Wired and tested Set of RCA licensed tubes..... ..... 1.50 extra 1.40



Made famous by its consistent reception. Will tune stations from every corner of the globe-from 15 to 200 meters with Powertone plug-in coils. Two sets of coils are used with the Diamond of the Air for clearer and more decisive reception. Uses 1-234 and 2-230 tubes. Kit of parts Kit of parts .....\$9.95

Wired and tested... 2.00 extra RCA licensed tubes. 3.10

RELIABLE RADIO CO., 145 W. 45th St., New York

#### SHORT-WAVE AND PUBLIC ADDRESS MANUAL

#### FREE

FREEE 192 pages, 400 illustrations, costing \$4,000 to produce. And yet a copy of this manual will be sent to you free fyou send \$1.00 for an 8-weeks subscription for RADDO tons under this offer. Bound in cardinal red leatherette, this manual includes maticles on the construction of short-wave receivers from product on the structure of short-wave receivers from the tone on the construction of short-wave nearby the subscription and the photographic and draughting. Besides the usual plain cir-ter and the photographs are brilliantly alluring and in-formative. Portable short-wave sets, design and winding colls for short-wave stations with meters and killo-yoles and hours on the air: trouble-short-wave stations, and forty other topics, all done wet stations with meters and killo-yoles, and hours on the air: trouble-short-wave stations to the the set is enclusive. There are a strictles of the static sense to one on the strice topics, all done wet statistics. Portable short-wave sets, design and winding to the short-wave stations with meters and killo-yoles and hours on the air: trouble-shorts, and different bublic address section contains data on different to ball the sets, analyzers, broadcast home and port-public address wet to profit. Besides, there are aricles on testing and servicing not encompassed by the title of the manual – signal sengeage, from microphone to speakers. Bend \$1.00 now and get RADIO WORLD for 8 weeks and the manual free. Ask for Cat. PR-SPAM. RADIO WORLD, 145 W.45th St., New York, N.Y.

RADIO WORLD AND RADIO NEWS. Both for one year, \$7.00. Foreign \$8.50. Radio World, 145 W. 45th St., N. Y. City.

The only Book of the stand<br/>disponse with any and all<br/>struction of solecoid coils for<br/>or disponse with any and all<br/>struction of solecoid coils for<br/>the sequences with any and all<br/>struction of solecoid coils for<br/>the sequences with any and all<br/>struction of solecoid coils for<br/>the sequences with any and all<br/>struction of solecoid coils for<br/>the sequences with any sequences to the bord the charts account<br/>that sect all soles hart in the book itself stress the relationship<br/>hards of the "curres" are straight these subjects of the the strip time in the sole is the same information, although or solecoid for<br/>the creating that the same information, although or solecoid for the sole sole and inductance, while a mide<br/>the stress chart in the book itself stress the relationship<br/>hards of the "curres" are straight these to be sole and inductance, while a mide<br/>the stress chart is in the book as the the supplement, its strip<br/>the discress the stress of the the supplement, its strip<br/>the set is frest the same information, although covering in<br/>the the information on the size and inductance, while a mide accurres<br/>the discress the stress of the the supplement, its strip<br/>the set is frest the same information, although covering in<br/>the trip for the mosk excenter, its strip the set is and the book so that when one has the book<br/>the trip for the mosk excenter, and by referring the supplement, its strip<br/>the discress the discress of the stress the stress the stress of the stress the stress of the stress the stress the stress the stress the stress the stress of the stress the stress of the stress the stress of the stress of the stress of the stress the stress of the stress of the stress the stress of t

www.americanradiohistory.com



A west asth St., New York City. The second second

Send \$4.00 for \$4-week sub-scription for BADIO WORLD and order Cat. PlA sent free, with supplement, post-paid in United States and Canada.

September 29, 1934

### A FINE TEST OSCILLATOR SHOWN ONE-THIRD ACTUAL SIZE That Works A.C., D.C., or Batteries! **Over-All**

Dial Size Reads Is Only Frequencies 5x5x3"! Directly!

5x5x3"! D NEW TEST oscillator, Model Jo, has been produced by Her-man Bernard, so that all the requirements for lining up broadcast receivers, both tuned radio fre-quency and superheterodyne types, will be fully and accurately met. This device may be connected to 9-120-v a.c., any commercial fre-quency, without regard to polarity of the plug, and will function perfect-ly. It may be used also an 90-128-volt dc. line, but plug polarity must be observed. One of the plug prongs has a red spot, denoting the side to be connected to positive of the line, but plug polarity must be observed. One of the plug prongs has a red spot, denoting the side to be connected to positive of the line, for you don't know the d.c. ine polarity, you may connect either way, without danger. The oscillator will work on d.c. only when the connection is made the right way. Moreover, 90 volts of B battery may be used instead of either of the batteries, observing polarity. No separate filament excitation is re-quired. The oscillator is modulated with a strong, low note under all circumstances. It uses a 30 tube.

T HE dial of the Bernard Model 30 Test Oscillator is directly calibrated in kilocycles, so there is no awkward necessity of consult-

GND

ing a chart. The fundamental fre-quencies are 135 to 380 kc, so that nearly all commercial intermediate frequencies as used in present-day superheterodynes are read on the fundamental. The points for other intermediate frequencies, e.g., 400, 459, 456 and 465 kc, are registered on the dial also, two harmonics, with which the user need not con-cern himself, being the basis of these registrations. Besides, the broadcast band is taken care of by the fourth harmonic and the dial is calibrated for that band, also. The divisions on the dial for the fundamental band, 135 to 380 kc, are 1 kc apart for 140 to 180 kc and 5 kc apart for 180 to 380 kc. For the broadcast band, 10 kc apart from 550 to 800 kc, 28 kc apart from 800 to 1,500 kc. The test oscillator may be used also for short waves, by resorting to higher harmonics.

Send \$12 for 2-yr. Send \$12 for 2-yr subs, and get Cat. T0-30 free. RADIO WORLD 145 W. 45th St. N. Y. City

### FOREIGN RECEPTION WITH AN AUTO SET

#### Designed by J. E. Anderson

using two 39's, two 36's, two 37's, one 85 and one 89. We have had a number of reports of foreign reception with this set. It is the most sensitive receiver we have tried. AVC prevents fading.

Wired set with tubes, speaker and remote control less \$34.70 batteries .....

RELIABLE RADIO CO. 145 W. 45th St., New York, N. Y.

"RADIO TROUBLE SHOOTING," E. R. Haan. 361 pages. 300 illustrations. \$3. RADIO WORLD,, 145 W, 45th., N. Y. City.

### Selected Quality Tubes FREE with Subscriptions for Radio World

Here is your opportunity to subscribe for RADIO WORLD and get just the tube or tubes you want, made by a very large, reliable, licensed tube manufac-turer; picked tubes you'll appreciate. On this offer you have five days after receipt to put the tube to any logical test, and if not entirely satisfied with its performance, return it for replacement.

For an 8-week subscription (8 issues, one each week), at the regular price, \$1.00, you may select any one of the following tubes as free premium, or more at the same rate (\$2, 16-weeks subscription for two tubes, etc.), from this par-ticular list: 01A, 01AA, IV, 12Z3, 112A, 24A, 26, 27, 30, 31, 35, 36, 37, 38, 39, 45, 47, 51, 56, 71A, 80, 82. With a 13-week subscription (13 is-

sues), at the regular price, \$1.50, any one of the following tubes, or more at one of the following tubes, or more at the same rate, from this particular list (two for a 26-week \$3.00 subscription, three for 39-week \$4.50 subscription, four for 52-weekly, yearly \$6.00 sub-scription, etc.), 1A6, 5Z3, 2A5, 2A6, 2A7, 2B7, 6A4, 6A7, 6B7, 6F7, 25Z5, 22, 32, 33, 34, 41, 42, 44, 46, 49, 53, 55, 57, 58, 59, 67, 75, 77, 78, 83, 83V, 84, (6Z4), 85, 89, 483, 485.

For a \$4.00 subscription, 34 weeks (34 issues), one No. 10 tube or one No. 50 tube may be obtained.

You may select any assortment of tubes desired and send in a subscription amount for the total required under the above classifications.

RADIO WORLD, 145 West 45th Street, New York, N. Y.



HERE is a Triplett Precision Measuring instrument for every radio purpose. Their advanced design, preci-sion construction and many exclusive features represent the master achievement of some of today's most prominent instrument engineers. Prove their greater worth by a competitive test . . . learn why, more and more, they are being regarded as the yardstick of fine instrument performance . . . as today's most modern precision measuring instruments.

Triplett makes a Precision Meas-uring Instrument for every radio purpose, including: Thermo-Couple Ammeters (High Frequency), Uni-versal A.C.-D.C. Meters (Copper Oxide), Portable Instruments, A.C. and D.C. Panel Instruments. These instruments are made in several 


The metal dials of these meters are enameled permanently white with black figures. The contrast makes for easiest-reading scales. The finest sapphire jewel bearings are used. The aluminum needle and other parts are ribbed and made unusually strong throughout. The moving coil is light in weight. The scales are extra long, uniform and easy to read. All have zero adjust-

#### The TRIPLETT ELECTRICAL INSTRUMENT COMPANY

#### 93 Main Street **BLUFFTON, OHIO**

MAIL TODAY FOR DETAILS.

| Triplett Electrical Instrument Co.<br>93 Main St., Bluffton, Ohio                                |  |  |  |  |  |  |
|--|--|--|--|--|--|--|
| Gentlemen:   |  |  |  |  |  |  |
| Please send me information about Trip-<br>lett meters. Also catalog on servicing<br>instruments. |  |  |  |  |  |  |
| Name   |  |  |  |  |  |  |
| Street Address   |  |  |  |  |  |  |
| City State   |  |  |  |  |  |  |
|  |  |  |  |  |  |  |
|  |  |  |  |  |  |  |



#### For A-C and D-C Operation

Will work anywhere that 110 volt A-C or D-C is available. U. S. amateur reception is assured on loudspeaker by the use of a 43 power tube in the output

With headphones the entire world is at your finger-tips. Chassis is completely encased in a beautiful crystal finished cabinet. Covers the short wave, band from 15-200 meters. Uses one 78, one 25Z5 and one 43 tube.

Price Kit.....\$8.95

Wired ..... \$2.00 extra. Tubes ..... \$3.25

Direct Radio Co., 145 W. 45th St., N. Y. C.

ROLAND BURKE HENNESSY Editor HERMAN BERNARD HERMAN BERNARD Managing Editor OFFICERS Roland Burke Hennessy President and Treasurer M. B. Hennessy, Vice-President Herman Bernard, Secretary



Price, 15c per Copy; \$6.00 per Year by mail. \$1.00 extra per year in foreign countries. Subscribers' change of address becomes effective two weeks after receipt of notice.

Entered as second-class matter March, 1922, at the Post Office at New York, N. Y., under Act of March 3, 1879. Title registered in U. S. Patent Office. Printed in United States of America. We do not assume responsibility for unsolicited contributions, although careful with them.

Vol. XXVI

SEPTEMBER 29th, 1934

No. 3. Whole No. 653

Published Weekly by Hennessy Radio Publications Corporation, 145 West 45th Street, New York, N. Y. Editorial and Executive Offices: 145 West 45th Street, New York Telephone: BR-yant 9-0558

## **Insects As Tuned Circuits**

## Their Communication System Suggests Resonance-Killing Pests with High Frequencies Adds to the Evidence

R ADIO serves not only the purposes of entertainment but it is also important in police work. By police work is not meant simply catching criminals or pun-ishing them but all activities of the gov-ernment or private agencies concerning the protection of life and property. Thus there are medical devices that are radio-operated, such as the fever machine operated, such as the fever machine, where high frequencies are impressed on two plates, and a locally infected part of the patient's body is subjected to the current flowing between these plates, to produce a synthetic fever, for its curative values, without resorting to the former dangerous medical practice of having the

dangerous medical practice of having the fever permeate the whole body. With the improvement in high-frequen-cy technique it is certain that the police services of radio will be greatly extended. Indeed, besides police work, or health work, there are activities that interest psychologists, so that machines are made to perform activities that somewhat sim-ulate those of animale subjected to team ulate those of animals subjected to training. This type of instrument is called a thinking machine, and it is based on the constant repetition of a certain operation, whereby the machine follows that opera-tion more closely than it did before the repetitions were tediously practised. These reactions of the machines—and they are radio devices-are called reflexes.

#### **Consider the Dog**

The word has nothing whatever to do with the reflex type circuit with which technically-minded radioists are familiar. The reflex is the reaction from stimulalation. The psychologists are most interested in the effect of such stimulations as habit and training, and the association of certain sights and smells with the time and requirement of habitual acts.

There are, of course, many natural re-flexes, called unconditioned because not produced with any deliberate external in-tention, but then too there are reflexes that are purposely built up. These are called conditioned reflexes. As an ex-ample, consider a dog that has been in the habit of being served his food at his master's meal time. The object is to

#### By Herman Bernard

change that habit. Instead, the dog's meal is delayed each day, until after the master has finished, and has left the house unknown to the dog. Then a bell house unknown to the dog. Then a bell is rung and the dog is permitted to run to his filled plate. (This assumes a dude house where the dog does eat from a plate). Finally the dog is watched care-fully and after months, if the bell is rung, and he is then not permitted to enter the house at once, his mouth will begin to water. He is all set to eat your and acta water. He is all set to eat now and acts the part. But a few months before his mouth never watered when any bell was run. Result: a conditioned reflex.

#### **Future in High Frequencies**

Now, machines are built to behave somewhat after the same pattern, and while to call them thinking machines is to stretch the point a bit, at least the phrase is an attractive one, and it indicates what the psychologists have in mind when they construct an electrical device that enables them to show a class what they mean by a conditioned reflex, without waiting months to train a dog.

Later on, no doubt, unsuspected ave-nues of vital traffic for radio waves will come into common use, and may have to be turned indeed into one-way streets on account of the congestion. The high frequencies lend the attraction, for there is more in them than we know of for a certainty, and no year goes by without some almost startling discovery of the peculiarities, adaptabilities and useful peculiarities, adaptabilities and useful purposes of high frequencies-meaning certainly frequencies above 30 mgc, far above, in most instances (much below 10 meters).

It is to be expected that the secret of insect communication will be revealed some day due to high-frequency experi-ments. Insects that have what children call feelers sticking out of their faces are quite familiar, and entomologists will refer to the feeler as an antenna, which is where our radio word came from. But when the borrowing was done, the significance did not fully attach, and since the borrowing we have come to suspect that these antennas of insects are indeed an-

tennas of a radio nature! That is, they are the means of radiating the message from insect to insect. And we thought radio new, as the life of this planet goes.

#### Will Secret Come Soon?

That there is some form of insect communication not audible to human ears is certain. So many experiments have been performed, with proof of this assertion, such as bottling insects so they could not see one another, yet noting behavior that could be ascribed only to communication, that we must expect soon to learn the secret of this communication. It is hard to imagine that the insects

have a code of communication, but it would be hard to imagine they had a code of life, if we did not know they have one. And as soon as we start thinking about insect communication systems, and remember that communication may be limited to hundreds of yards, and when we inspect the electrical dimensions of the insect, we are bound to respect the supposition that ultra frequencies of trans-mission are used. The insects generate the electrical current in their own bodies —not at all surprising, when one remembers that a firefly generates heatless light that man hasn't yet duplicated-and radiate the electrical current into space, mod-

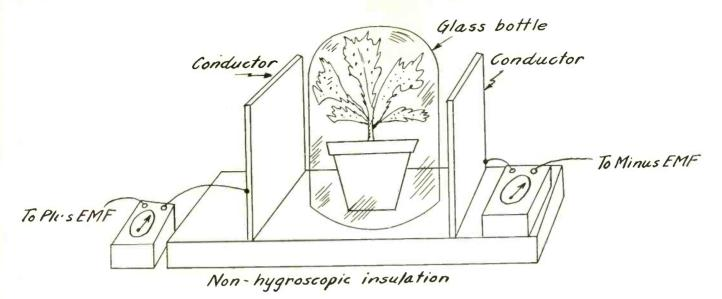
ulating it with their message. The cricket, for instance, is a direct sound radiator, and unimportant perhaps in connection with the radio-frequency insect group, yet impelling one to marvel that the chirps are so uniform that they may be used as a standard of frequency of an accuracy greater than that of the 60-cycle current of the house line. So room must be reserved for the revelation of more and greater wonders.

#### The Likely Answer

If it be imagined that his discussion is quite too fantastic, what should be said of the fact that high-frequency currents are used to kill insect pests, yet leaving the plants unharmed, although currents pass through the plants also? The status of electrical dimension fig-

ures, no doubt, in this feat as well. For

## Micro Waves Annihilate Parasites But Leave the Host Unharmed



Insects were killed in a high-frequency experiment, but the plant on which they lived was unharmed, and a bottle containing both stayed cool. The dead insects were warm to the touch. E.m.f. left and right represents instantaneous polarities of input to condenser plates.

instance, why should a high frequency kill an insect and leave a plant unharmed? Can you supply a good suppository reason? Why does a great deal of current circulate in a tuned circuit external to a generator, while hardly any current circulates in an object a few feet away?

generator, while hardly any current circulates in an object a few feet away? Yes, it seems to be most likely that the answer is: tuned circuit. That is the most efficient method of transmission and reception, hence if we inspect an insect and determine its electrical quantity, we shall find that its dimensions correspond, say, to that of a Marconi antenna with series feed, tuned to 16 mgc. Some radio scientists should investigate the natural frequencies of insect circuits and would no doubt find much of interest and importance.

#### How It Was Done

The radiation that leaves unharmed a plant that has a relatively low fundamental frequency of reception or deposit, naturally would strike a small living tuned circuit, such as an insect, and destroy the circuit by incineration or electrocution. If the tuning were close the destruction would be immediate, granting high enough voltage. If the insect were somewhat out of resonance, the same voltage might take longer to do the same trick, or greater voltage would have to be applied. The Department of Entomology of the State of New Jersey has set up an experimental station in Rutgers University. Dr. Thomas J. Headlee, director of the work, erected a high-frequency transmitter, and fed the energy to two physically large (but electrically small) condenser plates. Between these plates the high-frequency current flowed, and in the field was placed an insect-infected plant. Yes, the insects died, but the plant lived. The entomologist appreciates more than

The entomologist appreciates, more than does the layman, that man is embattled with the insect world, and that a pitiless warfare is now going on to determine which shall survive. The insects have much in their favor. However, man probably has at least as much, and the means of gaining a great deal more. At least he has more than held his own against the horde. Experiments and findings such as those of Dr. Headlee hold forth much hope for the ultimate triumph of the topmost branch of the animal kingdom against the nether branches.

#### Hot Insect, Cold Bottle

Beetles, moths, flies, bees, locusts and other insects were killed by high-frequency currents, and the doctor himself was perhaps a little surprised at the immediate success of his experiment. In some experiments the plant had been put in a bottle, and the waves left the bottle cool, but the dead insects were warm to the touch, warmer than they ever were in life. Also the doctor found out that certain frequencies are more favorable to killing different insects. That is just as any radioist who contemplated the effect of the electrical dimensions of insects would expect. And the doctor seems to be quite a radio technician on his own account.

Frequencies of 3 mgc or higher were required to kill bees, thus indicating that the structure of the bee is akin to an antenna responsive to a frequency of 30 mgc or higher. For every linear inch, 4,000 volts were applied.

volts were applied. It is not foregone that the plant will not be injured. As the frequency is increased to 16 or 20 mgc, the voltages must be kept within excellent check, the latitude being small, for excess voltage will kill the plant as well.

#### A Great Advantage

"At 3 mgc the safety margin of voltage is very wide," said Dr. Headlee, "but at 16 to 20 mgc the energy level that will kill insects is very narrow."

One of the great advantages of such a system as Dr. Headlee uses is that those insects that bury themselves in plants can be killed without injuring the plant, thus opening the way to the extermination, in given cases, of pests that otherwise could not be reached without causing the remedy to be worse than the ailment.

#### Charleston Police Use 2,490 kc, Crystal-Held

The newly installed 50-watt police transmitter after experimental operation in Charleston, West Va., by Desk Sgt. T. A. Bird of the Charleston Police Department, has been issued a license for permanent operation by the Federal Communications Commission. The station, known as WPHI, operates on the frequency of 2,490 kilocycles and with a 50watt output rating has been found very reliable in covering the city which has a population of 65,000. Five cruising cars with receivers operated during the test gave perfect reception.

Of particular interest is the fact that there are no "dead spots" even though the transmitter is installed in the Police Headquarters in the city surrounded by rather high hills in each direction. The installation and preliminary tests were made by W. H. Jackson and J. L. Seibert, engineers of the Gamewell and Westinghouse companies.

Sergeant Bird, A. W. Foster and Jules

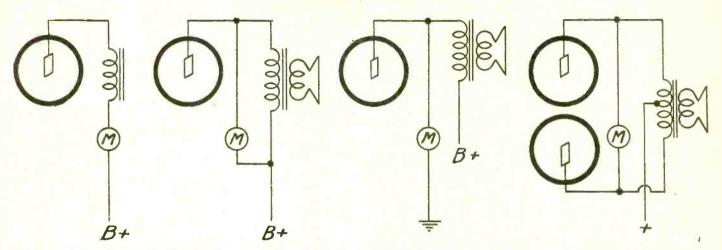
Waterloo, assisted by Fred Hammack and W. B. Ramsey, are official operators of the station. Their calls will be picked up on the very latest superheterodyne police radio receivers mounted in the five cruisings cars. Crystal control of the frequency at the transmitter insures stability of the wave so that no tuning of the receivers will be required as the cars patrol the

city. The crystal is clamped into a moistureproof holder.

# **Removing Some Mysteries**

### **From Signal-Generator Circuits**

#### By Herman Bernard



Left to right, d-c meter in the detector circuit for unmodulated tests; an output meter at the power stage; again an output meter, returned to chassis; a push-pull stage with output meter in wrong place, for it ought to be from one plate to ground or across half the primary.

EVERY one either has a signal gen-erator or has a desire or need for one. The instrument is of the utmost importance. It is absolutely impossible to perform satisfactory service work without a signal generator, or even to construct a receiver properly for one's own use, if it is to be a superheterodyne. All short-wave sets, for proper peaking and padding, require signal generators.

First let us find out what a signal generator is, how it is constructed, what are its capabilities and limitations, and then

how it is used. A signal generator is the same as a service oscillator or test oscillator, also sometimes called an industrial oscillator. sometimes called an industrial oscillator. An oscillator is a non-rotary generator of alternating current. A signal genera-tor is then a non-rotary generator of al-ternating current that has a signal im-pressed on it. This signal is commonly called the modulation. It consists of a steady audio tone, often around 1,000 cycles, which is introduced into the radio-frequency generator to yary the radiofrequency generator, to vary the radio-frequency cutput at the frequency of the modulation. In battery-operated devices particularly it is usual to have means of removing the modulation at will. That comes in handy for zero-beating, which consists of setting the generator to produce a frequency exactly the same as that of some standard of frequency, as a broadcasting station, or using an har-monic of the generator for beating with the standard.

#### **A Small Transmitter**

Now we know what a signal generator Let us ascertain what it does.

is. Let us ascertain what is does. Taking the unmodulated form first, Taking the unmodulated form first, the signal generator will emit what is practically a sinusoidal wave form, if in-tentionally circuited to do so, and this output is used as input to a receiver. The connection may be made to the antenna input of a set, or to the inter-mediate channel, or to another oscillator for heat-note reception but in any event for beat-note reception, but in any event is the instrument producing the frequency is the generator, and the other is the re-ceiver, even if the receiver is oscillatory or regenerative. The difference between oscillation and regeneration is that oscillation consists of emitting alternating currents and regeneration consists of in-troducing a lesser amount of feedback, to reinforce the amplitude of the grid circuit, but not to the point where generation takes place. Therefore the generator is a small

broadcasting station, at the moment send-ing out only the carrier. There is no modulation. Nor is it imperative that there be modulation, for if a meter is put there be modulation, for if a meter is put in series with the real detector of a re-ceiver, meaning the detector of a t-r-f set or the second detector of a super-heterodyne, then the plate current will rise or fall when the generator's output is delivered to the receiver. At least there will be a change, and maximum change of the needle position will denote resonance of the receiver with

will denote resonance of the receiver with the transmission frequency of the generator.

Thus by visual indication we can as-certain when peaking is accomplished. Even a lamp could be lit by this method. But audibility is denied, and as many prefer audibility, a sound is introduced into the radio-frequency oscillator, and when detection takes place in the re-ceiver, so that the carrier is eliminated, the sound remains, and may be heard in any proper acoustic device or transducer. Earphones or speaker would be examples.

#### Wobbly Readings

Although visual indication arises when there is no modulation, and there is no acoustic response, when there is modulation visual indication may be used nevertheless. This is quite familiar in the example of the output meter. Lacking that, a neon lamp could be used at the output, and if the lamp has limiting resistor, the connection could be made ing resistor, the connection could be made even from power tube plate to chassis. However, the d-c voltage then is high enough to light the lamp, and therefore the modulation will not increase the il-lumination a great deal, but if the lamp is put across the primary of an output transformer, then at no signal there would be no illumination, and only the

signal current or voltage would light the lamp. In the case of the neon lamp it is probably preferable to refer to the cur-rent, since the lamp is called a current-operated-device.

It is true of course that complex modu-lation, such as speech and music, would light the lamp, also, but then the lamp goes on and off, the illumination is erratic, and the purpose intended to be served, that of disclosing resonance, is far from satisfactorily fulfilled. But a steady tone, such as is present in the modulation of signal generators, gives a steady glow, unless the audio oscillator is very unstable, when the wobble is communicated to the lighting system, and we have about the same state of affairs It is true of course that complex moduwe have about the same state of affairs as with complex modulation. Increas-ing the frequency of modulation then would be of assistance, if that is prac-tical. In some special instances it can not be done.

#### Harmonic Situation

The signal generator is constructed as tuned circuit associated with a vacuum tube, with a variable condenser connected tube, with a variable condenser connected across a fixed coil. Feedback is intro-duced from plate to grid. The frequency of generation is altered by changing the capacity of the tuning condenser. If only one band is covered fundamentally, only one coil is used. If more than one band are to be covered, then the coils must be changed, either by plugging-in or by switching. switching.

If the signal generator is to cover only one band, and yet is to render service for frequencies higher than the fundamental, it is advisable that the frequency ratio be 2 to 1. If the fundamental is 100 to 200 kc, and if one desired to measure any 200 kc, and if one desired to measure any higher frequency, using harmonics of the signal generator's fundamental, that could be done, for any higher number would be a whole-number multiple of 100 to 200 inclusive. But if the funda-mental were 100 to 150 kc, then from above 300 kc to, say, 399 kc, no measure-ment could be made, because the second harmonic would be needed, and there would be no required fundamental. The fundamental range, 301/2 to 399/2 would be missing, e.g., 150.5 to 199.5 kc. There-after no trouble would be encountered, because the third harmonics would be sufficient for the next band, the fourth for the next, etc., and because the higher the unknown measured frequency, the less frequency ratio required of the sig-nal generator's fundamental, because different harmonic orders then can be considered.

#### Hard to Measure

Harmonics are ever present in oscil-lators. It is practical to limit them, even unto making the second harmonic so weak that it would not be trouble-some in a circuit where the second har-monic content of 5 per cent would be inonic content of 5 per cent. would be undesirable. However, most generators do have strong early harmonics, at least to the fourth. The second harmonic usually has a strength equal to about 71 per cent. of the fundamental, and the reduction is sharp until a medium order harmonic is reached, say, sixth to eighth, when the difference in the intensities of the harmonics becomes very small indeed, and that between the tenth and the fiftieth harmonics might be so very small that practically nobody, unless he main-tained a precision laboratory, could measure the difference. Vacuum-tube volt-meters do not measure it under the specified circumstances.

It might be imagined that, since the decline in the amplitude of the harmonics is rapid, and that soon such a low value of harmonic voltage is present that it is hard to measure, that the harmonics would be of small use. And yet they are immensely useful, and all scientific laboratories dealing with frequency measurements use harmonics, and depend on them, for in that way enormous ranges of unknown higher or lower frequencies The Bureau of be determined. may Standards has a mimeographed circular giving in closest imaginable detail the directions for using its standard fre-quency transmission of 5,000 kc for measurements of that frequency and of harmonics and subharmonics.

#### **Generator Frequency**

The generator itself sends out a frequency very closely equal to that of the natural period of the circuit. That is, if the frequency is computed from the it the frequency is computed from the inductance and capacity of the tuned cir-cuit, the generation will be of practically that frequency. A slight modification takes place due to a phase shift in the circuit, but this is ever so slight and is neglected in practically all instances. Besides, any calibration made of the signal generator with a standard comsignal generator with a standard comprehends that phase shift, which is thus a part of the calibration, hence the natural period is itself not academically controlling. The stability of the thermionic gen-

erator is exceptionally good, under con-ditions not difficult to satisfy, if one will avoid the unstable type, the dynatron. Stability means that when the tube is made to generate a particular frequency it continues to generate that frequency, while in use, and does not shift to other frequencies of generation. If there is a shift it may be slow, when

it is called a drift, or it may be quick, when it is called a flick. Changes that take place in circuit constants over long periods, due to meteorological conditions, vibration, etc., must not be ascribed to the tube. The generator may be stable indeed through the frequency it generates next year is not quite the same as the one it generates to-day, when the reason for the change might be, say, that some one pressed the turns of wire on the the form on which the coil is wound, or the tuning condenser plates have a smaller air-gap, because the instrument

has been moved to a tropical country and the metal plates have become expanded by the heat.

#### The Disturbance

The test of whether the signal generator is stable is this: the tube must be made to behave like a pure resistance for establishment of stability. A pure resistance is nothing but resistance-no inductance, no capacity. In all instances the test is simply applied, if a bypassed current meter is put in the plate circuit of the generator. The meter should be of the low resistance type, not more than 50 ohms, less than 30 ohms, if possible. Then if the needle stands still as the signal generator is tuned from maximum to minimum capacity, or if the needle stands practically still, the generator is This is true because all factors stable. that disturb stability will disturb the plate current, or, the plate current is an infallible index of the behavior of the tube.

We are familiar with the curves of vacuum tubes, with grid voltage plotted against plate current, or plate current against plate voltage. Over some part of the curve the line is what is called straight. Near the extremes the bends take place. These bends are called curvatures, and the curve itself, even though it be a straight line, is called the characteristic.

#### Harmonic Frequencies

Now, over the straight portion the harmonic content is very low, over the curved portion the harmonic content is very high, and since it is possible to have a wide-swing oscillator, part of the cyclic operation would be over the straight portion and part over the curved portions, hence unless the amplitude is strictly limited, there will be an abundance of harmonics.

We have found that the frequency of generation is practically but not exactly the same as the natural period of the circuit. In that connection we have purposely omitted a consideration of re-sistance, although resistance has an effect on frequency, too. Besides, if the fre-quency is high, the distributed capacity of the resistance becomes a functional component of frequency. It is possible to measure the frequency effect of the resistance even at low frequencies, and of course at high ones when distributed capacity of the resistance becomes more noticeably effective.

If a series resistance is put in the plate circuit of an oscillator the frequency is lowered; if the grid leak resistance is increased, without any change in the gridcondenser capacity, the frequency is increased; if the plate circuit resistor is bypassed, the frequency is lowered still more, and the greater the bypass capacity the greater the reduction in frequency. Therefore for the establishment of any fixed ratios, as to coincide a generator with a pre-calibrated scale, resistance may be used for its effect on frequency, and resistor-trimming done at the high-frequency end.

#### Working Toward Accuracy

Likewise grid leak selection will serve, only the change is in the opposite direction.

Experimenters often wonder why some generator fails to establish the desired or expected frequency ratio. Coil shields, tube element capacities and the like are factors just noted, yet a 32 tube, which normally will not track a dial calibrated for a 34 tube, was made to do so by the grid-leak resistance method. Commercial instruments advertised as having 1 per cent, accuracy actually leave laboratories under conditions of 1/4 per cent. accuracy,

www.americanradiohistory.com

when resistance adjustments have been made as suggested herewith.

Where harmonics are to be used it is very important that the calibration be right, because many unknowns will be determined on the basis of consideration of that calibration in more ways than one. This does not mean in any sense that the accuracy changes. If there is 1 per cent. accuracy on the fundamental there is 1 per cent. accuracy on all harmonics, for the harmonics are related to the fundamentals exactly on the basis of integral multiples, with a slight exception to be ignored unless precision to a degree better than 0.05 per cent. is required. This is never needed in servic-ing. An accuracy of 1 per cent., only one-twentieth as much, is quite sufficient.

#### Kind Word for Harmonics

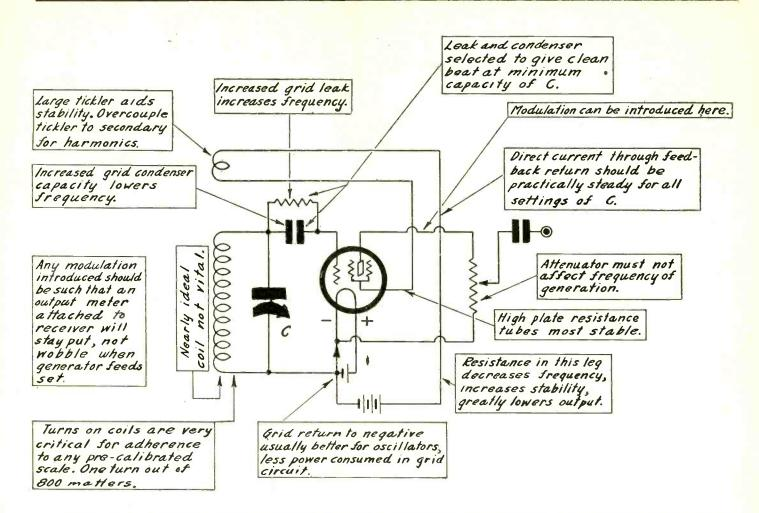
Some technical writers have set forth that harmonic methods are not quite as satisfactory as fundamental methods, because of the multiplication factor. But the percentage of accuracy is not changed at all by the multiplication, and only the percentage counts. The absolute frepercentage counts. The absolute fre-quency divergence between the true un-known frequency and the measurement of that frequency has no meaning in an harmonic system. For any meaning to be ascribed to it a fantastic condition would have to exist whereby ascending orders of accuracy are established for ascending orders of frequency, using the harmonics of a given fundamental range. What was meant, probably, is that operation on the fundamental alone is preferable because less confusing. That would mean band shifting. It is doubt-ful whether it is better. Perhaps it is true to say that one method is as good as the other. Harmonics often are condemned as confusing because their accurate use proves too much to the de-nouncer. Not enough information has been imparted about harmonics. Certainly it can not be maintained that high frequencies are as easily stabilized as low ones, or that the many factors introducing great losses at high frequen-cies produce equivalent losses at low frequencies. So, all told, the harmonics become more reliable in a sense than high-frequency fundamentals. Call it a toss-up between harmonics and fundamentals. Both systems may be used. Harmonics enable the production of less costly instruments of just as reliable and accurate service.

#### Identification of Harmonics

The relationship of harmonics has not been given much notice in the learned technical journals in the radio field, but rather more attention has been paid to harmonic relationships in acoustical, musical and optical fields, and in motor-generator practice. An optical harmonic counter familiar to most radioists is the stroboscope.

There are several methods of indentifying harmonics as to their order, once the fundamental frequencies used as references are accurately known. One method is that of working the signal generator into a higher-frequency re-ceiver, establishing a response in the re-ceiver from the generator, noting that frequency of the generator, then turning the signal generator dial in either direction and noting the frequency of the ensuing response, the receiver meanwhile unmolested. The unknown frequency is the product of the two frequencies read, divided by the difference between these two frequencies.

For any low-frequency system used for determining higher-frequency unknowns by the harmonic method, a general check may be made if the frequencies are calibrated 1 kc apart by noting when the (Continued on next page)



Some of the important factors concerning a signal generator. The freedom from detuning effects by the attenuator is due to electron coupling.

(Continued from preceding page) responses fall exactly on consecutive bars.

#### Simplification of Operation

Generally the unknown frequency is known at least as to its general region, hence the approximate positions for testing are ascertained, and one need not run through the dial, checking one of 100 bars against 99 bars, but can check from the table, such as the one printed last week for 100-200 kc (page 9, September 22nd issue). For such adjacentbar conditions, since the difference is 1 kc, instead of three processes there is only one operation, that of multiplication of the two frequencies read. The difference need not be considered, as it is 1 and does not change the result, nor need the division be made, because the divisor is 1. Any who have or will construct or buy a signal generator calibrated in 1 kc differences, as between 100 and 101 kc fundamental and 101 and 102 kc fundamental the difference is 0.2 mgc in the unknowns, (10.3 - 10.1 =0.2 mgc.) while at 20 mgc the difference is 0.25 mgc, approximately, and at nearly 40 mgc the difference is 0.4 mgc. These absolute differences refer to the steps in which the unknowns are read, and to reduce them to percentages, the jumps at the extremes are: 10 mgc region, 0.03 per cent. and 40 mgc region, 0.01 per cent. That is, the percentage difference of the extremes are: 10 mgc region, 0.01 per cent. That is, the percentage of the unknown increase, provided that the fundamentals used for higher frequencies of unknowns are themselves higher than the fundamentals used for lower-frequency unknowns. This is one of the few examples in harmonic technique when the ratio becomes more favorable the higher the frequency, and is the author's adaptation.

#### Numerous Responses

It naturally follows that for unknown frequencies substantially higher than the fundamental (order of ten times or more), that the responses become numerous when the generator is variably tuned and the receiver remains undisturbed. The higher the unknown, the closer together are the tuning points on the generator that occasion the responses, so some general idea of the frequency region of the unknown may be obtained from this test, and to some absolute approximation if the generator has a straight frequency tuning characteristic, or nearly so.

or nearly so. Since the closer together the tuning spots on the generator, the higher the unknown frequency, the general region, or harmonic order, may be sensed by the resultant factor when one frequency read is divided into the next higher frequency read as the generator dial is turned while the receiver is not changed any.

#### **Amplifier Stage**

The 100-200 kc fundamental coverage, with 1 kc calibration separation, also discloses the harmonic order, from the table; that is, the harmonic order of one fundamental is the frequency read for the next fundamental. So for 100 kc and 101 kc as the two frequencies read on the generator, the unknown is 10.1 mgc, and for 100 kc the harmonic order is the 101st and for 101 it is the 100th. Therefore the second response gives the harmonic order of the first response, if the adjacent responses fall evenly on adjacent kc bars.

Besides, for relatively low orders, say up to the fifth or even eighth harmonic, factors may be used mentally for getting a bearing, or even for doing better than that, by dividing the lower of adjacent frequencies read, into the higher frequency read, to ascertain the harmonic order of either. Third harmonic divided into fourth harmonic, for instance, will give a ratio of 1.33.

give a ratio of 1.33. Probably the harmonics keep right on going, but this is a theoretical aspect, like that of radio waves, once transmitted, never ceasing to travel their way throughout eternity. Try to pick up a radio wave sent out only yesterday. So try to use a very high harmonic order on a plain receiver. For use with receivers, where high-order harmonics are to be relied on, the oscillator should be made to generate rich harmonics, usually accomplished by having a grid current type oscillator, or an overbiased oscillator operating at the negative extreme near cutoff. And as this may not be enough, an amplifier stage is now becoming very popular, especially as it also adds still another advantage: further removal of the generator itself from the effect of the load (measured) circuit.

adds still another advantage: turther removal of the generator itself from the effect of the load (measured) circuit. If the receiver is oscillatory the harmonics of the calibrated generator can be detected readily, even into orders of the hundreds. The Bureau of Standards, in reference to its harmonic circular on the frequency transmissions, quite casually mentions the use of a 50th harmonics and indeed orders well up in the hundreds are used, especially when mechanical systems serve as standards that can be

counted directly, and the operation is from such a low frequency to produce radio frequencies, harmonically. To get near radio frequencies the minimum harmonic would be about the 100th, and you see mention of the 287th harmonic, 295th harmonic, etc., in special treatises on acoustical frequency multiplication for radio use.

#### **Frequency Stability**

Where harmonics are to be used, especially to a high order, the value of frequency stability becomes more pronounced, not because the percentage accuracy changes, for, as pointed out, the same percentage prevails throughout, but because the instability makes the spotting of the unknown frequency more difficult. If something that changes a little at a low frequency is multiplied, so that the change is increased exactly in the same proportion, these changes can be detected sharply at the higher fre-quencies being measured, though not at the original fundamental low frequencies.

The introduction of some special form of stabilization is therefore valuable in any generator of the harmonic type. Fortunately, if the tickler is made larger than for ordinary purposes, and the tickler is overcoupled to the grid circuit, the stability improves. This follows from the fact that the stability is best when the coupling is unity. It also follows from the fact that the larger the tickler, the closer does it become to being a choke that actually stops oscillation. course a tickler so greatly oversized would be reduced in its inductance until there was oscillation at the highest fre-quency intended. Just a few turns off often restores this condition of all-per-vading oscillation. Then the tickler does continue to eat as a damper on higher continue to act as a damper on higher frequencies of any band, but this is the very region in which the circuit tends to be most oscillatory anyway, and therefore the amplitude-levelling effect is aided.

#### Amplitude Stability is Frequency Stability

That effect is the equivalent of stability. That is, if the amplitude is constant over the tuning range, the generator is stable. The constant amplitude was referred to indirectly in preceding remarks, where the plate current was read to determine really that amplitude in relative terms. The generator itself was used as a vacuum-tube voltmeter, uncalibrated, however, being merely a relatively in-dicator. Calibration could be introduced, but it would not serve much purpose. Measured amplitudes of fierce oscillators —Hartley type with 56 or similar tube— with tight coupling, at low frequencies showed amplitudes exceeding 100 volts. Small battery-operated generators de veloped amplitudes of 20 volts or so. I Ĩt is quite possible in a fierce generator to have more grid current flowing than plate current.

The leak-condenser hookup is itself a stabilizing agency, particularly over the lower frequencies of tuning, that is, when much of the tuning capacity is in cir-cuit. Near the minimum-capacity end there is a sharp rise in amplitude, usually, then after that, toward actual minimum, perhaps a drop. It is easy to explain the drop as due to insufficient capacity. Any one who has experimented much with signal generators or oscillators in general must have experienced the utter instability when the capacity across a coil becomes almost too low to support oscillation.

#### "Ideal Coil" Not Needed

Without capacity there can be no oscillation. With too little capacity there will be wobbly oscillation. So a ready means of introducing stability is to insert a trimming condenser of the airdielectric type, of sufficient capacity to prevent any position of the main tuning condenser resulting in less than that minimum capacity which is consistent with stability.

In nearly all discussions of coils for oscillators in general the statement is made that stability is served when the coil is as close as possible to the so-called "ideal coil." That does not seem to agree at all with experimental find-If we consider the oscillator as ings. something that has a varying resistance, as revealed from the curvature of the characteristic, we can see that the thing to seek is some means of straightening out this characteristic as best we can. Even the straight line is not inconsistent with the presence of harmonics, because harmonics usually will be generated even during part of the negative cycle, due to attraction by the grid of electrons from the cathode, resulting in the flow of grid current. The heater type tubes in gen-eral will draw grid current when the negative bias is 0.4 volt or less, and battery-operated tubes behave lkewise, the grid-current flow depending a lot on the type of filament used. In general, even if the grid is half a volt negative, there will be grid current. So besides grid current during the positive cycle, there is some during part of the negative cycle, and most particularly if the plate voltage is low.

#### **Chokes Spell Instability**

The coil construction need not be given special attention on account of these grid-current facts, but at least the coil should be regarded as something that may be used as a possible basis of levelling the amplitude. It should seem rea-sonable to all that if there is a sharp increase in oscillation intensity or amplitude at the higher frequencies of tuning, that a corrective would be to construct a coil that has sufficient radio-frequency resistance to establish an amplitude no greater at the higher than at the lower frequencies of any one band. In the final analysis, all systems of stabilization are based on taking away something from the generator. That something is the excess amplitude. The tickler so large that it is nearly a choke is merely an example of an indirect way of introducing reflected radio-frequency resistance in the grid coil. So the secondary might be wound of fine enough wire to establish the desired end. The coil that would serve such a purpose would be far from the "ideal coil"—very far. Radio-frequency series chokes, in gen-

eral, are upsetting agencies, and therefore work against stability. They are frequently used in amateur transmitters, but the circuit is thereby made more unstable, and crystal control must be relied on to produce legally required stability. Resistors and condensers, on the other hand, are stabilizing agencies, especially resistors, and a circuit can be sensibly stabilized simply by putting the proper value of series resistance in the plate leg, although this increases the decrement and also of course reduces the output generally. That is, the output for all generated frequencies is more nearly alike, but for every frequency is less than what it would be were the resistor not there.

#### The "Clean" Beat

Adjustment of the grid condenser is another way of aiding stability, although a critical one, and should be used preferably with a large resistance leak.

Stability usually is best when a beat at the highest or near the highest frequency received is "clean." Rough growls de-Rough growls denote instability.

This rough growl at the higher frequencies of any band is sometimes ex-

perienced when a very high value grid leak is used for producing modulation by the grid-blocking method. The resistance is a damper on the circuit and the condenser across the resistor is not large enough to reduce the impedance of the leak to a low enough value. Also the audio-frequency oscillation, or modula-tion, due to grid blocking is itself very unstable, and output meter readings follow somewhat the pattern of complex speech and musical modulation. The needle keeps wobbling about a great deal.

That is why separate modulator tubes are preferred, hence neon tubes, or regular radio tubes, are used for modulation, in the absence of the hum which suf-fices for modulation in a generator operated with a.c. on the plate. This type of generator is entirely satisfactory, us-This type or batteries. The neon tube on d.c. or batteries. The neon tube is in cir-cuit all the time, but on a.c. does not oscillate, unless connected so that the r-f tube's plate current contributes suf-ficiently to the potential. Then the inficiently to the potential. Then the in-verse rectification of the r-f oscillator supplies the neon tube with d.c. and it oscillates even on a.c., but the percentage modulation is small compared to the hum modulation, and besides the tone itself is more obscure.

So it is good practice to have a generator that has an amplifier stage, and likewise one that has a separate modulator tube, the last requirement being met of course even if the "single tube" used consists of two tubes in one envelope, such as the pentagrid tube commonly applied to conversion practice.

#### Why Does It Start?

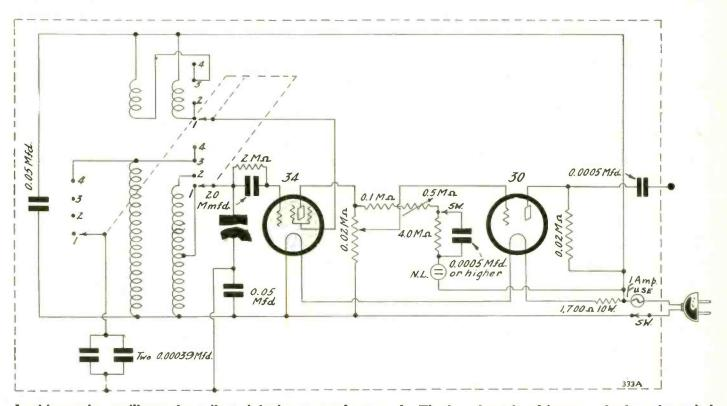
In connection with signal generators, in fact all oscillators, it is interesting to note that the reason why they continue to oscillate is well known, but the reato oscillate is well known, but the rea-son why they start to oscillate is not known. Such a distinguished authority as E. B. Moullin, reader in engineering science in the University of Oxford, has occasion in his book, "Radio Frequency Measurements," to bring up the subject of the starting of oscillations, but ducks the explanation. For instance dealing the explanation. For instance, dealing with a tuned-plate oscillator having grid coil coupled inductively to a plate coil, L, he says: "Now suppose that from some random cause the current through L has a small rate of decrease; this rate of decrease will cause the anode current to increase and also will induce an e.m.f. in the grid circuit." This was the time for the mathematical

expression of the cause of the starting of oscillation, and yet the author said of oscillation, and yet the author said that the current change through L was due to "some random cause." Random indeed! Daily practice all over the world, infallible starting, one of the most re-liable agencies on earth, and yet "some random cause!" John F. Rider, in his latest book, "Ser-vicing Superheterodynes," treats of the cause of starting of oscillations, pro-

cause of starting of oscillations, pro-ceeding on the basis that since the oscillations are known to start, and since the emission from the cathode is the beginning of operation, the starting is due to a "flick" from the cathode electrons act-ing upon the grid circuit or the tuned circuit. This is undoubtedly true, although it gives a sequence and is not an explanation of why oscillations begin. It must be possible to describe the action in some mathematical manner before the reason for the starting of oscillation can be understood and appreciated. Rider's method of giving the service man some idea of what takes place, and stating the sequence, is excellent, but the se-quence applies to amplification and de-tection as well as to generation. The mystery of the starting of oscillation is more penetrating than a sequence, and seems to have confounded everybody. (Continued on next page)

## Using the Same Scale for Two Bands and Achieving Accuracy

Theoretical and construction data on three types of signal generators were presented in the September 15th and 22nd issues. These circuits were the 333 and 333-A, switch type, using fundamentals, the A designating merely the addition of an amplifier stage; the 334 and 334-A, an harmonic type, with airplane dial; and the 335, a small harmonic type. Archi-tectural diagrams were printed, except for the 334-A, which is shown thus on the front cover this week. With the discussion of the 333-A herewith and some data on the 334-A on another page of this issue, the series of articles on these generators is completed. - Editor.



In this service oscillator the coil at right is accurately tapped. The broadcast band is covered when the switch picks up the full inductance. Frequencies are three times as high when the condenser is switched to the tap, for the inductance between tap and line is one-ninth the total. The same scale is used for both bands.

**I** T will be noted that the grid leak is 2.0 meg. and the grid condenser 20 mmfd. Actually, the grid condenser is adjusted to the right value. A station is tuned in on 1,600 to 1,300 kc, whatever is conveniently obtainable, the switch set for the broadcast band, and the dial reading noted. If a small air-dielectric condenser is used for grid con-denser (a midget model of, say, 25 mmfd.) should the frequency read too high the grid condenser capacity is decreased, and if the frequency reads too low the grid condenser capacity is increased. Then when the capa-

city is just right the coincidence of dial scale to generated frequency will be just right. Also the whole scale will track the generator, because the series condenser (0.05 mfd.) plays no part in determining the settings, being too large in respect to the capacity of the tuning condenser at maximum (about 100 times larger).

#### Improvised Condenser

If no air-dielectric condenser is used, the same result may be attained by using in-sulated hookup wire. Take an 8-inch length,

bend it back on itself at the center, and twist the two 4-inch legs around each other in twisted-pair fashion. Make the twist exceedingly tight. Then snip the loop at the ceedingly tight. joined end and turn back one of these ends a bit, to avoid possibility of one bare end touching the other. The free other ends are used for connection across the leak. The two wires serve as leads of the condenser, with capacity greater than needed, so fre-quencies will read too high, but the wire is untwisted, just the barest bit at a time, until

#### (Continued on next page)

#### What Makes a **Generator Start Oscillating?**

(Continued from preceding page) When the great Moullin has to gloss over the reason three or four times in one of the outstanding books in radio you can bet all you've got that the mystery is as deep as any in a baffling detective story. And yet when the answer is known it will be simple enough, in all probability.

Perhaps the explanation will run something in this line:

circuit is established with the intention of producing oscillations, the constants, voltages, and "sense" are right. When the cathode is made to emit electrons, and the plate current starts to flow, the plate circuit is a conductive continuity and the grid circuit is sensibly open, but a tuned circuit is there located. Since the plate current is flowing through a coil there is at once created an electromagnetic field, because whenever any current, even direct current, flows current, even direct current, through a wire, electro-magnetism re-sults. The plate winding is inductively related to the tuned secondary, hence the tuned secondary controls the frequency of the electro-magnetism, or endows it with a frequency, and at the same time receives from this new periodic field a series of impulses. The consequent grid voltage changes are therefore in step with the plate-current changes.

Therefore the grid circuit is excited by

www.americanradiohistory.com

alternating voltage and once an excited is kept in a state of excitement by the constant recurrence of the imfrom the plate circuit source is sufficient to overcome the grid circuit losses, and therefore the instant that the plate-circuit trigger first acts on the open grid circuit, the grid circuit becomes closed, a conductive continuity, usually accom-panied by flow of grid current. The re-sistance of the grid circuit to radio frequencies becomes negative so soon as oscillation begins, or first the negative condition arises and then the oscillation starts. Negative resistance is necessary for production of oscillation.

3550

3600 83

005

067

091



3050

\_L'66 0108

- 8'66

- 6'66

5.66 5108

.9.66

(Continued from preceding page) coincidence is perfect. In untwisting wires, flare them out, so the capacity effect of the unwound part will be practically nil. When the right capacity is established snip off the excess or untwisted wire. If this snipping reduces the capacity a bit, turn the remaining used wire back on itself just a trifle to rectify the condition.

This adjustment makes the tuning ratio just right for the broadcast band and for the intermediate band. Then for the lowestfrequency band, though the ratio is off, it may be corrected in the manner already explained.

#### **Smaller Neon Tube**

The inductance of the broadcast-band secondary is 230 microhenries and the tap is located at 25.55 microhenries from the ground end. As the capacities are the same at all positions for either broadcast or highfrequency use, the same broadcast scale multiplied by 3 serves accurately, for the frequency is inversely proportionate to the square of the capacity.

The high-frequency inductance was selected on the basis of so much of the broadcast band between 540 and 1,620 kc, a ratio of 3, and the square of three, 3 being nine, the required inductance is one-ninth as much for the higher frequencies than for the broadcast band (230/9=25.55).

It is necessary that the same capacity ratios prevail, maximum to minimum, in fact. in infinite comparison of different possible values along the scale must jibe, as well as the same absolute values prevail at all equal points, considering the repetition of the tun-ing. Therefore the inductance has nothing whatever to do with the ratios, except as to the difference in distributed capacity between one coil and another. The inductance shares with the capacity the establishment of the frequency, but the coincidence of scale and condenser setting for the second use, tripled frequencies, is a capacity affair. So if the coils purposely are made so that the dis-tributed capacities are practically the same for both uses, the duplication is not difficult. Otherwise it would be necessary to have the inductances just right, and to trim each separate secondary with a separate small condenser.

The same scale is used for the Model 333 as for the Model 333A, as the addition of the amplifier tube in the second instance does not affect the generator proper. Moreover, instead of the candelabra type neon tube being used for audio oscillator, a smaller sized tube, which can be suspended on its pigtails, is used. The intensity of the audio note is just as great. In fact, a quarter-watt tube is plenty, for such is what the pigtail type is.

#### **Insuring Modulation**

However, there may not be any association unless the neon built is of the type However, there may not be any audio without limiting resistor built in. reason is that the condenser ought to be across the resistor, and if the resistor is built in, one of the resistor terminals is inacces-sible for this purpose. Hence an independent and external limiting resistor is used (4.0 meg). With 0.0005 mfd, the note is around 2,000 cycles, provided not too much current flows in the plate-to-negative filament circuit, but the note can be changed by capacity

#### See to Enough Tickler

In some instances there might not be any r-f oscillation in the low-frequency range. This would be due either to too small a tickler or to loose coupling. A normal sized tickler would have to be not more than oneeighth inch from secondary, measured from center of coils along the axial length. Extra tickler, without alteration of the physical position, may be supplied by connecting a 400-turn honeycomb coil in series with any present tickler, and putting it on the same form, as can be done with an 8/32 screw, as the form is threaded through the core. The commercial type coils have close enough coupling to insure oscillation.

By having two escutcheons, one on each side of the knob that directly turns the condenser shaft, with two pointers on each escutcheon, four different scales may be read. The frequencies bear numbers that read on the horizontal when the above scale is used with escutcheons that have the pointers indicating to left and right. An index on the coil switch discloses which band is being used. However, for the low frequencies the same switch stop takes care of the wavelength range and also the frequency range. That is, the frequencies generated are the same, but in one instance they are calibrated in kilocycles and

COPYRIGHT 1934

MANUFACTURED IN U.S.A

HERMAN BERNARD

MODEL 333

950

280

900 850 800

220 230 240 250 260 270

210

in the other in equivalent wavelengths in meters.

## wo Almost the price of

Radio World is \$6.00 a year (52 issues). Read the following Combination Offers for Radio World and other worth-while publications for one full year on each offer.

- RADIO WORLD and SHORT-WAVE CRAFT, \$7.00. RADIO WORLD and POPULAR SCIENCE MONTHLY \$6.50. RADIO WORLD and RADIO-CRAFT (monthly, 12 issues) \$6.50. RADIO WORLD and RADIO INDEX (monthly, 10 issues), stations, programs, etc., \$6.35. RADIO WORLD and RADIO (monthly, 12 issues; Short Wave and Experimental) \$6.60. RADIO WORLD and EVERYDAY SCIENCE AND MECHANICS (monthly) \$6.50. RADIO WORLD and RADIO LOG AND LORE. Bi-monthly; 5 issues. Full station lists, cross indexed etc. \$6.25.

indexed, etc., \$6.25. RADIO WORLD and AMERICAN BOY - YOUTH'S COMPANION (monthly, 12 issues; popular RADIO WORLD and AMERICAN BOY - YOUTH'S COMPANION ( magazine) \$6.50.
RADIO WORLD and BOYS' LIFE (monthly, 12 issues) \$6.50.
RADIO WORLD and MOTION PICTURE MAGAZINE (monthly) \$6.50.
RADIO WORLD and SCREENLAND (monthly) \$6.50.
RADIO WORLD and SILVER SCREEN (monthly) \$6.50.
RADIO WORLD and OUTDOOR LIFE (monthly) \$6.50.
RADIO WORLD and THE PATHFINDER (weekly) \$6.25.
RADIO WORLD and TRUE STORY (monthly) \$6.50.
RADIO WORLD and TRUE STORY (monthly) \$6.50.

Select any one of these magazines and get it for an entire year by sending in a year's subscription for RADIO WORLD at the regular price, \$6.00 plus a small additional amount, per quotations above. Put a cross in the square next to the magazine of your choice, in the above list, fill out the coupon below, and mail the quoted price by check, money order or stamps to RADIO WORLD, 145 Weat 45th Street, New York, N. Y. (Add \$1.50 for extra foreign or Canadian postage for both publications.)

| Cour 1 | Name  | DOUBLE            |
|--------|---|-------------------|
|        |   | VALUE!            |
| City   | State   |                   |
|        | renewing an existing or expiring subscription for RADIO WORLD, please put | a cross in square |

☐ If renewing an existing or expiring subscription for other magazines, please put a cross in square at the beginning of this sentence.

RADIO WORLD, 145 West 45th Street, New York. (Just East of Broadway)

RADIO WORLD

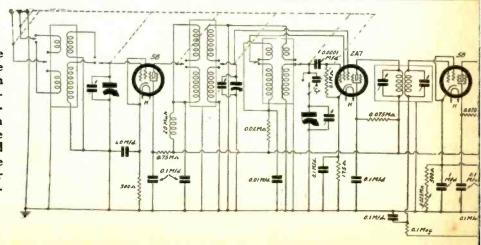
September 29, 1934

# WORLD'S SHORT-WAV AND POLICE STA

[The numbers to right of calls are frequencies in kilocycles. To frequency in kilocycles to wavelength

| Alexain   |                    | Deserved   |                     | Mozambique                  |                          |
|---|--------------------|--|---------------------|-----------------------------|--------------------------|
| Algeria   | 1118               | Denmark<br>BlaavandOXB                           | 1622                | Lourenco Marques .CR7AA     | 3543                     |
| Constantine   | 6667               | LyngbyOZP  | 1595                |                             |                          |
| Argentina   |                    | SkamlebakOXY                                     | 6060, 6070, 9520    | Netherlands                 | 11730, 17775             |
| Buenos AiresLSN   | 9990               | Dominican Repu                                   | 1.1.                | Huizen PHI<br>Hilversum PCJ | 9590                     |
| Buenos Aires LU5CZ  | 7080               | Santo Domingo HIIA                               | 6280                | KootwijkPGD                 | 6020, 6025, 6030         |
| Monte Grande LSX  | 10350              | Santo DomingoHIZ                                 | 6320                |                             |                          |
| Australia   |                    | Santo DomingoHIX                                 | 6000, 5953          | Netherland Indi             | a                        |
| Australia   | 3080, 6010, 11710  |  |                     | BandoengPKIWK               | 6120                     |
|   | 11880, 12482,      | Ecuador  |                     | BandoengPLV                 | 3190, 3186<br>3183, 5170 |
|   | 15310-Reserved     | GuayaquilBC2RL                                   | 6676                | BandoengPMY<br>Batavia      | 2383, 6120, 9540,        |
| LyndhurstVE3LR  | 9580, 15230, 21540 | Quito HCJB                                       | 4110<br>6620        | Datavia                     | 9550, 9580, 11770,       |
| Melbourne   | 9510               | RiobambaPRADO                                    | 8020                |                             | 860, 15150,              |
| SydneyVKZME   | 9590               | Federated Malay                                  |                     |                             | 15300                    |
| SydneyVLK   | 10525              | Kuala Lumpur VSZAB                               | 6000                | Cheribon                    | 1615                     |
| Austria   |                    | Kuala Lumpur ZGE                                 | 6135                | MakassarPNI                 | 8760                     |
|   | (072               | France   |                     | Malang                      | 1570                     |
| ViennaOER8<br>OER3  | 6072<br>11801      | ParisColonial                                    | 0585, 11845, 11880, | Semerang                    | 4370                     |
| UERS  | 11801              | Radio  | 11905               | Soerabaya                   | 6040                     |
| Belgian Congo   |                    | ParisFLA   | 11710, 11720,       | New Zealand                 |                          |
| ButaOQT   | 6030               | Paris  | 17765, 11905,       | ChristchurchZL3ZC           | 6000                     |
| BasankusuOQU  | 6120               |  | 15243, 15295,       | WellingtonZL2ZX             | 6060                     |
| Belgium   |                    |  | 21490               |                             |                          |
| RussyledeORK  | 10330              | FYB  | 10578               | Nicaragua<br>VNCPC          | 6664                     |
|   | 10000              | French Indo-Ch                                   | ina                 | GranadaYNGRG<br>ManaguaYNA  | 6035, 11890              |
| Bolivia   |                    | Saigon F3ICD                                     | 11780               | Mallagua                    | 0000, 11890              |
| La Paz CP5  | 6080, 9120         | Saigon   | 6116                | Norway                      |                          |
| Brazil  |                    |  |                     | JeloyLCL                    | 6990                     |
| Marapicu PSK  | 8185               | Germany  | 05.00               | JeloyLCN                    | 7835                     |
| Rio de Janeiro PRA3   | 8186               | Konigswusterhausen DJA                           | 0560 15200          | JeloyLCO                    | 13980                    |
|   |                    | Konigswusterhausen DJB<br>Konigswusterhausen DJC | 6020                | Peru                        |                          |
| Canada<br>VECOV   | 6090               | Konigswusterhausen DJD                           | 11760               | OA4B                        | 7160                     |
| Bowmanville, OntVE9GW<br>Calgary  | 6030               | Konigswusterhausen DJE                           | 17760               | OCN                         | 6235                     |
| Halifax, N. S VE9HX   | 6110               | Konigswusterhausen DJL                           | 15110               | Philippine Island           | 4                        |
| Montreal One VE9DN  | 6005               | 6.11.6   |                     | Manila                      | 6140, 9570, 11840        |
| Montreal, Que. VE9DR<br>St. John, N. B. VE9BJ<br>Vancouver, B. C. VE9CS | 6005               | Gold Coast<br>Takoradi                           | 6080                | Poland                      | 0140, 2570, 11040        |
| St. John, N. B. VE9BJ   | 6090               | Takoraut   | 0000                | - Olana                     | 6140, 11740-             |
| Vancouver, B. C VE9CS   | 6070               | Honduras   |                     |                             | Reserved                 |
| Winnipeg, Man CIRO  |                    | Tegucigalpa HRB                                  | 6005, 11740         | Posen                       | 9493, 9570               |
| Winnipeg, Man, VE9DR  | 11720              | Hungary  |                     | Warsaw                      | 15275, 6115, 17780,      |
| Winnipeg, Man VE9JR   | 11715              | Budapest   | 4165                |                             | 21480                    |
| (Private experimenta  | 1620               | Szekesfehervar HAS3                              | 15370               | Portugal                    |                          |
| ations)   | 1020               | Szekesfehervar HAS5                              | 17130               | LisbonCTIAA                 | .9600, 15350             |
| China   |                    | India  |                     | Lisbon CTICT                | 3750, 12229              |
| ShanghaiXGBA  | 21550              | India  | 15290, 15160-       | Reunion                     |                          |
| ShanghaiXGBD  | 95 <b>79</b>       |  | Reserved            | St. Denis                   | 6000                     |
| Colombia  |                    | BombayVUB  | 9565                |                             | 0000                     |
| Barranquilla  | 6425               | CalcuttaVUC                                      | 6110, 9575, 11870   | Rumania                     |                          |
| Barranguilla  | 6450               | Irac   |                     | BucharestYOI                | 6000                     |
| BogotaHIJABD  | 7400               | BaghdadYID                                       | 13410               | Russia                      |                          |
| BogotaHJ3ABF  | 6250               | Italy  |                     | KharbarovskRWI5             | 4270, 4273               |
| BogotaIIJ3ABI   | 6045               | Rome   | 11811               | MoscowRNE                   | 12000                    |
| BogotaHKE   | 7220               | Rome12RO   | 3750                | Moscow                      | 6000                     |
| Cali  | 6480<br>6116       | Japan  |                     | Moscow                      | 6630                     |
| CartagenaHJIABD   | 0110               | TokioJYS   | 9840                | Moscow                      | 6610                     |
| Costa Rica  |                    |  | 6100, 11800, 9550   | Moscow                      | 6610                     |
| Manizales   | 7210               |  | -Reserved           | TachkentRRRR                | 11740                    |
| Medellin  | 5952               | Kenya  |                     | Spain                       |                          |
| CartagoTIRA   | 6080, 9590         | NairobiVQ7LO                                     | 6060                | Madrid EARIIO               | 6976                     |
| San JoseTITR  | 11790              | Madagascar                                       |                     | Madrid EAQ                  | 6045, 6110, 6070         |
| Cuba  |                    | TanariveFIQA                                     | 5690                | Madrid                      | 9545, 9860, 11810        |
| Habana  | 6005, 6040         |  | 0070                | Aran'uez                    | 15265, 19720             |
| CCC   | 6010               | Mexico CityXETE                                  | 9600                | Barcelona ESJ25             | 6000                     |
|   |                    |  |                     |                             |                          |
| Czechoslovakia  | 5145               | Morocco (Frenc<br>RabatCNR                       | (h)<br>8035, 12830  | Singer Straits Settlemen    |                          |
| PragueOKIMPT  | 2142               | Acabat   | 0000, 12000         | Singapore ZHI               | 6012                     |
|   |                    |  |                     |                             | and the second second    |

The 8-tube circuit shown herewith is one for covering the broadcast band and the principal short-wave band for program enjoyment. The theory and some practical assistance in constructing the receiver were presented last week in an article by Leonard J. Faulkner. The values of the main constants that would not be known without such disclosure are printed on the diagram. The other constants are standard, as found in commercial apparatus.



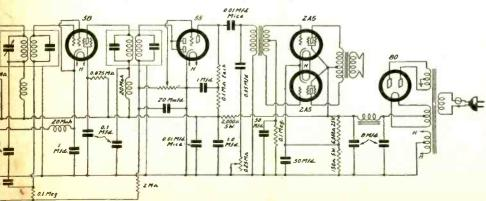
www.americanradiohistory.com

September 29, 1934

# **E BROADCASTING TIONS BY COUNTRIES**

reduce to megacycles, move point three places to left. To change in meters, consult table on Page 17.]

|      | <b>C</b> 1        |                    | 17                       |                    | North Carolina                  |                    |
|------|-------------------|--------------------|--------------------------|--------------------|---------------------------------|--------------------|
|      | Sweden            |                    | Kansas                   | 0.150              | AshevilleWPFS                   | 2458               |
|      | KarlskronaSCJ     | 1530               | Chanute KGZF             | 2450               | Charlotte                       | 2458               |
| 44   | MotalaSASH        | 6065               | CoffeyvilleKGZP          | 2450               | charlotte                       | 5400               |
| 1    | Switzerland       |                    | TopekaKGZC               | 2422               | Ohio                            |                    |
| 1.1  | Prangins          | 9595               | WichitaKGPZ              | 2450               | Akron                           | 2458               |
| r .  | Prangins          | 7797               | Kentucky                 |                    | CincinnatiWKDU                  | 1712               |
| ε.   |                   |                    | LouisvilleWPDE           | 2442               | ClevelandWRDH                   | 2458               |
| 80   | PranginsHBQ       | 7444               | LouisvilleWPDE           | 2442               | ColumbusWPD1                    | 2430               |
| £    | Union of South A  | frica              | Louisiana                |                    | DaytonWPDM                      | 2430               |
|      | JohannesburgZTJ   | 6122               | Baton RougeKGPY          | 1567               | Mason                           | 6060               |
|      |                   |                    | New OrleansWPEK          | 2430               | ToledoWRDQ                      | 2470               |
|      | United Kingdom    | 1                  | ShreveportKGZQ           | 1712               | Youngstown                      | 2458               |
|      | DaventryGSA       | 6050               |                          |                    |                                 | +10                |
|      | DaventryGSB       | 9510               | Maryland                 |                    | Oklahoma                        |                    |
|      | DaventryGSC       | 11865              | BaltimoreWPFH            | 2414               | Oklahoma CityKGPH               | 2450               |
|      | Daventry          |                    |                          |                    | Tulsa                           | 2450               |
|      | DaventryGSF       | 15140              | (Dentable) Massachusetts | 1567               | Oregon                          |                    |
|      | DaventryGSG       | 17790              | (Portable)WPEV           | 1567               | Klamath FallsKGZH               | 2442               |
|      | DaventryGSH       | 21470              | ArlingtonWPED            |                    | PortlandKGPP                    | 2442               |
|      | RugbyGBC          | 8860               | Arlington                | 1712               | SalemKGZR                       | 2442               |
|      | RugbyGBD          | 4270               | BostonWEY                | 1558               |                                 |                    |
|      |                   |                    | BostonWIXAL              | 6040, 1525, 11790, | Newton SquareW3XAU              | (0(0 0=00)         |
|      | United States     |                    | Fairbauen                | 21460<br>1712      | PhiladelphiaWPDP                | 6060, 9590<br>2470 |
|      | Alebama           |                    | FairhavenWPFN            |                    | Pittshurgh                      |                    |
|      | Birmingham        | 2414               | FraminghamWMP            | 1567               | Pittsburgh                      | 1712               |
|      |                   |                    | MiddleboroWPET           | 1712               | PittsburghW8XK<br>ReadingWPFE   | 21540              |
|      | Arizona           |                    | LexingtonWPEL            | 1567               | SaxonburgW8XK                   | 2442               |
|      | PhoenixKGZ5       | 2430               | Millis WIXAZ             | 9570<br>1712       | Saronourg                       | 6140, 9570, 11870, |
|      | C 116 mil         |                    | Newton WPFA              |                    | Swarthmore WPFQ                 | 15210, 17780       |
|      | California        | 0414               | NorthamptonWPEW          | 1567               |                                 | 2470               |
|      | BakersfieldKGPS   | 2414               | SomervilleWPEH           | 1712               | Rhode Island                    |                    |
|      | BerkeleyKVP       | 1712               | Michigan                 |                    | East Providence WPEI            | 1712               |
|      | FresnoKGZA        | 2414               | Belle Island WCK         | 2414               | PawtucketWPFV                   | 2470               |
|      | PasadenaKGZB      | 1712               | DetroitWKDT              | 1558               | WoonsocketWPEM                  | 2470               |
|      | Los AngelesKGJX   | 1712               | DetroitWPDX              | 2414               | Tennessee                       |                    |
|      | San DiegoKGZD     | 2430               | East LansingWRDS         | 1567               | JohnsonWPFR                     | 2470               |
|      | San FranciscoKGPD | 2414               | FlintWPDF                | 2442               | KnoxvilleWPFO                   | 2470               |
|      | San JoseKGPM      | 2470               | Grand RapidsWPEB         | 2442               | MemphisWPEC                     | 2470               |
|      | Santa BarbaraKGZO | 2414               | Grosse Point WRDR        | 2414               |                                 | 2110               |
|      | TulareWPDA        | 2414               | Highland ParkWMO         | 2414               | BeaumontKGPL                    | 1710               |
|      | VallejoKGPG       | 2422               | LansingWPDL              | 2442               | Dellas WITDH                    | 1712               |
|      | Colorado          |                    | MuskegonWPFC             | 2442               | DallasWKDW                      | 1712               |
|      | DenverKGPZ        | 2442               | Saginaw WPES             | 2442               | El PasoKGZM                     | 2414               |
|      | DeliverRUL        | 6116               | Saginaw                  | 2372               | Houston KGZI<br>San AntonioKGZE | 1712               |
|      | Florida           |                    | Minnesota                |                    | WacoKGZE                        | 2506               |
|      | JacksonvilleWPFG  | 2442               | MinneapolisKGPB          | 2430               | Wichita FallsKGZL               | 1712               |
|      | Miami BeachW4XB   | 6040               | St. PaulWPDS             | 2430               |                                 | 1712               |
|      |                   |                    |                          |                    | Utah Utah                       |                    |
|      | Georgia           | 0414               | Missouri<br>KCDE         | 0140               | Salt Lake City KGPW             | 2470               |
|      | Atlanta WPDY      | 2414               | Kansas City              | 2442               | Washington                      |                    |
|      | ColumbusWPFI      | 2414               | St. LouisKGPC            | 1712               | Aberdeen                        | 2414               |
|      | Illinois          |                    | Nebraska                 |                    | Seattle                         | 2414               |
|      | ChicagoW9XA       | 6080, 11830, 17780 | OmahaKGPI                | 2470               | TacomaKGZN                      | 2414               |
|      | ChicagoWPDB       | 1712               |                          |                    |                                 |                    |
|      | ChicagoWPDC       | 1712               | New Jersey               |                    | Washington, D. (                |                    |
|      | ChicagoWPDD       | 1712               | Bound BrookW3XAL         | 6100, 17780        | NAA                             | 6120, 9550, 11730, |
|      | Downer's Grove    | 6100, 17780        | Bound Brook W3XL         | 17310              | WPDW                            | 15130, 21500       |
|      | Highland ParkWPFD | 2430               | HackensackWPFK           | 2430               |                                 | 2422               |
|      | Indiana           |                    | Toms RiverWPFF           | 2430               | West Virginia                   |                    |
| 1.17 | Fort WayneWPDZ    | 2470               | WayneW2XE                | 6120, 11830, 15270 | Charleston WPHI                 | 2490               |
|      | GaryWPFL          | 2470               | New York                 |                    | ClarksburgWPFP                  | 2414               |
|      | HammondWPFJ       | 1712               |                          | 0.00               | Wisconsin                       |                    |
|      | IndianapolisWMDZ  | 2442               | AuburnWPDN               | 2458               | Milwaukee WPDK                  | 2450               |
|      | KokomoWPDT        | 2470               | BuffaloWMJ               | 2422               |                                 |                    |
|      | RichmondWPDH      | 2442               | Mt. PleasantWPFW         | 2414               | Vatican City                    |                    |
|      |                   |                    | New YorkWPEE             | 2450               | HJV                             | 15120              |
|      | Iowa<br>RCOZ      | 2470               | New YorkWPEF             | 2450               | Venezuela                       |                    |
|      | Cedar Rapids      | 2470<br>2470       | New YorkWPEG             | 2458               | Caracas                         | 6110               |
|      | Davenport         |                    | Rochester WPDR           | 2450<br>15330      | CaracasVY3BC                    | 6150               |
|      | Des Moines        | 1543<br>2470       | Schenectady              | 9530               | Maracalbo VV2AM                 | 7200               |
|      | Des MoinesKGZG    | 2470               | Schenectady              | 2458               | MaracaiboYV5BMO                 | 6072               |
|      | Sioux CityKGPK    | P41A               | Synacuse WFEA            | 0C1 4              | MaracayYUR                      | 9175               |
| -    |                   |                    |                          |                    |                                 |                    |



The circuit is so arranged that either the Marconi type of grounded antenna or the doublet may be used. The line between the two posts to the right at the antenna position, if included as a shorting strap, as by inserting bare wire between the posts, makes the receiver of the type for a Marconi antenna. If this strap is removed the dual-high-potential connections for a doublet result, and a transmission line leadin may be included.

## Be An Harmonic Detective! Directions for Utilizing Multiples of Fundamentals for R-F and A-F Measurements

### By Lester C. Lasalle

T HE broadcasting stations now occupying the band, 540 to 1,600 kc, may be used as standards of frequency, particularly those stations operated on high power, and calibrations effectuated for any frequencies, audio or radio.

for any frequencies, audio or radio. For instance, it would be possible to make calibrations from a low audio frequency to, say, 100 mgc, just to state limits, although there is no limit. And yet the frequency standards are broadcasting stations within 540 to 1,600 kc.

These standards are satisfactory because required by law to keep within 50 cycles of the assigned carrier frequency. Some stations, larger ones to be sure, take special pains to achieve much greater constancy or accuracy. A dozen or more stations are operating under controls assuring accuracy to 5 parts in 1,000,000.

1,000,000. The Bureau of Standards transmits 5,000 kc at an accuracy of 1 part in 5,000,000, if anybody needs that degree of accuracy for the type of work about to be discussed. That is a handy station to tune in—WWV, Beltsville, Md.—on the air every Tuesday, except legal holidays, continuously from noon to 2 p.m. and from 10 p.m. to midnight, EST.

#### **Precision Requirements**

The very simplest use of any standard frequency is to calibrate against it some low-frequency generator. Then harmonics of the generator or oscillator will mix with the incoming signal in a receiver tuned to the standard of frequency, and the resultant beat can be heard. The two frequencies—standard and harmonic of generator—are exactly the same when the note is reduced t o zero. If there is no modulation the zero-beating is facilitated, for if there is modulation, the note of modulation will mask the zero beat. Yet for any low frequency of modulation, say the 60 cycles of the line, the difference is immaterial between presence or absence of modulation, since zero beating in fact requires precision adjustment not possible easily without precision vernier control, and differences of 50 cycles or so pass for zero in practice. Moreover, 50 cycles out of any frequency in the broadcast band is within the legal limit of deviation, or, the constancy of the standard is not required to be greater than 50 cycles, and it therefore becomes of lesser importance to get closer to zero beat than 50 cycles. However, if one of the better-grade stations is used, that prides itself on the accuracy of its transmission to 5 parts in a million, the extra closeness may be utilized, but only if the calibration is communicated to something that will reveal the closeness. If the object is to have a frequency-calibrated dial, a very large dial would be needed. If the results are to be communicated to curve-sheets, then very large curve-sheets would be required.

#### How to Calibrate

Therefore the first fact to be fully understood is that a generator of relatively low frequencies will produce harmonics, and these harmonics will beat with standards that are higher in frequency.

Let us take as an example the familiar case of having a generator the frequencies of which are unknown, except in the wide sense that they are lower than the frequencies of the standards we shall use. How may we calibrate that generator?

First, we must have a receiver. Preferably it should be of the tuned-radio-frequency type, say, with four tuned stages, to support selectivity at the high-frequency end. If the set is a superheterodyne the harmonics in the local oscillator of the receiver should be suppressed as much as possible, and negative semi-fixed or fixed bias used, not grid leak and condenser.

#### **Completely Calibrate Receiver**

The frequencies tuned in on the receiver must be known. It is advisable completely to calibrate the receiver itself. This may be done by obtaining the call letters of the stations tuned in, looking up the frequencies in some reference source, or even in the local newspapers, if by chance they print even the frequencies of all the locals, and then marking the dial of the set, or running a curve, frequencies against dial settings.

Once this frequency calibration of the receiver has been made, and it may be augmented by interpolation from a curve, any fundamental of the low-frequency generator may be approximated by noting the frequency at which a response is obtained in the receiver, leaving the oscillator untouched, and tuning the receiver until the next response is obtained. The two frequencies of response in the receiver are noted, the lesser subtracted from the greater, and the difference is the fundamental frequency of the generator. Theoretically this method is flawless. In practice it is not safe to rely on it except for approximation, because the most accurate way of checking is by means of beats, and here if we encounter any beats that are accidental ones, and being accidental they might be more confusing than helpful.

#### We Get Our Bearings

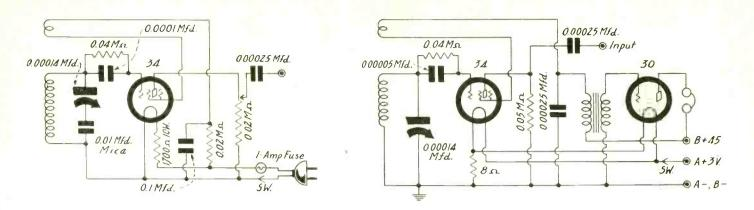
Thus if we set the generator at the extreme low frequency, and get a response at 800 kc and another at 900 kc, we know that the fundamental of the generator is 100 kc, approximately. In calibration we are keenly alert for differences of 1 kc even in this range, indeed half or quarter a kilocycle, and less, and it might be hard to decide from the test now discussed if the fundamental of the generator was 100, 100.25, 100.5 etc., kc, as that much error would be expected, but at least we have gotten our bearings, and the details of exact measurement can be applied as they are ascertained.

However, it is not well to proceed far without knowing what is taking place, that is, knowing the reason as well as the result.

that is, knowing the reason as well as the result. We know that if a generator is working on a certain frequency, F, that it will generate frequencies that are integral multiples of F, and which may be called F2, F3, F4, etc., representing the second, third and fourth harmonics, etc., of F. If F is 100 kc, then the harmonics in the noted range are F2=200, F3=300, F4=400 kc, etc. Therefore the ascending and descending order of consecutive harmonics are 100 kc apart. When we strike the broadcast band, using the 100 kc fundamental, we shall

When we strike the broadcast band, using the 100 kc fundamental, we shall find near the low-frequency end of the receiver a response at what is 600 kc resonant frequency in the set, the sixth harmonic of 100 kc. We could not reach the 500 kc setting for the fifth harmonic because the set does not tune that low. But the sixth harmonic is there. At first it is just a response to us, because we don't know a thing about the low-frequency generator. But when we turn the set to other frequencies (this time in only one possible direction, to higher

|                      | TABLE I<br>For Calibration of Low-Frequency Oscillator                     |  |  |   |   |  |   |   |   |   |  |   |  |  |   |   |   |  |  |
|----------------------|--|--|--|---|---|--|---|---|---|---|--|---|--|--|---|---|---|--|--|
| H                    | represe  | ents th  | e harn   | n <mark>onic</mark> (   | order o   | of the   | test  | oscillator                                |   |   |  | uency   | to the   | right  | of it t   | hat be  | ats wit   | h the  | station  |
| 77                   |  |  |  |   |   |  |   | treq                                      | uency   |   | nne.   |   |  |  |   |   |   |  |  |
| H<br>123456789<br>10 | 570<br>285<br>190<br>142.5<br>114<br>95<br>81.428<br>71.25<br>63.333<br>57 | 660<br>330<br>220<br>165<br>132<br>110<br>94.286<br>82.5<br>73.333<br>66 | 710<br>355<br>236.666<br>175.5<br>142<br>118.333<br>101.428<br>88.75<br>78.888<br>71 | 760<br>380<br>255<br>190<br>152<br>126.666<br>108.571<br>95<br>84.444<br>76 | 810<br>405<br>270<br>202.5<br>162<br>135<br>115.714<br>101.25<br>90<br>81 | 860<br>430<br>286.666<br>215<br>172<br>143.333<br>122.857<br>107.5<br>95.555<br>86 | 940<br>470<br>313.333<br>235<br>188<br>156.666<br>134.286<br>117.5<br>104.444<br>94 | 295<br>236<br>196.666<br>168.555<br>147.5 | 1250<br>625<br>416.666<br>312.5<br>250<br>208.333<br>178.555<br>156.25<br>138.88<br>125 | H<br>11<br>12<br>13<br>14<br>15<br>16<br>17<br>18<br>19<br>20 | 51.818<br>47.5<br>43.869<br>42.142<br>38<br>35.625<br>33.529<br>31.667<br>30<br>28.5 | 60<br>55<br>50.769<br>47.142<br>44<br>41.25<br>38.823<br>36.667<br>34.736<br>33 | 64.545<br>59.167<br>54.615<br>50.714<br>47.333<br>44.375<br>41.765<br>39.444<br>37.368<br>35.5 | 69.091<br>63.333<br>58.462<br>54.286<br>50.667<br>47.5<br>44.706<br>42.222<br>40<br>38 | 73.636<br>67.5<br>62.308<br>57.857<br>54<br>50.63<br>47.647<br>45<br>42.632<br>40.5 | 78.182<br>71.667<br>66.154<br>61.428<br>57.333<br>53.75<br>50.588<br>47.778<br>45.263<br>43 | 85.455<br>78.333<br>72.308<br>67.143<br>62.667<br>58.75<br>55.294<br>52.222<br>49.474<br>47 | 107.273<br>98.333<br>90.762<br>84.278<br>78.667<br>73.75<br>69.412<br>65.556<br>62.105<br>59 | 113.635<br>104.167<br>96.154<br>89.278<br>83.333<br>78.75<br>73.529<br>69.44<br>65.789<br>62.5 |



Harmonics are generated by all vacuum-tube oscillators, particularly circuits of the leak-condenser type, when grid current flows. Oscillation results in sending out a radio-frequency and its harmonics (circuit at left), but an oscillating receiver may be used (at right) for heterodyne reception.

frequencies), we get a response at 700 kc, another at 800 kc etc.

#### The Rule Stated

These are due to the seventh and eighth harmonics, because so soon as we noted that the responses were 100 kc apart on the set (generator unmolested) we knew approximately the fundamental of the generator. Therefore we have the rule

A low-frequency generator at a fixed frequency will yield in a higher-frequency receiver responses separated in frequency by the frequency of the fundamental of the generator.

Also the corollary:

The frequency span between any two consecutive response points in the receiver (generator frequency not changed) is equal to the generator fundamental frequency.

As stated, this helpful information is not controlling but merely indicative. We want something sharper, closer, more accurate. And we have it.

Since we have established the approximate frequency for one setting of the generator, why not establish other ap-proximate frequencies? This we can do by exactly the same method. It is well to get the extreme frequencies first, for then the frequency ratio is known (by dividing the highest frequency by the lowest) and also the absolute difference in frequency between the extremes is known, which helps us when we are to apportion squares of a sheet of curvepaper (graph paper or plotting paper it is also called) if we desire to draw a curve. On one dimension frequencies are written in, on the other dial settings of numerical value. It is handy to use degrees of a circle, but dials that have such graduations are rare, and 0-100 or 100-0 will suffice.

So we have a broad view of what the frequency coverage is, and where the frequencies fall in respect to dial divisions, and we can now resort to harmonics of the generator to beat with actual stations, that is, standards. Note carefully that so far we have not used any par-ticular standards, except that standards were used for calibrating the receiver itself, but when the approximate curve for the generator was obtained, no standards were used. That is one reason why we had accuracy of only a second order. Here goes for first-rate accuracy.

#### Using Harmonics

Take any stations well receivable in your locality, favoring those well dis-tributed over the dial, meaning usually lower frequency stations. You can use harmonics now, on the indicative basis

of the first approximation, without any danger of being confused. Take any broadcasting station—say, one on 710 kc. If we divide 710 by consecutive numbers, we shall obtain smaller numbers, and if these smaller numbers represent fundathese smaller numbers represent funda-mentals, the divisors are the harmonic orders. For instance, divide 710 by 5. Answer, 142. Therefore at 142 kc funda-mental the fifth harmonic of that funda-mental will beat with 710 kc, since  $5 \times 142 = 710$ . Dividing by lower numbers gives us higher frequencies of fundamentals, since the reduction is less. Here we shall desire higher and lower values than 142 kc. And we shall go through the whole list of the local broadcasting stations, and divide their frequencies by numbers ranging from 2 to possibly 15 20, and obtain all the fundamentals which, for the stated harmonic orders, (2 to 15 or 2 to 20) would bring about the beat.

There is little help for the present to be derived from the numerous odd-frequency results that will obtain and in general practice the odd ones are ignored, and only those easy to register and locate are used. This includes frequency differences of one-half per cent., e.g. dif-ferences of 0.5 kc where the total difference over the dial is, as in the supposed case, 100 kc.

#### Try for 20 Spaced Points

Sometimes even or nearly even, or easy numbers, do not readily yield themselves, and one has to search for out-of-town stations perhaps, but odd numbers may

be pressed into service to fill gaps. Now we are able to get numerous points, using beats. We had a good ap-proximation of the curve or calibration before we started to introduce real accuracy, but now with the use of har-monics and zero-beating we arrive at a very real degree of accuracy, and cali-brate our low-frequency oscillator for as many points as we can find, usually desiring no fewer than 20 well spaced.

One can prepare his own list of local stations and divide their frequencies by numbers from 2 up, for a more intimate service for some localities than would be provided by the lists herewith.

An additional check is provided by ing cross harmonics. For instance, using cross harmonics. some spot on the generator dial will cause beats with different local stations. Suppose one is beating an harmonic of 190 kc with 570 kc. The harmonic order of 190 is 570/190 or 5. So it's the fifth harmonic, muses the harmonic detective. But there is another station within range of the author's receiver that also pro-duces a beat when the oscillator is left at 190 kc, and that station is 760 kc. Now, 760/190 is 4, so it's the fourth harmonic this time. This is a triple check. We found out by the receiver difference measurement that the fre-This is a triple quency was 190, we verified this ac-curately by using a station that beats with an harmonic of 190, and now we verify it again by using another station that beats with another harmonic of 190. It so happens the two stations are them-selves 190 kc apart, because the harmonic orders are consecutive (fifth and fourth), so we've checked up on the receiver difference measurement with beats.

#### **Cross-Harmonics**

Now, not many instances of this zerobeating with two stations will arise, but one may inspect the list he has prepared, or any list he is using, where stations' frequencies are divided by numbers from 2 up, and may look for resultant num-bers that are equal, and, failing to get many of these, for numbers that are nearly equal, say, up to a difference of

0.7 kc. The example just cited, of 190 kc con-trasted with 570 and 760 kc, was one of zero beating, because 570 and 760 are divisible by integral (whole-number) numbers, to yield integers. But if the difference is not more than 0.7 kc, between harmonic and the station standard, the beat, while finite, can be heard, and zero beating need not be used for checking this way by cross-harmonics. The verification is just as good, as it is only a verification, and not the registration or calibration of any frequency for these beats of audible-tone values up to 7,000 cvcles.

#### **Removal of Modulation**

Sometimes it happens that locals are so loud that their modulation-the pro-A11 gram-causes some inconvenience. we are interested in is the carrier. Therefore it is practical to reduce the input to the receiver so much that only the beat will be heard, and not the modulation that is supplied at the studio. This elimination is possible because the average value of the modulation is considerably below the amplitude of the carrier. The 100 per cent. modulation stations merely have capabilities of modulating up to 100 per cent. Naturally much that is sent out consists of low-amplitude tones, hence the average modulation is far less than 100 per cent.

A series antenna condenser of small value—say, 50 mmfd.—may be used for reducing the input, and at the same time the lessened capacity in circuit improves the selectivity of the receiver. Or simply the wire used as aerial may be made shorter, even only a foot or so, or a few (Continued on next page)

(Continued from preceding page) feet, until the modulation is not troublesome, and does not mask the beat you are trying to hear, or to trying to reduce to nearly zero

to nearly zero. Besides, there are special modulation circuits for removing the modulation but retaining the carrier. An article on one of these was read before one of the sections of the Institute of Radio Engineers and it is presumed will be printed in "Proceedings" of the Institute.

in "Proceedings" of the Institute. Thus far our intentions have concerned radio frequencies only, and will continue to concern them for a while, because we still have higher radio frequencies to calibrate.

#### **Broadcast Band**

From the low radio frequency to the lowest limit of the broadcast band we may use the method just outlined. For the broadcast band the calibration may be done by zero-beating the generator on its fundamental with the stations themselves that are used as standards. If confusion arises due to numerous or conflicting responses at the high-frequency end, another broadcast oscillator, set to low broadcast frequencies, may be beaten with the higher frequency sta-tions, for second harmonics of the extra generator to beat in calibrating the instrument we have in work. Or. if it is satisfactory to have a splendid low-frequency broadcast calibration, intimately done, the higher broadcasting frequencies can be checked by putting in only im-portant divisions, say, of 50 kc, and then using harmonics of the lower broadcast calibrated generator for closer measurements. For instance, on the dial scale herewith, which is that of the Model 333-A Signal Generator, the broadcast band is taken care of at the low-fre-quency end in 10 kc divisions, the high end in 50 kc divisions, but 10 kc may be applied to the higher end by setting the applied to the higher end by setting the generator midway between any bars separated 10 kc at the low end. Other-wise 20 kc differences would result from second harmonics of 10 kc bars. In the final form of this scale the frequencies from 1,000 to 1,050 and from 1,050 to 1,100 have since been inserted, so that for from 1,100 kc up the low-frequency scale from 550 kc up may be used, say, to 1,000 kc, for coverage to 2,000 kc by second harmonics.

#### **Change of Method**

The higher frequencies may be measured by using a broadcast-band frequency-calibrated generator, and applying the formula of the product of two adjacent-response frequencies divided by the difference between those frequencies. This method has been found independently by Edward M. Shiepe and by Rex E. Lovejoy. An article about it by Mr. Lovejoy was printed last week, issue of September 22nd, page 9. The procedure is to tune the generator

The procedure is to tune the generator to get a response in the higher-frequency set, then slowly turn the generator dial in either direction until the next response is heard in the unmolested receiver. The two frequencies are noted. Call the lower one F1 and the higher one F2. Then the unknown is

#### $F2 \times F1$

 $F_2 - F_1$ .

Note the change that has taken place. Formerly we were leaving the generator fixed and changing the receiver frequency to measure the generator. Now we are leaving the receiver fixed and getting two consecutive points on the generator that yield responses in the receiver. Also, formerly we were measuring lower frequencies by means of higher ones, utilizing harmonics of these lower frequencies. Now we are measuring higher frequencies with lower ones, still using harmonics of the low frequencies. It is of no great importance to know what the harmonic order is, although this can be found, too. If the frequency ratio of the generator is known, as it will be since calibration has been completed, then the capacity ratio is known, for it is the square of the frequency ratio. Taking the utilized range of one generator as 2 to 1 for frequency, the capacity ratio is 4 to 1. The actual capacity may be used, or an assumed capacity will suffice, the assumption preferably being based on an estimate of the true capacity.

#### **Case Cited**

In the given instance the maximum capacity, due to leverything, including condenser, tube, coil capacity, wiring, etc., was close to 102 mmfd. Using 102 mmfd., since the capacity ratio is 4-1, the minimum is 25.5 mmfd. Since the frequencies are known for these positions, the capacities for the other frequency positions may be assigned on the basis of the inductance computation. In this instance the inductance was 25.5 millihenries. The capacities for the other frequencies can be computed. For instance, 120 kc = 69.5 mmfd. and 200 = 25.5 mmfd. If a scale is plotted on this capacity basis, then the harmonic order may be determined by taking two adjoining response points generated from the calibrated instrument, noting the capacity ratio.

#### Turner's Wavelength Counter

Several harmonic-counting systems have been shown during recent years. L. B. Turner showed one in "Wireless World" some years ago, where the low wavelengths of unknowns were determined by harmonic counting, where the counting was based on capacity differentials or ratios (not direct-reading). Thus, when the capacity at the higher frequency setting was divided by the capacity at the lower frequency setting, certain ratios were established. Consecutive responses were used, as occasioned by the manipulation of the generator. Turner treated of wavelengths in con-

Turner treated of wavelengths in connection with a wavemeter, therefore he established the differences in wavelengths, in terms of capacity, or capacity ratios, and identified the harmonics by the ratios. For frequency treatment, of course, the factors, 2, 3, 4 etc. would be multiplied by the frequency, though for wavelength the factors are divided into the wavelengths.

Also it may be noted the capacity for the third harmonic, compared to the second, would be  $2^2/3^2$  or 4/9, that of the third compared to the fourth,  $3^2/4^2$ or 9/16. Turner started with the first response from the fundamental, but of course the

Turner started with the first response from the fundamental, but of course the same system apples no matter what har monic is used as the starting point, and by his method there need be no preliminary identification.

If a scale is calibrated in wavelengths in meters, any so-called harmonic factors would have to be divided into the reading, instead of being multiplied by the reading, because the higher the frequency (result of multiplication by the harmonic order) the lower the wavelength (necessity for dividing by the factor instead).

#### **A Different Way**

It is also possible to completely calibrate a low-frequency oscillator, using a much higher frequency receiver, where the receiver frequency is fixed. Thus, suppose a receiver is built to bring in the 5000 kc transmission of WWV. We can get our bearings for the low-frequency instrument by the method already outlined for using a broadcast set, and if the generator's frequencies are lower than broadcast frequencies, we can note the response points in the fixed receiver due to the tuning of the generator. All positions of the generator dial represent frequencies divisible integrally into 5,000 kc, so starting with 100 kc fundamental we use the 50th harmonic, and from then on calibrate the generator for the 51st harmonic, 52nd harmonic, etc., as follows: 5,000/49 = 102.04 kc; 5,000/48 = 104.17 kc, etc., until we reach the 25th harmonic, or 5,000/25 = 200 kc. Then we do not have to depend on stations of desired frequencies being on the air, also we may make the accuracy as great as we desire, by making the measurements while WWV is on the air, using the beat principle, for the harmonics of the low-frequency generator will beat with the standard 5,000 kc frequency.

Always to gain responses in the receiver the receiver has to be of a frequency equal to or greater than that of the generator, never lower in frequency than the generator.

The product-divided-by difference method may be applied for frequencies of the unknown as high as wanted, provided of course that the generator itself should not be grossly low in frequency compared to the unknowns, if facility of manipulation and ease of correct reading are important. Yet with just the broadcast band generator, results up to 20 mgc are obtainable, though better facilities exist when the frequencies of the generator, for such service, are higher than the highest in the broadcast band.

#### Audio Method

In connection with low-frequency apparatus and measurements, the broadcasting stations can be used, particularly if the program modulation is removed. Then beats other than zero beats may be utilized. For instance, consulting a table of the frequencies, differences between harmonics of the generator, and fundamentals of the locals, may be noted, and tuning done to establish these beats. An extra detector tube is preferable, into which the beat is put, so that the output of the unknown uncalibrated audio-noteproducing device is a part of the meas-When the unknown is equal urement. to the beat note the current in the detector is highest for negative-biased de-tection of the self-bias or fixed-bias type. For grid-leak type detector detection the current is least when the two frequencies are equal.

#### How to Use the Table Reversibly Converting Meters and Kilocycles

The conversion table printed on the opposite page is highly accurate, because worked out by the factor 299,820. Most tables are based on the factor 300,000, which is erroneous to 6 parts in 100,000.

The table is entirely reversible, for instance, 10 meters equal 29,982 kc, or 29,982 meters equal 10 kc. Any quantities not included in the table may be read by shifting the decimal point. If moved to the right for frequency the point is moved to the left for wavelength, and vice versa. The shift is therefore in opposite directions. The factor 299,820 is based on the velocity of a radio wave, which is equal to the velocity of light, or 299,820,000 meters per second. By dropping the three ciphers (dividing by 1,000), the factor 299,820 is used, and the answer reads in kilocycles.

Wavelength in meters is equal to velocity divided by frequency. Frequency in cycles is equal to the velocity divided by the wavelength.

That is, the numerator always is the same.

### 

17

| CH                                | ART   | C0   | VEF  | RINO   | G F  |  | <b>M</b> 1   |  |  | -  |   |  |  | RS   | OR   | KI   | LOC  | YCI  | ES   |
|-----------------------------------|---|--|--|--|--|--|--|--|--|--|---|--|--|--|--|--|--|--|--|
| keorm                             | m or kc   | kc or m  | m or kc  | kc or m  | morke  | kc or m  | m or kc  | kc or m  | m or kc  | kc or m  | m or kc   | ke or m  | morke  | kc or m  | morke  | kc or m  | m or kc  | kc or m  | morkc  |
| 10<br>20<br>30<br>40<br>50        | 29, 982<br>14, 991<br>9, 994<br>7, 496<br>5, 996      | 1,010<br>1,020<br>1,030<br>1,040<br>1,050      | 296. 9<br>293. 9<br>291. 1<br>288. 3<br>285. 5           | 2, 010<br>2, 020<br>2, 030<br>2, 040<br>2, 050           | 149. 2<br>148. 4<br>147. 7<br>147. 0<br>146. 3           | 3, 010<br>3, 020<br>3, 030<br>3, 040<br>3, 050           | 99. 61<br>99. 28<br>98. 95<br>98. 62<br>98. 30           | 4,010<br>4,020<br>4,030<br>4,040<br>4,050      | 74. 77<br>74. 58<br>74. 40<br>74. 21<br>74. 03 | 5,010<br>5,020<br>5,030<br>5,040<br>5,050      | 59. 84<br>59. 73<br>59. 61<br>59. 49<br>59. 37  | 6, 010<br>6, 020<br>6, 030<br>6, 040<br>6, 050 | 49. 89<br>49. 80<br>49. 72<br>49: 64<br>49. 56 | 7, 010<br>7, 020<br>7, 030<br>7, 040<br>7, 050 | 42. 77<br>42. 71<br>42. 65<br>42. 59<br>42. 53           | 8, 010<br>8, 020<br>8, 030<br>8, 040<br>8, 050           | 37. 43<br>37. 38<br>37. 34<br>37. 29<br>37. 24           | 9, 010<br>9, 020<br>9, 030<br>9, 040<br>9, 050           | 33. 28<br>33. 24<br>33. 20<br>33. 17<br>33. 13           |
| 60<br>70<br>80<br>90<br>100       | 4, 097<br>4, 283<br>3, 748<br>3, 331<br>2, 998        | 1,060<br>1,070<br>1,080<br>1,090<br>1,100      | 282.8<br>280.2<br>277.6<br>275.1<br>272.6                | 2,080  | 145.5<br>144.8<br>144.1<br>143.5<br>142.8                |  | 97. 98<br>97. 66<br>97. 34<br>97. 03<br>96. 72           | 4,060<br>4,070<br>4,080<br>4,090<br>4,100      | 73. 85<br>73. 67<br>73. 49<br>73. 31<br>73. 13 | 5, 060<br>5, 070<br>5, 080<br>5, 090<br>5, 100 | 59. 25<br>59. 13<br>59. 02<br>58. 90<br>58. 79  | 6, 060<br>6, 070<br>6, 080<br>6, 090<br>6, 100 | 49. 48<br>49. 39<br>49. 31<br>49. 23<br>49. 15 | 7,060<br>7,070<br>7,080<br>7,090<br>7,100      | 42. 47<br>42. 41<br>42. 35<br>42. 29<br>42. 23           | 8, 060<br>8, 070<br>8, 080<br>8, 090<br>8, 100           | 37. 20<br>37. 15<br>37. 11<br>37. 06<br>37. 01           | 9,060<br>9,070<br>9,080<br>9,090<br>9,100                | 33. 09<br>53. 06<br>33. 02<br>32. 98<br>32. 95           |
| 110<br>120<br>130<br>140<br>150   | 2, 726<br>2, 499<br>2, 306<br>2, 142<br>1, 999        | 1, 110<br>1, 120<br>1, 130<br>1, 140<br>1, 150 | 270. 1<br>267. 7<br>265. 3<br>263. 0<br>260. 7           | 2, 130 2, 140  | 142, 1<br>141, 4<br>140, 8<br>140, 1<br>139, 5           | 3, 130   | 95.48  | 4, 110<br>4, 120<br>4, 130<br>4, 140<br>4, 150 | 72. 95<br>72. 77<br>72. 60<br>72. 42<br>72. 25 | 5, 110<br>5, 120<br>5, 130<br>5, 140<br>5, 150 | 58. 67<br>58. 56<br>58. 44<br>58. 33<br>58. 22  | 6, 110<br>6, 120<br>6, 130<br>6, 140<br>6, 150 | 49. 07<br>48. 99<br>48. 91<br>48. 83<br>48. 75 | 7, 110<br>7, 120<br>7, 130<br>7, 140<br>7, 150 | 42. 17<br>42. 11<br>42. 05<br>41. 99<br>41. 93           | 8, 110<br>8, 120<br>8, 130<br>8, 140<br>8, 150           | 36, 97<br>36, 92<br>36, 88<br>36, 83<br>36, 79           | 9, 110<br>9, 120<br>9, 130<br>9, 140<br>9, 150           | 32. 91<br>32. 88<br>32. 84<br>32. 80<br>32. 77           |
| 160<br>170<br>180<br>190<br>200   | 1,874<br>1,764<br>1,666<br>1,578<br>1,499             | 1, 160<br>1, 170<br>1, 180<br>1, 190<br>1, 200 | 258. 5<br>256. 3<br>254. 1<br>252. 0<br>249. 9           | 2, 180 2, 190  | 136.9  | 3, 160<br>3, 170<br>3, 180<br>3, 190<br>3, 200           | -94. 88<br>94. 58<br>94. 28<br>93. 99<br>93. 69          | 4, 160<br>4, 170<br>4, 180<br>4, 190<br>4, 200 | 72. 07<br>71. 90<br>71. 73<br>71. 56<br>71. 39 | 5, 160<br>5, 170<br>5, 180<br>5, 190<br>5, 200 | 58. 10<br>57. 99<br>57. 88<br>57. 77<br>57. 66  | 6, 160<br>6, 170<br>6, 180<br>6, 190<br>6, 200 | 48. 67<br>48. 59<br>48. 51<br>48. 44<br>48. 36 |  | 41. 87<br>41. 82<br>41. 76<br>41. 70<br>41. 64           | 8, 160<br>8, 170<br>8, 180<br>8, 190<br>8, 200           | 36. 74<br>36. 70<br>36. 65<br>36. 61<br>36. 56           | 9, 160<br>9, 170<br>9, 180<br>9, 190<br>9, 200           | 32. 73<br>32. 70<br>32. 66<br>32. 62<br>32. 59           |
| 210<br>220<br>230<br>240<br>250   | 1, 428<br>1, 363<br>1, 304<br>1, 249<br>1, 199        | 1, 210<br>1, 220<br>1, 230<br>1, 240<br>1, 250 | 247. 8<br>245. 8<br>243. 8<br>241. 8<br>239. 9           | 2, 210<br>2, 220<br>2, 230<br>2, 240<br>2, 250           | 135. 7<br>135. 1<br>134. 4<br>133. 8<br>133. 3           | 3, 210<br>3, 220<br>3, 230<br>3, 240<br>3, 250           | 93. 40<br>93. 11<br>92. 82<br>92. 54<br>92. 25           | 4, 210<br>4, 220<br>4, 230<br>4, 240<br>4, 250 | 71. 22<br>71. 05<br>70. 88<br>70. 71<br>70. 55 | 5, 210<br>5, 220<br>5, 230<br>5, 240<br>5, 250 | 57. 55<br>57. 44<br>57. 33<br>57. 22<br>57. 11  | 6, 210<br>6, 220<br>6, 230<br>6, 240<br>6, 250 | 48. 28<br>48. 20<br>48. 13<br>48. 05<br>47. 97 | 7, 210<br>7, 220<br>7, 230<br>7, 240<br>7, 250 | 41. 58<br>41. 53<br>41. 47<br>41. 41<br>41. 35           | 8, 210<br>8, 220<br>8, 230<br>8, 240<br>8, 250           | 36. 52<br>36. 47<br>36. 43<br>36. 39<br>36. 34           | 9, 210<br>9, 220<br>9, 230<br>9, 240<br>9, 250           | 32. 55<br>32. 52<br>32. 48<br>32. 45<br>32. 41           |
| 260<br>270<br>280<br>290<br>300   | 1, 153<br>1, 110<br>1, 071<br>1, 034<br>999. 4        | 1, 260<br>1, 270<br>1, 280<br>1, 290<br>1, 300 | 238. 0<br>236. 1<br>234. 2<br>232. 4<br>230. 6           | 2, 260<br>2, 270<br>2, 280<br>2, 290<br>2, 300           | 130.9  | 3, 260<br>3, 270<br>3, 280<br>3, 290<br>3, 300           | 91. 97<br>91. 69<br>91. 41<br>91. 13<br>90. 86           | 4, 260<br>4, 270<br>4, 280<br>4, 290<br>4, 300 | 70. 38<br>70. 22<br>70. 05<br>69. 89<br>69. 73 | 5, 260<br>5, 270<br>5, 280<br>5, 290<br>5, 300 | 57. 00<br>56. 89<br>56. 78<br>56. 68<br>56. 57  | 6, 260<br>6, 270<br>6, 280<br>6, 290<br>6, 300 | 47. 89<br>47. 82<br>47. 74<br>47. 67<br>47. 59 | 7, 260<br>7, 270<br>7, 280<br>7, 290<br>7, 300 | 41. 30<br>41. 24<br>41. 18<br>41. 13<br>41. 07           | 8, 260<br>8, 270<br>8, 280<br>8, 290<br>8, 300           | 36. 30<br>36. 25<br>36. 21<br>36. 17<br>36. 12           | 9, 260<br>9, 270<br>9, 280<br>9, 290<br>9, 300           | 32.38<br>32.34<br>32.31<br>32.27<br>32.24                |
| 310<br>320<br>330<br>340<br>350   | 967. 2<br>936. 9<br>908. 6<br>881. 8<br>856. 6        | 1, 320<br>1, 330<br>1, 340                     | 228.9<br>227.1<br>225.4<br>223.7<br>222.1                | 2, 310<br>2, 320<br>2, 330<br>2, 340<br>2, 350           | 128.7<br>128.1   | 3, 310<br>3, 320<br>3, 330<br>3, 340<br>3, 350           | 90, 58<br>90, 31<br>90, 04<br>89, 77<br>89, 50           | 4, 310<br>4, 320<br>4, 330<br>4, 340<br>4, 350 | 69. 56<br>69. 40<br>69. 24<br>69. 08<br>68. 92 | 5, 310<br>5, 320<br>5, 330<br>5, 340<br>5, 350 | 56. 46<br>56. 36<br>56. 25<br>56. 15<br>56. 04  | 6, 310<br>6, 320<br>6, 330<br>6, 340<br>6, 350 | 47. 52<br>47. 44<br>47. 36<br>47. 29<br>47. 22 | 7, 310<br>7, 320<br>7, 330<br>7, 340<br>7, 350 | 41. 02<br>40. 96<br>40. 90<br>40. 85<br>40. 79           | 8, 310<br>8, 320<br>8, 330<br>8, 340<br>8, 350           | 36. 08<br>36. 04<br>35. 99<br>35. 95<br>35. 91           | 9, 310<br>9, 320<br>9, 330<br>9, 340<br>9, 350           | 32. 20<br>32. 17<br>32. 14<br>32. 10<br>32. 07           |
| 360<br>370<br>380<br>390<br>400   | 832. 8<br>810. 3<br>789. 0<br>768. 8<br>749. 6        | 1, 370<br>1, 380<br>1, 390                     | 215.7  | 2, 370<br>2, 380<br>2, 390<br>2, 400                     | 126. 0<br>125. 4   | 3, 360<br>3, 370<br>3, 380<br>3, 390<br>3, 400           | 89. 23<br>88. 97<br>88. 70<br>88. 44<br>88. 18           |  | 68. 77<br>68. 61<br>68. 45<br>68. 30<br>68. 14 | 5, 360<br>5, 370<br>5, 380<br>5, 390<br>5, 400 | 55, 94<br>55, 83<br>55, 73<br>55, 63<br>55, 52  | 6, 360<br>6, 370<br>6, 380<br>6, 390<br>6, 400 | 47. 14<br>47. 07<br>46. 99<br>46. 92<br>46. 85 | 7, 360<br>7, 370<br>7, 380<br>7, 390<br>7, 400 | 40. 74<br>40. 68<br>40. 63<br>40. 57<br>40. 52           | 8, 360<br>8, 370<br>8, 380<br>8, 390<br>8, 400           | 35, 86<br>35, 82<br>35, 78<br>35, 74<br>35, 69           | 9, 360<br>9, 370<br>9, 380<br>9, 390<br>9, 400           | 32. 03<br>32. 09<br>31 96<br>31. 93<br>31. 90            |
| 410<br>420<br>430<br>440<br>450   | 697. 3<br>681. 4                                      | 1, 420<br>1, 430<br>1, 440<br>1, 450           | 208. 2<br>206. 8   | 2, 430<br>2, 440<br>2, 450                               | 122.9  | 3, 410<br>3, 420<br>3, 430<br>3, 440<br>3, 450           | 87. 92<br>87. 67<br>87. 41<br>87. 16<br>86. 90           | 4, 410<br>4, 420<br>4, 430<br>4, 440<br>4, 450 | 67. 99<br>67. 83<br>67. 68<br>67. 53<br>67. 38 | 5, 410<br>5, 420<br>5, 430<br>5, 440<br>5, 450 | 55. 42<br>55, 32<br>55. 22<br>55. 11<br>55. 01  | 6, 410<br>6, 420<br>6, 430<br>6, 440<br>6, 450 |  | 7, 410<br>7, 420<br>7, 430<br>7, 440<br>7, 450 | 40. 46<br>40. 41<br>40. 35<br>40. 30<br>40: 24           | 8, 410<br>8, 420<br>8, 430<br>8, 440<br>8, 450           | 35, 65<br>35, 61<br>35, 57<br>35, 52<br>35, 48           | 9, 410<br>9, 420<br>9, 430<br>9, 440<br>9, 450           | 31. 86<br>31. 83<br>31. 79<br>31. 76<br>31. 73           |
| 460<br>470<br>480<br>490<br>500   | 599. 6  | 1,490<br>1,500                                 | 202. 6<br>201. 2<br>199. 9                               | 2, 460<br>2, 470<br>2, 480<br>2, 490<br>2, 500           | 120. 4<br>119. 9   | 3, 480<br>3, 490<br>3, 500                               | 86. 65<br>86. 40<br>86. 16<br>85. 91<br>85. 66           | 4, 490<br>4, 500                               | 67. 22<br>67. 07<br>66. 92<br>66. 78<br>66. 63 | 5, 500   | 54. 91<br>54. 81<br>54. 71<br>54. 61<br>54. 51  | 6, 460<br>6, 470<br>6, 480<br>6, 490<br>6, 500 | 46. 41<br>46. 34<br>46. 27<br>46. 20<br>46. 13 | 7, 460<br>7, 470<br>7, 480<br>7, 490<br>7, 500 | 40. 19<br>40. 14<br>40. 08<br>40. 03<br>39. 98           | 8, 460<br>8, 470<br>8, 480<br>8, 490<br>8, 500           | 35. 44<br>35. 40<br>35. 36<br>35. 31<br>35. 27           | 9, 460<br>9, 470<br>9, 480<br>9, 490<br>9, 500           | 31. 69<br>31. 66<br>31. 63<br>31. 59<br>31. 56           |
| 510<br>520<br>530<br>540,<br>550  | 576. 6<br>565. 7<br>555. 2<br>545. 1                  | 1, 510<br>1, 520<br>1, 530<br>1, 540<br>1, 550 | 197. 2<br>196. 0<br>194. 7<br>193. 4                     | 2, 510<br>2, 520<br>2, 530<br>2, 540<br>2, 550           | 117:0  | 3, 520<br>3, 530<br>3, 540<br>3, 550                     | 84. 94<br>84. 70<br>84. 46                               | 4, 550   | 65. 89   | 5, 530<br>5, 540<br>5, 550                     | 54. 41<br>54. 32<br>54. 22<br>54. 12<br>54. 02  | 6, 530<br>6, 540<br>6, 550                     | 45. 91<br>45. 84<br>45. 77                     | 7, 550   | 39, 92<br>39, 87<br>39, 82<br>39, 76<br>39, 71           | 8, 540<br>8, 550   | 35. 23<br>35. 19<br>35. 15<br>35. 11<br>35. 07           | 9, 550   | 31. 43<br>31. 39   |
| 560<br>570<br>580<br>590<br>600   | 535. 4<br>526. 0<br>516. 9<br>508. 2<br>499. 7        | 1,560<br>1,570<br>1,580<br>1,590<br>1,600      | 192. 2<br>191. 0<br>189. 8<br>188. 6<br>187. 4           | 2,560<br>2,570<br>2,580<br>2,590<br>2,600                | 117. 1<br>116. 7<br>116. 2<br>115. 8<br>115. 3           | 3, 560<br>3, 570<br>3, 580<br>3, 590<br>3, 600           | 84. 22<br>83. 98<br>83. 75<br>83. 52<br>83. 28           | 4, 560<br>4, 570<br>4, 580<br>4, 590<br>4, 600 | 65. 75<br>65. 61<br>65. 46<br>65. 32<br>65. 18 | 5, 560<br>5, 570<br>5, 580<br>5, 590<br>5, 600 | 53. 92<br>53. 83<br>53. 73<br>53. 64<br>53. 54  | 6, 560<br>6, 570<br>6, 580<br>6, 590<br>6, 600 | 45. 70<br>45. 63<br>45. 57<br>45. 50<br>45. 43 | 7, 560<br>7, 570<br>7, 580<br>7, 590<br>7, 600 | 39. 66<br>39. 61<br>39. 55<br>39. 50<br>39. 45           | 8, 560<br>8, 570<br>8, 580<br>8, 590<br>8, 600           | 35. 03<br>34. 98<br>34. 94<br>34. 90<br>34. 86           | 9, 560<br>9, 570<br>9, 580<br>9, 590<br>9, 600           | 31. 36<br>31. 33<br>31. 30<br>31. 26<br>31. 23           |
| 610<br>620<br>630<br>640<br>650   | 491.5<br>483.6<br>475.9<br>468.5<br>461.3             | 1, 610<br>1, 620<br>1, 630<br>1, 640<br>1, 650 | 186.2<br>185.1<br>183.9<br>182.8<br>181.7                | 2, 610<br>2, 620<br>2, 630<br>2, 640<br>2, 650           | 114.9<br>114.4<br>114.0<br>113.6<br>113.1<br>112.7       | 3, 610<br>3, 620<br>3, 630<br>3, 640<br>3, 650           | 83. 05<br>82. 82<br>82. 60<br>82. 37<br>82. 14           | 4, 610<br>4, 620<br>4, 630<br>4, 640<br>4, 650 | 65. 04<br>64. 90<br>64. 76<br>64. 62<br>64. 48 | 5, 610<br>5, 620<br>5, 630<br>5, 640<br>5, 650 | 53. 44<br>53. 35<br>53. 25<br>53. 16<br>53. 07  | 6, 610<br>6, 620<br>6, 630<br>6, 640<br>6, 650 | 45. 36<br>45. 29<br>45. 22<br>45. 15<br>45. 09 | 7, 610<br>7, 620<br>7, 630<br>7, 640<br>7, 650 | 39. 40<br>39. 35<br>39. 29<br>39. 24<br>39. 19           | 8, 610<br>8, 620<br>8, 630<br>8, 640<br>8, 650           | 34. 82<br>34. 78<br>34. 74<br>34. 70<br>34. 66           | 9, 610<br>9, 620<br>9, 630<br>9, 640<br>9, 650           | 31. 20<br>31. 17<br>31. 13<br>31. 10<br>31. 07           |
| 660<br>670<br>680<br>690<br>700   | 428.3   | (  | 180. 6<br>179. 5<br>178. 5<br>177. 4<br>176. 4<br>175. 3 | 2, 660<br>2, 670<br>2, 680<br>2, 690<br>2, 700           | 112. 3<br>112. 3<br>111. 9<br>111. 5<br>111. 0<br>110. 6 | 3, 660<br>3, 670<br>3, 680<br>3, 690<br>3, 700<br>3, 710 | 81. 92<br>81. 70<br>81. 47<br>81. 25<br>81. 03<br>80. 81 | 4, 660<br>4, 670<br>4, 680<br>4, 690<br>4, 700 | 64. 34<br>64. 20<br>64. 06<br>63. 93<br>63. 79 | 5, 660<br>5, 670<br>5, 680<br>5, 690<br>5, 700 | 52. 97<br>52. 88<br>52. 79<br>52. 69<br>52. 60  | 6, 660<br>6, 670<br>6, 680<br>6, 690<br>6, 700 | 45.02<br>44.95<br>44.88<br>44.82<br>44.75      | 7,660<br>7,670<br>7,680<br>7,690<br>7,700      | 39. 14<br>39. 09<br>39. 04<br>38. 99<br>38. 94<br>38. 89 | 8, 660<br>8, 670<br>8, 680<br>8, 690<br>8, 700<br>8, 710 | 34. 62<br>34. 58<br>34. 54<br>34. 50<br>34. 46<br>34. 42 | 9, 660<br>9, 670<br>9, 680<br>9, 690<br>9, 700<br>9, 710 | 31. 04<br>31. 01<br>30. 97<br>30. 94<br>30. 91<br>30. 88 |
| 710<br>720<br>730<br>740<br>750   | 399.8   | 1  | 174. 3<br>173. 3<br>172. 3<br>171. 3                     | 2, 710<br>2, 720<br>2, 730<br>2, 740<br>2, 750<br>2, 760 | 110. 2<br>109. 8<br>109. 4<br>109. 0                     | 3, 720<br>3, 730<br>3, 740<br>3, 750                     | 80. 60<br>80. 38<br>80. 17<br>79. 95                     | 4,710<br>4,720<br>4,730<br>4,740<br>4,750      | 63. 66<br>63. 52<br>63. 39<br>63. 25<br>63. 12 | 5,710<br>5,720<br>5,730<br>5,740<br>5,750      | 52. 51<br>52. 42.<br>52. 32<br>52. 23<br>52. 14 | 6, 710<br>6, 720<br>6, 730<br>6, 740<br>6, 750 | 44. 68<br>44. 62<br>44. 55<br>44. 48<br>44. 42 | 7, 710<br>7, 720<br>7, 730<br>7, 740<br>7, 750 | 38. 84<br>38. 79<br>38. 74<br>38. 69                     | 8, 720<br>8, 730<br>8, 740<br>8, 750                     | 34. 38<br>34. 34<br>·34. 30<br>34. 27<br>34. 23          | 9, 720<br>9, 730<br>9, 740<br>9, 750                     | 30. 85<br>30. 81<br>30. 78<br>30. 75                     |
| 760<br>770<br>780<br>790<br>800   | <b>394.</b> 5<br>389. 4<br>384. 4<br>379. 5<br>374. 8 | 1, 770<br>1, 780<br>1, 790<br>1, 800           | 170. 4<br>169. 4<br>168. 4<br>167. 5<br>166. 6           | 2,760<br>2,770<br>2,780<br>2,790<br>2,800                | 108. 6<br>108. 2<br>107. 8<br>107. 5<br>107. 1           | 3, 760<br>3, 770<br>3, 780<br>3, 790<br>3, 800           | 79. 74<br>79. 53<br>79. 32<br>79. 11<br>78. 90           | 4, 760<br>4, 770<br>4, 780<br>4, 790<br>4, 800 | 62. 99<br>62. 86<br>62. 72<br>62. 59<br>62. 46 | 5, 760<br>5, 770<br>5, 780<br>5, 790<br>5, 800 | 52. 05<br>51. 96<br>51. 87<br>51. 78<br>51. 69  | 6,760<br>6,770<br>6,780<br>6,790<br>6,800      | 44. 35<br>44. 29<br>44. 22<br>44. 16<br>44. 09 | 7,760<br>7,770<br>7,780<br>7,790<br>7,800      | 38. 64<br>38. 59<br>38. 54<br>38. 49<br>38. 44           | 8,760<br>8,770<br>8,780<br>8,790<br>8,800                | 34. 19<br>34. 19<br>34. 15<br>34. 11<br>34. 07<br>34. 03 | 9, 760<br>9, 770<br>9, 780<br>9, 790<br>9, 800<br>9, 810 | 30. 72<br>30. 69<br>30. 66<br>30. 63<br>30. 59<br>30. 56 |
| 810<br>820<br>830<br>840<br>850   | 370. 2<br>365: 6<br>361. 2<br>356. 9<br>352. 7        | 1, 840<br>1, 850                               | 165. 6.<br>164. 7<br>163. 8<br>162. 9<br>162. 1          | 2,810<br>2,820<br>2,830<br>2,840<br>2,850                | 106.7<br>106.3<br>105.9<br>105.6<br>105.2                | 3, 810<br>3, 820<br>3, 830<br>3, 840<br>3, 850           | 78. 49<br>78. 28<br>78. 08<br>77. 88                     | 4, 810<br>4, 820<br>4, 830<br>4, 840<br>4, 850 | 62. 33<br>62. 20<br>62. 07<br>61. 95<br>61. 82 | 5, 810<br>5, 820<br>5, 830<br>5, 840<br>5, 850 | 51. 60<br>51. 52<br>51. 43<br>51. 34<br>51. 25  | 6, 810<br>6, 820<br>6, 830<br>6, 840<br>6, 850 | 44. 03<br>43. 96<br>43. 90<br>43. 83<br>43. 77 | 7, 810<br>7, 820<br>7, 830<br>7, 840<br>7, 850 | 38. 39<br>38. 34<br>38. 29<br>38. 24<br>38. 19           | 8, 810<br>8, 820<br>8, 830<br>8, 840<br>8, 850           | 33. 99<br>33. 95<br>33. 92<br>33. 88                     | 9, 820<br>9, 830<br>9, 840<br>9, 850                     | 30, 53<br>30, 50<br>30, 47<br>30, 44                     |
| 860<br>870<br>880<br>890<br>900   | 348. 6<br>344. 6<br>340. 7<br>336. 9<br>333. 1        |  | 161. 2<br>160. 3.<br>159. 5<br>158. 6<br>157. 8          | 2,860<br>2,870<br>2,880<br>2,890<br>2,900                | 104. 8<br>104. 5<br>104. 1<br>103. 7<br>103. 4           | 3, 860<br>3, 870<br>3, 880<br>3, 890<br>3, 900           | 77. 67<br>77. 47<br>77. 27<br>77. 07<br>76. 88           | 4,860<br>4,870<br>4,880<br>4,890<br>4,900      | 61. 69<br>61. 56<br>61. 44<br>61, 31<br>61. 19 | 5, 860<br>5, 870<br>5, 880<br>5, 890<br>5, 900 | 51. 16<br>51. 08<br>50. 99<br>50. 90<br>50. 82  | 6, 860<br>6, 870<br>6, 880<br>6, 890<br>6, 900 | 43. 71<br>43. 64<br>43. 58<br>43. 52<br>43. 45 | 7,860<br>7,870<br>7,880<br>7,890<br>7,900      | 38. 14<br>38. 10<br>38. 05<br>38. 00<br>37. 95           | 8,860<br>8,870<br>8,880<br>8,890<br>8,900                | 33. 84<br>33. 80<br>33. 76<br>33. 73<br>33. 69           | 9,860<br>9,870<br>9,880<br>9,890<br>9,900                | 30. 41<br>30. 38<br>30. 35<br>30. 32<br>30. 28           |
| 910<br>920<br>930<br>\$40<br>950  | 329. 5<br>325. 9<br>322. 4<br>319. 0<br>315. 6        | 1, 940<br>1, 950                               | 157. 0<br>156. 2<br>155. 3<br>154. 5<br>153. 8           | 2,910<br>2,920<br>2,930<br>2,940<br>2,950                | 103. 0<br>102. 7<br>102. 3<br>102. 0<br>101. 6           | 3,910<br>3,920<br>3,930<br>3,940<br>3,950                | 76. 68<br>76. 48<br>76. 29<br>76. 10<br>75. 90           | 4,910<br>4,920<br>4,930<br>4,940<br>4,950      | 61. 06<br>60. 94<br>60. 82<br>60. 69<br>60. 57 | 5,910<br>5,920<br>5,930<br>5,940<br>5,950      | 50, 73<br>50, 65<br>50, 56<br>50, 47<br>50, 39  | 6,910<br>6,920<br>6,930<br>6,940<br>6,950      | 43. 39<br>43. 33<br>43. 26<br>43. 20<br>43. 14 | 7, 910<br>7, 920<br>7, 930<br>7, 940<br>7, 950 | 37. 90<br>37. 86<br>37. 81<br>37. 76<br>37. 71           | 8, 910<br>8, 920<br>8, 930<br>8, 940<br>8, 950           | 33. 65<br>33. 61<br>33. 57<br>33. 54<br>33. 50           | 9,910<br>9,920<br>9,930<br>9,940<br>9,950                | 30. 25<br>30. 22<br>30. 19<br>30. 16<br>30. 13           |
| 960<br>970<br>980<br>990<br>1,000 | 312. 3<br>309. 1<br>303. 9<br>302. 8<br>299. 8        | 1, 960<br>1, 970<br>3, 980<br>1, 990<br>2, 000 | 153. 0<br>152. 2<br>151. 4<br>150: 7<br>149. 9           | 2,960<br>2,970<br>2,980<br>2,990<br>3,000                | 101. 3<br>100. 9<br>100. 6<br>100. 3<br>99. 94           | 3,960<br>3,970<br>3,980<br>3,990<br>4,000                | 75. 71<br>75. 52<br>75. 33<br>75. 14<br>74. 96           | 4,960<br>4,970<br>4,980<br>4,990<br>5,000      | 60, 45<br>60, 33<br>60, 20<br>60, 08<br>59, 96 | 5,960<br>5,970<br>5,980<br>5,990<br>6,000      | 50. 31<br>50. 22<br>50. 14<br>50. 05<br>49. 97  | 6, 960<br>6, 970<br>6, 980<br>6, 990<br>7, 000 | 43. 08<br>43. 02<br>42. 95<br>42. 89<br>42. 83 | 7,960<br>7,970<br>7,980<br>7,990<br>8,000      | 37. 67<br>37. 62<br>37. 57<br>37. 52<br>37. 48           | 8, 960<br>8, 970<br>8, 980<br>8, 990<br>9, 000           | 33. 46<br>33. 42<br>33. 39<br>33. 35<br>33: 31           | 9,960<br>9,970<br>9,980<br>9,990<br>10,000               | 30. 10<br>30. 07<br>30. 04<br>30. 01<br>29. 98           |

Prepared by Bureau of Standards, United States Department of Commerce. Reprinted by permission of Government Printing Office.

www.americanradiohistorv.com

## **Conflicts Mark Short Waves** Countries at Odds on Time Method To Use-**Penetration Depends Much on Frequency**

THE Department of Commerce, Bu-reau of Foreign and Domestic Com-merce, which has compiled a world short-wave station list, remarks on the difficulty of obtaining reliable information on short-wave time schedules.

Reliable information regarding hours of operation has not been generally available, with a few exceptions. Certain sta-tions offer service on fixed schedules, but for the most part scheduled operation is subject to interfering conditions in several phases of station activities, including questions of engineering, pro-gram, talent, and financial nature.

National policies regarding time stand-ards is another source of unreliability of schedule information. Although international time zones are generally recognized, not a few countries of importance as short-wave broadcasters employ time which does not coincide with any of the neighboring international zones. In some of these countries the international zone hours are used in broadcasting; in others the national statutory or local sidereal time is followed. Transposing these schedules into the time of any one zone (eastern standard in the case of this publication) involves dependence upon private sources of information, as does the question of time schedules in most cases, which, however reliable, cannot be offered as official.

#### **Daylight Saving Time**

Daylight saving time further compli-cates the presentation of schedules. Few of the sources of information state whether the hours quoted are in winter or summer time in those countries. No assumption can be made safely in this respect, although where known the daylight saving schedule is given Countries using daylight saving time, according to information furnished by American com-munications companies and the Depart-

#### SUBSCRIBE NOW!

YOU CAN GET TWO FULL YEARS-104 ISSUES-ONE EACH WEEK-FOR \$10.00

RADIO WORLD, 145 West 45th St., New York City. Enclosed please find my remittance for subscription for RADIO WORLD, one copy each week for specified period.

- □ \$10.00 for two years, 104 issues.
- □ \$6 for one year, 52 issues.
- □ \$3 for six months, 26 issues.

\$1.50 for three months, 13 issues.

\$1.00 extra per year for foreign postage.

This is a renewal of an existing mail  $\square$ subscription (Check off if true)

Your name ..... Address ..... City ment of State, are: Belgium, France, Luxemburg, Netherlands, Newfound-land, Portugal, and the United Kingdom

The so-called "24-hour clock" has been adopted in British broadcasting. This system has been in use in marine wireless for several years. The hours after noon, Greenwich time (irrespective of the actual time in the zone where the transmitter is being operated) are numbered from 13 to 24 instead of from 1 to 12, and the "a.m." and "p.m." designations are omitted. After the stroke of midare omitted. After the stroke of mid-night, midnight is understood to be hour "00," so that no time is desired. "00," so that no time is designated un-der the number 24 except the stroke of midnight, and that only with reference to periods closing at that time.

#### **Identification Sounds**

Although for visual purposes practically every station may be identified by its alphabetical call letters, the use of tonal characteristics and names, as well as the difference in the names of letters and numbers, interfere with a satisfactory identification of a station by ear. The following should be of some assistance in this respect:

British stations transmit the striking of Big Ben, London.

German stations play a repeated score,

using bells. Playing of the "Marseillaise," FYA, France.

Bugle call, TI4NRH, Guatemala. Cuckoo calls, CT1AA, Portugal. Kookaburra bird call, VK2ME, Aus-

tralia.

Playing of the "Internationale," RV59, Russia.

Midnight chimes: at 5 p.m., RV59, Russia; at 6 p.m. OXY, Denmark. "Hello, hello, here is Moscow," RV59,

Russia. "Pronto, pronto, Radio Vaticano" HVJ, Vatican City.

"Radio Roma-Napoli" I2RO, Italy. "This is Huizen" PHI, Netherlands. "Hello, hello, Polski, Radjo-Poznan" SRI, Poland.

"Radio Club do Brazil" PRBA, Brazil "Radio Rabat dans Maroc" CNR, Morocco.

"La Vox de Lago" YV11BMO, Venezuela.

"Hello, hello, ici Paris, Radio Col-oniale ..." FYA, France. "London Calling" Daventry, United

Kingdom, stations. "Estacion El Prado, Rio Bamba, Ecuador" Prado, Ecuador.

#### Short Waves in Broadcasting

Radio research has developed evidence that the frequency of 1,410 kc (wave-length 214 meters) has the lowest penetrability of any waves ordinarily used in broadcasting per watt of transmitting broadcasting per watt of transmitting power, and that the highest is at approxi-mately 7,500 kc or 40 meters. From 1,410 up to 7,500 kc the improvement is constant, but above 7,500 penetration again decreases, reaching the same value as at 1,410 kc well up in the range above 30,000 kc, which remains in the highly experimental stage. Expressed in actual distance, a station

of a given power operating simultaneous-ly on 1,410 and 7,500 kc could be received on the shorter wave (higher fre-quency) around the world, while the range would be less than 1,000 miles on 1,410 kc. This example is, of course, based on the supposition that terrestial. weather, and climatic conditions were equal throughout the world, that the same power were used in both transmis-sions, and that the receivers were of equal sensitivity.

Atmospheric disturbances occur on determinate frequencies, and are more general on the lower than the higher frequencies. Short-wave reception is seemingly attended by greater disturbances, on occasion, but this effect is the result of receiving the effects of atmospheric disturbances over a far greater area than would be detected by the duller, less sensitive broadcast band receiver with its more limited range, in comparison to the strength of the signals received from the transmitting station. Reception at the same distance of medium and short waves offers a comparison highly favorable to the short waves.

#### Short Waves to the Rescue

In tropical countries where medium band reception has been found impossible or practically so, short waves have rendered satisfactory service, and it is interesting to note here that in Colombia and Netherlands, India, radio did not emerge from the experimental stage until short-wave equipment of popular types became available. In both countries, broadcasting is now well established, entirely on the basis of short waves.

Short-wave communication offers this greater service area per watt, but it is as rigidly limited to the factors of power, distance, and receiver sensitivity as middle band communications. The power of short-wave transmitters is therefore as important in judging the receivability of short-wave transmissions as of those in the middle band, and therefore is con-sidered necessary to this listing of stations to the same degree.

#### W2XAF Begins Sending 'Mail' Toward Opposite Pole

After nine months of delivering mail to After nine months of delivering nual to the Antartic by way of short-wave radio, the "mailman" of the General Electric short-wave station W2XAF at Schenectady, N. Y., have been rewarded by being given still another route to cover. Having previously claimed that they had the longest "air mail beat" in the world, they have now definitely cirched the title against allcomers

cinched the title against allcomers. Just before taking their microphone trek to the base camp of the second Byrd Expedition, they recently delivered letters and messages to Rockwell Kent, who is sojourning in the front yard of the north pole with his son. The American artist, who will be pretty much of an expedition unto him-self, is spending two years writing and painting at Igdlossuit, island of Ubekjent, 600 miles within the Artic circle, and nearly as close to the north pole as Admiral Byrd and his men are to the south pole.

#### RADIO WORLD

## Establishing Ratio Values for Two Frequency Settings

IF only the relative values of capacity are correctly disposed about the scale of a frequency-calibrated dial, then the capacity ratios may be obtained when two settings are used for producing adjoining responses in a higher-frequency receiver, and by the ratio the harmonic orders may be determined. Thus, if the second and the third harmonics are the ones that cause the two response points, the ratio would be 4/9, meaning that the higher frequency of generation in the oscillator has a capacity of 4/9 that of the lower frequency of generation. It is understood that any one position of the generator scale is used, and any succeeding position that again repeats a response is the receiver.

Remember that the higher harmonic order refers to the lower frequency of the generator. That is plainly true, since the resultant response is due to first one frequency, then another, contributing successive harmonics. For instance, if F1 is the low frequency and F2 is the high frequency, some number multiplied by F1 produces FX, and some other number, multiplied by F2, also yields FX. Naturally a lower frequency has to be multiplied by a higher number to yield Fx, and a higher generator frequency multiplied by a small number to yield also Fx. The product always is the same frequency. Although this is exceedingly obvious it is a point sometimes lost to sight.

#### **Capacities Listed**

The method of capacity ratios was applied to the 334-A Signal Generator, which has fundamentals of 100 to 200 kc, and the capacities for producing the frequencies are given in the following table:

| kc  | mmfd | kc    | mmfd | kc    | mmf <b>d</b> |
|-----|------|-------|------|-------|--------------|
| 200 | 25   | 140   | 50   | 116   | 75           |
| 182 | 30   | 134   | 55   | 113   | 80           |
| 167 | 35   | 128   | 60   | 109.5 | 85           |
| 156 | 40   | 123.5 | 65   | 106.5 | 90           |
| 147 | 45   | 120   | 70   | 103   | 95           |
|     |      |       |      | 100   | 100          |

From the foregoing a curve could be drawn, and the ratios of capacity determined by dividing the capacity at one response frequency into the higher capacity at the next succeeding lower response frequency. Of course, if the scale of capacities is on the dial, so much the better, for then the capacities may be read directly, the ratio quickly determined, and any harmonic order known to a certainty. Either the answer is always a whole number, or if removed from a whole number it is very minutely so removed, and the nearest whole number is used for the harmonic order without possibility of error. The insignificant descrepancies are due to the capacity calibration, but do not affect the accuracy of the result.

The dial scale of the 334-A is different from that of the 333-A, for the 334-A is an harmonic-working device, whereas the other depends almost exclusively on fundamentals, uses switching and is more expensive.

#### Wavelength Use

The wavelength scale enables direct reading of the fundamental wavelengths, just as the equivalent fundamental frequency scale permits direct reading on fundamentals of those frequencies. And though the harmonic system as used affords determination in frequency, these may be converted to wavelengths by turning the pointer to an easy sub-multiple of the determined frequency, noting how many times the fundamental frequency goes into the measured high frequency, and dividing the wavelength reading of the fundamental by this multiple. For example: If the unknown turns out to be 4,000 kc—because the device is useful on short waves as well as on other waves turn the dial to read 100 kc, note that 100 enters into 4,000 just 40 times, read the wavelength on the opposite pointer as 3,000 meters, and divide 3,000 by 40, equals 75 meters.

Constructional and theoretical data on the 334-A were printed in the September 15th and 22nd issues. This week the architectural diagram of the wiring of the 334-A appears on the front cover.

The capacity comparison system is simply another form of the same problem, that of determining the harmonic order. The object is at first to have some system that will enable the identification of the harmonic. Methods requiring computation have been shown from time to time in technical books and the reports printed in magazines of learned societies.

Instead of capacity as the basis of comparison, of course frequency itself may be used. The method of utilizing the frequency ratios has been alluded to (issue of September 15th), but some further details will be given.

#### Use of Frequency Method

Suppose that two frequencies are to be compared. Let us select 120 and 128 kc. We know from the formula of product divided by difference that the resultant unknown frequency is 15,360/8, or 1,980 kc. We can of course divide either of the low frequencies into the sum and get the harmonic order for each, e.g., 15,360/120 = 16 and 15,360/128 = 15. Therefore the harmonic orders are 15 and 16 respectively, 15 applying of course to the higher frequency (128) and 16 to the lower (120). It is admittedly not the predominant

It is admittedly not the predominant purpose to determine what the harmonic order is, but what the unknown frequency is, using two settings of a lowfrequency generator to measure a higher frequency. But in view of the considerable adverse comment in the radio technical press on the usefulness of harmonic generators it is well to show in explicit detail that such confusion results merely from lack of comprehension of the subject, and not from a state of facts. Indeed, the harmonic method of measurement is accepted by leading scientists as being the principal one, "and not likely to be superseded," as one says, because of the wide range possible, with simplest and elementary apparatus. The only requirement is that the generator be accurately calibrated.

To return, therefore, to the example of an unknown frequency having been measured as 1,980 kc, and the identification of the harmonic order by another means, since the harmonic order is a reciprocal term, it can not be the basis of ordinary calibration. There is no means of reducing two independent variables to a single linear dimension, and computation is done.

#### How Ratios Work Out

If we divide the lower of the two frequencies into the higher we get a certain ratio: 128/120 = 1.0667. If we reduce 128 and 120 to the lowest terms we would get the same ratio, 1.0667. Therefore instead of using the full frequency we use the lowest terms, in this instance resulting from division of the two frequencies by 8. So 8 is the least common denominator, and when we divide the numbers by 8 what do we have? Why, we have the harmonic orders, 15 and 16. That is, 16x120 kc or 15x128kc = 1,980 kc.

Let us take a still simpler example, that of two low frequencies of 100 and 200 kc. If we reduce the ratio to the lowest terms we have 1 and 2. Therefore the harmonic orders are 1 and 2. If we adhere to capacity ratios we have squared terms, 1 and 4. Either way, we can obtain ratio factors, or fractions, and to these ascribe harmonic orders that are infallible, though the ratios for capacities would be different than those for frequencies.

for frequencies. When the harmonic orders are determined, if they are ratioed the result naturally will be the same as for the frequencies; e.g., 128/120 and 16/15 yield the same result, 1.0667. Therefore a table can be set up that enables determination of the harmonic

Therefore a table can be set up that enables determination of the harmonic order either from the frequency ratio or capacity ratio, and of course reciprocally would be applicable to the wavelength ratio.

The higher the unknown frequencies the smaller the differences in ratios, because the fundamentals are closer together to yield the consecutive responses.

#### **Table of Ratios**

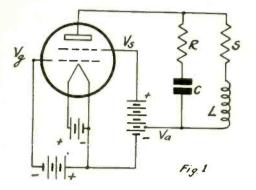
For a fundamental frequency range of 100 to 200 kc, as established in the harmonic-type signal generator 334-A, harmonic orders up to 25 and 26 would permit frequency measurements up to 5 mgc. The table is given herewith. Any who desire to extend the range may do so by carrying out the division for values of 27/26, 28/27, up to infinity divided by infinity plus 1, if he likes:

| Harmonic Order             | Harmonic Order       | When the               |
|----------------------------|----------------------|------------------------|
| of the Higher<br>Frequency | of the Lower         | Higher /Lower          |
| Read Is                    | Frequency<br>Read Is | F Equals<br>This Ratio |
| 1                          | 2                    | 2                      |
|                            |                      | 1.5                    |
| 2                          | 1                    |                        |
| 2<br>3<br>4<br>5<br>6<br>7 | 3<br>4<br>5          | 1.333                  |
| E .                        | 6                    | 1.25                   |
| 5                          | 7                    | 1.2                    |
| 7                          |                      | 1.167                  |
| 0                          | 8                    | 1.143                  |
| 8                          | 9                    | 1.125                  |
| 9                          | 10                   | 1.111                  |
| 10                         | 11                   | 1.1                    |
| 11                         | 12                   | 1.09                   |
| 12                         | 13                   | 1.083                  |
| 13                         | 14                   | 1.0761                 |
| 14                         | 15                   | 1.071                  |
| 15                         | 16                   | 1.0667                 |
| 16                         | 17                   | 1.0625                 |
| 17                         | 18                   | 1.0588                 |
| 18                         | 19                   | 1.0555                 |
| 19                         | 20                   | 1.053                  |
| 20                         | 21                   | 1.05                   |
| 21                         | 22                   | 1.048                  |
| 22                         | 23                   | 1.0455                 |
| 23                         | 24                   | 1.0434                 |
| 24                         | 25                   | 1.0434                 |
| 25                         | 26                   |                        |
|                            | 20                   | 1.04                   |

When the harmonic orders are obtained they may be multiplied by the frequencies read and in each example will yield the same product, that is, confirm the unknown frequency as being that product.

#### September 29, 1934

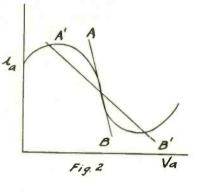
## Radio University



#### A.C. and Pulsating D.C.

WILL YOU PLEASE explain your position that there is no alternating current in the plate circuit of a resistancecoupled amplifier? It is assumed a.c. is put into the grid circuit or elsewhere.— I. K. C.

That proceeds from a close adherence to the definition of what is alternating current and what is direct current. In common expression "a.c." in the plate circuit refers also to pulsating d.c., where the pulsations are of an a-c nature. Howthe pulsations are of an a-c nature. ever, with stricter definition of the two aspects, consider a.c. in its true form put into the grid circuit, the d-c potentials applied to the tube as usual. There is a resistor in the plate circuit, or the plate may be grounded to a positive potential and the conductive space in the tube con-sidered, it makes no difference. The only sidered, it makes no difference. type of power present in the load resistor or space conductor is that supplied to it, which is d.c. However, this d.c. is being acted upon by a.c. due to the grid in-fluence. That does not change the nafluence. That does not change the na-ture of the plate circuit power at all. The grid effect modulates that d-c power, but actually no a.c. is present as such. Pulsating d.c. is the name for it. If there is a resistor load, the same pulsations are present. If a stopping condenser is between plate of that tube and grid of the next, a.c. is put into the second grid cir-The condenser therefore acts as a sort of converter. The a.c. arises from the pulsating d.c. charging the condenser, which discharges at the same period into the leak. If there is a coil in the plate circuit, the a.c. is reincarnated due to electro-magnetism. When current flows through an inductance there is a mag-netic field. When this current is modulated with pulses, that is, when the current is pulsating d.c., there takes place a reincarnation of a.c. due to the identical variations in the magnetic field. Still there is no a.c. in the plate circuit, strictly speaking, but it is present in the magnetic lines of force about the coil. Hence electro-magnetic coupling becomes feasible. In the case of leak or coil in sub-sequent grid circuit (following tube) the condenser simply discharges either into and delivers a.c. a coil or a leak. If there is a coil then the electro-magnetic condition exists again, and a.c. is present, but so is it present if only the leak is considered, because the load in this subsequent grid circuit receives a.c., no mat-ter what the load is. The practice of not differentiating between a.c. and pulsating d.c. in such circuits is a handy one. Every one is presumed to know what is meant. Besides, a.c. meters will read pulsating d.c., so a general coverage by the description "a.c." is not amiss



#### **Television Method**

WILL YOU PLEASE give a brief outline of how television is worked? I do not know anything about it. Also I am aware that a sketchy outline which aims mostly at simplicity has to sacrifice some accuracy. But at present I am all at sea about the process. So must many another be.—T. F. C.

First we have something that is to be seen. It may be a close-up of a person, it may be a group, or a scene. It has to be formed as an image, and a camera could be used, the image being cast upon something, say, a ground-glass. Or the image may be present on a movie Or film. Anyway, there is a picture to be scanned, one of actual or apparent mo-The movement is either natural in tion. the actors and scenery or it is of the illusory type as in the movies, where a succession of stills, say, 24 pictures per second, create the illusion of motion due to persistence of vision. Now we have a picture but can not send it out as such to be picked up by receivers. We have to break up the picture by some method. This is called scanning. The effect of playing a spot of light horizontally across a picture, and covering the picture quickly by dra "line" drawing the resultant horizontal light "line" down the length of the picture, would constitute scanning. The resultant lights and shadows, spot at a time, are introduced into a photo-sensitive de-The light values are changed into lent current values. This is rectivice. equivalent current values. This is recti-fication. The electric current values may be used as modulation and impressed on a radio wave. At the receiving end a all, a detector in the set removes the carrier, and the television frequencies, or picture frequencies, alone remain and are fed into a device that changes the electric current values back into light values. The light of the lamp is then scanned at the receiving end to piece together, as it were, the elements into which was originally broken up to produce the electric pulses. The result is viewing at one place the movements that took place of persons and things at a distant place, in other words, television. At the trans-mitting end the method of changing the light values to current values may be different from what has been explained. A photo-electric cell system may be used, so that either mechanical or electrical scanning controls the actuation of the cells by the amount of light and shade per picture element, but somehow the picture has to be broken up and the dissections turned into electric values. The electric scanning system at the sending end uses a photo-electric-sensitive device in a cathode-ray oscillograph tube (the

photo-cells replacing the usual fluorescent screen) but at the receiving end the fluorescent screen is used. No moving parts intervene. This would be splendid if there were enough light. The best illumination has been demonstrated in a system using ordinary lamps the light from which is controlled by an improved Kerr cell.

#### \* \* \* The Limiting Factor

WHY IS IT TRUE that the curvature of the characteristic is the only thing that limits the amplitude of an oscillator? Why would it be possible for the amplitude to be infinite if the curvature did not exist, but the grid-voltage, plate-current curve was a straight line? Are there any oscillators that are free of harmonics?— I. H. C.

The curvature of the characteristic is an expression used to denote the fact that the tube's operating resistance is of changing value. There is very high authority for the statement that the curvature is what limits the amplitude but we were never convinced. We can conceive of the amplitude being limited under any conditions where there is resistance in the circuit, whether the curve is a straight line or not. What seems to us to be a stricter limitation on the amplitude is the law of conservation of energy. The total power in the operating circuit can not be greater than the supply. Hence in-finite amplitude could not be realized. There is no such thing practically as a tube oscillator free of harmonics, although the harmonic content can be greatly reduced, and made almost negligible in fact, by operation over a straight portion of the characteristic. The moment grid current flows this harmonic-checking becomes impossible of full attainment. Hence nearly all systems in which the harmonic generation is suppressed a great deal are of limited amplitude, compared to the B voltage supplied.

#### \* \* \* Computing Harmonics

IS IT a fact that the harmonics can be computed from the characteristic curve of a vacuum tube, and if so will you please state in general the basis on which this is done? I would like the theory expounded, rather than the precise method, as I could develop the practice from the theory.—P. L. M.

Yes, the characteristic curve can be made the basis of harmonic computation. In the diagram Fig. 1 represents a vacuum tube circuit, with Vg the grid voltage, Vs the screen voltage, Va the anode or plate voltage. The tuning condenser C is rep-resented by itself and also with a series resistance R shown as representing the equivalent series resistance of the con-denser, likewise the series resistance S represents the equivalent series resistance of the coil. These resistance values change with frequency. Thus the current in any variably-tuned circuit with which these constants are associated changes. Likewise the tube characteristic alone is that of a changing resistance during operation, since the current is not constant. Fig. 2 shows an exaggeration of the characteristic curve, with A'B' representing a linear characteristic, and AB covering that part of the circuit's charac curve that is practically linear. characteristic Since harmonics are due to a multiplicity of sine waves, the departure from linearity, expressed in angular terms, can be used expressed in angular terms, can be used for computing the harmonic content. The A'B' line alone is for steady resistance, not realized. The AB line is for uniform change of resistance, with which the curve coincides only slightly. Chords taken from various points of the slopes measure the harmonic content. the harmonic content.

#### VTVM

WILL YOU KINDLY state whether it is practical to have a vacuum-tube voltmeter, using a single tube, for a wide range of voltage measurements, and whether the grid-current of straight diode type is preferable? Are the calibrations independent of frequency and will they stay put? What can be done to aid the stability?—U. H.

It is not practical to have a wide range in a single instrument such as you describe, although this statement is some-what related also to an answer to the question whether a diode or a grid-leak type circuit is preferable. The diode can be operated without any power expended, save for the normal application of d-c potentials to the tube. That is, the tube draws no current from the measured source, neither does it draw anything worth mentioning from the cathode (filament). The voltage range would be small. If any appreciable extension were to be introduced it would necessitate higher B voltage and re-biasing accordingly, and also introduce the danger of connecting a high-voltage unknown when the instrument was set to read only small voltage, and thus damage the tube. Even the diode draws a bit of current after the unknown exceeds a certain low voltage, but this may be neglected. In the gridcurrent type, for the usual purposes, that is, no elaborate refinements required, even the flow of grid current need not be con-sidered. The measurements of these in-struments, both types, are independent of frequency, except that at low frequencies there is a low reading unless the grid condenser is some 0.02 mfd up for a leak of megohms. By the way, it is not practical to use a voltage divider resistor across the input for unknowns, and con-nect the VTVM to a small part of the resistance to increase the provider the resistance, to increase the range, as the potential divider draws current from the measured source, and it is to avoid this that the thermionic voltmeter is used. that the thermionic voltmeter is used. Usually up to 6 volts are measured. For higher voltages, say, 6 to 30 volts, the slide-back type VTVM instrument is preferred. For ranges to 6 volts the fixed-bias or grid-current-bias type may be used be used.

#### Tube Gets Too Hot

THE PENTODE POWER TUBE in my set sometimes gets very hot, and even reddish inside, near the base, and I was wondering if you can suggest a cure?-J. K.

The tube itself may be defective. An-other possibility is that the tube is being other possibility is that the tube is being operated at too low a bias, or even at zero bias, due to a misconnection in the ex-ternal circuit. A third possibility is that far too much signal is being put into it, and grid current flows. This tends to make the tube lose bias, in the absence of resistance and condenser to operate in leak-fashion. So interrupt the grid return for the pentode with a resistor of 0.1 meg. and put a large capacity across 0.1 meg. and put a large capacity across it, say, 1.0 mfd. up. It is also possible that nothing is wrong save that the plate voltage is much greater than the recommended value.

#### **Constants for Resistance Audio**

**Constants for Resistance Auto** IN A RESISTANCE-COUPLED audio amplifier, is it necessary to select the stopping condenser and grid leak values so that the time constant will be just right?—R. E. No. There are numerous other influ-

ences affecting the amplification, and we can't see that the time constant has much to do with the problem. There is inevitable feedback, positive or negative, some-times one way in one stage, the other way in another stage. Negative feedback reduces amplification, especially on the low notes. Positive feedback aids amplificanotes. Positive feedback aids amplifica-tion. The aid may be too pronounced at some particular frequency, and then there

is oscillation, evidenced by slow periodic phenomena (motorboating) or fast phe-nomena (howl, screech or whistle). These feedback considerations, especially in high-gain audio circuits, are almost controlling. There are numerous means of correcting for any troubles that arise. Principal among them is use of enor-mously large filter and bypass capacities, to reduce the common impedance.

#### **Duplicating Scale**

IN SIGNAL GENERATOR where it is desired to use the same calibration for two bands-multiplying the calibration by a factor to obtain the news and higher frequency readings-is it prac-

rately? Have you any suggestions?—B.C. No, the accurate selection of the in-ductance, while important, is not of it-self sufficient. The smaller coil may be expected to have smaller distributed ca-pacity. Capacity differences can not be compensated by inductance. The capaci-ty compensation may be effected by using separate trimmers, or by putting a re-sistance in the plate circuit, bypassing it with different switched-in capacities as with different switched-in capacities, there is reflected back a small parallel capacity on the tuned circuit. Correctly different values of grid condenser also would suffice, since the effect of the grid capacity is that of a much smaller capacity. In the foregoing examples it is as-sumed that the grid circuit is tuned. When the circuit is perfected, any given position of the low-frequency tuning of the calibrated generator, yielding a beat with another oscillation of the same frequency, should yield the same beat when the switch-over is made, due to an har-monic, or higher harmonic, of the additional generator being then the second frequency for beating. This method of balancing, particularly using separate trimmers, is used commercially and works well. \* \* \*

#### **Cardboard Tubing**

IN DAYS GONE by I used to read

about coils wound on cardboard. I sup-pose they are "out" in these days of ad-vanced technique.—P. O'C. If a coil is wound simply on a card-board form, naturally it will not be much of a coil. Inimerse the cardboard in water and note how fairly well it

imitates blotting paper. If the form can absorb moisture readily it is not good. However, even cardboard can be treated so that the resultant coil form is acceptable. Soak the cardboard form in molten parrafin wax, with the fluid at a higher parrann wax, with the huld at a inglici-temperature than boiling water. After the winding is put on, give it a good coat of shellac and afterward bake the fin-ished product dry. Metal pieces, metal terminals, etc., should be avoided on the coil form as much as possible. Actual coil form as much as possible. Actual measurements have been made on such a coil for broadcast frequencies. The results are quite favorable, much better than those from cheap commercial coils wound on a very low grade phenolic compound.

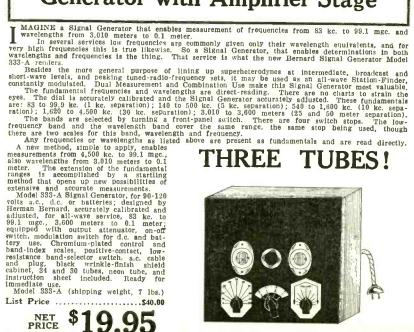








Model 333-AK, instructions (less tubes), complete kit; list price, \$32.00. Net price ......\$16.00



DIRECT RADIO CO.

www.americanradiohistory.com

145 West 45th Street, New York, N. Y.

## Speedy Messages Sent on Micro Waves as Facsimiles, Presaging End of Morse Code

The scanning principle is being applied by the Radio Corporation of America to messages and pictures sent by micro waves as the advance step in the revolu-tionization of commercial communication.

Due to the peculiar properties of the very, high frequencies of carrier transmission, wavelengths below 5 meters, in-cluding penetration over a distance in general limited by the horizon, pictures can be sent in terms of current values corresponding to the values of light and shade in the original and can be restored to the original picture in the manner of In fact, some engineers betelevision. In fact, some engineers be-lieve that the first step toward practical television is the solution of the utilization of the micro waves for fac-simile reproduction. Fac-simile refers to literal re-production of still pictures. By television is meant usually moving pictures.

#### May Spell End of Code

Since the horizon distance is normally 25 miles, but may be extended by transmission from altitudes, it is believed that even greater distances than 40 miles can be achieved reliably. Guglielmo Marconi transmitted centimeter waves some 160 to 170 miles.

The present plan is to perfect the methnow being used experimentally, ods whereby messages are treated visually, instead of being reduced to dots and dashes for code transmission. The ulti-mate elimination of the Morse code, because the picture of the message can be transmitted, is prophesied by some.

The Radio Corporation of America

and RCA-Victor Company have been ex-perimenting with micro waves, as has the National Broadcasting Company, the chief interest of the NBC being in television. The same principle as used in the movies and in television is to be fol-lowed, first 20 pictures a second, how-ever, and later possibly the preferred 24.

In television it is necessary to receive these pictures as modulation impulses and gather them together again by a scanning process to reconstitute each picture and use the varieties for creating the illusion of motion. As is well known, movies consist of still pictures. The film with its succession of "stills" is moved in front of a lamp and behind a lens, the sprocket system causing each picture to stand still for a fraction of a second. Persistence of vision, a phenomenon of the eye, creates the illusion of motion.

#### **Relays and Boosters**

The plan as applied to messages, however, does not require the successive use of different poses to create the idea of motion, as no motion is wanted, only the message. Therefore each of the 20 or 24 pictures per second may be a message, and experiments already have been successful whereby several messages have been sent on the same micro wave at the same time without confusion. This is same time without confusion. the advanced counterpart of multiplex

telegraphy. Due to the relatively short distances covered by micro waves it would be necessary to relay messages for covering considerable distance. This necessity has

eliminating the use of grammar and vocabulary. All that any person needs to understand or transmit a message is the code dictionary which is arranged in such a manner as to make every combination readily accessible to the use, it was said.

The message transmitted to short-wave listeners around the world by WBNX consisted of eight code words and three proper names, which was equivalent to 110 English words. The reason for this inconsistency, Goldstein explained, is due to the fact that the radio language re-cuires favor words. quires fewer words.

The message sent by WBNX was: "RE SOFADOSI CANADIAN DX RELAY SOFADOFA LADO DOFAMISO DON LEE DOFAFADO RFALASO SUE ROYAL."

#### The Translation

Translated in English, the message was Translated in English, the message was. "This is station WBNX operating on 1,350 kilocycles, 222 meters, located in New York City, New York. This message comes to you by means of the Spatari Radio Code, a new method of communication eliminating the problem of languages. This broadcast has been arranged in co-operation with the Canadian DX Relay and is dedicated to that organization's world-wide membership. The originator of this system of communciation asks your cooperation in making it universally known. Your commentator for this pro-gram is Don Lee. At this time we bring to you a song interlude by Sue Royal."

#### LITERATURE WANTED

M. C. Lake, Lake View, N. Y. Buddenberg & Co., Lda., Merced 774, Casilla 826, Santiago, Chile, S.A. Ernest W. Hull, Craig, Colo. Earl Clark, Route One, Harrisburg, Ill. Irvin R. Grant, Ola, Ark. E. Ranzi de Angelis, Via Masone 10, Bergamo, Italy. H. E. Howell, "Radio Service," R.R. 1, Blacklick, Ohio.

establishment of experimental led to booster stations, the plan being to enlarge the short-wave radio message servof RCA Communications, Inc., to enable the sending of messages in facsimile, instead of in code, and at a much greater speed. Moreover, facsimiles may be applied to anything, including photographs, drawings, contracts, etc. The capabilities comprehend anything that can be photographed.

#### **Obey Laws of Light**

The present short-wave communication system is developed by RCA Communica-tions, Inc., on the idea of New York City as the world's message center. This idea would be carried out also in going to micro waves. Moreover, for local messages high points of radiation, as from tall buildings that abound in the metropolis, could be utilized. The buildings creating the skyline have been found not to be a disadvantage, as it is easy to attain a height that enables the waves clearing the obstructions.

Micro waves behave something like light waves and are subject to stoppage by opaque objects. Their frequencies are nowhere nearly as high as those of light waves, but the absorption, reflection and refraction follow the same laws as do light waves, and of course the micro waves can be reflected from parabolic and other mirrors, and concentrated in their paths by beam antennas, just as light is subject to beam transmission and concentration by narrowed reflections.

#### Press-Radio Bureau Failure, Dill Asserts

The enduring squabble between the broadcasting stations and the newspapers and news-gathering associations has not been satisfactorily compromised by the brief news bulletins that the news gatherers permit the stations to broadcast, according to Senator C. C. Dill of the State of Washington. Senator Dill long has been the sponsor of radio legislation originating in the Senate.

The compromise method, which followed protests by newspapers and news associations that their legal rights were being invaded by stations that used news they had no part in gathering, is applied by the Press-Radio Bureau. This bureau, said Senator Dill, is a failure. The results, he declared, are chaotic, as

the listening public does not get from the stations what it requires in the way of news. "The stations should be permitted to

furnish up-to-the-minute news, and for longer periods than the present brief bul-letins," added Senator Dill. "Otherwise stations will find a way to create a means of supplying to their listeners the news that is wanted."

#### Dr. Andrews Joins Staff of National Union Corp.

National Union Radio Corporation of N. Y. announced that Dr. V. J. Andrews has joined the technical-sales staff. Dr. Andrews was formerly with the Radio Engineering Section of the U. S. War De-partment, Fort Monmouth, N. J. With the National Union organization Dr. Andrews is attached to the polos di

Dr. Andrews is attached to the sales division and will work with radio set manu-facturers in circuit development and scientific problems connected with receiver design.

## DO-RE-MI CODE HASN'T A THING TO DO WITH \$\$

One of the most revolutionary steps in the history of radio was demonstrated at 1:00 a. m. recently when WBNX, New York City, introduced a "radio" language designed to eliminate the confusion of languages in international broadcasts.

Given in cooperation with the Canadian DX Relay, a short-wave organization cov-ering the United States, Canada, New Zealad and Europe, the program originated as a test in DX reception and was under the direction of Dr. Herbert L. Wilson, station engineer. Air channels on the 1,350 kilocycles band used by WBNX were cleared throughout the United States for the occasion.

#### **Eight Code Words**

Described by Leon Goldstein, publicity director of WBNX, the new language was defined as a "spoken code" based on the notes of the musical scale which he de-clared were adaptable phonetically to all civilized languages. DO, RE, MI, FA, SO, LA, SI, comprise the alphabet of the new language and it was explained that out of these seven syllables a total of 960,799 words or combinations are obtained, more than sufficient to provide for every contingency of a language.

Each of the combinations express complete thoughts instead of words, thereby

## **Station Sparks**

### By Alice Remsen

R ECENTLY HEARD A SONG done by the King's Guards, entitled "Nobody Loves a Riveter But His Mother"; I'm inclined to believe that is true; there's a riveter on my street, and he's making the afternoon hideous with his old riveting machine. It's almost impossible to concentrate on tapping out this column on my trusty Remington, especially when I'm also trying to listen for America's Cup race results. Oh, well, here goes for a bit or two of news, anyhow. . . . Henry A. Woodman, who for years has been traffic manager of the NBC, has been appointed general manager of Station KDKA, Pittsburgh. Mr. Woodman suc-ceeds William S. Hedges. . . Ann Jami-son, the young Canadian coloratura so prano, now heard in the Palm-Olive Beauty Box Theatre programs, may think herself a very lucky girl. She gave but one audition, and was immediately signed for the prima-donna role in "The For-tune Teller." Miss Jamison, who has sung in concert and on the air in Canada, and whose voice was trained in Europe, came to New York less than a month ago. . . .

#### JIM IS TOMMY'S BROTHER

James Meighan, who is being co-starred yames Meignan, who is being co-started with Rosaline Green in a new dramatic series, "Peggy's Doctor," over NBC, is a nephew of the famous screen actor, Thomas Meighan. . . Tommy Harris, the "Little King of Song," one of the best known radio artists on the Pacific Coast, is now being featured in a regular weekly series of programs over an NBC-WEAF series of programs over an NBC-WEAF network, each Thursday at 4:30 p. m. . . . Another West Coast favorite is finding new fan friends in the East. He is Ar-mand Girard, youthful and handsome Californian basso. He is heard each Thursday over an NBC-WJZ network at 7:30 p. m. . . The NBC Music Apprecia-tion Hour begins its seventh consecutive season on Friday, October 5th, at 11:00 a. m. over the combined coast-to-coast stations of the NBC-WEAF-WJZ net-works. Doctor Walter Damrosch, dean of American conductors, assisted by Ernof American conductors, assisted by Ernest LaPrade, has carefully arranged the concerts to supplement instruction in the concerts to supplement instruction in schools by the music teachers and super-visors. . . Albert Payson Terhune, who has returned to the air with his "Dog has returned to the air with his "Dog Dramas," every Sunday at 5:45 p. m. over WJZ, is presenting an innovation this year; it is a radio dog show open to mon-grels and pedigreed pups alike. All dog owners are invited to submit photographs of their pets, and numerous prizes and blue ribbons will be awarded each week on the basis of the photographs received. William Gaxton, Betty Starbuck, Thomas Meighan, Oscar Shaw and many other stage and screen celebrities were on hand to greet Charles J. Correll and his wife, when they arrived on the S.S. Aquitania after having visited England, France and Italy. Correll, as you prob-ably know, is "Andy" of "Amos n' Andy."

#### MET. SINGER NEW AIR STAR

Rose Bampton, celebrated young American contralto of the Metropolitan Opera Company, will make her radio serial de-but as the star of a new and elaborate but as the star of a new and elaborate musical program to be presented over the NBC networks by Smith Brothers on Saturday, October 6th, at 9:00 p. m. "Songs You Love" will be the title of the new series. . . Harry Salter has left for the Coast, where he will conduct the Log Cabin Orchestra for Lanny Ross on the latter's new program Each Wednesday latter's new program. Each Wednesday at 8:30 p. m. over on NBC-WJZ net-work... Danny Malone, the "fame-in-a-night" Irish tenor, who is now repeating over NBC networks the success that

made him one of the most popular singers in English music halls and radio, has acquired the "swing" of American radio technique during his month on the air technique during his month on the air here. As a result, he is now on a new and augmented schedule of broadcasts over an NBC-WEAF network. He is heard on Mondays, at 11:00 p.m.; Thurs-days, at 7:30 p. m., and Saturdays at 10:30 p. m... Frank Buck has deserted WJZ in favor of WEAF. Since the re-turn of Amos n' Andy to the air. Buck will have the same sponsor and the same time however-Pepsodent and 7:45 p. m. time, however-Pepsodent and 7:45 p. m. Queena Mario, famous Metropolitan Opera Company lyric soprano, is now to be heard in a new series of programs for the American Radiator Company, every Sunday at 7:30 p. m. over an NBC-WEAF network. . . Jane Froman, the beautiful radio and stage singer, is being starred by Pontiac in its new series over NBC-WEAF, together with the Modern Choir, Don McNeill and Frank Black's Orchestra; am very glad to note also that Meyer Rappaport is receiving credit for his fine harmony arrangements used by the Modern Choir. Meyer has been one of the outstanding vocal arrangers in New York for a considerable time. . . .

#### MILDRED BAILEY BACK

And "Plantation Echoes" brings Mildred Bailey back on the air October 1st, with Willard Robison's fine Deep River Orchestra; don't miss this; the time set is 7:15 p. m. over an NBC-WJZ network, each Monday, Wednesday and Friday, under the sponsorship of Vick's. . . Ocunder the sponsorship of Vick's. . . . Oc-tober 1st also marks the return of Elsie Hicks and Nick Dawson in "Dangerous Paradise"—Mondays, Wednesdays and Fridays at 7:45 p. m. NBC-WJZ. Spon-sored by the John Woodbury Company. . . . Jolly Coburn's Orchestra has been selected to open the new Rainbow Room Cafe, atop the RCA Building in Rocke-feller Centre. Coburn will also be spon-sored by the Sparks Withington Com-pany, in a new series starting October 14th, and each Sunday thereafter at 6:15 p. m. over an NBC-WJZ network....

#### OVER AT COLUMBIA

Over at 485 Madison Avenue, where Columbia holds sway at WABC, the big event for October 2d is the opening of the new Camel Caravan series, with Glen Gray's Casa Loma Orchestra and Walter O'Keefe, Annette Hanshaw and Ted Hus-This will be a twice weekly halfing. hour broadcast; Tuesdays at 10:00 p. m. and Thursdays at 9:00 p.m.... And then "The Shadow" returns to the Columbia net-work on October 1st. Frank Readick will . And then play his old role of the Shadow under the play his old role of the Shadow under the sponsorship of D. L. and W. Coal Com-pany, for Blue Coal; each Monday at 6:30... The Booth Fisheries Corp. has turned to radio with a weekly drama called "Fish Tales," each Wednesday at 11:15 a. m.; WABC and thirteen other Columbia stations. . . . George Gershwin, supported by Louis Katzman's Orchestra, Dick Robertson, Rhoda Arnold, Lucille Peterson and a male sextet, is being sponsored by Health Products, Inc., in the in-terests of Feenamint; each Sunday, at 6:00 p. m. WABC and Columbia network. . It is good news to hear that Atwater Kent has returned to the air, this time, however, over the Columbia network. Josef Pasternack's Orchestra will be featured and world-famous artists will be presented as guests each week; Monday's presented as guests each week; Monday's at 8:30 p. m. . . . Chesterfield returns to Columbia on October 1st with an impos-ing array of talent, including Rosa Pon-selle for the Monday programs, Nino Martini for Wednesdays and Greta Stueckfold for Saturdays. Andre Kos-telanetz and his forty-piece orchestra will be featured on each program. 9:00 p. m. will be the time for each of the three-a-week broadcasts. . . In the Columbia week broadcasts. . . In the Columbia "Ouotes of the week" Jeanie Lang says: "I've given up squeaking my songs. Al-

#### A THOUGHT FOR THE WEEK

T HAT tragedy of the sea, the burning of the Morro Castle, brought out vividly the fact that in the final analysis the scrap between newspaper and the radio will be settled by facts rather than by argument. It is interesting to note that millions of people in all parts of the world received their first intimation of the awfulness of this catas-trophe through the resources of radio.

Of course, the fact that the Morro Castle catastrophe started during the very early hours of the morning—that is, between the latest regular morning editions and early evening editions, gave radio an advantage in the matter of time. The newspaper offices were deluged with inquiries about the disaster hours before their regular editions were issued. Incidentally, here is one instance of news so great and overpowering in its significance and importance that there was very little chance for anybody to fight over the matter of precedence or copyright values.

though this manner of singing won me a screen role in Paul Whiteman's picture a few years ago and sent me on my way, I think it is about time I grew up. I'm think it is about time I grew up. I'm going to sing right out like other people and I promise there won't be any more and if provide won't be any more squeaks out of me—only a giggle now and then." Well, I guess we can stand for a giggle, providing you do keep to the now and then, Jeanie!

#### STUDIO SHORTS

Walter Preston, NBC baritone, is writing a book on—of all things—tennis. It will be titled "Life Begins at 40-Love." . Leo Reisman recently insured his Guarnerius violin for \$30,000. . . . Holly-wood is after James Melton. They'll get him yet I . . , Howard Claney, NBC an-nouncer, is showing a group of paintings he made of Parisian landmarks and shipboard scenes during a brief vacation to France.... Ralph Kirbery loves to catch France. . . . Ralph Kirbery loves to catch fish, but always refuses to eat the fish he catches. . . . Barry McKinley was a tap dancer before coming to radio. He still taps for exercise. So do I, Barry! We'll hold a match one of these fine days. . . . Nearly a million copies of Tony Wons' Scrapbook have been sold in seven years. . . . Ray Heatherton was once employed by the New York Telephone Company to by the New York Telephone Company to sooth ruffled customers; he is still sooth-ing listeners—for NBC and Fels Naptha. ... Richard Himber was a package wrapper in a department store and started his musical career as secretary to Rudy Val-lee. . . Ethel Shutta was once a chorus girl in a Chicago theatre. . . William Daly collects road maps. . . Vivienne Segal collects first editions. . . . Cyril Pitts collects ties, books, and automobiles. . . . It takes Dwight Weist, movie mimic, just about ten hours of listening to perfect an impersonation. . . . Frank Crumit and Julia Sanderson, although old stagers, are

Julia Sanderson, although old stagers, are always nervous before a broadcast... I CAN RECOMMEND: HALL OF FAME, Sunday, 10:00 p. m. WEAF... BOAKE CARTER, Mondays, WABC, 7:45 p. m. .. LAWRENCE TIBBETT, Tuesdays, WJZ, 8:30 p. m. .. TOWN HALL TONIGHT, Wednesdays, WEAF, 9:00 p. m. .. VERNA OSBORNE, Thursday, WOR, 1:45 p. m. .. KINGS GUARD QUARTET, Friday, WJZ, 8:45 p. m.,—and ROXY REVUE, Saturday, WABC, 8:00 p. m.

### COMPLETE YOUR SUMMER FILE OF RADIO WORLD

If you are short of any summer issues of Radio World, send us 15c for each copy or any 8 for \$1.00. Or start your subscription with any date you wish. Radio World, 145 W. 45th St., N. Y. C.



Two knobs. One tube socket. One oil socket. One Hammarlund 0.00014 mfd. tuning

is to 200 meters. Here's what your gl One punched chassis metal. Pour small-diameter pluc-in colls (not the larce ones shown below). One 10-ohm prioratal. One switch. One switch. One output binding post assembly (for phones).

One battery cable. One dial.

**DE-LUXE SHORT-WAVE PLUG-IN COILS** 

(*Two ½-volt dry cells, 10c type, 22.5-volt B battery, 30-tube* and phones not supplied.) Order PR-SCK and remit \$6.00 for one full year's subscription (52 issues. one each week) and kit of parts will be shipped promptly, small transportation charge collect.

One Hammarlund 0.00014 mfd. tuning condenser. One 0.0001 mfd. grid condenser. One 0.0001 mfd. adjustable series an-tenna condenser (adjust with screw-driver at rear for keenest response once on each hand).

The precision type, silver-rib-bon-wound plug-in colls are ob-tainable as gifts in either the four - Drong or six-prong varie-ties.

SPECIALI

Both sets of coils (four 4-prong and four 6-prong) free with a \$9 sub-scription, 78 is-sues. Order PRE-FPSPBC.

-



For the experi short - wave en-thusiast precision type plug-in colls, wound on special forms, of special sliver ribbon wire, prove valuable. Cover-age, 12 to 200 meters, using 0.00014 mfd. The four-Drong colls illustrated reveal the special precaution of ribbed forms. so that the wire will touch only a minimum amount of the form. to reduce losses to a minimum amount of the form. 1.25 inches. Order PR-FFBC0 and send \$4.00 for a 32 week subscription for RADIO WORLD. Postage prebaid.



Often an expert short-wave set constructor or operator desires precision coils for use as interstage couplers to a regenerative detector. It has been found by vast experimenting that the three-winding coil is far superior for this Durbose than the two-winding coil with any of the makeshifts, like choke and stopping condenser. We offer a set of four 6-prong, 1.25-inch diam, coils (otherwise same as the four-prong illustrated at left). Ask for PRE-SPBC and send \$6.00 for a full year's subscription (52 issues, one each week). Malled Postage prepaid. prepaid.

#### DUAL-BAND TUNING UNIT

<text>



WHAT RADIO WORLD IS

RADIO WORLD, now in its thirteenth year, offers the super advantage of very latest news of circuits, tubes and station lists, covering ultra frequencies, short waves and broadcast waves. RADIO WORLD is written and edited by experts whose daily laboratory work is reported in the authentic columns of this first and only national radio technical weekly. Knowledge gained from RADIO WORLD enables you to improve the performance of the sets you build or service. 15c, copy. \$6.00 yearly (52 issues); 26 issues. \$3.00; 13 issues, \$1.50; trial subscription. 8 issues, \$1.00. RADIO WORLD, 145 WEST 45th STREET, NEW YORK, N.Y.

**A COMBINATION OFFER!** RADIO WORLD and "RADIO NEWS"



#### Canadian and Foreign, \$1.50 extra.

Canaduan and Foreign, \$1.50 extra. You can obtain the two leading radio technical magazines that cater to experimenters. service men and students, the first national radio weekly and the leading monthly for one year each, at a saving of \$1.50. The regular mail subscription rate for Radio World for one year (52 weeks). RADIO WORLD, 145 West 45th Street. New York. N. Y. is \$6.00. Send in \$1.00 extra. get "Radio News" also for year-a new issue each month for tweive months. Total 64 issues for \$7.00.

RADIO WORLD, 145 West 45th St., N. Y. C.

#### DIAGRAMS 115 FREE

1130 DIACINAIVIS FREE 116 Circuits Disgrams of Commercial Receivers and fower Supplies subplementing the diagrams in John P lider's "Trouble Shooter's Manual." These schematic interasts of fastor's Manual." These schematic subde the MOST INFORTANT SURBERN GRID HE The 16 diagrams, each in black and white, an sheet why a li inches, punched with three standard holes for bots-less binding. constitute a subplement that must be bots-test binding. constitute a subplement that must be bots the manual complete Circuits include Rosch 54 D. C. screen grid: Beskir Model F. Croiler 30, 21, 23 acreen grid: Everady series the transmitte the manual complete the creast include Rosch 54 D. C. screen grid: Beskir Model F. Croiler 30, 21, 23 acreen grid: Everady series the strokes testic testics: Philes 76 asreen grid. The screen grid of 15.55, and have these diagrams do iverd to your FEREN

Radie World, 148 West 45th St., New York, N. Y

NEW RADIO AMATEURS HANDBOOK, 180,000 words, 207 illustrations, 218 pages (10th edition, issued 1933). Issued by the American Radio Relay League. Price, 51.00 per copy. Radio World, 145 West 45th Street, New York, N. Y.

#### John F. Rider's Vol. IV **Perpetual Trouble Shooter**

Volume IV, Price \$7.50, postpaid

Also: Volume I, Rider's Perpetual Trouble Shooters

 Volume I, Rider's respectual Arouse class
 \$7.50

 Manual
 \$7.50

 Volume II—Does not duplicate Vol. I.
 6.50

 Volume III
 7.50

 Rider's Combination "3 in 1" Manual, now
 7.50


 Rider's Combination "3 in 1" Manual, with
 21.50

 Convinct handles
 25.00

 carrying handles

Address: BOOK DEPT. RADIO WORLD 145 W. 45th St., New York, N. Y.

## **Power Transformer** for a BIG SET



INSTEAD of using undersized, over-heating, inefficient power transformers for a big set, why not use a cool-running, efficient transformer and pay the little stra? The Reliable transformer, Model 104-SP, will work an 18-tube set. Provides also the voltage for a 2525 restifier

Provides also the voltage rectifier. Secondary X = 14 amp., 2½ v., ct. Secondary Y = 6 amp., 2½ v., ct. Secondary R = 5 v., ct. Secondary R = 5 v., ct. Secondary R = 25 v., ct. Lug terminais at bottom Price, \$3.95 Shipping weight, 13 lbs. Immediate Delivery RELIABLE RADIO CO. 145 W. 45th St., New York, N. Y.

"SERVICING RECEIVERS BY MEANS OF RESISTANCE MEASUREMENT" by John F. Rider The new printing is ready for delivery. Right in line with the latest type of testing equipment offered by Weston, Supreme, Hickok and Read-rite. All interested in resistance messurement method of servicing and who use their ohmmeter or who are purchasing the new type of point-to-point testing equipment produced by Weston and the other manufacturers, and the selective-reference-point type of testing equipment as pro-duced by Supreme, can make very good use of SERVICING RECEIVERS BY MEANS OF RESISTANCE MEASUREMENT. Still selling at \$1.00 Book Dept., RADIO WORLD 145 West 45th Street New York City

