

BUILD IT YOURSELF

The Publishers of Short Wave & Television Present fifty $\mathbf{10}^{ extit{f}}$ publications featuring construction

of the most popular short-wave receivers and transmitters

THESE publications are large printed sheets which average in size about 11"x17", the majority of them printed on both sides, All have photographic reproductions of the complete project, as well as detail Illustrations, in addition, there are complete wiring diagrams and various technical details to assist the experimenter and builder in constructing the set. Full barts lists are always given, and the brinted text runs anywhere from 500 to 3.000 words, depending on the complexity of the radio receiver. ALL RECEIVERS AND TRANSMITTERS ARE STRICTLY UP-TO-DATE; THERE ARE NO ANTIQUES OR OUT-OF-DATE PUBLICATIONS IN THIS LIST. These projects are particularly valuable to the experimenter and complexity.

LIST. These projects are particularly valuable to the experimenter and constructor who builds "his own". Indeed, the 50 publications shown on this pass represent the cream of recent radio construction by the master radio building.

of America. Designs of this kind usually are sold for 25c to \$1.00 apiece, and frequently you do not get half the technical information we give you. Remember, for the ridiculously low price of 10e you can now buy a complete radio design with photographic reproductions, wiring diagrams, and full technical description making it possible to build each radio project in question. Please order each project by its serial number, and use the special coupon on this page. We accept money orders, cash, checks or new U.S. stamps ino foreign stamps or currency accepted.) If you send cash or stamps register your letter against possible lass.

THE PUBLISHERS OF "SHORT WAVE & TELEVISION" WILL REFUND YOUR MONEY INSTANTLY IF YOU ARE NOT FULLY SATISFIED WITH ANY ONE OF THE PROJECTS.

SPECIAL OFFER: IF YOU ORDER 12 OF THESE PUBLICATIONS AT ONE TIME THE PRICE WILL BE \$1.00, A SAVING OF 20c.

COMPLETE LIST OF 10c PUBLICATIONS

HOW TO MAKE A 2-TUBE RECEIVER FOR THE BEGINNER. This receiver consists of detector and two audio stages. A double purpose tube is used to secure the 2 audio stages. Tubes are for $1\frac{1}{2}$ volt battery operation. HOW TO MAKE THE PORTABLE SUPERHET 4.

An ace all-wave superhet for battery operation. This receiver features band-spread and has a built in beat oscillator.

No. 3. HOW TO MAKE A FIXED-BAND 8-TUBE SUPERHET This short wave "fan" receiver tunes over a wide had of frequencies without coll switching or changing. I a real performer. It operates directly from 11u V. A. and has band-spread. HOW TO MAKE A TWIN-PENTODE RECEIVER.
This receiver, especially designed for the beginner, employs but one dual purpose tobe which gives results equivalent to a 2-tube receiver. It is for 2-volt battery operation with headphones.

No. 7 NO. 8

HOW TO BUILD A REGENERATIVE 2-TUBER. This unusual receiver has the tickler coil in the sereen grid circuit of the detector. The receiver tunes from 9-270 mcters; band-spread is included; metal or glass tubes may be employed. NO. 9 HOW TO MAKE A BAND-SWITCHING 2-VOLT RE-DEIVER. This fine receiver for battery operation em-ploys a band-switching arrangement, enabling the build-er to tune from 16-550 meters by flipping a switch. No. 11 HOW TO MAKE THE VS-5 METAL TUBE SUPER-HET. This complete all-wave receiver hoasts, among other thinss, variable selectivity, metal tubes. AVC and band-spread. The tuning range is from 17-550 meters. No. 10 meters.

HOW TO BUILD A BEGINNERS 2-TUBE SUPER. A simplified superhet using 2 volt battery tubes which is just the thing for the beginner. It employs plug-in coils which cover a tuning range from 15-200 meters.

15-200 meters. HOW TO MAKE A T.R.F.-3 FAN RECEIVER. This last an all-around receiver employing 2 volt tubes. A T.H.F. stage abad of the regenerative detector insures good selectivity and sensitivity. Band-spread is provided by a two-speed dial. No. 15

a two-speed dial. No. 15
HOW TO BUILD THE FORTY-NINER—A RECEIVER
FOR LEAN PURSES. This novel receiver features a
space-charke detector and requires only 12 volts of B
battery. It uses 2-49 tubes which may be operated from
any 2 volt A battery. No. 16

HOW TO MAKE A REAL 5-METER SUPERHET. This carefully designed receiver for ultra-short wave reception employs a straightforward circuit. ('areful placement and high quality parts insure line results...No. 17 NOW TO BUILD THE 2-VOLT SUPER DX-4. This superhet, though small In size is big in performance. Using battery type tubes, it features continuous bandspread, and automatic volume control, which may be cut in or out as desired.

No. 18

HOW TO MAKE THE ULTRA-HIGH FREQUENCY WIZARD-6. This is a first-class 5-meter suber-regenerative receiver, using acorn tubes in the R.F. and detector stakes. The other tubes are of the metal type. The use of the acorn tubes insures exceptionally line results. No. 19

HOW TO BUILD THE WORLD-WIDE 10-METER CONVERTER. Many enthustastic reports have been received from the builders of this unit, which may be attached to your present receiver for picking up 10 meter signals from all parts of the world. Only 2-tubes are used.

No. 21

HOW TO BUILD A DE LUXE 3-TUBER. This is the receiver for the Ham or Fan who wants a really high class receiver of simple design, It employs an unusual band-spreading dial. The circuit, employing metal tules, has a stage of T.R.F. followed by a regenerative detector and a stage of audio. No. 22

HOW TO MAKE THE 3-IN-1 REFLEX SET. A 2-tuber giving 1-tube performance is this receiver which does its work with a minimum of tubes. A 6F7 is used as a combined R.F. amplifier, detector and first audio stage.

Mo. 24 a 6f5 is used as second audio stage.

No. 25

HOW TO BUILD THE 100 WATT QRM DODGER—A COMPACT 5-METER TRANSAUTTER. This M.O.P.A. rig puts out a hefty signal and by use of a calibrated vernier oscillator control will overcome the QRM profiled on 5 meters.

HOW TO BUILD THE H-G-M MEDIUM POWER TRANSMITTER. A crystal control set with an output of 90 wats. Band-switching is employed for operation on the 80, 40, 20 and 10 meter Itam bands. It gave excellent results under test. No. 27

HOW TO BUILD A 125-WATT MODULATOR USING

about 400 watts. A total of 10 tubes are used including the power sulphly unit. No. 29

HOW TO BUILD THE C-0-M 150 WATT TRANS-MITTER, An unusual crystal oscillator, multiplier with but one tuned circuit. It uses a pair of 11k3.'s in parallel with a 1k3.9 driver. The crystal oscillator circuit uses a 60. No. 30

A LONG-LINES TRANSMITTER FOR 1-METER TRANSMISSION, AND A COMPANION RECEIVER. A really special job for the seriously minded experimenter. This outil permits short distance contacts in this interesting band. No. 31

HOW TO BUILD A 200 WATT XMITTER WITH PEN-TET EXCITER. This transmitter will really go to town. The use of the l'en Tet crystal oscillator and frequency multiplier circuit eliminates many headness from cracked crystals. No. 32

HOW TO MAKE THE WIZARD I-TUBE 50-WATT TRANSMITTER. An amateur, crystal-controlled c.w. transmirter using the RIC2D screen grid bentode. In tests, it compares with 250 watters. No. 34 HOW TO MAKE THE "OSCILLODYNE" I TUBE WONDER SET. One of the most sensitive short-wave sets deskined, emilogina a really new circuit for the first lime. Battery operated. No. 35 HOW TO MAKE THE "19" TWINPLEX (ONE TUBE PERFORMS AS TWO) RECEIVER. One of the most sensitive it tube sets ever designed and very popular. No. 36

No. 36

HOW TO MAKE THE IMPROVED 3-TUBE DOERLE
SET FOR BATTERY DPERATION. One of the finest of
the Doerle series, by the famous short-wave inventor.
No. 37

No. 37

HOW TO MAKE THE "GO-GET-'EM 2" RECEIVER
FOR THE BEGINNER. This unusual 2-tube circuit
gives 3-tube results. Battery operated. Excellent for
beginners. No. 38

HOW TO MAKE THE I-TUBE ALL-ELECTRIC OSCIL-and D.C. No. 39
HOW TO MAKE THE 2 TO 5 METER TWO-TUBE
LOUDSPEAKER SET. This receiver may be used with
batteries or with an A.C. power back. Packs a big
wallop. No. 40

WAITED. No. 40
HOW TO MAKE THE 3-TUBE BATTERY SHORTWAVE RECEIVER. This receiver was a prize winner in
SHORT WAVE CRAFT. An unusual short-wave receiver.

No. 41
No. 41

easy to build. No. 41
THE BRIEF-CASE SHORT-WAVE RECEIVER AND
HOW TO BUILD IT. So small that the entire set, batteries, head set, arrial and everything, goes into a briefcase. Stations from Eurobe are often received. By Hugo
Gernsback and Clifford E. Denton. No. 42

Gernsback and Clifford E. Denton. NO. 42
HOW TO BUILD THE POCKET SHORT-WAVE RECEIVER. One of the smallest, booket-size, battery receivers ever designed by Hugo Gernsback and Clifford
E. Denton. A marvelous set that brings in European
fathous. No. 43

ADD THE CIGAR-BOX L-TUBE CATCH ALL RECEIVER. An effective short-wave battery set which this into a small circar box, insuring high portability yet great efficients. An effective short-wave battery set which this into a small circar box, insuring high portability yet great efficients. An effective short-wave with the set of the state of the state of the set o

heans of this double receiver. No. 45
HOW TO BUILD THE 1-TUBE "53" TWINPLEX RE-CEIVER. The twinplex, although it has only one tube, works as if it had two. Marvelons in efficiency. Uses either batteries or A.C. power pack for "B" supply.

HOW TO BUILD THE PORTABLE MINIDYNE SLORT.
WAVE BATTERY SET. Uses mo aerial, no ground, The
total weight is 3'4 lbs, and measures 5x56 inches. Selfcontained batteries, tube, condensers, and loop. Highly
sensitive circuit.
No. 47 HOW TO BUILD THE DUO-AMPLIDYNE. The ideal

SHORT WAVE & TELEVISION 99 HUDSON STREET **NEW YORK, N. Y.**

SHORT WAVE & TELEVISION OF Hudson Street Bland Visit BLAN

DON'T WAVE & TELEVISION, 33 HUGSON	1 2fte	eτ,	New	TO	K, N.	т.
enclose \$ for the publications listed by number at right t loc each (\$1.00 for (2). You are to send all publications to me	1	2	3	4	5 10	
ostpaid. I have drawn a line through each number that I wish.	11	12	13	14	15	
ame	16 21	17 22	18 23	19 24	20 25	
	26	27	28	29	30	
Address	31 36	32 37	33 38	34 39	35 40	
Sity State SWT.R	41	42	43	44	45	
ity StateSWT-8	46	4/	48	49	50	



BILL, YOU'RE ALWAYS FOOLING WITH RADIO -OUR SET WON'T WORK - WILL YOU FIX IT ?

I'LL TRY, MARY, I'LL TAKE IT HOME TONIGHT



HELLO, BILL - GOT A TOUGH ONE TO FIX ? LET ME HELP YOU

HELLO JOE - WHERE'VE YOU BEEN LATELY-AND WHERE DID YOU LEARN ANYTHING

ABOUT

RADIO?

I'VE BEEN STUDYING RADIO AT HOME, BILL, WITH THE NATIONAL RADIO INSTITUTE. YOU OUGHT TO TAKE THEIR COURSE. I'VE GOT A GOOD RADIO JOB NOW. LET'S MAKE A CIRCUIT DISTURBANCE TEST- STARTING WITH

THE AUDIO OUTPUT STAGE AND TESTING EVERY STAGE RIGHT BACK TO THE ANTENNA. LISTEN FOR THE CLICKS WHEN I TAP THE GRID LEADS

SAY - WHERE DID YOU LEARN THAT TEST? IT'S A GOOD ONE



HERE'S THE TROUBLE, BILL, IN THE FIRST I.F. AMPLIFICATION STAGE. 1 LEARNED THAT TEST EVEN BEFORE 1 STARTED TAKING THE COURSE BILL. IT'S DESCRIBED IN A FREE LESSON WHICH THE NATIONAL RADIO INSTITUTE

SENDS YOU WHEN YOU MAIL A COUPON FROM ONE OF THEIR ADS



I'M CONVINCED NOW THAT THIS COURSE IS PRACTICAL AND COMPLETE. I'LL ENROLL NOW

AND THEN I CAN MAKE REAL MONEY SERVICING RADIO SETS

OR INSTALL AND SERVICE LOUD SPEAKER SYSTEMS



YOU CERTAINLY KNO

AVIATION RADIO, POLICE RADIO, TELEVISION, ELECTRONIC CONTROLS RADIO IS SURELY GOING PLACES. AND THE NATIONAL RADIO HUNDREDS OF MEN FOR JOBS IN RADIO



THANKS! IT CERTAINLY IS
EASY TO LEARN RADIO THE
N.R.I. WAY. I STARTED ONLY
A FEW MONTHS 400, AND I'M
ALREADY MAKING GOOD MONEY.

THIS SPARE TIME

WORK IS GREAT FUN AND PRETTY SOON I'LL BE READY

FOR A FULL TIME JOB

I will send you a Lesson on Radio Servicing Tips FREE

TO SHOW HOW PRACTICAL IT IS TO TRAIN AT HOME FOR

GOOD JOBS IN RADIO

Do you want to make more money? I'm sure I can train you at home in your spare time for a good Radio Job and for opportunities coming in Television. I'll send you a sample lesson FIREE Examine it, read it, see for yourself how easy it is to understand even if you have no knowledge of Radio or electricity.

Radio or electricity.

Many Radio Experts Make \$30, \$50, \$75 a Week

Radio broadcasting stations employ engineers, operators, station managers and pay up to \$5,000 a year. Spare time Radio set servient pays as much as \$200 to \$500 a year. Full time Radio servicing lobs pay as much as \$30, \$50, \$75 a week. Many Iladio Experts operate heler own full time or part time Radio sates and service businesses. Radio manufacturers and jobbers employ testers, inspectors, foremen, engineers, servicemen, paying up to \$6,000 a year. Rudio operators on ships get \$6,000 ay, see the world besides. Automobile, tolice, uritation, commercial Itadio, and loudspeaker systems offer good opportunities now and for the future. Television romities many good jobs soon. Men I trained have good jobs in these branches of Itadio.

N. Many Make \$5, \$10, \$15 a Week.

Nany Make 55, \$10, \$15 a Week Extra in Spare Time While Learning

While Learning
Almost every neighborhood needs a good spare
time serviceman. The day you enroll I start
sending you Extra Money Job Sheets. They
show you how to lo Radio repair jobs, how to
each in quickly. Throughout your training I
send you plans and ideas that have made good
spare time money—from \$200 to \$500 a year
—for hundreds of fellows. I send you special
Radio equipment. show you how to conduct
experiments, build circuits illustrating impor-

tant Radio principles. My training gives you practical Radio experience while learning.



I Also Give You a Professional Servicing Instrument

Servicing Instrument
leve is the instrument every Radio expert
needs and wants—an All-Wave, All-Purpose,
Set Servicing Instrument, It contains everything necessary to measure A.C. and D.C.
voltages and current; to test tubes, resistance,
adjust and align any set, old or new, it
sattaffes your needs for professional servicing
after you Kraduate—ean help you make extra
money servicing widle training.

Get My Book on Radio and Televi-sion—Also Sample Lesson FREE

sion—Also Sample Lesson FREC.
In addition to my Sample Lesson. I will send
you my 64-bate Book, "Rich Rewards in
Radio." Both are free to any fellow over
16 years old. My book polits out Radio's
share time and full time opportunities and
share time and full time opportunities and
properties of the send of the send of the send
Trobalog in Radio and Television: shows my
Money Back Agreement; shows you letter
from men I trained, lettling what they are
doing, earning. Find out what Radio offer
YOU! MAIL THE COUTON in an envelope, or
paste it on a penny posteral—NOW:

J. E. Smith, Pres., National Radio Institute Dept. 8HB3 Washington, D. C.



J. E. SMITH President National Radio Institute Established 1914

The man who has directed the home study training of more men for the Radio Industry than any other man in America.



GH BILL - I'M SO TO FIX OUR RADIO. IT GOT YOU STARTED THINKING ABOUT RADIO AS A CAREER GOING AHEAD



J. E. SMITH, President, Dept. 8HB3 National Radio Institute, Washington, D. C.

Dear Mr. Smith: Without obligation, send me a sample lesson and your free book which points out spare time and full time Itadio opportunities, and shows how I can train for them at home in spare time—about the N.It.I. Set Serricting Instrument you give. (Please write plainly.)

City											 	 					S	ŝŧ	a	te	•				1	4:	x-	. 1
Add	ress						•											. ,										
Nan	ıe										٠		*	•	٠		•	A	10	7 e	2	ř	,			٠		٠



Vol. IX No. 4

HUGO GERNSBACK, Editor
H. WINFIELD SECOR, Manag. Editor
M. HARVEY GERNSBACK, Assoc. Editor

In This Issue

FEATURES	
Short Wave Broadcasting—As A Pioneer Sees It, Dr. Frank Conrad,	
Westinghouse Electric & Mtg. Co	197
Flying Radio Laboratories	198
Aurora, Sun-spots and Radio, R. W. Hallows, M.A.	199
18 Years of S-W Broadcasting! M. Harvey Gernsback	200
When Holland Televises	203
Short Waves Land Plane in Fog. W2XDV—Pioneer High-Frequency Broadcaster Reaches Europe,	
W. H. Moffat, Columbia Broadcasting System	205
"Ici Paris Mondial" The Hogan Facsimile System	207
	211
S-W STATIONS - HOW TO FIND THEM	
Short Wave League—"When To Listen In"	210
Let's Listen In with Joe Miller	212
World Short Wave Stations	214
TELEVISION	
When Holland Televises	203
New Method of Televising Films	206
Television for the Beginner	217
CONSTRUCTOR	
An Alignment Oscillator for "Single-Sig." Receivers, Herman Yellin, W2AJL	
Simplified Radio Control for Model Planes and Boats, B. F. Porter & P. J. Sweeney	226
Audio Amplifier and Power-Supply, Herman Yellin, W2AJL	228
A Modern 35-Watt Exciter, Harry D. Hooton, W8KPX	230 232
	232
MISCELLANEOUS	
Second William S. Paley Award to HAM Flood Hero	204
Reception on 2-Meter Wavelength	206
What Do You Think?	208
Short Wave League—"When To Listen In"	210
Can You Answer These Radio Questions? Second Silver Trophy Award Goes to Albert C. Uthe	210
Short Wave Kinks	215
Short Wave Kinks	219
The Signal MUST Be Good!, Boyd W. Builock	221
Question Box	223
An Ultra-High Frequency Receiver	224
Circuits For Your Notebook	226 227
What's New in Short Wave Apparatus	224

Cover composition by H. Gernsback and Thomas D. Pentz. Photo of cockpit by Rudy Arnold, courtesy Western Electric Company; airplane photo, courtesy United Air Lines; Newark airport control tower photo, courtesy Western Electric Company.

SHORT WAVE & TELEVISION—Published monthly on the tenth of the month. Entered as second-class matter Feb. 15, 1938, at the post office at Springfield, Mass., under the act of March 3, 1879. Trademarks and copyrights by permission of H. Gernsback. Text and illustrations are copyright and may not be reproduced without permission. Subscription price \$2.50 a year in the United States and possessions and Canada, \$3.00 in foreign countries. Make all subscription checks payabate to Popular Hook Corporation.

Published by Popular Book Corporation, Publication Office—29 Worthington St., Springfield, Mass. Editorial and Executive Offices—99 Hudson St., New York, N.Y. HUGO GERNSBACK, President; H. W. SECOR, Vice-President; EMIL, GROSSMAN, Director of Advertising, European Agents: Gorring's American News Agency, 9A Green St., Leicester Square, London W.C. 2; Brentano's—London and Parls, Australian Agents: McGill's Agency, 179 Elizabeth St., Melbourne.

Copyright 1938 by H. Gernsback

In the Sept. Issue

American S-W Programs for "Foreign" Listeners, M. Harvey Gernsback.

Suppressor-Grid Controlled C.W. or Phone Transmitter, M. N. Beitman.

A T.R.F. 4-Tube Receiver for the Short-Wave Fan, Harry D. Hooton, W8KPX.

How the English "Derby" Was Televised.

A 1-Meter Transmitting and Receiving System.

20 Meter Twin-Tube Xmitter for Beginners.



Elizabeth-Ann Tucker, C.B.S. short wave program director; Andrew Farnum, radio operator of "Queen Mary." and Hollis Shaw, C.B.S. soprano, at recent conference aboard ship. W2XE programs are enjoyed regularly aboard the "Queen."



Certified Circuits

When you see this seal on a set it is a guarantee that it has been tested and certified in our laboratories.

as well as privately in different parts of the country. Only constructional—experimental sets are certified.

You need not hesitate to spend money on parts because the set and circuit are bona fide.

This is the only magazine that renders such a service.

TRAIN FOR RADIO IN 12 WEEKS

BY MY QUICK, EASY "LEARN BY DOING" METHOD



Prepare today to enter a real money-making field by my quick, easy way to learn Radio. Here in my school you are trained in 12 weeks for your start for a better job and a real future. You do actual work on a great outlay of Radio equipment. The remarkable "Learn-By-Doing" methods used in the great Coyne Shops train you in Radio, Television and sound equipment servicing. Not by books . . . Not by Correspondence . . . But all under the individual guidance of skilled instructors, and only on similar kind of work you will meet out on a real job. My methods make it easy to learn - First you are told how to do a thing - then you are shown how to do it - then you do the work yourself. WHERE ELSE CAN YOU FIND SO QUICK AND EASY A WAY TO GET PRACTICAL TRAINING IN THIS GIANT INDUSTRY?

I'LL FINANCE YOUR TRAINING

DON'T LET LACK OF MONEY keep you from sending in the Coupon TODAY. Learn how you can get training first and take more than a year to pay for it after graduation. Make your first payment 60 days after your regular 12 weeks' training period ends. Then take over a year to pay the balance of your tuition in easy monthly payments. Hundreds of ambitious fellows have used this method to get Coyne Training. FILL IN THE COUPON AND MAIL IT TODAY. It will bring you the details of this amazingly quick and easy way to get your start towards a good pay job.

St. C. Lewis



Radio — Television — Sound Equipment

Your training at Coyne is in wonderful, modern daylight shops on the finest kind of RADIO, TELEVISION and SOUND EQUIPMENT. Television is sure to come as a commercial industry, whether this year or next. Talking Picture and Public Address Systems offer opportunities for the trained man. Everything possible has been done to make your stay at Coyne happy and healthful as well as profitable.

Electric Refrigeration Training Included at No Extra Cost

This combination Training (Radio and Refrigeration) can be of great value to you. Whether you go into business for yourself or get a job working for a Radio Sales and Service organization, the fact that you are trained in servicing Electric Refrigerators should be profitable to you. Many Radio Manufacturers also make Electric Refrigerators and men with this combination training are much more valuable to these employers. You can NOW get this training without extra cost.

No Advanced Education or Previous Experience Needed

If you can read and write simple English and are ambitious you can be trained the Coyne way—by actual experience on a wide variety of up-to-date Superheterodyne sets, oscillators, analyzers, and test instruments. You learn how to operate television receiving and transmitting equipment and how to install, test and service public address systems and sound picture equipment. Coyne training also helps prepare you to qualify for a government license examination as Amateur Broadcast or Telegraph Radio Operator and to know Code and Department of Commerce rules. Send coupon for all details.

H. C. LEWIS, President RADIO DIVISION Founded 1899
COYNE ELECTRICAL SCHOOL
500 S. Paulina St., Dept. C8-2K, Chicago, III.

Part Time Work While Learning Employment Service after Graduation

If you need part time work to help pay living expenses while training, my Employment Department will help you get it. They will also give you Lifetime Employment Service after you graduate.

Mail Coupon Today I'll Send You All the Facts


Get the new "Coyne Opportunity Catalog," giving all facts about Coyne Training. Photographs of Shops showing students at work on modern radio equipment under the personal supervision of Coyne Expert Instructors. Also details of my Part Time Employment Offer, Pay After Graduation Plan and Graduate Employnent Service. Yours without cost. Simply Mail the Coupon.



H. C. LEWIS, President, Radio Division, Coyne Electrical School, 500 S. Paulina St., Dept. C8-2K, Chicago, 111.
Send me your big FREE Book about Coyne Training and give me al details regarding your "Part Time Employment Offer" and "Pa After Graduation Plan" of casy, monthly payments.
NAMEAGE
ADDRESS
CITYSTATE

.... THESE OUTSTANDING SHORT WAVE BOOKS ARE Now Available AT YOUR DEALER!

YOU buy parts, tubes, kits, accessories from your local radio dealer—that's what countless thousands of short-wave fans do. Now through a nation-wide distribution service our numerous books are available at your favorite radio dealer-right where you buy other radio equipment. It's more convenient, saves time and you can inspect the books before you buy. Ask your dealer to show you all the books advertised on this page—they're always in stock.



101 SHORT WAVE HOOK-UPS

Compiled by the Editors of SHORT WAVE and TELEVISION

Here is a worthwhile book that every short wave listener, every short wave fan, and every short wave amateur has wanted for a long time. It gives you the 101 best short wave hook-ups which have appeared heretofore.

100 Illustrations 72 Pages

50c



HOW TO BUILD AND OPERATE SHORT WAVE RECEIVERS

This is the best and most up-to-date book on the subject. It is edited and prepared by the editors of SHORT WAVE and TELEVISION and contains a wealth of material on the building and operation, not only of typical short wave receivers, but short wave converters as well.

150 Illustrations 72 Pages



TEN MOST POPULAR SHORT WAVE RECEIVERS

The editors of SHORT WAVE and TELEVISION have selected ten outstanding short wave receivers and these are described in the new volume. Each receiver is fully illustrated with a complete layout, pictorial representation, photographs of the set complete, hook-up and all worthwhile specifications.

75 Illustrations 40 Pages

25c


HOW TO GET BEST SHORT WAVE RECEPTION

M. HARVEY GERNSBACK tells you everything you have ever wanted to know about short wave reception. The author, a professional radio listener and radio fan for many years, sives you his long experience in radio reception and all that goes with it.

40 Illustrations

ow to Becon

ADIO OPERATOR



HOW TO BECOME AN AMATEUR RADIO OPERATOR


By Lieut. Myron F. Eddy, whose experience in the amateur field has made him pre-eminent in the amate

It is une.

If you intend to become a licensed code operator, if you wish to take up phone work eventually—this is the book you must get.

150 Illustrations 72 Pages

50c



THE SHORT WAVE BEGINNER'S BOOK

Here is a book that solves your short ware problems—leading you in easy stages from the simplest fundamentals to the Present stage of the art as it is known today. It is the only low-priced reference book on short wares for the beginner.

75 Illustrations

25c



LOOK FOR YOUR NEAREST DEALER

For convenience the publishers list below dealers in all parts of the world where our books are available. On your next shopping trip be certain to examine these volumes.

You're sure to want them for your technical library.

ALABAMA

Walther Bros., Montgomery ARIZONA Sam's Cigar Store, Phon

enlx

Sam's Cigar Store, Phoenix

CALIFORNIA

Electric Supply Co., Oakland
Radio Supply Company, Los Angeles
Radio Television Supply Co., Los Angeles
Radio Television Supply Co., Los Angeles
Pactific Radio Exchange, Inc., Los Angeles
Western Auto Supply, Los Angeles
Vestern Radio Supply, Co., Los Angeles
Vroman's Book Store, Pasadena
Western Radio & Elec. Co., San Dieco
Western Radio & Elec. Co., San Dieco
Zack Radio Supply, Co., San Francisco
Zack Radio Supply, Co., San Francisco
Radio Specialtes Co., San Jose

Colorado

COLORADO

Auto Equipment Co., Denver Interstate Radio Supply, Denver

CONNECTICUT
The Edward P. Judd Co., New Haven
DELAWARE

Wilmington Eiec. Spee. Co., Inc., Wil-

mington
FLORIDA
Radio Accessories Co., Orlando
GEORGIA

Wholesale Radio Service Co., Inc., Atlanta

Atlanta

ILLINOIS

Allied Radio Coppration, Chicago
Walter C. Brunn, C. Chicago
Chicago Radio Apparetus, Con Chicago
A. C. McClurg & Co., Chicago
Midwest Radio Mart, Chicago
Newark Electric Co., Chicago
Seara Raebuck & Co., Chicago
Chicag

Van Sickle Radio. Indianapolis

MASSACHUSETTS

DeWolfe & Plake Co.. Boston
The Personal Book Sions. Boston
Whotesale Radio Service Co.. Inc.. Boston
Union
Whotesale Radio Service Co.. Inc.. Boston
Whotesale Radio Service Co.. Boston
Whotesale Radio Service Co.. Boston
Whotesale Radio Service Co.. Boston
MICHIGAN
Rissi Brothers. Detroit

MINNESOTA St. Paul Book & Stat. Co., St. Paul

MISSOURI
Burstein Applebec Co., Kansas City
Radio Labs., Kansas City
Walter Ashe Radio Co., St. Louis
Van Sickle Radio Co., St. Louis

Radio Apparatus Co., Newark
United Radio Co., Newark
Wholesale Radio Service Co., Inc.,
Newark

NEW YORK
Fort Orange Radio Dist. Co., Albany
Wholesale Radio Service Co., Inc., Brons Radio Service Co., Inc.,
Brons Wholessle Radio Service Co., Inc.,
Jamaica L. I.
American News Co., New York City
Blan, the Radio Man, New York City
Blan, the Radio Man, New York City
Peter Leed Purchaser, Inc., New York
Harrison Radio Co., New York City

Federated Purchaser, Inc., New York City
Harrison Radio Co., New York City
Radio Circular Co., New York City
G. E. Stechert & Co., New York City
The Steiter Co., New York City
The Radio Corp., New York City
Ther Radio Co., New York City
Ther Radio Co., New York City
York Remadyet Book Stores, New York
Wholesale Radio Service Co., Inc., New
Wholesale Radio Service Co., Inc., New
Hadio Parts & Equipment Co., Rochester
M. Schwartz & Son, Schenectady

College Book Exchange

College Book Exchange, Toledo
OREGON
J. K. Gill Co., Portland
PENNSYLVANIA
Radio Electric Service Co., Philadelphia
Cameradio Co., Pittsburgh
WASHINGTON
Seattle Radio Supply Co., Seattle
Wedel Co., Inc., Seattle
Spokane Radio Co., Spokane
WISCONSIN
Radio Parts Co., Milwaukee
ARGENTINA
Radio Revista, Buenos Aires
AUSTRALIA
McGill's Authorized Agency, Melbourne

McGill's Authorized Agency, Melbourne
BELGIUM
Emil Arens, Brussels CANADA

T. Eatos & Co., Winnipeg, Man. Electrical Supplies, Ltd., Winnipeg, Man. Wholesale Man. Radio Supply, Winnipeg, Man. Man. Canadian Electrical Supply Co., Ltd., Toronto. Ont.
Radio Trade Supply Co., Ltd., Toronto.

Ont. Ginadian Electrical Supply Co., Ltd., Montreal, P. Q. Agencia Soave, Sao Paulo

China News Co., Shanghai International Booksellers, Ltd., Shang-hai

Diamond News Co., Havana

Gorringe's Amer. News Agency, Lon-

Toute La Radio, Paris

GERMANY Rehr G.M.B.H. SW15. Berlin NW No. 7

Empire Book Mart. Bombay American Book Store, Mexico, D. F. Central De Publicaciones, S. A., Mexico, D. F. Jaques Salvo, Mexico, D. F.

Jaques Salvo, Mexico, D. F.

NEW ZEALAND

Johns, Ltd., Auchland

James Johnston, Ltd., Dunedin

Te Are Boshiston, Ltd., Dunedin

Te Are Boshiston, Ltd., Wellington

SOUTH AFRICA

Technical Book Co., Cape Town

Central News Agency, Johannesburg

International House, Johannesburg

South African Hadio Publications,

Johannesburg

IF YOUR DEALER DOES NOT CARRY THESE BOOKS, ORDER OIRECT FROM US. FILL OUT COUPON BELOW. SHIPMENT WILL BE MADE (MMEDIATELY.

99	•	1	4	u	d	50	P	5	it	r	ee	t	1	Ŋ.	e	W		٧	0	rl	(1	C	١ī	y			S		
Ge ta m	n	C4	₽.	- 1	О	r								- 1	'n	г	-	V	h	ic	t l	h	p	rrI€	y a	8	r	e	m	i
		ı									,	,																	P.	
								·													4						4			
				0				٠	i																					
N	17	n	e					·				,													4					
A	10	1r	·P	S	9																									
		y											ŀ						S	ta										

POPULAR BOOK CORPORATION 99 HUDSON STREET . NEW YORK, N. Y. Publishers

HUGO GERNSBACK, EDITOR

H. WINFIELD SECOR, MANAGING EDITOR

Short Wave Broadcasting

-as a Pioneer Sees It

Dr. Frank Conrad

Assistant Chief Engineer, Westinghouse Electric & Mfg. Co.

 RADIO broadcasting—and short wave broadcasting in particular-is developing so rapidly that it is hardly safe to make predictions as to its future, lest the prophecies become matter-of-fact realities before your forecasts appear in print.

However, against a background of more than 20 years' relationship with radio, two developments in the use of short wave bands for a wide dissemination of entertainment and culture appear to be imminent: first, a network of short wave broadcasting stations, and second, only a matter of ever-shortening time before the ultrashort wave bands will be carrying televi-

If radio broadcasting is to expand, and I have no doubts that it is, then the short wavelengths offer the only road to that expansion.

These forecasts are conservative, even " compared with a few made by the "tame, late H. P. Davis, vice-president of the Westinghouse Electric & Manufacturing Company, a few months after the first regular commercial broadcast was made over station KDKA in 1920:

"The importance of reaching such tremendous numbers of people, with practically no effort, offers great possibilities for advertising and the distribution of news and important facts, and in reality introduces a 'universal speaking service'. It is not unreasonable to predict that the time will come when almost every home will include in its furnishings some sort of loudspeaking radio receiving instrument, which can be put into operation at will, permitting the householder to be in more or less constant touch with the outside world through these broadcasting agencies.

". . . And where will it end? What are the limitations? Who dares to predict? Relays will permit one station to pass its message on to another, and we may easily expect to hear in an outlying farm in Maine some great artist singing into a microphone many thousand miles away. . .'

Well, those predictions are facts today. For all practical entertainment purposes channels assigned and commercial broadcasting have proved adequate until today,

but these longer wave bands have reached their saturation point; there is virtually no more room to carry additional broadcast Inads.

But in the short wave band there is ample room for expansion in broadcasting. These short waves are the long distance carriers of radio.

Early in 1922 we were convinced that there were wonderful possibilities which



Dr. Frank Conrad, Assistant Chief Engineer of the Westinghouse Electric and Manufacturing Company, examining an old type of radio tube in his laboratory in East Pittsburgh.

were being overlooked in the then unused and rather despised short wave bands, considerably lower than those then in use for broadcasting and for communication. An experimental station known as KDPM was installed at the Westinghouse Company's plant at Cleveland, Ohio, and serious work was undertaken between KDKA at East Pittsburgh and this station in an investigation of the subject of short wave transmission and re-broadcasting. In the fall of

> Twentieth of a Series of "Guest" Editorials

1923 Westinghouse located a re-broadcasting station at Hastings, Nebraska, the start of the well-known KFKX. At this point short wave transmissions from KDKA were nightly received and re-broadcast on the station's assigned wavelength.

Strangely enough only a year or so before this re-broadcasting service was launched, radio men were generally convinced that the skip-distance phenomenon of high frequencies destroyed any efficacy the short wave band might have. This "skip-distance" term attached itself to the short wave lengths' characteristic tendency to fade out a short distance from the broadcasting station only to come in strong again at points far removed.

At a conference of associated radio companies held in London, England, in the early 1920's, delegates in discussing a proposed link with South America, raised some questions as to short waves ever being of any value in radio. So one night I invited a number of the delegates to my room, where I unpacked a short wave receiver I had taken with me from Pittsburgh. Tossing a wire out the window to serve as an aerial, I "tuned in" on our station W8XK at Pittsburgh and the Pittsburgh announcer launched a pre-arranged program. He read the entire front page of a Pittsburgh newspaper and threw in some columns of material from the inside pages for good measure; the delegates heard their first trans-Atlantic short wave transmission and simultaneously heard the greatest number of words sent over the ocean by radio up to that time.

On New Year's Eve in 1923, through previous arrangement, KDKA transmitted a short wave program to Great Britain. This program was re-broadcast to British listeners through a station operated by the Metropolitan Vickers Company at Manchester, England, and was the first internationally broadcast program as well as the first to be re-broadcast.

On December 12, 1924, KDKA's short wave program was received and re-transmitted in Johannesburg, South Africa, and a few weeks later we transmitted a program


(Continued on page 256)

The Bell Laboratories' thirteen-place Ford tri-motor plane used in making tests of radio apparatus.



B. Woodworth, one of the Laboratories' engineers adjusts an experimental radio transmitter in the Fairchild plane.

• "TAKE her up 20,000 feet!"-This and similar orders have been heard many times by the pilots flying the radio test planes owned by the Bell Telephone Labs. The test base of these flying laboratories is located at Whippany, N. J. For many years the Bell Telephone Labs, have owned and privately operated a large



FLYING Radio Laboratories

The highly perfected radio telephone sets now in use on passenger planes flying daily across the country were actually developed in "flying laboratories." The engineers of the Bell Telephone Labs. have made several thousand flights while testing new short and long wave apparatus for use in

Ford tri-motor plane and also a Fairchild cabin plane. These two famous airplanes have already made nearly 2500 separate flights, totaling nearly 270,000 miles of air travel, says Captain A. R. Brooks, who has served for ten years as chief pilot and supervisor of Air Operations Group of these Laboratories. Captain Brooks is a former U.S. Army air service pilot.

A typical log of a radio test flight by one of the planes will

give some idea of what a daily routine is like:

"Coaxial antenna mounted in Ford and transmission line completed to radio receiver on cabin bench. Quarter-wave, shuntconnected rod antenna flown at 2500 feet out from ground station W2X1D and at . . . mile point courses checked to . . . degrees. Two-way, during two flights, 4797.5 kcs. with W2XMZ and ... mcs. with W2XID."

Another example: "With Ford motors running on ground at various speeds, voltage measurements taken with cathode-ray oscillograph on primary ignition circuits for interference-filter

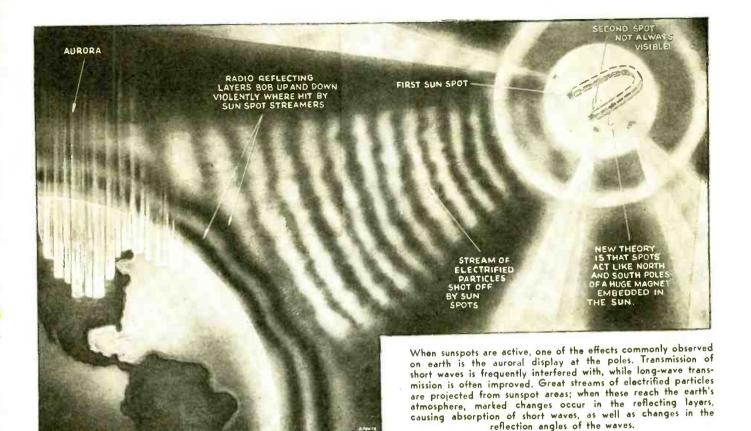
design data, UHF transmission from Fairchild to Deal: route degrees from Deal Miles. Allitude 3500 feet both directions. Twoway, station W2XMZ (Hadley), 4797.5 kcs. and 3415 kes.; and WREE (Newark) 3105 kes."

In calling a station on the planes' licensed channels, the pilot is "on the air" when he turns on the filament switch and presses the microphone button to talk, releasing the button when he wants to (Continued on page 245)



A A "field-strength" measuring set installed in the Laboratories' Fairchild

Radio transmitters and receivers installed on this work bench in the Ford ship provide extensive tests in flight.



Aurora, Sun-spots and Radio

Why and How Short Waves Are Affected by Sun-spots

• THERE are one or two ideas about sunspots and the Aurora which have become widely accepted, though it appears they are entirely wrong. One of these is that all sunspots cause magnetic disturbances and upsets and adventures in radio reception, especially on the short waves; another, that the Aurora Borealis. which we saw on January 25 is invariably due to some action produced by big sunspots; a third, that during magnetic storms or displays of the Aurora all short-wave transmitters might as well close down, so far as reception at any distance is concerned.

Let us think first of all of sunspots. There are probably few periods of any great duration in which the Sun's surface does not

R. W. Hallows, M. A.

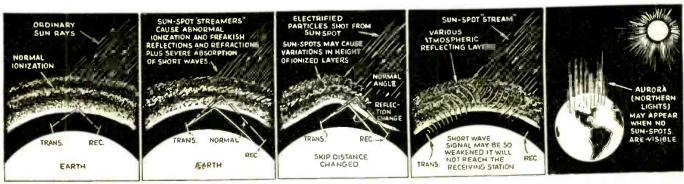
display a few of these, though it is only the larger ones, visible to the naked eye, that are brought to the knowledge of most of us by the newspapers. What may be called the average or common sunspot comes to the attention of none save astronomers, since it is a telescopic and not a naked-eye object.

Not every sunspot, then, gives rise to magnetic storms, to violent atmospherics on various wavelengths, or to poor reception or "fade-outs" on the short waves. We may,

in fact, go a good deal farther than this. When the phenomena just mentioned occur they are not caused by the sunspots themselves, but by whatever it is that is responsible for the appearance on the visible surface of the Sun of these gigantic maelstroms of activity.

Magnetic storms and their concomitant interruption of short-wave radio signals—and, often, of signals sent over land-lines or cables—can and do occur without there being any visible sunspot of more than ordinary size. Equally, quite large spots or groups of spots may pass across the Sun's disk without such phenomena being present to any marked extent.

(Continued on page 237)





C. D. Wagoner who spoke around the world over W2XAD in 1930. His voice returned in ½ of a second.



The present-day 25 kw. transmitters of W2XAF-W2XAD at South Schenectady.

18 Years of s. w.

Short Wave Broadcasting is not so new as many think. This article should bring fond recollections to oldtimers.

The success of these experiments led to the erection of short-wave stations for relay purposes at the various plants of Westinghouse. In 1923 KFKX at Hastings, Nebraska (shades of catwhiskers!) was licensed to function as a relay station for rebroadcasting these s.w. signals from Pittsburgh.

MOST readers probably think short-

of broadcasting. Yet eighteen years ago,

in 1920, when Dr. Frank Conrad of West-

inghouse began broadcasts from Pittsburgh

over KDKA, he also began experiments with an s.w. broadcaster at his home on 150


meters, using the call 8XS. Later in the same year a more or less regular schedule was maintained on waves as low as 60

meters!

wave broadcasting is a modern offshoot

Foreign listeners reported good reception of 8XS and on New Year's eve. 1923, the British Broadcasting Company rebroadcast a program from Pittsburgh for London listeners. This program apparently was the first special international broadcast. A short time later 8XS was rebroadcast in Melbourne and in Johannesburg!

In 1923, 8XS, which had meanwhile moved to East Pittsburgh, began its series of Far North Broadcasts of messages and entertainment for residents in the Arctic areas. This invaluable service has been continued to this day.




Interior of 2XI, G.E. station on Van Slyck Island early in 1924. Signals went out on 100 meters.



W2XAF, S. Schenectady, A u g u s t, € 1928. Panels contain crystal control and power amplifier.



200



Another shot of W8XK today. Left—21.54 and 6.14 mc. crystal oscillators and power amplifiers. Right—6.14 mc. final stage.

Broadcasting!

M. Harvey Gernsback



Westinghouse Station W 8 X K. Saxonburg, Pa., today. Engineer is announcing call. With the passage of time expansion made larger quarters necessary and 8XS was moved to the Hill Station near Pittsburgh in 1924. Eventually even these quarters were outgrown and the station again moved, this time to Saxonburg, where it is now located. Until 1929 most broadcasting activity of 8XS was on about 4.8 mc.

In 1929 8XS's call was changed to W8XK and it was licensed to transmit on six frequencies. Four of these are used today (6.14, 11.87, 15.21 and 21.54 mc.). A fifth channel, 9.57 mc., is now used by W1XK, Westinghouse station at Millis, Massachusetts.

Schenectady on the Map


In the meantime the General Electric Company at Schenectady, N. Y., had started experimenting with short waves. In 1923 a transmitter operating around 100 meters went on the air. It was used in connection with development of the then new 20 kw. water-cooled transmitting tube. The engineers had not reckoned with the effects that this transmitter might have on other work being carried out in nearby laboratories. The high frequency currents from the transmitter caused havoc with important work and the short-wave station was shooed into a "potato shack" on Van Slyck Island in the Mohawk River near the (Continued on next page)

Improved transmitter at Westinghouse Hill Station > BXS in 1924.


First Westinghouse

s.w. transmitter using
water cooled tubes,
E. Pittsburgh, 1923.

The first s.w. broadcaster at Dr. Con-> rad's house, Pittsburgh, 1920.



for August, 1938



The building and aerial at 2XI, Van Slyck Island, early in 1924.

First radial group of vertical s.w. antennas at 8XS in Saxonburg,

G.E. Schenectady plant. Here was born 2XI—granddaddy of the present stations W2XAF and W2XAD.

2XI was heard far and wide, Amateurs wrote in to warn of the terrific harmonic of WGY (G.E. broadcast station) on 100 meters. We can remember cutting down an old 3-circuit broadcast tuner so that it would get down to 100 meters. It got there all right—but the threshold howl was terrific. Still, we heard 2XI; great day!

The engineers at Van Slyck Island, isolated though they were, did not lack excitement. Came spring, came floods—but broadcasting went on despite these difficulties. On more than one occasion the staff was marooned and had to be rescued by rowboat and cance. From such stuff was shortwave broadcasting developed.

Progress made expansion necessary and Van Slyck Island was bade farewell for more spacious quarters at South Schenectady, the present location of the G.E. stations. Here the trek to shorter waves continued until channels at 4.61, 7.14, 9.15, 11.55 and 13.66 mc, were used.

As a result of long investigation with the cooperation of amateurs and observers here and abroad two frequencies were finally selected for regular use. These were 15.33 and 9.53 mc. (W2XAD and W2XAF). W2XAF went on the air on 9.53 in June, 1925, and W2XAD in July, 1926. A station W2XO was used for broadcasting special programs to Australia on 12.85


mc. until 1931 or 1932, and a W2XK on 17.3 mc. was used irregularly till the same time. W2XAD now operates on 21.5 and 9.55 mc. as well as on 15.33 mc.

The first, and until recently, only shortwave station on the Pacific Coast was W6XN at Oakland, California, also operated by G.E. W6XN started broadcasting in 1928 or 1929. It relayed KGO on 12.85 mc, with a power of 10 kw. This station was well heard in the U.S. and Australia, After a year or two of operation it made its final "sign-off" in 1930. A verification card received from W6XN in 1929 is reproduced to the right of this column. The new s.w. station at Belmont, California, now under construction, is a direct descendant of old W6XN.

In the early days little use was made of directional transmitting aerials as the main idea was to see how far away signals could be heard. Contrast this with modern stations using elaborate directional arrays for spraying signals at any point on the globe.

Foreign Stations

By 1926 other parts of the world were (Continued on page 246)



A veri from 5SW, Chelmsford, England, July, 1928. The card is a veri from W6XN, Oakland, Cal., in 1929. W6XN is no longer



The half-wave vertical doublet aerial at W2XAD, S. Schenectady, today.



WGY's portable s.w. transmitting set in 1923.
The forerunner of modern mobile stations.



Station 8XS s.w. antenna at East Pittsburgh in 1923.

WHEN Holland Televises

THIS ABTICLE PROVIDES THE LATEST INFORMATION IT WILL BE SOME TIME REPORE HOME TELEVISION IS REALIZED. THE ARE HAS BEAT OPPORTUNITIES FOR EXPERIMENTERS AND TECHNICIANS

In the foreground above transmitter car with the two aluminum aerial masts set up. The aerial is a center-fed halfwave doublet.

Right—The studio installation is an easily demountable frame of steel tubing, on which special mercury lamps may be fastened. This frame can be covered with cloth. The cabinet contains apparatus for operation of the lamps.

Below-Interior of ¥

car with the picture

transmitter. The

sound transmitter is

in another compart-

ment.

trailers, also studio.

Right — Arrange-

 IN order to be able to give demonstrations of television at any desired place, the Philips Laboratory has built a portable apparatus, some particulars of which are here described and illustrated.

The installation, which makes possible the transmission of studio and outdoor scenes as well as of films, is housed in two casting of 25 pictures per second, with 405 or 567 lines per complete picture, while interlaced scanning is employed. (If 567 lines are used, a frequency spectrum must be dealt with which extends from about 50 cycles per second to about 5.5 megacycles per second) for 405 lines the necessary frequency spectrum extends only to 2.5 megacycles per second.


As the circuit of a television transmitter has been described in previous numbers, we shall not go into it again. Various refinements have been introduced but the basic principle has remained the same A small

studio is also carried, which consists of an easily demountable framework of steel tubing, upon which five water-cooled super (Continued on page 238)

SOUND DIPOLE AERIAL AERIAL AERIAL SOUND FILM SCANNERS ETC.

TO 110V ACTIONAL TO 110V ACTION

Below — Philips iconoscope camera. Steering gear can be operated by left hand. Right hand directs camera upon the object. Twisting the steering rod handle focusses lens.



automobile trailers, each one having a floor surface of about $20 \times 6\frac{1}{2}$ ft. In the first is found the apparatus for the generation of the auxiliary signals and direct voltages necessary for the working of the iconoscope of the recording camera. In addition we find apparatus for the conversion of the picture signals from the iconoscope and of the sound signals from the microphone or film, and finally apparatus for monitoring the picture and sound. Two kinds of pictures may be obtained; in a small fireproof cabin there is an apparatus for the scanning of films by means of an iconoscope camera, which is connected with the trailer by a cable.

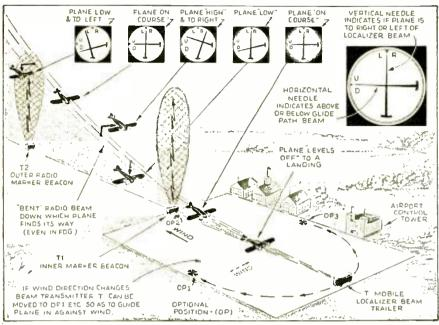
The signals from this first trailer are conducted through a cable to the second trailer, in which there are two small transmitters for broadcasting the picture and the accompanying sound. For each transmitter there is an aerial at the top of a demountable mast about 32 ft. high.

The installation is suitable for the broad-



for August, 1938

Short Waves Land Plane in Fog



Short wave beam system for landing planes "blind," even though the airport is obscured by fog. The instrument before the plane's pilot shows whether he is on the beam or off it and in what direction.

• THE principal air lines in this country are now actively engaged in trying out some one of several different types of blind-flying systems. There is nothing so

helpless as a plane trying to land on a fogcovered field, and radio engineers have labored for a long time to perfect a system which would be fool-proof and which would enable a pilot to bring his plane down to a safe and sure landing on such an airport.

One of the newest systems which has received a great deal of consideration is that known as the Air-Track. The diagram herewith shows one of the principal features of this plan which involves a portable transmitter. The transmitting apparatus is mounted in a trailer which can be quickly moved to the other side of the field, in the event that the wind direction should change; thus the direction of the localizer beam can be shifted as found necessary. Planes should land into the wind, so this feature is a very valuable one. As the drawing shows, there are two main indicating needles constantly before the plane's pilot. The vertical needle shows whether he is to the right or to the left of the runway localizer radio beam. The horizontal needle shows the pilot whether he is above or below the glide path beam. When the vertical and horizontal needles cross each other at right angles, the pilot knows that his plane is flying exactly on the glide beam. Usually an outer warning beacon indicates to the pilot, either visually or aurally, when he is approaching the glide beam; as he nears the landing field, a second marker beacon gives him a warning that he is starting to fly over the airport. He then proceeds to reduce his flying angle and gets ready to level off and make a landing. A fair amount of experience with (Continued on page 245)

Second Radio Amateur Honored



Robert T. Anderson (left) receiving award of trophy from William S. Paley, President of the Columbia Broadcasting System.

by William S. Paley Award

Hams and radio authorities congratulate Robert T. Anderson, W8DPY, Harrisburg, Ill., Flood Radio Hero.

 WILLIAM S. PALEY, president of the Columbia Broad-System, casting on June 9th presented the second annual Paley Amateur Radio Award to Robert T. Anderson of Harrisburg, Ill., for valiant service rendered during the January, 1937, flood emergency in the Ohio River valley.

At the presentation ceremony

in the Waldorf-Astoria Hotel in New York, Rear-Admiral Russell Randolph Waesche, Commandant, United States Coast Guard, and Captain Stanford C. Hooper, United States Navy, joined Mr. Paley in paying glowing tribute to Anderson and to the 55.000 amateur operators in this country and Canada for the public service they perform in times of national emergency.

George W. Bailey, vice-president of the American Radio Relay League, spoke on behalf of his organization in retaining perma-(Continued on page 251)



Rob't T. Anderson, awarded Paley trophy for his heroic work as a Ham during the Jan. 1937 flood.

W2XDV-PIONEER H-F

Broadcaster Reaches Europe

W. H. Moffat


General Engineering Dept., Columbia Broadcasting System

9-meter broadcasting a commonplace tomorrow? W2XDV's success indicates it will be.



 SHORT-WAVE radio listeners who tune inquiring dials above 25,000 kc. will find an increasing number of pioneer stations, including not only commercial and amateur, but also experimental highfrequency broadcast stations. The U. S. high-frequency broadcast stations are to be found on frequency assignments between 25,950 kc. and 41,800 kc. Perhaps the most popular frequency assignment at assignment present is the group "C" which is composed of the four frequencies, 31,600, 35,600, 38,600, 41,000 kc. (9.49 to 7.31 meters.) Proposed changes in the regulations will shift most of the high-frequency broadcast stations now operating above 30,000 kc. to individual, frequency assignments, with 40 kc, separation between channels, in the recentlyproposed 42-megacycle (7.13 meters) broadcast band.

Above - Broadcasting 31.6 megacycles. WABC Bob Moe of the C.B.S. BROADCAST general engineering de-BAND partment at the mike. Control rack is seen in background. This station is located atop the TO NETWORK C.B.S. building in New York City, on the 23rd floor. CIRCUITS = FROM W2XE SHORT-WAVE VARIOUS4 BEAM TO SOUTH MASTER CONTROL STUDIOS AND AMERICA (CBS-485 MADISON AVE., N.Y. CITY.) PLAYHOUSES IN N.Y. CITY W2XE SHORT-WAVE EUROPEAN BEAM The regular broadcast antenna of station WABC and the shortwave antennas for the popular short-wave station W2XE are located about 25 miles from New York City at WABC AND W2XE Wayne, N. J. TRANSMITTERS AT WAYNE, N.J.



(CBS - 485 MADISON AVE., N.Y.CITY)

W2XDV Located Atop Skyscraper

W2XDV, owned and operated by the Columbia Broadcasting System, was first licensed as a general experimental station on February 6, 1932. For several years under this classification, it conducted an active program of experimentation and scheduled broadcast transmissions. Then on November 5, 1935, W2XDV went on the air with a daily program schedule on 31.6 mc. (9.49 meters) under a new classification as an Experimental High-Frequency Broadcast station. W2XDV was, therefore, one of the first experimental high-frequency broadcast stations to undertake the pioneer development of these new broadcast frequencies. W2XDV is located on the 23rd floor of the Columbia Broadcasting System building at 485 Madison Avenue, New York City. (It has been heard in Europe as explained later in this article.

—Editor) It broadcasts C.B.S. network programs daily from 5:00 p.m. to 9:00 p.m., Eastern Standard Time, with an additional period of transmission from 2:00 p.m. to 4:00 p.m. on Saturdays and Sundays. Due to the availability of network programs, recordings are not used for program material.

Half-Wave "Vertical" Antenna Used

The W2XDV transmitter is licensed for a carrier power of 50 watts. The complete installation is composed of three sections, each contained on an individual rack. The control rack contains the crystal-controlled heterodyne frequency monitor, the microphone amplifier, the volume indicator panel, the transmitter stop-start control panel, and key-switches for switching from the (Continued on page 239)



Reception on 2-Meter Wavelength

waves are bent back to earth by the reflecting property of the lower at-

2-meter transmitter and receiver which were recently tested under various weather and seasonal conditions by the Research Department of the Bell Telephone Labs.

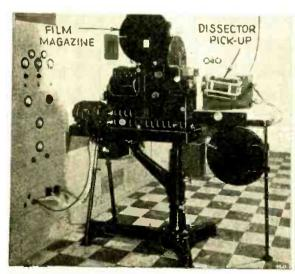
mosphere. Extensive tests were carried out over a 60 kilometer (36 mile) path hetween Lawrenceville and Deal (both in New Jersey) with these two


Jersey) with these two meter waves. One type of fading which occurred more often during the colder days of the year, might be produced by an airmass moving across the path of the waves and re-directing some of the energy to the receiver, it is pointed out. A large object intercepting the waves might have the same (Continued on page 240)

ULTRA-short waves which are transmitted to points well beyond the optical horizon undergo variations in the received field intensity which are usually not observed over the shorter distances.

This fading, as pointed out by Mr. Decino in the Bell Laboratories Record, is attributed to variations in the amount the

New Method of Televising Films





Left—The Farnsworth telecine projector with camera cover removed, showing the dissector tube with its scanning and focusing coil system.

Right—Optical path through the projector.

• THE Farnsworth television experts are thoroughly convinced that the transmission of motion pictures by means of films will always, and particularly in the beginning, constitute a substantial part of any television program.

This, of course, does not necessarily mean the transmission of motion pictures as they are now produced, but motion pictures made up of subjects especially adapted to television, which will bring to the home a type of entertainment and education not otherwise available.

Such films can be readily transported from station to station, and transmitted without awaiting the time when suitable radio or wire line connections are available between stations for the relaying of television programs. The Farnsworth Company has, therefore, devoted a considerable amount of effort to the development of suitable apparatus for this purpose. This effort

has been appreciably enhanced by the excellent adaptability of the high fidelity dissector tube for this phase of the art.

The development of a new model motion picture projector for telecine operation, including many novel features, has just been completed.

This projector is of the so-called "continuous", rather than "intermittent" type, and the film, therefore, passes through (Continued on page 252)

"Ici Paris Mondial"— "This Is Paris World Wide"

Above—Close-up view of part of the A new s.w. transmitter, showing large tubes used.

Right—General view of the new Essarts-le-Roi s.w. transmitter.

Below-Exterior of the new French transmitting station, showing antenna masts.



The present article describes the new French short-wave broadcasting station at Essarts-le-Roi.

• SINCE the inauguration in 1931 of the original short-wave station at Pontoise. many foreign countries have built and put into service powerful short-wave transmitters, and the French radio authorities realized that the construction of a new one, with more modern transmitters, was imperative. The experts of the French broadcasting service some time ago made a special study of the problems involved in the modernizing of short-wave broadcasting facilities, both for the purpose of maintaining contact with the French colonial possessions, as well as general world broadcasting. These studies of the problems in hand finally led to the installation of a medium power transmitter (25 kw.) at Essarts-le-Roi, this location being considered an extremely favorable one, so far as the radiation of powerful waves was concerned, and it also lent itself very well to the installation of the special aerials necessary.

This new transmitter will operate on all the usual wavelengths necessary to maintain an efficient broadcasting service, and it incorporates all of the very latest technical developments.

The construction of the new building and masts to support the antennas for the new Essarts transmitter was carried out some months ago, and the first test transmissions were made late in 1937. After the first successful tests of the new short-wave broadcasting station, various changes were made in the types of antennas used, and tests were also made on various frequencies to determine which ones were best for day and night transmission over long distances. Daily telegraphic connections with a number of foreign radio laboratories were maintained and a great deal of valuable information was amassed.

The new French short-wave transmitter has been in operation since April 1st in regular service (refer to our world shortwave station list for time schedules and frequencies).

Very favorable reports have been received by the French broadcasting service concerning the reception of the test transmissions from the new station, especially from listeners in the United States and Canada.

The great improvement which has been noted in the reception of signals from the new short-wave station at Essarts, in comparison to those previously received from the Pontoise station, is due principally to the following reasons:

(1) While the Pontoise station can only transmit on two-wavelength bands and three frequencies, the Essarts station can transmit on 5 wavebands and 14 frequencies. That is to say:

- frequencies in the 16-meter band
- 3 frequencies in the 19-meter band 3 frequencies in the 25-meter band
- 4 frequencies in the 31-meter band
- 2 frequencies in the 50-meter band
- (2) The power of the station is nearly three times as great as that of the transmitters at Pontoise.

(3) Lastly, and above all, the aerials used were the object of an exhaustive study on the part of the French Broadcasting Service. The principle of these new aerials, which have never been used in France before, was gathered in the United States by a French commission during 1936. The aerials are of the type described as "lozenge-shaped." The radiating elements are disposed following the sides of a horizontal lozenge at a height varying from 15 to 25 meters (49 to 81 feet). There are two copper wires at the side, supported by insulators fixed on wooden poles from 15 to 25 meters high. The polarization of radiation is horizontal, this being directed in the vertical flat of the large side of the lozenge, and its maximum being a direction forming an angle of 15° to 35°. A special

(Continued on page 252)

WHAT

He Built Eight Sets

Editor,

I am writing to tell you I think your I am writing to tell you I think your magazine is swell. I have read it since January 1936, and since then have built about eight sets. I have heard dozens of foreigns, here's a few of them: KTO, JYK, JYT, TPA2, JZK, GSF, LSN, TPA3, 2RO, DJD, GSP, TPA4, COCX, LSX, COCQ, LRX, RAN, GSG, DJA, GSB, PRF5, COCH, KKH, HC2BL, GSL, EAQ2, XU8MC, KAIME, UK, HF, PCJ, SUICH; not to mention dozens of HJ's, Cubans and several from Dixon and Cubans and several from Dixon and Bolinas, California.

The amateurs were all "phone." I like everything about your magazine. The television articles are very interesting. The re-ceiver on which I heard the above stations

was a 58, 57, 56, 2A5 regenerative line-up.
I would enjoy corresponding with any
Hams, SWL's, or "what have you" who are interest d in chemistry and physics. I've had a chemistry lab. for seven years.

JELY MUSGROVE,
708 4½ St., N.E.,

Calgary, Alta.

He Has 800 Veris!


Editor,

I have been a constant reader of your magazine for the last four years and I can say without hesitation that it is the best radio magazine on the newsstand. I have no difficulty whatsoever in getting your magazine in Australia.

The first thing I read is the cditorial and always find something of benefit in this article. Joe Miller's department is always full of interest. Please keep up with these articles. I have built a number of your small sets and have had no trouble at all in getting them to function.

I will now describe the receivers which I use here, these sets are all home-made and very fb, hi! Top to bottom: 7-tube super-het, using 58, 57, 58, 55, 59's in PP

Australia Ho! Listening post of Cecil J. R. Howard, Maryborough, Queensland, This month's Prize Winner.



Come on, boys, send the Editor some good photos of those crack short-wave listening posts we just know you operate. Read the prize offer for best Listening Post photo below. Note that photo should be as large as possible and sharply focussed. Include photo of yourself.

and 80 rectifier. Speaker for this receiver is above and is an 8" dynamic.

Underneath and to the left is a 2-tube converter, using a 224 as detector and a 227 as an oscillator. Next to it is a beat-227 as an oscillator; this unit uses a single 30 tube and it uses no "B" supply whatever. Underneath this again is a 3-tube battery set using an A442 as detector, resistance-capacity coupled to an A415, then transformer-coupled to a B443 pentode. Head-times are eliminator for phones are used. I use an eliminator for the "B" supply for the converter and 3-tube battery set, and a separate filament transformer for the converter.

I have heard 58 countries up to the present and have 24 verified. Have over 800 veris and SWL cards. I did not have the photo taken in the shack, as the light is

none too good, hi, hi!

If any hams or SWL's would like to swap cards and photos with me, I can assure them that I am 100% QSL.

Well I am QRU here so I will QRT

now, wishing your magazine the best of success.

> Radiofully yours. CECIL J. R. HOWARD, 219 Ellena Street, Maryborough, Queensland, Australia.

Finds S.W.&T. Circuits Valuable

I have been a reader of your very FB magazine for well over four years and wish to say there is not a magazine in Australia half as good.

As for the television section, I think it is O.K. as it is, because there are certain Hams and Fans that can afford television equipment and others that are only interested in the circuits found in the magazine; therefore, your layout is O.K. A man might pick up your magazine and read through the television section and find a useful hint in it.

Well. OM, keep up the good work with the What Do You Think; section and the Question Box; they are just swell!

Joe Miller's page is very fine, indeed.

At present my receiver is a 5-tube superhet., a very fine set, too. It uses one of your circuits. I have built up about a dozen circuits from your FB magazine.

I would also gladly correspond with anyone who reads this letter. I especially wish to thank the Editor for giving us this FB

Wishing you 73 and all the best from sunny Australia.

ERNEST JONES, McKellar Street, Teneriffe N. 1, Brisbane, Queensland, Australia.

THINK?

English Listener Likes Us

Editor.

I have been a reader of your excellent journal for some time now, and I don't know of a magazine in the same class to beat it. As you may know, we "limeys" do not get it over here until it is at least two months old, yet the articles it contains are all new to us.

Enclosed is a list of some of the calls of stations I heard for the two weeks,

of stations 1 heard for the two weeks, March 13th to the 27th:
FA3HC, HB9CL, F8BT, OZ3U, F8XN, HB9J, W1ED, W1AXA, W1CGY, W1GEX, W1COH, W1CND, W1JFG, W2AZ, W2UK, W2IUV, W2GIZ, W3PC, W3CHF, W3CHE, W3EMM, W8CNA, W8P1

J. Hughes, 9 Olga Street, Bow E. 3, London, England.

Wants More "Ham" News

I have been reading SHORT WAVE & TELEVISION for about a year and a half and I think it's swell, but I would like a little less television and more Ham neces.

I've been fooling with radio for about a year now and am slowly but surely building up to becoming a Ham. On the right of the table in the picture is an AVR-155, a 9-tube super. To the right of this is an A.C.-D.C. regenerative receiver, using a 6D6, 6F7, 12A7. The key on the table is used for code practice. On the small shelf in the corner is an all Litch magnetic angles. is an old Utah magnetic speaker.

LAWRENCE KRYGER, 1440 Townsend Ave., Detroit, Mich.



The ACR-155 9-tube Superhet "Rolls 'em in" for Mr. Kryger.

SHORT WAVE & TELEVISION

Pan-Am Stations! Please Announce More Clearly!

Editor,

I read the recent letter submitted by Roy Chisholm of Jackson, Mich., to your "What Do You Think?" page. I too, have had difficulty with the Spanish-speaking broadcasting station announcers. On March 5, between 8 and 9 pm. 1 listened to a magnificent program of music and song. The volume was tremendous—R5S 9 with little QRN. The announcer made frequent announcements but all I could get out of his pidgeon English was "Republica Colombia". There ought to be a least to There ought to be a law!!!

The Havana stations are even worse! They talk for hours at a stretch and seldom pause for station announcements! Won't these stations please announce more often

Brooklyn, N. Y.

and much more clearly? BEN LAWRENCE,

He Logged 29 Countries!

I am enclosing a picture of my shortwave listening station with which I've logged stations in 29 countries, listening mostly to the 20-meter band. The receiver is a 3-tube set I built myself and have heard some FB DX. Among some of my best catches: HH2B, PY8AH, K5AA, VP3BG, K6NZQ, YV5AE, XESW, F3KH, LU7AC, G6VX, VK2LP, VP7NI, T12DC, OA4AK, PY2AR, OZ8JB, NY2AE, VP9R.

Heard all districts in Canada. Would like to hear from other Short-Wave Listeners and will answer all letters. I keep your "mag." handy as you may see in photo.

Louis Lindenmayer, 3150 N. Sheridan St., Philadelphia, Pa.



Mr. Lindenmayer, Phila., Pa., is a regular "DX" hound. It must be 3 A.M.! WHAT?

"Guest" Editorial Complaint

I am a newsstand subscriber to Short Wave & Television, and am glad to say enjoy it very much, and eagerly look forward to each copy. However I have one complaint to make and that is the "Guest" Editorials. It seems that your February Editorial encouraged my desire to write you. Mr. McNicol's article was called, "Television—How Soon?" and it seemed that he is one of those sceptics that thinks Television will have to perform miracles in order to become a success. If you read between the lines, you will notice that he expressed very little hope for Television. Among his

comments was the one in which he stated that there were only seven Television channels available, but he must remember that Television is yet an infant and lots can happen between now and the commercialization of it as shown by its progress during the short time of 1937. So, why not do away with these guest editorials and substitute in its place more helpful articles such as suggested by J. Miller of New York?

I also notice in your magazine that the Daventry stations do not verify. I have only been DX'ing for four months and in October I asked England for a verification and promptly received one. It wasn't very elaborate but it did serve its purpose. It consisted of the Coat of Arms and had the following on it—"The British Broadcasting Corporation acknowledges with many thanks receipt of your report on your reception of the transmissions from the Empire Broadcasting Station, Broadcasting House, London.

Virgil Oliver, 620 N. 20th St., Mattoon, Illinois.

(Thanks very much for your communication, Virgil, We are always glad to receive criticism or an expression of different opinion from that presented by our "Guest" editors or other authors. We are sorry to disillusion you, but we are quite familiar with the acknowledgement card sent out by the British Broadcasting Corp., and while it contains the "coat of arms" and an official sounding statement imprinted thereon, it is NOT a verification card, but merely an acknowledgement that your communication has been received.—Editor.)

Anent Call Letters for S-W Listeners

Editor, SHORT WAVE & TELEVISION, Dear Sir:

Receipt is acknowledged of your letter of February 23, 1938, in which you inquire concerning the adoption of "call letters" by short wave listeners.

In reply, may I say that the identification of receivers in this way is not, in itself, a matter within the purview of this Commission. Radio call letters as referred to in treaty, statute and regulation, have to do with the identification of transmitting stations. There would seem to be a possibility that the use of letter groups which have been assigned as amateur calls might give rise to unfortunate situations as between the persons involved; and this, in a proper case, might present issues within the jurisdiction of local courts. However, as stated, this Commission would not appear to be concerned in the matter.

The Commission has received requests

for assignment of letters to short wave listeners. These requests have been declined for the reasons set forth above.

Very truly yours,

T. J. SLOWIE, Secretary, Federal Communications Commission, Washington, D. C.

He Thinks Dr. Tesla Is Right

As I am a new fan in this radio world of ours, who receives SHORT WAVE & TELEvision every month, and as you ask for our version of the opposite side of the story.

here is my idea of it.

Regarding the Martians, I am inclined to think that Dr. Tesla is right, but we must have more definite proof of all that. Suppose the Martians have one big signal gen-



Felix E. Quayle, P.O. Box 4, France Field, Canal Zone, sends us this picture—"An s.w. fan at ease"—we calls it. He sent along a fine list of "stations heard."

erator, then the signal emitted should be very, very strong, so strong that we can-not receive it here on the earth because we do not have, as yet, a receiver powerful enough to contact that plus-ultra short wave-length. Then what should we do?

Mr. Editor, here is an idea. We all know that the compass needle is attracted by the North Pole, so the N.P. must be positive (+), and if the N.P. is (+), then the South Pole is negative (-), be-Cause that pole repels the needle. Then the South and North Poles must be the two terminals of that big battery comprising the earth globe; this big round battery (or the globe) in its rotation around the sun, accumulates electricity; if we only could use that electricity to produce a kind of spark then, perhaps, we could signal to the Martians.

H. Desormeaux, 2737 St. Donat St., Montreal, Canada.

P.S.—Of course, it's only an idea.

A Voice from England

Editor.

I always find your magazine full of interest, which is more than I can say about most of our English ones.

My present hookup is a six-tube all-wave superhet, and I find that your stations, W8XK, W2XAD, W3XAL, W2XAF, W1XK, W2XE, W1XAL, W3XAU in the 13, 16, 19, 25, 31 and 49 meter bands come over fairly well on this. However, I find that for real DX reception, a 2-tube receiver using headphones is best. This is a 1-V-O working from batteries.

I am a regular listener to your Ham stations. I should like to hear from any S.W.&.T. reader of either sex, in any part of the world, and would be glad if you would put my name in your swappers section. Here's wishing every success to your fine paper.

> A. J. WHITE, Fore St., Buckfastleigh, Devon, England.

Send that PHOTO! It May Win

One Year's Subscription to SHORT WAVE & TELEVISION FREE

for Best "Listening Post" Photo Closing date for each contest—75 days preceding date of issue; Aug. 15 for Nov. issue, etc. The editors will act as judges and their opinions will be final. In the event of a tie a subscription will be given to each contestant so tying.

Short Wave League

HONORARY MEMBERS



Dr. Lee de Forest D. E. Replogle John L. Reinartz

Manfred von Ardenne E. T. Somerset Hollis Baird Hugo Gernsback, Executive Secretary

When to Listen In.

ULTRA SHORT WGY has an ultra-short wave broadcaster, W2XOY, working on 41 mc. Address reports to G. E., Schenectady, N. Y. The transmitter is located in Albany. At the moment programs are aired on Monday, Wednesday and Friday from 7 to 8 p.m. and on Saturday from 2 to 4 p.m. They've had reports from the Pacific coast

INDIA SPEAKS The new Indian s.w. stations are getting thick as flies. The latest additions are VUD3, Delhi, on 15.16 mc. from 1.30 to 3.30 a.m. and 8.30 to 10.30 p.m. VUD3 also shares the 9.59 mc. channel with VUD2, also of Delhi. VUD2 has 10 kw., VUD3 5 kw.

11 METER SIGS A newcomer to this band is W2XJI in New York on 26.3 mc. This station is a 100 watter relaying WOR, Newark, from 8 a.m. to 1 a.m.

RANCHO GRANDE Enrique Ziegler, Callao, Peru, reports a station RANCHO Grande on 12.2 mc. The location is Trujillo, Peru. We don't know anything about its schedule.

PANAMA Panama City is heard via a new station, HP5G on 11.78 mc. It's heard with fair volume in New York as late as 12 m. Address reports to Box 1121.

A CATCH Radio Noumea at Noumea, New Caledonia, on 6.1 mc. is a signal worth chasing due to its distance and low power. Broadcasts are in French only, Tuesday

through Saturdays 2 to 3.30 a.m. Address reports to Charles Gaveau, 44 Rue de

IN THE NEWS W4XB at Miami, Florida, is back on the air after a long silence on 6.04 mc. Generally it is heard from 9-11 p.m. relaying WIOD.

W8XAL has been given authority to use 15.27 and 11.83 mc. in addition to its present 6.06 mc, channel. These two new channels

are also used by W2XE, New York.

The Pillar of Fire, religious sect, has asked F.C.C. authority to build a 5 kw. transmitter for broadcasting on 6.08, 11.83 and 17.78 mc. Transmitter location would be Zarephath, N. J.

9MI SCHEDULE The seagoing broadcaster aboard the M.V. Kanimbla sailing out of Melbourne, Australia, will operate on the following schedule in August. 7 to 7.30 a.m. on August 3, 7, 10, 14, 25, 28, and 30. In addition it will broadcast from 2.15 to 2.45 a.m. on August 3. This information is from a sheet sent to R. Murphy, Auckland, New Zealand, by the ship's owners, McIlwraith, McEacharn, Ltd., of Melbourne.

BRITANNIA RULES THE WAVES is no idle statement these summer afternoons and evenings as a little dial twiddling will soon prove. Daventry can be heard with tremendous signals any day from 4.15 to 6 p.m. and again from 6.17 to 8.30 p.m. on GSG, 17.79 mc. and GSP, 15.31 mc. From

All schedules in Eastern Standard Time

12.45 to 4 p.m. GSG is also heard by North American listeners but the signal doesn't really build up to peak strength before four o'clock, GSC and GSD, 11.75 and 9.58 mc., are also well heard from 9.17 to 11.20 p.m.

JAPAN The Japanese seem to be having trouble putting a decent signal into the East Coast during the evening hours. At present JZK, 15.16 mc., is rarely heard in its broadcast from 6 to 6.30 p.m, JZL on 17.785 mc. is testing for the U.S. from 8 to 8.30 and 10.30 to 11.30 p.m. We heard the 8 p.m. broadcast once, about R1. JZL is sand-wiched 5 kc. away from W3XAL and GSG so it hasn't much of a chance. On the other hand JZJ, 11.8 mc., is heard R8 any morning from 7 to 7.30 a.m.

JAVA? Several mornings around 7 a.m. we've heard an R5 signal on about 18.83 me. broadcasting music with Dutch announcements. The frequency corresponds with that of PLE at Bandoeng which used to broadcast irregularly in the morning before working telephony with Amsterdam. We haven't been able to decipher the announcements which apparently give the call and frequency.

EAQ RETURNS Madrid's old standby EAQ on 9.86 mc. is back on the air almost every night (if it hasn't been bombed by the time this appears in print) broadcasting news in English at 7.30 and again at 8.40 p.m. EAR on 9.49 mc. still is heard, too, but not with English announcements.

(Continued on page 251)

Can You Answer These Radio Questions?

- I. What type of directional antennas are used at the Westinghouse short wave broadcast stations? See page 197.
- 2. Who operates the famous "flying radio laboratories" and where is their test base located? See page 198.
- 3. How is the effect of a sunspot communicated to the earth? See page 199.
- 4. How old is short wave broadcasting and in what city was the first station located? See page 200.
- 5. How does a plane's pilot know when he is approaching the field when attempting a "blind landing" by short wave beam? See page 204.
 6. Where is the new French S.W. broadcast station located
- and how many frequencies can it use? See page 207.
- 7. How does the Hogan facsimile apparatus reproduce the picture? See page 211.
- 8. How do modern television systems compare with the human eye as to the manner of reproducing the image? See page 217.
- 9. What new short wave station in this country will help to counteract the "foreign" S.W. propaganda enveloping South America? See page 223.
- 10, Do you know how to connect an "R" meter to a receiver? See page 224.
- II. Of what use is an alarm clock in a radio control for model planes? See page 228.
- 12. What other uses can you name for the audio frequency amplifier described on page 230, and how can 2 inputs be faded in and out? See page 230.


The Hogan Facsimile System

One of the principal American systems of transmitting photos, drawings and other material by facsimile line-by-line process, is that developed by the well-known American radio pioneer, John V. L. Hogan.

• JOHN V. L. HOGAN'S first experimental station, W2XR, in New York, was originally licensed by the Federal Radio Commission on March 26, 1929. This was primarily a television development station, but from those earliest days Hogan and his associates carried on investigations in the field of transmitting and recording "still" pictures, or facsimile. The television station operated on 2050 kilocycles, and had associated with it a "sound track" using the 1550 kilocycles. This sound track station, with Hogan's developments in high fidelity broadcasting of speech and music, has since then graduated from the laboratory stage and on December 5, 1936, was licensed as WQXR to the Interstate Broadcasting

tory form and assume the stature of a public service.

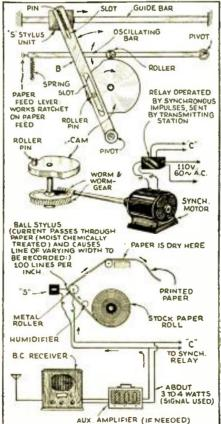
Mr. Hogan feels that facsimile is a more useful and important service than television, for the following reasons: (1) Facsimile apparatus much less expensive than television apparatus; (2) Programs much less costly; (3) Text and pictures can now be acceptably reproduced by facsimile, whereas the best television technique is still unacceptable to many; (4) Facsimile programs may be watched as they are presented, or the user's attention may be diverted elsewhere and pick up the programs later with no loss of content; (5) Provision of advertising coupons where desired, and (6) Transmission by wire, or on



Front view of the Hogan Facsimile Receiver

Diagram at right shows details of the Hogan facsimile apparatus and how a cam drives the oscillating arm, which builds up the picture line by line.

Company, Inc., which Mr. Hogan controls, WQXR has made substantial progress in its so far short commercial life, and is already well known to New York's music lovers. The experimental stations which Mr. Hogan and his associates now operate are W2XAR, for general experimental investigations; W2XDR, for television developments, and W2XR, for facsimile on 2012, 2398 and 41,000 kilocycles. Mr. Hogan says that he believes the facsimile station will be the next to come out of the labora-





This picture was reproduced via radio, 100 lines per inch, at a speed of six square inches per minute.


long, medium, short or ultra-short waves, with very moderate channel-width requirements, whereas television is inordinately greedy in its demands for channel space and consequently is considered to be limited to special cables and the ultra-short waves.

Photographic System Discarded

In the studies leading to the design of a suitable recorder for home use, Mr. Hogan discarded photographic methods because of the processing and skill required; he set up as his first requirement that the recording should be visible and instantaneous, so that the user could see what was going on at all times, and could in fact check the tuning and other adjustments of his receiver, simply by observing the action of his recorder. This important characteristic requires that each recorded mark should be seen on the recording paper practically at the instant it is made; if the picture is recorded inside a box and, after a delay of some seconds or minutes, is fed out through a slot, the user is not only deprived of the fascination of seeing the picture build up line by line but, more importantly, has great difficulty in tuning or setting the volume of his receiver.

A second requirement set up by Hogan in his earliest work was that the recording should be continuous, i.e., that the recording (Continued on page 242)

Bottom view of the receiver, showing the oscillating arm and stylus carrier.





Left — This excellent Foto from our DX friend, Bert, of FB8AF, shows him at the controls of his world - famous DX station.

Right — Card received from FB8AF — Madagascar. A much coveted DX QSL with call and water buffalo outlined in pink.



Je Joe Miller Joe Miller Joe Miller Editor

• THE good of summer time is here again! We all welcome with enthusiasm the warm weather, and the good times ahead out-of-doors in this most enjoyable season of the year.

This is also the time of the year when many of our DXing brethren say, "Well, I guess I'll put the ol' rig in moth-balls for the summer. I need a vacation from DX, and I won't miss much anyway."

To that last, we'll say "Oh, yeah?" True, there may not be as much good DX to hear as during the cooler months, but there is plenty of FB DX around the dials daily, if one but gives his curiosity a fling, to find out for himself!

We can make no case concerning the necessity for a DX vacation, as we all need

periods of respite from the dials, in order that after a week to a month of surcease from dial-twisting, we may return with renewed interest to our beloved hobby, refreshed by such a vacation.

Especially is this the case with "Ye DX Ed.," who has travelled many millions of miles by air, and finds it absolutely necessary to at times just forget about DX entirely, and to "kind-of" change the subject of our interest occasionally.

But, if one is to take a DX vacation for the entire summer, he is sure to miss some good DX, that would not be heard as well during the peak DX months!

Yes, there are a number of stations, and real DX, too, that actually can be better heard during the warm weather!

We refer in particular to Asiatic SW BC, and commercial phone stations, which are actually pounding in here, on the East Coast, with better signal strength than during the winter and spring months!

This is no unusual occurrence, as it has been the same for the past few years.

So take a tip, fellow globe-travellers, and do give the dials an occasional twirl during the summer and you may reap some surprising DX as your reward! Some of the following tips may show you what to look for in improving your summer SW listening results.

Regarding the W8JK Flat-top Beam, with which we have had some very fine DX results, we have been assured by the Editor that the data we supplied will be published in this issue, giving full details as to its construction. (See page 250.)

Some unusually fine DX has been heard from Asia on 20 meters using this beam, directed north over the North Pole, at Asia, the nearest route to Asia for us, this far up north in New York.

We wish to acknowledge the kindness of Mr. John Kraus, who operates W8JK, for his courtesy in supplying us with every detail of construction, so that we might obtain the best results, which we surely did! Complete details of this excellent antenna also appeared in *Radio*, Jan., 1938, and in *QST*, same date, by Mr. Kraus.

Well, here goes:

ZT6AM—South Africa. A fine QSL with call and springbok in blue, border lines and sun printed in gold.



BECHUANALAND

ZNB, 5.90 mc. at Mafeking, has been QSL'd here with the very attractive card shown in this issue, and we were certainly glad to get this one!

Due to its schedule of operation, we hardly feel that ZNB will ever be well enough heard here to merit a QSL of its

broadcast programs. After a month or more of perseverance during the early morning hours we were rewarded one day with a "log" on one of ZNB's commercial transmissions and that FB card was our reward!

According to a completely detailed description of all broadcasters in Bechuanaland, kindly sent us by the Station Engineer, the schedule of ZNB is as follows: 6-7 a.m. and 1-2.30 p.m., e.s.t., with programs of recorded music, power 200 watts.

However, ZNB does communicate with other lower-powered transmitters in the Protectorate, and may be heard best, if at all, during the early morning hours, when it has any traffic to carry.

Following stations occasionally communicate with ZNB:

ZNC, at Maun; ZNF, at Ghanzi; ZND, at Isabon, all with 40 watts, and ZNG, at Gaberones, 7½ watts, this last battery-operated. ZNC, ZNF and ZND all operated with ZNB on 5.90 mc., while ZNG is on 7.60 mc., all frequencies are mentioned as "approximate" in the letter.

Other stations may be added to these.

The QRA (address) is: Radio ZNB, Director of Public Works, P.O. Box 166, Mafeking, Bechuanaland Protectorate.

FINLAND

A new station has just been heard, located at Lahti, using 1 kw., on 9.50 mc. approx., from 2-5 p.m. daily, and affords DXers the opportunity to cross off their "wanted" list this new country, on the air at last. Announcements are in several languages, including English, on the hour. Other frequencies which may also be used are 11.78 and 15.19 mc. Reports should be sent


to: Finnish Broadcasting Co., Helsinki, Finland.

STRAITS SETTLEMENTS

ZHO, which is believed to be the as-

RANGOON

ZNB - Bechuanaland. Here's a rare and handsome DX QSL. Background in red, red and blue border lines.



signed call of the Singapore station on 9.53 mc., is being reported here in the East by several DXers during the early morning hours, although no definite schedule

AUS PR. 83, KAUNAS on IV Mc

LYIHB-Lithuania. A beautiful card comes from this small European nation. Call in Autumn red, and scenery in blended pink and pale olive green.

is known. It is suggested that one try between 5:30-6:30 a.m., E.S.T., for the East Coast, the peak reception period for Asiatics here.

Khin

OSB Mary the Contract and hope for many more UN ORM ORX QSB Miny the 6 the contact and he pe for many mon DTH 1047 \ 2 F ORH .7966 he Xmtr 6f6 666 35T Ant. 2 A doublet; Rotating beam Receive 8 above largest QH to Resilled or Dx V ? Remarks. There is a ser uport ory and 20

your oldery in und ing card.

Our Burmese radio friend, "BO," sends us this strikingly this strikingly unusual QSL. Call in varied colors, X-E in green, figure 2 in blue, Z's in Red. Many thanks, "BO"!

XZ2EZ-Burma.

However, out on the West Coast, Jim Lanyon, VE5, airmails to us his reception results of this station. Sez Jim: No call letters announced. Announcements as fol-

lows-"This is the Singapore station broadcasting on 31.48 meters, 9 point 5-3 megacycles per second." Jim reports reception at 9:15-9:40 a.m., at which time program ends, and announcements are made of following day's fare. ZBW interferes with ZHP's signal on the L.F. side. Music always of western type, and announcer's accent "veddy veddy" British, hi! Watch for this one.

JAPAN

The commercial transmitters are quite in evidence these mornings, and the "J" signals do pound in! Those heard are JVF, 15.62 mc., 7:15 a.m.; JVH, 14.60 mc., 7 a.m.; JVO, 10.37 mc.,

5:50 a.m.; JZE, 13.02 mc., and reported by G. C. Gallagher, W6, JVE, 15.66 mc., 10 p.m.; JVI), 15.86 mc., 9-10 p.m.

Other transmitters heard are JIB, 10.535 mc., Taiwan, Formosa, at 6 a.m., and then the broadcasters.

JDY on 9.925 mc., is still very well heard, while JFO, 9.625 mc., is rather difficult to receive well.

Regarding JFO, letter veris received by several DXers are very conrecous and definite in verifying, JFO's QRA, from these letters, is: Radio JFO-JFAK, Mr. Jiro Hayashi, manager of the Taihoku Broadcasting Station, Taihoku, Taiwan (Formosa).

JZL on 17.785 mc. is now being heard on the East Coast from 8-8:30 p.m., although not with a very good signal as yet. Later in the summer, JZL should be heard better at this time of transmission.

INDO-CHINA

Radio Boy-Landry has added a new transmitter to their other two, this one using 9.76 mc., all transmitting simultaneously daily until 9:15 a.m. The 49 meter station, which is shifting quite often, has (Continued on page 249)

Mexing Bo (Ex.) VICTOR

82 INVA ROAD.

World Short Wave Stations

Revised Monthly

Broadcasters' Calls in bold type Phones' in light type

Reports on station changes are appreciated.

Ma	Call		11	0 11				
Mc. 31.600	Call WIXKA	BOSTON, MASS., 9.494 m., Addr. Westinghouse Co. Daily 5 am12 m., Sun. 7 am12 m. Relays	20.700	LSY .	BUENOS AIRES, ARG., 14.49 m., Addr. Transradio Internati. Tests	16 Mc.	Met.	Broadcast Band
31.600	WIXKB	WBZ. SPRINGFIELD, MASS., 9.494 m.,	20.380	GAA	RUGBY, ENG., 14.72 m. Calls Arg., Brazil mornings.	17.810	-	ROME, ITALY, 16.84 m., Addr. (See 2RO, 11.81 mc.) Relays 2RO to
	,,,,,,,,	Addr. Westinghouse Co. Daily 5 am12 m., Sun. 7 am12 m. Relays WBZ.	20,040	OPL	LEOPOLDVILLE, BELGIAN CON- GO, 14.97 m. Works ORG morn.	17.800	TGWA	6 pm, irregularly. GUATEMALA CITY, GUAT., 16.84
31.600	W3XEX	BALTIMORE, MD., 9.494 m., Relays WFBR 4 pm-12 m.	20.020	DHO	NAUEN, GERMANY, 14.99 m., Addr. Reichspostzenstralamt.	17.790	ese	m., Addr. Ministre De Fomento. Irregular. DAVENTRY, ENG., 16.86 m., Addr.
31.600	W2XDV	NEW YORK CITY, 9.494 m., Addr. Col. Broad. System, 485 Madison Ave. Daily 5-10 pm.; Sat. and	19,900	L5G	Works S. Am. mornings. BUENOS AIRES, ARG., 15.08 m., Addr. (See 20.700 mc.) Tests irregularly.			5.45 am12 n., 12.20-6, 6.17-8.30, 9.17-11.20 pm.
31.600	W9XHW	Sun. 12.30-5, 6-9 pm. MINNEAPOLIS, MINN. 9.494 m. Relays WCCO 9 am12 m.	19.820	WKN	LAWRENCEVILLE, N. J., 15.14 m., Addr. A. T. & T. Co. Calls Eng-	17,785	JZL	TOKYO, JAPAN, 16.87 m. Irregu- lar. 6-6.30, 9-9.30, 10.30-11.30 pm., 12.30-1.30 am.
31,600	W3XKA	PHILADELPHIA, PA., 9.494 m., Addr. NBC. Relays KYW 9 am 10 pm.	19.680	CEC	land daytime. SANTIAGO, CHILE, 15.24 m., Addr. Cia. Internacional de Ra-	17.780	W3XAL	BOUND BROOK, N. J., 16.87 m., Addr. Natl. Broad. Co. 8 am B pm.
31.600	W5XAU	OKLAHOMA CITY, 9.494 m., Sun 12 n-1 pm., 6-7 pm. Irregular other times.	19.650	LSN5	dio. Calls Cot. and Arg. day- time. BUENOS AIRES, ARG., 15.27 m., Addr. (See 21.020 mc.) Calls	17.770	PHI2	HUIZEN, HOLLAND, 16.88 m., Addr. (See PHI, 11.730 mc.) Daily except Wednesday, 7.25-9.30 am.,
31.600	W4XCA	MEMPHIS, TENN., 9.494 m. Addr. Memphis Commercial Appeal. Relays WMC.	19.620	VQG4	Europe daytime. NAIROBI, KENYA, 15.28 m., Addr.	17.765	TPB3	Sun. 6.25-9,30 am. PARIS, FRANCE, 16.88 m. Addr. (See 15.245 mc.) 8.30-10 am.
31,600	WBXAI	ROCHESTER, N. Y., 9.494 m., Addr. Stromberg Carlson Co. Relays	19.600	LSF	Cable and Wireless, Ltd. Calls London 7-8.30 am. BUENOS AIRES, ARG., 15.31 m.,	17,760	DJE	BERLIN, GERMANY, 16.89 m., Addr. Broadcasting House, 12.05-
31.600	WBXWJ	WHAM 7.30-12.05 am. DETROIT, MICH., 9.494 m., Addr. Evening News Ass'n. Relays WWJ	19.480	_	Addr. (See 20.700 mc.) Tests irregularly. RUGBY, ENG., 15.4 m. Calls VQG4	17.760	W2XE	10 am.; also Sun. 11.10 am-12.25 pm. NEW YORK, N. Y., 16.89 m., Addr.
31.600	W9XPD	6-12.30 am., Sun. 8 am-12 m. ST. LOUIS, MO., 9.494 m., Addr. Pulitzer Pub. Co. Relays KSD.	19.355		7.30-8 am. ST. ASSISE, FRANCE, 15.5 m. Calls	17,755	ZBW5	Col. Broad. System, 485 Madison Ave. Daily exc. Sun. 6,30-9 am. HONGKONG, CHINA, 16,9 m.,
26,450	W9XA	KANSAS CITY, MO., 11.33 m., Addr. Commercial Radio Eqpt.	19.345	PMA	S. America mornings. BANDOENG, JAVA, 15.51 m. Works Holland 5.30-11 am.		_	Addr. P.O. Box 200, 4-10 am. Irregular.
26.400	W9XAZ	Co. Testing after August 1st. MILWAUKEE, WIS., 11.36 m., Addr. The Journal Co. Relays	19.260	PPU	RIO DE JANEIRO, BRAZ., 15.58 m., Addr. Cia. Radiotel. Brasil-	17.741		BANGKOK, SIAM, 16.91 m. Works
26.300	W2XJ1	WTMJ from 1 pm. NEW YORK, N. Y., 11.4 m., Addr. Bamberger Broad. Service, 1440	19,220	WKF	eira. Works France mornings. LAWRENCEVILLE, N. J., 15.6 m., Addr. A.T.&T. Co. Calis London	17.650	XGM	Germany 6-7 am., 8-9 pm. Works JVE II pm6 am. SHANGHAI, CHINA, 17 m. Works
	s constitution	Broadway, Relays WOR B amI	19.200	ORG	RUYSSELEDE, BELGIUM, 15.62 m. Calls OPL mornings.	17.520	DFB	NAUEN, GERMANY, 17.12 m. Works S. America, near 9.15 am.
26.100	W9XJL	SUPERIOR, WIS., 11.49 m. Relays WEBC daily. DAVENTRY, ENG., 11.49 m., Addr.	19.160	GAP	RUGBY, ENG., 15.66 m. Calis Australia 1-8 am.	17.480	VWY2	Works Siam 6-7 am., 8-9 pm. KIRKEE, INDIA, 17.16 m. Works
20.100		B.B.C., London. Operates irreg- ularly.		HS8PJ	BANGKOK, SIAM, 15.77 m, Mon- days 8-10 am.	17.310	W2XGB	London 7.30-8.30 am. HICKSVILLE, L. I., N. Y., 17.33 m.,
25.950	WIXKG	LOS ANGELES, CAL., 11.56 m., Addr. B. S. McGlashan, Wash. Blvd. at Oak St. Relays KGFJ	18.970		RUGBY, ENG., 15.81 m. Calls S. Africa mornings. KLIPHEUVEL, S. AFRICA, 15.88 m.		.7	Addr. Press Wireless, Box 296. Tests 9.30-11.30 am. except Sat. and Sun.
21.550	GST	24 hours daily. DAYENTRY, ENG., 13.92 m., Addr. (See 26.100 mc.) Irregular at	18.830	PLE	Addr. Overseas Comm. of S. Africa, Ltd. Calls GAU 6.30-7 am. BANDOENG, JAVA, 15.93 m. Calls	17.280	FZ E8	DJIBOUTI, FR. SOMALILAND, AFR. 17.36 m., Phones Paris near 8 am. Tests 1st Thurs. in the month, 8-8.30 am.
21.540	W8XK	PITTSBURGH, PA., 13.93 m., Addr.	18.680	OCI	Holland 6-11 am. LIMA, PERU, 16.06 m. Tests with Bogota, Col.	17.120	WAQ	OCEAN GATE, N. J., 17.52 m., Addr. A.T.&T.Co. Works ships
21.530	esi	Grant Bldg. Relays KDKA 6.45-9 am. Exc. Sun. DAYENTRY, ENG., 13.93 m., Addr.	18.620	GAU	RUGBY, ENG., 16.11 m. Calls N. Y. daytime. Calls ZSS 6.30-7 am.	17.080	GBC	RUGBY, ENG., 17.56 m. Works ships irregularly.
	W2XE	(See 26.100 mc.) 5.45 am12 n. NEW YORK CITY, 13.94 m., Addr.	18.480	HBH	GENEVA, SWITZERLAND, 16.26 m., Addr. Radio Nations. Sun., 10.45- 11.30 am.	16.835	ITK	MOGADISCIO, ITAL. SOMALI- LAND, 18.32 m. Calls IAC around 9.30 am.
21 500	W2XAD	Col. Broad. Syst., 485 Madison Ave. Sun. 7 am12 n. SCHENECTADY N. Y. 13 95 m	18.345		SAIGON, INDO-CHINA, 16.35 m. Works Paris early morning.	16.270	WLK	LAWRENCEVILLE, N. J., 18.44 m., Addr. A.T.&T. Co. Works S.
21.470		SCHENECTADY, N. Y., 13.95 m., General Electric Co., 7 II am. DAVENTRY, ENG., 13.97 m. (See	18,340	WLA	Addr. A.T.&T. Co. Calls England daytime.	16.270	wog	Amer. daytime. OCEAN GATE, N. J., 18.44 m.,
21.450		26.100 mc.}, 5.45 am12 n. BERLIN, GERMANY, 13.99 m.,	18,310		RUGBY, ENG., 16.38 m. Calls N.Y. daytime.	16.240	кто	Addr. A.T.&T. Co. Works England late afternoon. MANILA, P. I., 18.47 m., Addr.
21.420	WKK	Addr., Broadcasting House. 12.05- 11 am.	18.299		Works Germany mornings.			RCA Comm. Works Japan and U.S. 5-9 pm. and early am. irreg.
41.940	44 L K	Addr. Amer. Tel. & Tel. Co. Calls S. Amer. 7 am7 pm.	18.250		ST. ASSISE, FRANCE, 16.43 m. Works S. America daytime. RUGBY, ENG., 16.48 m. Works	16.233	FARS	SAIGON, INDO-CHINA, 18.48 m, Calls FTK 6-9 am. KAHUKU, HAWAII, 18.71 m
21.080	PSA	RIO DE JANEIRO, BRAZ., 14.23 m., Calls WKK daytime.	18.135		RUGBY, ENG., 16.48 m. Works N.Y.C. daytime. BANDOENG, JAVA, 16.54 m.			KAHUKU, HAWAII, 18.71 m., Addr. RCA Comm. Works Dixon 3-10 pm.
21,060	WKA	LAWRENCEVILLE, N. J., 14.25 m. Addr. (See 21.420 mc.) Calls England morning and afternoon.	18.115	LSY3	Works Holland mornings. BUENOS AIRES, ARG., 16.56 m.	15.880		ST. ASSISE, FRANCE, 18.9 m. Works Saigon 6-9 am. SANTIAGO CHILE IRQUE Calle
21.020	LSN6	BUENOS AIRES, ARG., 14.27 m., Addr. Cia. Internacional de Ra-			Addr. (See 20,700 mc.) Tests irregularly. Broadcasts 5-6 pm. Friday.	15.810		Peru daytime irregular. BUENOS AIRES, ARG., 18.98 m.,
20.860		dio. Works N.Y.C. 7 am7 pm. MADRID, SPAIN, 14.38 m., Addr.	18.040		RUGBY, ENG., 16.83 m. Works Canada morning and afternoon.			London mornings and Paris after-
	EDM	Cia Tel. Nacional de Espana. Works S. Amer. mornings.	17.810	PCV	Works Java 6-8 am.		(Con	tinued on page 216)

Second Silver Trophy Award



This month's trophy winner — Albert C. Uthe, W2JZO, New York City.

Goes to

Albert C. Uthe W2JZO, New York, N. Y.

For best HAM STATION

Photo of the Month

• THE radio shack of Albert C. Uthe, owner and operator of W2JZO, is located in the heart of New York City, and as usual is entirely surrounded by large apartment buildings.

Although he has been associated with a communications organization for fifteen years, he has only been a ham for about two years. In that time he has, however, set up one of the finest ham stations we have had the pleasure of looking at. A place for everything and everything in its place.


Although the station is rarely on the air more than three or four hours each week, yet, during the first year his log indicated over 750 contacts on five meters alone. During the year just ending, he has made

over 875 contacts on both ten and twenty meter phone.

The big transmitter is a Collins 30 FXC with 275 watts input. The RF lineup consists of a C-100D crystal oscillator, 6L6 first buffer doubler, 6L6 second buffer doubler, RK 20 intermediate amplifier and an Amperex 211H in the final. The audio lineup has a 6C5G first voltage amplifier, a 6C5G second voltage amplifier, two 6F5G audio drivers and a pair of ZB 120 as class B modulators. A Du Mont 'scope is constantly used to check all transmissions in order not to over-modulate.

The five meter transmitter is a Peak with about 27 watts input. The lineup in this job is: 76 speech, 6A6 driver, 6A6 modulator with a 6A6 modulated oscillator.

The prize-winning "Ham Station" photo—that of W2JZO. A high-grade "shack" and a "live" operator.





This beautiful silver trophy stands 1134" high and is awarded monthly by SHORT WAVE & TELEVISION magazine for the best photo of a Ham station. The silver statue stands on a handsome bakelite base on which is a silver plate. The name of the winner will be engraved on this plate before the trophy is sent to him.

A Triplett Modulation Monitor is inductively coupled to the five meter antenna to check for over-modulation.

A National 1-10 receiver is used for five meter work. An HRO with coils for all (Continued on page 245)

Mc.	Call	NATAWA JABAH 1014 Walle	Mc.	Call	DELLU ANDIA 1070	Mc.	Call	
15.640		NAZAKI, JAPAN, 19.16 m. Works Java and Siam early am. NAZAKI, JAPAN, 19.2 m. Works	15.160	An D3	DELHI, INDIA, 19.79 m., Addr. All India Radio. 1.30-3.30 am., 8.30- 10.30 pm.	14.480	IBS	ROME, ITALY, 20.7 m. Works Eritrea and Addis Ababa 6.30- 7.30 am.
	CO9XX	Cal. near 5 am. and 8 pm. TUINICU, ORIENTE, CUBA, 19.29	15.155	SM5SX	STOCKHOLM, SWEDEN, 19.79 m., Daily 11 am5 pm., Sun, 9 am	14.470	WMF	LAWRENCEVILLE, N. J., 20.73 m., Addr. A.T.&T. Co. Works London
		m., Addr. Frank Jones, Central Tuinicu, Tuinicu, Santa Clara.	15.150	YDC	5 pm. BANDOENG, JAVA, 19.8 m., Addr.	14.460	DZH	and Paris daytime, ZEESEN, GERMANY, 20.75 m.,
15.450	IUG	ADDIS ABABA, ETHIOPIA, 19.44 m. Works Rome 9-10.30 am.			N. 1. R. O. M. 6-7.30 pm., 10.30 pm2 am., Sat. 7.30 pm2 am., daily 5.30-10.30 am.	14.440	_	Addr. (See 15.360 mc.) Irregular. RADIO MALAGA, SPAIN, 20.78 m.
15.415	KWO	DIXON, CAL., 19.46 m., Addr. A. T. & T. Co. Works Hawaii 2-7 pm.	15.140	GSF	DAVENTRY, ENG., 19.82 m., Addr. (See 26.100 mc.) 12 m2.15, 5.45	14 440	GBW	Relays Salamanca 8.15-8.45 pm. Sometimes 2-4 pm. RUGBY, ENG., 20.78 m. Works
15.370	HAS3	BUDAPEST, HUNGARY, 19.52 m., Addr. Radiolabor, Gyali Ut 22.	15.130	TPB6	am12 n., 4.15-6, 6.20-8.30 pm. PARIS, FRANCE, 19.83 m., Addr. "Paris Mondial," 98 Bis Blvd.	14.166		U.S.A. afternoons. DORDRECHT, HOLLAND, 21.15 m.,
15.360	DZG	Sun. 9-10 am. ZEESEN, GERMANY, 19.53 m., Addr. Reichspostzenstralamt. Tests	15.130	WIXAL	Haussmann. 6-8.15 pm. BOSTON, MASS., 19.83 m., Addr.	14 004	E40414	Addr. (See 7.088 mc.) Sat. 12 n 12.30 pm.
15.355	KWU	irregularly. DIXON, CALIF., 19.53 m., Addr.			World-Wide B'cast'g Founda- tion. University Club. 10-11 am., MonFri.	14.004	EA9AH	21.4 m. Daily except Sun. 2,15- 5. 7 and 9 pm.
		A.T.&T. Co. Phones Pacific Isles and Japan.	15.120	HVJ	VATICAN CITY, 19.83 m., 10.30- 10.45 am., except Sun., Sat. 10-		GBA	RUGBY, ENG., 21.44 m. Works Buenos Aires late afternoon.
19	Met.	Broadcast Band	15.110	DJL	10.45 am. BERLIN, GERMANY, 19.85 m., Addr. (See 15,280 mc.) 12 m2,	13.820	SUZ	ABOU ZABAL, EGYPT, 21.71 m. Works with Europe II am2 pm. Works GBB daily at II am.
15,340	DJR	BERLIN, GERMANY, 19.56 m., Addr. Br'dcast'g House, 8-9 am.,			B-9 am., 10.40 am. to 4.30 pm. Sun. also 6-8 am.	13.690	KKZ	BOLINAS, CALIF., 21.91 m., Addr. RCA Comm. Irregularly.
15.330	W2XAD	4.50-10.45 pm. SCHENECTADY, N. Y., 19.56 m., 1 Addr. General Electric Co. Re-	15.080	RKI	MOSCOW, U.S.S.R., 19.87 m. Works Tashkent near 7 am. Broad-	13.635	SPW	WAR5AW, POLAND, 22 m. Daily 6-8 pm, Sat. & Sun. 6-9 pm.
15.320	OLRSB	PRAGUE, CZECHOSLOVAKIA.		En	casts Sun. 12.15-2.30 pm. Daily 7-9.15 pm. I of Broadcast Band	13.630	ZGB	Works Java, VVS, VVN and Siam,
		19.58 m. Addr. (See 11.840 mc.) Sun., Wed., Sat. 5-5.10 pm.: Mon., Tues., Thurs., Fri. 6.55-9.55		WNC	HIALEAH, FLORIDA, 19.92 m.,	13,585	GBB	6.30-8 am. RUGBY, ENG., 22.08 m. Works Canada afternoons. Works SUZ
15.310	GSP	pm.; Sun. 5.55-8.55 pm. DAYENTRY, ENG., 19.6 m., Addr.	14.980	KAY	Addr. A.T.&T. Co. Calls Central America daytime. MANILA, P. 1., 20.03 m., Addr.	13.415	eci	at II am. RUGBY, ENG., 22.36 m. Works
15.300	XEBM	(See 26.100 mc.) 12.17-1.15, 4.15-16, 6.17-8.30 pm. MAZATLAN, SIN., MEX., 19.61 rn.	14.040	DCE	RCA Comm. Works Pacific Is. Mornings.	13.410	YSJ	Japan and China early morning. SAN SALVADOR, SALVADOR, 22.37
		Addr. Box 78, "El Pregonero del Pacifico." Irregularly 9-10 am.,	14.960		m., Works with Buenos Aires day- time.	13.390	WMA	m. Works WNC daytime. LAWRENCEVILLE, N. J., 22.4 m., Addr. A.T.&T. Co. Works Eng-
15.300	-	1-2, 8-10 pm. ROME, ITALY, 19.61 m., Addr. (See 2RO, 11.81 mc.) Relays 2RO to 9	14.950		BOGOTA, COL., 20.07 m. Calls WNC daytime.	13.380	IDU	land morning and afternoon. ASMARA, ERITREA, AFRICA, 22.42
15.290	LRU	pm. irregularly. BUENOS AIRES, ARG., 19.62 m.,	14.940	P2E	m., Broadcasts Wed. 3.45-4.15	13,350	VVN	m. Works Rome daytime. FT. ST. GEORGE, MADRAS, IN-
15.280	нізх	Addr. El Mundo, Relays LRI, 7-9 am. CIUDAD TRUJILLO, D. R., 19.63	14.940		m. Phones WNC daytime.	13.345	YVO	DIA, 22.46 m. Works VV5, Burma, near 7 am. MARACAY, VENEZUELA, 22.48 m.
15 200	210	m. Relays HIX Sun. 7.40-10.40 am. Weekdays 12.10-1,10 pm.	14.940	HJA3	Works WNC daytime. SOFIA, BULGARIA, 20.10 m.,		CGA3	Works WNC daytime. DRUMMONDVILLE, QUE., CAN., 22.58 m. Works London and
15.280	υσφ	BERLIN, GERMANY, 19.63 m., Addr. Broadcasting House, 12.05- 10 am., 4.50-10.45 pm. Also Sun.	11.72		Addr. Radio Garata. Mon., Tues., Thurs., Fri. 11.30 am2.45 pm.,	13.330	l R J	ships afternoons. ROME, ITALY, 22.69 m. Works
15.270	W2XE	NEW YORK CITY, 19.65 m., Addr. (See 21.520 mc.) Daily except			Wed. 11.30 am4.45 pm., Sat. 11.30 am5 pm., Sun, 2 am5 pm. Daily except Sun. 5-6.30 am.	12.870	vvs	Tokyo 5-9 am., irregularly. MINGALADON, BURMA, 23.30 m. Works ZGB, VVN, and Siam,
		Sat. and Sun., 12 n-5 pm., Sat. & Sun. 1,30-5 pm.		OCJ2	LIMA, PERU, 20.21 m. Works South America stations daytime.	12.862	W9XDH	6.30-7.30 am. ELGIN, ILL., 23.32 m. Press Wire-
15.260	G 21	DAVENTRY, ENG., 19.66 m., Addr. (See 26.100 mc.) 12.17-4, 9.17- 11.20 pm.	14.790	ROU	Works Moscow irregularly 7-9	12.840	WAQ	less, Tests 2-5 pm. OCEAN GATE, N. J., 23.36 m., Addr. A.T.&T. Co. Works with
15.252	RIM	TASHKENT, U.S.S.R., 19.67 m. Works RKI near 7 am.	14.730	AĢI	ROME, ITALY, 20.37 m. Broadcasts 6-9 pm. irregular.	12.830	CNR	ships irregularly. RABAT, MOROCCO, 23.38 m.,
15.250	WIXAL	BOSTON, MASS., 19.67 m., Addr. University Club. Daily 1-2 pm., Sun. 10 am12 n. Tues., Thurs.	14.653	GBL	RUGBY, ITALY, 20.47 m. Works JVH 1-7 am.			Addr. Director General Tele. & Teleg. Stations. Works TYA, Paris 6-7 am., 2.30-4 pm.
15.245	TPA2	3.30-5.30 pm. PARIS, FRANCE, 19.68 m., Addr. 98 bis. Blvd. Haussmann. "Paris	14.640	TYF	PARIS, FRANCE, 20.49 m. Works Saigon and Cairo 3-7 am, 12 n 2.30 pm.	12.800		PISA, ITALY, 23.45 m. Works Italian ships mornings.
15 230	HS8PJ	98 bis, Blvd. Haussmann. "Paris Mondial" 5-10 am. BANGKOK, SIAM, 19.7 m. Irregu-	14.600	JVH	NAZAKI, JAPAN, 20.55 m. Broad- casts irregularly 5-11,30 pm.	12.780		RUGBY, ENG., 23.47. Works ships irregularly.
	OLR5A	PRAGUE, CZECHOSLOVAKIA, 19.7	14.590	WMN	Works Europe 4-8 am. LAWRENCEVILLE, N. J., 20,56 m.	12.325		NORDDEICH, GERMANY, 24.34 m. Works German ships daytime. RUGBY, ENG., 24.41 m. Works
		m. Addr. (See OLR4A, 11.84) Sun., Wed., Sat. 5-5.10 pm.; Mon., Tues., Thurs., Fri. 6.55-9.55	14,535	HBJ	Addr. A.T.&T. Co. Works England morning and afternoon. GENEYA, SWITZERLAND, 20.64 m.,	12.250		N. Y. C. evenings, PARIS, FRANCE, 24.49 m, Irregular,
15.220	PCJ2	pm.; Sun 5.55-8.55 pm. HUIZEN, HOLLAND, 19.71 m., Addr. N. V. Philips' Radio Hil-		1	Addr. Radio Nations. Broadcasts Sun. 1.45-2.30 pm., Mon. 1.30-1.45	12.235	TFJ	REYKJAVIK, ICELAND, 24.52 m. Works Europe mornings, Broad- casts Sun. 1.40-2.30 pm.
		Addr. N. V. Philips' Radio Hil- versum. Tues, 12:30-2 am., Wed. 9:30-11:30 am.	14.530	LSN	BUENOS AIRES, ARG., 20.65 m. Addr. (See 20.020 mc.) Works	12.215	TYA	PARIS, FRANCE, 24.56 m. Works French ships in morning and
	W8XK	PITTSBURGH, PA., 19.72 m., Addr. (See 21.540 mc.) 9 am7 pm.	14.500	LSM2	N. Y. C. afternoons. BUENOS AIRES, ARG., 20.69 m.	12.200		TRUJILLO, PERU, 24.58 m., "Rancho Grande." Address Hacienda
15.200	OJB	Addr. (See 15.280 mc.) 12.05-11 am., 4.50-10.45 pm. Also Sun.	14.400	TID.	Addr. (See 21.020 mc.) Works Rio and Europe daytime.	12.150	GBS	Chiclin. Irregular. RUGBY, ENG., 24.69 m. Works
15.190	ZBW4	HONGKONG, CHINA, 19.75 m., Addr. P. O. Box 200. Irregular.	14.485	IIK	CARTAGO, COSTA RICA, 20.71 m. Works Central America and U. S. A. daytime.	12.130	DZE	N. Y. C. evenings. ZEESEN, GERMANY, 24.73 m., Addr. (See 15.360 mc.) Tests
15.180	GSO	11.30 pm. to 1.15 am., 3-10 am.,	14.485		SAN SALVADOR, SALVADOR, 20.71 m, Irregular,	12.120	TPZ	irregular. ALGERS, ALGIERS, 24.75 m.
		DAVENTRY, ENG., 19.76 m., Addr. (See 26.100 mc.) 12 m2.15 am., 4.15-6, 6.17-9 pm.	14.485		m. Works WNC daytime.			Calls Paris near 6 am., and 2.30- 4 pm.
15.170	TGWA	M., Addr. (See 17.8 mc.) Daily 10.45-11 am.; Sun. 10.45 am6	14.485		20.71 m. Works WNC daytime. MANAGUA, NICARAGUA, 20.71	12.060		KOOTWIJK, HOLLAND, 24.88 m. Tests irregularly. MOSCOW, U.S.S.R., 24.88 m. Daily
15.160	XEWW	MEXICO CITY, MEXICO, 19.79 m.,	14.485		m. Works WNC daytime. NACAOME, HONDURAS, 20.71 m.			6-7 am., 12.15-1 pm., 8-9.15, 10- 11 pm., also Sun. 6 am1 pm.
15.160	JZK	12 n12 m., irregular. TOKYO JAPAN, 19.79 m. 12.30-1.30	14.485		Works WNC daytime. TEGUCIGALPA HONDURAS 20.71	11.991		SAIGON, INDO-CHINA, 25,02 m. Phones Paris irregular.
		am., 4 30-5.30, 6-6.30 pm			m. Works WNC daytime		(Co	ntinued on page 218)

Television

for the Beginner

This elementary article has been especially prepared for the average student interested in television who does not always have a mathematical background which will enable him to understand the more technical articles and books on the subject.

• TELEVISION, so far as the beginner or general student is concerned, has heen the subject of many technical articles and books which have frequently been so involved with mathematical formulas that they were very difficult to understand. An attempt has here been made to present some of the interesting and important angles of television so that the average reader can understand them.


Eye a Good Example

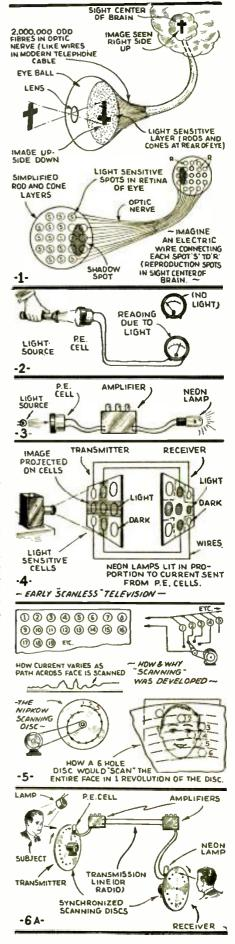
The human eye and the mechanism connecting it with the sight-center in the brain represents a very perfect form of television and one toward which all of our best engineering research is directed. The illustration, fig. 1, shows in simplified form how the image of an object or a scene is viewed by the lens of the eye and focused on the light-sensitive layer known as the retina, located at the rear of the eyeball. Note that the image flashed on the retina is inverted, but when this image is interpreted by the sight-center in the brain, it is seen rightside up. Here we see a perfect television system in actual operation. Nature has done a much better job than we have, so far.

The optic nerve carries the image flashed on the retina to the sight-center in the brain, at which point we mentally perceive the image. This optic nerve is composed of about two million different fibers, or sub-divisions, corresponding to the wires of a telephone cable. (Incidentally the transfer of the image along the optic nerve is now believed to be electrical in nature.) Nature's television system in the form of the human eye gives us a very perfect reproduction of an image, and the young television student may well ask why our engineers do not follow the same system for our present-day television apparatus.

As a matter of fact, the first attempt at a laboratory demonstration of television, or the projection of an image over a wire circuit, used this self-same principle. The flea in the ointment is that the subdivisions of the light-sensitive surface in the human eye are so great in number (approximately two million) that it would be a very impractical solution of our television problems if we attempted to use two million wires to connect the various light-sensitive cells (see fig. 4) with the image reproducing units at t'e other end of the circuit. As early as 1908, Ruhmer actually demonstrated the transference of the image of a simple figure in the manner shown in fig. 4. But in any case, he was only able to use a relatively small number of light-sensitive cells (the (Continued on page 243)

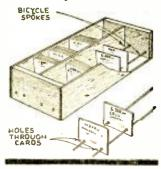
The accompanying diagrams show some of the basic elements of television, such as the action of the human eye; how scanning takes place; the pick-up and transmission of the image over a television circuit, etc.





Mc. 11.970	Call H12X		II			11		
	H12X		Mc.	Call		Mc.	Call	
11.955		CIUDAD TRUJILLO, D. R., 25.07 m., Addr. La Voz de Hispaniola. Relays HIX Tue. and Fri. 8.10-	11.740	COCX	HAVANA, CUBA. 25.55 m. P. O. Box 32. 6.55 am. I am. 5un, till 12 m. Relays CMX.	10.550	WOK	LAWRENCEVILLE, N. J., 28.44 m. Addr. A.T.&T. Co. Works S. A. nights.
	IUC	ADDIS ABABA, ETHIOPIA, 25.09	11.740	HVJ	VATICAN CITY, 25.55 m. Testing irregular.	10.535	JIB	TAIHOKU, TAIWAN, 28.48 m. Works Japan around 6.25 am.
11.950	KKQ	m. Works IAC around 12 m. BOLINAS, CALIF., 25.1 m. Tests irregularly evenings.	11.730	XETA	MONTEREY, MEX. 25.57 m., Addr. Box 203. Relays XET, 12 n2 pm.		VII V	Broadcasts, relaying JFAK 9.05-10 am., 1-2.30 am. 5un. to 10.15 am.
11.940	FTA	STE. ASSISE, FRANCE, 25.13 m. Works Morocco mornings and	11.730	PHI	Addr. N. V. Philips' Radio.	10.520	YLK	SYDNEY, AUSTRALIA, 28.51 m., Addr. Amalgamated Wireless of Australasia Ltd. Works England
		Argentina late afternoon.	11.730	WIXAL	BOSTON, MASS., 25.57 m., Addr. World-Wide B'cast'g. Founda- tion, University Club. Daily exc.	10.430	YBG	1-6 am. MEDAN, SUMATRA, 2B.76 m. Calls Java 5.30-6.30 am.
25	Met	. Broadcast Band	11.720	CJRX	5at. and Sun. 8-10 pm. WINNIPEG, CANADA, 25.6 m., Addr. James Richardson & Sons,	10.410		KOOTWIJK, HOLLAND, 28.8 m. Works Java 7.30-9.40 am.
11.910	CDII90	VALDIVA, CHILE, 25.2 m., P. O. Box 642. Relays CB69 10 am1		Cozer	Ltd. Daily 6 pm12 m., Sun. 5- 10 pm.	10.410		BOLINAS, CALIF., 28.8 m., Addr. RCA Communications. Irregular. NAZAKI, JAPAN, 28.93 m. Works
11.900	TPA3	pm., II am10 pm. PARIS, FRANCE, 25.21 m., Addr.	11./18	CR7BH	LAURENCO MARQUES, PORTU- GUESE E. AFRICA, 25.6 m. Daily 12.05-1, 4.30-6.30, 9.30-11 am., 12.05-4 pm., Sun. 5-7 am., 10 am.	10.370	EAJ43	TDE 3-8 am. TENERIFFE, CANARY ISLANDS, 28.93 m. Relays Salamanca,
11.900	XEWI	(See 15.245 mc.) 1-4 am., 10.15 am5 pm. MEXICO CITY, MEXICO, 25.21 m.,	11.715	TPA4	2 pm. PARIS, FRANCE, 25.61 m., (See	10.350	LSX	Spain, 2-4, 5-9.45 pm. BUENOS AIRES, ARG., 28.98 m., Addr. Transradio International.
		Addr. P. O. Box 2874. Mon., Wed., Fri. 3.4 pm., 9 pm12 m. Tues. and Thur. 7.30 pm12 m., Sat. 9 pm12 m.	11,710	SBP	15.245 mc.) 6-8.15 pm., 8.30-11 pm. MOTALA, SWEDEN, 25.63 m., 1.20-	10.330	ORK	Tests irregularly. RUYSSELEDE, BELGIUM, 29.04 m. Broadcasts 1.30-3 pm. Works
11.895	HP51	AGUADULCE, PANAMA, 25.22 m. Addr. La Voz del Interior. 7.30-			2.05, 6-9 am., 11 am1 pm., Sat. 1.20-2 am., 6 am1.30 pm., Sun. 3 am1.30 pm.	10.300	LSL2	OPM 1-3 am., 3-5 pm. BUENOS AIRES, ARG., 29.13 m., Addr. Cia. Internacional de Ra-
11.885	TPB7	9.30 pm. PARIS, FRANCE, 25.24 m. (See	11,710	YSM	SAN SALVADOR, EL SALVADOR, 25.63 m., Addr. (5ee 7.894 mc.)	10.290	DZC	dio. Works Europe evenings. ZEESEN, GERMANY, 29.16 m.,
11.870		15.245 mc.) 8.30-11 pm. PITTSBURGH, PA., 25.26 m., Addr. (See 21.540 mc.) 7-11 pm.	11.700	HP5A	PANAMA CITY, PAN., 25.65 m. Addr. Radio Teatro, Apartado	10.260	PMN	Addr. (See 15.360 mc.) Irregular. BANDOENG, JAVA, 29.24 m. Re- lays YDB 5.30-10.30 or 11 am.,
11.860	YDB	SOERABAJA, JAVA, 25.29 m., Addr. N. I. R. O. M. Sat. 7.30 pm. to 2.30 am., daily 10.30 pm. to 2 am.	11.700	CB1170	954. 10 am10 pm. SANTIAGO, CHILE, 25.65 m. Addr. P.O. Box 706. Relays CB89 6 pm12 m.	10.250	L5K3	Sat to 11.30 am. BUENOS AIRES, ARG., 29.27 m., Addr. (See 10.310 mc.) Works Europe and U.S.A. afternoons
11.860	GSE	DAVENTRY, ENG., 25.29 m., Addr. (See 26.100 mc.) Irregular.		Enc	l of Broadcast Band	10.230	CED	and evenings. ANTOFAGASTAN, CHILE, 29.33
11,855	DJP	BERLIN, GERMANY, 25.31 m., Addr. (See 15.280 mc.) Irregular 11.35 am4, 7-10.45 pm.	11.690		SAIGON, INDO-CHINA, 25.66 m., Addr. Radio Boy-Landry, 17 Place	10.220	PSH	m. Tests 7-9.30 pm. RIO DE JANEIRO, BRAZIL, 29.35 m., Addr. Box 709. Broadcasts
11.840	KZRM	MANILA, P. I., 25.35 m. Addr. Erlanger & Gallinger, Box 283. 9 pm10 am. Irregular.		K1O	A, Foray, II pmI am., 5.30- 9.15 am.	10.160	RIO	6-9 pm. BAKOU, U.S.S.R., 29.5 m. Works
11.840 (CSW	LISBON, PORT., 25.35 m. Nat'l Broad. Station. II.30 am1.30 pm. Irregular.	11.680		KAHUKU, HAWAII, 25.68 m., Addr. RCA Comm. Irregularly. STONY HILL, JAMAICA, 8. W. I., 25.B7 m. Works WNC daytime.	10.140	ОРМ	LEOPOLDVILLE, BELGIAN CON- GO, 29.59 m. Works Belgium
11.840	OLR4A	PRAGUE, CZECHOSLOVAKIA, 25.35 m., Addr. Czech Shortwave Sta., Praha XII, Fochova 16. Daily 1.55	11.560	VIZ3	FISKDALE, AUSTRALIA, 25.95 m., Addr. Amalgamated Wireless of Australasia Ltd. Tests irregularly.	10.080	_	1-3 am, and 3-5 pm, TIFLIS, U.S.S.R., 29.76 m. Works Moscow 12 m8 am,
11.830 \	W9XAA	4.40 pm. CHICAGO, ILL., 25.36 m., Addr. Chicago Federation of Labor.	11.530	SPD	WARSAW, POLAND, 26 m., Addr. 5 Mazowiecka St. 6-8 pm., Sat. & Sun. 6-9 pm.	10.065		SHINKYO, MANCHUKUO, 29.81 m. Works JVO 3-8 am, HAMILTON, BERMUDA, 29.84 m.
11.830 \	W2XE	Irregular 7 am6 pm. NEW YORK CITY, 25.36 m., Addr.	11.500	XAM	MERIDA, YUCATAN, 26.09 m. Ir- regular I-7.30 pm.	10.055	SUV	Works N.Y.C. irregular, ABOU ZABAL, EGYPT, 29.84 m.
11.826		Col. Broad. System, 485 Madison Av., N.Y.C. 5.30-10 pm. HERMOSILLA, SON., MEX., 25.37	11.500	PMK	BANDOENG, JAVA, 26.09 m. Tests irregularly.	10.042	DZB	ZEESEN, GERMANY, 29.87 m., Addr. Reichspostzenstralamt, Ir-
11 820 4	CCN	m., Addr. Box 68. Relays XE8H. 1-4 pm., 9 pm12 m.	11.413	CJA4	DRUMMONDVILLE, QUE., CAN., 26.28 m. Tests irregularly.	9.990	KAZ	mANILA, P. I., 30.03 m., Addr. RCA Communications. Works
11.820 (DAVENTRY, ENG., 25.38 m., Addr. (See 26.100 mc.) Irregular. ROME, ITALY, 25.4 m., Addr.	11.402	НВО	GENEVA, SWITZERLAND, 26.31 m., Addr. Radio Nations. Sun. 7-7.45 pm., Mon. 1-1.15 am.	9.980	COBC	Java early morning. HAYANA, CUBA, 30.04 m., Addr. P. O. Box 132. Relays CMBC
11.805	COGF	E.I.A.R., Via Montello 5, Daily 5-8.45 am., 10 am9 pm. MATANZAS, CUBA, 25.41 m.,	11.050	ZLT4	WELLINGTON, NEW ZEALAND, 27.15 m. Works Australia and England early morning.	9.950	GCU	6:55 a.m.,-12:30 a.m. RUGBY, ENGLAND, 30.15 m. Works N.Y.C. night time.
		Addr. Gen. Betancourt 51. Re- lays CMGF. 2-3, 4-5, 6-11 pm.	11.040		LISBON, PORTUGAL, 27.17 m., Addr. Nat. Broad. Sta. 1.30-5 pm.	9.940	JDY	PAIREN, MANCHUKUO, 30.18 m. Relays JOAK daily 7-8 am. Works
11.805 (SKAMLEBOAEK, DENMARK, 25.41 m. Addr. Statsradiofonien. Irreg. TOKYO, JAPAN. 25.42 m., Addr.	11.000		BANDOENG, JAVA, 27.27 m. Re- lays YD8. 6-7.30 p.m., 5.30-10.30 or II am. Sat. until 11.30 am.	9.930	НКВ	Tokyo occasionally in early am, BOGOTA, COL., 30.21 m, Works Rio evenings,
		TOKYO, JAPAN, 25.42 m., Addr. Broadcasting Co. of Japan, Overseas Division, 12.30-1.30, 7-7.30, 8-9.30 am., 2.30-4, 4.30-5.30,	10.970		LIMA, PERU, 27.35 m. Works Bo- gota, Col., evenings. TANANARIYE, MADAGASCAR,	9.890	LSN	BUENOS AIRES, ARG., 30.33 m., Addr. (See 10.300 mc.) Works N.Y.C. evenings.
11.795	DJO	6-6.30 pm. BERLIN, GERMANY, 25.43 m., Addr. (See 15.280 mc.) 7.15-11	10.910		27.36 m., Addr. (See 9.53 mc.) 12.30-45, 3.30-4.30, 10-11 am. MANILA, P. I, 27.41 m. Phones	9.870	WON	LAWRENCEVILLE, N. J., 30.4 m., Addr. A.T.&T. Co. Works England nights.
11.790		pm. VIENNA, AUSTRIA, 25.45 m. Irreg.	10.840		ships 6-10 am. DIXON, CALIF., 27.68 m., Addr. A.T.&T. Co. Works with Hawaii	9.865	СОСМ	HAYANA, CUBA, 30.41 m., Addr. Transradio Columbia, P. O. Box 33. 7 am12 m. Relays CMCM.
11.790 \	WIXAL	BOSTON, MASS., 25.45 m., Addr. (See 15.250 mc.) Mon., Wed. Fri. 3.30-5.30 pm., Sat. 5-5.30	10.770	GBP	evenings. RUGBY, ENGLAND, 27.85 m. Works Australia early morning.	9.860	EAQ	MADRID, SPAIN, 30.43 m., Addr. Post Office Box 951, 7.30-8, 8.40-
11.780	HP5G	pm., Sun. 2-4.30 pm. PANAMA CITY, PAN., 25.47 m., Addr. Box 1121. Heard till 12 m.	10.740	JVM	NAZAKI, JAPAN, 27.93 m. Works U.S.A. 2-7 am.	9.830	IRF	9 pm. ROME, ITALY, 30.52 m. Works Egypt afternoons. Relays 2RO.
11.770 [DJD	BERLIN, .GERMANY, 25.49 m., Addr. (See 15.280 mc.) 10.40 am.	10.680	PLQ	BANDOENG, JAVA. 28.09 m. Works Javanese Isles and other Asiatic phones 6-8.30 am.	9.800	LSI	6-9 pm. BUENOS AIRES, ARG., 30.61 m., Addr. (See 10.350 mc.) Tests ir-
11.760 1	TGWA	4.30 pm., 4.50-11 pm. GUATEMALA CITY, GUAT., 25.51 m. (See 17.8 mc.) Sun., Tues.	10.675	WNB	LAWRENCEVILLE, N. J., 28.1 m., Addr. A.T.&T. Co. Works with Bermuda irregularly.	9.790	GCW	regularly. RUGBY, ENGLAND, 30.64 m., Works N.Y.C. evenings.
11.760	OLR4B	PRAGUE, CZECHOSLOVAKIA. 25.51 m., Addr. (See 11.840 mc.)	10.670	CEC	SANTIAGO, CHILE, 28.12 m. Irregular.	9.760	CSW	LISBON, PORTUGAL, 30.74 m. Addr. Nat. Broad. Sta. 5-8 pm.
11,750 (GSD	Irregular. DAVENTRY, ENG., 25.53 m., Addr.	10.660	JAN	NAZAKI, JAPAN, 28.14 m. Broad- casts daily 2-8 am. Works Europe	9.760	VLZ- VLK	SYDNEY, AUSTRALIA, 30.74 m., Addr. Amalgamated Wireless of
		B.8.C., London, 12 m2.15 am., 12.17-4.00 pm., 6.17-8.30, 9.17- 11.20 pm.	10.600	ZIK2	BELIZE, BRIT. HONDURAS, 28.25 m., Tues., Thurs., Sat. 7.30-7.45 pm.		(Con	Australasia Ltd. Works Java and New Zealand early morning. ntinued on page 220)

A QSL File

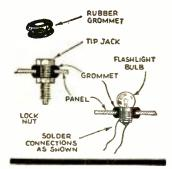


A very neat filing arrangement for QSL cards may be constructed from a few pieces of wood and four bicycle spokes. As shown in the sketch, each of the cards has two holes punched into it and is then slipped over the bicycle spokes. The bicycle spokes may easily be removed for adding new cards through the use of a screw-driver. In addition to serving as a QSL file it may also be used as a log book, a card being made out for every station logged with all pertinent data entered on a card. One compartment may be used for indexing stations by call letters, the other by frequency.-George Tetregult.

Grommets

A simple rubber grommet can be used for a variety of purposes, a few of which are sketched. Insulating tip-jacks from metal panels is a simple matter, even if the fibre insulating washers have been lost. Secure a grommet through which the tip-jack will snugly pass, then drill a hole in the panel which will fit the outside diameter of the grommet, force the grommet into the hole in the panel and insert the tipjack which should fit snugly. The securing nut for the jack is then attached and tightened and the job is done.

Another use for a grommet is as a flashlight bulb holder. Connection wires may be soldered to the bulb as shown.—Edward Gleason, IV8DIYY.

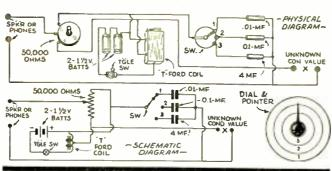


Short Wave Kinks

Each month the Editor will award a 2 year subscription for the best short-wave kink submitted. All other kinks published will be awarded eight months' subscription to SHORT WAVE & TELEVISION. Look over these kinks; they will give you some idea of what is wanted. Send a typewritten or ink description, with sketch, of your favorite to the "Kink" Editor.

Condenser Tester

Ist Prize



A portable condenser tester may be made from a few odds and ends found in most junk boxes. The circuit shown is a variation of the Wheatstone bridge. A pair of phones or a loud speaker are connected to the output jacks and a condenser of known value (between .01 and .1 mf.) shunted across the input. The selector switch during this procedure should be set to position 1. The 50,000 ohm potentiometer should be adjusted for minimum sound in the speaker or phones. Condensers of known value are then placed across the input jacks and the potentiometer adjusted for minimum response for each. The first scale of the dial is calibrated by hand during this procedure, the minimum response point indicating the capacity of each known condenser. This calibration should be repeated with a series of known condensers for the second and third range and the corresponding scales on the dial calibrated.

To test an unknown condenser simply connect it across the input terminals and adjust the potentiometer and the selector switch until the sound is weakest, then read the value of the condenser from the calibration on the dial.—Richard Dickerson,

SCREW TO BOARD SOLDERING IRON FILL CAN WITH STEEL WOOL

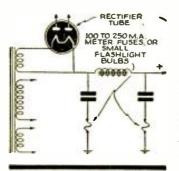
Iron Cleaner

A simple but effective means of keeping clean the tip of a soldering iron is shown. It will be seen that a small metal box screwed to the workbench is filled with steel wool. Inserting the iron in the steel wool and withdrawing it, repeating this operation several times, will clean off the oxidation scale quite readily.—J. T. Kelly.

Cheap Insurance

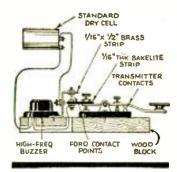
To protect power transformers and rectifiers in power units when the filter condensers short out, place a small flashlight bulb in series with one leg of each of the condensers. If a condenser shorts, the bulb will burn out, thus opening the circuit and preventing a short across the power transformer and rectifier.

—Paul Reed.

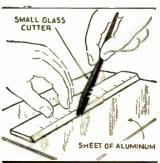


Monitor Key

A simple gadget which may be attached to the ham's station key will enable the operator to check on his timing and spacing when sending c.w. As the sketch shows, an extra pair of contacts are mounted on the end of the key and connected to an ordinary dry cell and high frequency buzzer. These contacts are entirely separate from those connected to the transmitter. When the key is depressed, putting the transmitter on the air, the circuit to the buzzer is also closed-causing it to vibrate. Thus an audible check on the c.w. transmissions is readily secured.—Oscar H. Bonter, W8RHX.



Chassis Bender



For chassis or panel construction a handy tool for marking the aluminum, as a preliminary to breaking and bending, is a small glass cutter. Cut deeply on both sides of the aluminum to make a complete break, but take care not to make the cut too deep when the marking is made for bending.—Daniel N. Wisner.

Mc. 9.760	Call	SAIGON, INDO-CHINA, 30.72 m., Addr. 17, Place A. Foray. "Radio	Mc. 9.570	Call KZRM	MANILA, P. I., 31.35 m., Addr. Erlanger & Galinger, Box 283.	Mc. 9.380	Call	TANANARIVE, MADAGASCAR, 31.96 m. Addr. Le Directeur des
9.750	WOF	Boy-Landry." Heard 6-9.15 am. LAWRENCEVILLE, N. J., 30.77 m., Addr. A.T.&.T. Co. Works Lon-	9.570	WIXK	4.30-6 pm., 5-9 am., Sun 4-10 am. SPRINGFIELD, MASS., 31.35 m., Addr. Westinghouse Electric &			PTT, Radio Tananarive, Administration PTT. 12.30-12.45, 3.30-4.30, 10.11 am.
9.720	coco	HAVANA, CUBA, 30.85 m. Addr. 25 No. 445, Vedado, Havana,	9.570	TPBII	Mfg. Co. Relays WBZ 6 am. to 12 m. Sun. 7 am12 m. PARIS, FRANCE, 31.35 m. Addr.	9.355	HCIETC	QUITO, ECUADOR, 32.05 m., Addr. Teatro Bolivar, Thurs. un- til 9:30 p.m.
9.710	GCA	6.55 am1 am. Sun. till 12 m. RUGBY, ENGLAND, 30.9 m. Works S. A. evenings.	9.560	DJA	(See 15.245 mc.) 1-3 am., 10.15 am5 pm. BERLIN, GERMANY, 31.38 m.,	9.345	HBL	GENEVA, SWITZERLAND, 32.08 m., Addr. Radio Nations Fri. 7:15- 8:30 p.m., 6:45-8 p.m.
9.700	FZF6	FORT DE FRANCE, MARTINIQUE, 30.9 m., Addr. P. O. Box 136. 11.30 am12.30 pm., 6.15-7.50 pm.		W2XAD	Addr. Broadcasting House. 12.05- 11 am., 4.50-10.45 pm. SCHENECTADY, N. Y., 31.41 m.,		CGA4	DRUMMONDVILLE, CANADA, 32.15 m. Works England irreg.
9.690	TI4NRH	HEREDIA, COSTA RICA, 30.94 m., Addr. Amando C. Marin, Apar- tado 40. Sun. 7-8 am. Tues.,	II	OLR3A	General Electric Co., 6.30-10 pm. PRAGUE, CZECHOSLOVAKIA, 31.41 m, (See 11.840 mc.) Mon.			LIMA, PERU, 32.15 m., Addr. Box 1166, "Radio Universal," 12 n 3 pm., 5 pm1 am.
9.685	TGWA	Thurs., Sat. 9-10 pm. GUATEMALA CITY, GUAT., 30.96 m. Daily 10-11.30 pm.; Sun. 6-	9.550	XEFT	Tues. 4.40-5.10 pm. VERA CRUZ, MEX. 31.41 m. 10.30 am. 4.30 pm., 10.30 pm. 12.30		HIG	m. 7.10-8.40 am., 11.40 am2.10 pm., 3.40-8.40 pm.
9.675	DZA	ZEESEN, GERMANY, 31.01 m., Addr. (See 10.042 mc.) Irregular.	9.550	YDB	am. SOERABAJA, JAVA, 31.41 m., Addr. N.I.R.O.M. Daily exc. Sat.		HC2CW GCB	GUAYAQUIL, ECUADOR, 32.31 m., 11.30 am12.30 p.m., 8-11 pm. RUGBY, ENGLAND, 32.33 m.
9.660	LRX	BUENOS AIRES, ARG., 31.06 m., Addr. El Mundo. Relays LRI, 9.30 am11.30 pm,	0 550	VIIBO	6-7.30 pm., 5.30 to 10 am. Sat. 5.30-11.30 am.	9.200	COBX	Works Canada and Egypt evenings and afternoons. HAVANA, CUBA, 32.59 m. Addr.
9.650	CS2WA	LISBON, PORTUGAL, 31.09 m., Addr. Radio Colonial. Tues., Thurs, and Sat. 3.30-6 pm,	9.540	DJN	BOMBAY, INDIA, 31.41 m., Addr. All India Radio. 1-3.30 am. BERLIN, GERMANY, 31.45 m., Addr. (See 9.560 mc.) 4.50-10.45	9.180		San Miguel 194, Altos, Relays CMBX 7 am12 m. KLIPHEUVEL, SOUTH AFRICA.
9,650	DGU	NAUEN, GERMANY, 31.09 m., Addr. (See 20.020 mc.) Works Egypt afternoons.	9.540	VPD2	pm. SUVA, FIJI ISLANDS, 31.45 m., Addr. Amalgamated Wireless of		WNA	32.66 m. Phones London late afternoon. LAWRENCEVILLE, N. J., 32.72 m.
9.645	HH3W	PORT-AU-PRINCE, HAITI, 31.1 m., Addr. P. O. Box Ali7. 1-2, 7-8	9.535	JZI	Australasia, Ltd, 5.30-7 am. TOKYO, JAPAN, 31.46 m Addr. (See 11.800, JZJ) 12.30-1.30 am.,	9.150	YVR	Works England evenings. MARACAY, VENEZUELA, 32.79 m. Works with Europe afternoons.
9.640	CXA8	COLONIA, URUGUAY, 31.12 m., Addr. Belgrano 1841, Buenos	9.535	HB9D	2.30-4, 4.30-5.30 pm. ZURICH, SWITZERLAND, 31.46 m., Addr. Radio Club of Zurich,	9.125	HAT4	BUDAPEST, HUNGARY, 32.88 m., Addr. "Radiolabor," Gyali-ut, 22. Sun. and Wed. 7-8 pm., Sat.
9.635	2RO	Aires, Argentina, Relays LR3, Buenos Aires 7 am, 11 pm. ROME, ITALY, 31.13 m., Addr.	9 530	W2XAF	Post Box Zurich 2. Sun. 9-11 am., Thur. 1-3 pm. SCHENECTADY, N. Y., 31.48 m.,	9.120	YCP	6-7 pm. BALIKPAPAN, DUTCH BORNEO. 32.88 m. Phones Bandoeng 5,30-
9.630	HJ7ABD	(See 11.810 mc.) Daily 3-6 pm. BUCARAMANGA, COL., 31.14 m. 10 am12 n., 4-11 pm.			Addr. General Electric Co. 3-11 pm.	9.100	COCA	7.30 am. HAVANA, CUBA, 32.95 m., Addr. Galiano No. 102. Relays CMCA
9.625		TAIHOKU, TAIWAN, 31.16 m. Re- lays JFAK irreg. 4-10 am.	9.530	ZHr	SINGAPORE, CHINA, 31.48 m., MonFri, 12.40-1,40 am., Sat. 12.25-1.40 am., 10.40 pm1.10 am. Irreg. 5.40-9.40 am.	9.060	TFK	9 am12 m. REYKJAVIK, ICELAND, 33.11 m. Works London afternoons.
7.010	HJIABP	CARTAGENA, COL., 31.20 m., Addr. P. O. Box 37, 11 am1 pm., 5-11 pm., Sun. 10 am1 pm., 3- 6 pm.	9.526	XEDQ	GUADALAJARA, GAL., MEXICO, 31.49 m. Irregular 7.30 pm. to		TYA2	PARIS, FRANCE. 33.2 m. Works TPZ2 near 2 am. and 4-5 pm.
9.615	ZRK	KLIPHEUVAL, SOUTH AFRICA,	9.526	ZBW3	12.30 am. HONGKONG, CHINA, 31.49 m., Addr. P. O. Box 200. 11.30 pm.	9.020	COBZ	HAVANA, CUBA, 33.26 m., Radio Salas Addr. P. O. Box 866, 7:45 am12.10 am. Irreg. 12.30-2 am. Relays CMBZ.
		Johannesburg, Daily, exc. Sat. 11.45 pm12.50 am. Daily exc. Sun. 3.20-7.20, 9-11.45 am., Sun. 3.30-4.30 or 4-5, 8-11.40 am.	9.525	LKJI	JELOY, NORWAY, 31.49 m. 5-8	9.020		RUGBY, ENG., 33.26 m. Works N. Y. C. evenings.
9,607	HP5J	PANAMA CITY, PANAMA, 31.23 m. Addr. Apartado 867, 12 n. to 1.30 pm., 6-10.30 pm.	9.523	ZRH	ROBERTS HEIGHTS, S. AFRICA. 31.5 m., Addr. (See ZRK, 9.606 mc.) Daily exc. Sup. \$-7.30 am.;	9.010		BOLINAS, CAL., 33.3 m. Relays NBC and CBS programs in eve- ning irregularly.
			9.520	HJ4A8H	Sun. 3 or 3.30 to 4.30 or 5 am. ARMENIA, COLOMBIA, 31.51 m, 6-10 pm.	8.967 8.965	COKE	KIRKEE, INDIA, 33.43 m. Works with England 1.30-3 am. SANTIAGO, CUBA, 33.44 m. Addr.
3/	Met.	Broadcast Band	9.520	OZF	SKAMLEBOAEK, DENMARK, 31.51 m., Addr. Statsradiofonien, Herb- ergsgade 7, Copenhagen., 2-6.40,		T070	pm., 3-4.30, 5-6, 10-11 pm., 12 m2 am.
9.600		MOSCOW, U.S.S.R., 31.25 m. Daily 7-9.15 pm.	9.520	YSH	8-11 pm. SAN SALVADOR, EL SALVADOR 31.51 m., Addr. (See 7.894 mc.)	8.960		ALGIERS, ALGERIA, 33.48 m. Works TYA2, near 2 am. and 4-5 pm.
9.59S 9.590	VUD2I	GENEVA, SWITZERLAND, 31.27 m., Addr. Radio Nations. Irregular. DELHI, INDIA, 31.28 m., Addr.	9.510	GS8	DAVENTRY, ENGLAND, 31.55 m., Addr. (See 9.580 mc.—GSC)	8.841	HCJB	QUITO, ECUADOR, 33.5 m. 7-8.30 am., 11.45 am2.30 pm., 5-10 pm., except Mon. Sun. 12 n 1.30 pm., 5.30-10 pm.
9.590	PCJ	All-India Radio, 8.30-10.30 pm., 1.30-3.30 am., 7.30 am12.30 pm. HUIZEN, HOLLAND, 31.28 m.,	9.510	ыш	12 m2.15 am., 1.30-6, 6.17-9, 9.17-11.20 pm. BUENAVENTURA, COLOMBIA,	8.840	ZMBJ	S.S. AWATEA, 33.92 m. Steamer out of New Zealand. Saturday at II pm. Phones Australia early
		Addr. (See 15.220 mc.) Sun. 2-9, 7-9.25 pm., Tues. 1.45-3.40, 7-10.15 pm., Wed. 7-9 pm.	7.310	1130	31.55 m., Addr. National Railways. Mon., Wed. and Fri. 8- II pm.	0.775	PNI	am, irregularly. MAKASSER, CELEBES, N.I., 34.19 m. Works Java around 4 am.
9.590	VK6ME	PERTH, W. AUSTRALIA, 31.28 m., Addr. Amalgamated Wireless of Australasia, Ltd. 6-8 am. exc. Sun.	9.500	AK3WE	MELBOURNE, AUSTRALIA, 31.58 m., Addr. Amalgamated Wireless of Australasia, 167 Queen St.	8.765		NORDDEICH, GERMANY, 34.23 m. Works German ships irregularly.
9.590	VK2ME	SYDNEY, AUSTRALIA, 31.28 m., Addr. Amalgamated Wireless of	9.500	XEWW	Daily except Sun. 4-7 am. MEXICO CITY, MEX., 31.58 m. Addr. Apart. 2516. Relays XEW.	8.760 8.730		RUGBY, ENG., 34.25 m. Works Africa afternoons, RUGBY, ENG., 34.36 m. Works
		Australasia, Ltd., 47 York St., Sun. 12 m2 am.; 4.30-8.30 am.; 11.30-am1.30 pm.	9.500	_	6 pm12 m. LAHTI, FINLAND, 31.58 m., Addr.	8.700		India 8 am. BOGOTA, COLOMBIA, 34.46 m. Tues. and Fri. 7-7.20 pm.
9.590	W2XE	NEW YORK, N. Y., 31.28 m., Addr. CBS, 485 Madison Ave., Irregular.	9.500	HS8PJ	Finnish Broadcasting Co. 2-5 pm. BANGKOK, SIAM, 31.58 m. Thursday, 8-10 am.	8.860		RUGBY, ENG., 34.56 m. Works ships irregularly.
9.590	W3XAU	PHILADELPHIA, PA., 31.28 m. Re- lays WCAU Mon., Thurs., Sat. 12 n12 m.; Tues., Fri., Sun. 11 pm12 m.; Wed. 9 pm12 m.	9.488	EAR	MADRID, SPAIN, 31.6 m., Addr. (See 9.860 mc.) 7.30-8.30 pm. Mon., Tues., Thur., Sat. at 9.30	8.665	COJK	CAMAGUEY, CUBA, 34.64 m., Addr. Finlay No. 3 Altos. 5.30- 6.30, 8-11 pm., daily except Sat. and Sun.
9.580	GSC	DAVENTRY, ENGLAND, 31.32 m., Addr. 8. B. C., Portland Pl., London, W. J., 9.17-11.20 pm.	9.460		of Broadcast Band = TRIPOLI, N. AFRICA, 31.71 m.	8.665	W2XGB	HICKSVILLE, N. Y., 34.64 m., Addr. Press Wireless, Mon. to Fri. News at 9 am. and 5 pm.
9.580	VLR	MELBOURNE, AUSTRALIA, 31.32 m. Addr. Box 1686, G. P. O.	1		Works Rome, 5,30-7 am. GUAYAQUIL, ECUADOR, 31,77		YNPR	MANAGUA, NICARAGUA, 34.92 m. Radiodifusora Pilot.
		Daily 3,30-8,30 am. (Sat. till 9 am.) Sun. 3-7,30 am. Daily exc. Sat. 9,35 pm2,15 am.	9.428	сосн	m. Irregularly till 10,40 pm. HAVANA, CUBA, 31.8 m., Addr. 2 B St., Vedado. 7 am1 am.	8.380	WAQ IAC	OCEAN GATE, N. J., 35.05 m. Works ships irregularly. PISA, ITALY, 35.8 m. Works Italian
9.580	OAX5C	ICA, PERU, 31.32 m. Radio Universal 6-10 pm.	9.415	PLV	BANDOENG, JAVA, 31.87 m. Works Holland 5,30-9 am.			ships irregularly. attinued on page 222)

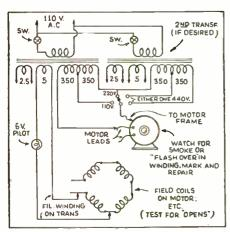
New Experiments with Radio Apparatus

MONEY FOR YOUR IDEAS! Each month we will award 2 prizes, the first of \$10, the second \$5, for the best NON-RADIO uses of ordinary radio parts and radio instrumentalities.

First Prize -- \$10.00

Simple "Motor Test"

• I HAVE a non-radio use for a transformer for your "new experiments" department. This idea is practical and it has been used by myself for two years. I am an electrician for a milk plant and play with radio as a sideline. My plan is this:



Motor-tester improvised from old high-voltage transformers.

Take one, or possibly two, transformers that were formerly used in a seven- or eight-tube set, having secondary voltages of 350 volts on a side, plus a few filament windings. Assemble them in a box with an extension cable so they will be portable, connect as shown on diagram and you have a means of locating intermittent as well as permanent grounds in electric motors that have been grounded either through dampness or other causes.

This test is conducted as follows: For 110 volt motors use the first tap or 350 volt winding to show up the ground; 700 volts for 220 volt motors. For higher voltage motor windings, it will be necessary to use another transformer. I have two transformers in use to check motors and transformers up to 440 volts. It is advisable not to check any longer than is necessary for the bad section to show up, which will be either by flashing across or smoking; after that is seen the bad section is marked and is ready for the repair expert.

This electrician's test saves a lot of guess-work and is handy for anyone that has to do motor testing and repairing.

I might mention that it is possible to add a 6 volt pilot light in series with a 5 or 6 volt filament winding; this can be used to check coil sections, etc.—Kenneth Gray.

Second Prize -- \$5.00 2-Way Phone

 A 2-WAY phone for office or home use can be readily constructed by following the diagram herewith. An ordinary triode tube, such as the 56 type, serves to amplify the voice. A headphone receiver of the 1000 ohm or similar type, is used as a microphone; a similar headphone receiver serves to receive the speech. A doublepole, double-throw switch, preferably a quick action cam or jack type, switches the apparatus from

the scud to the receive positions. The voice passes through a .1 mf. condenser as it comes from the amplifier tube, while the plate of this tube has battery current impressed upon it through a 50,000 ohm receiver. The tubes should be biased, as indicated, in order to keep the plate current down to an economical limit.—HAYWOOD E. Webb.

TRANSF TRANSF

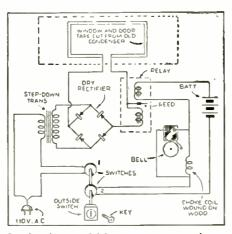
Simple 2-way phone made from radio parts.

tinuously after the door is once opened.

The switches, taken from old volume controls, must be adjusted so that the A.C. is applied before the battery. The lock must be revamped so that the key will come out at one-half turn.

The choke must be wound on wood so that it will pass current across and through the bell when door is open.—Rudolph Stempel.

Burglar Alarm



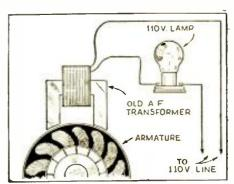
Burglar alarm useful for store, garage or home protection.

- HERE is a burglar alarm system that is quite effective.
- 1.—When the A.C. line is cut off the bell will ring.
- 2.—In case of fire the tape will melt or burn off and the bell will ring.
- 3.—If window should be broken bell will ring.
- 4.—If door is open bell will ring continuously, even if door is closed after the eircuit is once broken.

The most important factor to be considered—the tape resistance in the windows and doors must be high enough to overcome the current in the relay from the battery side, so that the bell will ring con-

A.C. "Growler" for Testing Armatures

• THE accompanying sketch shows how a growler may be made from an old a.f. transformer. This device proves useful when testing small motor armatures. The A.C. magnetic field induced in the armature core between the poles of the magnet causes alternating currents to be induced in the adjacent windings of the armature. If a telephone receiver or other indicating device is connected, by means of test leads. from bar-to-har of the commutator, it will be found that a sound of certain strength indicates a healthy coil, while a different distinct sound indicates an open or shorted coil. It will usually be found desirable to connect a 110 volt lamp of about 20 to 40 watt size, in series with the transformer winding to prevent overheating of the coil.-H. W. S.



An A.C. "growler" for testing motor armatures.

	0 "					1		
Mc. 8.185	Call PSK	RIO DE JANEIRO, BRAZIL, 36,65 m. Irregularly.	Mc. 6.675	Call HBQ	GENEVA, SWITZERLAND, 44.94 m. Addr. Radio-Nations, Sun, 1.45-	Mc. 6.300	Cali YV4RD	MARACAY, VENEZUELA, 47.62 m 6.30-9.30 pm. exc. Sun.
8.036	CNR	RABAT, MOROCCO, 37.33 m. Works Paris irreg, in afternoons.	6.672		2.30 pm. 44:74 m., relays	6.295	OAX4G	Lima, PERU, 47.63 m., Add Apartado 1242. Daily 7-10.30 pm
7. 9 01	LSL	BUENOS AIRES, ARGENTINA, 37.97 m. Works Brazil at night,	6.672		Salamanca, Spain, 7-9.45 pm. MARACAY, VENEZUELA, 44.95 m.	6.290	HIG	TRUJILLO CITY, D. R., 47.67 m 7.10-8,40 am., 11.40 am2.10 pm
7.894	Y\$D	SAN SALVADOR, EL SALVADOR, 37.99 m., Addr. Dir. Gent. Tet. & Tet. 7-11 pm.	6.650	IAC	PISA, ITALY, 45.11 m. Works ships irregularly.	6.280	СОНВ	3.40-8.40 pm. SANCTI SPIRITUS, CUBA, 47.77 m Addr. P. O. Box 85, 9-11.30 am
	HCIRB	OUITO, ECUADOR, 38.1 m. La Voz de Quito. 9-11 pm.	6.635	HC2RL	GUAYAQUIL, ECUADOR, S. A., 45.18 m., Addr. P. O. Box 759,	6.270	YV5RP	12.30-1.30, 4-7, 8-11 pm. CARACAS, VENEZUELA, 47.79 m Addr. "La Voz de la Philco.
	SUX HC2JSB	Works with Europe, 4-6 pm. GUAYAQUIL, ECUADOR, 38.2 m.	6.630	ніт	Sun. 5.45-7.45 pm., Tues. 9.15- 11.15 pm. CIUDAD TRUJILLO, D. R., 45.25	6.255	YVSRJ	Daily to 10.30 pm. CARACAS, VENEZUELA, 47.18 m
	HBP	Evenings to 11 pm, GENEVA, SWITZERLAND, 38,48 m.,			m., Addr. "La Voz de la RCA Victor," Apartado 1105. Daily exc. Sun. 12.10-1.40 pm., 5.40-8.40		HIN	CIUDAD TRUJILLO, D. R., 48 m Addr. "La Voz del Partido Dom
7.780	PSZ	Addr. Radio-Nations. RIO DE JANEIRO, BRAZIL. 38.54 m. Phones 6-11 pm. irregularly.	6.625	PRADO	pm.; also Sat, 10.40 pm12.40 am. RIOBAMBA, ECUADOR, 45.28 m.	6.235	HRD	inicano." 12 n2 pm., 6-10 pm LA CEIBA, HONDURAS, 48.12 m Addr. "La Voz de Atlantida.
7.715	KEE	BOLINAS, CAL., 38.89 m. Relays NBC and CBS programs in eve-	6.558	HI4D	Thurs, 9-11.45 pm. CIUDAD TRUJILLO, D. R., 45.74 m. Except Sun, 11.55 am,-1.40 pm.	4 225	YVIRG	B-11 pm.; Sat. 8 pm1 am.; Sur 4-6 pm. VALERA, VENEZUELA, 48.15 m
7.680	YBZ	MENADO, CELEBES, N.E.I., 39.04 m. Phones PNI and Bandoeng,	6.550	XBC	VERA CRUZ, MEX., 45.8 m. 8.15-9 am.	6.210		6-9.30 pm. SAIGON, INDO-CHINA, 48.28 m
7,626	RIM	5.30-7 am. TACHKENT, U.S.S.R., 39.34 m.	6.550	TIRCC	SAN JOSE, COSTA RICA, 45.8 m., Addr. Radioemisora Catolica Costarricense. Sun. 11 am2 pm.,	6.210	TG2	Addr. Radio Boy-Landry, 17 Plac A. Foray. 4.30 or 5.30-9.15 am. GUATEMALA CITY, GUAT., 48.20
7.610	KWX	Works with Moscow in early morning. DIXON, CAL., 39.42 m. Works	4 545	VV/DB	6-7, 8-9 pm. Daily 12 n2 pm., 6-7 pm., Thurs. 6-11 pm.			m., Addr. Dir. Genl. of Elect Commun. Relays TG1 MonFr 6-11 pm., Sat. 6 pm1 am. Sur
	FZE9	DIXON, CAL., 39.42 m. Works with Hawaii, Philippines, Java and Japan, nights.		YV6RB	Addr. 'Ecos de Orinoco.' 6-10.30 pm.	6.205	YVSRI	7-11 am., 3-8 pm. CORO, VENEZUELA, 48,32 m
		DJIBOUTI, FRENCH SOMALI- LAND, 39.66 m, Phones Paris early am.	l	YV4RB YNIGG	VALENCIA, VENEZUELA, 45.98 m. 11 am2 pm., 5-10 pm. MANAGUA. NICARAGUA. 46.02	6.200	нівф	Addr. Roger Leyba, care A Urbina y Cia. Irregular. CIUDAD TRUJILLO, D. R., 48.3
7.540	RKI	MOSCOW, U.S.S.R., 39.76 m. Works RIM early am.	0.5.0	111100	m., Addr. "La Voz de los Lagos." 8-9 pm.	6.200	ZGE	m, Irregular. KUALA LUMPUR, FED. MALA
7.520	ККН	Works with Dixon and broadcasts irregularly nights.	6.500	HIL	CIUDAD TRUJILLO, D. R., 46.13 m. Addr. Apartado 623, 12.10-1.40	4 105	HIIA	\$T., 48.36 m. Sun., Tue. and Fr 6,40-8.40 am. SANTIAGO, D. R., 48.5 m., Add
7.510 7.410	JVP HCJ84	NAZAKI, JAPAN, 39.95 m. Irreg. QUITO, ECUADOR, 40.46 m., 7-	6.490	HIIL	pm., 5.40-7.40 pm. SANTIAGO DE LOS CABALLEROS, D. R., 46.2 m., Addr. Pres., Tru-	1	XEXA	P. O. Box 423. 7 am5 pm, MEXICO_CITY, MEX., 48.61 m
7.390	ZLT2	9.30 pm. irregularly. WELLINGTON, .N. Z., 40.6 m. Works with VLZ near 4 am.	6.470	YNLAT	jillo 97, Altos., 5.40-7 pm. GRANADA, NICARAGUA, 46.36 m., Addr. Leonidas Tenoria, "La	6.156	YVSRD	Addr. Dept. of Education. 7- pm. CARACAS, VENEZUELA, 48.71 r
7.380	XECR	MEXICO CITY, MEX., 40.65 m., Addr, Foreign Office, Sun. 6-7 pm.		YVARD	Voz del Mombacho." Irregular.	1	HISN	II am2 pm., 4-10.40 pm. MOCA CITY, D. R., 48.75 m. 6.4
7.220	HKE	BOGOTA, COL., S. A., 41.55 m. Tues. and Sat. 8-9 pm. Mon. and Thurs. 6.30-7 pm.	-	YV3RD	### BARQUISIMETO, VENEZUELA, ####################################			9.10 pm.
7.200	YNAM	MANAGUA, NICARAGUA, 41.67 m. Irregular at 9 pm.	6,450	HI4V	D. R., 46.48 m. 11.40 am1.40 pm., 5.10-9.40 pm.	45	9 Met	. Broadcast Band
7,177	CR6AA	AFRICA. 41.75 m., Wednesday and Saturday 2.45-4,30 pm.	6.440	TGQA	QUEZALTENANGO, GUATEMALA, 46.56 m. MonFri. 9-11 pm., Sat. 9 pm1 am., Sun. 1-3 pm.	6.150	CJRO	WINNIPEG, MAN., CANADA 48.78 m., Addr. (See 11.720 mc
7.100	FOBAA	PAPEETE, TAHITI, 42.25 m., Addr. Radio Club Oceanien, Tues, and Fri, 11 pm12.30 am.	6.420	HIIS	SANTIAGO, D. R., 46.73 m. 11.40 am1.40 pm., 5.40-7.40, 9.40-11.40	6.150	ZPI4	Daily 6 pm12 m., Sun. 5-10 pr VILLARRICA, PARAGUAY, 48. m. 5-6 pm.
7.088	PIIJ	DORDRECHT, HOLLAND, 42.3 m., Addr. Dr. M. Hellingman, Tech-		YV6RC	BOLIVAR, VENEZUELA, 46.73 m. Radio Bolivar.	6.147	ZRD	DURBAN, SOUTH AFRICA, 48 m., Addr. (See ZRK, 9.606 mc Daily exc. Sat. 11.45 pm12.
6.990	XEME	mical College, Sat, 11.10-11.50 am. MERIDA, YUCATAN, 42.89 m. Addr. Calle 59, No. 517, "La	6.410	TIPG	SAN JOSE, COSTA RICA, 46.8 m., Addr. Apartado 225, "La Voz de la Victor." 12 n2 pm., 6-			am.; Daily exc. Sun. 3,30-7. am., 9 am3.45 pm.; Sun. 8-11. am., 12 n3.20 pm.
		Voz de Yucatan desde Merida. Irregular.	6.400	YVSRH	CARACAS, VENEZUELA, 46.88 m. 7-11 pm.	6.147	ZEB	BULAWAYO, RHODESIA, AFRICA, 48.8 m. Mon., Wed and Fri. 1.15-3.15 pm.; Tues.
	KZGG	Phones Manila near 4 am.	6.388		LAS VEGAS, D. R., 46.92 m., Irreg.			am12 n.; Thurs, 10 am12 Sun, 3,30-5 am.
	GDS	TACUBAYA, D. F., MEX., 43 m. 9.30 am1 pm., 7-8.30 pm. RUGBY, ENG., 43.45 m. Works	6.384	VP2LO	STE. KITTS, B.W.I. 46.96 m. ICA Service Labs, Box 88, Daily 4-4.45 pm., Sun 10-10.45 am. and irreg.	6.145	HJ4A8E	MEDELLIN, COL., 48.79 m. La Vo de Antioquia. 11 am12 n.,
6.860		N.Y.C. evenings irregularly. BOLINAS, CALIF., 43.70 m. Tests	6.380	YVSRF	at other times. CARACAS, VENEZUELA, 46.92 m., Addr. Box 983, 6-10,30 pm.	6.140	WBXK	PITTSBURGH, PA., 48.86 m., Add Westinghouse Electric & Mfc
4.805	H17P	CIUDAD TRUJILLO, DOM. REP., 44.06 m., Addr. Emisoria Diaria	6.370	TIBWS	PUNTARENAS, COSTA RICA, 47.07 m., Addr. "Ecos Del Pa- cifico", P. O. Box 75. 6 pm	6.137	CR7AA	LAURENCO MARQUES, PORT. AFRICA, 48.87 m. Daily 12.05-
		de Commercio. Daily exc. Sat. and Sun. 12.40-1.40, 6.40-8.40 pm. Sat. 12.40-1.40 pm. Sun. 10.40 am	6.365	YVIRH	12 m. MARACAIBO, VENEZUELA, 47.18 m., Addr. "Ondas Del Lago,"	6.130	VP3BG	4.30-6.30, 9.30-11 am., 12.05-4 pm Sun. 5-7 am., 10 am2 pm. GEORGETOWN, BRIT. GUIANA
5.790	PZH	PARAMIRABO, SURINAM. 44.16 m., Addr. P. O. Box 18, Daily	/ 3/0	ыры	Apartado de Correos 261. 6-7.30 am., 11 am2 pm., 5-11 pm.		COCD	48.94 m, From 5 pm, on, HAVANA, CUBA, 48.94 m., Add Box 2294, Relays CMCD 7 am
, 440	ulu	6.06-8.36 am., Sun. 9.36-11.36 am. Daily 5.36-8.36 pm.	6.350	JZG	47.19 m. 7.30-9.30 pm, NAZAKI, JAPAN, 47.22 m, Relays	6.130	VE9HX	HALIFAX, N. S., CAN., 48.94 m
>.//5	нін	SAN PEDRO DE MACORIS, DOM. REP., 44.26 m. 12.10-1.40 pm., 7:30-9 pm. Sun. 3-4 am., 4.15-6			Tokyo 5-7.30 am, irreg. Phones ships early am.			Addr. P. O. Box 998. MonFr 7 am11.15 pm., Sat. 11 am 11 pm., Sun. 12 n11.15 pm. R
.755	WOA	pm., 4,40-7,40 pm. LAWRENCEVILLE, N. J., 44,41 m., Addr. A.T.&T. Co. Works Eng.	0.340	них	Sun. 7,40-10.40 am., daily 12.10- 1.10 pm., Tues. and Fri. 8.10-10.10	6.130	LKL	JELOY, NORWAY, 48.94 m. II am 6 pm.
5.75 0	JVT	evenings. NAZAKI, JAPAN, 44.44 m., Addr. Kokusai-Denwa Kaisha, Ltd.	6.335	OAXIA	pm. ICA, PERU, 47.33 m., Addr. La Voz de Chiclayo, Casilla No. 9. 8- 11 pm.	6.125	CXA4	MONTEVIDEO, URUGUAY, 48. m. Addr. Radio Electrico d Montevideo. Mercedes 823.
5.730	нізС	Tokyo. Irregular. LA ROMANA, DOM. REP., 44.58 m., Addr. "La Voz de la Feria."	6.324	cocw	HAYANA, CUBA, 47.4 m. Addr. La Voz de las Antillas P. O. Box 130. 6.55 amt am. Sun. 10	6.122	НЈЗАВХ	BOGOTA, COL. 49. m. Addr. L Voz de Col., Apartado 26-65.
.720	РМН	12,30-2 pm., 5-6 pm. BANDOENG, JAVA, 44.64 m. Re-	6.310	HIZ	am10 pm CIUDAD TRUJILLO, D. R., 47.52 m	/ 122	MOEL	n -2 pm , 5.30-11 pm ; Sun. 6-1 pm
6.690	TIEP	lays NtROM programs. 5.30-9 am. SAN JOSE, COSTA RICA, 44.82 m., Addr. Apartado 257, La Voz del			Daily except Sat. and Sun. 11.10 am2.25 pm., 5.10-8.40 pm. Sat. 5.10-11.10 pm. Sun. 11.40 am1.40	6.122	НР5Н	PANAMA CITY PAN. 49 m Addr. Box 1045, 10 am1 pm 5-11 pm
		Tropico. Daily 7-10 pm.						ntinued on page 253)

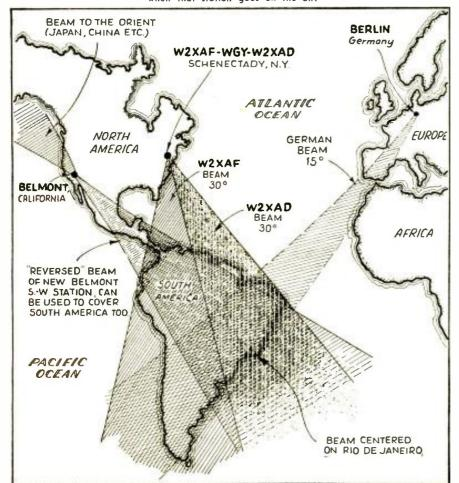
The Signal MUST Be Good!

Boyd W. Bullock

How is a strong short-wave signal, free from interference, projected to a country like South America? This article explains how some of the larger problems were solved.

 ONE of the vital considerations in international short-wave broadcasting—without question the most fundamental—is the problem of providing the intended foreign audience with a signal which is sufficiently good to enable consistent and satisfactory reception of programs.

The map below shows how "foreign" short-wave broadcasts to South America are counteracted by the two powerful S-W beams from the Schenectady, N. Y., stations; the new Belmont, Calif., S-W beam can also be "reversed" to cover South America, when that station goes on the air.





E. S. Darlington broadcasting letters received at station W2XAF.

A good signal, of course, is of primary importance in the regular broadcast band at home—but when operating in the short-wave, or high-frequency, portion of the radio spectrum—over great distances—the problem is more complex.

In the first place, radio waves exhibit the characteristic of jumping off into space from the transmitting antenna and not returning to earth until considerable distance has been traversed. This behavior becomes more pronounced and the effective distance greater as the frequency is increased, until, in the short-wave broadcast regions, "skip distance," as it is called, becomes a very important factor.

Now if "skip distance" for a given frequency remained constant,

the problem of picking a frequency to reach a given area would be relatively simple. But "skip distance" varies widely for a given frequency—being affected by daylight and darkness, by the seasons, by such remote phenomena as sunspots, and by the direction (geographical bearing) of the line between transmitter and receiver.

Factors Affecting Transmission

All these seemingly unrelated factors resolve themselves into one basic influence, and that is the ionization of the atmosphere, the degree of which is governed by the amount and quality of sun radiation through the atmosphere. Thus do daylight and darkness, the seasons, and sunspots enter the problem. Also direction of propagation of the radio waves—for, traveling east and west, they may traverse both daylight and darkness, while on a north-south circuit, they may move entirely in either day or night. All other directions involve varying conditions between these extremes.

The general situation is that daylight decreases skip distance—and therefore effective range.

A frequency such as 15,330 kc. (19 meter band) is good for broadcasting service to South America from Schenectady, N. Y., in the daytime—afternoon especially—but is not very suitable after dark. At night, frequencies in the 9000-kc. (31-meter) band are much more effective. In the morning, the 21,000-kc. (13-meter) band is best.

Moreover, the portions of the day during which the above frequencies are most suitable vary with the seasons of the year, since with the changing seasons, not only do the hours of sunrise and sunset change, but also the angle at which sunlight passes through the atmosphere.

Even these fairly predictable variations occurring with the seasons have been upset

(Continued on page 235)

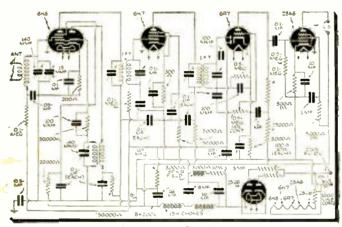
Question Box

220 Volt A.C.-D.C. Superhet

I have never seen a circuit drawn for use on a 220 volt a.c.-d.c. line. In this country, all power lines are of the 220 volt type. Will you please publish a circuit of a 220 volt DX receiver using metal tubes and 4-pin plug-in coils?—J. Edwards, Johannesburg, South Africa.

A. There are a number of sections of the U. S. where 220 volt power lines are the only ones available, so we think it would be interesting to a considerable number of readers to see a circuit especially designed for 220 volt operation.

The superheterodyne shown makes use of the new 6K8 heptodetriode frequency converter tube, which is much more efficient than



220 Volt A.C.-D.C. Superhet-1139

the pentagrid converter tube. The receiver employs one stage of intermediate frequency amplification using an i.i. of 465 kc. Iron core i.f. transformers are used. The 6R7 tube is used as a combination diode detector, AVC tube and first a.f. amplifier. The volume control is in the grid of the 6R7 triode. A 25A6 is used as the power output tube. The output transformer for the 25A6 should have a primary impedance of 5000 ohms.

The 25Z6 rectifier tube is connected as a half-wave type. It is essential that the 100 ohm resistors be placed in series with each

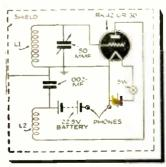
plate of this tube for 220 volt operation.

Frequency Meter-Monitor

Please print the diagram of a simple but compact frequency meter-monitor, using a tube such as a 30 and a small C battery or dry cell. The unit must be stable.—James Williams Finlayson, W2KYD, New York City, N. Y.

A. We have shown a diagram of a frequency meter-monitor which should meet your requirements. A type 30 or an RK42 tube may be used. The RK42 requires a filament voltage of 1.5, the 30 tube requires 2 volts, 22.5 volts of B battery are required.

This unit will serve as a monitor only for c.w. signals, due to the fact that the circuit is in continuous oscillation when turned on.



Frequency Meter-1140

The coils L1 and L2 will vary, depending on the band that is desired to cover. For the 80 meter amateur band, L1 should have about 33 turns of No. 30 wire and L2 about 9 turns. For 40 meter operation, L1 should have approximately 14 turns and L2. 5 or 6 turns. For 20 meter operation, L1 should have from 4 to 6 turns and L2 about 4 turns. Coils should be wound on a 1½" form with a spacing of about 3/16 of an inch between L1 and L2.

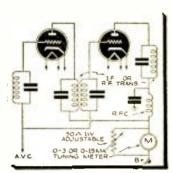
Batteries may be mounted inside the shield

Adding an R Meter to a Receiver

I have a Sky-Buddy receiver and I would like to add an R meter to it. Will you please publish a circuit showing how this may be done?—Henry Ritzman, Flushing, L. I.

A. We believe the addition of a signal-strength or R meter to

any receiver employing automatic volume control is of interest to most experimenters. so we have prepared a circuit showing how this addition may be made to any receiver employing avc. It will be noted from an examination of the diagram that a milliammeter is connected in series with the plate lead of one or more tubes whose grids are controlled by the ave voltage. The range of this meter may be anywhere from 0 to 1 up to 0 to 15 ma.. depending on the number of tubes in series with it. Ordinarily, it is safe to assume that each tube's plate will take from 5 to 9 ma. If a low-range meter is used and shunted



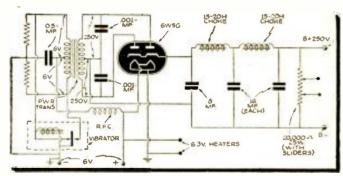
"R" Meter Connections-1141

with an adjustable resistor, as shown, it will simplify adjustment matters considerably. The manner in which this receiver is adjusted is as follows: Disconnect the aerial from the receiver and be sure that no signal is being received. The meter should read full scale. If it reads less than full scale, the resistance of the shunting resistor should be increased. If it reads more than full scale, the resistor should be decreased.

Proper operation is obtained when the meter reads exactly

full scale with no signals being received,

With this simple type R meter, it is possible that very weak signals will not cause any deflection of the meter. There is nothing that can be done about this, however, unless a much more elaborate arrangement is used.



Vibrator Power Pack-1142

Battery-Operated Power Supply

I wish you would publish a diagram of an efficient B battery climinator suitable for use with modern 5 or 6 tube battery-operated receivers. It should have as low battery drain as possible, and any hints on shielding would be appreciated. The unit is to be used with all-wave receivers in rural districts.—E. L. Slinger, Jamaica, N. Y.

A. The diagram we have prepared shows such a unit, making use of a vibrator for supplying interrupted direct current to the primary of the power transformer. A separate rectifier tube, a 6W5G, is used. With the filter circuit shown, practically all hum should be reduced to a very low level, if reasonably good filter chokes are used. In some cases, increasing the value of the 16 mf, filter condensers to as much as 32 mf, may be helpful. The vibrator unit should be well shielded. Most of the commercially available vibrator units come already mounted in a shield, so no difficulty should be experienced on this score. The r.f.

A fee of 25c (stamps, coin or money order) is charged for letters that are answered by mail. This fee includes only hand-drawn schematics. We cannot furnish full-size working drawings or picture layouts. Letters not accompanied by 25c will be answered on this page. Questions involving considerable research will be quoted upon request. Names and addresses should be clearly printed on each letter.

choke shown in series with the primary of the power transformer should be wound with wire capable of passing at least 2 amperes. There are commercial chokes of this type available, but they may be home-made, if desired, by winding 50 to 100 turns of No. 16 d.c.c. wire on a form about ½" in diameter.

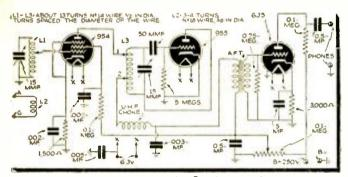
This unit may also be used on 32 volt farm-lighting systems.

provided that the primary of the power transformer is designed for 32 volts each side of center tap instead of 6 volts. However, the heaters of all the tubes, including the rectifier, must be connected in a series arrangement so that each individual tube will be receiving its proper voltage. Five 6.3 volt tubes, connected in series, may be operated directly from the 32 volt battery source. When in series, it must be remembered that the heater amperage of each tube must be identical.

5-Meter Acorn Tube Receiver

I want to build an efficient super-regenerative receiver for use in the 5-meter band. I believe for this purpose, it would be best to use acorn type tubes. I would also like to have a t.r.f. amplifier in it. It is to be for headphone operation.—Wilbur Evans, Burlington, Vt.

A. A receiver employing two acorn tubes and one metal tube is shown in the diagram. A 954 pentode tube is used as a t.r.f. am-



5-Meter Acorn Tube Receiver-1143

plifier and a 955 triode as a self-quenched super-regenerative detector. A 6K5 is used as a.f. amplifier.

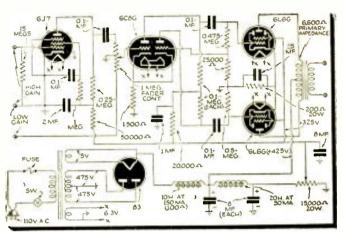
The tap on coil 1.1 should be adjusted for best results. Generally, the best position will be somewhere near the top end of the coil. Tap No. 1 on coil 1.3 should be located close to the grid end of the coil while tap 2 must be carefully adjusted to give best results. Ordinarily, it will be somewhere near the plate end of the coil.

In huilding a receiver of this type, placement of parts is very important for successful operation. All ground returns to the chassis should be brought to one point and the layout should be such that all wiring is as short as possible. The leads from the .003 mf. condenser in the plate circuit of the 955 tube should be kept as short as possible and the grounded end should be returned directly to the cathode terminal of that tube. The u.h.f. choke is critical and may consist of about 40 to 60 turns of No. 30 wire wound on a ½" rod, with the turns spaced to occupy about one inch. It may be necessary to make slight changes in this choke to eliminate dead-spots in tuning the receiver. If possible, the tuning coils 1.1 and 1.3 should be mounted directly on the frames of the 15 mmf, tuning condensers to keep leads as short as possible.

25-Watt Audio Amplifier

In May, 1937, you published a good diagram of a 7-watt amplifier with mixer for phonograph and mike. How could the wattage be boosted to 20 or 25 watts? If it can't be done, please publish a simple diagram of the amplifier that will deliver this output.—Charles Eletson, Bloomington, III.

A. It is not practical to increase the power output of the amplifier shown in the May, 1937, issue, without extensive rebuilding,



Beam Power A.F. Amplifier-1144

so we have drawn a diagram for a completely new audio amplifier which is conservatively rated at 25 watts undistorted output. You will note that it makes use of 2-beam power tubes in the output stage, connected in pushpull. Two input circuits are provided; one, high gain—for use with a crystal or velocity microphone, feeds into the grid of a 6J7 tube. Note that a 15 meg. grid-leak is used on this tube and that no bias resistor is provided. With this arrangement, the tube grid receives sufficient bias automatically and it is more stable in operation than with the more conventional arrangement, The low gain input is for use with a phonograph pickup or the output of a receiver and feeds into the grid of one of the sections of the 6C8G tube. The one meg. fader control permits shifting from the high gain to the low gain circuit by simple adjustment of the control. The 6C8G is used as a combination second a.f. tube and phase inverter.

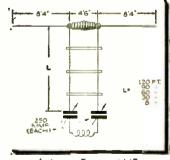
To realize the maximum output of this amplifier, it is essential that the regulation of the power transformer be very good. A small cheap transformer will reduce the undistorted power of the amplifier very considerably. It is also essential that the 10-henry choke coil have a resistance no greater than that specified, for the same reason.

A Doublet Antenna Tuner

Will you please publish a diagram for an efficient antenna tuner to be used on a quarter-wave doublet for 10-meter operation!-Robert D. Hart, Collinsville, Conn.

A. The diagram shows the simplest way of tuning a doublet. There are two 250 mmf, condensers in series with the feeder

wires of the antenna. This type of timer will not work effectively with a twisted lead-in but will work well with a higher impedance lead-in, such as a transposed lead-in system, or that shown in the diagram. The length of the lead-in should be one of the figures shown in the diagram, in order for it to resonate properly. The tuning condensers must be readjusted for each frequency tuned to, although when tuning across the 10-meter band, good efficiency can be obtained at one setting of the con-densers. The coil is the receiver antenna coil.



Antenna Tuner-1145

It should be noted, however, that when the feeder is 8 feet long the 250 mmi, condensers must be replaced by a single 250 mmi, condenser connected in parallel with the receiver coil instead of in series as shown. This arrangement is optional with the other lengths of feeders.

An Alignment Oscillator

for "Single-Sig." Receivers

Herman Yellin, W2AJL

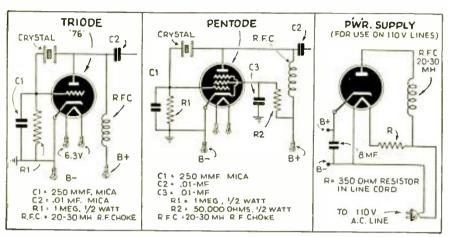


Diagram for triode and pentode oscillators with crystal and also hook-up of optional power-supply.

An Ultra-High Frequency Receiver


• IN one of the recent issues of Television and Short-IVave IVorld (London) a small 4 tube receiver for the reception of ultra-high frequencies—especially the sounds which accompany the television broadcasts was shown.

The appearance of this set can be seen from the photo. It is a straight-forward super-regenerator of the type which has proven most satisfactory for the frequencies adjacent to the 56 mc. amateur band. In addition to the detector and quench oscillator, the set has two stages of A.F. amplification of the resistance-capacity variety.

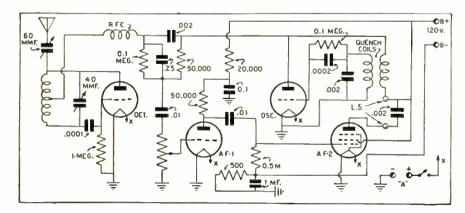
The tuning coil contains 6 turns of No. 14 bare copper wire wound to a diameter of 1 inch and tapped at the 4th turn from the grid end. The quench oscillator coils are the usual low-frequency type. Suitable coils for this purpose can be obtained from a number of makers of radio coils.


The radio constructor who lives in the vicinity of one of the experimental television stations is in for a pleasant surprise on first listening to the music which accom-

panies the television broadcasts. The fidelity is far better than that on the usual broadcast and short-wave bands, even with simple equipment such as this little set.



An interesting ultra-high-frequency receiver. This set is a super-regenerator with 2-stages of A.F. amplification.





Simple yet effective oscillator used for aligning the I.F. stages in a receiver.

 COMMUNICATION type short-wave receivers employing a quartz crystal filter in the I.F. stage have become quite common. Not only the amateur, but also the serious type of short-wave "fan" has found them a necessity for effective listening. Their extreme selectivity enables the operator to hear stations thru interference that would be impenetrable with the ordinary type of receiver. However, for the crystal I.F. receiver to remain at its peak of efficiency, it is necessary to occasionally re-align the LF, stages. Besides a periodic check-up, the I.F.'s should be re-aligned if at any time the receiver has been subjected to rough handling, or when tubes are replaced.

The ordinary super-heterodyne receiver requires a costly and precision-built oscillator for lining-up purposes. But the owner of a crystal I.F. receiver has in that receiver the means of aligning the I.F. stages without recourse to an expensive instrument, for the quartz crystal itself can be used to generate oscillations at its own exact frequency. This, incidentally, is a much more accurate method than using the ordinary service-man's test oscillator, which is really not accurate enough for this type of work.

The oscillator built by the writer is one of the new and popular Pierce oscillators, which is characterized by its lack of tuned circuits. The change in frequency of the oscillator circuit from the rated frequency of the crystal, is thus considerably less than in an oscillator having tuned circuits, which must be tuned to resonance with the crystal. The Pierce type oscillator is extremely simple to construct, and has the desirable attribute of working well with practically any triode or pentode tube. The first diagram shows the circuit using a triode tube, the writer having used a "76" tube. Other tubes that were tried worked equally as well. The second circuit shows the additions required when a pentode is employed. As stated before, the circuit is not at all critical regarding the type of tube being used. The test oscillator shown was designed to receive its filament and plate supply from the power-supply of the receiver being aligned. Four flexible leads with test clips at their extremities are used to connect the oscillator to the power-supply terminals. If the power supply is built into

(Continued on page 244)

Interesting vacuum tube circuits which the experimenter and set-builder may find valuable.

For Your Notebook

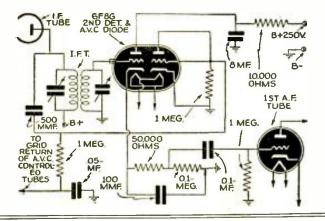
AN INFINITE IMPEDANCE DETECTOR

• A DETECTOR circuit which is not widely used is the infinite impedance detector. Its advantages are very low distortion, relatively high gain compared to a diode detector, and complete absence of damping of the tuned circuits, a bad characteristic of the diode detector. This type of detector is capable of handling strongly modulated signals with little or no distortion in much better fashion than the diode.

When using the circuit it is necessary to employ a separate tube in order to secure AVC action.

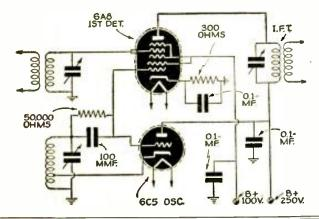
In the circuit shown a 6F8G dual triode is used. One triode is the detector and the other is connected as a diode to secure AVC voltage. Any hum generated in this detector circuit can generally be overcome by employing a decoupling circuit in the plate of the tube. The decoupling values shown in the diagram should be satisfactory, although a resistor ranging from 5,000 to 25,000 olums may be employed.

Particular note should be made that the output is taken from the cathode circuit of the tube rather than from the plate.



IMPROVING THE MIXER STAGE

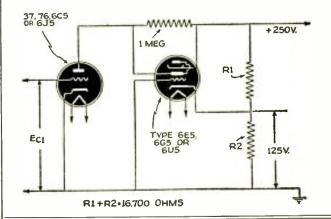
• PENTAGRID converter tubes do not function very effectively at frequencies above 15 mc. It is possible to improve the performance of the mixer stage by employing a separate triode as high frequency oscillator. The connections for this are shown. Note that the anode grid of the pentagrid tube is tied directly to the screen-grid rather than to ground. This is done to eliminate the possibility of circuit oscillation, which sometimes occurs when the anode grid is connected directly to ground.



AN EYE-OPENER

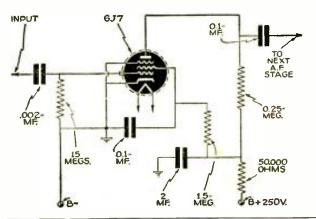
• WHEN using a cathode ray tuning tube in a conventional circuit, the maximum shadow angle is 90°. By using this 2-tube arrangement, it is possible to increase this shadow angle to approximately 180°. The circuit makes use of an extra triode tube for securing the effect. In the circuit shown using a 76 tube, a potential of —16 volts is required to close the eye completely. Zero volts will result in the 180° opening.

The advantages of the wider angle are that the given change in signal voltage will make less of a change on the magic eye pattern, which is desirable in certain applications. The bleeder, R1, R2, should always be arranged so that there is at least 15 ma. current flowing through it. With an applied voltage of 250, a bleeder totalling 16,700 ohms will meet this requirement. Signal voltage is applied at E_{ct}.



A SIMPLIFIED A.F. AMPLIFIER

• A NEW circuit arrangement for resistance coupled audio amplifiers is shown below. This circuit is interesting in that no grid biasing arrangements are provided. The grid leak is of the unusually high value of 15 megolims. The tube receives its bias through the voltage drop across this resistor which occurs from the minute grid current in the tube. Experiments have shown that with this arrangement there is no increase in distortion, tube life remains the same and there is a greater uniformity of performance, regardless of tube changes, than when using the conventional method of supplying bias to the tube. In addition, the circuit is simplified by the omission of a cathode biasing-resistor and a by-pass condenser or an external bias source.



Simplified Radio

Ben F. Porter and P. J. Sweeney



The radio-controlled plane on the ground preparatory to take-off.

Note the control switch in the operator's hand.

• IN recent years hundreds of experimenters and amateurs have devised all sorts of radio-control circuits and systems for many different applications of radio control. It may be an apparatus to copy code, a weather balloon on which is a transmitter whose signals are copied automatically in terms of temperature and humidity; an airplane on whose dashboard is a small light that flashes on when the plane hovers over a vertical radio beam, to tell the pilot he is over a certain field; a dreadnaught of the navy whose maneuvers are decided from some distant point, powerful and certain as to its destination; and then again it might be a small model boat or airplane, having all the potentialities of its big brother. Summed up radio control is simply remote control with radio; to do something, using radio as an intermediary, without wires and untouched by human hand.

In the last few years tremendous interest has been aroused over the radio-controlling of working models of boats, autos and airplanes. These miniatures are prone to be tricky and get out of hand quite easily, especially when powered with small gas engines. Model boat builders usually tie their boats to the end of a wire and let them proceed in circles around a stake until they stall or the gas gives out. Gas model airplane builders use timers in the ignition, or fuel allowances to keep their planes from starting out on cross-country treks that last for hours and cover many miles. No small wonder then that the boat builder, dizzy from following his craft, and the model airplane builder, who is eyed by the Department of Commerce man much as the radio "ham" is watched by the radio inspector, are asking about radio control.

Although model builders have been experimenting for the last ten years there really has been no absolutely fool-proof design brought forth. It would be hard to say which designs that have been published are the best or whether they would become popular. There is one line of reasoning that has been adopted by gas model airplane builders and it is almost identical to that which is presented here. Although ideas of advanced experimenters in this field may differ, they will agree, for simplicity, that this is the ideal one for the beginner.

Every summer at Detroit there has been a National Model Airplane Meet in which contestants from all over the country compete for national honors. Not the least surprising in the contest of last year was the radio-control event, that stole the show and did so at every meet where it was shown.

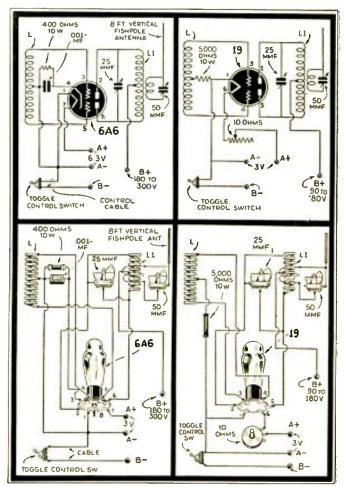
The authors began and finished their entry in about a month,

Radio control of models is a subject of interest to all experimenters. The authors of this article have successfully demonstrated this radio-controlled device for guiding a model airplane in flight. The principles may be applied to any other type of model.

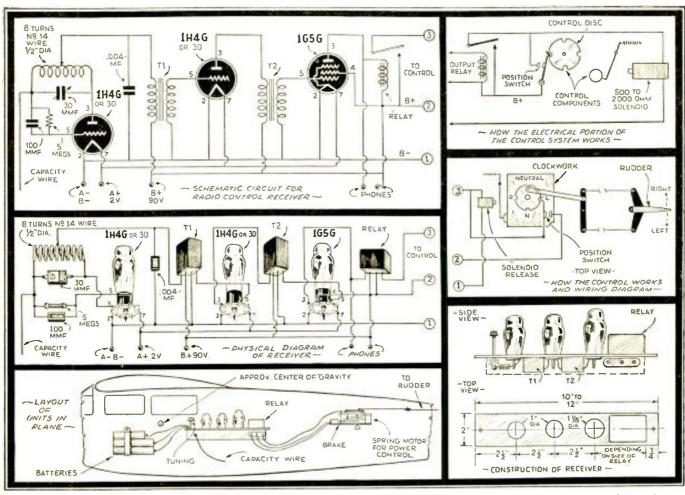
complete with radio equipment. This equipment has been satisfactory from the very beginning, which proved it had the stuff. But in designing a small ship such as this to carry a heavy payload, naturally there were many defects to be ironed out in a very short allotment of time. Under these

very trying circumstances the plane proved to be a bad flyer as are all other planes designed for this purpose. But in spite of this

Diagrams of the 5-meter transmitter, showing it built around either a 19 or a 6A6 tube.



Control for Model Planes and Boats



Schematic and physical wiring diagrams of the 3-tube super-regenerative 5-meter receiver used in the model plane. Chassis layout details and sketches of the control unit are also shown.

All radio transmitters require a license

from the Federal Communications Com-

mission and cannot be operated by unli-

censed persons. The transmitter for this

remote control apparatus must be licens-

ed and operated by a licensed operator.

it made the world's first official radio-controlled gas model airplane flight in history.

Receiver Works on 5 Meters

The receiver is the most important part of the set-up. To view this circuit there seems to be nothing extraordinary about it. It

operates on 5 meters with audio coupling stages and winds up with a relay in the output instead of a loud-speaker or phones. It is assumed that the modulated signal passes through these stages, is amplified and operates the relay. Simple, eh! But nothing like this occurs. It

could, quite easily, if a powerful transmitter were available. The average amateur who operates a portable knows that there is no such thing. He also knows that for portable short-range work, 5 meters can't be beaten. So with this in mind we build our radio-control receiver.

For simplicity we use the 5-meter, self-quenched, superregenerative type of detection, which without a doubt delivers more amplification than any other known. When the receiver is in tune with the carrier, the "squash" goes out of the picture and stays out with reasonable stability, even when the receiver is subject to vibration. Also because this receiver is very broad in tuning, vibration and the shift of carrier that must be tolerated in this type of equipment is not unsatisfactory as in a more selective receiver.

The reason that it differs is in the audio channel portion. The relay is in the plate circuit of the last amplifier tube; with no bias on the amplifier a fairly large amount of current is drawn.

In this condition when no signal is applied to the grid, no change occurs in the plate voltage; and because it is drawing maximum current the relay should be closed. When operating normally the super-regeneration impressed on the grid as an a.c. voltage modulates the plate volt-

age, and there is less current drawn.

The trick is to adjust the tension spring on the relay so that the contacts are open when the receiver is operating normally. When a signal is received the "squash" disappears and the relay should close because the plate current rises. This also shows conclusively that an audio modulated carrier received on this same set would have little or no effect if the power of transmitter was the same. A small piece of wire connected where an antenna should go is varied in order to load the detector properly. Otherwise no antenna is used.


(Continued on page 247)

for August. 1938 229

Audio Amplifier and Power-

This audio amplifier gives loud-speaker results on any S-W tuning unit; it supplies all operating voltages as well. Useful for many other purposes—low in cost—high efficiency.





General appearance of the "all-around" A-F amplifier. Compactness, reasonable cost, high efficiency—a few of its features.

 THERE are many short-wave receivers in existence that have insufficient audio output to properly actuate a loud-speaker. Owners of such sets often desire to listen to dx stations on the speaker, not only for their own enjoyment but to enable their friends to enjoy their "catches." Most of these receivers derive their power from batteries. While the initial cost of batteries may be small, their upkeep, in the form of replacements, is quite high. As batteries are used, their voltage gradually decreases, resulting in continually decreasing receiver sensitivity. Frequently the batteries run down just when some choice bit of dx is being heard.

It is thus seen that a combination audioamplifier and power-supply would be an extremely valuable adjunct to the owner of a battery-operated receiver; such a device was recently constructed by the writer. The audio amplifier consists of a 6J7 tube. feeding into a 6N6G power tube and uses a 5X4G as a rectifier. The use of the 6N6G tube allows the amplifier to have a normal output of 6 watts, with a peak output of 10 watts. Resistance coupling between the two stages results in an essentially flat frequency response up to 10,000 cycles. Having an overall gain of 80 db., the amplifier will deliver full output, even when being fed a weak signal from a receiver using a

diode detector, making it very flexible.

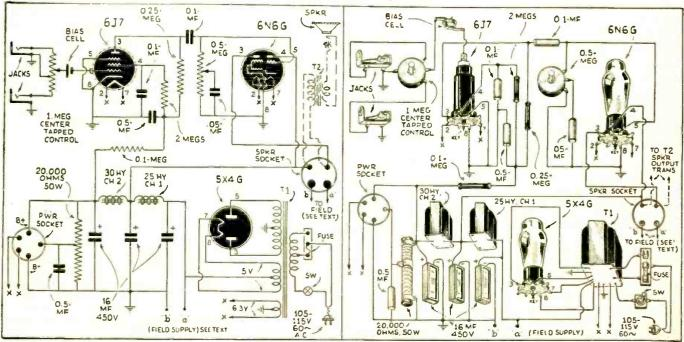
Adapted to Phonograph Pick-up

Provision has been made to allow the amplifier to be used for phonograph reproduction, with a minimum of inconvenience. Two input receptacles have been wired into the amplifier; this enables the user to have both the receiver and a phonograph pick-up permanently connected. Either input is quickly selected by the 1 megolim fader unit mounted on the front of the chassis. This is the left-hand knob shown in the photo. When the knob controlling the center-tapped fader unit is in the center position, no signal is fed into the amplifier. As the knob is rotated either to the left or to the right, the volume of the particular input desired is increased. A continuously variable tone control has been placed in the grid circuit of the 6N6G tube. Frequency response can be adjusted to suit room conditions and the user's personal preferences.

Since this unit furnishes power for the receiver itself, an exceptionally quiet power supply is necessary. This has been easily attained by using a two-section filter with three 16-mi. electrolytic condensers. Careful tests with an oscilloscope failed to show even the slightest trace of ripple voltage. Actual tests with a sensitive superhet shortwave tuner further attested to the power supply's hum-free nature.

The combination audio-amplifier—power-supply was built on a chassis 6" wide by

Hook-up of the audio amplifier.



Supply

Herman Yellin, W2AJL

14" long by 3" high. This allows plenty of room without being cramped for space. An over-size power transformer was purposely used; this obviates any difficulty that may be encountered from poor regulation, since the smaller transformers have an appreciable winding resistance. Thus, under a varying load, the output voltage will also vary. Since an unsteady plate voltage is quite undesirable for short-wave receiver operation, it is preferable to employ a transformer of ample size and low ohmic resistance. If it is desired to use the unit merely as an audio amplifier and not make use of its power-supply feature, a much smaller transformer may be used. Also one choke and condenser can be eliminated. The resulting unit can then be built on a much smaller chassis.

Sargent STREAMLINER '39

A 5-Tube Communication Type Super

Look at These Features-

- High 10 Meter Efficiency
- Tunes 9.5 to 550 Meters
- 4 Tuning Bands
- Individual Coils, Each Band
- 2 Stages I.F. Amplification
- Illuminated, Communication-type Dial
- Vernier Tuning
- C.W. Oscillator
- A.V.C. Switch
- Phone Jack
- Jensen Speaker
- Built-in, Hum-free Power Supply
- Tray-type Panel-Chassis Construction, easily removable for inspection

This receiver is ideal for any kind of all-wave reception. Amplification is considerably greater than in the usual 5 tube receiver due to special LF. circuit employed. This consists of 1 stage iron core transformer coupled, and 1 stage impedance coupled. This extra sensitivity enables pick-up of extremely weak signals that otherwise would be completely missed.

STREAMLINER '39 is a set for the amateur or the short wave listener. An excellent portable, for summer use. Good tone. World-wide range. Receives airplanes, police, broadcast, amateur phones, code. Easy to operate.



We believe STREAMLINER '39 to be the greatest moneyvalue ever offered in a communication-type receiver. Compare it with other low-priced receivers and note the EXTRA FEA-TURES offered in STREAMLINER '39 not found in other sets near this price range.

NET PRICE, COMPLETE

\$3390

Price includes speaker, R.C.A. tubes and power supply for 110 volt 50/60 cycle operation. Nothing else to buy. Available for battery operation at \$38.90 net, including tubes and speaker but no batteries.


IMMEDIATE DELIVERY

Distributors, write

E. M. SARGENT CO.

212 9th St. Oakland, Calif.

Bottom view of Audio Frequency amplifier. The parts are mounted on a substantial chassis and the "fader" control en ables the operator to use the amplifier for many different purposes.



Grid Bias-How Provided

The bias for the 6J7 tube is obtained from a small 1.5 volt bias cell. The use of a bias cell instead of the customary cathode resistor allows the cathode to be grounded and results in lower hum level. In any case, however, the hum level of the amplifier is too low to be measured. The bias cell is mounted in a small holder which in turn is mounted directly on the rotor terminal of the fader control. The cell should not be too close to the filament heater wires; about one inch being sufficient clearance. Shielded wire is used for the 6J7 grid lead and a shield cap is placed over the top of the tube. This is necessary to prevent oscillation. The shielding should extend to within one-eighth inch of the grid cap. Input connections to the amplifier are made through two phone jacks located on the left-hand side of the chassis. Leads from the jacks to the fader control are thus very short.

The power transformer has a tapped primary, allowing efficient operation at line voltages of either 105 or 115 volts. To enable the user to most effectively make use of the tapped primary, a novel type of fuse holder has been incorporated in the amplifier. It can be seen in front of the

power transformer and consists of a laminated bakelite strip having three fuse clips. The 105 and 115 volt taps of the transformer are connected to the outside clips, the middle clip being wired to one side of the supply voltage. A two ampere auto type fuse is then clipped into the center clip and either end clip, depending on whether the line voltage is 105 or 115 volts. Adjacent chokes and the transformer have been mounted at right-angles to each other to minimize hum through magnetic coupling between the units. The filter condensers, of the cardboard case type, were mounted underneath the chassis.

Loud-Speaker Requirements

On the right-hand side of the chassis are mounted a five-prong and a four-prong socket. The four-prong socket is for connection to the speaker. The writer uses and recommends a permanent-magnet dynamic speaker which requires no field supply. However, if a speaker requiring a field supply is used, the voltage is readily available. If a 5000 or 10,000 ohm field is used, the voltage is taken directly off the rectifier tube, as shown on the diagram at "a" and "b." If a low resistance field of about 1000 ohms or less is used, then the field is (Continued on page 240)



YOUNGSTOWN, OHIO

Licensed under Brush Development Co. Patents

0.060.0

Front view of the 35-Watt Exciter Unit. The cost of building the unit can be reduced by eliminating some of the meters but, if possible, they should all be used.

• THE average ham, being a progressive sort of chap, starts out with a simple, low-power rig, usually one built up from receiving parts and tubes, and gradually expands as soon as his experience and finances will permit, During this period of transition, however, unless a definite plan of construction is laid out and followed, a considerable amount of money is often wasted through the process of tearing down. discarding and rebuilding. It was with these conditions in mind that the "Beginner's Transmitter," described last month was designed; this set can, with only a few minor changes, become a flexible and efficient exciter or transmitter unit, capable of from 25 to 35 watts output on all of the bands, down to and including 10 meters!

Can Be Used as a Phone or C.W. Transmitter

This is sufficient driving power for most of the up-to-date medium and high power tubes, especially the new "beam" types such as the RK-47 and RK-48; or, if desired, the exciter may be used as a complete low-power transmitter for either phone or C.W. work. The addition of a suitable modulator would make this an ideal 10-meter phone transmitter for either fixed, portable or mobile work as very little power is required for the higher frequencies.

As the photographs and fig. 2 show, the mechanical construction has been changed but little; one 6L6G has been removed and an RK-39 substituted for it. The second 6L6G has been replaced by the RK-39 grid coil. A one-inch hole is cut at the rear of the chassis, just behind the 6L6 tube, for the new triode oscillator socket. The circuit line up is now as follows: 6C5 crystal oscillator, 6L6 bufferdoubler and an RK-39 output. The 6C5-6L6 circuit is the famous "Les-tet" arrangement developed by Frank Lester, W2AMJ, and is really one of the most flexible in common use. The coupling between the 6L6 and the RK-39 may be either link coupling through the usual pick-up coils and twisted pair or capacity coupling

Beginner's Transmitter Becomes

A Modern 35-

Harry D.

as shown in fig. 1. The author prefers the capacity coupling with the condensers inside the RK-39 grid coil forms; in this way the excitation to the RK-39 grid can be readily adjusted to its correct value on each band; once the coupling condensers are set, it is not necessary to re-adjust C10 each time a new coil is inserted as any small differences can be taken care of by the amplifier

grid tuning condenser (C3) adjustment.

Layout of Exciter

The circler, as the photographs and drawings show, is built up on a 17 x 8 x 5 inch aluminum chassis and a standard 834 x 19 inch steel panel. The four dials along the front of the panel are as follows, left to right: (1) RK-39 plate circuit. (2) RK-39 grid circuit, (3) 6L6 plate circuit and (4) 6C5 cathode circuit. The meters, left to right. are: (1) Heater voltmeter, 0-10 volts a.c.; (2) RK-39 grid milliammeter, 0-15 ma. d.e.; (3) 6C5 plate milliammeter, 0-75 ma. d.c.; at the bottom: (4) RK-39 and 6L6 plate and screen milliammeter, 0-200 ma. d.c. The jack at the right of the 61.6 plate dial is in the 6L6 cathode lead; the jack at the left of the RK-39 grid dial is in the cathode circuit of the RK-39 tube. The plug-in coils in all stages are standard Hammarhund "XP-53" receiving type revamped, according to the data given at the end of this article. Complete specifications for bending, cutting and drilling the chassis and panel are given in figs. 2 and 3.


Construction Extremely Simple

The construction of the set is extremely simple and no difficulty whatever should be encountered. It is best to start with the 6C5 circuit, finishing each stage before going on to the next. Use either standard push-back type hook-up wire or tinned No. 14 bare copper for the connections between the various parts. The by-pass condensers, especially the RK-39 screen condenser, the r.f. chokes and resistors are mounted directly on the socket terminals in order to keep the leads short and direct. Solder each joint carefully with a clean, hot iron and resin-core solder. Work slowly and carefully; a little extra time spent on this part of the job is well worth while.

"Tuning Up"


The adjustment of the transmitter is quite simple, taking only a few minutes to tune up for operation on either the crystal frequency or a harmonic. Using an 80 meter crystal, the tune-up procedure for 40 meter operation is as follows: Plug in the crystal and cathode coil and insert an open phone plug in each cathode jack; place a 40 meter coil in the doubler plate, amplifier grid and amplifier plate circuits. Turn on the power and adjust the sliding

clip on the voltage divider until about 250 volts are applied to the 6C5 plate. Rotate the oscillator tuning condenser for the maximum dip in plate current, which will go down to around 20 or 25 milliamperes at the specified plate voltage. Adjust the



The rear view of A
the exciter unit,
showing the extra
deep sub - panel
and the coil
shields.

Bottom view of the exciter unit, showing the addition of dual-unit tuning condensers and other parts.



The average "ham" will find this 35-watt Exciter both economical to build and very efficient in operation. It can also be used as a low-power transmitter.

Watt Exciter



Hooton, W8KPX

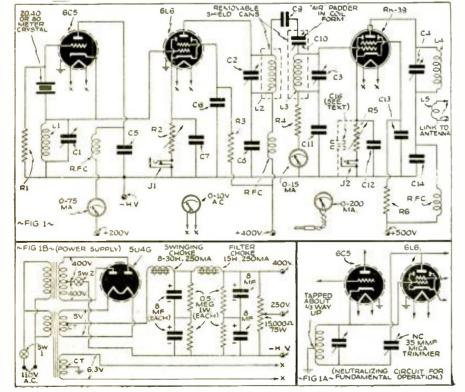
resistor in series with the 6L6 cathode lead until its full value is in the circuit, remove the "dead" plug from the doubler jack, plug in the 0-200 milliammeter and tune the 61.6 plate circuit to resonance. A neon lamp is useful for this purpose also. Tune the RK-39 grid circuit for maximum grid current as indicated by the 0-15 milliammeter in series with the grid return. As the stages are tuned, check the oscillator and doubler dial settings, using the neon lamp and milliammeter as indicators, to make sure that these circuits have not been "pulled" out of adjustment. Tune the RK-39 plate circuit to resonance. With an insulated screw-driver, adjust the small air-dielectric trimmer condenser inside the amplifier grid coil until the RK-39 grid current is about 5 milliamperes or slightly higher; any small variations in grid current can be taken care of by running the amplifier grid circuit slightly off resonance.

10 and 20 Meter Operation

For 10 or 20 meter operation, the tuneup procedure is the same as outlined above, except that 10 or 20 meter coils would be used in the buffer-doubler and amplifier stages. When working on "ten," especially if the amplifier is being modulated for phone, a 40 or 20 meter crystal should be used; few 80 meter crystals are active enough to permit efficient doubling all the way down to this band.


Neutralizing: For operation on the fundamental frequency of the crystal, the 6L6 will have to be neutralized. The procedure is as follows: Tune the oscillator as outlined above and place in the buffer and amplifier sockets coils which will cover the same frequency as that of the crystal. Set the small 35 mmf, neutralizing condenser for its minimum capacity. Place the dead plugs in the cathode jacks of the 61.6 and RK-39 and rotate the buffer plate circuit tuning condenser slowly through its full 180 degrees. As the condenser passes through the point of resonance, a violent change in the oscillator plate current will take place and the crystal may kick out of oscillation altogether. The neutralizing condenser is now adjusted until no change in oscillator plate current takes place at any setting of the buffer timing dial. The plug is removed from the 6L6 circuit and (Continued on page 241)

Diagram for the 35-watt Exciter Unit is given below.






What's New in S-W Apparatus



New Transmitter Kit and Ham Exciter Unit

Left — National Foundation Unit for 600-watt amateur transmitter; class "C" r.f. amplifier is here shown. (No. 719)

Right—New allband crystal-controlled exciter, which comes complete with power supply and speech amplifier. (No. 720)



"ham" who follows the simple instructions furnished with the foundation unit can put it together easily and feel assured of very efficient results.

The photo on the right, above, shows the new National speech (Continued on page 252)

Vacuum Tank Condenser


A NEW foundation unit, available in a variety of styles, which
makes possible the easy assembly of a 600-watt amateur transmitter. The class "C" r.f. amplifier unit is illustrated herewith.
All the units, such as the condensers, etc., are substantially con-

structed so that the whole assembly constitutes a rugged and

reliable transmitter. The various parts have been designed with

great care so that they fit accurately together and, moreover,

can be assembled with a minimum of time and trouble. Any



RADIO engineers have tried many different methods of improving the insulation of high voltage condensers such as those used in transmitters, including the use of compressed air as a dielectric. The latest idea is the vacuum tank condenser, herewith shown. Perfect insulation at all times is assured as the plates of the condenser are enclosed in a glass container from which the air has been exhausted. The top photo

shows the relatively small size of one of these new vacuum condenser

units, equivalent to an ordinary transmitting condenser which occupies several times the volume in cubic inches. The lower photo shows how a number of the vacuum condenser units are connected in parallel to supply a high capacity. For still larger capacities several banks of these vacuum condensers can be connected in parallel or series parallel, depending upon the voltage involved. The single units are available in 6, 12, 25 and 50 mmf. capacities. (No. 721.)

50 mmf. capacities. (No. 721.)

Our Information Bureau will gladly supply manufacturers' names and addresses of any items mentioned in Short Wave & Television.

Radio Wave Selects Station



● THE most startling improvement on receivers for 1938 seems to be the remote control tuning box featured by one prominent manufacturer in two of his new models. The control unit, shown in the picture above, permits any one of eight different stations to be tuned in by spinning the dial; the volume can be raised or lowered at will. The receiver may also be turned on and off from the remote control box. There are no wires or cables of any sort attached to the control box which contains a small tube and a battery. The control impulses are sent to the receiver console by radio. The manufacturer claims that there is no danger of the control box of one receiver interfering with the (Continued on page 252)

234

The Signal Must Be Good!

(Continued from page 223)

somewhat in the last several years, and the deviation ascribed to the influence of coincident sunspot phenomena.

The broadcaster is up against another problem—also fixed by the laws of nature.

Frequency Allocation Important

Radio waves recognize no international boundaries, so in order to prevent utter confusion, the matter of allocation and register of frequencies is an organized international function handled by the International Radio Convention at Berne, Switzerland. This does not mean that broadcasters deal direct with the Berne Convention. In the United States, such matters are the province of the Federal Communications Commission. Broadcasters-and all other radio enterprises-must apply to the F.C.C. for frequency assignment and licensing. But the F.C.C. can assign only those frequencies made available to the U.S., and must register such assignments at Berne.

Both the Convention at Berne and the F.C.C. maintain engineering sections which continually study the complex and changing problem of frequency (and power) assignments-the purpose being to permit as many stations as possible to operate within the relatively limited bounds of the radio spectrum-without undue interference with each

This is no arbitrary matter, but one fixed by the laws of nature—so man is obliged to conform or spite his own face if he fails to heed.

Many stations, of course, may be assigned the same frequency—but in such a case it has been deemed that geographical separation and limited power (and perhaps re-strictions on the hours of operation) are sufficient to prevent interference and confusion harmful to the services of the individual stations.

In numerous instances, such happy lack of interference has failed to result. In these cases the authorities attempt to rearrange assignments to correct the trouble. Nearly everyone is familiar with cases of station interference in the "regular" broadcast band, and, if he has been sufficiently interested, can recall that certain steps were taken to prevent this interference. It is not always possible, with so many stations clamoring for their place in the ether, to completely solve the interference problem. However, to a person whose technical knowledge enables him to grasp the intricacies of the question, a very commendable job has been done-and is being done from month to month as the requirements change.

From the fact that the higher frequencies —those falling within the so-called *short-veure region* (1600 kc. and up) and par-ticularly those above 4000 kc.—exhibit remarkable distance-covering ability, it is apparent that the problem of interference prevention becomes world-wide in scope.

In February and September of 1925. W2XAF and W2XAD were first licensed to General Electric as experimental shorttime, both stations have transmitted programs for the benefit of listeners in other countries. During this period, their schedules have grown heavier, and more and more program features have been presented which were specifically designed for particular foreign audiences-especially our Latin-American neighbors.

In 1928, the assigned frequency of W2XAF was raised slightly to 9530 kc., its present frequency. In 1929, W2XAD was dropped from 15,340 kc. to 15,330 kc. and

OUR NEW SHORT WAVE LISTENER MODEL THE DOERLE MODEL D39



THE OUTSTANDING VALUE FOR 1939

Model D 39 designed to have all the desirable features of our larger models but at a price

within reach of all.

Uses a 6k7g tube as screen
grid tuned R.F. amplifier, a 6j7g tube as tuned electron coupled screen grid regenerative detec-tor, a 76g tube as a driver audio which is fed into the popular and efficient 2516g beam power audio output tube which deliv-ers over two watts of undistort-

and all short wave bands except the amateur of the set. A cover two watts of undistorted audio power to the dynamic speaker.

A 25z6g tube is used as the rectifier and is fully capable of supplying the power requirements of the set. A type k92a tube is used as the ballast to drop the filament supply to the proper voltage.

Separate controls for volume, tone, regeneration and R.F. gain are used.

A headphone jack is incorporated to permit the use of phones when desired which automatically cuts off the speaker when phones are plugged in.

A carefully designed circuit is used so as to give maximum efficiency and output. The built-in power supply is well filtered to eliminate hum. Filter networks are incorporated in the audio amplifiers and a tuneable hum filter removes all traces of this condition common in many short wave sets. Operates from regular 110 volt house current. Covers from 9 to 600 meters with no skips which includes the standard broadcast band and all short wave bands except the amateur 5 meter band.

FLASH! JUST OFF THE PRESS! SEND 10C FOR OUR NEW CATALOG con-laformation on over 25 different types of short wave receivers and transmitters from \$2.50 and up. This catalog is chock full of schematic and picture diagrams, how ups and short wave information. A book in itself. Well worth the dime, which will be refunded with your first order.

OSCAR B. KUSTERMAN

68 Barclay Street, Dept. 8
New York City

LEARN RADIO CODE

Now it is easy to learn the radio (continental) code. A newly designed, copyrighted, easy methodistic fastest you have ever seen. Many report that they can copy at a speed of 5 to 10 words per minute after only a few minutes' study. Also used for blinker, heliograph, wig-wag, and submarine aignailing. Mailed postpaid on receipt of only 50c. Address

TELECHART, Dept. 10

TELECHART, Dept. 10
Post Office Box 25, Knoxville, Tenn

at the latter figure its frequency has remained.

Both changes were required by the Fed eral Radio Commission (antecedent of the Federal Communications Commission) in order to conform with international agreements.

During recent years, W2XAF has operated with a power output of 25 kilowatts, while about a year ago, W2XAD went to 20 kilowatts from its previous 10.

Until the latter part of 1936, the broad-casting from W2XAF and W2XAD brought constant evidence of strong, consistently received signals in Central and South America. Then reports began to come in of interference by a growing number of other short-wave broadcast stations. Some of these were local Latin-American stations, while others were European.

Foreign Station Interference

The most consistently complained of was DJN, a station in Berlin, Germany, operating on 9540 kc.—10 kc. higher than W2XAF.

The nature of this interference was "sideband" interference-a form of trouble which occurs when two powerful signals are received which, although they may be working 10 kc. apart on adjacent channels, still

(Continued on page 236)







Tractor Light



Camp Light



Barn Yard Lighting



Auto. Truck & Trailer Camp



U.S. ARMY SIGNAL CORPS LAMP

The Lamp of 100 uses—for day and night sout signalling, night fishing, cambing, night snorts and dances, anto, truck and trailer camps trailers, tractor light, barnyard protection and wherever flood light is desired. Has a day range of 1 to 6 kilometers and a night range of 3 to 10 kilometers (Note: a kilometer is equivalent to 3,281 feet or 3 to 3 to 10 kilometers (Note: a kilometer is equivalent to 3,281 feet or 31 batt a mile). Operated from four ry 31 batt a mile; Operated from four ry 31 batt a mile; from a six volt storage battery or from a small bell ringing transformer. May be plugged into any radio set using 6.3 tuber, and the storage battery or from a small bell ringing transformer. May be plugged into any radio set using 6.3 tuber, and the storage battery or from a small bell ringing transformer. Has a kenutine filter batter of the storage of the storag

\$3.95 F.O.B. N. Y. 3 for \$10.00

\$25.00).

Ninall size—6" wide, 5" deep, 1034" socket, fitted with 5" genuine silver plat klass, nothing to break) This lamp is fivelt butb for A.C. current. One extra bull with each lamp. Additional bubs, 15c each. Packed in a corrugated Price. Shipping weight 2 bs. furnished with b furnished from \$1.95 F.O.B. N. Y. 3 for \$5.00

These lamps will make an attractive souvenir of the World War for your Club, Motor Boat, House, Den. Radio Shack or Country Home. They will also be an acceptable gift to any of your friends.

GOLD SHIELD PRODUCTS 350 Greenwich St., Dept. S-8 New York City



Scouts Signalline



Night Bowling Alleys



Trailer Lamp



100 K.W. Power Soon Available

One of these was a power increase to 100 kilowatts for both W2XAF and W2XAD. Another was for the use by W2XAD of two additional frequencies, 9550 kc. and 21,500 kc. Still a third was for permission to build an international broadcast station (the present proper designation for a short-wave broadcast station) at Belmont, California.

The latter station is to use 20 kilowatts and operate on W2XAF's or W2XAD's frequencies of 9350 and 15,330 kc. while they are not on the air at Schenectady.

The object of all these provisions was

to enable us not only to improve reception in Latin America, but also to make such reception as consistent as possible throughout a 24-hour day; and also to provide a practical and consistent service to the regions comprising the Far East.

All these new facilities have been granted by the F.C.C., and at present the two new frequencies have been in use by W2XAD for approximately two months. Reports from Latin America are already gratifying.

The Belmont, California, station is under construction, while the new 100-kilowatt amplifier at Schenectady will be ready in a few weeks. This amplifier, available to either W2XAF or W2XAD, utilizes a newly developed tube particularly suited to high power at high frequencies.

While directive antennas, of the Alexanderson panel-type, have been used for many years by W2XAF and W2XAD—particularly by the latter—the new plan contem-plates the regular use of such antennas for all transmissions to particular countries or areas.

For instance, on the evening schedule to For instance, on the evening schedule to South America, a 30-degree beam from W2XAD on 9550 kc. is centered on Rio de Janeiro, while W2XAF sends out a second such beam, on 9530 kc., and adjacent to the 9550 beam on the west. W2XAD thus specializes to the predominantly Portuguese eastern half of South America, while W2XAF uses Spanish announcements, etc., to the western half. Both beams carry proto the western half. Both beams carry programs carefully adapted to the desires of their respective predominant audiences. This is the technical and program arrangement which has already elicited pleased comment.

The effect of the directive antenna is such that the beam signal strength—or field intensity, as it is called—at a given point is several times what it would be with the same power in an ordinary antenna.

A directive antenna at Belmont will enable the new California station to serve the Orient effectively. Such transmission from this station will encounter a far more favorable daylight-darkness situation on the Far Eastern circuit than could be possible from Schenectady. At the same time, "listening hours" in the Far East come at a time which, on the Pacific Coast, interfere in no way with other schedules.

Another feature is this: The long great circle path from Belmont to the Orient cuts across South America—a coincidence which will enable Belmont, by reversing its di-rectivity, to transmit to Latin America! Such operation will thus complement the South American service from Schenectady and will be of help in providing that good signal which is so necessary.

Concomitant with the primary purposes mentioned above, the new facilities will make possible improved transmission to most of the rest of the world,

(A talk given over S-W stations W2XAD and W2XAF by Boyd W. Bullock, Assistant Manager of Broadcasting, General Electric Company, Schenectady, N. Y.)

The Signal Must Be Good! (Continued from page 235)

become mixed. This effect occurs because the modulating or voice frequency which is superimposed on the carrier frequency tends to widen out the carrier by an amount plus and minus the modulating frequency. Technically, a modulated carrier wave can be resolved into three component frequenciesone the fundamental carrier frequency, one this fundamental minus the modulating frequency, and the third the fundamental plus

It can be readily seen that when modulating frequencies go above 5000 cycles (5 kc.), carriers separated by only 10 kc. will cross up. Modern high-fidelity modulation involves frequencies at least as high as 8

or 9 kc.

Then what could be done to reduce the new interference and restore the consistent program reception which many letters from South America begged for?

Here was the situation:

the modulating frequency.

Because of the difference in direction, DJN could cover South America effectively by using a narrow beam—only 15 degrees wide. Right away, the DJN signal was powerful because most of its energy appeared to be crowded into this narrow

As for the broadcasts from Schenectady, a much wider beam had to be used to properly spread out and cover the South American continent—with corresponding loss in signal strength, even though higher power might be used in the antenna,

After a careful study of the situation and of the frequencies still available, the G. E. Co. applied to the F.C.C. for certain new authorizations

WAYS TO MAKE MONEY SPECIAL **68 PAGES**

INTRODUCTORY OFFER Good Only For A Short Time

10¢

PER COPY

MAIL ORDER PLANS TESTED MONEY MAKERS BUSINESS SECRETS SUCCESS SCHEMES 1938 Copyright **400740185088**

25

SOLD ON A MONEY-BACK GUARANTEE!

In "CASH IN" you will find all the real money-makers — dozens of profitable tested mail order plans,

A Brand

New Book

or profitable tested mail order plans, confidential business secrets, dozens of practical tested formulas, successful, and honest tested schemes—many actual experiences of men who have started on the proverbial shoestring—with less than \$10 capital.

Buyers of This Book Tell Us-

... "the biggest dime's value I've yet to see.
The book is worth at least one dollar." Samson Buda, Brooklyn, N. Y.

SON BUDA, Brooklyn, N. Y.

"Your book is as good if not better than others selling at \$1.00." George Brundt, Montreal, Canada.

"CASH IN is the best value I have yet to see in the mail order field." LAWRENCE FOX, Brooklyn, N. Y.

"CASH IN" contains 68 pages of tested ideas covering every type of full—or spare-time enterprise—it is really a "masterpiece" in husiness ventures—OVER 40.000 WORDS IN THE TEXT.

Special Introductory offer— 10 CENTS per copy. (Regular price 25c.) Sent POSTPAID anywhere in U.S. upon receipt of ten cents in stamps or coin.

NATIONAL PLANS INSTITUTE 246-T FIFTH AVENUE NEW YORK, N. NEW YORK, N. Y.

Aurora, Sun-spots and Radio

(Continued from page 199)

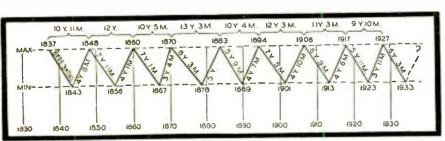
Radio Reception at Times of "Sunspot Minimum"

It is believed, rightly or wrongly-remember, that the whole history of DX radio. as you and I know it, does not yet contain a complete cycle-that long-distance reception of medium-wave transmissions is at its very best near the time of a sunspot minimum. Certainly, in 1923 and 1924, the former being the year of a minimum, remarkable reception with the simplest receiving sets was recorded in Europe of U.S.A. stations that we should now regard as quite small fry. Another good year was 1933, again the time of a sunspot minimum. But trans-Atlantic medium-wave stations are still pretty well received, even though we are not now far from a sunspot maximum. This may be due partly to the increases in output power that have taken place in transmitters and partly to the much wider use of the sensitive super-heterodyne receiver. We shall know more about that when the next minimum occurs.

On the other hand, short-wave reception on the higher frequencies appears to deteriorate towards a sunspot minimum and to grow better and better—save for occasional "fade-outs"—as a maximum approaches. Broadly speaking, the optimum wavelength on the band between 10 and 100 meters increases as we near a minimum and decreases as we recede from it.

usually far south, When Professor E. V. Appleton took an expedition to the north of Norway for the purpose of investigating the effects of the Aurora on radio reception he found that during its occurrence the various layers in the upper atmosphere that are normally reflectors of short and medium radio waves ceased to perform this function. In other words, the sky-wave of any short-wave or medium-wave transmission passing through the Auroral area was liable to be no longer effective.

What are sunspots? What is the Aurora? No one, probably, could give a definite answer to either question. We believe that sunspots are huge whirlpools in the outer gaseous layers of the Sun, which is all that we can see of him, caused by tremendous activity within. Big sunspots go, as a rule, in pairs, and it is stated by Dr. Smart* that one of the pair is magnetically a North Pole and the other a South. "It is," he writes, "as if a gigantic horseshoe magnet were embedded within the Sun, its ends or poles, just protruding through the photosphere." Sometimes large snots may apsphere." Sometimes large spots may appear to be "singletons." Hale, however, discovered that single spots of great size are invariably accompanied by corresponding "invisible spots"—centers, that is, of terrific solar activity which do not break through the photosphere to become visible.



The varying lengths of Sunspot cycles is apparent from this chart.

A certain amount of solar activity, it would seem, is necessary for good shortwave reception at long ranges. We know comparatively little as yet about long-distance reception on the ultra-short waves. But here again such experience as we have appears to indicate that the best results are obtained when the presence of smallish sunspots show that some solar activity is in progress.

The Aurora—Its Probable Cause

Next, the Aurora. This is by no means an uncommon phenomenon in high northern latitudes, though it is rarely seen so far south as it was on January 25. Big sunspots are accompanied, as a rule, by Auroral displays, though this is not always the case. The Aurora, which is a sign that some great electrical disturbance is taking place in the upper atmosphere—and possibly in the Earth itself—may occur when there are no great shots on the Sun, or may not occur when there are. That of January 25, for example, happened not when the great sunspot group—the sixth largest recorded since these were first measured—was in the middle of the Sun's disk, but when it had almost passed out of view.

Nor is it true, as I have already mentioned, that an Auroral display wipes out all short-wave signals; it usually affects those coming from a northerly direction, though its effects may be much more widespread when it is visible in latitudes un-

And the Aurora? So far as we know, this is due to a bombardment of our atmosphere by charged particles shot out from the Sun. The Aurora itself is generally not less than some 60 miles above the Earth's surface, which corresponds fairly well with the height of the Heaviside Layer. It has, however, been observed at far greater heights.

Once we have banished the idea that visible sunspots are the immediate causes of magnetic storms or of Aurorae we can admit that such phenomena are most commonly brought to the notice of the listener at times of great sunspot activity. At a sunspot maximum or during the period shortly before or shortly after it is recorded, this activity is at its height. We are approaching a sunspot maximum now; when shall we reach the culminating point?

How Long Is a Sunspot Cycle?

There is a common belief that sunspot maxima recur regularly every eleven years, but this is by no means true, as you will see if you spend a few moments in examining the accompanying graph, which covers the sunspot cycles during the past hundred years. I use the term "sunspot cycle" with its usual connotation—the period that elapses between one maximum and the next.

No such cycle during this period has "W. A. Smart, M.A., D.Sc., F.R.A.S., Couch Adams Astronomer, Cambridge University, "The Sun, the Stars and the Universe" (p. 97).

(Continued on page 238)



Bliley Dealers 10¢

HEY FELLOWS! 6 BACK NUMBERS OF SHORT WAVE AND TELEVISION SENT ANYWHERE IN U.S. FOR 7

For a limited time only, and as long as they last, we will send you six back numbers of SHORT WAVE & TFLEVISION assorted, your choice, for 70 cents.

The usual price for six copies would be \$1.50, and most publishers charge a higher price for back numbers over one year old.

We can supply only the following back numbers: Dec., 1930; Feb., April, June, Sept., Oct., 1931; July, Aug., Oct., 1932; Jan., April, Oct., Nov., Dec., 1933; Jan., Feb., Mar., April, May., Aug., Sept., 1934; 1935—All issues except January, February and March: 1936—All issues: 1937—All issues: 1938—All issues to date.

If you do not specify copies, we will send assorted numbers to fill your order. Note, we cannot exchange the copies for ones that have been sent to you.

Every copy of SHORT WAVE & TELEVISION

contains information which you should have. Here

contains information which you should have. Here is a chance to get those copies.

As only a small supply of back numbers on hand, this offer will be withdrawn as soon as they have been sold.

We accept U. S. stamps, U. S. coin, or money order. Rush your order today.

			LEVISION New Yor		8-
Gentl are to	emen: 1 send me	enclose six ba	herewith	70c. for v	thich y SHO
WAVE	& TEL	EVISIO	N as fol	lovs:	*
Name .					
Address					
City				State	



The and N

SHORT WAVE COIL DATA BOOK

experimenter knows that the difference between a good and fradio ser is usually found in the construction of short-coils. Coil winding information is vitally important and in ewood book all "dope" appears. There's illustrations which the construction of the coils, dimensions, sizes of curves and observed the coils, dimensions, sizes of curves and allow the coils, dimensions, sizes of curves and allow the coils, dimensions, sizes of curves and allow the coils, together with many suitable circuits using these complete data on various types of transmitting circuits such as exciters and polifiers using the surface circuits are transmitting circuits such as

Contents Briefly Outlined Inductance Charts Coll Data for Inductance Charts Two Tube S-W Tuning, Inductance Charts & Coil Data for T. R. F. Reverse * One Tule Oscillodyne * Two Tube Bandspread Coil Data for T. R. F. Reverse * One Tule Oscillodyne * Two Tube Bandspread Trotter * 2. Winding, Coil--10. State Bandspread Trotter * 2. Winding, Coil--10. State Bandspread for the Ham * General Coverage Coils on Ribbed Forms Coil Data for Superiet or S-W Converter * Ultra S-W Coil Data for Superiet or S-W Converter * Ultra S-W Coil S-W Anderson S-W Superiets * Experimental Coil S-W Anderson S-W Superiets * Experimental Coil S-W Anderson S-W Superiets * S-W Superiets * S-W Anderson S-W And

PRICE 25c PREPAID

For a copy of this handy book, send 25c in U.S. Coin or stamps to

RADIO PUBLICATIONS 97 HUDSON STREET NEW YORK, N. Y.

ELEMENTARY MATHEMATICS

For the Technician and Craftsman CONTENTS OF BOOK

CONTENTS OF BOOK

I. ARITHMETIC: Addition, Multiplication. Division. II. Factoring and Cancellation, Fractions, Decimals, Percentages, Ratio, and Proportions. III. The Metric System. IV. How to Measure Surfaces and Capacity (Geometry). V. POWERS: Involution—ROOTS: Evolution. VI. Mathematics for the Manual and Technical Craftsman. Thereachter Courses Control of the nometer Conversions, Graphs or Curve-Plotting, Logarithms, Use of the Slide-Rule, VII. Special Mathematics for the Radio Techni-cian. VIII. Commercial Calculations. Shortcut Arithmetic, Interest, Discounts. IX. Weights and Measures,

POSTPAID

TECHNIFAX

Division SWT-838 558 W. Washington Blvd.

Chicago, Illinois

METAL SLIDE RULES! ch diameter metal slide rule case). Price, prepaid. 0. Equivalent scale length out 12 inches. Performs all regular slide rule combuta-i. Roots, logs. sines, etc. reed by collekes. Accurate, diameter metal. Special—scale divisions, easy read-equivalent scale length 20 inches. Price, with \$5.00. log. equivalent scale length about 20 inches. Price, with case. \$5.00. DATAPRINT CO., Lock Box 322a, Ramsey, N. J

Aurora, Sun-spots and Radio

(Continued from preceding page)

occupied exactly eleven years. Actually, it was not until 1843 that the existence of the cycles was suspected, and not for more than ten years after that was it accepted. The longest cycle of the past hundred years was that of 1870-1883, which extended over thirteen years and three months; the shortest, 1917-1927, was just nine years and eleven months. It is worth noting that this latter very short cycle (not the shortest on record, for that of 1829-1837 was of but seven years and five months if we can trust the observations of those days) immediately precedes the one that is now being completed.

The average for the eight complete cycles shown in the graph is eleven years and three months, which is exactly the duration of that between 1906 and 1917. The longest on record was the 1816-1829 cycle, which occupied thirteen years and five months

But there is some doubt whether what we call a complete cycle is really anything of the kind. Smart mentions that if the leading spot of each pair corresponds to a North Pole in one eleven-year cycle, the polarity is reversed in the next. He suggests that the complete cycle may be not eleven years and a bit, but 22–23 years.

Looking at the graph, we notice that the maximum-to-maximum cycles between 1837 and 1917 run: short—long—short—long—short—long—average. This suggests that there may well be something in this "double-cycle" theory. If so, we may now be in for a very slow rise from the minimum of 1933 to absolute maximum-or possibly for a longish period of great sunspot activity with no pronounced maximum peak—for the present still incomplete cycle follows the phenomenally short one of 1917–1927.

Many expected that the culminating point would occur towards the end of this year, but there are signs that we are still some way from it. It is agreed by astronomers that at times of sunspot maxima all main groups are found to be within 12-14 degrees of the solar equator. At minima they are seen in latitudes as much as 30 degrees north or south, but as a maximum approaches they move nearer and nearer to the Sun's equator. The recent great group was in latitude 19 degrees North: it was, therefore, some 5 degrees outside the "maximum zone." This suggests that the coming maximum may not be recorded this

At the same time it must not be overlooked that the rise from minimum to maximum is, as a rule, very much more rapid than the fall from maximum to minimum. During the period covered by the graph the fall averaged six years and eleven months; the rise, four years and four months. The last fall (1927-1933) occuand four pied but six years and three months. It may be, therefore, that the rise which we are experiencing will prove to be more than

My own prediction, made after a long study of the sunspot figures available, is that the approaching maximum is more likely to occur next year than this. Rather than a sharply-defined maximum point, I expect a long period of great solar activity, followed by a very slow fall to minimum. One must, though, bear in mind that the recorded observations of sunspot maxima and minima cover little more than a century out of the hundreds of millions of years during which they must have been taking place. It may be that the cycle now accepted is but one half, one quarter, one eighth, or some other unknown fraction of a real cycle.

In any event, we are assured of plenty of medium-wave, short-wave, and ultrashort wave adventures for a good many months to come.

When Holland Televises

(Continued from page 203)

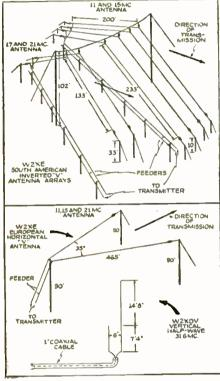
high-pressure mercury lamps, each of 1000 watts rating, can be attached wherever necessary. These lamps have a closed water-cooling system. During transport the studio set-up as well as the camera and the aerials can be carried in the transmitter car. All sensitive parts of the installation spring-supported, so that they may withstand jarring.

The whole apparatus is fed with alternating current; no generators or batteries need thus be transported to supply the necessary electrical energy, which must be taken from the *local* mains. The whole thus forms a complete low-powered television transmitting station. In giving demonstrations several receivers may be set up in the neighborhood in order to exhibit the pic-ture received "through the ether"; there is, however, the possibility of transmitting the picture by means of a cable directly to several demonstration receivers, in case local conditions make the use of a radio link impossible.

W2XDV-Pioneer High-Frequency Broadcaster

(Continued from page 205)

announce to the program circuit and from the audio to the radio monitor circuit. The audio rack contains the class "B" modulator, the driver amplifier, and the monitor amplifier, together with associated power supplies and control relays. The radiofrequency section is composed of the 802 crystal oscillator, the 304-B tripler, the 304-B doubler, and the 304-B modulated final class "C" amplifier, together with associated power supplies and control re-



Directive aerials for South America and Europe at the C.B.S. short wave station W2XE, Wayne, N. J.

lays. An r-f monitor rectifier is also mounted in the radio-frequency section. The output of the modulated final amplifier is fed by means of a 1-inch coaxial transmission line approximately 50 feet long to the base of the quarter-wave matching secthe base of the quarter-wave matching section, which transfers the power into a half-wave vertical antenna. This antenna, approximately 14 feet, 8 inches in length, is mounted on top of the water-tank pent house at the highest point on the building, 275 feet above the ground level.

As is the case with all experimental high-frequency broadcast stations, W2XDV is licensed for the purpose of investigating the transmission characteristics of these

the transmission characteristics of these frequencies, particularly with regard to their suitability for a broadcast service. Much valuable information has been obtained through the effort of these investigations. A thorough knowledge of the conditions to be encountered will eventually lead to the full utilization of this new range of frequencies, which will result in another contribution of science to the everyday interest, convenience and necessity of the general

Purpose of "High-Frequency" Broadcaster

In connection with these investigations, each licensee of an experimental highfrequency broadcast station is required by

the terms_of his license to submit to the Federal Communications Commission an annual report of the program of research and development conducted during the current license period.

These studies include data taken in field surveys on the signal strength and signalto-noise ratios observed in the surrounding area, as well as data on technical developments in equipment. The frequency broadcast stations in the higher frequency groups are engaged in the development of a community, or short-range local broadcast service. The primary service area, in fact the only effective service area, of this type of transmission is based upon direct line-of-sight transmission and is thus a function of the height of the transmitting and receiving antennas. This must not be construed to mean that small obstructions in the line of transmission will make reception of high-frequency broadcasts impractical, but it does mean that normal transmission much beyond the effective horizon will be rapidly attenuated. For average conditions, this range may be considered to be approximately 20 miles, although for exceptional antenna heights or very high power transmissions, the range

may be considerably greater.

Since the received signal strength is directly proportional to the receiving antenna height for reception at these high frequencies, it should be evident that much more importance must be placed upon receiving antenna installations, if the full possibili-ties of reception at these frequencies are to be realized. The advantages to be gained by locating high-frequency receiving an-tennas above roof-level and at sites well removed from street traffic are three-fold. First, a much stronger field strength is generally available; second, a high order of reduction in noise-voltage pickup is to be expected; and third, a higher stability in field strength is accomplished, due to the reduced possibility of reflection phenomena caused by moving objects such as automobiles.

Station Heard Across Atlantic!

As contrasted to the effective service area for which these very high frequencies are best suited, mention should be made of occasional long-distance reception possible at these frequencies. Long-distance transmissions occur when unusual conditions of ionization in the upper atmosphere exist. Such conditions of the ionosphere follow the trend of the eleven-year-sun-spot cycle. Under conditions of abnormal sun-spot activity, the lowest layer of the ionosphere provides short periods of sky-wave transmission even at frequencies as high as 60 megacycles. During the past year, as the sun-spot cycle has been approaching a maxima. W2XDV has received a number of reports of long-distance reception, including reports from Michigan, California, Nova Scotia, Quebec and Ireland! During this same period, W9XHW, Minneapolis, Minnesota, which is also a 50-watt experimental high-frequency broadcast station, operated on 31.6 mc. (9.49 meters) by the Columbia Broadcasting System, has ceived long-distance reports from Ireland, Scotland, Germany, and Australia.*

*However, the occurrence of conditions favorable to long-distance transmission is believed to be so infrequent that little interference will result to the reception of ineal stations, even when high-frequency broadcast assignments are duplicated at comparatively short geographical intervals.

S-W FANS and HAMS alike will find many valuable articles in the Sept.



Actually Sets You Up For a PROFITABLE BUSINESS

Be your own Boss! Get into the fast moving Radio in-dusiry. If you are an am-bitious fellow, I can train you for a good paying ful! time or part time lob it will be a supplied to the training the distinctly new and different.





Sprayberry Training not only covers thoroughly all phase and branches of Radio . . . it equips you for an actual start in business. I show you how to get how the start of the

BIG PROFESSIONAL OUTFIT GIVEN Consists of All-Wave, All-Purpose Analyser, Rider Man-uals (7.076 pages), Tool Mit, Electric Eye Outlit, Ex-perimental Apparatus. THE SPRAYBERRY COURSE IS SOLD UNDER AN IRON-CLAD MONEY-BACK AGREEMENT. "Ain H. Lanole, Northbridge, Mass., writes: "Since enrolling I have cleared a net profit of more than \$150, in spare time slonely, I cannot understand how you give se much dope for so little money."

SPECIAL SERVICEMAN'S COURSE



Please send me FREE copy of Age

City State State



Only \$1.25 for a complete set of practical, widely used mathematical tables containing four and five place logarithms, squares, cubes, roots of numbers, differentials, integrals, algebraic and trigonometric formulae, trigonometric functions and their logarithms, interest tables, areas and circumferences of circles, and many others. Convenient pocket size, 5½ by 7¾ inches, \$20 pages bound in flexible Fabrikoid. For students, teachers, engineers, draftsmen and others. Moneyback guarantee.

CHEMICAL RUBBER PUBLISHING CO. 1934 W. 112th St., Cleveland, Ohio

NATIONAL NC-100A AND NC-100XA

THESE new models are the time-proven NC-100 receivers, with mechanical improvements. The latest features include a new direct reading dial, calibrated in Megacycles, with band pointer; an "S" meter instead of a "Magic eye" and a larger cabinet of new design. These teatures can be added to older models at \$25.00 net.

NC-101X receivers now have an "S" meter as standard equipment, instead of the "Magic eye." at no increase in price.

963 LIBERTY AVE. 30 TWELFTH ST. WHEELING, W. VA. PITTSBURGH, PA, WHEE

You need our 1938 Catalog It illustrates and describes our complete

RACKS . PANELS . CABINETS

Write for your Free Copy Today!
PAR-METAL PRODUCTS CORP. 3529 41st St., Long Island City.

AMERICA'S MOST POPULAR RADIO BOOKS

We herewith Present a selected collection of recent important radio books. We have selected these volumes because they represent the foremost radio books of their kind in print today, We publish no catalog. Order direct from this page. Prompt shipments will be made to you. Remit by money order or certified check. Register alf letters containing cash.

RADID ENGINEERING HAND BOOK 850 pages. Jatest PRACTICAL TELEVISION.	\$4.90
223 pages, 127 Illus	\$3.69
ELEMENTS OF RADIO MUNICATION, 286 pages, 241 illus.	\$2.98
PADIO PHYSICS COURSI 992 pages, 510 illus.	\$4.00
THE RADIO AMAT HANDBOOK, 448 pages, 126 illus.	·
MODERN RADIO ESSEN ever 200 pages, and ever 100 illus.	\$1.95
FOUNDATIONS OF RAUTO 246 pages, 145 films.	\$2.47
PHOTOCELLS AND THE! PLICATION, 332 pages, 180 iffus.	\$2.88
ELECTRONICS, 134 pages, (
*******	1.00
000 11100	53.46
100 titus. (*) epaid	2.69
MODERN RACIO SERV 1300 pages, over 700 Hius.	00 1
FIELD SERVICE DATA ANSWER BOOK, 436 pages	2.50
Both Books	6.00
DRAKE'S CYCLOPEDIA RADIO AND ELECTRONIC pages, 1178 illus.	0F 8. 1050 4.88

FUNDAMENTALS OF RADIO. 426 pages, illustrated, Prepaid \$3.46 HOW TO PASS RADIO LICENSE
HOW TO PASS RADIO LICENSE EXAMINATIONS, 1938 Edition, 201 pages, \$2.00 Hustrated
REPAIRING 444 TOOM OF
THEURY OF VACUUM TUBE CIRCUITS, 228 pages, 228 \$3.00
PRINCIPLES OF RADIO COM- MUNICATION, 988 pages, Profusely Illus. \$7.35 RADIO ENGINEERING, \$5.50
RADIO ENGINEERING, \$5.50
EXPERIMENTAL RADIO ENGINEERING, 346 pages, \$3.46
AND ANSWERS. 427 \$2.50
DFFCIAL RADIO SERVICE HANDIBODK, over 1,000 Pages. over 1,000 illus. \$3.92
OFFICIAL SHORT-WAVE RADIO
tions. Vol. 1 (1934) \$2.00 Prepaid \$2.00 Vol. 2 (1935) \$2.50
OFFICIAL RADIO SERVICE MANUAL. Volume 4. 2.000 illus., over 400 pages \$3.43
OFFICIAL RADIO SERVICE MANUAL, Volume 5, ever 3,000 illus., ever 1,000 pages, \$6.86
OFFICIAL RADIO SERVICE MANUAL. Volume 8, pages, ever 2,500 ilius. \$6.86

RADIO PUBLICATIONS, 97 HUDSON ST., NEW YORK, N. Y.

HUDSON SPECIALTIES COMPANY . 40T West Broadway . New York, N. Y.

15 HANDY-POCKET-SIZE RADIO BOOKS

Here are 15 up-to-date books on radio and air conditioning. Modern in every sense. ALL BOOKS UNI-FORM—they contain 64 pages; 50 to 120 illustrations. All books written by well-known authors. Order by

- 2. MODERN VACUUM TUBES
- 3. THE SUPERHETERODYNE BOOK
- 5. HOW TO BECOME A SERV-
- 6. BRINGING ELECTRIC SETS
- 8. RADID QUESTIONS AND AN-
- 9. AUTOMOBILE RADIO AND SERVICING
- 10. HOME RECORDING AND ALL
- 12. PUBLIC ADDRESS INSTAL-LATION AND SERVICE
- 13. ABC OF AIR CONDITIONING
- 14. POCKET RADIO GUIDE
- 15. ABC OF REFRIGERATION
- 16. PRACTICAL RADIO CIRCUITS 17. SERVICING WITH SET AN-ALYZERS
- IB. POINT-TO-POINT ANCE ANALYSIS RESIST-
- 19. PRACTICAL RADIO KINKS AND SHORT CUTS

PRICE PREPAID EACH BOOK 50c

HOW TO ORDER

C.O.B. orders. Our prices are:

as shown. Some of the books
it prepaid (in U.S. only),
see that are not thus listed
shipped collect if sufficient
tage is not sent. Add 7%
price for pastage.

Audio Amplifier and Power-Supply

(Continued from page 231)

substituted for the second filter choke. No output transformer was included in the amplifier, since most speakers have transformers mounted directly on them. A 7000 ohm transformer must be used for a proper match between the 6N6G and speaker voice

The five-prong socket furnishes power to the receiver. 6.3 volts is supplied for the heaters besides the plate voltages. By means of the slider on the 20,000 ohm, 50-watt resistor, any desired voltage may be obtained. If necessary, several different voltages are supplied for the plate of the plate ages may be had merely by using additional sliders on the adjustable resistor. Each tap should be by-passed by at least a one-half or one mf. condenser. If more than two voltages are required, a socket with a larger number of contacts will be necessary

As with all types of audio equipment, the amplifier chassis should be connected to a good ground. This will prevent the amplifier from oscillating and result in no hum being evident.

I.R.C. (Resistors)

1-0.1 meg., ½ watt
1-0.25 meg., ½ watt
1-2.25 meg., ½ watt
1-2 megohm, ½ watt
1-20,000 ohm. 50-watt adjustable
1-1 meg. fader control
1-0.5 meg., tone control

CORNELL-DUBILIER (Condensers)

2—.1-mf., 400 v. paper Dwarf Tiger 2—.5-mf., 400 v. paper Dwarf Tiger 1—.05-mf., 400 v. paper Dwarf Tiger 3—16 mf., 450 v. electrolytic, type JR

MEISSNER

3-Octal sockets

STANCOR (Transformers)

1—Power transformer, type P-5059 1—choke, 25 henries, 140 ma., type C-1421 1—choke, 30 henries, 80 ma., type C-1420

RAYTHEON

1-6J7 tube 1-6N6G tube 1-5X4G tube

CINAUDAGRAPH (Speaker)

1—8" speaker, type EZ-8-10, with universal output transformer

1—5-prong socket
1—4-prong socket
1—1-prong socket
1—Double fuse mounting
1—SPST toggle switch
2—Phone jacks
2—Dial plates
2—Knobs

KORROL

I-6" x 14" x 3" black krinkle steel chassis

Taking the Country by Storm-RADIO-CRAFT

This minicam, popularly priced at \$3.98, is comparable to others selling at a much higher cost. It takes 16 pictures, either instantaneous or time expoures. Equipped with Wollensak 50 mm. strong lens, speed shutter and accurate "ppy glass" view-flader, Fixed focus guarantees sharp pictures 1% 21% inches. Enlarges with clarity up to 8x10 inches. Has special compartment to carry extra film roll and tripod socket for moenting. Uses economical Kodak 127 or Agia AN film in color or black and white. Housing built of unbreakable Bakelite-Composition, Camera weighs only 9 ounces, measures 5' long x 3' high x 2\% wide. Easy to operate and extremely la-expensive to use.

Action! Thrills! Sights! Fun! —

In Every CANDID CAMERA Shot!

The country's new craze—CANDID CAMERA Shooting. Everyone from north to south—east to west is using a minicam. Anywhere you go—day or night—under any conditions, there're thrills taking CANDID CAMERA pictures. In a flash you catch your subject—a popular golfer, a screen or radio star, a ball player, your children, an action scene—anything you want.

RADIO-CBAFT is devoted to all phases of radio-servicing. set construction. electronics facsimile, etc. Brins; you short-cuts that lead you out of difficult problems. Features such departments as—Latest in Radio-New Tubes—International Radio Review—Data Sheets—Television—Operating Notes—plus many additional departments. Edited by HUGO GERNSBACK.

Over 175 Illustrations in Each Issue! SPECIAL OFFERI-FREE copy of the 1938
RADIO REFERENCE ANNUAL—s valuable 64page book—with Seven Months Subscription to
RADIO-CRAFT for \$1.00.

RADIO-CRAFT 99T HUDSON ST. NEW YORK, N. Y.

Reception on 2-Meters

Shipped POST-PAID anywhere in U.S.A. with guarantee of safe de-livery

(Continued from page 206)

effect, and in fact a similar flutter was noticed coincident with the passing of an airplane, and there were occasions during the test when the field dropped out com-

pletely for a few seconds.

Some of the test curves showed that the fading was least around the midday period from 10-4 o'clock. Most fading of large amplitude occurred during the evening and early morning hours. Theoretical formulas, which have been verified experimentally, are available and these-together with some of the curves shown in the article which appeared in the March 1938 issue of the Bell Laboratorics Record—make it possible to calculate the average field strength and the power required to maintain this field.

Here's Your Button



Please note that you can order your button at once—Short Wave League supplies it at cost, the price, including the mailing, being 35 cents. A solid gold button is furnished for \$2.00 prepaid. Address all communications to SHORT WAVE LEAGUE, 99-101 Hudson St., New York.



Please say you saw it in SHORT WAVE & TELEVISION

A Modern 35-Watt Exciter

(Continued from page 233)

the tuning procedure is carried out as outlined above. In order to obtain the maximum output, the 5,000 ohm buffer bias resistor would have to be readjusted; this. however, is unnecessary as there is plenty of excitation for the RK-39, either on the fundamental or when doubling.

No provision has been made for antenna

tuning. The author has been using a singlewire fed matched-impedance antenna for 20 meter C.W. work, the feeder being clipped directly to the amplifier tank coil as shown in the photograph. When using this type of antenna, always insert a good quality mica blocking condenser of about .002 mf. or larger to keep the high d.c. voltage off the feeder line; even 400 volts can be fatal, so be careful when making changes or adjustments with the power turned on.

The author would be interested in hearing from those who build this little excitertransmitter and to learn of the results obtained with it, especially on 10 meters. If a reply is desired, enclose a stamped and self-addressed envelope. Address him in care of this magazine.

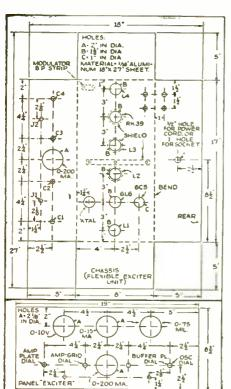
List of Parts, Exciter

HAMMARLUND

C1-140 mmf. tuning condenser, MC-140-M C2-140 mmf. tuning condenser, MC-140-M C3-140 mmf. tuning condenser, MC-140-M C4-70 mmf. tuning condenser, idouble-spaced. MCD-35-MX, with the two sections connected

MCD-35-MX, with the two sections connected in parallel, C10—"Air-padding condenser," 100 mmf. APC-100 L1—Oscillator coil, see text and coil table L2—Doubler plate coil, see text and coil table L3—Amplifier grid coil, see text and coil table L4—Amplifier plate coil, see text and coil table L4—Amplifier plate coil, see text and coil table RFC—R. F. chokes, 2.5 mh. receiving type, CH-X4—Isolantite sockets, six-prongs, S-6
1—Isolantite socket, eight-prong, cotal. S-8
1—Isolantite or bakelite socket, spring mounting type, 8 prong

type, 8 prong
-Removable coil shields, CS-3



Above-details of chassis and panel for exciter unit.

for August, 1938

C5-Mica condenser, 0.006 mf.

C5—Mica condenser, 0.006 mf.
C6—Paper tubular condenser, 0.05 mf., 600 volts
C7—Paper tubular condenser, 0.05 mf., 600 volts
C8—Mica condenser, 0.006 mf.
C9—Mica condenser, 0.005 mf.
C11—Mica condenser, 0.005 mf.
C12—Paper tubular condenser, 0.05 mf., 600 volts
C13—Paper tubular condenser, 0.05 mf., 600 volts
C14—Mica condenser, 0.006 mf.
C16—Electrolytic condenser, 16 mf., 450 volts*

R1—Fixed resistor, 100.000 ohms, 1 watt R2—Adjustable wire-wound resistor, 5,000 ohms,

R3-Wire-wound resistor, 15,000 olinis, 25 watts R4-Non-inductive wire-wound resistor, 5 watts

(see text)

R5—Wire-wound resistor, 400 ohms, 50 watts

R6—Wire-wound resistor, 15.000 ohms, 25 watts

L5—Coupling or "link" coil, see coil table

J1-J2—Closed-circuit jacks (see text)

TRIPLETT

1—0-10 A.C. voltmeter (optional), model 231 1—0-75 D.C. milliammeter, model 221 1—0-15 D.C. milliammeter, model 221 1—0-200 D.C. milliammeter, model 221

BLILEY

1--Crystal (see text)

NATIONAL

4-156" dials

RAYTHEON

RK-39, 6L6 and 6C5 tubes

MISCELLANEOUS

3— Feed-through insulators, 5%" size
2—Feed-through insulators. 7%" size
1—Power cable, heavy-duty, 5-wire
1—17 x 8 x 5 inch chassis and 8½ x 19 panel (see text and figs. 1 and 2)
Miscellaneous machine screws, hook-up wire,

solder, etc.
*Used only if RK-39 is modulated.

Power Unit

STANCOR

1—P-4022 filament transformer, 5 v. at 6 amp, and 6.3 v. at 6 amp.
1—P-4024 plate transformer, 400 v., 300 ma.
1—C-1402 swinging choke, 8-30 henries, 250 ma.
1—C-1412 filter choke, 15 henries, 250 ma.

4-Heavy-duty wet electrolytic condensers, 8 mf.

RAYTHEON

1--Type 83 or 83V tube

HAMMARLUND

-Isolantite socket, four-prongs, spring mounting type

1-Voltage-divider resistor, 20,000 ohms, 75 watts

MISCELLANEOUS

1—Standard 8¾ x 19 inch steel panel 1—10 x 17 x 3 inch steel chassis 2—Toggle switches, S.P.S.T. Power cord, machine screws, etc.

Coil Data

	t mamma	(Danilian		
Band	Turns			
Meters	on L1	L.2	I.3	L4
160	55*1	5.5	5.5	55
80	28	28	28	28
40	28	18	18	18
20	28	6	6	6
10	15*2	214	23/4	216

*(1) Using 160 meter crystal; (2) using 40 meter crystal. All coils are Hammarlund "XP-53" receiving type with part of the turns removed. The link coils L5 between the amplifier tank and the antenna circuit and between the 6L6 and RK-39 stages (if link-coupling is used) would consist of 4 turns each wound about ¼ inch from the "cold" end of each coil.

CORRECTION NOTICE

Through an error, a credit for condensers was omitted in the list of parts for the "W8KPX" Beginner's Transmitter on page 185 of the July issue. Credit for the four wet electrolytic condensers, 8 mf., 600 volts each, should have been given to the Solar Manufacturing Corporation.



FRIEND of the HAM OPERATOR!

Every BUD research man is a short wave fiend . . . eats it, sleeps it, experiments and perfects it!

That's why BUD Radio Parts are

always a step ahead, always FOR LESS."

Your problems are BUD S problems. Here are several BUD parts taken at ran-dom. Every one is depend-able. Use BUD parts for Q5-R9+ Reports.





Send for YOUR copy of the new 60 - page BUD Amateur Station Log and Data Book, - NOW only 10c

BUD RADIO, INC. CLEVELAND, OHIO

PHONOGRAPH RECOR

12 Decca, Bluebird or Vocalion Records, \$1. 8 Victor, Columbia or Brunswick Records, \$1.

Each record is the standard 10" and plays both sides.

Hot dance numbers, vocal instrumental waltzes old timers cowboy, hill billy, etc.

All popular artists. Hu while they last. No. C.O.D.

Send For Our Giant Summer Catalogue

UNITED RADIO CO. 58-P MARKET ST.

SMALL BUSINESS of YOUR OWN

Men and women don't waste your life staving for others. Get a copy of a SMALL BUSINESS OF YOUR OWN by W. A. Brooks, a 150 page book containing 1000 practical plans on how to start a profitable business in spare time without capital investment. Send \$1 for this gold mine of practical information. Money back guaranteed. Dept. SW. UNIVERSITY PRESS. 305 E. 45th 8t. N. Y. C.

CHASSIS — CABINETS PANELS & CANS

STANDARD SIZES ON HAND SPECIAL SIZES MADE TO ORDER KORROL RAOIO PRODUCTS CO.

350 Greenwich St. New York City

> The RADIO How would you like to save up to 50% on Nationally advertised Radios, such as Strom berg Carlson Philos RCA, Zenth, G E etc., etc., for home, farm and auto, over 400 models to choose from Also hundreds of electric appliance items for the home. Write today for the new 1938 giant catalog PREE.



MODELL'S Dopt, coCorflandt St., M.Y.C.

The Hogan Facsimile System

(Continued from page 211)

paper should be fed from a continuous roll, rather than used in sheets which would have to be individually placed upon an easel or around a drum. The advantages of the continuous feed, both at transmitter and receiver, are self-evident.

2 Images on I Receiver

At the transmitter there are two forms of pick-up, or scanner, used interchangeably. One type resembles the conventional drum scanner, around whose cylinder is wrapped a paper sheet carrying the text or illustrations to be transmitted. The drum scanners are used in pairs, the second one usually being reloaded for a coming program during the time that the first one is actually being used for transmission. However, the two drum scanners may be used simultaneously, each one transmitting a different program on the same channel, with only a single radio transmitter. In such dual-program operation, any home user of a Hogan facsimile may reproduce whichever of the two programs he desires, or, if he has two recorders, he may reproduce both programs at the same time—and with only a single radio receiving set.

The second form of transmitting scanner takes the copy to be transmitted as a continuous strip of paper 8½ inches wide.

How Picture Reproducer Works

The reproducer is a compact and simple device for attachment to any home radio receiver or for incorporation within the cabinet of a special facsimile set. The user loads it with a carton containing a roll of

electro-sensitive paper, threading the dry leading end of the roll through the reproducer, much as a sheet of paper is inserted into a typewriter or a film placed in a camera.

After the paper has been turned into place by means of the typewriter knob on the right side of the reproducer, the user turns on his radio set and tunes to the facsimile broadcasting station, just as he would tune to a sound broadcasting station. He can adjust his tuning and volume controls either by listening to the facsimile signals (which usually sound like "peep-scratch, peep-scratch, peep-scratch, peep-scratch, peep-scratch, peep-scratch, peep-scratch, or by watching his facsimile reproducer at the visible marking point, or by means of a tuning-meter or magic eye on his receiver. That is all he has to do, for the act of turning on his receiver also starts his facsimile recorder.

The first ten or twenty strokes of the recording pen may be consumed in the automatic process of "framing" or centering the picture or text. The receiving machine does this all by itself, and thereafter remains in frame and in synchronism as long as it is in operation. The automatic centering system, which prevents the machine from showing only part of a picture, off center either to the left or to the right, has been designed so that it cannot be disturbed by static, interference or electrical noises so as to throw the picture off center.

Recording Always Visible

The finished copy is visible from the instant it is recorded until it is fed out of the

top of the reproducer as a dry, continuous strip of paper 7 inches in width. A tear-off edge is provided so that individual pictures or text units may conveniently be cut from the strip, if desired, as they are finished. The width of the pictures and text lines is 6 inches, and the paper feeds at the rate of one inch per minute, so that 6 square inches of copy or 7 square inches of paper are delivered each minute. The copy is reproduced in successive lines spaced by 1/100 of an inch, center to center, and slightly more than 1/100 of an inch wide, so that the lines overlap enough to give the appearance of smooth, unbroken text or picture reproduction. The precision of operation is sufficiently high to give clear reproduction of newsprint in small type, of even the 6point size occasionally used. Any larger type is easily readable, and text is transmitted at speeds to and beyond 100 words per minute.

When this facsimile system is used in territories where power-line synchronism is available, the transmitter and receivers are kept in step by the use of synchronous motors. These provide the simplest reliable means of synchronizing. However, in point-to-point services over long distances, or in broadcasting to airplanes or to homes in direct-current or non-synchronous districts, the synchronous motors cannot be used. To meet such special conditions, the Hogan laboratories have developed a simplified type of automatic independent synchronizing system. This has been used successfully in service demonstrations of the picture transmission system between New York and San Francisco.

FREE

The World's Smallest, Handiest Candid Camera with a One-Year's Subscription to Short Wave and Television.



The illustration above shows the actual size of the CANDID CAMERA.

Just think of it—you can get absolutely FREE—the smallest CANDID CAMERA ever made. It actually fits into your vest pocket. This powerful midget camera takes snapshots or time exposures that will astonish you. They're clear, sharp, interesting, and make excellent enlargements.



The illustration above shows the construction of the handy CANDID CAMERA offered to you with your subscription to SHORT WAVE AND TELEVISION.

LOOK AT THESE FEATURES!

- Made of light, durable, unbreakable metal alloy.
- Fits into your vest pocket.
- Equipped with Wollensak meniscus lens, highly ground and polished.
- Scientifically correct adjusted for time-exposures, also snapshots —shutter locks when not in use.
- Pictures have depth, clarity and sharpness. Make fine enlargements.

S H 99	ORT W	AVE A	ND New	TELEV York.	ISION,	Dept.	SWT-838

Gentlemen: Enclosed you will find my remittance of \$2.50 for which enter my subscription to SHORT WAVE AND TELEVISION for One Year (12 issues). Send me promptly, absolutely PREE and POSTPAID, my CANDID CAMERA. (CANADA AND FOREIGN \$3.15.)

O I enclose herewith.....for.....film rolls at ten cents each O NEW SUBSCRIBER O EXTEND PRESENT SUBSCRIPTION

City State

Send remittance by check or money order. Register letter if you send cash or unused U. S. Postage Stamps.

Easy and economical to operate—uses Chrome-type roll film of 8 exposures. Film rolls cost only 10c each.

Send your subscription today to SHORT WAVE AND TELEVISION for One Year (12 issues) and receive absolutely free one of these truly remarkable cameras. New subscribers are accepted or you may extend your present subscription for another twelve months under this offer. Mail your remittance of \$2.50 to the publishers of SHORT WAVE AND TELEVISION today. (CANADA AND FOREIGN \$3.15.) You will promptly receive your FREE CANDID CAMERA by return mail, sent POSTPAID. Film rolls available at the same time at ten cents each.

SHORT WAVE AND TELEVISION STREET NEW YORK, N.Y.

Television for the Beginner

(Continued from page 217)

slow-acting selenium cells were the only ones available at the time), and only the simplest and crudest sort of figures (really shadowgraphs) could be reproduced at the far end of the circuit. In some of these early television experiments the translating units at the receiver were simply small electric lamos.

Figs. 2 and 3 show how the modern light-sensitive unit known as a photo-clectric cell makes it possible to transmit different gradations of light and shadow electrically over a wire or radio circuit. There are different types of photo-cells, a number of which are self-generating; that is when a light is flashed on the cell, the photo-chemical effect is such that an electric current is produced and this effect can be read directly on a meter as shown in fig. 2

Another elementary stage in the story of television is that shown in fig. 3, where variations in the degree of light flashed on the photo-electric cell are passed through an amplifier, and these amplified currents caused to produce variations of light in a neon lamp. Up until the advent of the cathode-ray television system at present in vogue, the neon lamp was very useful as it worked sufficiently fast to permit its use in high-speed scanning, which was not the case with filament type lamps. The neon bulb merely has two insulated wires projecting into a glass bulb containing neon gas.

What is Scanning?

At this point we come to the subject of scanning, the bugaboo of many purists in television research who believe that our physicists should be able to provide us with instantaneous transmission, without having to scan an object line by line. We have seen from the foregoing discussion that if we were to have an image pick-up unit provided with 200 cells in a row and 200 rows, that we would have to have 40,000 wires connecting the 40,000 light cells with a similar number of lamps at the image reproducing end of the circuit. Keep in mind that today we are scanning with 441 lines and we are only now reproducing a fairly respectable image, so far as the fidelity of detail is concerned. Multiply 400 x 400 and we find that 160,000 wires or short-wave frequency channels would have to be utilized for the instantaneous transmission of an image, if scanning was not to be resorted to.

Now glance at fig. 5, and we see that if we could scan the image subdivisions, such as or points, 1, 2, 3, 4, etc., fast enough so that the eye could not detect it, in the end we would obtain the same effect as if we had provided the immense number of wires required for instantaneous transmission of the image. This is a clever subterfuge of our television engineers and the first attempts at rapidly scanning an image in this fashion were made by Nipkow. He did not attempt electrical scanning, but he provided a means of optically scanning the image by means of a whirling disc containing a spiral of holes as shown in fig 5. A study of this picture shows that as the number 1 hole on the disc moves across the image, it will describe a path covering the top part of the forehead. Next, as the disc continues to rotate, No. 2 hole scans a second path just below path No. 1. Likewise the 3rd hole will scan another path which might take in the eyes, etc. The number of holes in the disc determines the fidelity of the reproduced image.

Some of the early experiments with scanning discs by Baird and others employed as low as 24 holes, but this gives a coarse reproduction, lacking in the finer details. Later 40 hole scanning was tried and then we had 60 hole discs. A disc containing as high as 100 holes was tried out by the Bell Laboratories, ten years ago, and a very excellent image was reproduced. However. there was always a lack of fine detail and television engineers continuously stepped up the number of lines by which the image was scanned, until it has finally reached 441 lines; 800 lines and more have been predicted for the future.

If you examine any reproduction of a photograph in this magazine with a magnifying glass, you will find that the picture is made up of a series of dots of different sizes. A similar effect takes place in the scanning of a television image, whether it is by means of a rapidly revolving scanning disc or one of the new cathode-ray scanning

Scanning Devices Must Be Synchronized

It goes without question, of course, that the scanning device used at the transmitter must be synchronized or maintained in perfect step at all times with the scanning device used at the receiver. If scanning discs containing a spiral of holes, of the same number at both the transmitter and receiver are employed, then the discs have to be driven by synchronous motors which will rotate them at exactly the same number of revolutions per minute.

Referring to fig. 6, we see a simple circuit for television by means of a scanning disc. The person or object whose image is to be transmitted by television is illuminated by one or more powerful lamps, and the re-flected light rays pass through the openings in the scanning disc onto a light-sensitive device, such as a photo-electric cell. The light pulsations are transformed into varying electric currents and these pass through an amplifier of several stages and finally arrive at the receiving station. Here the impulses may have to be amplified again, and the fluctuating electric currents corresponding to the light variations at the transmitter are, for example, fed into a neon lamp. In front of the neon tube we place a scanning disc containing the same number of holes as the one at the transmitter. If we look at the neon lamp through this whirling disc and its spiral of holes, the face of the person in front of the transmitter will be seen. The size of the reproduced image will depend, of course, upon the dimensions of the neon tube and the diameter of the scanning disc. The bigger the tube and the disc, the larger the reproduced image. The fidelity or fineness of detail is dependent upon the number of holes in the disc.

Note the method of picking up the image of a person's face at the transmitter in fig. 6A: at B a second method of picking up the image at the transmitter is shown; this one was widely used a few years ago by leading experimenters. Here a powerful source of light, such as an arc, is mounted behind the scanning disc, and with suitable lenses a beam of light is projected onto the face of a person sitting in front of the large photo-electric cells at P. The light rays reflected from the face are prejected onto these photo-electric cells (or light-sensitive cells), and the resultant electric currents are fed to an amplifier and then passed on to the receiver.

Fig. 7 shows the elementary action taking place in a cathode-ray tube; if a magnet is placed near the tube in which a cathode ray is projected on a (Continued on page 244)

My Creed . .

To thnance all my time sales myself so that I can sell all receivers, transmitters, and harts to you on terms arranged to sult you with less interest

TO take your equipment in trade at a fair value. TO allow you to try any receiver for ten days without obligation and to cooperate with you in every way I can to see that you are entirely satisfied.

Compare Bob Henry's Terms with Others

Model and		Down Pay-	12 Mo. Pay
Receiver	l'rlee	ment	
The New NCI00A	120.00	\$24.00	\$8.48
NC80X and NC81X	99.00	19.80	6.99
Improved NCI0IX	129.00	25.80	9.11
The New RME-69	141.03	28.20	9.98
Breting 14AX	. 99.00	19.80	6.99
The NEW Sky Buddy .	. 29.50	5.90	2.08
Sky Champion	. 49.50	9.90	3.49
Sky Challenger II	. 77.00	15.40	5.44
Super Skyrider	. 99,00	19.80	6.99

Also Super Pro, HRO, PRIS, Breting 9, Sargents, others.

Similar terms on Harvey, RCA, RME, Temco transmitters and National, Progressive, Utah, Stancor, All Star kits.

All orders and inquiries attended to by Bob Henry, W9ARA; an active amateur for four-teen years; graduate E.E. from M.I.T.; owner of Henry Radio Shop selling short wave supplies for ten years. Your inquiries invited.

HENRY RADIO SHOP

211 North Main Street Butler, Missouri

THE SECRETS OF CARTOONING is a fascinating book for amschematical processing the statement of clementary art, illustrated with over 300 humocrous drawings by the author. Chuck Thorndite. The unique method of instructing is amazingly simple. You can learn to draw a head, express amusement, anger, surprise, action. These are a few of the features contained in the ten practical leasons other chapters explain comies, sports, advertising and various types of cartooning. Book measures 8¼ x 11 inches, printed on heavy stock. Special timely offer, \$1.00 POSTPAID.

ANOTHER BOOK FOR ADVANCED CARTOONISTS

THE ART OF CARTOONING —a companion to "SECRETS of CARTOONIST of specialized teasons covering the meds of thousands of cartoonists who answers to be found in the text, has added great value to THE ART OF CARTOONING. Book measures 8¼ x 11 inches—hundreds of illustrations. When ordering, mention mans of book, and send your remittence by check, and demaps or money order for ONE DOLLAR PER BOOK. Register letter if you send cash or currency.

/hen ordering, mention n amps or money order fo ind cash or currency. ADIO PUBLICATIONS

Ä.

NEW YORK,

PUBLICATIONS

Offers Many

RTOONING

for August, 1938

RADIO INSTRUCTION

ANYONE can LEARN CODE the **CANDLER WAY**

SHORTCUT THOSE TEDIOUS HOURS OF UNDIRECTED PRACTISE!

Like thousands upon thousands of others, after a few weeks of Candler Training, you'll find you've made more progress than you did with months of undirected practice. With Candler Training, you start with the correct fundamentals. You learn to read words, even sentences, as easily as

to read words, even sentences, as easily as you read print—without scious effort. And you'll be able to send with that casily read, rhythmic speed you hear when a Candler Trained operator gets on the air. Ask any skilled operator about Candler Training. Send for FREE "Book of Facts," today, and read what Candler Training did for former Candler students. You'll enjoy reading the Book of Facts, with all its interesting code tips. Send for it today!



CANDLER SYSTEM CO. Dept. S-8, Asheville, North Carolina, U.S.A.

LEARN CODE RIGHT

It's easy and practical to learn or improve your radio or Morse ('ode, any speed Senior model with 10 tapes and Book of Instructions—\$20.25. Rented at low cost.) Junior model with 5 tapes and Book of Instructions—\$12.00. (Not rented.) Complete oscillator equipment, less battery, \$6.50. Send for details today to—



INSTRUCTOGRAPH CO. Dept. SW-8 912 Lakeside Piace, Chicago

BUY ON CASH OR TERMS; MALLICRAFTER and R.M.E. SHORT-WAVE RECEIVERS, SPEED-X and VIBROPLEXES

RADIO COURSES

RADIO OPERATING: Prepare for Gov't License Exam. RADIO SERVICING: Including Short Wave AMATEUR CODE BLECTRONICS TELEVISION: Day and Evening Classes. Booklet Upon Request.

New York YMCA Schools 6 W. 64th Street, New York City



RADIO **ENGINEERING**



RCA Institutes offer an intensive course of high standard embracing all phases of Radio and Television. Practical training with modern equipment at New York and Chicago schools. Also specialized courses and Home Study Courses under "No obligation" plan. Catalog Dept. 8W-38.

RCA INSTITUTES, Inc.

A Radio Corporation of America Service 75 Varick St., New York, 1154 Merchandise Mart, Chicago

BE A RADIO SERVICE EXPERT



Modern receivers require men with modern training for service work

modern training for service work

LEARN AT HOME

Our home instruction method and service equipment offer starts you earning money almost at once. Up to \$3 an hour easy in a short time.

Write for free book.

Radio Training Ass'n of America Dept. SW-88 4525 Ravenswood Ave.. Chicago

Television for the Beginner

(Continued from bage 243)

screen at the end of the tube, the ray will be deflected more or less, depending upon the strength and polarity of the magnet. The cathode beam can also be deflected by placing an electric charge upon a metal plate mounted within the tube. It is easily conceivable that if we utilize a deflection current of constantly changing magnitude that the cathode ray will follow these current changes or pulsations, and move back and forth across the screen, as we see at A fig. 7. At present there are two methods of scanning or sweeping the cathode ray across the screen. One uses the electrostatic plate method, while the second uses magnetic scanning. The sweep currents have to have a saw-tooth wave form as shown at B, so that the ray will be swept back to its starting point very rapidly.

By utilizing two sets of sweep coils or plates, placed at right-angles, and exciting these with pulsating currents, which will cause the ray to sweep rapidly back and forth horizontally and also vertically, the two combined motions will give us complete scanning of the image.

Large Image Television

One of the problems in television has been to enlarge the image at the receiver, so that a group of people can enjoy the reproduction. In fig. 8, we see three of the principal methods that have been employed to produce a large image at the television receiver. The method of fig. A, which still has many friends, employs either an arc light, a pointalite (tungsten arc in an evacuated glass bulb) or a powerful incandescent lamp as a source of illumination. The trick here is to use a light-valve or modulating device such as a Kerr cell. This cell in its simplest form is composed of a pair of metal plates, immersed in a solution of nitro-benzine, and the sharply focused light from the lamp passes between these plates. The pulsating television currents picked up from the transmitter are applied to the plates of the Kerr cell and

in this way the light beam is modulated (by twisting the light beam). The beam is polarized* by means of a pair of Nicol prisms, with a number of lenses to concentrate the beam. A scanning disc may be used to project the image onto a large screen; a disc containing a spiral of lenses instead of plain holes is usually employed in this case, but a mirror drum has been used, particularly by the English experimenter Baird. About twelve years ago, Dr. Alexanderson of the G.E. Company, demonstrated theatre-sized television images using this method (with a lens disc driven by a synchronous motor).

Fig. B shows how a neon crater tube (in which the light was highly concentrated, like a crater) was used for supplying a modulated beam of light. The scanning was accomplished by whirling a lens type disc in front of the tube. In some cases an extra stationary lens or two was added to the set-up for concentrating or enlarging purposes. In any case, the disc was rotated by a synchronous motor,

One of the latest methods of producing a large television image is by using a small high-intensity cathode-ray tube, which produces a brightly illuminated image on the screen. A set of projection lenses are mounted in front of the screen-end of the tube and the intensely brilliant image is projected onto a canvas or other screen.

"In polarized light the paths of the light vibrations are in straight lines and in only one plane. (In ordinary unpolarized light the vibrations enanate in all directions and in any plane perpendicular to the light ray.) Light may be polarized by passing it through a crystal manifesting double refraction. A Nicol prism has this property. When a current passes through a certain solution such as nitro-benzol or carbon disulphide, it causes an optical rotation or twisting of the polarization plane of the light ray passing through the Kerr cell. The degree of twisting depending upon the strength of the current.

When the two Nicol prisms are set into position in the optical train employed in television, one of the prisms is turned at right-angles to the other, or until no light is observed on the television screen, with zero signal current applied to the Kerr cell.

An Alignment Oscillator

(Continued from page 226)

the receiver, as is mostly the case, an adapter can be used to slip under the power tube. The filament voltage of the oscillator tube should of course be the same as that used in the receiver. Plate voltage is not critical, approximately 200 volts being more than sufficient to make quite a powerful oscillator. If a modulated signal is desired, the test unit can be arranged to plug into the 110 volt A.C. line. A line cord resistor will facilitate matters, The modulation fre-

quency will then be 120 cycles.
Aligning the I.F.'s with this test oscillator is simple. Although it is possible to make the adjustments by ear alone, some sort of indicating device such as a meter or magic-eye tube should be used. An output meter connected across the output of the receiver is perhaps the simplest. Lacking an output meter, an ordinary A.C. voltmeter can be used. Use a half-microfarad condenser in series with the meter. Another method is to place a milliammeter in the plate circuit of the second detector tube. Having hooked up the indicating device, the receiver should be allowed to warm up for about half an hour, as frequency drift is often appreciable in some receivers. The crystal filter is then turned to the "off" position and the heat frequency oscillator turned on if a meter is used in the output

of the receiver. If the meter is in the 2nd detector circuit, the b.f.o. need not be turned on. The test oscillator can be coupled to the receiver by bringing a lead from the .01 mf. condenser to a position near the control grid of the first detector tube. Coupling can be varied from a maximum to lesser degree by either wrapping the coupling lead several times around the grid lead, or merely placing it near the grid lead of the tube.

With the test oscillator signal feeding into the first detector, the I.F. transformer trimmers are carefully adjusted for maxiinum output on the output meter. The 2nd detector plate milliammeter will show a dip in plate current. It is best to start with the I.F. next to the 2nd detector and proceed through the successive I.F.'s to the first detector.

With the I.F.'s aligned, the crystal should be replaced in the receiver and the I.F. trimmers given a final going-over. This final adjustment is a very slight one, sometimes not even being required, since this type of test oscillator has so very little detuning effect on the crystal. One will often be pleasantly surprised at the im-proved results obtained with the receiver after it has been re-aligned. The effort is well worthwhile.

Flying Radio Laboratories

(Continued from page 198)

listen. Since all Bell System radio transmitters and some of the radio receivers are held on their assigned frequencies hy quartz crystal controls, there is no adjusting whatsoever. To shift from one of these frequencies, the pilot merely rotates a small crank which in a few seconds, through remote control, selects any one of the three frequencies, in the present air transport equipment.

The radio receivers ordinarily found aboard the "Flying Laboratories" are two in number: one mechanically and electrically locked to the transmitter for twoway conversation, and hence automatically tuned to a new channel with the trans-mitter: the other a variably tuned receiver using the band for government beacon or weather broadcasts. The latter receiver is manually operated (by a separate control, dubbed "the coffee grinder," or by selective "push-button" if desired) and tunes to any of the radio range beacon stations giving continual guidance over the present 22,400 miles of Federal airways.

In the typical flight we are considering, the pilot flies to a predetermined location in space. By a remote control and indicator wired temporarily into his cockpit, he may take several bearings on land radio stations in order to check the accuracy of direction indicated with known direction. Or, he may check such details as the sharpness of beam in degrees of width while using the aural feature; or the degree of steadiness in received signal strength. During flight, engineers may make adjustments to parts of the equipment mounted on a cabin bench and connected to the rotatable loops hanging outside under the cockpit.

All flights except the very first few have been made with scheduled two-way radio telephone contacts maintained with a Laboratories' ground station, as well as with commercial airports or government radio stations.

In the ordinary course of procedure for test flights from Hadley Field, informal conferences are usually held, at which project engineers and the air operations supervisor discuss plans pertaining to the immediate objective of the flight, the equipment to be used, the scope of the ground or flying test, the routes to be flown, the altitudes to be maintained, and the data to be obtained.

"Blind" Flying Test

The field of investigation has included such matters as radio aids for instrument or "blind" flying. This received first attention in the test and furnishing of special two-way radio equipment for investigations sponsored by the Guggenheim Fund. Later the Laboratories' Fairchild was equipped with tandem control, the rear pilot being enclosed in a cabin section which could be entirely darkened. Approaches and simulated "blind" landings, testing radio aids in the form of suitable indicating instruments (in cooperation with the Bureau of Air Commerce), were made at Newark, N. J., where a "bent beam" was available to mark the path for a plane to glide to earth much as if coasting down an invisible tohoggan slide.

Other radio receivers were assembled from quite different specifications, such as one to enable a fog-bound pilot to identify this position positively over a known but timseen point on the earth. Known as the "cone-marker," this type advises the pilot (who has brought his plane "blind" to the vicinity of the airport by utilizing the now

well established radio range stations) the moment he enters the area influenced by localized special high-frequency transmission from the point on the ground; once definitely fixed as to location, the pilot proceeds with his "blind" or instrument approach, which lands him safely at the air-

Tests of facsimile and teletypewriter ransmission and reception apparatus have likewise been made in the Laboratories' planes. And various developments such as anti-static direction findings and homing loops have received consideration.—Excerpted from Bell Telephone Quarterly.

Second Silver Trophy Award

(Continued from page 215)

bands takes care of the remainder of the bands. A DB 20 preselector is also available, which can be switched in at will with a four-pole double-throw switch. It is only used on very rare occasions when extremely weak signals are encountered.

The transmitting antennas for both ten and twenty meters are Johnson Qs, while an 8 foot rod does the job for the five meter transmitter. Although eight different antennas can be switched in at will for receiving, yet peculiar as it may seem, the antenna that gets the best results for all bands at his QRA is a piece of No. 12 gauge wire, one hundred feet long, hung up around the top of the apartment house.

Mr. Uthe has several mottoes that do have real merit:

- 1. Put out only a decent signal.
- 2. Do not over-modulate. (You can't guess at this, but must have equipment to assist you.)
- 3. Remember that you are not the only ham on the band.
- 4. Assist your fellow ham whenever and wherever you can, as you may need his help some day.
- 5. Don't he a sore-head when you are told of some defect in the operation of your station.
- 6. And not last nor least, remember that what you say is heard by many ears. Be careful what you say and how you say it, when you speak.

Short Waves Land Plane in Fog

(Continued from page 204)

this method of landing a plane enables the pilot to judge his landing distance, after he has passed the second marker beacon, as his altitude when passing this beacon is predetermined.

If a pilot should miss the localizer beam, he can swing around in a circle until he strikes it again. This new radio beam landing system for bringing planes down to the airport, even though they are obscured by fog, is the result of thousands of experiments with short waves. At the present time, there are installations at Oakland, Calif., College Park, Md., and Pittsburgh. Pa., while another is being built at Fort Worth, Tex.

It should be mentioned that the inner marker beacon, on the edge of the airport, has a field that extends across the width of the airport, It was shown small for the sake of clearness.



SEND

Learn Easier at Home This Quicker Way

No experience needed. Beginners read code quickly, copy accurately. If already an op, speed up your wpm with this approved, amazing, all Electric Master Teleplex Code Teacher. Only instrument ever produced which records your sending in visible dots and dashes on specially

instrument ever produced which records your sending in visible dots and dashes on specially prepared paper tape—then sends back your own key work at any speed you wish. Fascinating, fool-proof—gets results because you learn by HEARING as well as SEEING. That is why thousands agree this method is surest and quickest. While not designated standard equipment, Teleplex is used at many U. S. Army Posts, Naval Training Stations. We furnish Complete Course, lend you the New All Electric Master Teleplex, and personal instruction with a MONEY-BACK GUARANTEE. Low cost, easy terms. Write today for folder S8, no obligation, TELEPLEX CO. NEW YORK, N. Y.



Complete Radio Engineering Course in 96 weeks. Bachelor of Science Degree. Radio (television, talking pictures and the vast electronic fieli) offers unisual opportunities for trained radio engineers. Courses also in Civil, Electrical, Mechanical, Chemical, Aeronautical Engineering; Business Administration and Accountins. Low tuition, Doubling costs. World famous for technical two-year courses. Those who lack high school may make up work. Students from all parts of the world. Enter September, January. March, June. Write for catalog. 2588 College Ave., Angoia, Ind.


ENGINEERING,

hroadcasting, ariation and police radio, servicing, marine radio telegraphy and telephony. Morse telegraphy and rallway accounting taught throughly. Polisierering course of nine months: duration equivalent to three years of college radio work. All expenses low, Catalog free, School established 1874.


Dodge's Institute, Turner St., Valparaiso, Ind.

FOUR NEW 10 ¢ RADIO BOOKS

RADIO FANS EVERYWHERE—these little ten cent text books give you an excellent foundation for the study of radio. They are clearly written, profusely illustrated and contain over 15,000 words in each book. You'll be amazed at the wealth of information these volumes have. They are handy for review or reference books.



FAMOUS GERNSBACK RADIO EDUCATIONAL 10 LIBRARY




NO. 5-BEGINNERS' RADIO DICTIONARY

Are you puzzled by radio language? ('an you define frequency? Kilocycle? Tetrode? Sereen grid? Baffle? If you cannot define these very common radio words and dozens of other, more technical, terms used in all radio magazines and instruction books, you need tild book in your library. It's as modern as tomorrow—right up to the minute. It tells you in simple language just what the words that puzzle you really mean. You cannot fully understand the articles you read unless you know what radio terms mean. This is the book that explains the meanings to you. Can you afford to he without it, even one day longer?

NO. 7-HOW TO READ RADIO DIAGRAMS

All of the symbols commonly used in radio diagrams are presented in this book, together with pictures of the apparatus they represent and explanations giving an easy method to memorize them. This book, by Robert Elebberg, the well-known radio writer and member of the editorial staff of RADIO-(TAFT magazine, also contains two dozen picture wiring diagrams and two dozen schematic diagrams of simple radio sets that you can build. Every diagram is completely explained in language which is easily understood by the radio beginner. More advanced radio men will be interested in learning the derivation of diagrams, and the many other interesting facts which this book contains.



ADDS FOUR NEW BOOKS!



ND. 6-HOW TO HAVE FUN WITH RADID

Stunts for parties, practical jokes, scientific experiments and other amusements which can be done with your radio act are explained in this fascinating volume. It tells how to make a newspaper talk—how to produce silent how to make a newspaper talk—how to Produce silent music for dances—how to make wisible music—low tu make a "silent radio" unit, usable by the deafened—how to make toys which dance to radio music—sixteen clever and smusing stunts in all. Any of these can be done by the novice, and most of them require no more equipment than can be found in the average home. End-tess hours of added entertainment will be yours if you follow the instructions given in this lavishly illustrated hook.

MAIL COUPON TODAY!!

RADIO PUBLIC				
Gentlemen: Pleas book numbers et —each book bei	ircled below.			
1 2	3 4	5 6	7	8
☐ Send FREE	listing of		10c p	ublications.
Name		• • • • • • •		
		•••••	• • • • •	
City			State .	
Remit by check you send cash	or unused	U. S.		

NO. 8-RADIO FOR BEGINNERS

HUGO Gernsback, the internationally fainous radio pioneer, author and editor, whose magazines, SHORT WAVE & TELEVISION and RADIO-CRAFT are read by millions scores another triumph with this new book. Any beginner who reads it will get a thorough ground work in radio theory, clearly explained in simple language, and through the use of many illustrations. Analogies are used to make the mysteries of radio as clear as "2+2 is 4". It also contains diagrams and instructions for building single radio sets, satistable for the novice. If you want to know trainsmitters and receivers work, how radio waves traverse space, and dozens of other interesting facts about this most modern means of communication, this is the book for you!

Other Titles in This Series!

other volumes in this ten-cent radio book series— on a popular subject—are available. The titles are

No. 1—HOW TO BUILD 4 DOERLE SHORT-WAVE SETS No. 2—HOW TO MAKE THE MOST POPULAR ALL-WAVE 1- AND 2-TUBE RECEIVERS No. 3—ALTERNATING CURRENT FOR BEGIN-

NERS No. 4—ALL ABOUT AERIALS

BODKS ARE ALL UNIFORM

Every book in the GERNSHAI'K EDUCATIONAL LI-BRARY has 32 pages—with illustrations varying from 30 to 66 in number. Each title volume contains over 15.000 words. Positively radio's greatest book buys! If you do not think titese books worth the price asked, the property of the property of the price asked, the property of the property

RADIO PUBLICATIONS

101 HUDSDN STREET NEW YORK, N. Y.

18 Years of S-W Broadcasting

(Continued from page 202)

experimenting with short-wave broadcasting. The first recorded European s.w. broadcaster was built by the enterprising Dutch to see if broadcasting to the Dutch East Indies was practical. PCIJ at Eindhoven, Holland, made its début in the spring of 1927. It was an immediate success. Soon letters arrived from all continents with news that PCJJ was pounding in. These first tests from Holland were made on 9.59 mc., the same channel that PCJ (as it is now known) uses today.

PCJ went off the air in 1930 and remained silent for four years until December, 1934. On its return it became a dual channel station using the 9.59 and 15.22 mc. channels. Last fall it celebrated its tenth birthday by raising its power to 60 kw. and installing a novel rotary beam aerial.

Chelmsford

In the fall of 1927 the English decided to try their hand at this short-wave broad-casting business and 5SW at Chelmsford, England (how familiar that name is to oldtimers!) came into being. The station operated on 12 mc, with a power of about 7 or 8 kw. The operating channel was shifted to 11.75 mc. in a short time. This channel is still used by GSD, Daventry, successor to 5SW, 5SW was put on a regular daily schedule relaying London programs and soon became renowned for its midnight broadcasts of "Big Ben." After After giving faithful service to listeners all over the world for four years, 5SW at Chelmsford bowed to the march of progress and closed down for the last time on December 18, 1931, to make way for a new twin-transmitter station of higher power at Daventry. But there was still life in the old 5SW transmitter and in 1935 it was moved to Daventry, had its face lifted and was put to work again. Recently a high power stage was added, increasing its power to 25 kw. and today it goes on giving daily service on any one of the numerous Daventry channels, together with the two 10 kw. transmitters put in service in 1931 and the three 50 kw. youngsters added in May, 1937. It must feel slightly contemptuous of the elaborate directional antenna system now used at Daventry when it thinks hack to the old days at Chelmsford when a non-directional antenna was all it needed to be heard around the world.

NRH, Costa Rica

No discussion of pioneer stations would be complete without reference to NRH the station operated by Amando Cespedes Marin. NRH began broadcasting on May 4th, 1928. A frequency of 7.69 mc, was used at first. Although the power of NRH was supposed to be only 7½ watts it soon received reports from all parts of the earth.

By 1930 the rush to the short waves had begun and soon Germany, France, Italy, and other countries began to fill the air with a mounting babel of words and music. In the U. S. new stations sprang up and when the value of s.w. broadcasters for propaganda purposes dawned on the world the rush became a stampede.

The development of short-wave broadcasting has been characterized by a persistent trend to waves of ever-shorter length. Today the ultra-shorts are coming into their own for specialized broadcasting. Tomorrow—but this is a story of the past, not the future.

Simplified Radio Control for Model Planes and Boats

(Continued from page 229)

Construction of Receiver

The relay must not be too heavy or bulky. But this is hard to get away from because it would mean sacrificing too much efficiency for weight. So in building your own or rebuilding a standard make, parts not really needed or too bulky can be eliminated or cut down. When this is decided upon, the base could be laid out. The bases of the tubes are unnecessary weight and can be removed by cutting off the prongs and boiling the tube with the bases submerged in water for about ten or fifteen minutes. Immediately on removing from the water a twist will loosen the cement on the base. If, on the other hand, you prefer the convenience of plug-in tubes, small wafer sockets are not objectionable,

Audio transformers are rebuilt from standard small audios by using only the legs of the laminations. Cut off all iron except the center leg and reassemble and seal in place with wax.

Next wire the detector portion which consists of the grid leak, condenser and resistor, the coil and a 30 mmi, trimmer. A small rod is butt soldered to the trimmer screw so that external control may be had. This is mounted as in drawing in such a manner that it can be cemented in place. so that it will not be affected by vibration.

The Control System

The four point system for simplicity and light weight is ideal for this purpose. Several boys from different parts of the country thought of this system about the same time, each one thinking he was the orig-inator, but finding to his surprise that some one else was using it. Probably you can attribute this to extra-sensory perception or something. The way it works is easily visualized by comparing with the drive of a steam locomotive. The source of power such as springs or rubber bands is applied to the axis of control, and at a point off the axis the control is taken to form a concentric action. As the axis of control revolves, this point when farthest from the rudder is one control, and the nearest is the other, while in between the rudder is neutral.

The basic unit is an alarm-clock "works. First, remove the alarm portion and the hair spring wheel, leaving a train of gears that revolves freely under power of the spring. On the hour hand shaft is attached a notched disc. The position switch is made of flexible metal such as thin sheet brass with contacts soldered to it. One of the contact strips may be soldered to the chassis of the control unit. Which one depending on whether the disc is fibre or metal. Thus the construction is simplified and the chassis used for an electrical connection. The other contact should be mounted on insulation of some kind. One centact rides the disc in such a manner that when it is at the notely in the disc the contacts are open. When it is in between the notches the contacts are closed. The pent up energy of the spring or rubber motor is held at bay by braking the year that travels at the highest rate of speed. This is the one that operates off the hair spring arm, requiring very little braking power. The brake arm is made of iron or steel so that an electro magnet can attract it to release the control. The electro-magnet is a solenoid from an old speaker or headphone unit. Or it can be specially wound for the purpose with No. 36 or 38 enameled wire with a resistance from 500 to 2,000 ohms. Plate supply batteries of the receiver are used, requiring no auxiliary batteries.

How the Control Works

On an impulse from the relay the brake releases the gear, allowing the control axis to revolve. When it starts to revolve the position switch leaves the notch and closes the contacts. These contacts, because they are parallel to the relay contacts, keep the circuit closed to the release solenoid, even though the relay contacts are open. If the position switch reaches the notch and the relay is open, then there is no voltage at the release solenoid, and the arm falls, stopping the rotation! If, when the position switch reaches the notch, the relay is still closed, it then proceeds to the next notch.

When actually using the control to change from one direction to another with the control in neutral, one impulse is transmitted and if the control direction is satisfactory it is left to proceed in that direction. Another impulse will shift it to neutral position again. If it is desired to change the direction from the one in which it was going to the opposite, merely send a longer impulse, predetermined by experiment and depending on the time it takes to slip through the neutral notch. If it is proceeding in neutral and there is no account of the last direction, and control is desired, an impulse is transmitted. If the direction then taken is not satisfactory, then a *long* impulse is sent so that it will *slip through* neutral into the desired position. This all happens so fast that the swerve in the wrong direction is easily rectified by a longer control before neutralizing. last fact is the only objection to the fourpoint system and its good points easily out-balance this shortcoming. However, pilots will tell you that when turning a ship a little rudder in the opposite direction helps to effect a turn.

Batteries

The authors use the 11 ounce 45 volt battery units because of the amount of current that this set and the release electromagnet consumes and for practical reasons.

In designing this receiver the future of the art was not overlooked. It seems that this circuit (although more powerful than any that have been introduced) to be more fool-proof must be made even more powerful by adding a tube or so. This is the reason 90 volts is used, which means two 11 ounce units.

The filament battery can be almost any small three volt unit. If a small enough battery is used the drain of the filaments causes a sufficient voltage drop, requiring no dropping resistor. A filament voltage of 2.2 volts is advisable, allowing the filaments to become red. Under no circumstances should it be below 2 volts,

Tubes draw a filament current of only .24 amp, for the three tubes. This is 300 per cent more economical than just one of the 6.3 volt types.

Transmitter

A very simple layout is used because on 5 meters all that is needed is an oscilla-tor to knock out the "squash" in the receiver. It is suggested that the oscillator he mounted in breadboard fashion with an isolantite socket for the tube mounted on bushings or small insulators. Coils can be mounted on insulators with the timing condenser on a bracket mounted either horizontically or vertically. The antenna is an (Continued on page 248)

DON'T LET IT HAPPEN TO YOU!



How much would you give for two gallons of gasoline when you sudden-ly find that your tank is empty and you are miles away from a fill-ing station?

AVOID SUCH **PREDICAMENT!**

EMERGENCY GAS TANK

The flexible hose will permit you to fill the gas tank in your car or motor boat no matter where located. The hose can be detached so that the tank may be quickly filled with gasoline. At one end of the hose there is a nipple with a lock nut. When tightened it cannot leak. When both ends of the hose are attached to the can it makes a convenient carrying handle.

Height 10½", Width 8½", \$100 each Depth 5½", Capacity 2 gallons, Weight 3½ lbs. 7 3 for \$2.50



This sturdy four-way electric outlet is manufactured by the Colt's Patent Firearms Mfg. Co. and is not to be confused with the firms. with the flimsy outlets sold in chain stores.

Ideal for the radio serviceman's work bench-Test instruments, sets under test. Oscilloscopes, Speakers, Soldering Iron, etc. May be placed flat on the table or floor, also plugs directly into base outlet, as illustrated.

It may be used in homes, factories, offices and wherever several electrical devices, such as floor and table lamps, radios, toasters, percolators, irons and other electrical appliances are used.

Diameter 3½", fitted with five foot flat rubber cable and plux Weight 1 lb. (Factory List Price \$2.50) Our special

F.O.B. N. Y. a for \$1.50 **75**C



An Accurate, Eight Inch White Wood SLIDE RULE With A. B. C. D, C1 and K Scales

Nickel Silver Framed Indicator with integral friction springs rised directly
on well-seasoned wood
will retain accuracy regardless of temperature
or humidity Changes. cont
Instructions and illustra.

tures

tions of primary operations clearly printed on
back side of rule for
ready reference or teachEach rule in a durable
pocket carrying case for
convenience and protection,



extremely low price of these slide rules and absolute accuracy makes them ideal for the nt as well as the working man who has always ed to learn to use a slide rule.

Price 25c plus 5c postage.

20 Pane Book of lastructions for using a stider rule. Sc each, plus postage as filder rule. Sc each, plus postage cach, plus postage as filder rule. Sc each, plus postage such plus postage as filder rule.

Send 10c for catalog, which includes a Farsimile of the Declaration of Independence, 9" x 10", with buff background, suitable for framing, Regular price of Facsimile atone 15c.

GOLD SHIELD PRODUCTS

350 Greenwich St.

New York

All about the

SHORT WAVE LEAGUE

A FEW WORDS AS TO THE PURPOSE OF THE LEAGUE

The SHORT WAVE LEAGUE was founded in 1930, Honorary Directors are as follows:

Dr. Lee de Forest, John L. Reinartz, D. E. Replogle, Hollis Baird, E. T. Somerset, Baron Manfred von Ardenne, Hugo Gerns-back, Executive Secretary.

back, Executive Secretary.

The SHORT WAVE LEAGUE is a scientific membership organization for the promotion of the short wave art. There are no dues, no fees, no initiations, in connection with the LEAGUE. No one makes any money from it; no one derives any salary. The only income which the LEAGUE has is from its short wave essentials. A pamphlet setting forth the LEAGUE'S numerous aspirations and purposes will be sent to anyone on receipt of a 3c stamp to cover postage.

FREE MEMBERSHIP CERTIFICATE

As soon as you are enrolled as a member, a beautiful certificate with the LEAGUE'S seal will be sent to you, provided 10c in stamps or coin is sent for mailing charges.

Members are entitled to preferential discounts when buying radio merchandise from numerous firms who have agreed to allow lower prices to all SHORT WAVE LEAGUE members.



Short Wave Ceaque

At a Brister Moting held in New York City, New York, in the United States of Charam the Short Feeyer Kar should

John & Müller

a mamber of this larges In When whomat the estitiate has an officially upper and presented to the above

Hillenfield Saare

If you wish your name engraved on the Free mem-bership certificate, as illustrated above, please send 25c to cover cost,

SHORT WAVE ESSENTIALS LISTED IN OPPOSITE COLUMN SOLD ONLY TO SHORT WAVE LEAGUE MEMBERS

They cannot be bought by anyone unless he has already enrolled as one of the members of the SHORT WAYE LEAGUE or signs the blank below (which automatically enrolls him as a member, always provided that he is a short wave experimenter, a short wave fan, radio engineer, radio student, etc.).

Inasmuch as the LEAGUE is international, it makes no difference whether you are a citizen of the United States or any other country. The LEAGUE is open to all.

Application for Membership SHORT WAVE LEAGUE

SHORT WAVE LEAGUE 99-101 Hudson Street, New York, N. Y.

8-38

99-101 Hudson Street. New York. N. Y.

I. the undersigned, herewith desire to apply for membership in the SHORT WAVE LEAGUE. In Joining the LEAGUE I understand that I am not assessed for membership and that there are no dues and no fees of any kind. I pledde myself to abide by all the rules and regulations of the SHORT WAVE LEAGUE, which rules you are to send to me on receipt of this application.

I consider myself belonging to the following class (but an X in correct space): Short Wave Experimenter Student Wave Fan Radio Emgineer

I own	the	following	radio	equipment:	
-------	-----	-----------	-------	------------	--

Transmitting
Call Letters
Receiving
Name
Address
City and State

Country enclose 10c for postage and handling for my Mem-rship Certificate.

Simplified Radio Control for Model Planes and Boats

(Continued from preceding page)

eight-foot fishpole type constructed by using three 3-foot pieces of brass tubing telescoping to the desired length (about 8 feet). It is mounted on a bracket directly to the output coupling coil and is used in a vertical position. Dipole antennas may be used. These are 2 lengths of tubing of about 4 feet connected to each side of the output coupling coil and used horizontally. Commercial equipment may be used, but such an outlay is not really necessary. Either a type '19 or 6A6 in a push-pull tuned plate squeeze grid circuit is used, depending on the amount of power, effective range desired and the power supply equipment avail-

For experimental purposes a type '19 is suggested, because of its economy of operation. It can be used with portable batteries. Batteries may be used for the 6A6 or it may be genemotor operated from a 6 volt storage battery.

The layout just described is designed for use in gas model airplanes capable of a payload of three pounds. Installation and the distribution of weights naturally is important. Because the batteries comprise almost two-thirds of the payload, they are placed slightly ahead of the center of gravity in your plane. The control unit is placed about eighteen inches back of the receiver about eighteen inches back of the receiver so that the rudder cords or wires can be as short as possible. You can gather enough information from the description to test your receiver and control. Make sure that your rudder is neutral before letting your plane take off.

Coil Data

Receiver 8 turns No. 14 wire, 1/2" in diameter, self-supporting

Transmitter
11 turns No. 14 wire, 11/4" long, 1/2" in diameter, self-supporting
7 turns No. 14 wire, 11/2" long, 5/4" in diameter, self-supporting

Receiver Parts

RAYTHEON (Tubes)

1—1G5G 2—1H4G or 30

HAMMARLUND (Condensers)
1-30 mmf. Isolantite base neutralizing condenser

I.R.C. (Resistors)

-5 meg. ½ watt fixed

CORNELL-DUBILIER (Condensers)

1-001 mf. midget 1-,004 mf. midget

WHOLESALE RADIO SERVICE

2-Small a.f. transformers, W1619

Miscellaneous*

1—2-screw terminal strip 1—3-screw terminal strip 1—chassis of balsa or other wood, 1/6" x 1/4" x 2"

1—1 ma. relay 2—45 volt B batteries

Transmitter Parts

RAYTHEON (Tubes) -6A6 or 19

HAMMARLUND

1: -6- or 7-prong tube socket (Isolantite) 1: 25 mmf. midget variable condenser 1-50 mmf. midget variable condenser

1-400 ohm or 5000 ohm 10-watt resistor

Miscellaneous*

1—10 ohm rheostat 1—.001 mf, fixed condenser 1—off-on toggle switch

*Most radio mail order houses can supply these items if properly identified as to title of article, issue (month) of Short Wave & Television issue (mo

Accessories for Members of the SHORT WAVE LEAGUE



LEAGUE LETTERHEADS

A beautiful, official lotterhead has been dealgred for correspondence. The is invaluable when it necessary to deal with the radio industry, mail order houses and houses office members of the LEAGUE preferential the letterhead is also absolute essential when writing for verification of the control of the c

A-SHORT WAVE LEAGUE letterheads. 50c

WORLD GLOBE

WORLD GLOBE
This important essential is an ornament for every den or atudy. It is a globe, 6 in. in diameter, printed in fifteen colors, glassed in such a way that it can be stabled to the succession of the semi-meridian of a nickellike metal. Entire device substantially made, and will give station, emphasizing the long-distance work of the operator.

D-Giobe of the World Prepaid 89c

D-89e each



SHORT WAVE MAP OF THE WORLD

SHOKI WAVE MAY UP THE WURLE
This beautiful map, measuring 18x26 in, and printed in
18 colors is indispensable when hung in sight or placed
on the table or wall of the short wave
enthusiast. It is not the state of the world. Dotormation such as
distances to all parts of the world. Dotormation such as
country in which a broadcast station is located, etc., and
from the manner in which the
map is blocked off gives the time
in different parts of the world
at a glance.

F-SHORT WAVE Map of the World....Prepsid 25c

WORLD RADIO MAP AND STATION FINDER

The finest device of its kind pub-lished. The world's map on heavy board is divided into 29 sections, while the rotary disc shows you immediately the exact time in any foreign country. Invaluable in log-ging foreign stations. Also gives call letters assigned to all nations. Nize 11"x22".

C—Radio Map of the World and Station Finder. Prepaid

LEAGUE LAPEL BUTTON



E-35c each



LEAGUE SEALS

C-25c each

G-15c for 25

These scals or stickers are executed in three colors and measure 1 ½ in. in diameter, and are gummed on one side. They are used by members to affix to stationery, letterheads, envelopes, postal cards and the like. The seal signifies that you are a bern were ery, letterheaten, velopes, postal cards and the like. The seal signifies that you are a member of the SHORT WAVE LEAGUE. Sold in 25 lots or multiples way were sealed to the sealed by the

in 25 tota 5, only, only, Carlo RT WAVE LEAGUE seals, per 25, Prepaid 15C

This beautiful button is made in hard enamel in four colors, red, white, blue and gold. It measures three guarders of an inch in the color of the co

E-SHORT WAVE LEAGUE lapel button Prepaid 35c

EE_SHORT WAVE LEAGUE lapel button, like the one described above but in \$2.00

SHORT WAVE LEAGUE 99-101 Hudson St.,

I	13C New York, N. Y.	
ĺ	SHORT WAVE LEAGUE. 99-101 Mudson Street, New York, N. Y. Gentlemen.	8
	O I am a member of the SHORT WAVE LEAGUE Please send me application for membership in the SHORT WAVE LEAGUE Please send me the following short wave essentials e	
I	listed in this advertisement:	
1	•••••	
1	·····	
Ì		
	for which I enclose \$ herewith.	•
i	Name	
	Address	•
Į	City and State	
	Country The LEAGUE accepts money order, cash or new U. I Stamps in any denomination. Register cash and stampe	в.

Let's Listen In with Joe Miller

(Continued from page 213)

managed to settle on the same frequency as ZGE, on 6.21 mc., and on ZGE's 3 days-a-week transmissions, Saigon is complete-ly blocked out by ZGE's more powerful signal.

In our verification of Boy-Landry recently received (for the 11.7 mc. signal), the QRA is given as Ets. Boy-Landry, 17, place A. Foray, Saigon, French Indo-China. piace A. Foray, Saigon, French Indo-China. Look for Saigon on 11.69 and 9.76 mc. now, the 11.69 mc. signal heard most a.m.'s here, with a pronounced Asiatic "flutter."

Thanks for above data to Ashley Walcott, W6, and G. C. Gallagher, W6, reports Saigon on 6.21 mc., logged at 7 a.m.

CHINA

XGOW, Hankow, operated by the Chinese Gov't, now moved up to between 9.28-9.30 mc., is being reported by Ashley Walcott from 5-9 a.m., or even later, daily. It has already been heard at all points between 8.93-9.18 mc., so you can never tell where next it will be. XGOW transmits English news daily from 8:45-9 p.m. and has other English announced programs often.

often.

Another transmitter believed to be in Shanghai, is being heard on 9.29 mc., and is doubtless operated by the Japanese military occupants in Shanghai. This one operates daily, 8-9:10 a.m. Ashley notes English spoken on this station Weds. only, 8:20-9 a.m. This station signs on and off, and changes each program with American dance records. Otherwise, Chinese news and music is the usual fare. This transmitter identifies itself by a series of 8 chimes as an interval signal, while Hankow uses none, or occasionally 4 chimes.

XGOW announces its call in Chinese very frequently, Shanghai very rarely.

very frequently, Shanghai very rarely.

At present one may be mistaken for the other, due to proximity in frequencies.

Due to Japan's objective of Hankow,

XGOW may not long be on the air.

PHILIPPINES

KZGF, 5.47 mc., Manila, logged often near 9 a.m., phoning KZGH, 5.44 mc., Iloilo, Philippines, by Ashley Walcott.
G. C. Gallagher reports KAZ, 9.97 mc., at the early time of 9 p.m. Also heard here around 6 a.m., using inverted speech.
KZRM, 9.57 mc., Manila, is being heard with a fine signal of late, and all should avail themselves of this opportunity to earn

avail themselves of this opportunity to earn KZRM's handsome QSL

ASIATIC REVIEW

RV15, 4.275 mc., Khabarovsk, U.S.S.R.,

Harry Honda, W6.
ZBW3, 9.523 mc., Hong Kong, now signs off at 11 a.m., E.S.T., and plays dance recordings from 9:30 a.m. continuously without any announcements at the half-hour or hour periods!

Attention, American broadcasters! This from Harry Honda, W6.

Harry reports a mystery signal on 8.58 mc., broadcasting from 7-10:30 a.m., using French, and again, Chinese. Any news on this one?

PLV, 9.415 mc., Bandoeng, Java, was logged with an R8 signal while phoning YBG, 10.43 mc., Medan, Sumatra, at 5:45 a.m.

PLP, 11.00 mc., is now heard daily, often peaking R8-9, while PMN, 10.26 mc., both at Bandoeng, is logged at R5-6. These signals are better heard in the summer,

oddly! VVS, 12.87 mc., Mingadadon, Burma,

heard phoning, inverted speech, at the very early time for VVS of 5:50 a.m.

OTHER DX

ITK, 16.385 mc., Mogadiscio, Italian Somaliland, heard phoning in clear speech, while IAC, 17.70 mc., Coltano, Italy, used inverted speech, this at 7:20 a.m.
CR7BH, 11.718 mc., Lourenco Marques.
Mozambique, is still to be heard with a good

signal, usually just before sign-off at 4 p.m., E.S.T. Best time to log is between 3:30-4 p.m. This is definitely a cold weather

3:30-4 p.m. This is definitely a cold weather signal, much better in winter.

ZMBJ, 8.84 mc., S. S. Awatea, out of New Zealand, working ZLT4, 10.96 mc., Wellington, N. Z., at 12 p.m., by G. C. Gallagher, G. C. G. also reports VLR, 9.58 mc., old 3LR, heard almost every night from 1 a.m. on West Coast.

OZF, 9.52 ptc. Skamleboack, Depmark is

OZF, 9.52 mc. Skamleboack, Denmark, is reported on a new sked of 9:30-11 p.m., by Edw. Petersen, W2, this for N. A. For S. A. OZF is on from 8-9:30 p.m. Also, a new transmitter is reported, OZH, 15.165 mc., but no sked as yet.

* * * HAM STARDUST * * * ASIA

Japanese transmitters are now being heard quite regularly, although before they just weren't there! Japanese Gov't regulajust weren't there; Japanese Gov't regulations allow J hams to operate only on this schedule: 12 noon-2 p.m.; 4-6 p.m.; 8-10 p.m.; 12 mid.-1 a.m.; 2-4 a.m.; 8-10 a.m. This data from a QSL of J2NF here.

Other nice J-QSL's are J7CR, and J7CJ, heard while using the W8JK beam

J3FI, 14280, heard at 3:50 a.m., and J7CB, 14060, approx., also heard at 3:50

A.m. KA1CS, 14146. Manila, sent us a radio message via WoDEP that he would call us 5 days in a row during June, and we heard

States.

2AE by Harry Honda, and 2AS by OM Ashley, who also heard 2AR on 14370.

VS6AG, 14084; VS6AJ, 14060, Hong Kong, reported by Harry Honda.

XU8DT, 14130, China, by Roy Myers, also XU8RB, which is reported by many, including John De Myer, W8, and Ye Ed, on 14080, XU8EF, 14050, 14128, by Ashley and Max Fisher, W6.

XZ2EZ, 14350, Burma, which QSL is shown this month, a prize catch quite well

XZ2EZ, 14350. Burma. which QSL is shown this month. a prize catch quite well heard, reported by Roy Myers. Harry Honda, Max Fisher, and XZ2DX, 14060. 14040, by Roy and Ashley.

A couple of late VS: Gail T. Beyer, W9. reports VS1A1 on 14040, and a prize catch. VS7RF, Ceylon. 14330, was logged by our former B'klyn friend (now in the Bronx!), Murray Buitekant, at 6:30 a.m. What kind (Continued on following bage)

(Continued on following page)



v speed induction type self-starting, 110 volt, 25 to 60 cycle, AC, with
speed control. Plug and cord. Speed range from 5 to 200
RPM. Can be installed in piace of old-fashioned, handwinding speed motor. Also ideal for display turn table,
and a hundred other uses. These General Electric Motors
are brand new, in original factory cartons. \$4.95
G.E. Electric Phonograph motor as described Shipping weight-12 ibs.

Westinghouse **Power Generator**

Manufactured for U. S. Signat Corps 200 Watt. 110 V. AC



A. C. ELECTRICAL POWER

from a Windmill, from available Waterpower, from your Autemobile, from your Motorcycle, from your Bicycle, Foetpedals or Handcrank (for transportable Radio Transmitters, Strong Floodlishta, Advertising Signs); do you want to operate AC Radio sets from 32 V. DC farm light systems; operate two generators in series to get 200 V. AC; obtain two phase and three phase AC, etc., etc.

tems; operate two generators in series to get 200 V. AC; obtain two phase and three phase AC, etc., etc.

There Are Over 25 Applications

Some of which ares

A.C. Dynamo lighting from eight to tee 20 Watt 110

Volt lamps. Short Wave Transmitter supplying 110 Volts

AC for operating "Ham" transmitter, Operating 110 V.

AC 60 Cyrle Radio Receiver in DC districts. Motor Generator. Public Address Systems. Electric Sirens on motor boats, yacits, etc. Camp Lighting. Short Wave artificial "fever" apparatus. Television. Feltom Waterwheel for lighting or other purposes. Airplane: for lighting strong searchlights or electric signs. Laboratory work, etc., etc.

% to % H.P. needed to run Senerator.

BLUE-PRINT 22 x 28 in, and Four-Pase 8/2 x 12 in. INSTRUCTION SHEETS

FREE with Generator.

Generator, as described, including four raplacement carbon brushes. Blue-print and instructions


Send \$2.00 deposit, balance C.O.D.

Shipping weight 18 lbs.

Shipping weight 18 lbs.
(Replacement carbon brushes bought separate \$1.50 per set of four. Set of instructions bought separate \$1.00.) MONEY-BACK GUARANTEE

WELLWORTH TRADING COMPANY 560 West Washington Blvd. Dept. SW-838 Chicago, III.

Just Published . . . a **NEW** RADIO AND ELECTRONIC **DICTIONARY** Containing



THIS RADIO AND ELECTRONIC DICTIONARY, written by Haroid P. Manly, explains the meaning of 3,800 words used in radio, electronics and other closely are supported by the support of the s

The book is recommended for students, instructors, engineers, service men, exceptions and the service men, exceptions are service men, exceptions and experiment any way sasociated with radio, ONLY. The RADIO and ELECTRONIC DICTIONARY is new, authentic and printed in a single volume of 300 pages, size 6 x 0 inches. The book weighs two pounds, and bound in durable cloth, Skilpped Anytwiser \$2.50 Mail genittence by the characteristics.

Mail remittance by check or money order to RADIO PUBLICATIONS
99-HUDSON STREET NEW YORK, N. Y.

Let's Listen in with Joe Miller

(Continued from preceding page)

o' bait did you use, Murr, OB? Hi! VU2LL, 14340, India, by Roy Myers. PK's in Java follow: PK1ZZ, 14320; PK3GD, 14290 and 14010; PK1DB, 14300; PK1MO, 14280; PK1JD, 14020; PK3LW, 14070; PK1RL, 14280; PK4JD, 14090; PK2WL, 14100, all by Harry Honda, W6 Congrets OM!

by Harry Honda, W6. Congrats, OM!
PK4DG, 14350; PK4VD, 14380, in
Sumatra, by Ashley.
FI8AC, 14340, Fr. Indo-China, Harry

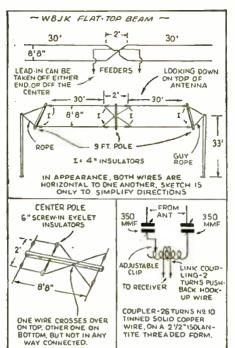
F18AC, 14340, Fr. Indo-China, Harry Honda, W6.
KA's in Philippines:
KA1HS, 14280; KA1ZL, 14260;
KA1ME, 14270; KA1MH, 14290; KA1MG, 14280; KA1BH, 14130; KA1CS, 14310;
KA2OV, 14030, by Harry Honda.
The other W6 OMs did not log their PKs and KAs; let's have all the dope,

OMs, please.

A few notes on Africans, which are very scarce lately.

An ace catch, CR7AU, 14140 and 14245, reported by Roy Myers and Harry Honda, this one in Mozambique, FB DX! Also heard on 14100. Heard mornings on West

FA8CF, 14130, Algeria, reported by Max Fisher, W6, at 9-10 p.m.
ZS2X, 14100; ZS5AY, 14105; ZS5CL, 14120; ZS2BB, 14390, all in So. Africa, reported by Max.



ZS5CL, 14090; ZS1R, 14030; ZS6CT, 14070; ZS2X, ZS6AJ, 14040; ZS2AL, 14080, reported by Harry Honda, and also ZEIJR, 14060, Southern Rhodesia.

The Africans are heard between 6-8 a.m.

WBJK's flat-top beam used by Joe Miller. The three cross-poles should be of the lightest wood, about 1" x 1"; bamboo best. Use No. 12 solid enamelled wire. Directional effect broadside, sharply pronounced, with a minimum of pick-up off the ends. Lead-in may be two wires spaced 6" apart, using feeder spreaders every 2 or 3 feet. Lead-in length best 1/4 or 3/4 wavelength (about 15' or 45'). Use an antenna coupler, otherwise results will be disappointing. Retune the coupler when going from one side of the 20 meter band to the other.

on West Coast.

ZS1BV, 14030, here at 1:27 a.m., also
ZS3F, S. W. Africa, 14065, 1:30 a.m., this

reported, too, by Murray Buitekant.
VP2GB, Grenada, B.W.I., QSL's after a year's delay, saying he'd been away from the island for that period. Sez that a look-out should be kept for VP2GD, soon to be on 20 phone off H.F. end of American phone band, about 14260. This being a new country, all will be glad to get a log on

OM SM6WL QSL's and says he'd like mention in our column that he's very anxious to work hams in New Mexico and Nevada, needing only these for his WAS certificate (WAS—Worked All States). That's some FB DX from Sweden, Hans,

A few of the better QSL's rec'd here lately: CN8AF, CN8AL, FA8CC, 20 and 40 m., J7CR, VS6AB, SM6WL, XZ2DP, 40 m., J7CR, VQ4CRE, etc.

SHORT WAVE RADIO **QUIZ BOOK** RADIO AND KINKS. 0017 100 QUESTIONS BOOK AND KINKS ANSWERS 50 ORT-WAVE * HUDSON STREET . NEW YORK N.

FREE BOOKS—AND HOW YOU

HERE is a brand new book—with an unusually interesting content. The text—prepared by the Editorial Staff of SHORT WAVE AND TELEVISION, contains a variety of material which only experts could select and incorporate in such an excellent volume.

"SHORT WAVE RADIO QUIZ BOOK AND KINKS" cannot be bought—it is sent to you absolutely FREE with your subscription to SHORT WAVE AND TELEVISION at the Special Rate of Seven Months for One Dollar. (Old subscribers may get this book by extending their subscription.)

The book contains 64 pages with a heavy flexible colored cover. It measures $5\frac{1}{2} \times 8\frac{1}{2}$ inches, and includes hundreds of photographs and diagrams. The contents are outlined below.

Contents of the "QUIZ BOOK"

Questions and Answers Cov-ering S-W transmitters. Questions and Answers Cov-ering S-W Receivers. Ultra-Short-Wave Transmitent Receiver.

Ultra-Short-Wave Transmit-ters and Receivers.
S-W "Kinks" --- Short-cuts and Practical Wrinkles, Coil Winding Data.
How to Add an Audio Ampli-fier to a Small S-W Re-

How to Connect an R.F. Stage Ahead of Your Pres-

Dozens of Novel New Hook-Ups for the S-W Experi-

Clear diagrams showing how to connect the latest type tubes in place of your old tubes, so as to obtain greater DX.

HOW TO "HOOK UP"-S-W Converters

Noise Silencers Power supplies Modulators Beat Oscillators

Antennas Pre-selectors 5-meter receivers

SHORT WAVE AND TELEVISION ● 99 Hudson Street ● NEW YORK, N. Y.

SHORT WAVE AND TELEVISION, 99 Hudson Street, New York, N. Y.

S.W. RADIO QUIZ BOOK AND KINKS

T ABC OF TELEVISION

☐ SHORT WAVE GUIDE

SWT-838

2 Other FREE Books ABC OF TELEVISION



Contains latest material on Television developments. It covers theory of scanning; simple television receiver, how the eye sees; the television receiver, how the eye sees; the people of the eye sees; the people of the eye of the ey

O

3

M

SHORT WAVE GUIDE

Covera hundreda of Short-Wave questions and answers; illustrates popular Short-Wave Enlarge Short-Wave Inflator Short-Wave receivers: Instruction on the best type of antenna to use; diagram and consultation of the short-Wave transmitter; build not be to the short-Wave tuning. SHORT WAVE GUIDE

Second Amateur Honored

(Continued from page 204)

nent custodianship of the trophy symboliz-ing the award to Anderson. The speakers were heard over a nationwide network of the Columbia Broadcasting System.

The award is presented each year to that individual who, in the opinion of an impartial board of awards, has contributed most usefully to the American people and is to be open to all amateur radio operators in the United States and Canada. Presentation of the award for 1937 to Anderson was based on his having worked for four days, obtaining only 10 hours' sleep, to secure relief for the beleaguered town of Shawnectown, threatened with inundation by the raging Ohio River. Largely through his efforts all 1,500 of Shawneetown's inhabitants were evacuated without the loss of a single life.

It is interesting to note that all of the equipment that Anderson uses in his transmitter and receiver is home-made.

Anderson, a 32-year-old employee of the Harrisburg Standard Electric Company, was chosen for the award by a board of judges comprising the Hon. Norman H. Davis, chairman of the American Red Cross; Lieutenant Commander Charles P. Edwards, Chief of Air Services for the Dominion of Canada; Dr. J. H. Dellinger, chief of the Radio Section of the United States Bureau of Standards; Professor A.

RADIO'S MANY NEW BOOKS HAVE BEEN ADDED TO RADIO'S MOST COMPLETE LOW-PRICED TECHNICAL LIBRARY



THE RADIO-CRAFT LIBRARY SERIES (each volume fifty cents)—a most The RADIO-CRAFT Library SERIES (each volume inty cents)—a most complete and authentic set of Volumes—treats individually important divisions of radio, refrigeration and air conditioning. Each book has been designed to give you the opportunity to learn one or more branches of the fields mentioned. The authors of the books are well-known to everyone. Each is an expert—an authority on the subject—each is thoroughly familiar with the field which he represents.

ALL BOOKS ARE UNIFORM—The volumes in the RADIO-CRAFT LIBRARY SERIES measure 6 x 9 inches. Each book contains on an average of 50 to 120 illustrations. The books are printed on an excellent grade of paper which makes the type easy reading.

Here Are the Titles - - -

No. 2. MODERN VAC-UUM TUBES
No. 3. THE SUPER-HETERODYNE BOOK
No. 6. BRINGING ELEC-TRIC SETS UP-TO-DATE
No. 9. A U TOMOBILE
RADIO AND SERV-ICING
No. 10. HOME RECORD-

No. 10. HOME RECORD-ING AND ALL ABOUT

No. 12. PUBLIC ADDRESS INSTALLATION AND SERVICE No. 13. ABC OF AIR CONDITIONING

No. 14. POCKET RADIO GUIDE

No. 15. A BC C OF RE-

No. 16, PRACTICAL RA-DIO CIRCUITS

No. 17. SERVICING WITH SET ANALYZERS

No. 18. POINT-TO-POINT RESISTANCE ANALYSIS

No. 20. THE CATHODE-RAY OSCILLOSCOPE

No. 21. BREAKING INTO RADIO SERVICING

RADIO PUBLICATIONS • SWT 8-38 99T Hudson Street, • New York, N. Y.

have circled below the numbers of hooks in the RADIO-CRAFT LIBRARY SERIES which you are to send me, are included my remittance in full, at the price of 5uc each, (Stamps, checks or money orders accepted).

2 3 6 9 10 12 13 14 15 16 17 18 20 21

Address

All books are sent postage prepaid

Kennelly, professor emeritus of electrical engineering at Harvard University, and Rear Admiral Waesche.

When to Listen In


(Continued from page 210)

LISBON CSW is now on about 9.76 mc. days and holidays from 8 a.m. to 1.30 p.m. nightly 'till 8 p.m. with a very strong signal. The signals' quality is not too good. There seem to be no English announcements.

THIS AND THAT Denmark is testing a new frequency, OZH, 15.17 mc., on Sun-

HJ7ABD, Bucaramanga, Colombia, normally on 9.63 mc. has been reported on 5.97 inc. LZA, Sofia, is reported on 8.48 mc. Formerly it was on 14.92 mc. Address reports, to Radio Sofia, 19 Moskovska St., Sofia, Bulgaria.

Here's the New VAC Certificate



The certificate is black on a blue background, 81/2 x 11". It will be awarded to those sending in a veri for each continent with 25c to cover handling. Veris will be returned. See page 147 of July issue for full information.

Only 33%c each

At New Low Price—3 for \$1 BUILD YOUR OWN-SAVE MONEY!



RADIO CONTROL FOR MODEL BOATS, PLANES, ETC.

Circuit data

ELECTRIC LODGE & PARTY TRICKS. Fun Galore!

"How to Do 'Em" Data 50c





S-W DIATHERMY (Artificial Fever)

Dataprint giving Constructional data for Small. Medium and Large size App. (All 3)....50e

Induction PIPE & ORE LOCATOR Construction Data.....





RECORD PROGRAMS on Steel Wire! Telegraphone Data, for Voice or Code......50c

TESLA COIL DATA:

Data print—draw, building 36-inch spark
Excriter—I K.W. 20,000 Vt. Train
Social
3° Sp'k. Tesia Coil. Works on Ford
Coil
3° Sp'k. Oudin Coil. Works on 110
ACCOMMENT OF SOCIAL SOC Data print—drawings and data for building 36-inch apark Tesla... 50c Exciter—1 K.W. 20,000 Vt. Transf. 8" Sn'k. Tesla Coil . Soc Exciter - 14 K.W. 15,000 Voit Transf. . Sp'k. Oudin. Vibrator type How to Operate Oudins from V. T. Osc. . Soc



More DATAPRINTS You Need!

More DATAPRINTS You Need!

Water Turbines
Water Wheels
100 Mechanical Movements
Mother Circuits (20)
Telephone Hookups (20)
Telephone Hoo

Any 5 prints \$1.50 or 10 for \$2.00

The **DATAPRINT** Co.

Lock Box 322

RAMSEY, N. J.

COMMERCIAL NOTICES 10 WORD

Under this heading only advertisements of a commercial nature are accepted. Remittance of 10c per word should accompany all orders, Copy should reach us not later than the 10th of the month for the second following month's issue.

AGENTS WANTED

00% PROFIT SELLING COLD if Letters for Store Windows; Free ples. Metallic Co., 446 North Clark.

Chicago.

MAKE CASH WHEREVER YOU go, a necessity for young and old either sex, identification key tags light as a coin. beautiful chrome finish in various insignias, sample and full particulars, 25c postpaid, R. Lauria, 67 Everett St., Everett, Mass.

SELL ELECTRIC ENGRAVERS, 100% profit, sample 50c, lludson Bros., East Syracuse, N. Y.

COINS AND STAMPS

JOIN "THE EAGLE HOBBY EX-change." Exchange stamps, postcards, letters, etc. Your name, address and hobby listed free, Send only 10c and stamp for list of members who will exchange with you. C. Kurtz, 523 N. Elliger St., Allentown, Pa.

CORRESPONDENCE COURSES

CORRESPONDENCE COURSES

500,000 USED CORRESPONDENCE
Courses and Educational Books. Sold.
Rented. Exchanged. All subjects.
Satisfaction guaranteed. Cash paid for
used courses. Complete details and
bargain catalog free. Send name.
Nelson Company, 3281 Manhattan
liuliding. Chicako.

HELP WANTED MALE

YOUNG MEN WANTED FOR REAL estate business; make big money; experience unnecessary. Send Stamp for particulars. M. Radler, 182 Varet St., B'klyn, N. Y.

INSTRUCTION

INSTRUCTION

RADIO ENGINEERING, BROADcatink, aviation and police radio,
servicing, martne and Morae telegraphy
daught thoroughly. All expenses low.
Catalog free, Dodge's Institute, Colt
St., Valparaiso, Ind.

AMATEUR RADIO LICENNES,
home study course in code and theory.
Beasonable, efficient and thorough, lic.
stutte, 1430 North Dearborn Parkway,
Chicago, Illinois.

MAKE YOUR OWN ELECTRIC
DIUR fuses, Model and Instructions
31,00, W. Stonebraker, 6006 Harney,
St. Louis, Mo.

"SHORTHAND SIMPLIFIED."

"SHORTHAND SIMPLIFIED."
"SHORTHAND SIMPLIFIED."
"STORE STREET STREET STREET

MISCELLANEOUS

MISCELLANEOUS

314 INCH TR. 0-125 VT. A.C.
Voltmeter, 0-10 A.C. Ammeter, \$2.75
each. Weston D.C. 0-7 and 0-140 Volt
\$2.75. Nat'l. MB27-4 Stg. T.R.F.
chassis and Thord, 45 I'.P. Pack,
\$7.50. 10" MUTER DYN. SPKR. \$3.00
Victor 72" Hi-Fi Orthophonic Horn,
Mag. and Acoustic Pick-ups. \$10.00,
plus express, \$400.00 RCA battery
Superhat—\$25.00. Harry Ackerson.
Ramsey. N. J. Ramsey, N. J.

Ramsey. N. J.

WE ORIGINALLY HAD FIVE
thousand Stoppani Compasses for which
the U.S. Government paid over \$30.00
each. We said all but a very few. We
cannot obtain more to sell at three times
our present price. Send in your order
hefore they are all sold at \$7.50 each,
Gold Shleid Products, 350 Greenwich
St. New York ('15).

\$50 A WEEK WITH A KODAK. booklet describing 100 magazine mar-kets. 25 cents, stamps or silver. J. C. Hudson. Box 351. Dept. S. Cranford. N. J.

Cranford, N. J.
HVDROPONICS: GROW PLANTS
without soil, Chemical crop culture,
Interesting, educational, Experiment
now, Unusual yields, Utilize small
space intensively, Can be used year
around, Formulas, instructions and
selected bibliography, SI, Hydroponics,
Rox 613, Guthrie, Ky.

MONEY MAKING

MONEY MAKING

SELL "SUPER-KNIFE"! USES
old razor blades. Cuts, rlps, and
scrapes, also has cikar cutter feature.
Polds up like a regular knife. lieautiful in appearance. Sells fast at 25-c
Costs you only \$1 per dozen (8% c
each) postpaid. or \$10.40 per gross
(7% c each) postpaid. Sample knife
12c postpaid. A generous supply of
illustrated, order-pulling 3x6 circulars with blank space for your name
and address furnished free with each
order. Lorrac Products Co. Albany.
N. Y.

HONEST PROPOSITION. REAL money makers. With unique sales plan. 50c hostal money order brings bread marked price \$15.00 remarkable physical therapy chart size 21x35 simplifies drugless therapy. Diet. Remarkable item. Demonstrate it and grow independent in exclusive territory. Astounding lot prices F.O.B. A. Chaussee Service. 103 E. Marquette Rd.. Chicago. III.

OPPORTENTITES — LATEST money makers. We have them. Write. Monogram. 24 Callender. East Providence, R. I.

dence, R. I.

HUNDREDS HOME MONEY MAKIng opportunities, 10c list you—brings
magazine, Mail Trade Guide, Arlington, Kentucky.

YOUR COPY, NATIONAL SALES Register (3) Months, For dime. 3515 Overhill, Chicago.

MUSIC

ORCHESTRAS — MUSICIANS — Attention, Orchestrations 10—\$1. Sheet music 25—\$1. Silverman Music Mart, 3303 Lawrence, Chicago.

NOVELTIES

FREE-NURPHINE TRICK, JOKE novelties to everyone sending loe for large flustrated loke and magic catalog. Hobby Shop, 956 Broadway. Lerain. Ohio.

Lorain. Ohio.

THE SMALLEST HOLY BIBLE IN
the world is about the size of a
postage stamp. Believed to bring good
luck. 20c. B. Warn, 501 Broadway.
Grand Rapids. Mich.

OFFERED FOR SALE

POSTMARKS AND ADDRESSES, 50 different, our return envelopes, 50 delivered, Rainbow Silk Co., Decherd, Tenn.

WATCH STIAPS MADE TO SELL for 50c and 75c, our price only 25c coin. Warn. 501 Broadway, Grand Rapida, Mich.

NOVELTY ELEPHANT — G.O.P. 1940 model. Height 2% inches. 25c purpaid. F. C. Schultz. Noel. Ma.

OFFICE SUPPLIES

8t. New York ('Ity:
\$1000-500 EACH FOR SOMEthing you have! Particulars, 10c (refunded), Kise, 43 North Albemarie,
York, Penna.

RUBBER STAMPS FOR ANY
purpose, First line, 25, each aiditional
younge, 20, ink pad, 20 postpaid, Mail orders to H. B. Miller, 141 Cleveland
York, Penna.

\$100 TYPEWRITERS, FIVE AND \$10 cach. Lingles Shop, Dept. S. Anna, III.

PATENT ATTORNEYS

INVENTORS—PROTECT YOU'R rights hefore disclosing your invention to anyone. Form "Evidence of Conception"; "Schedule of Government and Attorneys Fees" and instructions sent free, Lancaster, Allwine & Rommel, 488 Bowen Building, Washington, D. C.

PICTURES

INTERESTING VIEWS OF CIll-igo, twenty for 14c. Arnold, 103 S. cago, twenty for Halsted, Chicago.

PRINTING

BEAT THIS — 2000 BUSINESS cards \$1.50. Samples for Stamp. Free Cuts. (*ash with order. Postage page 1.50. Hudson. Dept. S. Box 351. Cranford. N. J. 500 STICKERS. FOUR LINES, 25c. Bottle Labels. Cott's, Spickard. Mis-

PUBLICATIONS

ADVERTISE IN TRAIDERS BUILletin. Oldest monthly magazine for
swappers and sellers. Lists over 1500
swap or sell offers. 10e copy. Ads 5c
word. Published by Traders Exchance.
190 N. Wellis St., Chicago's only
actual Swap Shop. Maintained to help
advertisers swap or sell.
ADVERTISE — INTERNATIONAL
Messenger Magazine for results. Urculation 128,000. Chassified 15c word.
Display \$6.58. Column inch 48 words).
Three times price two. Sample copie.
A. Mirable. Box 9258, Albany.
N. Y.
50 DIFFERENT MAIL OPDERS

N. Y.

50 DIFFERENT MAIL ORDER
publications 10c. Home Publishing
Service, Itox 373, Lafayette, Indiana.

QSL-CARDS-8WL

100 NEAT SWL, CARDS PRINTED with your name and address sent postpaid for \$1. Bunch of samples and RST Chart for five cents in stamps. WIREF, 16 Stockbridge Ave., Lowell, Mass.

QSL, SWL CARDS, NEAT, ATtractive, reasonably priced, samples free, Miller, Printer, Ambler, Pa.

RADIOS

HAVE LARGE LIST USED Radios for sale, for instance Phileo console \$89.50 original cost. Sell \$39.50. 3 months old. Easy terms. Full details differ. Phillips. Box 212. Gypsy.

WANTED TO BUY

WANTED TO BUY U. S. COPPER cents dated 1799 over 1798 in brilliant uncirculated red condition, 1802 U. S. half dimes in good condition, and 1894 S. mint U. S. dimes, Warren Unger, Atwater, Ohio.

HIGHEST CASH FOR YOUR OLD gold. Your shipment will be held one week for your approval of our check. Warn, 501 Broatlway. Grand Rapids, Mich.

WANTED-USED 4 AND 5c ARMY-Navy Stainbs. Will pay 1c each for same. C. H. Kurtz. 523 N. Elliker. Allentown. Penn.

New Method of Televising

(Continued from page 206)

it at a constant rate of speed without inter-ruption. The projector focuses its picture upon the cathode area of a high fidelity dissector tube.

Continuous projection is accomplished fundamentally by two lens discs, each carrying a total of 24 lenses, and rotating in opposite directions, but overlapping sufficiently so that at any instant two lenses are acting in conjunction with each other. These lens discs act both as an optical compensator and as a projection lens.

A shutter is provided which masks all lenses except the two functioning at a given moment.

The projector is synchronized with the scanning system of the dissector tube, so that alternative frames are scanned two and three times respectively, providing an interlaced picture at a rate of 30 frames per second.

The transition period, i.e., the time required to change from frame to frame, occurs coincident with and during the "fly-back" of the scanning system, during which no television signal is transmitted, so that this does not detract in any way from the excellence of the transmitted picture. The transition is accomplished in less than 1/600th of a second, as compared to approximately 1/120th of a second for the most rapid intermittent type projector.

"Ici Paris Mondial"—

(Continued from page 207)

arrangement, worked out by the Broadcasting Service experts, allows simultaneous feeding of several aerials without loss of energy.

The Administration of the P.T.T. is considering the question of the urgent need of other short-wave transmitters. These transmitters are necessary to allow France to effect as efficient a service as those of other European countries. It is anticipated that toward the end of the year, the first transmissions from a new 100-200 kw. center will be effected.

What's New in Short-Wave **Apparatus**

(Continued from page 234)

Exciter Unit

amplifier and all-band, crystal-controlled exciter, all built in a self-contained unit. This exciter unit is complete with power-supply. The unit is known as model NTE and greatly simplifies the construc-tion of amateur band transmitters. The usual headaches encountered in building the more elaborate transmitters are eliminated, and the builder is assured of high efficiency and proper results.

This article has been prepared from data supplied by courtesy of the National Company.

Radio Wave Selects Station

action of a similar receiver nearby. Ordinary manual control of the receiver can be had by tuning at the console in the conventional way. This seems to be the answer to the lazy man's dream. (No. 723))

Our Information Bureau will gladly supply manufacturers' names and addresses of any items mentioned in Short Wave & Television.

FOR SALE (NON COMMERCIAL)

Under this heading we accept advertisements only when goods are offered for sale without profit. Remittance of 3c per word should accompany all orders. Copy should reach us not later than the 10th of the month for the second following month's issue.

RELAY PANEL MOUNTED SKY-Buddy, nine tube xtal auperhet, set analyzer two Jewel meters, % VP Cassar f2.9 Compur. Dialytar lens 45.5.7.5 cm, in barrel with iris. Monel der. tank 127 to 116 incl. Sacrifice for 453 Vinewood. Wyandotte, Mich.

POSTPAID: 585 1937 SUPREME Diagnometer \$60. OS12 Hickok Oscillator \$20. Rider Manuala IV to VIII incl. \$20. Ray Terry. 8/S Alabama,

The World's Smallest Candid Camera or your choice of three Short Wave or Television Books FREE with subscriptions to SHORT WAVE & TELEVISION. See pages 242 and 250.

World S-W Stations

	(Contin	nucd from page 222)
Mc.	Call	
6.120	W2XE	NEW YORK CITY, 49.02 m., Addr. Col. B'cast. System, 485 Madison Ave. 10.30-11.30 pm.
6.117	XEUZ	MEXICO CITY, MEX., 49.03 m., Addr. 5 de Mayo 21. Relays XEFO 1-3 am.
6.115	OLR2C	PRAGUE, CZECHOSLOVAKIA, 49.05 m. (See 11.40 rac.)
6.110	XEPW	MEXICO CITY, MEX., 49.1 m., Addr. La Voz de Aguila Azteca desde Mex., Apartado 8403. Re- lays XEJW 11 pm1 am.
6.110	VUC	CALCUTTA, INDIA, 49.1 m. Daily 2.06-4.36 am. 6.36 am12.06 pm.; Sat. 10.06 pm2.06 am., Sun. 7.36 am12.36 pm.
6.110	VPB	COLOMBO, CEYLON, 49.1 m. Daily 7-9.30 am; Sun. 6.30-9.30 am.
6.108	HJ6ABB	MANIZALES, COL., 49.14 m., Addr. P. O. Box 175. MonFri. 12.15- I pm.; Tue. and Fri. 7.30-10 pm.; Sun. 2.30-5 pm.
6.100	YUA	BELGRADE, JUGOSLAVIA, 49.18 m. 12.45-2.30, 4-8 am., 1-6 pm.
6.100	W3XAL	BOUND BROOK, N. J., 49.18 m., Addr. Natl. Broad. Co. 8.25 pm 12 m.
6.100	W9XF	CHICAGO, ILL., 49.18 m., Addr. N.B.C. 4-6.50 pm., 1.05-2 am. Sun. 1-5.50 pm.
6.100	_	NOUMEA, NEW CALEDONIA, 49.18 m., Radio Noumea, Addr. Charles Gaveau, 44 Rue de l'Al- ma. TuesSat. 2-3.30 am.
6.097	ZRK	KLIPHEUVEL, S. AFRICA, 49.2 m., Addr. S. African Broad. Co., Johannesburg. Daily 12 n4 pm., Sun. 12 n3.20 pm.
6.097	ZRJ	JOHANNESBURG, S. AFRICA, 49.2 m. Addr. S. African Broad. Co. Daily exc. Sat. 11.45 pm.12.50 em.; Daily exc. Sun. 3.15-7.30, 9-11.30 am. (Sat. 8.30-11.30 am.) Sun. 3.30-4.30 or 4-5 am., 8-11.30
6.095	JZH	TOKYO, JAPAN, 49.22 m., Addr. (See 11.800 mc., JZJ.) Irregular.
6.090	CRCX	TORONTO, CAN., 49.26 m., Addr. Can. Broadcasting Corp. Daily 7.45 am5 pm., Sun. 10.30 am12 n.
6.090	Z8W2	HONGKONG, CHINA, 49.26 m., Addr. P. O. Box 200. Irregular.
6.085	HJ5ABD	CALI, COLOMBIA, 49.3 m., Addr. La Voz de Valle. 12 n1.30 pm., 5.10-9.40 pm.
6.083	VQ7LO	NAIROBI, KENYA, AFRICA, 49.31 m., Addr. Cable and Wireless, Ltd. Mon., Fri. 5.30-6 am., 11.15 am2.15 pm., also Tues. and Thurs, 8.15-9.15 am.; Set. 11.15 am3.15 pm.; Sun. 10.45 am1.45 pm.
6.081	YVIRD	MARACA18O, VEN., 49.32 m. 6-11
6.080	W9XAA	CHICAGO, ILL., 49.34 m., Addr. Chicago Fed. of Labor, Relays WCFL irregular.
6.079	DJM	BERLIN, GERMANY, 49.34 m., Addr., Broadcasting House, Ir- regular.
6.077	OAX4Z	LIMA, PERU, 49.35 m. Radio Na- tional 7-11 pm.
6.075	VP3MR	GEORGETOWN, BRI. GUIANA, 49.35 m. Sun. 7.45-10.15 am.; Daily 4.45-8.45 pm.
6.070	HJ3ABJ	BOGOTA, COL., 49.42 m., La Voz de Bogota.
6.070	CFRX	TORONTO, CAN., 49.42 m. Relays CFRB 7.30 am12 m., Sun. 10 am12 m.
6.070	VE9C\$	VANCOUVER, B. C., CAN., 49.42 m. Sun, 1.45-9 pm., 10.30 pm i am.; Tues, 6-7.30 pm., 11.30 pm1.30 am. Daily 6-7.30 pm.
6.069		TANANARIVE, MADAGASCAR, 49.42 m., Addr. (See 9.53 mc.) 12.30-12.45, 3.30-4.30, 10-11 am., 5un 2.30-4.30 am.
6.065	SBO	MOTALA, SWEDEN, 49.46 m. Re- lays Stockholm 1.30-5 pm.
6.060	-	TANANARIVE, MADAGASCAR. 49.5 m., 12.30-12.45, 3.30-4.30, 10-
6.060	W8XAL	CINCINNATI, OHIO, 49.5 m., Addr. Crosley Radio Corp. Relays WLW Tues., Fri., Sun. 5.45 am12 n., 11 pm2 am.; Wed. 5.45 am12 n., 9 pm2 am.; Mon., Thurs., Sat. 5.45 am2 am,
	(Con	Mon., Thurs., Sat. 5.45 am2 am., tinued on page 254)

BARTER Nº EXCHANGE -

the benefit of our readers, who wish to buy or anner radios, partie, phonographs. cameras, bicycles, many issue. All dealings accepted from any reader in any issue. All dealings accepted from any reader in any issue. All dealings accepted from any reader in any issue. All dealings accepted from any reader in any issue. All dealings accepted from any reader in any issue. All dealings accepted from any reader in any issue. All dealings accepted from any reader in any issue. All dealings accepted from any reader in any issue. All dealings accepted from any reader in any issue.

TRADE: \$21.00 NIFTY POWER Dauer telescope on tripod, tny electric racer with track, \$5.00 magician's set, Morris \$1.50 coll winder set, used radio parts for 5 meter transceivers, one or two. John Broughton, Harrison, Aik.

Atk

WILL TRADE A GOOD RCA VICtor portable phonograph. Value when the \$55. For good car radio or a good short wave receiver, or what? Kenneth Lessman, R. 2. Wakefield, Nebr.

WILL TRADE CANDLER CODE Course for B flat clarinet or good used shortwave receiver. George Stewart, 2529 Aisquith St., Baltimore, Maryland

WANTED JUNIOR CANDLER
Course, Will buy or trade for Packard
Lectro Electric Razor, Leslie Merz, 132
Millbank St., Rochester, N. Y.

Lectro Electric Razor. Leslie Merz. 132
Milliank St. Reclienter. N. Y.

TRADE - SW3 2V DC. PHILLO
storage battery, also 3,000 foreign
stamps in album catalog about 375.00.
Wait—candid camera. F3.5 lens. or
what? W. E. McLain. 105 West. Michigan Ave. Marshall. Michigan
Ave. Marshall. Michigan
Ave. Marshall. Michigan
Ave. Marshall. Michigan
WILL TRADE 107 SPEAKER. 8X
telescope, 20 issues Popular Mechanics.
10 Popular Science. 60 scientifiction
magazines, fine postage stamps for
good RCA record player, or what have
you? Frank Stof. 121 Passaic Street,
Passaic. N. J.

1F YOU ARE INTERENTED IN
Radio a SWL card or 10 diff. stambs
will bring you a membership card of
a corresponding radio club. P. Frantz.
HOS 87. Coplay, Pa.

WILL PAY CASH FOR TRUM
pet mutes—solo tone, cup, wa wa. etc.
Also want good bug. Will trade Kodaroy 16mm, projector and films. Please
write, giving details, to 18ob Ferguson. 605. Santa Barbara Rc. Iserkeley,
Catif.
WILL TRADE COMPLETE BUSI-

WILL TRADE COMPLETE BUSI-

Calif.

WILL TRADE COMPLETE HUNINESS correspondence course costing \$85.00 new for 8mm camera and projector. Write for details. Alfred Johnson. Cleveland. Minnesota.

SWAP—SPAN18 H GUITAR farched body and key board. ebony arm rest; guaranteed good as new; \$22.50 value) for good 22 rifle; late Rider's manuals. or what have you' Write Ervin Quade. % Cavanagh. Wallatla, N. D.

WILL GIVE AN ATWATER KENT Genemotor, hi-impedance magnetic pickup and motor, for the use of your code machine for one month. Teleplex, etc. Or what have you' Ernest Marko, 352 33 Str., Astoria, L. I. C., N. Y.

WANTED—SW RECEIVER 3 OR 4 tube A.C. Would like Sky Buddy, Have Packard Lectro-Shaver and tube A.C. Would like Sky Buddy, Have Packard Lectro-Shaver and tube A.C. 1936 model radio, R. C. Murrell. Manchaster. New York.

SWAP U.S. STAMP COLLECTION. 330 diff. for a good used tobe tester such as a Million or Superior make. Kenneth McLein, R. R. 3, Arcanlum. Ohlo.

Kenneth McLain, R. R. 3, Arcantum.
Ohto.

ILVE: PHILCO CHASSIS. MODel 90, 9 tube complete, speaker. 5
tube General Electric auto radio, Arvin dual band table receiver. Beat offer in Phone Xmitter takes all, or what have your J. C. Kuhik. 37 Pinstreet, G. Barrinaton, Mass.

WANTED: TEST ENTIREMENT.
WINTED: TEST ENTIREMENT.
Will buy or trade. Have power supplies, phonograph pick-up and motor, speak-ers, meters, transformers, snapshot camera and many modern receiving parts. Will answer all letters. C. Fortiers, 368 Itesserer. Ottawa. Ont.

WANTED: GOOD SHIGHT WAVE receiver. Will trade Winchester 32 special carbine good condition. S. C. Molson. Redford. Que., Canada.

WILL TRADE COMPLETE 12 volume course in Salesmanship and Sales Management, by International Correspondence Schools, brand new; for Welti camera case, or what have you in photographic supplies? N. R. Thornton, Somerville, Ohio.

HAVE LOTS OF BOOKS, SOME

HAVE LOTS OF BOOKS, SOME fiction, some text, some new, some old. Will trade for radio or mathematic books. List on request, Paul Bahr, 1205 W. 10th St., Marion, Ind.

BOOK OF KNOWLEDGE 20 volumes, good condition, educational for children, cost \$50. size 10° x5° x1°. Want SWAC. 20 meter coils, power pack or Sargent 10, good condition.

T. Marks, 10019 96th St., Ozone Park, L. L. N. Y.

WANTED: USED CODE TEACHing machine with tapes. Will pay cash
or will trade electrical. sho-card and
cartooning courses. Mild. stamps. Archinald Bursey. Burlington. Green
Bay. Newfoundland.
WILL. TRADE AMPERITE VElocity Microshone—chronium plated.
Ilke new. Want FIRTA or X. Will.
IREADE ENERTOR SET. RADIOLA.
20 electrified. Stienite A.C. 6, 100
back Issues S.W.C. and other radio
magazines. Want oscilloscobe. service
equipment. parts. S.W. super. Fred
Humphrey. New Baltz. N. Y.
TRADE ENERTOR SET. RADIOLA.
21 TRADE TREATOR SET. RADIOLA.
22 electrified. Stienite A.C. 6, 100
back Issues S.W.C. and other radio
magazines. Want oscilloscobe. service
equipment. parts. S.W. super. Fred
Humphrey. New Baltz. N. Y.
TRADE TAXIdermy from NorthWestern School of Taxidermy risikinty
damaged). Will swap for Kodak folding canners or any good folding camera.
All inquirles answered. Al. Comperda.
4868 So. Seeley Avc. Chicaso.
SWAP 70 COPIES LATES T
sheet music and folios for transmitting
conclensers or parts. All letters answered. R. E. Ward. P. O. Box 23.
Granger. Wash.

HAVE ANTIQUE RCA IIIA BATtery receiver using 4 Wibli Lubes. No

condensers or pairs. All referes swered. R. E. Ward. P. O. Box 23. Granger. Wash.

HAVE ANTIQUE RCA IIIA BATtery receiver using 4 Will1 tubes. No tubes furnished, rest is ordinal. Trade for camera or wat sa? W. S. Crooks. WSLVG. Box 15. Stow. Ohlo.

SWAP A BAIRD SHORTWAYE and television receiver and a set of Oliuk in Octo colls 18 to 550 meters. Power pack for 71 tubes. beautiful Tooley cabinet for what have you: David. Gross. 2145 Ocean Ave., WILL TRADE GOOD STAMI. October 19 Collection over 500 stamis, for a 40 or 80 meter crystal. Also want type 46 tube. Jim O'Rourke. 2018 So. Nicolet. Shoux City. Iowa.

HAVE IRWIN 16MM MOVIE camera. Wright & Ditson golf clubs. 3 irons. Griver and bag; 465KC crystal. Watcha got? Bill Sampson. Jr., 2008 Floyd Ave. Richmond. Va.

WANTED: ONE UNED LAFA, yette Minute Man receiver 16 meter; also used Knight 3 watt utility power supply and ambilifier. R. Hull. WIKLM. 888 Ridge Rd. Hamden. Omn.

WILL SWAP THREE EARLE.

WILL SWAP THREE EARLE Liederman physical culture books, cost \$9.00, also four Cadet System aviation books, cost \$12.00. Both complete sets, almost new. What am I offered in trade? Howard Marshall. 1300 Loui St.. Syracuse. N. Y.

SHORT WAVE LISTENERS IN the United States and foreign countries who would like to exchange cards, countries who would like to exchange cards, countries who would like to exchange cards, 21B North 10th Street, Philadelphia. Penna.

SWAP 2 TUBE ELECTRIC RADIO

delphia. Penna.

SWAP 2 TUBE ELECTRIC RADIO for 5 meter transceiver, good condition. Have 6 copies mechanical magazines. Swap for 4 copies S.W.C. or UST. Want Radio Call book, M. Konon, 48 Edwards St., Patchokue, L. I., N. Y. TRADE ARGUS CAMERA COMplete with carrying case and stranslate General Electric F-53 five tube 1938 receiver. WSJZT. Alfred, New WILL SWAD SCA

WILL NWAP \$50.00 worth of radio parts enough to make several radios. All letters answered, picture on re-quest. Send your list. Interested in cameras or what have You? Walter Kepner, 242 N. Oxford, Indianapolis. Indiana. WILL SWAP \$50.00 worth of radio

Indiana.

WILL TRADE: EARPHONES.
"Amateur Handbook." stamps, radio parts, or camping equipment, for good handset or microphone. What have you? Will send "SWL" for one of yours. Frank Hoose, 424 Main St., New Rochelle. New York.

yours. Frank Hoose, 424 Main St., New Rochelle. New York.

1 WILL TRADE: A RADIO FUNdamental course also a stamp collection of about 100 foreign stamps. What have you? Bill R. Schroeder. 803 Wisconsin. Peoria, Illinois.

8 HORT WAVE LISTENERS OF the world, let's swap SWL cards. Also like to correspond with anyone outside of the United Rates. I QSL, 100%. QRA: Robert D. Cooley. 247 Marion Street. Rochester. New York. U.S.A.

WILL TRADE: 1 57 MAGNETIC speaker for a 365 umf. variable condenser or a 140 mmf. midget variable condenser. Harold Ellison. 913 State Street. Albion. Nebr.

HAVE COMPLETE SAM MOVIE outfit. Want Teleplex. Instructograph. Candler course. or what have you? Will swap SWL's 100%. Harold C. Kaley, 432 No. 9th St., Lebanon, Pa.

HAVE 200 LB. BAITBELL WITH course, dumbbell and kettle bell handles, also have cash. Want: Service equipment, oscillator, analyzer, tube checker, service manuals, etc., short wave equipment, rife, or 7 C. Zellabs, H3 Wright St. Withinston, N. C. HAVE "ALADDIN" NICKEL and copper portable electroplater in good condition. Also over 3000 different U. S. and foreign mixed. What have you to offer? Norman Badden, 163-481, John's Place, Brooklyn, N. Y. HAVE 25 WATT 5 METER transmitter complete, also 5 tube super-regenerative receiver. Want Sky-Chief, Sky Buddy, etc. Will answer all letters. Write Victor Samarchza, 1044 Longfellow Ave., Bronx, N. Y. TRADE—5 TUBE DUPLEX

TRADE — 5 TUBE DUPLEX transceiver, never used, complete, tubes, mike, 2 antennas, speaker, cost \$33\$. Want good 10 watt P.A. system, with, without mike, speaker, Austin Swensou, \$93\$ E. 42 St., Brooklyn, N. Y.

HAVE OLIVER NO. 9 TYPE-writer, A-1 cond., earphones, new other articles of value, send for list. Want 8W3 or similar revr. Daniel Platek, 225 Division Ave., Brooklyn, N. Y.

HAVE OVER 2500 DIFFERENT U. S. and foreign stamps to trade stamp for stamp, 100 cachet covers, back issues Radio News. National Geographic magazines, What have you's Norman Golubowitz, 1540 Sterling Place, Brooklyn, N. Y.

WANTED ASTATIC PICRUP AND Mike, crystal type, radio parts (any kind). I have 1 Readrite model 710 tester, will swap for value of \$10.00, Alfred B. Shenton, Box 248, East Liverpool, Ohio.

WILL SWAP A MAGNAVOX DY-namic speaker, 6-12 volt field; Ford generator rewound for 8 volt slow speed wind charger and a metal locator, What have You' Annos Thorson, Rural Route 2, Verons, Wisconsin.

SWAP--VARIOUS ISSUES OF radio magazines (back issues to 1934) and radio books, banjo uke, typewriter, Want S.W. receiver or meters or what? Arthur Snape, 212 Milton Road, Lake-wood, Rhode Island.

wood, Rhode Island.

TRADE "EILEN 3B" THREE tube battery receiver and new "Pocket Sportset" kit, both in perfect condition, For a 1935 "Prof. Doerle" battery receiver in perfect condition. Alexander Podstepny, 217 Pine 8t., 3rd Fr. Pidla, Persa.

ENCHANGE RACO 5 TUBE AC-DC 2-600 meters. Perfect condition. For SW3 or good T.R.F. revr. Schoon-over, Oakland, N. J.

CAHERA WANTED, 1-5/8x244 OR 24x244 with fast lens, also Remington or Winchester 22 callper autoloading rifle. I have Master Teleplex, also numerous radio parts. Glenn Little, Edgewood, Md.

TRADE MAGNETIC SPEAKER, camera, Picture making outfit, 300 pre-cancels, 200 post marks 3 tube B, C. kit, several books, also 10 mini-ature books, bando-uke, punch boards, field glasses, other items, want candid camera and? R. Lewis, Griffithville,

HAVE STAMP COLLECTION OF about 100 foreign stamps also reproductions and clippings about stamps, also radio fundamental course. Will trade. Make me an offer. Neison Schroeder, 521 2nd. Peoria, Ill.

WILL SWAP A THOUSAND FOR-elgn, a hundred and twenty U. S. stamps mounted in neat album for any kind of camera or equipment. All let-ters answered. John Oster, 29 Honner St., Dayton, Ohio.

WANT BROWNING "35." SKY-Addy, Super-Clipper, Sky Chief, A.C.R. 138. "175." "155." Have All-Star Jr., complete, colis 13-565 meters, metal cabinet (16x12x8) less Speaker, Settle difference if any. Elwood Brooks, 1636 E. 36th St., Cleveland, Ohio.

Obio.

WOV'LD LIKE TO RECEIVE LETters from anyone in any country except
the United States or Canada. All letters will be answered by return mail.
QRA—Alan E. Arnold. 7238 Ridgeland
Avenue. Chicago. Illinois. U. S. A.
WILL TRADE STEVENS 22 CAL
repeating tiffe for complete Junior
Candler course. Charles 9. Gossick,
412 N. "C" St., Fanfield, Iowa.

(Continued on page 254)

(Continued on page 254)

BARTER and EXCHANGE FREE ADS (continued)

COMPLETE KIT. 9 TUBE SET. 6D6. 6A7. 76. 78. 75. 76. 6E5. 6F6. 80. 5 Band, switch colls, Iron core. I.F. Jensen speaker, instructions. Trade for smaller kit or receiver. Whitney Anderson, Quant, Trass. SWAP RADIO PARTS FOIL UNIVER 8 mm. movie camera and projector. Write Wadel Welch, Settles Hotel, Big Spring, Texas.

Texas

Spring, Texas.

HAVE RADIO PARTS, BOYS'
magazines, power supply, stamps. Want
3-4 tube A.C. S.W. receiver, code
machine, or SWK4 or SWK6 plug-in
coils, Leonard Makela, 129 5th Ave.

TRADE TWO TUBE KADETTE AC-DC Pocket and ninety standard radio and methaniand ninety standard radio and nechanical magazines for small volt-ohm at easer. All queries answered. Edgar Rice, Hatton, N. Dak.

TRADE TWO TUBE KADETTE AC-DC SW set and ninety standard radio and mechanical magazines for small volt-ohm at easer. All queries answered. Edgar Rice, Hatton, N. Dak.

TRADE: 3 TUBE=4 AC-DC SW set, described in April 1985 SW&T. Just bullt, Want class A or B p.p. transformers or test equipment, Luigi D. Minkace, 89 Elm Street, West Newton, When ATTENTION SWL'S, U. S. AND foreign, Will correspond and swap SWL cards, QRA—Woodrow E, Metz-ter, 604 St., Bedford, Indiana, U. S. A. SWAP: 100 MMF, SPLIT STATOR articles transmitter condenser, 160

SWAP: 100 MMF, SPLIT STATOR variable transmitter condenser, 160 meter crystal 1444 freq., holder, 1600 volt transformer, Straight key, P.A. equipment for any test equipment, D. Oehlson, Shine's Radio Shack, 69 W 23 St., Chaitanora, Tenn.

HAVE LARGE AMOUNT OF RA HAVE LARGE AMOUNT OF RA dio parts, tubes, magazines U. S. foreign stainps and albums to swap for British Colonies and alrmail stainps cameras, melers, mikes, elec. clocks or what have Sou? W2LAG, 2807 Claf-lin Ave., N. Y. C.

SHORT WAVE LISTENERS IN all countries. Would like to exchanke SWL cards with anyone anywhere. QRA Jack DeMay, 6.55 90 Street. Brooklyn, N. Y., U. S. A.

WILL SWAP SWL CARDS, SEND your cards. We will send our cards. A. J. Schwartz, P. O. Box 693, Albany, N. Y.

TRADE: 30 ISSUES OF SHOIT Wave Craft, used stamps, "Mu Chlang" same, bike and radio parts, Wanted: AC-DU sets, stamps, or what have you? All replies answered, Al Miller, 22 Steiner St., Lawrence, Mass.

HAVE REMAINS OF COLLEGE chemistry course kits, 250 chemicals in small vials and jars, Want five meter receiver or transceiver or pliotographic enlarger. What have you's Martin Miller, 881 West 193 St., New York City,

HI-POWER FACTORY B U I L T commercial radio transformer 110-220 pri. 3309-2200-1850 each side center at 3½ K.V.A. New. Trade for service manuals. Write Don M. Wheery, W9DEX. 404 N. Pinet, Jefferson.

WHL SWAP MY SWL CARD FOR yours. All cards and letters answered. Merion Hiatt, Dryden, Wash.

WILL TRADE 11 TUBE, 2 BAND, Model FS-30, Lafayette radio for a Ballicrafter's Sky Buddy, or other suitable short wave receiver. Radio used 3 months. Good as new. John Wylie, Worler, Idaho.

I WILL TRADE 17 ISSI'ES OF Open Road for Boys for a crystal is good condition for any amateur band Richard Kershaw, 846 University St. Springfield, Mo.

WOULD LIKE TO EXCHANGE SWL eards with any SWL in U.S. or in foreign countries. MI cards received will be answered with my eard. John Ballin, 40 East 66 St., New York, N. Y.

II A V E NTMEROUS AC-ACDC and DC shortware sets. AC-DC two band super, all kinds radio parts. Want cameras, phono pickup, turntable or what later you? Exchange lists, John Cram, Upper Sandusky, Ohio.

WANTED—I'SED SW3 OR HAL-licrafter Sky Ruddy, will trade Su-preme model R5 tube checker or Auto-matic sender, cash extra if necessary, write for complete dope. J. Bradshaw, W3GPP, DG-2-C. Grand Junction, Colorado.

HAVE VARIOUS RADIO MAGAZINES, Modern Mechanix, Oct. 1936 to date. Popular Science, other magazines, Number of books, mostly youths, Want radio parts, 5 meter equipment, Javis Hinkle, 515 Pitishurgh Ave. Fairmost, Wat Virnits.

TRADE FOR WILAT HAVE YOU? Readrite model 23A tester in fine condition, F. Vieweger, 1411 S. 17th St., Manitowoc, Wis.

I HAVE AN EASTMAN KODAK Auto Focus Enlarger to dispose of, perfect condition, complete, Will trade for photographic apparatus or Argus, Hoyt Reischilng, 818 N. Alamo St., San Antonio, Texas.

ENCHANGE 38 ACRES OF LAND bordering on small lake near Cheboyman, Michigan, for 30 tube Seott Philharmonic radio, Land valued at \$400.00-3500.00, No other deal wanted, Don Newbold, 218 Locust St., Akron, Ohlo.

WOULD LIKE TO EXCHANGE SWL, eards with any NWL in I. S.

Oblo.

WOULD LIKE TO EXCHANGE
SWL cards with any SWL in U. S.
or foreign countries. All mail acknowledged. Jack Koeneman, 1237 West
Copper St., Butte. Mont.

Copper St., Butte. Mont.

WANTED: NATIONAL 2 VOLT
IV 1592 SW-3 receiver, Also following
colls for same, 9-15 GC, 13-25 GC,
10 BS, 20 BS, All must be first class
cundition. Name your lowest. H. R.
Lyon. Homestead. Florida.

SWAP POLO D.X. 4 SHORT
wave converter, Kingston B eliminator
135 volts, telegraph key sending and
receiving mark Menominee, for Rider's.
Gernshack manuals. Readrite analyzer
or others, G. H. Dufour, 51-4eme, Rue,
Oueliec, Canada.

TRAD E. BELLTERENTY, NAT.

TRADE BEAUTIFULLY FINIshed in polished chromium. Silver
Masterplece All-wave. excellent condition. Desirous of obtaining table model
receiver, such as Hammarlinid or simlar. Write Glein Watt. Chanute, Kan.
MARTIN HIGH SPEED "BUG."
used very slightly, in excellent condition. Will swap for what have you in
radio or photographic lines. Robert L.
Lanford, Avondale Estates, Ga.

WANT A STENCIL OR MULTI-graph machine. Have models, molds, etc. Will start you in plastic business manufacture bookends, statuettes, ashtrays, wall plaques, etc. Interesting and profitable work. J. A. Schaeffer, Winfield, III.

A NUMBER OF TEXT ROOKS National Salesman's Training Course, copies of Radio News, exchange for good short wave parts or servicing equipment. W. F. Rouse, 212 Wells St., Renton, Washington.

WANTED: PHONE X'MITTER UP to 25 watt, must be in perfect order, and as new Send full details of re-sults obtained and price to Kearton Gee. Glynn Brough. Hazel Grove, theshire, England.

SWAP TEXOR GUITAR, SPALD-ing Blue Streak hockey skates for small A.C. or A.C.-D.C. skip-band or short-ware set. Also have new and used parts and tubes. Louis J. Hoff-man. 98 Vermilyea Ave.. Manhattan. N. Y. City.

190 BRONZE WATCH FOB PER-petual calendars. Sold some for 35 cents each. Exchange for high power binoculars or high power microscope. Send description. O. Dodge, Darling-ton. Mo.

100. Mo.

WANTED: NATIONAL HALLicrafter's or? receiver, candid camera.
Melasner Signal Shifter, trade Rack
combination McMurdo Silver communications superhet and Ultra Stratosphere "10" transceiver complete with
matched speakers: "61.6" xtal cu
metal cabinet transmitter. W80QU.
Wellsville. N. Y.

WOULD LIKE TO SWAP 5
prong plug-in coils for ,00014 condenser 9½ to 600 meters for standard
i prong coils for ,00014 factory wound.
Mex Radesky. CCC Co., 297-F-55.
Lolo Creek, Missoula, Mont.

Jolo Creek, Missoula, Mont.

SWAP NEW ONE TUBE ALI, ware radio complete with tube and coil in original carton. Want telegraph key, code oscillator. 80 meter crystal or what have you? Henry Borkin, 118 N. Main Street, St., Marys, Ohlo.

WANTED: FIRST DAY COVERS, cachets, etc. Trade, buy, for radio parts, stamps, albiums, developing set worth \$2.00 inever used), printing box, Answers assured all, For details write S. Furukawa, P. O. Box 1230, Honolulu, Hawaii.

VE3AFY, 441 McLeod Street, Ottawa, WOULD Like TO EXCHANGE and boyle and Dartleulars, WOULD Like TO EXCHANGE and any Doyle 319 East 2nd St., Florence, Colo.

WILL TRIVE POST CARD

WANTED: ROOMS

WANTED: ROOMS

WANTED: ROOMS

WANTED: ROOMS WANTED—10 AND 40 METER bandspread coils for A.C.S.W.3. Also short wave general coverage coils for same. State price and particulars. VE3.FY, 441 McLeod Street, Ottawa. Ontario, Canada.

WANTED: RCA—B.F. A U D I O Oscillator or other make. Will trade for meters, parts, books, etc., or for cash. Stanley J. Nicewicz, 79 Church St., Broad Brook, Conn.

WILL SWAP 6800 ST A M P Sclettic bonoffs by hotors 6 tupe 100 M T A M P Sclettic bonoffs and condenser tester A I condition. General Motors 6 tupe 1100 AC radio. Need Ham parts. Was as litelard Dawson. 1308-F. The Dalles. Ore.

WANTED: ONE OR TWO TIBE receivers. Also want a 1 prong 10 meter coil. Will offer radio parts, radio magazines and tupes. Also want stamps. All correspondence answered. John B. Russell. Box 145. Coffax. Wiaconain.

SWAP COMMUNICATIONS SU-

Wisconsin,

SWAP COMMUNICATIONS SUperhet, tunes 16-545 meters, fully self contained, for a portable typewriter. Will also awas for a south of the contained for a good folding camera, John J. Vilkas, 1315 South 49th Court, Cleero, Illinois,

TRADE BACK COPIES RADIO News from first issue to May 1938, Radio-Craft, also other books for radio parts. G. E. Martenis, Putney, Vermont.

HAVE IBMUN 2000.

parts. G. E. Martenis, Putney, Vermont.

HAVE IRWIN 8MM PROJECTOR and art films. linotype keyloard and course, magazines, motor scoter, I tube 'rooley radio, candid cameras. Wan Keystone' 8", outhoard motor model plane engine, Roscoe, 133 W. Irosal 81. Columbus, Ohio.

SEEKING: GEN. ELET. EXPUSure meter: Kalart synchronizer; 9
2½ 33½" plate holders, sheaths; current Pat. Off. Gazettes; postal scale; electrolysis course, book; prism binocular; counting machine. Offerins: Cash; \$40; 12-colume Pelmanism mind training course; all "popular" mechanical magazines. Consumers Union. Beaders. Science. Fact-Digestis); microscope; 110V AC-DC revers. sew. mach. motor (minus treadle). Andrew Vens. 117 Edgecombe Ave., New York City.

City.

TRADE FORTY RAILROAD ENgine photos (2½ x1½ 1. All different U. S. roads, for \$1 any issues unused commemorative U. S. postage stamps. J. Connelly, 439 St. John St., Portland, Maine.

land, Maine.

I HAVE BOXING GLOVES, NO. 9
Oliver typewriter, shotguns, new 410
slingle—12 and 10 double, Corey electric glass coffee maker -new, etc. Want
large size cuckoo clock, 22 automatte
rifie, standard makes of 21 jewel
watches, Civil War pistols, E. W.
Goodman, 120—11th Street, Charleston, Illinois.

SWAP_WOAD, MARCH.

Goodman, 120-11th Street, Charles on Illinois.

SWAP—WOOD WORKING TOOLS.

SWAP—WOOD WORKING TOOLS.

swatch knife and chain set new, welders' goggles, new folding camers, two loud speakers, big list. Want type-writer, sbotguns, Mondena pixeons or Earl Hoeft, Brainerd, Minneson S. Earl Hoeft, Brainerd, Minneson Creat Hoeft, Swap for what have tall \$8.00 each, Swap for what have golden to the swap for what have golden to the swap for what have tall \$8.00 each, Swap for what have golden the swap for what have golden the swap for what have golden the swap for she type-writer, sewing machine, radio, books; send for list. Kipe. Shade Street, Lexington, Massachusetts.

WANT SWAP (OLLECTION OF 12

send for list. Kiyee. Shade Street, Lexington, Massachuseits.

WILL SWAP (OLLECTION OF 12 tricks, Jokes and noveities for 10 birfalo nickels before 1830 or equal value. Vie Latio. Lorain. Ohio.

FOR SWAP: I MODEL 28 ROSCII radio with 8° speaker in good condition. 1—410 double ehot gun nearly new. Western Field. L—Bolt action box magazine 22 L.R. 6 shot new. For what have you of equal value? Want short wave radio. George W. Pearson. 302 South Granite Street. Present Arluna.

WANT ENTIA, FINE USED U. S. stamps. Have \$60 Painer Photoplay course; new \$2.95 Realthe (Earette Lighter; new \$2.50 leather pocket lefter case and matching bill fold. Palmer, 1101 Maple. Downers Grove. Illinois.

AMERICAN AND COLLER'S magazines. Maywood Business Encyclopedia. Clipping Manual, Records. Falcon camera. Want radio books, parts, musical instrument or? Jerome Pieffer. 1924 Larkins Way, Pitisburgh. Pa.

burgh. Pa.

KEYSTONE 16MM PROJECTOR.

motor driven and re-wind. 100 ft.
capacity. used only 4 months. Seveo
100 ft. flin subjects. Will exchange for
8mm projector or camera. F. Lucas.
1258 Ravine St., Munball. Pa.

FOR SWAP — KRISS KROSS

warte for complete dope. J. Bradshaw, with for complete dope. J. Bradshaw, Colorado.

WANTED. A ONE OR TWO TUBE.

WANTED. A ONE OR TWO TUBE jector. Key. 30, 99, 79, 80 tubes for S.W. receiver. A.C. or hatteries. Harold Held, 37 Clark St., Paterson, N. J. bert, Jr., Box 799, Lancaster, Call. ambridge, Pa. ambridge, Pa. ambridge, Pa. ambridge, Pa. ambridge, Pa.

W/ LIC W/C. ..

	Worl	d S-W Stations
	(Conti	nued from page 253)
Mc.	Call	
6.060	UAXEW	PHILADELPHIA, PA., 49.5 m. Re- lays WCAU Tues., Fri., Sun. 12 n11 pm.; Wed. 12 n9 pm.
6.057	ZHJ	PENANG, FED. MALAY STATES, 49.51 m. 6.40-8.40 am., except Sun., also Sat. II pmi am.
. 6.054	HJ6ABA	PEREIRA, COL., 49.52 m. 9.30 am 12 n., 6.30-10 pm.
6.050	HPSF	COLON, PAN., 49.59 m., Addr. Carlton Hotel. Irregular.
6.045	XETW	TAMPICO, MEXICO, 49.6 m. ir- regular 7-11 pm.
6.042	HJIABG	Addr. Emisora Atlantico. II am 11 pm.; Sun. II am8 pm.
6.040	W4XB	MiAMi BEACH, FLA., 49.65 m., 9-11 pm. Relays WIOD.
6.040	WIXAL	BOSTON, MASS., 49.65 m., Addr. University Club, Irregular.
6.040	YDA	TANDJONGPRIOK, JAYA, 49.65 m., Addr. N.I.R.O.M., Batavia, 10.30 pm2 am.; Sat. 7.30 pm 2 am.
6.033	HP5B	PANAMA CITY, PAN., 49.75 m., Addr. P. O. Box 910, 12 n1 pm., 7-10.30 pm.
6.030	VE9CA	CALGARY, ALTA, CAN., 49.75 m. Thur. 9 am1 am.; Sun. 12 n 12 m.
6.030	OLR2B	PRAGUE, CZECHOSLOVAKIA, 49.75 m. (See 11.875 mc.) Thurs. 4.45-5.10 pm.; Wed. 5.15-5.40 pm,
6.023	XEUW	VERA CRUZ, MEX., 49.82 m., Addr. Av. Independencia 98. 8 pm 12.30 am.
6.020	DIC	BERLIN, GERMANY, 49.83 m., Addr. (See 6.079 mc.) 10.40 am 4.30 pm.
6.017	нізи	SANTIAGO DE LOS CABALLEROS D. R., 49.85 m. 7.30-9 am., 12 n 2 pm., 5-7 pm., 8-9.30 pm.; Sun. 12.30-2, 5-6 pm.
6.015	PRA8	PERNAMBUCO, BRAZIL, 49.84 m., Radio Club of Pernambuco, 6-9 pm.
6.010	OLRZA	PRAGUE, CZECHOSLOVAKIA. 49.92 m., Addr. (See OLR, 11.84 mc.) Thurs, 4.45-5.10 pm.; Wed. 5.15-5.40 pm.
6.010	coco	P. O. Box 98. Daily 7.55 am 12 m., Sun, until 11 pm.
6.010	VK9MI	 S. KANIMBLA, 49.92 m. (Travels between Australia and New Zea- land). Sun., Wed., Thurs. 6.55- 7.30 am.
6.010	CJCX	SYDNEY, NOVA 5COTIA, 49.92 m. Relays CJC8 7 am1 pm., 4-8 pm.
6.007	ZRH	ROBERTS HEIGHTS, S. AFRICA, 49,94 m., Addr. (See ZRK, 9,60 mc.) Daily exc. Sun. 10 am3.30 pm.; Sun. 10.30 am12 n., 12.15- 3.15 pm. 12.50 am. pm12.50 am.
6.007	ZRJ	49.94 m., Addr. S. African Broad- cast. Co. 3.30-4 pm. exc. Sun.
6.005	HP5K	COLON, PAN, 49.96 m., Addr. Box 33, La Voz de la Victor. 7-9 am., 10.30 am1 pm., 5-11 pm.
6.005	CFCX	MONTREAL CAN. 49.96 m. Can.

		am12 m.; Sun. 8 am10.15 pm.
.005	VE9DN	DRUMMONDVILLE, QUE., CAN.,
		49.96 m., Addr. Canadian Mar-
		coni Co.

MONTREAL, CAN., 49.96 m., Can. Marconi Co., Relays CFCF 6.45

MOSCOW, U.S.S.R., 49.97 m, Ir-6.004 RV59

MONTEVIDEO, URUGUAY, 49.98 m. Addr. Rio Negro 1631. Relays LS2, Radio Prieto, Buenos Aires. 10.30 am.-10.30 pm. 6.002 CXA2

SALISBURY, RHODESIA, S. AFRICA, 50 m. (See 6.147 mc., ZEB.) Also Sun. 3.30-5 am. 6.000 ZEA

MEXICO CITY, MEX., 50 m., Addr. P. O. Box 79.44. 8 am.-1 6.000 XEBT

=End of Broadcast Band=

LISBON, PORTUGAL, 50.15 m., Addr. Rua Capelo 5. 3.30-6 pm. 5.977 CS2WD HUANCAYO, PERU, 50.16 m. La Voz del Centro del Peru. 8 pm. 5,975 OAX4P on.

5.968 HVJ VATICAN CITY, 50.27 m. 2-2.15 pm. daily; Sun. 5-5.30 am. GUATEMALA CITY, GUAT. 50.47 m. 4-6, 9-11 pm.; Sun. 2-5 am. 5,940 TG2X

Call Mc. CURACAO, CURACAO, 50.47 m., Mon., Wed., Fri. 6.36-8.36 pm., Sun. 10.36 am.-12.36 pm. 5.940 PJC1 MARACAIBO, VEN. 50.52 m., Addr. Radio Popular, Jose A. Higuera M. P. O. Box 247. Daily 11.43 a.m.-1.43 pm., 5.13-10.13 pm.; Sun. 9.13 am.-3.13 pm. 5.935 YVIRL VALENCIA, VEN., 50.71 m. Irreg. 5.913 YV4RP MAFEKING, BRI. BECHUANA-LAND S. AFRICA, 50.84 m. Addr. The Govt. Engineer, P. O. Box 106, 6-7 am. 1-2.30 pm. 5.900 ZNB 5,900 TILS SAN JOSE, COSTA RICA, 50.85 m. BARQUISIMETO, VEN., 50.86 m., Addr. La Voz de Lara, 12 n.-1 pm., 6-10 pm. 5.898 YV3RA PORT-AU-PRINCE, HAITI, 50.89 m., Addr. P. O. Box A103, 7-9.45 5.892 HH2S TAIHOKU FORMOSA, 50.9 m. Works Tokio 5-10 am. irregular. 5.890 JIC 5.885 HI9B SANTIAGO, D. R., 50.95 m. Irregular 6-11 pm. TEGUCIGALPA, HONDURAS, 51.06 m. 1.15-2.16, 8.30-10 pm.; Sun. 3.30-5.30, 8.30-9.30 pm. 5.875 HRN SAN PEDRO DE MACORIS, D. R., 51.25 m., Addr. Box 204. 12 n.-2 pm., 6.30-9 pm. 5.855 HIIJ



Short Wave League

at a Directors Meeting held in New York City. New York, in the United States of Clarence, the Short Wave Reague has elected

John & Müller

a member of this league.

In Witness whereof this certificate has been officially signed and presented to the



This handsome certificate is presented FREE to all

membe		SHORT WAVE LEAGUE. The full 1/4" x 91/2". See page 248.
5.853	WOB	LAWRENCEVILLE, N. J., 51.26 m., Addr. A.T.&T. Co. Works Ber- muda nights.
5.845	YVIRB	MARACAIBO, VEN., 51.3 m., Addr. Apartado 214. 8.45-9.45 am., 11.15 am12.15 pm., 4.45- 9.45 pm.; Sun. 11.45 am12.45 pm.
5.030	TOD	SHINKYO, MANCHUKUO, 51.46 m. Works Tokyo 5-10 am., irreg.
5.825	TIGPH	SAN JOSE, COSTA RICA, 51.5 m., Addr. Alma Tica, Apartado 800. 11 am1 pm., 6-10 pm. Relays TIX 9-10 pm.
5.013	TIGPH2	SAN JOSE, COSTA RICA, 51.59 m., Addr. Senor Gonzalo Pinto, H.
5.800	YV5RC	CARACAS, VEN., 51.72 m., Addr. Radio Caracas. Sun. 8.30 am., 10.30 pm. Daily 7-8 am., 10.30 am1.45 pm., 3.45-9.30 pm.
5.790	JVU	NAZAKI, JAPAN, 51.81 m. Works JIC and TDD irregular.
5.758	YNOP	MANAGUA, NICARAGUA, 52.11 m. 8-9.30 pm.
5.740	YV2RA	SAN CRISTOBAL, VENEZUELA, 52.23 m., Addr. La Voz de Tachira. 11.30 am12 n., 5.30-9 pm., Sun. till 10 pm.

GUATEMALA CITY, GUAT., 62.23

BARTER and EXCHANGE FREE ADS (continued)

WANT: BOUKS ON INDIA OR British East India Company. Offer: Standardyne radio, gold Eigin watch needing overhaul, Durham Duplex and Gem razors used once each, miscellaneous small-change coins of Balkans, Turkey, Syria, l'alestine, Egypt, India, books of many kinds, complete file "Coronet," R. C. Rankin, 300 Fenway, Boston, Alass.

LOOK! COMPLETE INSTRUCTIONS for making Flexible Molds, Used for casting imitation marine statues, noveltles, hones, and others, A real money making opportunity for enerprising people. What have you? Ace, 1017 North McBritel, Syracuse, New

money making opportunity prising people. What have you? Ace, 1917 North McBride. Syracuse, New

WANT TO BUY OR SWAP FOR old tooth puller, known as kant hooks, turn keys, or cork screws, old hand cuffs, or what have You? Write me your wants, a collector and antique dealer, A. H. Simonton, Wiscosset, Maine.

Maine

WANTEI): "PNYCHIANA, THE
New Psychology and Brain Building"
—20 lessons by Wilmans and Puriton,
Edwin J. Dinigle course, Rosicrucian,
physical culture course, Rosicrucian,
bypnolism course, information where
to buy 5 contest publications for contesters, many other things to swap,
Write!—Box 87—R2, Alpha, Minnesota.

with pictures; pair Klaxon horns; with pictures; pair Klaxon horns; miniature talking part Klaxon horns; African Grey pages, the whetling african Grey pages, of annu new; Esquarias; prives movie camera; medical ournals; Brandes header; steel beartrap. Want old prints, lithographs, engravings in color; historical flasks, bottles; music box. W. Gary Thompson, Lake View Terrace, Asheville, North Carolina.

North Carolina.

WILL EXCHANGE BEADS OR
buttons (overall and pants buttons
harred). Have larke list "Variety."
Write first, Will send equal value.
Mizanna Wolff. Tonganoxie. Kansas.

Mizanna Wolff. Tonganoxie. Kansas. WANTED ELECTRIC DRILLI, OR welder, tennis restringing equipment, stamps, useful auto accessories, or? Have Mimeograph, typewriter, miscellaneous articles, books, magazines, Rudolph Zak. 2509 East 89th. Cleveland Division of the control of th

wanten books. ISX TELE-scope, plano accordion, candid camera. Have ED, clarinet, 22 repeating rife, reloading tool. Sinaplix typewriter, radio parts, stereoscope—100 views. kodak, books. Sofus Andersen. Lankin. N. D.

kodak, books, Sofus Andersen, Lankin, N. D.

SWAP 5 TUBE A C. 1937 RADIO, in good condition, for candid camera, in A-1 condition, for fee full details in first letter. Write Raymond Saxara, Culinan, Alabama.

FOR SWAP: HFFY FOLDING featings the Royal No. 1 same as new, ladies or gents rebuilt watch, Savake electric washer, 25/29 Marlin repeater maple stock fine. Want old watches, 30/30 repeater. Free list. O. M. Campbell, 4619 Clarissa Ave., Los Angeles.

WHAT HAVE YOU TO TRADE for \$15 credit on new \$54.50 Remington portaile typewriter? Model No. 5 streamline. Sever unboxed. Lingles Shop. Dept. S. Anna, Ill.

HAVE BASERALL SHOES—8½.

Helders glove, E.Z. Dalyer for guitar, radios, radio parts, want radio tubes. A.K. magnetic speaker, sixnal generator or niake offer. All letters answered. William Phillips, Gypsy, W. Va.

SWAP — NOVELTY AUTOMATIC 22 year calendar for two 3c unused commemorative stamps. F. C. Schuitz, Noel. Mo.

WANT BENCH PAPER CUTTER.
Must cut down to ½ inch. Will trade
quality printing or pay cash—or will
give both. Cutt's I'ress, Spickard, Mo.

TRADE—5 METER RECEIVER, 450 volt power pack, 2 tube Stewart Warner convertor (bandswitching). Readrite 502 volt-ohm meter, Want test equipment. Trade Sky-Buddy for ISR Cilipper, etc. L. Quinlan, 128-34 Street, Union City, New Jersey.

EXCHANGE FOR RADIO PARTS.
British George V Jubilee stamps,
seven ½d, one ld, fourteen 1½d, Edward VIII, eight ½d, two ld, eleven
1½d, all fine used, offers, F. E. T.
Pratt, 256, 81, Saviours Rd. Saliley,
Birmingham, 8, England.

HAMS, SWUSS-1 WOULD LIKE to exchange SWL's with any in U.S. and foreign countries. All cards answered promptly. (QRA) Ismael V. Escalona, Box 353, Conrad, Montana, U.S.A.

T.S.A.

HAVE 1 LIONEL O-GAUGE train set. 1 American Flyer stream-lined set. 1 scale model complete. Complete tracks for all and D.C. reducer. all working for Hallierafter's S.W. receiver. Martin Greene. 68 E. 3 Street. N. Y. C.

SWAP PORTABLE RECEIVER IN clgar box, using IK-43 tube, B.C. and S.W. colls, complete with earphones, batterles, aerial, for .22 calibre rifle or what have you? James N. Glass. R. I, Box 17, Eddyville. Ky. HAVE GOOD 5 TUBE AC TRF receiver with all colls and speaker. Built on Pilot Super Wasp chassis. Want a good candid camera, or what have you? LeRoy Krutz, Dorchester, Nebraska.

HAVE MERCURY SUPER TEN

Nebraska.

HAVE MERCURY SUTER TEN battery raillo: set 24 volumes Alexander Hamilton Institute Modern Business Executive Course, cost \$210.00. Want 14 or 15 inch dynamic speaker, meters, etc. E. S. Barnett. South Boston Va

Want 14 or 15 Inch dynamic speaker, meters, etc. E. S. Barnett, South Boston, Va.

WILL SWAP PRACTICALLY NEW Hammarlund Super Pro 10 neters for Skyrlder Diversity or RME 69 plus 1B 20. Satterthwaite. Box 77. Sta. "P". Toledo. Ohio.

TRADE—616 NTAL TRANSMITter, microphone, relay, used volume controls, 50 s. 45 s. other tubes. Want 40, 160 meter xtal, receiver, modulation transformer, or? Write for list hundreds of parts for trade. W5HAL. 913 Jefferson, Jonesboro, Ark.

WANTED SUPER SKYRIDER II Model SXI.6, 12° P.M. speaker, Ilave Zelss 9x12 c.m. camera 6° F. 4.5 Zelss lens, pack adapter, 6 plate holders, filter, shade, case, \$138.00 new, other accessories. Bert, Kavanaugh, 516 West 136 St. N. Y. C. N. Y.

SHORT WAVE LISTENERS IN U.S.A. and foreign countries. Would like to exchance my SWL card for yours. In the superior of the superior will glate 10 st. N. Y. U.S. A. and Foreign countries. Would like to exchance my SWL card for yours. I will glate 10 st. N. Y. U.S. A. WANTED: 3 TUBE 5 METER TRANSCOPE WILL TRANSCOPE. Edmund. Brummer, 31 21 89th 1087ee Lackson Heights, L. L. N. Y. U.S. A. Excellent processory. Excellent condition. R. Franck, 12280 Wilfred, betroit, Mich. HAVE RABIO PARTS.

HAVE RADIO PARTS. THOU-sands magazines, etc. Want unusual books, photos, etc. Ward E, Williams, 1414 10th Ave., Lake tharles, La.

SWAP: RADIO SETS. PARTS, books, miscellaneous items, etc., for coil winder, inductance Authority, manuals, meters, etc., or what have you. Exchange all swap lists. Wilbert L. Misner, RD No. 1, Vintondale,

Penn.

HAVE GOOD WE-242-A. SOWKET, filament transformer; regenerative preselector; 2-tube E.C. receiver; over 800 packeted stamps, 75 countries; latd ay covers; colns; miscellaneous articles. Want good hanr-band super. W8MTZ. 3 Birch. Oneonts. N. Y.

TRADE. NEW YORK HERALD, Revolutionary edition, April 19, 1875, for SW receiver, 11 tube Philico receiver, 22.5 to 15 ker, for Sargent or SW's in perfect operating condition. Carl L. Horton. 44 Grove St., Athol. Mass.

WILL TRADE—WESTERN ELEC-tric, D-76527 amp, 17-B amp, 518-B volume indicator 201-A input mixer— all for standard rack Want 110 volt automatic light plant or what have you'f A. H. Dreesen, Mansfield Centre, Connecticut.

you? A. H. Dreesen, Mansfield Centre, Connecticut.

ALRUM OF OVER 1000 USED and unused stamps, all countries, about 50% over 20 years old, several dozens 19th century. Will swap for good transmitter. Donald Fray. West St., Port Antonio, Jamasica, B. W. 1.

I HAVE A GOUD \$17.50 BANJO-uke, hardly used. Also 2 tube S.W. receiver that works good, and many other parts. Am interested in a "mike" or? All letters answered. Douglas Gates Cotulla. Tenss.

WILL SWAP BOXING GLOVES (set), crank movie projector, mechanical engineering (6 vol.), practical shopwork, complete course of mechanical, engineering and architectural drawling. For what? J. Coyle, 2257 Jackson St., Phills. Ps.

THADE: POWER TRANSFORMers; Baird television kit; head phones; other radio parts or write for complete list. Want: Xtal mike; 16m/m movie camera; test equipment. Ernest Masss, 10 Blumfield load, Burling ne. Calif

I HAVE A HALLICRAFTER SX-9
Super Skyrider in perfect condition.
Will swap for small metal working
lathe. piano accordion or? All letters
answered. H. Carr. 924 Lafayette.
Waterloo. Iowa.

TRUDE 615G-6F6 SUPER-REgenerative receiver (verified reception
of W4EDD on 5 meters from Mt. Vernon. N. Y. 1 for 7 mc. xtal and key,
or what else? W2RRF, Apt. 2A. 485
Gramatan Ave. Mount Vernon. N. Y.

BUNDLE I'! YOUR OLD OR NEW
Post-card vlews and send to me. For
each one I'll forward one plece old
Mexican money. (Not spendable now.)
No two cards alike, please. Harold
Maniss. Colorado. Texas.

WANTED OUTBOARD MOTOR.
state age, model, horsepower, weight.
WIll answer limmediately. Have electric train A-1 condition, good canal
and cash. Joseph Knerr. 196 First
St. Ambridge. I'a.

HAVE LARGE COLLECTION OF


St. Ambridge. I'a.

HAVE LARGE COLLECTION OF photos of U. S. Navy ships available for swap. Also would like to buy photos of U. S. Navy ships. What lave you? Andrew II. O'GRADOW. TS Brookside Ave. Irvington. N. J.

NVL'S WILL EXCHANGE SWL cards and correspondence with you. U. S. and foreign. Also have lists of articles to trade and will send list if asked. Harry F. Wood, Waverly, Washington.

11. 10					
Mc.	Call		Mc.	Call	
5.735	HCIPM	QUITO, ECUADOR, 52.28 m. lr- regular 10 pm12 m.	4.820	GDW	RUGBY, ENG., 62.24 m. Works N.Y.C. night time irregularly.
5.145	OKIMPT	PRAGUE. CZECHOSLOVAKIA, 58.31 m., Addr. (See OLR, 11.84 mc.) Fri. 4.45-5.10 pm.; Sat. 5.15- 5.40 pm.	4.800	HJIABE	CARTAGENA, COL., 62.46 m., La Voz de los Laboratorios Fuentes. Addr. Box 31. Daily 8.30 am11 pm., Sun. 10 am9 pm.
	PMY	BANDOENG, JAVA, 58.31 m. 5.30-	4.780	HJIABB	BARRANQUILLA, COL., 62.72 m. La Voz de Barranquilla, Addr.
5.077	WCN	Addr. A.T.&T.Co. Works England			P. O. Box 715, 11.30 am1 pm., 4.30-10 pm.
5.025	ZFA	HAMILTON, BERMUDA, 59.65 m. Works N.Y.C. irregularly at night.	4.772	HJIABJ	SANTA MARTA, COL., 62.85 m. 11.30 am2 pm., 5.30-10.30 pm. except Wed.
5.000		REYKJAVIK, .ICELAND, 60 m. Works Europe night time irreg.	4.752	WAQ	OCEAN GATE, N. J., 63.1 m., Addr. A.T.&T. Co. Works ships
4.995	VUD2	hdia Radio. 7.30 am12.30 pm.	4 740	NIKARO	irregularly. IBAGUE, COL., 63.25 m. 7 pm12
4.975	GBC	RUGBY, ENG., 60.3 m. Works ships irregularly.	4.740	HJOABC	m.
	VUB2	BOMBAY, INDIA, 61.16 m. Addr. All India Radio, 7 am12.30 pm.	4.272	WAQ	OCEAN GATE, N. J., 70.22 m. Addr. A.T.&T. Co. Works ships irregularly.
4.900	HJ3ABH	BOGOTA, COL., 61.19 m., Addr. Apartado 565. 12 n2 pm., 6-11 pm.; Sun. 12 n2 pm., 4-11 pm.	4,250	RV15	KHABAROVSK, SIBERIA, U.S.S.R., 70.42 m. I-10 am.
4.880	HJ4A8P	MEDELLIN, COL., 61.44 m. 8-11	4.107	HCJB	QUITO, ECUADOR, 72.99 m. 7-8.30
4.842	HJ3ABD	pm. BOGOTA, COL., 61.95 m., Addr. Le Nueva Granada, Box 509, 12 n 2 pm., 7-11 pm., Sun. 5-9 pm.			am., 11.45 am2.30 pm., except Monday. Sunday 12 noon-1.30 pm., 5.30-10 pm.

5.740 TGS



MOLDED in Rubber?

Paper condensers molded in live rubber.
Humidity cannot penetrate. A perfect,
permanent scal. Accurate capacity values.

No moisture released during vulcanization. No excessive pressure nor heat to impair section. Far superior to phenolicresin-molded units.

Capacities up to .25 mfd. in 200 v.; .1 in 400 v.; .05 in 600 v.; and .01 in 1000 v.

Ask for them . . .

Your local AEROVOX jobber can show you these superior condensers especially suited to r.f. receiving circuits. Remember, they cost no more.





THIS electrical outfit is especially designed for burning designs permanently on materials such as Leather, Wood, Cork, Bakelite, etc. Plug the Pyro-electric pencil in any 110 volt AC or DC outlet and it is ready to be used. Plug and cord furnished.

By the use of the Pantagraph included in the outfit, any design may be reproduced either in original, reduced or enlarged form.

Outfit consists of: one Pyro-electric Pencil; one Pantagraph; three hardwood plaques; one bottle of Varnish; one Brush; one tracing tip and fourpage instruction sheet.

Size of box: 121/2 x 81/2 inches.

Outfit will be forwarded by Express Collect if not sufficient postage included with your order.

WELLWORTH TRADING CO.

658 W. Washington Blvd. Dept. SWT-838 Chicago, III.

Short Wave Broadcasting as a Pioneer Sees It

DR. FRANK CONRAD

(Continued from page 197)

to Australia. This transmission marked the ultimate in distance transmission since it was sent half-way round the world.

Then to the Far North went these short waves, carrying messages and entertainment to the Royal Canadian Mounted Police; radio had begun its mission of carrying good will to all the world

sing good will to all the world.

Since those rather crude beginnings, the technique of short wave broadcasting has advanced daily. Last February, the Westinghouse international broadcast station at Boston, WIXK, placed in operation a new directional rhombic antenna beamed on Capetown, South Africa.

The new antenna operates on 9570 kilocycles from 6 A.M. to 5 P.M., and from 5 P.M. to 1 A.M. a non-directional horizontal doublet antenna is used.

A few weeks before short wave station W8XK at Pittsburgh began operations on two similar rhombic antennas, each including four 80-foot poles arranged in the form of a diamond. One is beamed on Buenos Aires to carry programs to Brazil, Argentina and other Central and South American countries. The other is beamed on London and covers England and Continental Europe

Each of these antennas will operate on either 6140, 11870 or 15210 kilocycles and both can operate simultaneously on any one

of these frequencies.

Today every nation in Europe displays a keen appreciation of the importance of short wave transmission in inter-country mass communication. The short wave knows no borders and passes freely from one country to the other. Some nations are using this method to spread their particular ideologies, it is true, but the day will come when short waves will find their rightful use as bonds of international understanding and appreciation.

England today links the vast British

Empire with such a short wave bond. The United States has for a number of years been making its South American neighbors better acquainted with it by means of short

wave broadcasts.

And while we are prophesying, who knows but that the day may come when the short wave will bring forth a new and better understanding between the great nations of the earth.

BOOK REVIEW

BOTH SIDES OF THE MICROPHONE, by John S. Hayes and Horace J. Gardner. Size 51/4" x 71/2", cloth bound, 180 pages. Published by J. B. Lippincott Co., Philadelphia, Pa.

This is a very lively and interesting book. Part of its appeal is due to the fact that a number of prominent radio announcers have contributed several illuminating chapters. Among these features are—"Dance Orchestra on the Air" by Guy Lombardo; "From a Program of News Comment" by Gabriel Heatter; "The Special Event and Its Announcer"—Ben Grauer; "The Variety Show"—Kate Smith and "Broadcasting a Sporting Event"—Bill Slater.

The first half of the book provides the reader with a clear idea of the many angles connected with the production of a broadcast program, including such interesting topics as the program department, the work of the announcers, continuity, the musical division, sound effects, publicity, special events and selling time on the air.

"High Frequency Broadcasting"—10 Meters and Down, by Everett L. Dillard in the next issue.

Index to Advertisers

A	
Aerovov Corporation	250
Aerovox Corporation Allied Radio Corporation Astatic Microphone Laboratory, Inc.	.233
Astatic Microphone Laboratory, Inc.	.231
P	
	255
Barter & Exchange Free Ads. 253, 254, Billey Electric Co. Brush Development Co., The Bud Radio, Inc.	.237
Bud Radio, Inc.	237
С	
Cameradio Co. Candler System Co. Chemical Rubber Publishing Co. Commercial Notices Cornell-Dubilier Electric Corp. Coyne Electrical School	.239
Chemical Rubber Publishing Co.	239
Commercial Notices.	.252
Coyne Electrical School	195
D	
Dataprint Company 238. Dodge's Institute	251
Douge o Tustitute	. 2,43
F	
For Sale Ads	.252
G	1
Gold Shield Products	247
н	
**	227
Hammarlund Manufacturing Co., Inc. Henry Radio Shop. Hudson Specialties Company	243
Hudson Specialties Company	.240
1	
Instructograph Company	211
Zion delographi Company	.647
K	
Korrol Radio Products Co. Kusterman, Oscar B.	.241
Kusterman, Oscar B.	.235
M Giliani	
Miami Laboratories, Inc.	235
Miami Laboratories, Inc. Modell's	235
Modell's	.235
Nodell's	.241
Modell's	.241
National Company. Inc. Inside Back C National Plans Institute National Radio Institute National Schools New York YMCA Schools	over .236 .193 .244 .244
Nodell's	over .236 .193 .244 .244
National Company. Inc. Inside Back C National Plans Institute. National Radio Institute. National Schools. New York YMCA Schools.	over .236 .193 .244 .244
N National Company. Inc. Inside Back C National Plans Institute National Radio Institute National Schools New York YMCA Schools P Par-Metal Products Corporation	over .236 .193 .244 .244
N National Company. Inc. Inside Back C National Plans Institute. National Radio Institute. National Schools. New York YMCA Schools. P Par-Metal Products Corporation. R Radio Amateur Course. Back C Radio & Electronic Dictionary.	over .236 .193 .244 .244 .239
N National Company. Inc. Inside Back C National Plans Institute. National Radio Institute. National Schools. New York YMCA Schools. P Par-Metal Products Corporation. R Radio Amateur Course. Back C Radio & Electronic Dictionary.	over .236 .193 .244 .244 .239
N National Company. Inc. Inside Back C National Plans Institute. National Radio Institute. National Schools. New York YMCA Schools. P Par-Metal Products Corporation. R Radio Amateur Course. Back C Radio & Electronic Dictionary.	over .236 .193 .244 .244 .239
N National Company. Inc. Inside Back C National Plans Institute. National Radio Institute. National Schools. New York YMCA Schools. P Par-Metal Products Corporation. R Radio Amateur Course. Back C Radio & Electronic Dictionary.	over .236 .193 .244 .244 .239
National Company. Inc. Inside Back C National Plans Institute National Radio Institute National Schools New York YMCA Schools P Par-Metal Products Corporation R Radio Amateur Course Rack C	over .236 .193 .244 .244 .239
N National Company. Inc. Inside Back C National Plans Institute National Radio Institute National Schools New York YMCA Schools P Par-Metal Products Corporation R R Radio Amateur Course Back C Radio & Electronic Dictionary Radio & Technical Publ. Co. Radio-Crait Radio Publications 240, 243, 246, Radio Training Assn. of America RCA Institutes, Inc.	over .236 .244 .244 .239 over .249 .245 .240 .251 .244
N National Company. Inc. Inside Back C National Plans Institute National Radio Institute National Schools New York YMCA Schools P Par-Metal Products Corporation R R Radio Amateur Course Back C Radio & Electronic Dictionary Radio & Technical Publ. Co. Radio-Crait Radio Publications 240, 243, 246, Radio Training Assn. of America RCA Institutes, Inc.	over .236 .244 .244 .239 over .249 .245 .240 .251 .244
N National Company. Inc. Inside Back C National Plans Institute National Radio Institute National Schools New York YMCA Schools P Par-Metal Products Corporation R R Radio Amateur Course Back C Radio & Electronic Dictionary Radio & Technical Publ. Co. Radio-Crait Radio Publications 240, 243, 246, Radio Training Assn. of America RCA Institutes, Inc.	over .236 .244 .244 .239 over .249 .245 .240 .251 .244
N National Company. Inc. Inside Back C National Plans Institute National Radio Institute National Schools New York YMCA Schools P Par-Metal Products Corporation R R Radio Amateur Course Back C Radio & Electronic Dictionary Radio & Technical Publ. Co. Radio-Crait Radio Publications 240, 243, 246, Radio Training Assn. of America RCA Institutes, Inc.	over .236 .244 .244 .239 over .249 .245 .240 .251 .244
Notional Company. Inc. Inside Back C National Plans Institute National Radio Institute National Schools New York YMCA Schools P Par-Metal Products Corporation R Radio Amateur Course Radio & Electronic Dictionary Radio & Technical Publ. Co. Radio Publications 240, 243, 246, Radio Training Assn. of America RCA Institutes, Inc.	over .236 .244 .244 .239 over .249 .245 .240 .251 .244
Notional Company. Inc. Inside Back C National Plans Institute National Radio Institute National Schools New York YMCA Schools. Par-Metal Products Corporation R Radio Amateur Course Back C Radio & Electronic Dictionary Radio & Technical Publ. Co. Radio Publications 240, 243, 246, Radio Publications 240, 243, 246, RCA Institutes, Inc. S Sargent E. M. Co. Short Wave Coil Data Book Short Wave League Solar Mfg. Corp. Sprayberry Academy of Radio.	over 236 244 244 231 231 238 238 239
Notional Company. Inc. Inside Back C National Plans Institute National Radio Institute National Schools New York YMCA Schools. Par-Metal Products Corporation R Radio Amateur Course Back C Radio & Electronic Dictionary Radio & Technical Publ. Co. Radio Publications 240, 243, 246, Radio Publications 240, 243, 246, RCA Institutes, Inc. S Sargent E. M. Co. Short Wave Coil Data Book Short Wave League Solar Mfg. Corp. Sprayberry Academy of Radio.	over 236 244 244 231 231 238 238 239
Notional Company. Inc. Inside Back C National Plans Institute National Radio Institute National Schools New York YMCA Schools. Par-Metal Products Corporation R Radio Amateur Course Back C Radio & Electronic Dictionary Radio & Technical Publ. Co. Radio Publications 240, 243, 246, Radio Publications 240, 243, 246, RCA Institutes, Inc. S Sargent E. M. Co. Short Wave Coil Data Book Short Wave League Solar Mfg. Corp. Sprayberry Academy of Radio.	over 236 244 244 231 231 238 238 239
Notional Company. Inc. Inside Back C National Plans Institute National Radio Institute National Schools New York YMCA Schools. Par-Metal Products Corporation R Radio Amateur Course Back C Radio & Electronic Dictionary Radio & Technical Publ. Co. Radio Publications 240, 243, 246, Radio Publications 240, 243, 246, RCA Institutes, Inc. S Sargent E. M. Co. Short Wave Coil Data Book Short Wave League Solar Mfg. Corp. Sprayberry Academy of Radio.	over 236 244 244 231 231 238 238 239
Notational Company. Inc. Inside Back C National Plans Institute National Radio Institute National Radio Institute National Schools New York YMCA Schools. Par-Metal Products Corporation R Radio Amateur Course Back C Radio & Electronic Dictionary Radio & Technical Publ. Co. Radio Publications 240, 243, 246, Radio Training Assn. of America RCA Institutes, Inc. S Sargent E. M. Co. Short Wave Coil Data Book Short Wave League Solar Mfg. Corp. Sprayberry Academy of Radio.	over 236 244 244 231 231 238 238 239
Notional Company. Inc. Inside Back C National Plans Institute National Radio Institute National Schools New York YMCA Schools. Par-Metal Products Corporation R Radio Amateur Course Back C Radio & Electronic Dictionary Radio & Technical Publ. Co. Radio Publications 240, 243, 246, Radio Publications 240, 243, 246, RCA Institutes, Inc. S Sargent E. M. Co. Short Wave Coil Data Book Short Wave League Solar Mfg. Corp. Sprayberry Academy of Radio.	over 236 244 244 231 231 238 238 239
Notational Company. Inc. Inside Back C National Plans Institute National Radio Institute National Schools New York YMCA Schools Par-Metal Products Corporation R Radio Amateur Course Back C Radio & Electronic Dictionary Radio & Technical Publ. Co. Radio-Crait Radio Publications 240, 243, 246, Radio Training Assn. of America RCA Institutes, Inc. S Sargent E. M. Co. Short Wave Coil Data Book Short Wave League Solar Mfg. Corp. Sprayberry Academy of Radio. T Technifax Telechart Teleplex Co. Triplett Electrical Instrument Co. Tri-State College. U United Radio Co.	2411 over - 236 1933 1934 244 239 over - 245 241 238 231 238 235 245 241 241
Notational Company. Inc. Inside Back C National Plans Institute National Radio Institute National Schools New York YMCA Schools. Par-Metal Products Corporation R Radio Amateur Course Back C Radio & Electronic Dictionary Radio & Technical Publ. Co. Radio Publications 240, 243, 246, Radio Publications 240, 243, 246, Radio Training Assn. of America RCA Institutes, Inc. S Sargent E. M. Co. Short Wave Coil Data Book Short Wave Coil Data Book Short Wave League Solar Mfg. Corp. Sprayberry Academy of Radio. T Technifax Telechart Teleplex Co. Triplett Electrical Instrument Co. Tri-State College.	2411 over - 236 1933 1934 244 239 over - 245 241 238 231 238 235 245 241 241
Notational Company. Inc. Inside Back C National Plans Institute National Radio Institute National Schools New York YMCA Schools Par-Metal Products Corporation R Radio Amateur Course Back C Radio & Electronic Dictionary Radio & Technical Publ. Co. Radio-Crait Radio Publications 240, 243, 246, Radio Training Assn. of America RCA Institutes, Inc. S Sargent E. M. Co. Short Wave Coil Data Book Short Wave League Solar Mfg. Corp. Sprayberry Academy of Radio. T Technifax Telechart Teleplex Co. Triplett Electrical Instrument Co. Tri-State College. U United Radio Co.	2411 over - 236 1933 1934 244 239 over - 245 241 238 231 238 235 245 241 241
Notional Company. Inc. Inside Back C National Plans Institute National Radio Institute National Schools New York YMCA Schools P Par-Metal Products Corporation R Radio Amateur Course Radio & Electronic Dictionary Radio & Technical Publ. Co. Radio Publications 240, 243, 246, Radio Publications 10, 240, 243, 246, Radio Training Assn. of America RCA Institutes, Inc. S Sargent E. M. Co. Short Wave Coil Data Book Short Wave Coil Data Book Short Wave League Solar Mfg. Corp. Sprayberry Academy of Radio T Technifax Teleplex Co. Triplett Electrical Instrument Co. Tri-State College U United Radio Co. University Press	241 193 244 193 244 244 245 245 240 251 240 251 244 244 231 244 244 244 244 244 244 244 244 244 24
Notational Company. Inc. Inside Back C National Plans Institute National Radio Institute National Schools New York YMCA Schools Par-Metal Products Corporation R Radio Amateur Course Back C Radio & Electronic Dictionary Radio & Technical Publ. Co. Radio-Crait Radio Publications 240, 243, 246, Radio Training Assn. of America RCA Institutes, Inc. S Sargent E. M. Co. Short Wave Coil Data Book Short Wave League Solar Mfg. Corp. Sprayberry Academy of Radio. T Technifax Telechart Teleplex Co. Triplett Electrical Instrument Co. Tri-State College. U United Radio Co.	241 193 244 193 244 244 245 245 240 251 240 251 244 244 231 244 244 244 244 244 244 244 244 244 24

(While every precaution is taken to insure accuracy, we cannot guarantee against the possibility of an occasional change or omission in the preparation of this index.)

The NC-100X in new dress

NC 100-XA



National's policy of constant improvement in its products is well illustrated by the recent redesign of the mechanical details of the NC-100X Receiver.

THE NEW DIAL has direct reading scales for each band, calibrated in megacycles. An additional vernier dial reads to one part in a thousand, for accuracy in logging.

THE COIL-CHANGE MECHANISM is ganged to the dial pointer, which moves radially to point directly to the proper scale. The movable coil system and the electrical circuit are unchanged, as experience has shown them to be high in efficiency and sound in design.

THE SIGNAL-STRENGTH METER is new and takes the place of the less convenient "magic eye" formerly used

THE NEW CABINET has been completely restyled. Its clean simple lines are free from gadgets and superfluous trim. The new NC-100XA is a straight high-performance job, stripped for action.


THE PRICE will be no higher, for the time being.

NATIONAL COMPANY, INC., MALDEN, MASS.



You can't lose! A money-back guarantee protects you!

THE RADIO AMATEUR COURSE REPRESENTS THE GREATEST BOOK VALUE EVER OFFERED TO RADIO "FANS"



To convince you that there isn't a better book buy today the publishers of the RADIO AMATEUR COURSE make the sensational offer of a money-back guarantee on such a low-priced book. Stop in at any of the many dealers listed below and examine this volume. See for yourself if the RADIO AMATEUR COURSE is just the book you've always wanted.

148 PAGES 61/4 x 91/2 INCHES OVER 150 DIAGRAMS AND PHOTOGRAPHS

Printed on the finest quality paper-well illustratedattractive 4-color cover—complete with radio information you must have. It contains a step-by-step program for obtaining a short-wave radio education.

Written by George W. Shuart, W2AMN, foremost short-wave authority

SALE 0 N THE OLLOWING

ARIZONA

Sam's Cigar Store, 127 N. First Ave., Phoenix. CALIFORNIA Scott Wholesale Radio Co., 344 E. Fourth Street, Long Beach, offenbach Electric Co., Ltd., 1452 Market Street, San Francisco, Zack Radiu Supply Co., 1492 Market Street San Francisco. Zack Radiu Supply Zack Radiu Supply 1426 Market Street, San Fr. COLORADO

rancisco.

CONNECTICUT

Radio Inspection Service ('o., 297 Asylum Street, Hartford, Stern Wholesale Parts, Inc.,

St., Hartford.

Wholesale Radio Service Co., Inc., 430 W. Peachtree St., N. W., Atlanta. ILLINOIS

Allied Radio Corporation.

823 West Jackson Bird., Chicago.
Newark Electric Company,
228 W. Madison Street. Chicago.
Wholesale Radio Service Co., Inc.,
901 W. Jackson Bird., Chicago.

INDIANA

Van Sickle Radio, Inc., 34 West Ohio Street, MASSACHUSETTS

Greater Roston Distributors,
40 Waltham St. Boston.
H. Jappe Co., 46 Cornbill, Boston.
Wholesale Radio Service Co., Inc.,
110 Federal Street, Boston.
Springfield Radio Co.,
397 Dwisth Street, Springfield.
H. Jappe Co.,
37 Mechanic Street, Worcester,
MICHIGAN

Rissi Brothers, Inc., 5027 Hamilton Ave., Detroit.

MISSOURI

Modern Badla Company, 409 No. Third Street, Hannibal. Bunstein Applebee 10a, 1012-14 MeGee Street, Kansas City, Van Siekle Badla Co., 1113 Pine Street, St. Louis.

NEBRASKA

NEW HAMPSHIRE

dio Service Laboratory, 87 Elm Street, Manchester,

NEW JERSEY

Arco Radio Co., 227 Central Avenue, Newark, Wholesale Radio Service Co., Inc., 219 Central Avenue, Newark,

NEW YORK

NEW YORK

Wholesale Radio Service Co., Inc.,
542 E. Fordham Rd., Bronx,
Wholesale Radio Service Co., Inc.,
90 08 Indix Street. Service Co., Inc.,
90 08 Indix Street. Service Co., Inc.,
64 Dey Street. New York City.
Eagle Radio Co.
25 Park Place. New York City.
Federated Purchaser. Inc.,
25 Park Place. New York City.
Harrison Radio Co.,
12 West Broadway. New York City.
Sun Radio Co.,
121 Fulton Street. New York City.
Terminal Radio Corp.,
80 Cortlandt Street. New York City.
Thor Radio Corp.,
50 Cortlandt Street. New York City.
Try-Mo Radio Co. Inc.,
55 Cortlandt Street. New York City.
Wholesale Radio Service Co., Inc.,
100 Sixth Avenue. New York City.
Radio Parts & Equipment Co.,
244 Clinton Avenue No. Rochester.
M. Schwartz & Son,
710-712 Broadway. Schenectady. M. Schwartz & Son. 710-712 Broadway, Schenectady.

Be sure to see all future copies of SHORT WAVE AND TELEVISION for additional listings of dealers handling the RADIO AMATEUR COURSE.

SHORT WAVE AND TELEVISION 99 HUDSON ST.,

OHIO

News Exchange,
51 So. Main Street, Akron.
Canton Radio & Supply Co.,
1140 Tuscarawas Street, W. Canton.
United Radio, Inc.,
1103 Vinc Street, Chelmatl.
The Hushes Peters Liettic Corp.,
178-180 N. Third Street, Columbus.
Standard Radio Park.
135 East Second Street, Dayton.

OREGON

Portland Radio Supply Co., 1300 W. Burnside Street, Portland.

PENNSYLVANIA

Radio Distributing Co., 1124-26 Market Street, Harrisburg, M. & H. Sputling Goods Co. 512 Market Street, Philadelphia, Cameradio Co., 963 Liberty A.c., Pittsburgh,

RHODE ISLAND

W. H. Edwards Co., 32 Broadway, Providence, R. L.

UTAH

O'Longhilm's Wholesale Radio Supply, 315 South Main Street, Sait Lake City, Radio Supply, Inc., 46 Exchange Place, Sait Lake ('ity,

WASHINGTON

Spokane Radio Co., Inc., 611 First Avenue, Shukan

Radlo Parts Co., Inc., 536-538 W. State Street, Milwaukee.

WISCONSIN

Empire Book Mart Box 631, Bombay.

American Book Store, S. A., Avenida Madero 25, Mexico City. Central De Publicaciones, Avenida Juarez, 4, Abartado 2430, Mexico. D. F.

TEXAS

McGill's Agency, 183-184 Elizabeth Street, Melbourne, CANADA

The T. Ealon Co., Ltd., Winnipex, Manifoha. Canadian Electrical Supply Co., Limited, 285 Craig Street W., Montreal, Que, Metupolitan News Agency, 1248 Peel Street, Montreal, Que, CUBA

ENGLAND

MEXICO

Gorringe's American News Agency, 9a, Green Street, Lelcester Square, London, W.C.2.

The Diamond News Co., Palacio Asturiano, Por San Jose, Habana.

Sth Avenue, Amarillo.

NÉW ZEALAND

Te Aro Book Department 84 Courtenay Place, Wellinston SOUTH AFRICA

Technical Book Co., 147 Longmarket Street, Cape Town.

If this book is not at your dealer's, send your order directly to us. We will credit your dealer with the sale of this book. To order your copy of RADIO AMATEUR COURSE, fill in coupon below and mail.

SHORT WA	VE ANO	TELEVISION	N. 99 HUDSON	STREET NEW YO	RK. N. Y.
tilenen;	I enclose	herewith my	remittance of	Fifty Cents (50c) RADIO AMATEUR	for which
(Remit by U.S. Pustag	check or	money order:	register letter	if you send cash	or unused
Name					
Address					
				State	