MICHOWAVE

TV & Communications

IN THIS ISSUE

P

- NEW CATV RULES PROPOSED
- TESTING TV TRANSMISSION
- VISIT TO LENKURT

Communication≝ Publishing Corp. P. O. Box 63292 Oklahoma City, Cklahoma ...

> Al Bowiy KCOP IV 104 1962 S. Stearns Dr. Los Angeles, Cal.

Butk Rate J. S. POSTAGE P A I D Permit No. 33 Oklahoma City, Okla.

NEW JERROLD ***** MINUTEMAN IV *****

IERROLD ELECTRONICS CORP PHILA. P

...first multi-output pressure tap!

Positive all-around match lets you deliver FULL PICTURE QUALITY ALL THE WAY TO THE RECEIVER

Why should all the technical improvements in CATV head-end, trunk-line equipment, and cable go down the drain when signals reach the feeder lines? JERROLD says they shouldn't! And JERROLD has done something about it!

The new "Minuteman IV" quad pressure tap lets you maintain top-quality color and b&w pictures on all 12 channels, without standing-wave mismatch, which has long been the bugaboo of CATV men at the point of tap-off. Especially in systems carrying both high and low bands,

Features:

- Very low insertion loss (as low as 0.1 db)
- New toroidal-design transformer insert
- Silver-plated contact pin
- Back match at each outlet 16 db min.
- Line match 21 db min. (1.20 VSWR)

*Available in various attenuation values and for use with type 1412, 404, 408, and 1500 cables



Model MT - 4*

Heart of the new "Minuteman IV"-the new toroidaldesign transformer insert.

"Minuteman IV" prevents the low-channel signal degradation that often ruins color reception.

snap-on simplicity of installation, give the "Minuteman IV" the kind of performance you need ... to get full value from new low-loss aluminum-sheath cable ... to cascade lineextender amplifiers . . . and, most important, to deliver the consistently fine pictures your subscribers demand.

- Isolation between outputs 18 db min.
- Color-banded for easy identification from ground level
- No cutting of cable
- Quick, easy installation

Community Systems Division • 15th & Lehigh Avenue, Philadelphia, Penna., Area Code 215 226-3456

Completely weatherproof housing

ELECTRONICS

SHARON MASS No. 40 Lantern Lane Area Code 617 828-0767

PITTSBURGH PA 1301 Highland Bldg. 121 S. Highland Ave. Area Code 412 441-3050

DENVER 22. COLO. 2110 South Ash Street Area Code 303 368-1911 756-6283

DALLAS. TEXAS 4924 Greenville Ave. Area Code 214

SAN CARLOS, CALIF. COOUILLE, OREGON 1042 Terminal Way 88 Fast First Street Area Code 415 Area Code 503 593-8273 396-3422

YAKIMA WASH Ward Building 1 N. First Street Area Code 509 248-1717

Greatly improved electrical characteristics, added to

Call or write for complete information.

EVERYTHING IN A NUTSHELL

.....

... Viking your source from beginning to end. Manufacturers of the Rainbow series of 59U and all featured mainline cables. Plus a complete line of taps, amplifiers, wall plates, connectors and every component to successfully and profitably install a small or large system. Specializing in all phases of the closed circuit industry. We plan, design, layout and supply everything you need. Viking is your one shop for every phase of Master Antenna, Educational and Instructional Television System Equipment and cable. For a look at what's in our nutshell drop a line on a company letterhead and we will do the rest.

Be smart like a squirrel, put all your nuts in one basket.

830 MONROE STREET NEW YORK: (212) WH 3-5793 HOBOKEN, NEW JERSEY HOBOKEN: (201) OL 6-2020

ww.americanradiohistory.com

VIRING invites you tovisit the V.C.T.A. CONVENTION At The HOTEL BELLEVUE STRATFORD PHILADELPHIA, PA. JUNE 14-19 **BOOTHS 23-24** Our hospitality suite will be available. Here you may relax and refresh yourself.

HOPE TO SEE YOU!

830 MONROE STREET HOBOKEN, N. J.

VIKING

EVERYTHING IN A NUTSHELL

... Viking your source from beginning to end. Manufacturers of the Rainbow series of 59U and all featured mainline cables. Plus a complete line of taps, amplifiers, wall plates, connectors and every component to successfully and profitably install a small or large system. Specializing in all phases of the closed circuit industry. We plan, design, layout and supply everything you need. Viking is your one shop for every phase of Master Antenna, Educational and Instructional Television System Equipment and cable. For a look at what's in our nutshell drop a line on a company letterhead and we will do the rest.

Be smart like a squirrel, put all your nuts in one basket.



www.americanradiohistory.com

VIKING invites you tovisit the N. C. T.A. CONVENTION At The HOTEL BELLEVUE STRATFORD PHILADELPHIA, PA. JUNE 14-19 BOOTHS 23-24

> Our hospitality suite will be available. Here you may relax and refresh yourself.

HOPE TO SEE YOU!

830 MONROE STREET HOBOKEN, N. J.

VIKING

The Ameco "Power-Protector" . . . wanted, needed, desperately sought . . . at last available from the company that leads them all in scientific advancements, Ameco. Positive protection. Automatically reactivated after lightning strikes or high voltage surges. No more sending a man out on a stormy night to find the trouble, climb a pole, and reset or replace valuable equipment. The Ameco "Power-Protector" provides the protection. The Ameco "Power-Protector" resets itself **automatically** to provide uninterrupted service.



ATM-20C

Reliable! Versatile! Cascadable! This is a solid-state. all-band, line-extender amplifier which is remotely powered and can be pole or messenger mounted. From the Atlantic to the Pacific, technicians pronounce it tried, tested and trouble-free!!

ATB-11-C

This all-band solid-state bridging amplifier supplies 4 feeder outputs from a single input! It is remote cable powered features matched input and outputs.

new

CINCINNATI, OHIO P.O. Box 1335

AC 513 321-8060

ALBANY, NEW YORK P.O. Box 229 AC 518 434-9758

District Sales Offices DALLAS, TEXAS 6111 Harry Hines Blvd. AC 214 FL 1-1567



ATM-60

The "Ameco-Master" . . . fully transistorized trunk line amplifier with manual gain control . . . or plug-in the AGCP "Ameco-Matic" for automatic gain control. These "Trojan-twins" belong in your cable system.

AGCP

The "Ameco-Matic" ... a piggyback unit that is the perfect mate for either the ATMB-60 "Ameco-Beeliner" or the ATM-60 "Ameco-Master." Changes manual control to trouble-free automatic control that is unaffected by temperatures ranging from minus 50 degrees to plus 160 degrees.

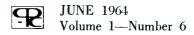


ATMB-60

The "Ameco Beeliner" . . . allband, all solid-state, all new. It's a bridger — it's a mainline amplifier. Plug in the AGCP "Ameco-Matic" and it has automatic gain control features offered by no other CATV equipment manufacturer.

64 solid-state line

MINNEAPOLIS, MINN. P.O. Box 1203 AC 612 332-0666 DECATUR, ALABAMA 1622 5th Ave. SE AC 205 353-1185 HARRISBURG, PENN. 132 Locust St. AC 717 236-1001 PORTLAND, OREGON 1460 S. E. 58th AC 503 232-7051 SAN FRANCISCO, CALIF. P.O. Box 34023 AC 415 PR 5-4566



TV & COMMUNICATIONS

Published By COMMUNICATIONS PUBLISHING CORPORATION - P.O. Box 63992, Okla. City 6, Okla.

EDITORIAL

The National Association of Broadcasters staff wants to spend \$50,000 to \$100,000 for a nationwide study of community antenna operations and their effect on television broadcast stations. The specific goal of the proposed "study" is the development of a rebuttal to NCTA arguments for minimal government regulation of CATV.

Clearly, the NAB will always have more money for studying and lobbying that CATV interests can muster. But CATV operators have truth, factual evidence, and the public interest on their side. These elements comprise a powerful bulwark against the well-financed anti-CATV forces.

The only nationally organized CATV group is the National Community Television Association. The consistent watchfulness of NCTA has been by far the greatest deterrent to restrictive and harmful regulation of CATV. Therefore challenges presently being hurled at the community antenna concept make it incumbent upon every system operator who has not joined NCTA to carefully consider the merits of becoming a member.

Although "TV&C" is devoted exclusively to CATV and related industries, we have purposely remained independent to preserve editorial impartiality; this publication has no connection or affiliation with the NCTA. However, for the good of the industry we are compelled to urge your active participation in NCTA.

The cost to you of restrictive regulation would be far more burdensome than the cost of taking an active part in your national association. A strong NCTA will effectively counteract the negative influences of NAB and other antagonists. CATV faces a great future. And a strong national organization represents the best means of protecting your interests. Consider the advantages of joining NCTA. (You may write to this publication for information on whom to contact for membership information).

Stauly m. Searce

IN THIS ISSUE:

Visit to Lenkurt Electric Co., Inc. An inside view of a major microw		
NCTA Officers and Directors Photos and capsule profiles of NCT	A leaders	
Cable Television in Austin, Texa Intracity microwave, a unique appr		
Performance Testing of TV Chai Maurice E. Cookson, Lenkurt Electri		
Editorial 4	Focus on Progress	
News Spectrum10	Letters	
Product Review		

STAFF

Stanley M. Searle Editor

Sherrill D. Dunn Managing Editor

Leo G. Sands Charles Wigutow Lon Cantor Contributing Editors

Jean Schaefer Art Director

Patrick T. Pogue Business Manager

Robert A. Searle Advertising Director

Rita Corona Circulation

GENERAL OFFICES 1225 Linwood (P.O. Box 63992)

CIRCULATION: TV & Communications is circulated through United States and foreign mails on the tenth day of each month, to individuals and firms dealing in products and services for closed circuit and community antenna television, television broadcast, and mirowave. Circulation is both paid and controlled. A detailed circulation breakdown by reader occupation is available upon request.

SUBSCRIPTIONS: TV & Communications subscription rates in the North American continent is \$5.00 per year for surface mail. Subscription outside continental North America are \$6.50 per year, remittances to be made by bank money order or check, negotiable in United States banks. TV & Communications is published 12 times per year.

ADVERTISING: Commercial display advertising is accepted from manufacturers and suppliers of electronics equipment and allied services, at the discretion of TV & Communications management. Advertising rate card and circulation breakdown are available upon request.

COPYRIGHT: Contents of this publication are copyrighted by Communications Publishing Corporation. No material, either written or graphic, may be reproduced without the written permission of the Publishers.

TV & COMMUNICATIONS (title registered at U. S. Post Office) is entered as third class postage material at Oklahoma City, Oklahoma. Subscribers should allow six weeks for change of address.

ADVERTISING REPRESENTATIVE for New York City: Milliard Associates, Inc., 2 West 45th Street, New York 36, New York - Ph. MU 4-0349.

PUBLISHERS: Patrick T. Pogue and Stanley M. Searle.

Oklahoma City 6, Oklahoma (405) CEntral 6-1508

CORR-O-FOAM COAXIAL CABLE

LOW ATTENUATION = EXCELLENT FREQUENCY RESPONSE NO RADIATION LEAKAGE = MINIMUM COST

Available in 5,000 foot lengths, Corr-O-Foam construction consists of a copper center conductor and foamed polyethylene dielectric, outer conductor may be either a copper or aluminum corrugated tape. A resilient, semi-flexible Habirlene jacket fully eliminates moisture sespage, preventing deterioration and maintaining low attenuation.

Here's what C. M. Kirkeeng, General Manager, Cable-Vision, Inc., said after completion of a 4200 subscriber network utilizing 65 miles of Corr-O-Foam: "Corr-O-Foam cable was very easy to handle on the ground and in the air; extremely adaptable in connecting amplifiers, Multitap boxes, line splices and Chromataps. Much of the construction was made through heavy tree laden areas, but the usual problems were minimal."

Corr-O-Foam, available with a full line of matching connectors, is setting new standards of economy, ease of installation and reliable performance. Our new catalog provides full details on why Corr-O-Foam is first choice for CATV. Write for your copy today.

PHELPS DODGE ELECTRONIC PRODUCTS NORTH HAVEN, CONNECT CUT



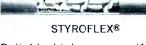
		Nom. Outer Diameter Attenuation Max, (In.) (db/100 ft.)			Ship. Wt.		
Type	Conductor	Jacketed	Chan. 6	100 Mc	Chan. 13	(lbs/ 1000 ft.)	
*CF 38-75	0.071	0.435	1.03	1.15	1.69	55	
**CF 12-75	0.098	0.570	0.77	0.85	1.29	118	

*Corr-O-Foam, 3/8" diameter, 75 ohms **Corr-O-Foam, 1/2" diameter, 75 ohms

Also Available for CATV



FOAMFLEX



The original foamed polyethylene insulation cable . . . a Phelps Dodge Electronics development.

Reliable, high-power, uniform, low-loss cable unsurpassed in meeting critical standards.

BOOTH 44 NCTA

JUNE 14-19

and still waterproof!

Coaxial cable for community television applications <u>must</u> provide complete protection from moisture. It can do this only if the following two requirements are met: <u>1 The moisture barrier</u> <u>material must provide complete protection</u> <u>against water vapor and water when the barrier</u> is still intact. <u>2 When the moisture barrier is</u> penetrated, the construction of the cable must prevent the longitudinal transmission of either water vapor or water between the dielectric material and the inner surface of the moisture barrier.

Only one cable type will give you this protection: JT 1000 series cable by Times...seamless aluminum tube sheath coaxial cables.

Puncture it, splice it, apply as many pressure taps as you like...water vapor and/or water can't penetrate Times self-sealing solid sheath cable.

Whether buried or up on the poles, the penetration of water vapor and/or water presents the most serious threat to transmission capability, efficiency and cable longevity. Times solid seamless drawn aluminum tubing cable solves this costly problem by swedging the aluminum sheath down to the point where the dielectric (foamed polyethyleme) is actually under compression. It forms a complete gas and moisture barrier at all points along its lineal length.

We can prove that this advanced cable will cost you less. Sure, you initially pay more for this self-sealing cable! But the benefits and the system's ultimate lower costs make it more than worthwhile. Ordinary cable, without moisture barrier protection, requires optimum performance of all amplifiers in service, resulting in higher maintenance, higher technician cost, and tube replacement cost. What's more, you must account for increased attenuation when planning and operating your system. Otherwise, you will be faced with the problem of replacing cables much sooner than originally planned.

For long-term, maintenance-free payouts and higher dollar yields per dollar invested, specify Times JT-1000 series solid sheath cables.

TIMES WIRE AND CABLE Division of The International Silver Company Wallingford, Connecticut

'Du Pont Trademark

TRANSMISSION SYSTEM DESIGN AND ENGINEERING . STANDARD & SPECIAL PURPOSE COAXIAL CABLE . MULTICONDUCTOR CABLE . COMPLETE CABLE ASSEMBLIES . TEFLON* HOOK-UP WIRE

See the "BIG T" at our NCTA Convention Booth

News SPECTRUM

COMMISSION CONSIDERING NEW RESTRICTIVE CATV REGULATIONS

New regulations are apparently being proposed by FCC staff members, according to a Washington source. Reportedly, Mr. Curtis B. Plummer, Executive Director and General Counsel, along with the Chief Engineer and Bureau Chiefs, have suggested that the Federal Communications Commission present the proposed new rules for industry comment.

The primary feature of the proposal is the establishment of a private microwave service to be known as Community Antenna Relay. The proposed CAR service would be in the 12,575-12,825 mc band. Twenty 12.5 mc channels would comprise the service. with these divided into ten channels (125 mc) to be shared with other types of operational fixed services and the other ten channels to be shared with auxiliary TV services. The new service would be under the control of the Broadcast Bureau.

Operators in the new service would be allowed to provide service for other CATVs. However, each CAR would be limited to ten channels.

Provisions planned for moving present CATV microwave common carrier operators to private bands within a five year period wherever possible. Common carrier grants would still be made to CATV provided more than 50% of use is by other non-CATV customers. These grants would all be in the 12 mc service, however, rather than in the 6 kmc band.

Under the proposed CAR rules all present community antenna microwave grantees would be required to vacate the lower band by 1971.

BROADCASTERS DISAGREE ON REGULATION OF CATV AND PAY-TV

Mr. LeRoy Collins, NAB president, recently spoke out *against* the idea of anti-pay-TV legislation, contrary to what was widely believed to be the NAB stand on the matter. However, he did make it clear that the broadcasters favor regulation of CATV.

Mr. Richard S. Salant, CBS, Inc.,

vice president and assistant to the president, had spoken out in opposition to the (supposed) NAB position on pay-TV. In a speech before CBS-TV affiliates in New York, Mr. Salant stated that broadcasters, in his opinion, should not "adopt a position concerning what the Congress or the FCC should do about CATV based just on the resolution of the issue of whether CATV is competition that hurts us. It seems to us that the principles of free competition apply equally here as in wired pay TV. And so, to the extent that CATV does not use broadcasting channels, I doubt that we can demand regulation and prohibition from the government."

Mr. Salant went on to advocate establishment of broadcasters' rights in order to facilitate "some orderly and sensible basis for our granting or withholding permission for CATV pickups." Salant indicated that if pay-TV succeeds CBS would enter the field.

Another broadcaster view in opposition to NAB proclamations was voiced by Mr. Richard L. Fenstermacher in a letter to Broadcasting magazine. He stated, in part, "I cannot understand some of the opinions at NAB on this subject. We are fighting government regulation on one hand and advocating it on the other. Recently Clair McCollough stated his opposition to CATV. How could he so soon forget that one of his stations, WGAL-TV, Lancaster, Pa., received the benefit of thousands of extra homes through CATV? This certainly was to his advantage and many other telecasters receive the same service. I do feel local stations should be protected, but they should be able to meet or beat competition through proper means rather than suppression . . . perhaps the rank and file (of NAB) should be asked for its opinion."

ENTRON EARNINGS AT RECORD HIGH

Net earnings for *Entron*, *Inc.* for the twelve months ended February 29, 1964, reached \$129,062, the highest level in the company's eleven years of

nericanradiohistory c

operation, according to *Mr. Robert J. McGeehan*, president. This figure represents an increase of 4% over the previous fiscal year's earnings of \$123,683.

Although net sales declined in 1963 from \$2,468,438 to \$1,974,716, pretax income in 1963 was \$173,150, up 16% from the prior year. McGeehan said that net income did not reflect the same degree of improvement as gross income because of an increase in the provision of income taxes.

Earnings per share were 47ϕ during 1963, a new high, as compared to 45ϕ in 1962.

"While CATV continues to receive the largest share of our efforts," said Mr. McGeehan, "other allied areas with profit potential are receiving our attention. Entron is supplying components for Pay-TV systems now under construction in Los Angeles and San Francisco. It is anticipated that such sales will be expanded during the current year."

STV TO MONITOR BROADCASTS; CALLS NAB ACTION UN-AMERICAN

Mr. Robert F. MacLeod, vice-president of marketing for Subscription TeleVision Inc., of Santa Monica, has announced that STV will monitor all California broadcasting between now and November in order to detect any violations of the Federal Communications Act.

MacLeod has specifically charged that "while most stations, radio and television, have been unbiased in their presentations of news relating to petitioners' signature-gathering and the Initiative measure generally, some stations have not observed all the provisions of the FCA, particularly Title 47, Section 315." The provisions referred to state in part that broadcasters have an obligation under the Act to "operate in the public interest and to discussion of conflicting views or issues of public importance."

MacLeod said that the matter became a matter of "public importance" when the theater owners of California, aided by theater owners across the country, financed the qualification of the Initiative for a place on California's November ballot. "This was done, MacLeod stated, "by means of a million and a half dollars raised by them as a war chest to finance the attempt to strangle a new free enterprise business in its crib.

"Since the National Association of

FOR THE Long Pull.

Look to Plastoid... Strain your solid sheathed aluminum coaxial cable by Plastoid. Tug at it. Put it under pressure. Bend it. You'll find the highest tensile strength cable that also gives you lower db loss than similar seamless aluminum coax. The Plastoid sheath is actually **stronger** because of its weld.

Made under similar exacting quality controls as established by Military Specifications, Plastoid cable employs superior materials, electronically tested for uniformity of gauge before seaming. Thin or weak spots are detected and eliminated. Then, the sheath is welded in a bond that is invisible yet stronger than the parent metal. Proven by the ASTM cone test. Special hydrostatic tests bear out Plastoid strength. "Under hydrostatic pressures in excess of 2,000 pounds, neither the sheath — nor the seam — split or burst."

Delivered on sweep tested reels ranging from 1,000 to 5,000 feet in continuous lengths, here is a semi-flexible cable that gives you ease and economy of handling while you enjoy improved electronic characteristics. You get **lower** attenuation across the breadth of the entire band. Longer continuous cable lengths assure fewer splices, less chance for moisture penetration, minimum cable waste, plus reduced connector and labor costs. For extra long life in special environments, Plastoid aluminum sheath also available with an overall Polyethylene jacket.

PHYSICAL AND ELECTRICAL STANDARDS							
TYPE	NOM 0.D. Conductor	NOM D.D. Dielectric	NDM D.D. Unjacketed	NOM D.D. Jacketed	NOM. Attenuation (db per 100 ft.) Channel #6	NOM. Attenuation (db per 100 ft.) Channel #13	Shipping Weight Lbs. per N
TA4	.07 52	.362	.412		.96	1.60	66
TA4J	.0752	.362	.412	.480	.96	1.60	90
TA5	.0980	.450	.500		.78	1.26	102
TA5J	.0980	.450	.500	.580	.78	1.26	132

For immediate delivery or special pricing information about these longer-length, long-pull trunk or distribution CATV cables, wire or write . . . 42-61 24TH STREET / LONG ISLAND CITY 1, N.Y. / ST 6-6200

8

Broadcasters' position in this matter seems surrounded by confusion, I feel this notification is necessary," MacLeod said.

"The NAB first came out in favor of this unprincipled attempt to hang a competitor with a rope of ballots instead of dealing with us in head-tohead combat in the market place where such matters should be settled. Since that time, presumably on advice of counsel, they have backed away from that stand stating, however, that they will continue to fight us on other fronts. "For the NAB to have joined with a group of motion picture exhibitors who would legislate STV out of business is immoral, un-American and in direct opposition to the free enterprise system that has made so many broadcasters wealthy.

"Since the NAB's position on the question of free enterprise seems to vacillate with the proprietorship of the enterprise in question, I am concerned over whether or not the broadcasters will fight fairly. For that reason, they have been placed on notice that while the rest of the United States will be watching the attempt to legislate a competitor out of business in California, we will be watching them," MacLeod concluded.

DEADLINE FOR COMMENTS ON CATV OWNERSHIP BY BROADCASTERS IS JUNE 19

Interested groups or persons must file comments with the FCC by June 19, 1964 in connection with the Commission's Notice of Inquiry into acquistion of CATV systems by TV stations. The issue was brought into the forefront by the pending proposal to transfer the interests of H & B American Corp. to a subsidiary of RKO General, Inc., one of the nation's large multiple station owners.

The Commission is sensitive to the fact that this proposed transaction would place under common control one of the largest TV broadcasters and probably the largest group of CATV systems in the country. The FCC wants to "seek a basis for estimating the impact that acquisitions such as that contemplated by RKO General might have on its multiple ownership and other public interest policies."

In addition to the basic question of how many stations are involved in cable system ownership, the FCC wants to know how many of the CATV systems thus owned are within the predicted Grade B contours of the stations which hold interests in the respective systems.

Secondly Commission also wants to know the extent of local organization of programming, including commercial announcements, which may occur in CATV operation.

The third area of interest lies in the question of whether ownership of CATV systems, or interests therein, by television broadcast stations conflicts with Section 73.636 (a) (2) of the FCC rules pertaining to concentration of control. Specifically, the Commission asks these questions:

 If such conflict exists, should CATV interests be considered as television broadcast interest under the numerical limits of Section 73.636 (a)
of the Commission's Rules?

(2) If it is determined that CATV interests should be so considered, what should be the definition of a CATV system requiring treatment in this manner?

(3) Should such classification depend in any way upon whether or not the CATV system originates some of the programming which it furnishes to its subscribers?

(4) Apart from the numerical limitations, under what conditions, if any, should a television broadcast licensee be permitted to own interests in CATV systems located outside the area served by the television broadcast station?

(5) Should any special significance attach to ownership by television broadcast licensees of CATV systems which carry the signals of television broadcast stations which they own into other seperate and distinct communities?

Fourth point of inquiry is: "Under what conditions, if any, should television broadcast licensees be permited to own CATV systems, or interest therein, where the CATV systems serve portions of the area served by the licensee's television broadcast station? In any event, should the Commission permit ownership of a CATV system by a television broadcast licensee in the principal city or cities served by the licensee's television broadcast station? If so, in what circumstances and under what conditions?

And, lastly, the FCC asks, "Apart from considerations relating to the Commission's multiple ownership rules (Section 73.636), and the policies underlying such rules, does ownership by a television broadcast licensee of CATV interests in substantially the same area or in different areas raise any question of conflict of interest detrimental to the public interest in television broadcasting?

Pending outcome of the proceeding, the FCC has announced that it will withhold action on the application to transfer control of H & B Microwave Corp. (operator of 37 systems in 12 states) from H & B American Corp. to Video Independent Theatres, Inc., a wholly owned subsidiary of RKO General, Inc. RKO General owns five television stations and operates 27 community antenna systems in five states. \$13 MILLION FOR ETV

Additional Federal grants of \$13 million for ETV have been recommended by the House Appropriations Committee. The grants are distributed by the Department of Health. Education and Welfare under the Educational Television Facilities Act. The program has been in effect since 1962.

NEDA NEUTRAL ON TAME

The Executive Vice President of the National Electronic Distributors Association has indicated that the NEDA Board of Directors does not wish to support TAME (Television Accessory Manufacturers Institute). Mr. Gail S. Carter said that as far as NEDA is concerned, "the public interest must come first."

He noted that members have "various interests and relationships in the matter of CATV, and therefore NEDA's position must be based completely in sympathy with the interest of the public" Mr. Carter warned members not to allow individual participation in TAME to be represented or construed to be involvement of the National Electronic Distributors Association.

Carter emphasised that NEDA is "Specifically enjoined from taking any stand which might even remotely be construed as being in restraint of trade or collusion with any activity whose purpose could be so interpreted."

NAEB OPPOSES UHF FOR MPATI

The National Association of Educational Broadcasters has indicated opposition to the FCC's proposed allocation of six UHF channels for the Midwest Program on Airborne TV Instruction (MPATI). According to NAEB the airborne UHF channels would eliminate 32 UHF channels from the previously proposed FCC allocation table.



PHELPS DODGE NAMES TRIVELLI ASSISTANT CHIEF ENGINEER

The appointment of *Mr. Benjamin P. Trivelli* as Assistant Chief Engineer has been announced by *Mr. Henry W. Jones, III.*, Vice President of Phelps-Dodge Electronic Products Corp.



Mr. Trivelli will work under the direction of Chief Engineer John Arbuthnott, Jr., with emphasis on assignments in the area of special waveguide configurations. Other duties will involve the full Phelps Dodge Electronics line, including coaxial cables and connectors, rigid line, coaxial delay lines, hybrids, power splitters, diplexers, and other systems components.

Trivelli formerly served with Microtech, Inc., division of Talley Industries, as Engineering Manager.

NOWACZEK ELECTED TO S.R.E.

NCTA Director of Research, Frank Nowaczek, has been elected an Associate of the Society of Relay Engineers in England. According to NCTA, Frank is one of only eight SRE members outside Great Britain. The Society includes engineers and management men involved in cable television distribution in Great Britain.

TELCO NOW TV CABLE SUPPLY

TELCO, supplier to and builder of CATV systems throughout the U. S., announced a name change to *TV Cable* Supply Company (TVC), effective May, 1964. Mr. Jerry Conn, sales manager for the Company, pointed out that the new name was selected to better identify TVC's business activity in the CATV industry. Since 1953, when the Lewistown, Pennsylvania firm was founded, TVC has been engaged in supplying CATV equipment and. in building Community Antenna systems.

The company will continue to emphasize all phases of CATV service, from franchise procurement and "turn key" construction, to management of the system. With the advent of reasonably priced, high-band equipment, rebuilding of systems has also become an important phase of TVC's operation.



Mr. Conn

Mr. Gardner

Mr. George Gardner, president, pointed out that Mr. Jim Morton will continue to serve as sales representative working with Mr. Conn. TVC will exhibit its products and services at the NCTA Convention, Conn said.

JERROLD NAMES TWO NEW GROUP VICE PRESIDENTS

According to an announcement by *Mr. Milton J. Shapp*, Jerrold Corporation President and Board Chairman, two vice presidents have been appointed by the Philadelphia-based firm.

Mr. Robert H. Beisswenger has been named Vice President and General Manager of Jerrold Electronics Corporation and Mr. Paul Garrison was appointed Vice President and General Manager of Technical Appliance Corporation, Sherburne, New York. Shapp referred to the appointments as another step in the corporate reorientation resulting from his return to active management last summer. He credited Beisswenger and Garrison with having "worked closely with me in the past few months in reorganizing and reshaping their own subsidiaries," adding that he intends to "utilize their specialized talents in the corporation's overall planning, production, marketing and management."

Mr. Beisswenger has been with Jerrold since 1961 when he became General Manager. He became a Vice President in 1963. Before joining Jerrold he was General Manager of Whitney Blake Co. Mr. Garrison joined TACO in 1961 as General Manager. He had previously been Sales Manager of the Special Products Division of the I-T-E Circuit Breaker Co.

The promotions give Jerrold three Group Vice Presidents. Mr. Roland J. Kalb, Vice President and General Manager of Pilot Radio Corporation, was named to a similar post last month with overall responsibility for The Jerrold Corporation's other operations, Pilot Radio and Harman-Kardon, Inc.

TOM HEWITT GETS COLLINS MICROWAVE SALES POSITION

Collins Radio Company's Microwave Marketing Division has announced the appointment of Mr. Tom Hewitt, a systems planning engineer, to the position of microwave salesman in charge of a seven state territory.

Hewitt will headquarter in Kansas City, Mo., handling industrial microwave sales for the states of Oklahoma, Arkansas, Kansas, Missouri, Nebraska, Iowa and Illinois. He replaces *Mr. Bud Cummings*, who has been transferred to the company's Systems Engineering Division in Dallas, Texas.

DORNE AND MARGOLIN ANNOUNCES MANAGEMET APPOINTMENTS

The following staff changes for Dorne and Margolin, Inc., have been announced by Mr. Arthur Dorne, President. Mr. Thomas L. Evans, former manager of marketing, has been named to the office of Vice President; Mr. Jordan Fishbane, formerly company comptroller, has been moved to the office of Treasurer.

Mr. David Shapiro, company director, has been appointed corporate secretary and Mr. David Verplank has been appointed assistant corporate secretary. Mr. Patrick Carr, Jr. recently joined the staff as Director of Marketing. Prior to joining D&M, Carr was vice president and co-owner of Argus Industries. Formerly, he managed the Washington office of Pickard & Burns and was industrial sales manager of the Marvland Electronic Division of Litton Industries.

Dorne and Margolin, Inc., with plants in Westbury, Long Island, New York and Chatsworth, California, is a designer and manufacturer of antennas, microwave components and systems.

SONY APPOINTS SALES REP FOR VIDEO TAPE RECORDER

The Industrial Products Division of the Sony Corporation of America, New York, has appointed the Current Controls Corporation of Chicago as exclusive sales representatives for the railroad industry. According to Mr. Bruce Birchard, Sony Vice President, the firm's PV-100 portable video tape recorder is being utilized as an aid in recording freight train movements with one-hundred percent accuracy.

The Sony "Videocorder" can be slowed to 1/60th of its standard speed, or to "stop-look" position for analysis of recorded railroad activity.

COLLINS PROMOTES FOX

In Dallas, Texas Collins Radio Company has announced the appointment of Mr. K. R. Fox to the newly created position of Assistant Vice President, Microwave/Scatter Marketing Division. Fox was formerly director of the division.

CATV SUPPLIERS DISPLAY AT ANNUAL PARTS SHOW

Taking part in the Annual Electronic Distributors Parts Show last month in Chicago were several CATV industry suppliers. Both Jerrold and Blonder-Tongue displayed home reception aids, with Jerrold promoting an array of 35 new products. Heavy emphasis was placed by both firms on UHF.

Rohn Manufacturing Company exhibited a complete line of towers; Tape-Athon Corporation demonstrated their various background music programing equipment and audio libraries.

AMERICAN CABLE & RADIO CORP. NAMES NEW PLANNING DIRECTOR

The appointment of Mr. George S. Mauksch as director of planning for American Cable and Radio Corporation, a subsidiary of International Telephone and Telegraph Corporation, was announced late last month by Mr. John W. Guilfoyle, AC&R President.

OUR MANAGEMENT IS ALWAYS AT HOME!



When you call Jack Pruzan Company for any of your supply needs you can always be sure of reaching the man who can give you the answers. No checking with the distant "home office", no waiting to see what the president says…or the vicepresident, or treasurer, for that matter. They're all right here.

When you want to talk directly to "management", call Jack Pruzan Company. Our management is always at home at...206 624-6505



1963 FIRST	AVENUE SO. • SEATTLE, WASHINGTON 98134 PHONE 206 624-6505
	JACK PRUZAN CO., 1963 First Ave. So., Seattle, Wash. 98134
CABLES and WIRES	Yes, we'd like to enjoy "Home Town" service on our material
POLE LINE HARDWARE	needs. Please send us your new, complete Catalog-Stock List.
TOOLS	Firm Name
SAFETY EQUIPMENT	
STRAND	Address
TERMINALS and SPLICING MATERIALS	City & State
SPECIALTIES	ByTitle

Mauksch has had nearly 20 years experience in the communications field, including microwave and cable systems, digital communications and data processing systems. Most recently he has served as director of development operations at the ITT Data and Information Ssytems Division. Prior to joining ITT Mr. Mauksch spent 14 years with the Bell System, where he was encoerned with microwave and cable carrier systems.

WEATHER CHANNEL AT FAIR

TeleMation, Inc announced that their "Weather Channel" equipment has been selected by the operators of the New York World's Fair Hall of Education to be used for a continuous televised display of time, weather, and information.

This equipment, used throughout the country by community antenna television systems, hotels and others operating wired television distribution systems, is manufactured at 2275 South West Temple, Salt Lake City, Utah. The apparatus consists of meteorological instruments and projected slides carrying advertising and promotional information.

ww.americanradiohistory.com





Editor:

A recent issue of your "TV & Communications" Magazine made reference to a new CATV pole rights agreement. As I recall, you stated that this agreement was considered excellent from the standpoint of the CATV operator and had been well accepted by telephone companies.

I wonder if you would be able to tell us where and how to secure a copy of this agreement?

> Sincerely, Irving J. Toner Warsaw TV Cable Corp. 703 Main St. East Aurora, New York

• We suggest that you write to the headquarters of Southern Bell Telephone Company in any of the states served by that company. For example, you can contact their Georgia office which is in Atlanta. Another possibility is simply contacting a CATV operator in the Southern Bell territory. If neither of these solutions works let us know and we'll try to locate a copy of the Southern Bell agreement for you.

Editor:

After reading your article "CATV Industry Profile" in the April, 1964 issue of "TV & Communications", I would like to up-date the article by one more statistic.

Since March, 1964 we have had 12 off-the-air channels on our TV cable system. We are now serving 450 customers with a potential of approximately 3,000. As yet we have not joined the NCTA but plan to do so.

We would be glad to provide you with any other information.

Very truly yours, Edgar J. Rosenberry Shippen TV Cable Co. Shippensburg, Pa.

• Thanks for your interest — and for the statistics. The article to which you refer was based upon research conducted by the National Community Television Association; our thanks to NCTA for the information.

New...for better TV transmission *now* and *later*

Here are five ways the longitudinal 5-mil corrugated copper shield in this new Brand-Rex coaxial cable increases transmission quality and retains electrical stability ...

- 1. Eliminates radiation leakage.
- 2. Lowers attenuation up to 20% over conventional braided shields.
- 3. Provides greater impedance uniformity.
- 4. Less prone to damage from crushing or impact.
- 5. Boosts bend radius to 20 times the cable O.D.

CORRUGATED COPPER SHIELDED COAXIAL CABLE

Designed for use in CATV, ETV and CCTV. Dielectric is expanded polyethylene.

Catalog No.	Gauge	Nom. atten	. (db/100 ft)	Nom. 0.D.
		Channel 6	Channel 13	
T-193	12AWG	0.85	1.47	.490
T-179	9AWG	0.63	1.04	.650

Phone or write for full information.



DIVISION AMERICAN EXA CORPORATION 31 Sudbury Road, Concord, Massachusetts Phone: 617-369-9630

Superior

THE ONLY GUARANTEED COAXIAL CABLE ON THE MARKET specifically designed and manufactured for the CATV industry

> See us at Booth No. 6 13th Annual N.C.T.A. Convention Bellevue-Statford Hotel Philadelphia, Pa. June 14-19

Cell-O-Air[®] Coaxial Cable has what it takes for top performance!

BETTER INITIAL TRANSMISSION QUALITY

• BETTER LONG-TERM TRANSMISSION STABILITY

Superior Cell-O-Air[®] Coaxial Cable, with the "Coppergard" Shield delivers sharp, clear pictures without interference and provides years of longer service.

- Up to 20% lower attenuation than cables with conventional shielding
- Elimination of radiation leakage apertures which are present in braided shield cables
- Improved impedance uniformity
- Improved resistance to crushing or impact stresses

Longitudinally - applied 5 - mil "Coppergard" Corrugated Copper Shield

Catalog Number "Coppergard" Shield	Attenuation (No Ch. 6	m. db @ 100 ft.) Ch. 13	Nom. Overall O.D.
4920	0.88	1.50	.480″
4930	0.65	1.05	.652″

ALSO AVAILABLE: Self-supporting IM "Fig. 8" type and Double COPPERGARD shielded types for direct-burial use.


EVERY REEL OF SUPERIOR CELL-O-AIR® COAXIAL CABLE IS SWEEP-TESTED OVER ITS FULL LENGTH!

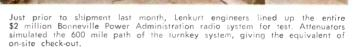


TV&C STAFF REPORT ON

LENKURT










Lenkurt President Robert J. Gressens, in photo at left, demonstrates 76TV microwave equipment. Units are engineered for high quality transmission of both color and monochrome television signals.



An extensive background in communications, dating back to 1935, has established Lenkurt Electric Co., Inc., as a leading manufacturer of microwave equipment for a variety of applications including CATV and ETV. An increasingly popular equipment for these markets is the Lenkurt 76TV microwave transmitting and receiving units. This equipment is completely transistorized, except for single klystrons in transmitter and receiver. The high reliability of this solid state, temperature compensated microwave relay system makes it ideal for community antenna systems, educational television and broadcast use.

At Lenkurt's invitation we visited the company's impressive San Carlos, California facility. We went there to learn more about the firm's general background and especially its capabilities in supplying equipment and engineering services for television distribution systems. What we discovered is an inspiring story of communications pioneering and corporate growth.

Lenkurt is a steadily expanding company consisting of highly capable engineering, manufacturing and marketing organizations. In 1944 Lenkurt Electrie was founded as a partnership by Lennart G, Erickson and Kurt E. Appert, the name of the company being derived from the founders' first names. Originally, the company manufactured customdesigned equipment, and later received development contracts to design and manufacture telephone and communications equipment for the




TV&C Editor, Stan Searle, discusses 76 radio combiner with Leo Menta, Supervisor of Systems Test.

the firm has been a subsidiary of General Telephone & Electronics Corporation.

President of the energetic operation is Mr. Robert J. Gressens. His extensive team of marketing and engineering organizations spans the continent and serves in many countries around the world.

To the systems operator a very interesting and important facet of Lenkurt is a group called "E.F.&I." That may sound like the name of a railroad to you . . . but at Lenkurt it means "Engineer, Furnish and Install". The EF&I group is responsible for complete system planning and execution, whether it's a "turnkey" job or simply supplying equipment to your complete engineering specifications. Included in the services available from Lenkurt EF&I are complete planning and cost estimating, path survey and equipment engineering, procurement, equipment testing, personnel training and even complete system maintenance service.



In Customer Training School Carles R. McFarren instructs employees of microwave customers. Thorough training is offered in maintenance and operation of multiplexing and radio equipment.

According to EF&I chief, Rodman Romayne, heavy emphasis is placed on each individual installation in precise detail. The aim is to reduce actual installation time and expense in the field to an absolute minimum. The engineers in the group stress the concept of engineering for total system performance - rather than individual equipment performance.



Lenkurt produces many of its own components to maintain high quality at low cost to customers. Here, Mrs. Anna R. Wolak winds polyethelene capacitors in a clean-room.

During our full day's visit to Lenkurt we enjoyed ample opportunity to observe and photograph many of the company's engineering and production departments. The tour was genuinely impressive as well as informative. Lenkurt claims the title of, "The nation's most extensive independent engineering and manufacturing facilities for telecommunications systems"' And based on our first-hand observations that description is an accurate one. There is no question about Lenkurt's phenomenol growth or the company's established capability in providing qualified microwave engineering, manufacture and installation.

employees and

square feet of floor

space on a 52 acre

plant site. Since 1959

PROVEN BY 3 YEARS' RESEARCH ... QUALITY TRANSISTORIZED

Experienced operators agree that transistorized CATV gear with Jerrold quality and reliability is what they've been waiting for. Don't be fooled by equipment specs; they're meaningful only when they relate to gain and output capability at *usable* system operating levels. Jerrold's new solid-state devices have the highest operational capabilities in the industry, yet are conservatively rated in accordance with our high engineering standards. This is the type of equipment performance you need to keep your subscribers satisfied, your system expandable and trouble-free ... and this is what you get when you use Jerrold CATV equipment.

NEW SOLID-STATE INTERMEDIATE BRIDGING AMPLIFIER

MODEL TBA-2: Incorporates design features and functions of both the TML-1 and TBA-1. Creates feeder lines at locations between two TML-1 amplifiers. Features built-in directional coupler, $1\frac{1}{2}$ db max. insertion loss, 26 db gain to each of two outputs, variable gain and tilt controls; has the same output capabilities as the TML-1. Mounts in a weather-proof housing and is cable-powered. Internally voltage-regulated and current-limited. Each output fused for fault-protection.



NEW SOLID-STATE FEEDER-LINE EXTENDER



MODEL TLE-1: Mounts directly on the messenger, in line with the coaxial cable. Provides a minimum 18 db gain at channel 13, and is designed for use with 18 to 28 db of cable. Compact, lightweight, features a high output capability of 33 dbj* for 12-channel operation. Separate gain and tilt controls can be set and locked in position. A two-position switch opens or clases power pass-through circuit.

Heavy-duty weather-proof aluminum housing clamps to messenger and utilizes the seized-center-conductor principle for permanent connection to either solid or flexible cables.

NEW "CHANNEL CHAMP" SOLID-STATE PREAMPLIFIER

MODEL TPR- : The most impressive picture improver since the development of the famous Jerrold Channel Commander. Features low est noise figure in the industry (4 db low band, $5\frac{1}{2}$ db high band). AC-powered to eliminate electrolysis problems. Zener diode regulation eliminates signal fluctuations due to voltage changes. Trouble-free transistor circuit enclosed in thick cast aluminum housing will provide like-new performance year after year.

UNANIMOUSLY ACCLAIMED AT THE SHOW! CATV EQUIPMENT



HERE'S THE BEST-PERFORMING TRANSISTORIZED EQUIPMENT IN THE INDUSTRY!

NEW SOLID-STATE ALL-BAND CASCADER

MODEL TML-1: A six-transistor all-band mainline amplifier designed for rock-steady, trouble-free performance in extremely long cascaded runs. Features high gain (24 db min. full gain; 22 db operational gain); high output capability (44 db)* per channel for 12 channels at -57 db crossmod.); flat response ($\pm \frac{1}{4}$ db); low noise figure; matched inputs and outputs.

Operates from a 19 to 30 vac source either direct or via coaxial cable. Internally voltage-regulated, current-limited; supplies power to an associated line-bridging amplifier (Model TBA-1). Built-in equalizers and tilt control compensate for varying cable lengths. Gain control accomplished with plug-in pads and variable pot. Heavy solid copper heat-sink chassis.

NEW SOLID-STATE BRIDGING AMPLIFIER

MODEL TBA-1: For establishing feeder lines at main amplifier locations. Similar in construction to Model TML-1, from which it obtains power. Provides 14 db gain to each of four outputs. Features both coarse and fine gain control; high output capability (42 dbj* per channel for 12 channels at -57 db cross-mod.); and 16 db min. isolation between outputs. Each output is faultprotected with a fuse.



SHARON, MASS. No. 40 Lantern Lane Area Code 617 828-0767

Community Systems Division • 15th & Lehigh Ave., PHILA., PA. • Area Code 215 226-3456

PITTSBURGH, PA. 1301 Highland Bldg. 121 S. Highland Ave. Area Code 412 441-3050

SAN CARLOS, CALIF 1042 Terminal Way Area Code 415 593-8273 DENVER 22, COLO. 2110 S. Ash St. Area Code 303 756-6283


americanradiohistory cor

COQUILLE, OREGON 88 E. First St. Area Code 503 396-3422 DALLAS, TEXAS 4924 Greenville Ave. Area Code 214 368-1911 YAKIMA, WASH. Ward Building 1 N. First St. Area Code 509

248-1717

CHECK ROHN

FOR YOUR **TOWER NEEDS FIRST!**






Full line of proved communication towers to fit every need ... includes heavy duty broadcast, CATV, and microwave.

- Tower design and engineering is tested by thousands of ROHN tower installations.
- Complete installation service available to take care of the entire job-professionally and to save you money.
- Complete line of microwave reflectors and tower lighting equipment available.
- Deal with one of the oldest and largest tower manufacturers in the U. S.—representatives world-wide.

Write -Call - Wire for Immediate Service


ROHN Manufacturing Co. Phone AC 309-637-8416

P. O. Box 2000, Peoria, Illinois



Model MD-2100

CRAFTSMAN'S MD-2100 is an allband, fully transistorized, line extender, housed in a cylindrical, cast aluminum, weatherproof container. Housing is also designed to drain heavy condensation. The MD-2100 is cascadable and usable as a line amplifier or in motels, hospitals, etc. In a small CATV system, it could be used as a main line amplifier. A test point for testing RF input is power isolated and -15DB below the RF input signal. May be powered with either 20-30 VAC or 20 VDC. When powered by 20-30 VAC, a self-contained, well regulated power supply provides -15 VDC to the transistor amplifiers. Chassis can be removed for tilt adjustment and response alignment, and to connect jumper wires for DC or AC powering other amplifiers in cascade. Special Neoprene ring insures waterproofing.



TV & COMMUNICATIONS

GET TO KNOW YOUR

NCTA Officers and Directors

This month the National Community Television Association is holding its 13th annual convention in Philadelphia. On this appropriate occasion we want to introduce the NCTA leadership to system operators across the nation and to our readers in many foreign countries. The NCTA officers and directors include many of the men who have pioneered in this industry. Expanding the frontiers of telecision reception, and now working together in a mature industry, they have been characterized by ambition, foresight, and imaginative business acumen. In the following pages we present a brief background sketch of each of the Officers and Directors of the NCTA.



NATIONAL CHAIRMAN

Fred J. Stevenson, Rogers, Ark., has been a member of NCTA since 1953. He served on the Board of Directors from 1955 to 1961 and was re-elected to the Board in 1962 for a three year term. He was one of the organizers of the South Central CATV Association and the Arkansas CATV Association. Stevenson is President and principal owner of Rogers TV Cable Co., Rogers, Ark.

NATIONAL VICE-CHAIRMAN

Archer S. Taylor, Kalispell, Mont., is one of the owners of the first community antenna systems built in Montana. Taylor has been associated with the Aircraft




Radio Laboratory, Wright Field, Ohio; the National Bureau of Standards, and Paul F. Godley Co., Consulting Radio Engineers, Montclair, N. J. Since 1947 he has been self employed as a consulting engineer.



SECRETARY

Jack R. Crosby, Del Rio, Texas, holds management posts in a number of CATV systems, including Westex Cable Corp. Jack is active in systems located in Brackettville, Del Rio, Colorado City, Eastland, Ranger, Eagle Pass and Eldorado, Texas. He is also connected with systems in Montpelier, Vt., and Effingham, III.

w americanradiohistory com



TREASURER

R. L. Stoner, La Grande, Oregon, has been in CATV for a decade, serving as manager of Eastern Oregon Television, Inc., since its inception in 1954. Lee has been President of the Pacific Northwest Television Association and has served for four years as a Director of NCTA.



DIRECTORS

George J. Barco, Meadville, Pa., has been active for several years in NCTA, serving as President, Vice-President, and a member of the Board. George is also Special Counsel to the Pennsylvania CATV Association. He is President of Meadville Master Antenna, Inc.



Benjamin J. Conroy, Jr., Uvalde, Texas is President and Manager of Uvalde TV Cable Corp. He has also been involved in Effingham TV Cable Co., Effingham, III. Ben is Chairman of the NCTA Pole Line Committee and has served as Secretary of the Association.



Douglas B. Danser, Naples, Fla., formed General Television Systems, Inc. in early 1960 in Naples, after having spent many years as a municipal and corporate bond broker. Doug's promotional ability has been demonstrated by his obtaining 85% saturation during the first year of operation of his underground system in Naples.



Virgil G. Evans, Alexandria, La., became the Manager of a CATV system in Alexandria in 1959 after spending many years in radio as announcer, program director, sales manager and general

manager.

Charles W. Fribley, Jr., Corning, N. Y. is President of Corning Community Television Corp., President of New York-Penn Microwave-His system carries ETV programs to fifteen schools at no charge. Mr. Fribley's first entry into CATV was a small installation in Gibson, N.Y., in 1951.



F. Gordon Fuqua, manages a CATV system in Bluefield, W. Va. Gordon attended Bluefield High School, V. P. I. and West Virginia University.

Harry Harkins, Webster Springs, W. Va., a native of Oklahoma, has been involved in CATV operations in Florida, Ohio, and several West Virginia communities. Harry has been active for several years in the West Virginia Television Association and the Mid Atlantic Television Cable Association.



Irving B. Kahn, New York, N.Y., became involved in CATV following a number of promotional positions in theatrical and entertainment firms. He has been President and Chairman of TelePromp-Ter since the company was founded in 1951.

William R. Maginnis, Yreka, Calif., has been involved in electronics most of his life. He applied for his first electronic patent in 1927 at the age of 12. Maginnis managed radio station KSYK in 1951 and 1952 before entering his own electronics and communications business. In



1954 he built the Yreka system. In 1956 he began construction of Siskiyou Video.



Martin F. Malarkey, Jr. was one of the founders of NCTA and has been active in promoting the cable television industry for many years. His interests now include Trans Video Companies, WRTA Radio, Altoona, Pa., Delmarva Community Antenna Corp., Harmony Hall, Wilmington, S. C., Eastern Shore Microwave Relay Co., Onesto Hotel Co., and HoTelevision Corp.



Bruce Merrill of Phoenix, Arizona has been an active participant in CATV for several years. In 1952 he organized Ameco, Inc., which has been engaged in CATV system operation, common carrier microwave operation, CATV system construction and CATV equipment manufacturing since the company's inception.

...fresh... innovations added continually ...gained through field experience... bring you the most UP-TO-DATE equipment, the best systems money can buy!

> We welcome your complete Systems Installation inquiry!

212 S. Fulton Ave., Mount Vernon, N.Y. 10550

Please put me on your mailing list for new developments

□ Get in touch with me regarding complete system construction

WESTBURY CATV. CO.

Send complete catalog

Name

Addres

May we bring you up-to-date on the New Westbury ... equipment, system layout and installation capabilities!

ESTBU





212 South Fulton Ave., Mount Vernon, New York 10550 (914) MO 8-3012

www.amariaanradiahistany.aam

WEATHER CHANNEL BY TELEMATION



THE WINNER AT SEATTLE! ----STILL CHAMPION AT PHILADEPHIA

Drop By The TeleMation Display (Booths 52-53-54) and See Why!

Our Display will feature

- ★ TELEMATION'S WEATHER CHANNEL (NATURALLY!)
- *****TELEMATION'S PREPROGRAMMED NON-DUPLICATION SWITCHER
 - **★** TELEMATION'S EIA ADAPTOR
 - ★ AMPEX VIDEO TAPE* RECORDER
 - ***** CONRAC MONITORS AND TUNERS
 - **★** DYNAIR MODULATORS, CLAMPERS, AND AMPLIFIERS
 - ★ GPL VIEWFINDER CAMERA
 - **★** TELEMATION HOSPITALITY!!

BRING YOUR VIDEO PROBLEMS TO THE VIDEO EXPERTS



TELEMATION INC.

2275 SO. WEST TEMPLE SALT LAKE CITY, UTAH Dept. VO



Merrill has held a variety of key positions in NCTA and the Arizona State CATV Association



Robert Regan has built CATV systems in Mankato, Jackson, Fairmont, New Ulm and Winona, Minn. He has practiced law in Mankato from 1937 to present. Regan is the founder of Minnesota TV Signal Distributing Co., New Ulm TV Signal Co., and Casco Construction Co.



J. Leonard Reinsch, Atlanta, Ga., is President of Ohio Cablevision, Inc., Dayton, Ohio and also of Carolina Broadcasting Co., Charlotte, N. C. He is Executive Director of WSB, Atlanta, WHIO, Dayton, and WIOD, Miami.



Robert J. Tarlton, Lansford, Pa., was in the radio and electronics service business from 1933 until 1950. Bob was one of the early users of the master antenna concept which he introduced in Lans-

JUNE

ford. His first experimental efforts began in 1949 and he organized the Panther Valley Television Co., Inc., in 1950. He was the first operator to deliver multiple channel television over a single cable.



Frank P. Thompson has been Vice President of CATV systems in Rochester, Minnesota, and Brainard, Minnesota, and is in charge of operations for CATV systems in Palm Desert, Rancho Mirage, Cathedral City and Indio, California.



Franklin R. Valentine, Jr., Waco, Texas, has been active in CATV as representative for Charles A. Sammons, Dallas, Texas, in acquisition and legal matters relating to community systems.



John Walsonavich, Mahanoy City, Pa., is owner of Service Electric and Service Microwave. His CATV interests involve Tamaqua, Bethlehem, Allentown and Wilkes Barre, Pennsylvania.



Ralph L. Wier, Jr., of Junction City, Kansas, has been owner of radio station KJCK in Junction City since 1949. He is President of Junction City Television and has CATV interests throughout central Kansas.




Carl M. Williams of Denver, Colo., formerly practiced law in Casper, Wyoming. He is now engaged in a variety of CATV interests. Carl is President of Televents Corp., Systems Management Company, Western Video, Inc. and Laguna Video, Inc.



Sidney E. Young, Rutland, Vt.,⁶⁰ operates CATV systems in 5 towns in Vermont plus the city system in Rutland. He constructed 7 CATV systems in Vermont from 1953 through 1959. He was the first President of the New England CATV Association, from 1953 through 1956.

www.americanradiohistory.com



"QC" . . . Your Assurane of Reliable Tower Performance

In any environment, any application – Utility Tower leads the field. The reason is simple: "Quality Certified" fabrication and erection. Utility Towers are famous for integrity of design, sheer ruggedness, and economical cost. You'll find that it **pays** to insist upon "QC" . . . Quality Certified towers from Utility! Don't take a chance; call us for a quote on your next tower requirement.




3140 N. W. 38-Oklahoma City, Oklahoma-(405) WI 6-5551 Eastern Division: P. O. Box 163-Mayfield, Kentucky,-(502) CH 7-3642

TV CABLE OF AUSTIN, INC.

Staff Special

A lot of national attention has recently been focused on community antenna television activity in Austin, Texas. One reason for the widespread interest has been a petitioning of the FCC for relief from nonduplication restrictions by TV Cable of Austin, Inc. (Spectrum, April '64 TV&C). Another aspect of CATV in Austin which has aroused considerable attention is the unusual intra-city microwave distribution network employed by TV Cable.

Essentially, the TV Cable of Austin system is comprised of five individual CATV systems, all being fed by microwave from a common repeater station. Here's how it works: initially, three San Antonio VHF channels carrying the three major networks, along with



Small building at each microwave receiving station houses Collins microwave equipment. Photo shows Corr-O-Foam


a Spanish language UHF station, Channel 41, are picked up off-the-air by use of a 300-foot tower located on a mountain 10 miles west of San Marcos. These four television channels are then relayed 30 miles by microwave to the 200-foot tower at the South Austin distribution point and microwave repeater station. At this point the four channels are supplemented by the addition of Channel 7, KTBC-TV Austin, the educational channel, an FM music channel, weather information channel and Civil Defense 'operation and disaster alarm system. All channels are relayed, from this site to microwave receivers at the four distribution points within Austin.



Transistorized distrubution amplifier is shown in pole mounted cabinet. Power is received from coaxial cable entering top of housing.

From each of the five distribution points, including the master control site in South Austin, the signals are carried in the conventional manner over Corr-O-Foam air dielectric trunk line cables to surrounding areas. The unique combination of inter-city and intra-city microwave results in good quality pictures being delivered to the city and, secondly, delivery of undeteriorated signals to the widely separated distribution points within the city. Trunk lines are substantially shorter than with conventional allcable systems. And, consequently, signal interruptions are minimized. Maintenance and servicing are greatly simplified, too, due to the fact that the system contains five independent distribution systems. Transistorized amplifiers are adjusted for approximately 20 db gain in the all-band system.

According to TV Cable President



200-ft. South Austin tower picks up microwave beam, relays signal to four other distribution points.


John Campbell, the microwave distribution method was chosen because of the distance from primary station pickup and because of the firm's desire to assure good color reception. The microwave equipment was supplied by the Collins Radio Company. Operation is in the 6 kmc Business Radio Service. Major suppliers of amplifiers and components include Ameco, Inc., and CAS Manufacturing Co. Towers were constructed by Fort Worth Tower Co.

Several hundred Austin homes began receiving service over the TV Cable system last Autumn. Since then new hook-ups have reportedly continued at a lively pace. Austin is also served by a competitive cable system, Capital Cable, and a strong local three-network station, KTBC-TV.



TV Cable technicians install amplifier, operating from radio-equipped service truck.

TV Cable's construction and installation crews are efficiently controlled through the use of two-way radio equipped trucks. Automated billing is another modern innovation which helps TV Cable of Austin, Inc., to serve its customers well—through progressive business methods.



Yes, smart CATV operators are using the Tape-Athon **LIBRARIAN** to pass a lot of bucks — right into the till. The **LIBRARIAN** is a background music system developed especially for CATV application. It provides professionally programmed background that you can profitably sell to every retailer in your service area. Now you can even make money by using the frequencies between channels.

Fully automatic, the **LIBRARIAN** can accommodate two $10\frac{1}{2}$ " reels of music, customprogrammed by Tape-Athon to produce atmosphere-for-selling. Your retailers will notice a volume increase the first month.

All you have to do is plug in the equipment and turn it on. New music is automatically supplied you every month under Tape-Athon's lease plan.

SHOW SPECIAL — \$100.00 off regular price for any **LIBRARIAN** ordered at the CATV Show.

an	e-At	hon	.Co	D.
				Υ.

523 S. Hindry Inglewood, Calif.

Rush me specif the Librarian for	fications and other data on use in CATV broadcasting.
Name	
Address	
	State ORP. 523 SOUTH HINDRY • INGLEWOOD. CALIFORNIA



EXPERIENCE

IS THE KEY TO THE RAPID GROWTH OF FT. WORTH TOWER COMPANY

Years of successful tower construction have given us the necessary experience to provide you with the best qualified engineering, the most reliable construction and the most economical purchase or lease cost in the CATV industry.

Steady progress in perfecting engineering and manufacturing processes, along with recent personnel and equipment expansions, give Ft. Worth an unprecedented capability. Take advantage of our experience ... call for a quotation on your next tower requirement.



Since it costs no more to have the full assurance of the latest engineering and construction knowledge, call or write Fort Worth Tower Company, Inc., for a quotation on your next tower job. President Tommy Moore will personally assure you of excellent service and realistic, competitive pricing.

See us in Booth 18 at NCTA Philadelphia Convention

Fort Worth Tower Co.

P.O. Box 8597 - Fort Worth, Texas - (817) GL 1-1281

— Associated Companies — Tommy Moore, Inc. — Big State Engineering, Inc. — Tower Construction Finance, Inc.

Performance Testing of Television Channels

Part Two

by Maurice E. Cookson, E.E.

Lenkurt Electric Co., Inc.

Last month's article in this two-part series discussed some of the more conventional test signals for evaluating video transmission systems. Many of these "steady-state" testing methods share certain disadvantages because they are based on sine waves or other repetitive signals. As transmission requirements have become more severe, particularly with the widespread acceptance of color television, more rigorous testing is in order. So-called "waveform" testing—a means of testing the system's ability to reproduce typical waveforms is generally required. This article discusses the most widely accepted waveform method, the sinesquared or "pulse and bar" test.

The chief disadvantage of sine-wave test signals is that they are not really representative of typical video signals, and thus may not fully reveal how a transmission system actually responds. Television transmission is waveform-

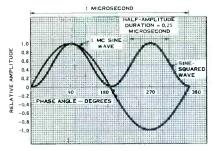


Figure 1. Sine-squared wave can be derived by numerically squaring a sine wave. The sine-squared wave shown contains no significant spectral components above 4 Mc.

dependent, which means that a true representation of the subject cannot be obtained from the magnitudes of the signal spectral components (energy distribution) alone, as in the case of speech or music. A typical television signal is more likely to consist of abrupt "steps" (corresponding to a sudden transition from one value of gray to another), or sharp impulses (light or dark spots against a contrasting background).

An appropriate test signal should in-

clude these typical elements in a way that will clearly reveal system performance, but not respond to system characteristics which do not affect the picture. In general, the test signal should:

- Be representative of the commonly occurring parts of a television signal;
- 2. Have a spectrum confined to frequencies of interest, so that distortion outside the band of interest is not indicated;
- 3. Have a simple "mathematical" shape, thus simplifying calculations;
- 4. Be easy to generate or reproduce accurately;
- 5. Have a simple shape that permits easy identification of distortion on an oscilloscope presentation;
- Be sentitive to the kinds of distortion met in actual television picture transmission, thus allowing the detection of very small errors.

These requirements are well satisfied by a test method which employs a *sine-squared pulse*. This type of pulse simulates transcient picture elements well. Unlike a pure sine wave, which has an infinitely narrow bandwidth, or a square wave, which ideally has an infinitely extended bandwidth, the sinesquared pulse has a bandwidth or spectral content which is quite restricted and easily controlled. This is important because unwanted frequency components outside the television band of interest would certainly be distorted and cause misleading test results.

The sine-squared pulse is so-named because its amplitude v aries as the square of the sine of the phase of the signal: A equals $\sin^2 \phi$, where ϕ is the phase angle. This is nearly as simple a waveform as the sine wave itself, which is defined as A equals $\sin \phi$. Both waveforms are shown in Figure 1.

An idealized square wave contains a series of harmonics that extend indefi-

nitely. Practical square waves, the type that are obtained in a test instrument, have very extensive harmonics, but they vary unpredictably with variations in circuits and test conditions. The sine-squared pulse, by contrast, has a limited, easy-to-reproduce spectrum controlled by pulse width. A "sharper" and narrower pulse contains higher frequencies than a broader pulse. ence, the bandwidth of the transmission system to be tested determines the duration or width of the test pulse to be used.




Figure 2. Pulse-and-bar test signal consists of sinesquared pulse and square wave with leading and trailing edges modified to sine-squared shape.

Sine-Squared Spectrum

Normally, the nominal pulse width T is defined as its half-amplitude duration. When the sine-squared pulse has a duration of 1/2f, energy content of the pulse is 6 db below peak value at frequency f, zero at 2f, and has no significant energy at higher frequencies.

Square waves provide the best test of low-frequency distortion, but are still more useful if the spectrum can be limited to the frequencies of interest. The square wave used in a window signal can be modified so that the leading and trailing edges have the same shape as the sides of the sine-squared pulse. If a sine-squared pulse is added to each line of a window signal which has been shaped in this way, a so-called *pulseand-bar* test signal is obtained. This is illustrated in Figure 2.

The pulse and bar test permits sensitive performance evaluation across the entire frequency band. Because of the large amplitude of its low-frequency components, the bar gives the most sensitive indication of distortion at the lower frequencies—up to several hundred kc — just as does the traditional window signal. Unlike the window signal, however, the modified bar contains no significant out-of-band frequency components to produce spuri-

The NEW Coaxial Cables With The MODERN Design – CT-48 CORRUGATED COPPER SHIELDED

Longitudinally Applied 5 MIL Corrugated Copper Shield

- Available for both Trunk and Distribution Lines
- Much LOWER ATTENUATION than Conventional Braided Shielding
- Greater Resistance to Crushing
- Protection Against Radiation Leakage Vastly Improved
- More Corrugations per Foot Provides Improved Cable Flexibility
- Longer Cable Life Through Tubular Shielding
- Impedance Uniformity
- Low_Loss Foam Polyethylene Dielectric
- Suntors [®] Polyethylene 'Jacketing
- Put Up Approximately 3000 Feet per Reel

PP-21732^{*} NOW AVAILABLE WITH .109" O.D. GALVANIZED STEEL INTEGRATED MESSENGER

PHYSICAL AND ELECTRICAL STANDARDS							
ТҮРЕ	NOM. O.D. Conductor		NOM. O.D. SHIELDING	NOM. O.D. Jacketing	NOM. db per 100 ft. Channel #6	NOM. db per 100 ft. Channel #13	Shipping Wt. Ib. per M ft.
CT-48	.080″	.360"	.400″	.480''	.855	1.40	85
*PP-21732	.080''	.360"	.400″	.480"x.760"	.855	1.40	130
PP-21734	.1144"	.500"	.550"	.650"	.650	1.05	151

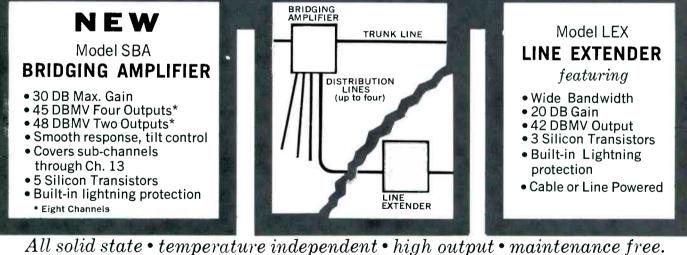
For Immediate Delivery and Special Pricing - Wire or Write.



42-61 24TH STREET / LONG ISLAND CITY 1, N. Y. / ST 6-6200

TV & COMMUNICATIONS







WESTBURY CATV. CO. 212 S Fulton Ave., Mount Vernon, N.Y 10550 Gentlemen: Please send full data and prices on the New Westbury transistorized distribution system components. Name _______ Address ______

212 South Fulton Ave., Mount Vernon, New York 10550 (914) OWens 9-5225

Vacuum Tubes Transistorized

All Band Experts

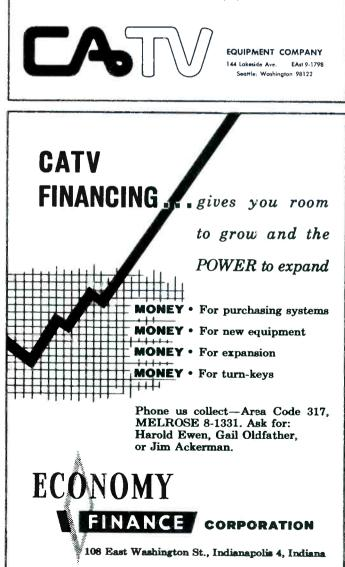


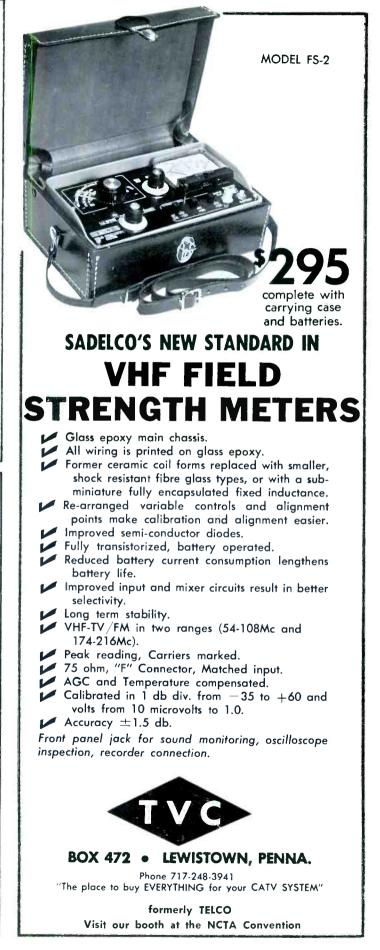


\star SUPPLY \star ASSEMBLY \star CONSTRUCTION

You an be confident of getting the most from your investment by consulting the established specialists in All Band CATV. The knowledge gained through a decade of successful system design and operation is now available to you. We feature the best of all major equipment lines—as well as complete layout and Installation service. Call on the company that is truly "of CATV people—by CATV people—for CATV people!"

"From A Single Tap To A Turn-Key System"







PRODUCT

REVIEW

LOG PERIODIC ANTENNA

A new log periodic antenna for extremely broadband operation has been announced by **Dorne & Margolin, Inc., Westbury, L.1., N.Y.** By virtue of a unique radiation structure, the DM AR7-1 eliminates deterioration, previously experi-



enced in other antennas, when operating frequency approaches or exceeds 10 Gc. The unit offers excellent electrical performance over the entire band from 0.850 to 12.7 Gc, with 2:1 VSWR and 50 ohm nominal impedance, according to the manufacturer.

Designed specifically as a primary feed for paraboloidal reflectors, the DM AR7-1 provides essentially constant radiation patterns over the entire operating range yielding an average illumination taper of 10 db for reflectors with F/D ratios of approximately 0.4 Gc. Designed for minimum excursion of phase center with frequency, the antenna achieves maximum gain when used as the feed of a parabolic reflector.

SOLID STATE REPLACEMENT FOR MICROWAVE KLYSTRON

A completely solid state replacement for the local oscillator klystron of a microwave receiver has been introduced by Budelman Electronics Corporation, a unit of General Signal Corporation, 375 Fairfield Ave., Stamford, Conn. 06902. The Budelman Type 66A Solid State Microwave Generator is operable at any frequency in the 5900-8200 megacycle range. Output is rated at two milliwatts or more. Input power is derived from a 25-28 volt DC source. Current drain, including current required by its proportional temperature controlled oven, is only 30 milliamperes. Frequency stability is better than five parts per million.

Step recovery diodes and a single silicon transistor are employed in this compact, lightweight microwave generator which is available with a flange to match the klystron it is to replace.



In addition, it can be used as a precise reference frequency source and as a signal generator in laboratory and maintenance applications. Complete information is available from the manufacturer.



until you receive your gigantic Davco Catalog before placing another order for CATV equipment & supplies

DAVCO ELECTRONIC CORPORATION P.O. Box 861 - Batesville, Ark.

"Continued from page 31"

the time series for the tandem connection is obtained and the overall rating factor can be calculated. In some cases the rating factors of the links add directly, but this is not true for random distortion (such as that due to component tolerance).

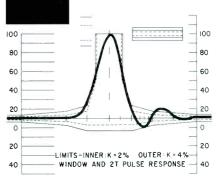


Figure 6. Graticule with limits for 2 percent and 4 percent rating factors. Response shown indicates that system ringing exceeds a K factor of 4 percent.

Conclusions

Although progress has been made in establishing a quantitative limits on the distortion as revealed by various test signals, particularly with waveform testing, the fact remains that most transmission evaluation is done by visual inspection of a picture monitor and oscilloscope presentations of the waveform. This suggests the possibility of classifying all test method in two general categories: those used for routine or maintenance testing, and those used for system specifications and for acceptance testing. Thus, most of the widely used steady-state tests such a multiburst, stairstep and the like would go into the maintenance - test category, along with the routine-test version of the sine-squared pulse and bar, without rendering present test equipment and methods obsolete. The steady-state tests are generally quite adequate for maintenance testing, although the pulse and bar method is gradually being accepted as a supplemental test.

The area where waveform testing is strongest is in the specification of performance requirements in terms of numbers. The acceptance-test permits the performance standards to be specified for a single link or for a complete transmission system; when the system is installed, the method provides assurance that it actually meets the specifications or reveals how it fails. Although this test method may not be accepted "overnight," it is showing signs of wider acceptance in the United States to match its growing use in Europe in recent years.



TRA-220 TRANSISTOR ALL-BAND AMPLIFIER

TRANSISTORIZED CATV All-Band Trunk & Distribution Combination Amplifier



TRA - 220

The CAS TRA-220 transistorized CATV amplifier is designed for easy, economical mounting--NO CONNECTORS REQUIRED! The cast-aluminum housing is permanently mounted to the messenger strand and will accept any cable size from RG-59/U to 3/4" aluminum. A door that is hinged to open downward seals out dust and moisture and permits the transistorized module to be easily removed or adjusted.

All controls such as gain, over-all tilt, high-tilt and low-tilt are accessible with the door open.

A unique AUTOMATIC TEMPERATURE COMPENSATION (ATC) circuit controls the gain of the TRA-220 and compensates for cable variations due to temperature.


A built-in regulator that requires no adjustment - accepts cable-fed voltage from 20v. to 30v. a.c. and provides maximum protection from lightning and surges.

FEATURES

- **©** COMPLETELY TRANSISTORIZED
- WIDE BANDWIDTH (40 220 MC)
- CABLE POWERED
- GAIN AND TILT TEMPERATURE COMPENSATED
- WEATHER PROOF STRAND MOUNTING ENCLOSURE
- FLAT STABLE RESPONSE
- TABS CONTROL FLOW OF CURRENT IN AND OUT OF AMPLIFIER
- TRANSISTORIZED CIRCUIT CUTS OPERATIONAL EXPENSE MANY TIMES OVER
- NO CONNECTORS REQUIRED
- ACCEPTS ANY CABLE FROM RG-59/U - 3/4" ALUMINUM
- DEMENSIONS 12" X 4" X 3.5"

See this new equipment at our NCTA Convention Booth No. 19

P. O. DRAWER B . MINERAL WELLS, TEXAS . FA 5-5124



That's right. Davco Electronics offers YOU all the advantages of a complete "supermarket" selection of CATV equipment, accessories and services. Delivery is always prompt, always careful. And the prices ARE mighty reasonable, just like the little fellow says! Write today for YOUR copy of Davco's giant, money-saving CATV catalog.


DAVCO ELECTRONICS CORPORATION

P. O. BOX 861 - BATESVILLE, ARK.



"YOUR COMPLETE CATV SUPERMARKET"





entron's LHR-45 repeater amplifier is the ultimate.

This is the high gain, high output level amplifier of all future CATV systems. It has many superior characteristics compared to any other CATV repeater amplifier available. Automatic level controlled low and high bands, including full FM, are combined in the LHR in one single chassis. The LHR's high power handling ability extends the mileage of CATV systems and improves picture quality. Frequency response is flat (if aligned through cable); input and output are matched; there are separate high-low band gain and tilt controls, and input attenuators. The LHR is equipped with a regulating transformer for gain stability under varying line voltage conditions, and for the increase of tube reliability as it keeps filament and cathode temperatures constant. For complete information and specifications on this advanced amplifier, the LHR-45, write to:

SILVER SPRING, MARYLAND. (301) 622-2000

Experience Means Satisfaction To **SKL** System Operators

Rochester Video Dial AT 9-1611 117 East Center St. ROCHESTER, MINNESOTA May 17, 1963 Mr. Donald Spencer, President Spencer-Kennedy Laboratories, Inc. 1320 Soldiers Field Road Boston, Massachusetts All too often, we only write to our suppliers when we have a complaint. This letter, Don, is quite different in that We are approaching the end of our seventh year in the cable We are approaching the end of our seventh year in the cable business and our seventh year in the operation of SKL systems. I want you to know that at this stage we can really appreciate the dependability of your equipment. I can honestly state that our Brainerd and Rochester systems have been practically trouble free all these years. You and your staff must enjoy a real pride in your accomplishments and in the contributions you have made to the Community Antenna Industry. you have made to the Community Antenna Industry. I'll look forward to being one of your many satisfied customers in the many great years ahead of us in our CATV and associated activities Yours very truly, activities. ROCHESTER VIDEO Frank P. Thompson Executive Vice President THE BEST IN TELEVISION RECEPTION Abel Cable

Frank Thompson has 7 years' experience in the highly successful operation of SKL systems, serving many thousands of subscribers. He has long been a member of the National Community Television Association's board of directors and has taken an active interest and leading part in CATV industry affairs.

Like many other SKL system operators, Frank Thompson knows that the fine quality, low maintenance cost and continuing dependability of his SKL equipment, year after year, have made a real contribution to the outstanding operating record he has achieved.

SPENCER-KENNEDY



LABORATORIES, INC.

FRANK P. THOMPSON Executive Vice President Rochester Video

Rochester, Minnesota



1320 SOLDIERS FIELD ROAD . BOSTON 35, MASSACHUSETTS . TEL. 617-254-5400