

1967

November

The Professional Journal of Cable Television





12-channel operation

Set up for 20-channel operation or 12, the Starline Twenty distribution system will be tough to beat. It's not just solid state. It's *reliable* solid state. And the proof will show up at the subscriber's set—not just for months—but year after year.


Jerrold electronic and mechanical innovations assure superb distribution by the Starline Twenty right down to the last subscriber on the line. Cascade-ability is unequaled (71 amplifiers for 12-channel operation). And the rugged construction assures low-cost operation. What's more, Starline Twenty offers greater flexibility in system layout.

NE GABLE

Assure every subscriber of crystal-clear black-andwhite or true living color pictures, and the potential for 20-channel program variety with Jerrold Starline Twenty—the unbeatable solid-state CATV distribution system. For more information on Starline Twenty, write CATV Systems Division, Jerrold Electronics, 401 Walnut Street, Philadelphia, Pa. 19105, or phone: (215) 925-9870. TWX 710-670-0263.



4



AMECO SELLS PERFORMANCE

An All-Star's trademark is his <u>continuous</u>, <u>outstanding</u> performance. Ameco claims that same trademark for our advanced-design CATV equipment!

Solid-state Ameco equipment is designed to operate at optimum – day after day, year after year. It provides <u>continuous</u>, <u>outstanding</u> performance!

The Pacesetter Series Line amplifiers have been serving customers efficiently, reliably for more than a year now. Channeleer solid-state headend amplifiers have been operating effortlessly for six months. You can count on these Ameco devices to keep your maintenance and operating costs at a minimum for years to come !

You need equipment that will still be working and making profits for you years from now. Ameco equipment provides you with that kind of performance !


You get All-Star performance - continuously - when you specify Ameco. Call us today for any of your cable TV needs — we'll perform!

> AMECO, Inc. P.O. Box 13741, 2949 W. Osborn Rd. Phoenix, Arizona 85002 phone 602-262-5500



R

1



IN THIS ISSUE

VITS for CATV Applications

Authors Monnier and Reiser, both Hewlett-Packard design engineers of considerable experience, present an indepth study of continuous TV signal monitoring with vertical-interval test signals. Beginning on page 40, they describe the use of "VITS" signals transmitted in TV broadcast channels for continuous checking of signal quality. TVC Technical Associate 1. Switzer adds his comments on CATV applications of VITS, rounding out this informative technical article.

Laser Distribution Coming

The concept of laser distribution of television, specifically for "trunk" applications in CATV, has been translated into a working system proposed for use in one of the New York City cable operations. The technique, developed by Ira Kamen's Laser-Link Corporation, will be tested this month, with an eye toward commercial manufacture of the necessary transmitting and receiving equipment. For a special report on these developments, see page 48.

Better Local Advertising

A majority of cable system managers are involved directly in the planning, production and execution of local advertising campaigns. Of these functions, actual production of high quality ad copy very often presents a problem especially in smaller communities where less professional assistance is available. As a result, a basic knowledge of ad production is a valuable asset to most system managers. Toward that end, author Sam Henry covers the principles of newspaper ad layouts, beginning on page 51.

A Regulated Future . . .

Cable television's future is that of a regulated industry, states Nicholas Johnson, and CATV'ers must carefully study their potential role in the overall communications system, he concludes. Johnson, the newest member of the FCC, goes into detail in his view of CATV and its "proper role", in extensive comments prepared for delivery at the NCTA regional meeting held in Philadelphia last month. The Commissioner's remarks necessarily effect all cable operators, and are published in full beginning on page 56.



The Professional Journal of Cable Television

Continuous Signal Monitoring with VITS	
Checking channel quality with vertical-interval test signals	40
Laser Distribution for Cable Systems	
A special report on Laser-Link's proposed distribution technique .	48
Producing Better Newspaper Ad Layouts	
Techniques for system managers for improved local advertising	51
The Future of CATV as a Regulated Industry	
A major speech by FCC Commissioner Nicholas Johnson	56
A Success Formula for Cable Operators	
The importance of a balanced emphasis in system management	68
Three Roads to Liquidity for CATV Owners	
Methods of financing cable system operations	73
Reaching the Housewife with Subscriber Promotions	
Effective sales psychology can boost system saturation	76
CATV TECHNICIAN SECTION	
Signal Propagation Theory for Technicians	
	~ 1
A basic review of television propagation principles	81

CATV Technical Standards

A report and analysis by	Archer S. Taylor	· · · · · · · · 86
--------------------------	------------------	--------------------

DEPARTMENTS

Editorial	8
Industry Perspective	10
Letters to the Editor	14
Management Corner	16
Late News Briefs	19
News Spectrum	22
CATV System Sales	32
Focus on People	34

r manolar nopore	50
Meeting Calendar	38
Construction Starts	78
Subscription Data	89
New Product Review	92
Advertisers Index	95
Statement of Ownership	95
Classified Advertising	96

38

BPA

Published By: COMMUNICATIONS PUBLISHING CORPORATION 207 N. E. 38th • Oklahoma City, Oklahoma 73105 • (405) 528-3523

Financial Report

Publishers Stanley M. Searle Patrick T. Poque ¢

.....

÷.

J

Editor Stanley M. Searle

Managing Editor Robert A. Searle

Assistant Editor B. Milton Bryan

Associate Editors John Paul Johnson Robert H. Huston I. Switzer Lee Anne Newman

Contributing Editors Lon Cantor S. S. Street David F. Tver Charles Wigutow

Washington Bureau Jacquelyn Eagle

Art Director Casey McCulley

Artists Virginia Osgood Steve Riley

Advertising Manager R. Wayne Wilson

Advertising Sales Jack Jungroth Robert D. Lee

Circulation Manager Buford S. Marsh

CIRCULATION: TV COMMUNICATIONS is circulated on the first day of each month to individuals and lirms in the Cable Television (CATV) and allied industries. Detailed circulation breakdown available upon request. ADVERTISING: Display advertising accepted at discretion of the publishers. Rates and information available upon request. COPYRIGHT: Entire contents copyrighted by Communications Publishing Corp. and may not be reproduced in any form without written permission of publisher. TV COMMUNICATIONS (title registered at U. S. Post Office) Second Class postage paid at Oklahoma City, Oklahoma. SUBSCRIPTIONS: One Year \$8, Two Years \$14.

Three Years \$19. Foreign subscriptions (except Canada) add \$2 per year, remittance to be made by bank money order or check negotiable in the U. S. Group subscription rates available upon request.



GO VIKOa FOR LOCAL ORIGINATION

WEATHERCASTER

Includes 6 position rotating sign holder for Advertising, Local News and Public Service.

The "Cadillac" of Weather-Time News channel originators. Eight viewing positions: rotating sign holder, clock, barometer, thermometer, wind direction indicator, wind velocity indicator, rainfall indicator and humidity indicator.

You can easily pay for this unit with advertising revenue.

Complete with easily attached outdoor weather sensors. With GE Model TE20 Camera shown, only \$4200. With Vikoa Model ST 1000 camera, Only \$3550.

CLIMATECASTER

Includes 5 time/weather instruments plus six sided rotating card holder.

Compact, table model-Time - Weather - News - Advertising channel originator. Six viewing positions: Six sided rotating card holder, clock, thermometer, humidity indicator, barometer and date indicator. Complete with outdoor sensors and ST 1000 camera. Only \$2195.



MODEL ST1000 SOLID STATE **VIDICON CAMERA** for local origination studios 24 Transistor, 17 diodes

Completely self contained and easy to operate, this 500 line resolution camera is ideal for



CATV local origination. 4000 to 1 automatic light compensation maintains excellent picture quality. 120 day warranty.

Includes both video and RF (tunable ch 2-6) outputs. Only \$295.

COMPLETE LINE OF LENSES

Including F1.4 and F1.9, wide angle (12.5mm), standard (25mm) and Telephoto (50 mm and 75 mm)lenses. Also, manual zoom and remote controlled zoom lenses. Ask for our complete specification sheet and prices.



holder accepts 3" x 5" cards which can be prepared on an ordinary typewriter. Complete with ST 1000 camera only \$1100.

WATCH FOR OUR COMPLETE LINE OF LOCAL ORIGINATION STUDIO EQUIPMENT ... COMING SOON!

vikoa

THE HOUSE THAT SERVICE BUILT • (Formerly: Viking Industries, Inc.) 400 Ninth Street, Hoboken, New Jersey 07030 N.Y.; (212) 943-5793 • N.J.; (201) 656-2020 • Wire WU: WUX-JHB, Hoboken, N.J.

SAMSON FRICTION HEAD AND TRIPOD WITH ELEVATOR

Handles loads up to 25 pounds.

Tilts up 45 degrees, down 360 degrees, pans 360 degrees. Heavy duty torsion springs. Only \$116.00.



SAMSON DOLLY

Makes camera mobile for smooth programming. Casters with brakes, folds to $6\frac{1}{2}$ " x $7\frac{1}{2}$ " x 211/5". Only \$45.00.

MINICASTER

16 sided News, Public Service, Advertising Channel Originator.

Easiest way to provide an automatic, locally originated channel. 16 sided rotating card

The TVC Viewpoint

EDITORIAL



e

What's It All About?

The purpose of cable television is to take television signals to people. Or is it?

Aware cable operators learn sooner or later that they're *not* in the business of delivering decibels . . . or even channels. Rather, from the customer's viewpoint (the only one that counts) a cable supplies entertainment, knowledge, diversion.

Assuming that there is agreement on this idea - that CATV is the business of bringing entertainment, knowledge and diversion - where do we go from here? As cable operators perfect their equipment and techniques and raise their sights, they are looking for ways to expand subscriber services. Naturally, understanding the difference between dB's and entertainment is the first step.

What is the appeal of television over other forms of communication? The answer is probably related to the fact that color TV is more captivating than black and white. Television — or a movie, for that matter — can completely captivate the viewer, involving him in the story until in his mind he is a spectator at a real life situation. Color television involves — and entertains — the spectator even more than black and white TV because it more closely simulates the *real experience*.

So the spectator more fully *experiences* what he is looking at because it is in color, just like a real live situation.

Television entertainment then, in general terms, could be called simulated or re-created *experience*. Perhaps this points to the ways in which the medium could be further perfected from its present form to make it a more valued service to the subscriber. Perhaps as John E. Lewis suggested in his excellent article on CATV marketing concepts (July '67 TVC) the future of cable television is related to the idea of bringing the experience to the person . . . as opposed to our established practice of transporting the individual from one location to another to be involved in different experiences.

Cable television is the obvious means for making the *facsimile*, *re-created* or *simulated* experience more convincingly like the real experience. How? Just as life-like color is dramatically more *real* than black and white reproductions, a three-dimensional presentation is dramatically more life-like than conventional mono-plane portrayal.

Further, with the multi-channel ability of coaxial cable, the sounds accompanying a television show could emanate from any number of different speakers, so that the spectator is *sonically surrounded* in the three-dimensional presentation he is viewing.

Three-dimensional television is only one of a vast number of technical innovations which will come about through coaxial cable. Those companies and individuals who are presently involved in the cable television business are natural heirs to the exciting future of cable TV. But they will participate only to the degree that their imagination and creativity can depart from traditional concepts of CATV service. Naturally, no one can now predict precisely what coaxial cable services of the future will be. At the same time, however, it would be naive to suggest that the cable television service of 1975 will be the same as the CATV service of 1967. The possibilities are both exciting and dramatic. But it is a sad fact that most of the long-range thinking in this area is not being done by cable television operators. Rather, it is being done in the laboratories and board rooms of major broad-casting, motion picture and telephone companies. In all likelihood, the cable television system of 1987 will resemble a classic CATV system very little. We reiterate that the shape of future developments will be dictated by the fact that the function of cable television is not to deliver decibels — but to serve people.

On this basic premise, an imaginative and far-sighted cable television industry can build a marvelous future.

Stan Searle

Superior's Video Pairs produce high-definition transmission



... from studio to head-end ... from remote pick-ups to head-end ... from remote pick-ups to studio to head-end

Superior Video Pairs are individually-shielded balanced pairs. They eliminate AC hum on origination. Minimize extraneous interference. Maintain studio-quality picture transmission under adverse conditions. Video Pairs also raise performance levels in any closed-circuit TV system. Superior Video Pairs. Single pairs or combined in composite constructions. Ask about them now.

Frequen	Frequency vs. Attenuation		
Frequency	db/100 ft. @ 68° F		
3 MHz	2.8		
5 MHz	3.7		
10 MHz	5.2		
15 MHz	6.4		

For information, write Superior Sales and Service Division

SUPERIOR CONTINENTAL CORPORATION / P.O. BOX 2327 HICKORY, NORTH CAROLINA 28601 / TELEPHONE 704/328-2171

TV Communications



<u>State and regional CATV associations</u> are continuing to grow in both the effectiveness and scope of their programs. Latest example is the highly constructive ETV-CATV conference which the California Cable Television Association sponsored last month in Los Angeles. The conference, which was attended by a blue-ribbon panel of guests, was arranged by the CCTV's Educational Television Committee in an effort to improve communications between ETV entities and cable system operators within that state. Prompting this particular association activity was a lack of understanding among many educational telecasters where CATV is concerned--a situation not at all unique to California.

Another example of the effective and diversified activities at the state association level is that of the New York group which is currently sponsoring state-wide cablecasting of a film supporting the New York Transportation Bond Issue to be voted on this month. The association expects to bring the filmed presentation into approximately 140,000 homes as a result of its origination on state cable systems. Warren Fribley of Corning, N. Y. presented the program to the group at their annual fall meeting last month. Fribley has been involved in development of the film, and is supervising its distribution to individual systems, along with portable cablecasting equipment where necessary.

Effective programs of this type are becoming typical of many state cable operators' groups, and point up the increasing importance of such associations in developing CATV as a mature national industry.

<u>Pay-TV hearings</u> again raise the question of what should be done with the vast, unused UHF-TV spectrum. Some proponents of pay-TV argue for a system which would utilize UHF channels, stating that this will lead to a fuller utilization of that spectrum. On the other hand, the public safety, business and industrial users of radio communications are raising increasingly more insistent demands for re-allocation of portions of the unused UHF spectrum to them. Their argument is that their communications <u>must</u> be "over-the-air" because radio-equipped vehicles are moving. Mobile radio users-who have only 4.7% of the spectrum between 25 and 890 MHz--are pointing to the cable as one solution to their pressing need for more spectrum. Undoubtedly they will fight any attempts to give UHF frequencies to a pay-TV system which <u>could</u> be transmitted over the cable instead.

<u>The U.S. Supreme Court</u> has recently begun its fall term--a term which could see action on two major questions concerning cable television operators. The FCC has asked the court to overturn a decision of the Ninth District Court of Appeals in which it ruled that the Commission improperly asserted jurisdiction over the CATV industry. Also on tap is the Fortnightly-United Artists copyright cast appeal. If the Supreme Court decides to take this case, it will mean a review of a District Court ruling which held CATV distribution to be an additional "performance", rather than merely a relay technique. The stakes in the latter case run in the millions; acceptance of the case by the nation's highest court is only the preliminary hurdle.

You think your system is good?

CATViewers don't like snow... And we know, from Entron's considerable experience, odds are even that your otherwise top-notch system has one or more channels somewhat snowy.


We also know your technicians get sick and tired of climbing your tower to change tubes in old-fashioned pre-amplifiers!

Spend \$195 (includes power supply) per channel and make your subscribers (and your technicians) happy. The price is for the preamplifier we designed—the P-1 (it's all solid state).

Who decides how much snow a subscriber should swallow? We're taking the stand that anytime a systems engineer reads much less than 0 dBmV into the headend, your signal is six-sided marginal. The subscriber may not know exactly what's wrong, but he knows he has a bad picture. If you're a technical man, you know where snow comes from and you also know that headend ALC gets loose unless signal level is above 0 dBmV.

P-1 provides 30 dB minimum gain on low-band and 24 dBmV on high-band, while noise figure is held to a very low 4 dB. It's got to be mounted next to the antenna or else you'll be amplifying cable loss. The gain's worth the climb.

Ghosts? P-1 with its top-grade matched connector provides the best impedance match on the market. One of our people uses the



word "sophisticated" in connection with P-1 connectors.

He's also fond of such statements as "... a 3-section helical resonator preselector filter rejects adjacent channels."

P-1 keeps snow and ghosts away a long time with no attention; its vital parts are solid-state and have been frozen at -40° and baked at $+140^{\circ}$ in testing. Its levels have held constant!

We've built enough turnkey systems and worked on enough existing ones to know that P-1 betters marginal signals.

So you think you've got a good system? Check it out. Build up the weaker links with P-1. Our salesman will call if you ask for more information.



2141 Industrial Parkway Silver Spring, Maryland 20904 The Most Respected Name in CATV


CABLECASTER"

Live Cameras

In CABLECASTER* systems inexpensive industrial cameras with TeleMation modifications are converted to full broadcast specifications. Yet they will instantly revert to self-contained 2:1 interlace operation if fitted with Tele-Mation's industrial sync generator. All cameras are automatically synchronized for smooth professional switching. A single cable carries all signals and power, adding greatly to the appearance and convenience of operation

CABLECASTER™ Video Control Center

Heart of the CABLECASTER* system, the TMV-600 can be operated in three modes: synchronous industrial, external EIA, or with optional internal EIA sync generator. Smooth switching and accurate control are provided in all modes. The video level meter and video gain control, plus the smooth vertical interval switching of the TMV-600, will let you project a truly professional image or your local origination channel.



WEATHER CHANNEL " '97'



Pat. Pending

CATV operators can now take full advantage of the many plus features of the TMW-97 WEATHER CHANNEL*... remote mirror positioning, remote slide change, 16 mm film accessory, and split screen presentations are all easily accomplished. Your WEATHER CHANNEL* old or new is converted to broadcast specs when operated with a TMV-600 video control center using EIA sync.



Video Tape Recorders

The "VTR" output of the TMV-600 can be switched to either preview or program switcher buss, permitting recording sessions without disturbing "on-air" operation. Video outputs of each VTR connect to separate switcher inputs.

The most significant development <u>ever</u> for CATV program origination.



Non-Duplication Switcher

The split-minute switching capability of the TMP-205 provides automatic transient free switching when remotely controlling the TMV-600 video control center.

NEWS/CHANNEL"

NEWS CHANNEL[©], the exciting 24-hour-a-day AP news service may be CABLECASTER* modified for integration with other local origination equipment or for split screen presentation with stock ticker service. Also facilitates automatic presentation of locally produced news.

U.S. Patent No. 3,320,363 / Canadian Patent Pending

Here's Why:

Representing an entirely new approach in the design of TV synchronizing and control apparatus, the CABLECASTER* concept provides the advantages of professional broadcast equipment but at a cost only slightly higher than the crude industrial systems it replaces. TeleMation furnished cameras, whether old or new, are easily converted to full breadcast specifications. Control and metering of video level, essential to multiple source programming, is provided along with perfect vertical interval switching.

Call us collect to learn how this professional equipment can be integrated into your CATV local origination system.

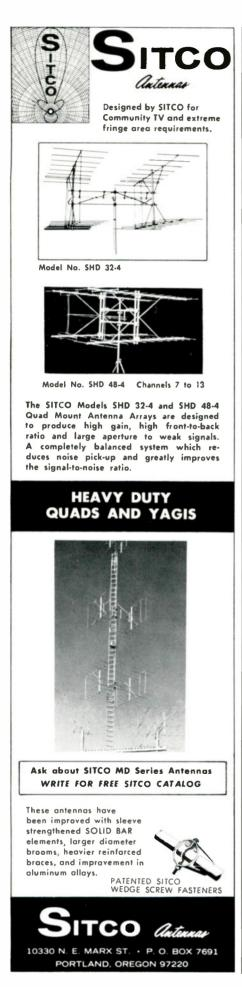


TELEMATION, INC. 2275 South West Temple • Salt Lake City, Utah 84115

Telephone: (801) 486-7564

*Trademark TeleMation

where experience powers pace-setting products!





FRANCHISE FEE ESCALATION

• NO, you are not alone in "decrying franchise taxes that devour a major chunk of CATV profits." And, NO, you are not in error "in thinking that a 6% hidden tax on cable service is exorbitant." But even more pertinently, you are dead center on target in saying that these so-called incentives to communities could work to the detriment of the people CATV should serve...

We assume that CATV has something to offer. In the instance of Lerner Communications, we are making certain that this will continue to be the case by setting up a research and development laboratory, where we are shooting many years ahead on possible new techniques. A city license fee should be in line with licenses for other types of business-not the highest cut obtainable by competitive bidding. As a public relations consultant, I can tell you that we cannot build or sustain a good public image for CATV by some of the things to which you take exception in your excellent editorial, "Franchise Fee Escalation."

> S. I. Neiman Public Relations Affiliates Chicago, Illinois

• I heartily approve of the stand you have taken on franchise fees. Stay with it! I do not have to tell you of *all* the benefits to a community of being served by a well maintained CATV system, especially one in a poor reception area. Therefore, I can see no justification for having to pay a "franchise fee" of any amount for the "privilege" of performing this service.

> Loren Chamberlain Cuba Cable Company Cuba, New York

INCORRECT TERM USED

• In editing your publication of my paper, "The Mid-Band Tech-

nique for Multi-Channel CATV Systems," on page 54 of the September 1967 issue, I notice that you misprinted the term "signal-plus-noise to noise ratio" as "signal plus noise ratio." Most technical readers will probably read this as though it were "signal-tonoise ratio"-although this is not quite the same as the intended "signal-plus-noise to noise ratio." Signal-to-noise ratio is applicable to CCTV, audio systems, and situations where the basic noise-free signal is known or measureable at the input. In CATV we usually do not have this basic quantative term available for a reference; but must use, instead, the signal-plusnoise which we measure at the output of the device or system under test.

¢

I hope you agree that we should all strive for a more professional use of applicable technical terms and give your technical editor a "rap on the knuckles" with his slide rule.

G. C. Kleykamp Director of Engineering Kaiser CATV Corporation

MEMBERSHIP WELCOMED

• We are very pleased to welcome Communications Publishing Corporation to Associate Membership in the National Community Television Association.

This year is an exciting one for the CATV industry and one in which the future shape of our industry may be determined by several actions now pending. The interest and support of companies such as yours is most gratifying to us at this time.

> Wally Briscoe Managing Director NCTA

• As the NCTA Associate Representative, I am pleased to welcome your company's membership in NCTA. I will be serving on the Convention and Standards Committee again this year and would be glad to receive any suggestions that you may have regarding these. If I can be of any help, please contact me at my office in Dallas.

John G. Campbell NCTA Associate Representative ÷

COLORVUE PROBLEM SOLVING CAPABILITY

A new dimension in CATV equipment

When you buy **COLORVUE CATV** equipment, you don't buy problems . . . you buy solutions to your problems! **COLORVUE** has the solutions to these problems:

- TEMPERATURE
- TRANSISTOR FAILURE
- MOISTURE
- RADIATION

plus all the many other problems that give you gray hair!

	CATV DIVISION
	American Electronic Laboratories, Inc.
COLOR	RICHARDSON ROAD, COLMAR, PA. • Phone:215-822-2929 • TWX:510-661-4976 Correspondence: Post Office Box 552, Lansdale, Pennsylvania 19446
	Yes, I'd like to know more about COLORVUE
NAME	TITLE
COMPANY	
ADDRESS	



CATV MANAGEMENT CORNER

How to Save Time

C

There is never enough time in a day to do everything that has to be done. Interruptions, meetings, telephone ringing, conferences with employees, visitors, and a myriad of other thought distractors make concentration almost impossible in most offices. Add bad work habits to this list and the problem is greatly compounded.

Taking everything in consideration, the question is then, how can I utilize my day more effectively? How can I accomplish more in spite of the interruptions and insure maximum performance and growth for my system? Here are a few suggestions to better organize the day.

The first suggestion is to use a calendar or planning book to list out the day's activities. Determine the first thing in the morning how your day is lining up, and what has to be done first. The time left can then be planned. Although the plan may not be followed in its entirety, it sets up the objectives, like a written speech. It helps you stay on the track.

Answer letters as soon as they arrive, and handle subscribers' complaints promptly. How often does a system manager's desk become cluttered with correspondence he feels can wait while he attends to more important matters. You send letters out everyday and expect prompt replies, and yet you may not extend the same courtesy to those who write to you. Not only does immediate attention improve the image of your operation in the community, but it also helps clear up your desk so there will not be an accumulation that will require frenzied responses with little thought.

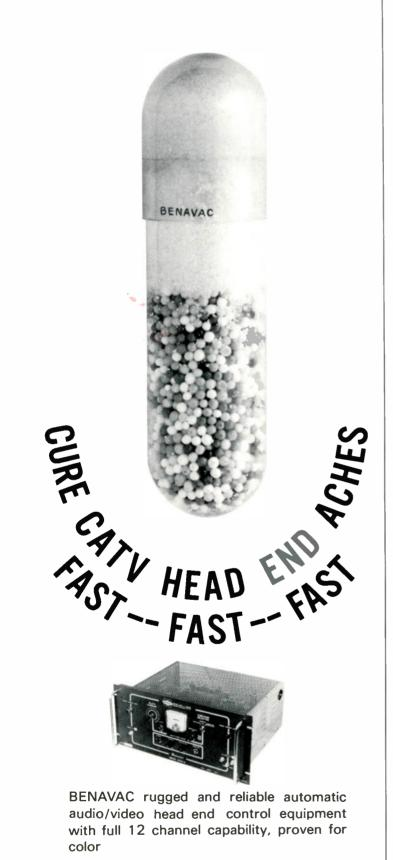
Use form letters when possible. Many letters received are of such a nature that they only require a routine answer. One of the most valuable assets along this line is your secretary. After she has been with you for a while, she recognizes the nature of your correspondence, and in many cases can set up routine letters for your signature. Let her assume some of the responsibility. You will be surprised how competent she can be.

Handle your hardest tasks at your best hours. Some people have a difficult time getting started before 10:00 a.m., while others accomplish three-quarters of their work before then. Set a schedule that suits you best. But remember, no matter how good your intentions are, after you have had a busy morning, there is a tendency to sag in the afternoon. In most cases those things that are put off to the afternoon are never attended to until the next day . . . and in the morning at that.

Ration your time with visitors and employees who drop in to chat. Done pleasantly, no one will be offended and people will be compelled to get right down to business. If you are like most operators, when the visit is over, ten minutes have gone and it becomes increasingly difficult to get back on the subject at hand.

Remember, you have just as much time as the most successful manager in the industry -24 hours a day - learn to redeem this most limited of all commodities.







When you need connectors but can't get the right

БП

connection...

... just dial 206+624-6505

5

You'll be connected with Pruzan Company's large inventories on more than 150 types of connectors. Top names, too. Like Gilbert for CATV; Anderson, Blackburn, Thomas & Betts for power lines; Scotchlok for communications; and many



more. All are carried in large quantities on our shelves, ready to be shipped at competitive prices. Other needs? At Pruzan you'll find the same large quantities, the same off-the-shelf handling, and the same competitive prices on over 7,500 other items from more than 200 different manufacturers. That means broad range coverage of connectors and the entire supply field.



One call will connect you with broad range service, too. Like fast: More than 85% of all orders are shipped the day received. Like economical: Competitive prices, and all freight prepaid on shipments over 150 lbs. Like personal: The people you order from know your industry, your needs, your problems. Their job is to get you what you want, when you want it and they have the knowledge and authority to do it.







Scotchlok Type UR Connector

Compression Connector Compression Connector



Like to make the right connection? Then dial 206+624-6505, today. You'll connect with more connectors and more of all the other supply items you want—and you'll get them quicker if you phone or write the Pruzan Company for catalogs, quotations or immediate shipments.



Phone 206 + 624-6505 / 1963 FIRST AVENUE SO , SEATTLE, WASHINGTON 98134

NOW for your **CATV** construction needs...

A BROAD, QUALITY LINE **OF HARDWARE FROM** McGRAW-EDISON... **A MAJOR HARDWARE** SUPPLIER TO THE **ELECTRIC UTILITY AND TELEPHONE INDUSTRIES** FOR 60 YEARS.

You can avoid unnecessary time and quality limitations on your CATV construction by having M-E meet your demands for product availability and reliability. Materials for pole line, aerial cable, and buried cable construction are available through our nationwide warehouses and CATV distributors. We've been supplying communication and power line needs for 60 years and have the broadest line of construction materials available from one manufacturer.

To help meet your specific CATV construction needs, we catalog a full range of items-everything from nuts and bolts, clamps, aerial cable hardware, and anchors to conduit, pedestals, and enclosures. In addition, our designers are developing new items continually to make each installation more economical and reliable.

TV-117 NAME TITLE COMPANY_ ADDRESS McGRAW-EDISON CITY POWER SYSTEMS DIVISION STATE ZIP

Get the details on M-E's broad line of CATV construction hardware. We

have a bulletin describing the hardware available for your use. We'll be glad to send it to you. And we'll place you on our mailing list so you'll receive

CATV HARDWARE BULLETIN

PLUS ALL FUTURE INFORMATION

SEND COUPON FOR

HARDWARE INFORMATION

all future information.

MILWAUKEE, WISCONSIN 53201



SENATE APPROVES COPYRIGHT EXTENSION BILL

The Senate has passed by a wide margin a bill which would put a one-year extension on copyrights expiring this year. The resolution, proposed by Senator John L. McClellan (D-Ark.), is designed to curb the possible effects of lawsuits which could be filed against CATV systems during the period pending completion of Congressional action on copyright revision. It would provide for "a temporary suspension of judicial remedies for copyright infringement by CATV systems," and a "moratorium on such law suits during the period of this interim copyright legislation," Senator McClellan stated. The proposed legislation would also protect the substantive rights of the copyright holders by tolling the statute of limitations, and preserving all causes of action.

The Senator further noted that some degree of agreement had been reached between the NCTA and parties in control of about 95% of the copyrighted material used on CATV. The agreement provides that the copyright owners will refrain from instituting legal action against CATV systems while the parties are negotiating contractual arrangements and discussing appropriate legislative formulas. It was also agreed that in the event negotiations are terminated, no infringement suits would be filed for a period of 90 days against the systems involved. Using this temporary agreement as ammunition, and reminding the Senate of the complexity of the CATV copyright situation, the Senator urged the legislators to withhold copyright legislation for now, except that which has to do with extension of existing copyrights.

Senator McClellan later addressed the cable industry (in a special message relayed to NCTA regional meetings) promising that he would "oppose any effort to use the copyright statute for the purpose of obstructing the service which you render to millions of our citizens." McClellan called the pending copyright revision "one of the most complex measures" of his 29 years in Congress and added, "no section of that bill is more difficult than the provisions relating to CATV systems." To insure a sound bill, the Senator wrote, "I earnestly recommend that you exert every effort to reach understanding with both the copyright interests and the broadcasters."

FORD BLASTS AMST

NCTA President Frederick W. Ford recently declared in a letter to NCTA membership that "certain broadcast interests envy and perhaps covet the very effective, mutually beneficial relationship that exists between the cable industry and ETV." Ford further declared that other interests would like to drive a wedge between the CATV industry and educational television interests, stating that this action springs from the attitude that "further growth of " Ford ETV threatens to fragment the commercial broadcast audience . . . spoke more specifically and leveled his sights on the AMST, saying that AMST opposition to automatic distant-signal waivers for ETV stations was definite evidence of tactics designed to impair the "unity" between ETV and CATV. He went on to say, "The AMST charge that the proposed rule change would erode support for educational television and delay its full development is not only directly contrary to the facts but ignores completely a situation embarrassing to AMST - that no significant objection to our carriage of ETV signals has been raised in most top-100 market cases to date.'

CATV TECH TRAINING SCHOOL FORMED

A correspondence school with courses "specifically designed for the cable technician who desires to improve his CATV technical background," has recently been formed, it was announced by president Patrick T. Pogue. The

3

Late News (Continued)

school, named the National Cable Television Institute, has been planned "to alleviate to some degree the acute shortage of trained cable technicians that exists today," and proposes to offer a curriculum comprehensive enough to cover "everything a cable technician might need." To be included in the curriculum are five courses: (1) CATV Installer/Technician; (2) General Electronics and Communications; (3) CATV Chief Technician; (4) CATV Field Engineering; (5) Microwave Field Engineering. An advisory board made up of twelve industry leaders in the technical aspects of CATV will be responsible for directing future developments of the school which is slated to begin operations in the immediate future. School administrator is to be George James, CATV engineer of "more than 22 years experience." A brochure offering more complete information on the school is being prepared and will soon be available.

BELL ACCUSED OF MONOPOLY DESIGNS ON CABLE TELEVISION

The Bell System and other phone companies were accused recently of attempting a "takeover" of the cable television industry by means of "leaseback" agreements. The charge was leveled by the National Community Television Association in a 71-page petition filed with the Federal Communications Commission. The NCTA called on FCC hearing examiner Charles J. Frederick to find the phone companies in violation of Section 214 of the Communications Act for their failure to obtain FCC certificates of convenience and necessity before offering "leaseback" service to cable operators.

The NCTA petition drew a parallel between Bell's rise to a dominant position in telephone communications and present developments in cable tele vision. "The primary basis for securing control of the telephone industry was the use of the contract service agreements based on the existence of patents owned by Bell," NCTA declared. "These prohibited any meaningful competition. In the CATV industry the substitute for patents is, 'exclusive access to poles.' Bell often has this, by means of joint-use agreements, even for poles not owned by it. This exclusive access should not allow the telephone companies to monopolize an industry where there is no rationale for it," the statement went on to say.

Insisting that certificates of convenience and necessity should be a prerequisite for phone company involvement in cable TV, NCTA recalled the recent testimony of an AT&T vice president that "from the standpoint of marketing service . . . I know of no burden that it (obtaining such certificates) would place on the marketing department in its sale of the services." Further, NCTA noted that the Bell System currently has committed more than \$43.2 million to the installation of cable TV trunk and distribution lines in various communities — "not an insignificant sum for a regulated public utility to spend and commit without prior certification."

TRIANGLE MAKES SECOND BID FOR IMPACT STUDY

The FCC has been asked by Triangle Publications, Inc. to convene a conference of "interested parties" to reconsider the proposal for an experimental operation of a CATV system in the Philadelphia television market. The new petition modifies the original proposal in several respects: Two cable systems would be involved instead of seventeen. The population involved would be 14.000 people instead of the original 90,000. The proposed experimentation would be for a period of six months instead of the original three to five years. Also the study would be conducted by an independent research organization. Triangle urges "all interested parties" to participate in the conference, if approved by the Commission. and specifically mentions NAB. AMST, and NCTA.

we designed a true coaxial connector for your coaxial system.

RA

Somebody had to make a strong, completely weather-resistant, trouble-free, dependable unit with quick and easy installation that exceeds your cable return loss. Craftsman did it!

Write or call collect, for free literature on our Sure-Grip coaxial connectors today!



16



News SPECTRUM

Court Says Burden of Proof Rests on Broadcasters

The U.S. Court of Appeals for the District of Columbia has told broadcasters twice recently that they have the burden of proof when they claim economic injury from CATV.

In the first case the court upheld the FCC in a waiver of hearing requirements to allow three CATV systems to bring New York City signals into Auburn and Oswego, N. Y., and in a grant to two microwavers to furnish the service. It was the first decision on a waiver appeal under the Commission's top-100 rule that says a cable system in a large TV market may not bring in outside signals without a hearing to show it is in the public interest, particularly affecting local UHF service.

The case was brought to appeals court by Channel 9 Syracuse Inc., which operates in the 35th largest U. S. TV market, alongside two other VHFs and one UHF, with another UHF under construction, all opposing the microwave grant last February. Intervenors were Eastern Microwave Inc., New York-Penn Microwave Corp., Auburn Cablevision Corp., General Electric Cablevision Corp. (Auburn system) and Unicable Inc. (Oswego system).

The court found that FCC regulations "clearly provide for waiver of the rules when warranted by the circumstances." It said, "Both Auburn and Oswego are separate communities from Syracuse and both are without television stations of their own.

The affirmation did have reservations. "We affirm the Commission's orders in these cases in deference to its expertise in its assigned area," the court said, but added, "We do suggest however, that in the emerging field of CATV, with respect to petitions for waiver of evidentiary hearings, the Commission should require greater factual specificity in petitions for waiver and in the proof, and its decisions should more clearly articulate the public interest considerations on which it determines to waive.

"We affirm here partly because the appellant failed to demonstrate to the Commission, by counteraffidavit, petition for reconsideration, or otherwise, the need for an evidentiary hearing." Channel 9 Syracuse failed to show the FCC that CATV in Auburn and Oswego would have a significant adverse impact on Syracuse TV, although the waiver requests imposed an obligation to do so, the court said.

In the latest case, the Appeals Court affirmed FCC denial of a petition by two Cedar Rapids-Waterloo, Iowa broadcasters seeking a hearing on addition of outside signals by the H & B Communications Corp. cable system in Dubuque.

Although Dubuque does not come within the top-100 TV market rules of FCC, the Cedar Rapids-Waterloo stations sought to have the rules applied because one station, KCRG-TV, has a permit for facilities that would put a Grade A signal over part of Dubuque when the work is done. The two stations reasoned that this would bring Dubuque into the Cedar Rapids-Waterloo market, 74th ranking on the ARB TV list. Then the hearing rules on outside signals in the top 100 would apply. FCC administration is "geared to" actual operating facilities rather than plans, the court said in denving the petition for review. The judges found that the stations "made no activity in their service areas.'

Justice Dept. Takes New Interest In Ex Parte Case

Immediate past General Counsel of NCTA, Bob L'Heureux will soon tangle with the FCC on behalf of Multivision Northwest, Inc. in the Fifth Circuit Court in New Orleans. Henry Geller will be the target because not only was he directly involved in the ex parte talks with AMST, it is alleged that he also wrote the memos for the Commission.

There is an interesting development in this case. Usually when such action is filed in the circuit court the Attorney General is served as well as the FCC. Normally, the Department of Justice replies and acknowledges receipt but lets the FCC attorneys defend the case. In this case, however, Justice has given notification that they plan to file separate briefs from the FCC.

This would indicate that the Attorney General's office could be concerned over Mr. L'Heureux's charges that broadcasters have been trying for years to stymie the growth of CATV.

Bluefield's Candor Leaves Much To Be Desired

Bluefield (W. Va.) Television Cable Corp. won one point but had to keep pursuing another in two FCC orders recently.

The first was dismissal as "meet" of an old "show cause" order on distant signals that Bluefield discontinued carrying last July.

The second order called for continuance of proceedings on an old waiver request. It appears Bluefield must stell haggle with the FCC on the rule which requires it to carry the Grade B signal of WCYB-TV. Bluefield admits that the tower does lie within the predicted Grade B contour of WCYB. but contends that the signal received is not of Grade B quality. However, the FCC said, "The critical issue with respect to the applicabiltiy of Section 74.1103 is not whether a Grade B signal is received in Bluefield, but whether the community lies within the Grade B contour of the television station.

The whole matter is complicated

even further by the fact that the FCC appears to have less than complete trust in Bluefield's claims. "Bluefield Cable's candor in its representations to the Commission leaves much to be desired," the FCC declared, adding that "any explanation offered by Bluefield Cable must be weighed in reaching a determination" as to waiving the carriage rule. The Commission grounds its distrust in Bluefield's past behavior: Bluefield first asked waiver of the rule in June 1966 because of interference with Bristol reception from the transmitter of WHIS-TV, Bluefield. The cable company said it was moving its antenna and would carry WCYB-TV if technically possible after the move. The waiver was granted until changes were completed. A year later Bluefield again petitioned for waiver, saying it still had interference in the new antenna site and there was no adequate site available at which WCYB-TV signal could be received.

1


Bluefield said it never intentionally mislet the FCC, but the Commission said "Not until it filed its petition for reconsideration on June 13, 1967, which was months after the new facilities were constructed and operational, did Bluefield Cable disclose that it had completed negotiations for a new head-end site before the waiver request was submitted. Had this information been timely disclosed. the Commission could have required the applicant to conduct tests to determine whether reception of the WCYB-TV signal at the proposed site was possible and, if not receivable, to make a showing that no other suitable site was available.'

Commissioners Robert T. Bartley and Kenneth A. Cox each concurred in part and dissented in part. Commissioner Bartley said, "In my opinion, the CATV rules are invalid and waivers are not necessary. However, assuming their validity, I would here grant full relief as requested by the CATV." Commissioner Cox said he believed that Bluefield's claims that WCYB-TV does not reach Bluefield should have been advanced in earlier pleadings and should not be allowed now.

(News continued on next page)



Canon's z-o-o-o-m lens: 15-170mm, f2.5, available with remote control of all functions:



What do you need in a fast zoom lens? A long zoom ratio? High resolution? You won't find one longer, with higher resolution, than Canon's model 12X15. And the f-stop is unchanged over the entire zoom range. The lens is available either manually operated or with remote controlled cable drive or servomotor operation of all functions: zoom, focus, and aperture. The motorized controls are an integral part of the lens, not an add-on. All Canon lens controls and accessories are designed and factory-installed by Canon.

If you need an exceptionally fast zoom lens, we make a 15-120mm f1.3. It's available in manual and remote controlled versions. (For "no light" situations, our 50mm f0.95). We make a complete line of zoom and fixed focal length optics for Vidicon, Plumbicon, and Image Orthicon cameras. They're all designed with optical specifications equal to Canon's unsurpassed photographic standards, so our Vidicon lenses can also be used on 16mm motion picture cameras.

Write for complete information on Canon TV optics: Canon U.S.A., 550 Fifth Avenue, New York, N.Y. 10036.



The lens you need is made by



Broadcasters and CATV'ers Reach Agreement on Impact Study Site

A concrete result of the ad hoc meeting between a group of broadcasters and CATV'ers (October TVC) was the selection of Goshen, Indiana, as a possible test site for a penetration-impact test. Cablecasters and broadcasters agreed that an impact study is a good idea and that a suitable market should be within the Grade A signal of a top-one-hundred station. At the cablecaster-broadcaster gathering George Hatch, Salt Lake City broadcaster and co-chairman of the meeting, said that the impact study committee had considered "a subscriber base that is small enough not to look like something that will endure beyond a test. The committee talked about a town four-thousand with subscriber homes." Alfred Stern, CATV cochairman and president of Television Communications Corp., added that "Impact is the biggest problem the FCC has had to face with CATV . . . The Commission

itself has a lot of facts we would like to get them to bring to bear on the problem."

Now Valley Cablevision Corp., with the committee's backing, intends to ask the FCC for temporary authorization to bring Chicago signals into the South Bend-Elkhart market. South Bend-Elkhart was within the 97th ranking television market a year ago when Valley Cablevision first asked the Commission to waive its rule on non-local signals in the top-one-hundred markets. It is hoped that putting the petition on a test basis will move it out of the long waiting line of requests. There have been exploratory staff meetings at the FCC among the CATV Task Force and General Counsel on the matter, and the next move is up to Valley.

Valley and the ad hoc impact study subcommittee see the Goshen petition as one having something the recently-denied Philadelphia request didn't have; broadcaster backing. Valley is owned by the companies that own the three South Bend-Elkhart stations. One of the stations even had a representative on the ad-hoc impact study committee. The site is also considered ideal because the market is covered by three UHF stations representing the three major networks.

Proponents of the Goshen test regard it as "fairly complete" in regard to the Second Report and Order. The market has three network affiliates with no reception problems and Goshen only represents two per cent of the market so the test would be very unlikely to cause damage to anyone.

An impact test would make it possible to study viewer habits both before and after they became CATV subscribers. Relative viewership of network, local and outside programming and other unknowns of cable impact could also be investigated. Valley proposes to put an Indiana University marketing professor in charge of the study.

Johnson: Cable Eroding Foundations of Broadcasting

Fruits of a summer-long study of CATV by FCC Commissioner Nicholas Johnson were apparent in his remarks recently at a conference on use and regulation of the radio spectrum. The conference was co-sponsored by Resources for the Future Inc. and Brookings Institution at Warrenton, Va. He ranked "the explosive growth" of CATV second among five forces that are "eroding the foundations" of traditional broadcasting.

Cable TV systems he said, are carrying up to 12 (soon to be 20) channels to more than 2,000,000 homes. Although at present, according to him "the cablemen forswear any intention to originate programs on their own . . . there is no inherent reason why CATV cannot in the future enter the programming market. After Congress resolves the question of the cablemen's copyright obligations to the broadcasters, and after the FCC replaces its temporary quasi-ban on the growth of CATV in major market areas with a permanent policy, the cable operators might even make good on TelePrompTer President Irving Kahn's promise to wire up 85% of the nation's homes."

First-ranking in the Commissioner's list of change-making forces was UHF, "which appears, like 'The Little Engine That Could,' to be climbing steadily toward the top of the mountain." Viewer options are doubling in large metropolitan areas, Mr. Johnson said.

The Commissioner counseled the conference to plan for "the total home information-entertainment environment of the 1970's." Broadcasting, as now organized, is here to stay, he said, adding, "The only difference will be that it will be available as one of many more options to the homeowner than he has now, a matter of choice rather than compulsion."

Among other forces that will bring the new options, the Commissioner listed the synchronous communications satellite. "Now that a single satellite can be 'parked' 22,000 miles over the equator, and from that vantage point 'see' one-third of the globe, it is clear that satellites will soon be, if they are not already, efficient instruments of domestic broadcast transmission.

Fourth on the Commissioner's list of forces for change was CBS Labs' discovery "how to convert TV sets into visual phonographs at 'popular prices' . . . Such cameras, recorders and players promise to eventually multiply almost infinitely the variety of items and kinds of information, visual, aural and print, which will be available on the home console a few decades hence.

"The fifth innovation, though technologically possible," he said, "is not yet upon us: a cable-video tape library-computer retrievalclosed circuit television combination" This would make it possible, the Commissioner explained for the viewer to use a computer connectortelephone to contact a library for a tape to be cable-sent to his home, where he might want to record it and keep a copy.

Commissioner Johnson spoke strongly in favor of a Public Broadcasting Corp. as envisaged in the Public Broadcasting Act pending before the House of Representatives. "Public broadcasting," he said, "is, historically speaking, a response to the defects of our present mass communications system." He spoke enthusiastically of President Johnson's communications message to Congress in August and called it "fortuitous" that the Warrenton conference group was considering "many of the questions currently before the President's Task Force" on communications.

Cable TV Complex Proposed For Colo.

A regional cable television system featuring a combination of commercial channels and educational facilities has been recommended to a committee of Greeley, Colo. officials.

"This might be our one chance to develop a truly beneficial television communications network in Northern Colorado," the committee was told by Preston Davis, head of the audio-visual department at Colorado State University.

Named to study desirable features of a regional cable distribution system for Greeley, Loveland, Fort Collins and Longmont, Davis outlined some of his thoughts toward awarding permits for a system. Stressing the importance of educational channels in the system, Davis commented that many cable television systems in operation today has provisions for education channels but nothing has been done to implement them. "It seems that in the beginning people were more interested in seeing commercial television than in planning for the unique benefits available through educational television in each community."

Similar committees are operating in Fort Collins, Loveland and Longmont. Commissioners of Larimer, Boulder and Weld Counties are taking part in the talks.

FCC Announces Final Decision on AT&T Rates

The Federal Communications Commission recently made public the details of a \$100 million reduction in some long distance telephone charges — but at the same time it included a \$15 million hike in others. The cuts are the result of FCC's order of July 5 following the end of the first phase of its investigation into the financial structure of American Telephone and Telegraph Co.

The new rates, which will become effective November 1, will reduce charges for most station-to-station and person-to-person calls beyond 468 miles. But the Commission noted that interstate telephone calls up to 24 miles distant will be increased by \$15 million with the hikes to amount to 5 cents for the first three minutes. An FCC statement said the short haul increases are designed to improve the relationship between rates and the costs of providing short distance telephone service and will particularly benefit independent telephone companies which handle much short haul traffic and which apply Bell System rates.

New Name and Two New Addresses in Washington

The new name of the CATV trade association is now all but official, following a membership vote. Of 209 members counted after the Sept. 4 deadline (out of 875 system members and 100 associate members), only two voted against the name okayed by directors at the June convention: National Cable Television Assn. One last step remains before this formally supplants National Community Television Assn. This is filing and approval by the Recorder of Deeds for the District of Columbia.

Two other Washington changes involve addresses. The Federal Communications Commission is on the move and will take several weeks to go uptown from 12th and Pennsylvania Ave. to 1919 M St. The CATV Task Force was in the vanguard of the move and is now set up for business at the new address. The 24-person CATV crew had been scattered on the sixth floor of the old FCC quarters. Now they will be together.

The National Assn. of Broadcasters occupies new temporary quarters at 1812 K St. NW now.

Larger Task Force Needed

A larger CATV Task Force at the FCC may be the answer to complaints of inadequate regulation, Sol Schildhause, chief of the force, implied at the annual broadcast symposium of the Institute of Electronic & Electrical Engineers in Washington. In an exchange with a complaining UHF broadcaster after his cable panel presentation recently, Mr. Schildhause said the task force is still the same size as when it was created last year.

David Baltimore, vice presidentgeneral manager of WBRE-TV Scranton-Wilkes Barre, had complained that his station won some cases against cable operators, but "they just don't comply." Answering a question from the floor, he estimated WBRE-TV had about 25 cable cases pending before the Commission. Representing the All-Channel Television Society, Mr. Baltimore said that program "triplication" and other losses have cost his station a third of its market. He said there are more than 100 CATV systems in his 70-mile radius and no duplication protection. "The local CATV operator won't give non-duplication unless we are willing to guarantee his losses, which we can't afford to do," according to Mr. Baltimore, who explained that cable systems make more money than his station.

Another panelist, Archer S. Taylor, Montana cable operator (Northwest Video Inc., Kalispell) and Washington engineers (Malarkey, Taylor & Associates), advocated cooperative broadcaster-CATV tests. This would be an exchange of expertise in transmission and reception, he said, explaining that each is weak in the other's specialty.

(News continued on page 28)



Introducing the first city in the

Early in 1968, Nationwide Cablevision, through its Belmont CATV Franchise, will be installing the ITC Plus 13 in many Belmont CATV homes.



The ITC Plus 13 is a shielded channel expander that makes it possible to add up to 13 new, interference-free channels to

any CATV system.

Plus 13 receives (at its input) 9 new channels in the range from 120 to 174 MHz, plus 4 more new channels in the range from 216 to 240 MHz.

This handsome new ITC unit is easily connected between the drop cable and the subscriber's TV set. The result for Belmont: 7 new channels with outstanding frequency stability, perfect color reception, and better than 100 db isolation against unwanted outside signals. 7 new, crystal-clear channels. And so Belmont, California, will soon be the first city in the world with 19 CATV channels.

For the people of Belmont, a greatly expanded range of programming possibilities. And for Nationwide Cablevision, added sales and a service first to point to when applying to city councils for new CATV franchises.



Is there a step beyond the Plus 13? If your franchise (new or existing) is ready for channel expansion, consider the



world with 19 CATV channels.

ITC Gamut 25. This unit incorporates all the engineering features of the Plus 13. It adds the potential of 13 new, interference-free channels, and clears the ghosts from your existing 12 channels.



If channel expansion is not of immediate concern, but your current 12 CATV channels are haunted by interference from

strong local television stations, check out the ITC Focus 12. Recently selected for installation in New York's concrete

jungle by Manhattan Cable TV, Focus 12 is a heavy shielded, 12 channel V to V converter that completely eliminates direct signal interference, ghosts, and flip-flops. All three ITC units offer the big bonus of performing as fully transistorized remote tuners. All three are easy to buy, easy to install, and they increase your sales. Write for full specifications on each unit, or call us at (213) 478-7751.

Whether you'd like to give up the ghost in your CATV system, or expand your channel capabilities, ITC has the answers. We're waiting for your questions.

The Ghost-breaking Channel Expanders

TC International Telemeter Corp. 2000 Stoner Ave., Los Angeles, Calif. 90025 A subsidiary of Gulf+Western Industries, Inc. GW

\$458,000 Suit Filed By Marion TV Cable, Inc.

Ameco, Inc., Phoenix based CATV equipment manufacturer, has filed a petition in the U. S. Court in Asheville, N. C., seeking transfer of a \$458,000 suit filed against the Arizona firm in Mc-Dowell County Superior Court by Marion TV Cable, Inc. Ameco says the case should be tried in the Federal Court because of the amount in controversy and the diversity of citizenship of the parties to the suit.

Marion filed the suit against Ameco on July 24, alleging that the Arizona company had violated the terms of a contract drawn Feb. 11. 1966. The contract, according to the plaintiff, specified that construction of a cable television system in Marion was to begin within 15 days of the date certain preliminary work was completed. The preliminary work was finished at the time of the signing, the plaintiff alleges, but the Arizona company did not begin actual construction for six more months. Workmen worked sporadically at the job until January of this year. the suit alleges; then the company completely abandoned the site after finishing no more than five to ten per cent of the work.

The Marion firm says it paid the Arizona builder \$9,308.67 at the time the contract was signed. It seeks to recover actual damages set at \$249,200 punitive damages of \$200,000 and the sum paid.

General and Jerrold Boards Say "Yes" to Merger

Boards of Directors of General Instrument Corp. and Jerrold Corp. have approved the acquisition of Jerrold by General Instrument on the basis previously announced. The formal merger documents, which call for General to issue seven-tenths of a share of its Common Stock for each outstanding share of Common Stock of Jerrold, were signed recently. The boards of directors called special meetings of the stockholders of each company to convene on November 21, 1967. and fixed October 20, 1967, as the record date.

FCC Lobbying Practices Criticized

Dr. William C. Pallas, head of the Red Bank-White Oak Cable TV Corp. of Tennessee, leveled a sharp attack at the Federal Communications Commission and at national broadcasters who, he said, have waged a lobbying program to prevent competition in the TV industry.

Dr. Pallas accused the FCC of bowing to the lobby of national broadcasters in prohibiting CATV from bringing in other than local stations in "Class A" areas and from bringing in any distant stations in "Class B" areas.

Dr. Pallas declared, "we feel the

FCC has been influenced by the broadcasters" which have waged a "big lobbying program" and the FCC is "trying to protect the broadcasters" from competition "despite what is good for the consumer."

He said, "more public pressure" is needed to alter the position of the FCC and added, "if we get enough public opinion to the congressmen" the FCC might be forced to change its stand. The FCC, he charged, is "not letting the people decide" what they want in TV.

He said the FCC took no action against television to protect radio in the early days of TV and that the FCC should not be stepping in to protect local TV monopolies against cable TV operations.

Smoke Issue Keeps FCC Fires Burning

Two broadcaster interests are appealing the FCC fairness doctrine on cigaret commercials. WTRF-TV Inc., Wheeling, W. Va., and the National Assn. of Broadcasters have filed with the U.S. Court of Appeals in Richmond, Va., a petition to review the ruling that gives equal time to anti-smoking forces to counter cigaret commercials. The Tobacco Institute has written stations to ask for equal-time to answer "any so-called public service announcements or other statements with reference to claimed hazards of smoking."

Meanwhile the FCC has told an inquiring broadcaster group, Metromedia Inc., it does not have to give cigaret spokesmen equal time to equal the time given antismokers to answer cigaret commercials. Commissioner Lee Loevinger said the whole thing should be thrown out for something "less prolix and logically more rigorous."

Someone else who feels the issue is a little smoky is Grover C. Cobb, board chairman of the National Association of Broadcasters. Cobb said recently that "the present flap about cigarettes" is only one part of the problem posed by the Federal Communications Commission's "Fairness Doctrine" — "though it does dramatically illustrate the dangers and the absurdities to which unwise regulation can lead."

Meanwhile on the other side of the fence anti-smokers are still discontent, and have complained in the U.S. Court of Appeals. John F. Banzhaff III, the New York lawyer who brought the original complaint that resulted in application of the fairness doctrine to cigaret commercials, has appealed saying that the June 2 ruling is not adequate because it does not guarantee that "substantially equal amounts of time" be given for antismoking announcements. This came a day after the FCC affirmed the ruling Sept. 8, denying requests for reconsideration by TV networks.

Concurrently the cigaret issue was kept hot on two fronts. While health crusaders were publicizing their side of the smoking argument at a World Conference on Smoking and Health in New York, Sen. Robert F. Kennedy (D-N.Y.) introduced legislation in Washington that would practically snuff out cigaret ads.

One bill would have the FCC limit cigaret advertising on radio and TV to late night. Another would impose a warning in advertising: "Cigaret smoking is dangerous to health and may cause death from cancer and other diseases."

All this leads us to believe it will be a long while before the smoke clears off on the smoke issue.

(News continued on page 30)

THE M SEA

The "laboratory" of Dr. Howard E. Winn, professor of oceanography at the University of Rhode Island, is the sea itself. Under a government agency grant, Dr. Winn is studying bio-acoustics and their effect on marine behavior with the help of a Sony PV-120U Videocorder* system.

With this system, Dr. Winn records the natural behavior and sounds made by specific marine animals. Then he plays back the animal's own sounds and records on video tape its actions in response to those sounds. These investigations could lead to increased fish harvest, control of marine behavior and even to actual communication with porpoises and other species.

Most conspicuous advantages of this system are immediacy, selective recording and re-usability of tapes. Dr. Winn states, "We see what we're getting during the actual shooting, and we can edit and re-use the tapes for up to 1000 runs.

This is only one of the hundreds of applications of Sony Videocorder systems in education, research and training for science, industry and government.

To find out how Sony can help solve your problem - be it below the ocean's surface or beyond the stars-write or call us today.

INDUSTRIAL DIVISION 516 W. Florence Ave., Inglewood, California 90301


RESEARCH MAKES

For complete details on this application, ask for AB 101

-ATTHE UNIVERSITY OF RHODE ISLAND

THE DIFFERENCE





Delaware Regulation Bill

A bill to place community antenna television systems under regulation of the state public service commission has been introduced in the Delaware state legislature. The commission would be authorized to establish subscriber rates and to order extensions or improvements of service in areas covered by the systems. The measure further would forbid any CATV operator to discontinue service to any part of his system without permission for the state commission.

Huntington Franchise Race May be Settled

Huntington, W. Virginia officials have decided to reconsider the franchise bid of Multivision, Inc. due to the withdrawal of a bid by International Telemeter Corp. Just as the city council was about ready to accept the ITC offer the company reconsidered its proposal which called for a \$5.000 earnest fee payment and immediate construction, pending FCC waiver. ITC originally felt that improved reception of the existing three channels would attract enough of a market to sustain it in the interim. The Multi-Channel bid originally called for a \$4,000 earnest payment and \$2,000 yearly to the city until the FCC waived distant-signal rulings. Now the company, sole bidder for the franchise, has decided to try to provide three-channel service to poor reception areas before obtaining FCC approval on outside signals.

Guide to CATV Now Available

Many questions municipal officials and others are asking about cable television are answered in a new publication, "A Municipal Guide to CATV", just released by the Colorado Municipal League, Boulder, Colo. The 45-page book was prepared by the league's general counsel, Charles B. Howe. Contents include controls on the medium by federal, state and local government; legal considerations of licensing and regulation of rates and charges; and use of municipal poles and other equipment.

Congressman Promises Copyright Aid

Chairman Harley O. Staggers (D-W. Va.) promised aid on the copyright problem when he addressed the West Virginia Mid-Atlantic CATV Assn. at White Sulphur Springs. After the speech, listeners saluted the Congressman's "keen understanding" of CATV.

Speaking of the Fortnightly-United Artists suit pending before the Supreme Court, he said, "It may well be that after final judicial determination of CATV's obligations under copyright laws, some legislative action will be required." Copyright doesn't fall under his committee's jurisdiction, he said, but added, "However, cable television involves matters that *are* under the jurisdiction of the Commerce Committee. I hope to work closely with my friends on the Judiciary Committee to insure that millstones will not be placed

Cable Operator Fined for Taping Local Meeting

Don Hancock, local attorney and owner of the Ruidosa Cable TV Co., Ruidosa, N. M., was given a split verdict on two charges brought against him by a Ruidosa hospital. The first charge, unlawful entry of a public facility, was dropped by Judge Edward E. Triviz, presiding judge of Third District Court. However, the charge of "disturbing a lawful assembly" was upheld and Hancock received a \$100 fine plus costs. The charges were filed because Hancock allegedly entered a regular hospital board meeting through a door marked "No Admittance" and the second charge was brought because he refused to turn off a tape recorder. Hancock plans an appeal.

Cablecaster Sells Broadcaster Part of System to Settle Complaint

The FCC has okayed a broadcaster-cablecaster alliance between KCKT, Great Bend, Kan., and Cobb & Associates, which operates in Great Bend, Hoisington and Larned, all of Kan. KCKT had originally asked the FCC for relief, around the necks of any single interest."

Alluding to unofficial CATVbroadcaster committee work on the question, he said, "The spirit of mutual concern and mutual respect seems to be working out within your ranks. Your own efforts to solve this copyright problem seem to be bearing fruit."

Rep. Staggers commended CA-TV for relaying educational TV to schools and added, "In the near future, you may have an even greater opportunity to contribute to educational television. We anticipate, with the passage of the Public Broadcasting Act of 1967, a significant expansion of educational television." He agreed with Commissioner Nicholas Johnson that "in some ways, it may be *the* most important bill of the year" and predicted favorable House action.


because of economic impact, from import of distant signals by Cobb, KAYS Inc. of Hays, Kan., and United Transmission of Russell, Kan. The FCC designated it for hearing, but by the prehearing stage last spring, Cobb had introduced in evidence an agreement to sell a minority interest, less than 10%, to KCKT. KCKT was to withdraw its objections to the CATV operations. Last week the FCC said it approved the deal and also the operations of United and KAYS as proposed.

Pacific Northwest Holds Three Day Meeting

The Pacific Northwest Community Television Association elected new officers at its fall meeting in the Hilton Hotel in Portland, Ore., recently. Elected to a second term as president, was Clay White, Kennewick, Wash. Ian Elliott, Bozeman, Mont., was named management vice-president.

Special speaker was Archer Taylor of Washington, D. C., who spoke on CATV technical standards. A conference call to NCTA headquarters was a special highlight of the three day meeting which drew 175.

(News continued on page 32)



Agreed, the coax is great, but what's the situation with connectors?

When you choose our new Spirafil® II coaxial cable we have a pleasant answer to that important question. Here, for the first time is a series of CATV connectors built to specification-exceeding standards at very competitive cost. Spirafil® II matched connectors are absolutely weatherproof and sealed to 30 psi. Incorporating silver-plated beryllium copper contacts and virgin Teflon dielectric, these new connectors offer a unique unitized grip assembly which allows quick installation. In addition, a special threaded center contact grips and locks the cable center conductor preventing loss of contact due to expansion and contraction.

Splices and Amplifier-Entry fittings for Spirafil® II cable are available in .412 inch, $\frac{1}{2}$ inch and $\frac{3}{4}$ inch sizes.

Can we tell you more about these new connectors or Spiratil® II, the air dielectric coaxial cable specifically designed for CATV application? Write, wire, TWX or telephone, Phelps Dodge Copper Products Corporation, 300 Park Avenue, New York, New York 10022 (212) 751-3200 (TWX) 212-867-7455.



NCTA Projects Decrease in New Systems

The National Cable Television Assn. projects only 67 new CATV systems this year, compared with 350 in 1966 and 200 in 1965. A tabulation in the NCTA Membership Bulletin blamed the slowdown on "rigid controls" of the FCC Second Report & Order. The association compared 1967 with 1965, the last complete year before the controls, putting the current rate at only a third of 1965. The 1966 total of 350 resulted largely from a rush to beat the March starting date of regulation.

System Sales

Auburn TeleCable Corporation of Auburn, Ala. has purchased the Lee County TV Cable Co., Inc. of Opelika, Ala. Management of the Auburn and Opelika systems has been combined and will trade under the name of Auburn-Opelika TeleCable. Purchase of the Opelika system brings to six the number of systems operated by TeleCable.

The North American Communications Corporation (NAMCO), Minneapolis, recently announced the purchase of Fergus Cablevision, Inc., Fergus Falls, Minn. The purchase was for an undisclosed amount of cash from Gross-Leighton, Inc.

Mid-Continent Telephone Co. of Elyria, Ohio has acquired Valley Master Cable Inc., Kittanning, Pa.

Transfer of the controlling interest in Halifax Cable TV. Inc., which holds the **Daytona Beach**, **Fla**. franchise, has been approved by the city commission. **Gulf and Western Industries**, **Inc.**, **New** York City, will receive 80.1 per cent of Halifax Cable's stock, and have agreed to put up approximately \$1 million to finance construction of the system. Once the financing is complete, construction is expected to move quickly.

The Jefferson-Carolina Corp. has obtained controlling interest in Cablevision of Gaffney, Inc. M. H. Crocker of Greensboro will be president and treasurer of the new corporation.

General Sells H&B Stock

General Tire and Rubber Company, parent company of RKO General which in turn has a major interest in CATV through Vumore Company of Oklahoma City, has sold all 758,600 shares of its H&B stock at \$13.00 per share.

Temporary Waiver Granted

RV Cable-Vision Inc., Harrodsburg, Kentucky, received a temporary waiver of the program exclusivity ruling from the FCC last week. The system brings into Harrodsburg the signals of WLEX-TV and WKYT-TV from Lexington; WHAS-TV, WAVE-TV, and WLKY-TV from Louisville: WLWT, WCPO-TV and WKRC-TV from Cincinnati. The Commission granted the request until two new TV stations, one educational and one network, go on the air in Lexington.

Malarkey & Taylor to Appraise Zanesville

An \$8,500 plus contract has been signed by Zanesville, Ohio, city officials with Malarkey, Taylor and Associates of Washington, D. C., for a complete cable television appraisal. The evaluation will include equipment design, capability, and performance.

Zanesville Becomes CATV Battlefield

An initiative petition has been filed in Zanesville, Ohio, to grant a CATV ordinance to Neptune Broadcasting Corp. The petition has 571 more valid signatures than the 1,322 required by law as 10% of the electorate. The petition will now be submitted to Zanesville City Council for action. If the council does not act on the request within 30 days, the question of the granting of an additional franchise for cable television will be decided by the voters at the November election.

In May, the city council granted an ordinance for a cable television system to Vikoa, Inc. At the time, Neptune Broadcasting of Steubenville asked for a franchise, offering to provide the service at a lower figure to homeowners. The vote by council was 6-1 for Vikoa.

President of Motion Picture Association Condemns CATV Attitude on Copyright

Jack Valenti, president of the Motion Picture Association recently spoke out in Variety magazine on the CATV-copyright issue and condemned CATV in a rejoinder to an article by Fred Ford in an earlier issue of the same publication. Mr. Valenti holds that "There is really but one issue involved in the controversy between copyright owners and CATV owners." The issue, according to him, is whether or not a man's property can be taken from him without his being paid for it. In the article Mr. Ford is alleged to have portrayed CATV as beset by powerful opposition, which is not possible to bargain with because copyright owners are too numerous. Valenti went further to accuse CATV of being unwilling to enter true bargaining and alleged that senators and representatives in Congress had been imposed upon and asked to "strip away the rights of these copyright owners to bargain at all over the use of their properties by the CATV systems."

According to Valenti there are fewer than 40 distributors of copyright material who regulate most of the material of interest to CATV. He further affirmed that, "... the members of the Motion Picture Association, who are substantial owners as well as distributors of copyright material, are ready and willing sellers of their properties," and that, "They welcome CATV systems as new and important customers ..."

Translator To Go "Live"

In a CATV-related broadcast action, the Commission waived the rule to allow a translator station to broadcast visual announcements for seven days. It said the information acquired may be helpful in rule making relating to distribution of TV signals by CATV. The grant was to Leeco TV Inc., licensee of UHF translator stations at Immokalee, Fla., both of which are relayed by other translators at Fort Myers. Programs of WCKT and WLVW, both of Miami, are re-broadcast by the translators. Leeco may beam slides to solicit public financial support. Now from Standard Kollsman Industries

New *IMAGICON*, eliminates double image pick-up in strong TV signal areas

Converts CATV, MATV, and off-the-air VHF signals to an unused channel on the TV receiver for crisp, clear, color and black & white picture reception

TV viewers in strong signal areas need never see double again! New Imagicon's transistorized tuner selects and converts any of 12 standard VHF channels to 40 MHz. Then a fixed frequency converter converts the 40 MHz signal to one channel, 12 or 13, through a power output connection to the TV receiver. Unwanted station signals, no matter how strong, cannot interfere with picture reception. The result is a clean, crisp picture completely clear of double image interference. New Imagicon can be placed on the TV set or up to 30 feet away. Switched output receptacle provided for TV receiver. Compact Imagicon is styled in handsome beige, blends with any decor. Installation is quick and easy. U.L. approved. For complete details about new Imagicon, write or phone.

Who needs it...

CATV and MATV Installations

Hospitals and Institutions

Schools and Universities

Coaxial Home Installations



TUNER DIVISION BLACA DA CALLA MARCA DA MARCA DA

FOCUSOn People

Wayne Yandell, Princeton, Ky. has been appointed manager of Princeton Cablevision Co. Yandell has served as chief technician for the past year.

Systems

William Stone has been elected vice-president by the board of directors of Unicom Incorporated. He joined Unicom in 1965 as chief engineer of the corporation. Stone has been active in CATV since the early days of 1951.

Marvin L. Conn, former manager of KBZZ, has assumed duties as sales manager for Community Television Inc., based of Denver, Colo.

William A. Pitney, for the past three years manager of Ohio Cablevision with headquarters in Findlay, Ohio, has been appointed general manager of Cleveland Area TV, operator of a CATV system in Lakewood, Ohio.

Douglas Fuller formerly chief technician for Cablevision Incorporated, Sedalia, Missouri has been appointed chief technician for the new 250-mile system belonging to St. Joseph (Missouri) Cablevision.

Robert E. Cowley, general manager of Flagstaff Television & Cable Company and vice-president of Harriscope Cable Corporation has been named a vice-president of Harriscope Broadcasting Corporation, parent company of Harriscope Cable.

Centre Video and C-COR Electronics have announced the appointment of Henry V. Kemp as regional manager for the Pittsburgh



Mr. Cowley

Mr. Kemp

area. Kemp will be responsible for the overall administration of the Color Cable and Steel Valley Cablevision systems. Eugene Cole, Silverton, Ore., was elected president of Cable Vision, Inc. at their annual meeting. Cable Vision operates a system in the Weeme, Rhododendron and Alder Creek area.

Jack L. Williams has been appointed to the position of system manager of the TelePrompTer system in Liberal, Kansas. Williams comes from radio station KLIB, Liberal, where he was manager. He is replacing Leo Levisay who has gone to Greenwood, S. C.

John A. Sullivan has been promoted to TelePrompTer microwave administrator, it was announced recently. Sullivan has been system manager of TelePrompTer of Oregon, a position which will be filled by Robert Morrison who has been managing a system in Great Falls, Montana.



Mr. Sullivan

Mr. Morrison

Charles Heath has become construction superintendent for the Oklahoma Cable operations in Lake Charles, Louisiana, it was announced recently by Clifton H. Gardiner, president of Oklahoma Cable.

Patrick Bresnan is the new system manager at American Cablevision in Soo, Michigan.

The appointment of George W. Green as general manager of Jefferson-Carolina Corp., Greensboro, N. C., was announced recently. Green comes from Spencer-Kennedy Laboratories, Inc.

Edward E. Worrell has been named manager of technical operations and chief engineer of the Frederick Cablevision, Inc. system in Frederick, Md.

Suppliers

William A. Rheinfelder has rejoined Ameco, Inc. as a staff scientist. Rheinfelder is coming from Anaconda Astrodata. He has published two books and more than 50 technical papers on communi-



Mr. Rheinfelder

Mr. Meny

1

cations equipment and the physics of solid-state devices.

John J. Meny has been appointed to the newly created position of marketing vice-president of CAS Manufacturing Company. Mr. Meny will head the CAS CATV marketing program.

Superior Cable Corporation has recently announced a name change and some new divisions, headed by new personnel. The firm is now **Superior Continental Corporation**. The new Sales and Service Division is to be headed by J. H. Bowman; the new Communications and Apparatus Co. is to be managed by **R. F. Apple**; and the Continental Telephone Laboratory is to be directed by Warren Bender.

Jerrold Corporation has announced the promotion of Selman M. Kremer, former director of advertising and public relations, to the position of manager of the distributor sales division. Kremer has been with Jerrold since 1953.

John B. Mandle has been appointed director of quality control for Memorex Corporation, Santa Clara, California. He has been associated with Memorex for two years as manager of the product test laboratory.

Gay Rogeness has left Ameco, and is now at Anaconda Astrodata. He is now director of research for CATV products and telephone communications equipment.

ROHN.

Mighty big in towers CATV · MICROWAVE · COMMUNICATIONS BROADCAST · HOME TV · AMATEUR SPECIALTY TOWERS

ROHN, like many other famous names in industry has achieved a pace that is carrying it along to the dominant position in its field.

This is no mere accident. It is the result of a carefully conceived program that has its foundations firmly established on a concept of providing the customer with more than he expects to get.

This idea of **extra quality** has become a built-in factor in each step of production of ROHN products. It begins with:

ENGINEERING AND DE-SIGN — using the latest technology to achieve maximum accuracy. It follows through in . . .



MANUFACTURING — in the vast, modern ROHN complex where equipment is often custom designed to achieve the highest quality standards, and new methods are constantly analyzed to raise those standards.



This includes . . .

FINISHING — hot-dipped galvanizing **after** fabrication to provide the ultimate in protection-**inside** and out.



And it continues with ...

ROHN SERVICE — warehousing and servicing facilities are strategically located with world-wide representatives for service anywhere in the world, turnkey tower systems for professional users ... PLUS a complete line of towers, accessories, lighting and microwave reflectors.

Representation and Distribution Worldwide For further information contact



P.O. Box 2000, Peoria, Illinois 61601 Ph. 309/637-8416 TWX 309/697-1483



Thomas A. Keefe, Jr., has been appointed to the sales staff of the Brand-Rex Division, American Enka Corp. Keefe will be responsible for sales in West Virginia, and western Pennsylvania.

Richard L. Paullus has replaced Robert N. Vendeland as vice-president of marketing for Dynair Electronics, Inc.

Jon Westfield has been appointed the regional sales manager for the western portion of the United States by Cascade Electronics.





Mr. Paullus

Westfield will headquarter in Broomfield, Colo.

Four new executives have been named to staff the recently opened Vikoa Cable Plant at Freehold, N.J. Peter De Graziano has been named plant manager, Al Fletcher has been promoted to the post of director of engineering, Hillet Spanget has been appointed director of purchasing to fill Fletcher's vacated post, and Mike Columbo will serve as plant superintendent. De Graziano comes to Vikoa from Essex Wire and Spanget comes from ITT. Columbo was formerly manufacturing manager for Vikoa.

William J. Lauritzen has joined Ameco, Inc. as CATV equipment sales representative in Oregon, Washington and Idaho.

Charles Leyrer has been appointed sales engineer for the Michigan area by the CATV Systems Division of Jerrold Electronics Corporation. Leyrer has been in the MATV and CATV industry for more than 3 1/2 years.

Superior Cable Corp. announces the appointment of Lester L. Key to the position of facilities engineer. In his new position at Superior, Key will be responsible for planning, engineering, estimating, and supervising all construction projects and plant expansion.

Donn C. Nelson, vice president,

general manager, and a director of Cascade Electronics Ltd., has announced his resignation from the Canadian firm. Nelson, a



Mr. Nelson

Mr. Oldfather


founder of the two year old company, states that his action was prompted by personal reasons.

Professional

Gail E. Oldfather was recently elected vice president of the Economy Finance Corporation. Oldfather joined the firm in 1959 as an auditor, was named credit manager of the accounts receivable financing division in 1962 and began working with CATV financing that same year as manager of the communications finance division where he has been until the recent appointment.



6 KINGSWAY VANCOVER, B. C. 604 / 879-263 (formerly – B. C. Antenna Contractors Ltd.)



COMING SOON!

The 1968 CATV DIRECTDRY of EQUIPMENT, SERVICES & MANU-FACTURES will be published in December . More comprehensive... more detailed...more types of information...more complete than ever before! It's the only publication of its kind...your complete reference source of CATV products and services. Advance orders are now being taken. Pre-publication price – \$5.95; price if payment included with order – \$3.95 (regular publication price – \$6.95). Save money by placing your advance order now.

Use the postage-paid card to order – just turn to page 89.



Whose hues?



They're Collins', of course. Yours, too, when you relay color programming via Collins' new 5-watt, i-f heterodyne microwave system. Perfect color hues require low differential phase and gain. For the best color TV longhaul performance in the industry, specify Collins' new MW-109E microwave system.

The MW-109E is the most advanced microwave video system available today. In addition to excellent color performance provided by i-f heterodyne repeater techniques, a high-powered traveling wave tube provides superior propagation reliability and signal-to-noise ratio. Rack space and power consumption have been greatly reduced by all solid state circuitry (except TW/T's) to ensure equipment reliability and low maintenance costs.

For technical information, call, write or wire Collins Radio Company, Microwave Marketing, Dallas, Texas, Area Code 214, AD 5 9511.



FINANCIAL REPORTS

H & B American Corp. showed share earnings of 31¢ per share and revenues of \$5,915,970 for the year ending July 31. This compares with share earnings of 25¢ per share for the same period last year with revenues at \$5,114,137. Net income for the period was \$806,306 as compared with \$636,019 last year.

Vikoa, Inc. showed a net income of \$62,000 on sales of \$3,070,149 for the quarter ending June 30. This compares with a net income of \$312,000 on sales of \$4,307,000 for the same quarter last year. These figures represent per share earnings of 5¢ for the 1967 quarter as compared with 25¢ for the 1966 quarter. Per share earnings for the sixmonths period ending June 30 were 18¢ as compared with 43¢ last year. Net income for the half-year was \$238,000 on sales of \$6,455,788 as compared with a net income for the same period last year of \$558,000 on sales of \$8.075.000.

Cox Broadcasting Corp. recently declared a regular quarterly cash dividend of $12^{1}2^{\circ}$ per share on the common stock. The dividend was payable October 16, 1967 to stock holders of record of September 22, 1967.

Reeves Broadcasting Corp. reported per share earnings of \$.22 for the six-month period ending June 30, 1967. Net income for the period was \$403,400 and gross revenues were \$5,106,600. Per share earnings for the same period last year were \$.23; net income was \$362,000; gross revenues were \$4,578,300.

United Utilities, Inc. restated their report for the six-month period ending June 30, 1967 to include companies merged on a pooling of interests basis. Per share earnings for the period were \$.58 as compared with \$.51 for the same period last year. Revenues for the period were \$73,670,000 as compared with \$67,340,000 last year, and net income was \$12,727,000 as compared with \$11,182,000 last year. United also reported per share earnings for the 12-month period ending June 30 at \$1.17 as compared with \$1.02 last year. Revenues for the period were \$145,225,000 and net income was \$25,650,000. These figures compare with revenues of \$130,756,000 last year and net income last year of \$21,997,000.

Conductron Corporation reported a net loss of \$14,841 for the sixmonth period ending June 30, 1967. Sales for the period were \$31,212, 092. This compares with per share earnings of \$.34 for the same period last year based on the net income of \$833,686 and sales of \$24,322,878.

Continental Telephone Corp. reported share earnings of \$.55 for the half-year period ending June 30, 1967. The earnings were based on a net income of \$8,599,340 and revenues of \$75,766,416. Share earnings for the same period last year (adjusted to include companies subsequently acquired on a pooling of interests basis) were \$.48 per share based on a net income of \$7.377.555 with revenues at \$63, 765,283. The figure given for the net income excludes net special credits or \$956,529 equal to \$.06 a share.

Ampex Corporation sales for the quarter ending July 29, 1967, were \$52,749,000. This is a 14% increase and compares with last year's sales of \$46,212,000. Net earnings for the period were \$2,072,000 or 22¢ per share as compared with \$1.880, 000 or 20¢ per share last year for the same period.

Collins Radio showed a net income of \$12,093,000 for the year ending July 28, as compared with last year's net income of \$7,677,000. Sales for the two periods were \$438,962,000 in 1967 and \$388,177, 000 in 1966. Per share earnings for 1967 were \$4.42 as compared with \$3.36 for 1966.

Calendar

NOVEMBER 5-8. The National Association of Educational Broadcasters will hold its 43rd annual convention at the Denver Hilton in Denver, Colorado.

NOVEMBER 9-10. NCTA Regional Meeting in Dallas, Texas at the Marriot Hotel.

NOVEMBER 12-15. NCTA Regional Meeting in San Diego, California at Vacation Village.

NOVEMBER 16-17. NCTA Regional Meeting in Portland, Oregon at the Portland Hilton.

NOVEMBER 28-29. The NCTA Executive Committee will meet in Washington, D. C.

JANUARY 12-13. The Rocky Mountain Cable Television Association will hold its annual meeting at the Holiday Inn in Albuquerque, New Mexico.

JANUARY 22-23. The NCTA Executive Committee will meet in Washington, D. C.

MARCH 18-20. The NCTA Board of Directors will meet.

MARCH 24-26. The Southern CATV Association will hold its spring meeting in Atlanta, Georgia at the Callaway Gardens.


APRIL 4-5. The NAEB will hold its Region II Conference in Atlanta, Georgia at the Cabana Hotel/Motel.

MAY 7-8. The NCTA Executive Committee will meet in Washington, D. C.

JUNE 3-5. NCTA Board of Directors Meeting.

JUNE 4-6. Microwave Exposition/68 will be held at San Francisco in the San Francisco Hilton Hotel. For further information contact Leonard D. Belzer, Microwave Expositions, Inc., 100 Avenue of the Americas, New York, N.Y. 10013.

JUNE 30 - JULY 3. The NCTA 17th Annual Convention will be held in Boston, Massachusetts.



"I would recommend KAISER"

"And here's why . . .

— we have thoroughly evaluated and are using Kaiser equipment in our system which is delivering top quality signals to our subscribers! - the Kaiser Phoenician Series equipment works as well as it looks . . . easy to install . . . easy to maintain!''

> Richard Conde, President Unicable, Inc., Oswego, New York

FOR DELIVERY, SERVICE, PERFORMANCE YOU CAN DEPEND ON . . .



KAISER CATV CORPORATION/ P.O. Box 9728, Phoenix, Ariz., 85020, Phone (602) 944-4411 A SUBSIDIARY OF KAISER AEROSPACE AND ELECTRONICS CORPORATION

Continuous Signal Monitoring With Vertical-Interval Test Signals

This article, written by Ralph R. Reiser and Richard E. Monnier, both design engineers for Hewlett-Packard, is reprinted from the *H-P Journal*, with concluding comments on CATV applications by *TV Communications* Associate Technical Editor I. Switzer.

To provide a picture acceptable to the average viewer, a television transmission system must meet rigorous standards. This is especially true for color signals, which are more complex than blackand-white signals and subject to more types of distortion.

Keeping picture distortion within desirable limits requires frequent testing of the transmission channels which carry TV video signals. Until recent years, this was done during the idle periods when no programs were being transmitted. Now, the increasing popularity of color television calls for more frequent checks, but increased use of television has reduced the time available for testing. The result has been the development of methods and signals for continuous, inservice monitoring of transmission quality.

In 1963, television broadcasters and the Bell System agreed on the general form of test signals which would accompany the normal video signal for continuous checking of the network and associated facilities under actual operating conditions. These signals are now being broadcast. Known as Vertical-Interval Test Signals (VITS), they are a combination of several test waveforms developed by television broadcasters, carriers, and manufacturers in the United States and Europe over a period of many years.

THE TELEVISION VIDEO WAVEFORM

The composite video signal is broadcast on an amplitude-modulated carrier with minimum carrier amplitude representing white and maximum carrier amplitude representing black. One complete picture is called a 'frame'. In the National Television Standards Committee system, there are 30 frames per second, each consisting of 525 lines. To reduce flicker in the picture presented to the viewer, each frame is scanned in two fields of 262½ lines each, and the lines of the second field are interlaced between the lines of the first.

Fig. 1 shows the detected video waveform near the beginning of each field. The interval between the last picture line of one field and the first picture line of the next field is called the 'vertical blanking interval'. The 21 lines in this interval do not contain any picture information: they produce a black area at the top of the picture which is normally not seen by the viewer. It is during this interval that the new test signals are inserted. Thus the viewer at home can see the effect of these signals on two lines of each field if he reduces his picture size or mis-adjusts his vertical hold control to cause his picture to roll.

The first several lines of the vertical blanking interval contain equalizer pulses and vertical sync pulses which return the beam to the top of the screen. Lines 16 through 20 can safely be used for test signals, but line 21 remains free of signal as a guard interval before the start of the video signal. Although other arrangements are being considered by the television industry, Vertical-

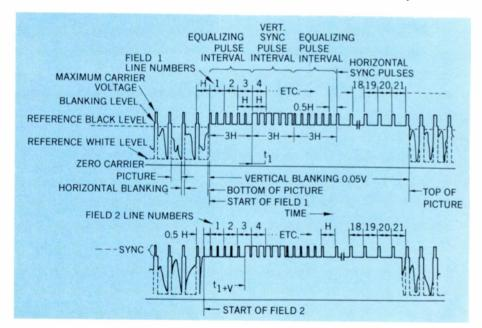


Figure 1. Video waveform after detection (carrier removed) for black-and-white television. Figure shows portions of video waveform near vertical blanking interval. Each complete picture, or frame, of 525 lines is scanned in 2 interlaced fields of 262½ lines each. Top waveform shows end of field two and start of field one, and bottom waveform shows end of field one and start of field two. Each line or picture consists of horizontal sync pulse followed by picture information which is used to modulate intensity of picture tube beam as it scans across the screen. Vertical blanking intervals of 21 lines produce black area at top of TV picture. New Vertical-Interval Test Signal are inserted in lines 18 and 19.

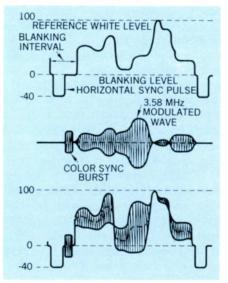


Figure 2. Development of composite color signal: (a) typical luminance of monochrome signal for one line of picture, (b) chrominance and color sync signals. To a first approximation, amplitude of 3.58 MHz sub-carrier represents color saturation (e.g., deep red or pink), and phase with respect to sync burst determines hue (red, blue, green). (c) Composite color signal is sum of (a) and (b). Black-and white TV receivers extract only luminance signal.

Interval Test Signals are now inserted only in lines 18 and 19 of each field. Lines 16, 17, and 20 are reserved for possible future use.

The Color Signal

The video signal for color programs is slightly more complex than for black-and-white TV. Fig. 2 shows how the composite color signal is developed. In both color and black-and-white, the brightness signal between the horizontal sync pulses is called the 'luminance' or 'monochrome' signal. Fig. 2(a) shows how the luminance signal might vary during one line. To this luminance signal is added a chrominance signal in the form of a phase and amplitude-modulated color subcarrier of about 3.58 MHz, shown in Fig. 2(b). To a first approximation the amplitude of the subcarrier determines color saturation (whether a red is a deep red or a pink) and the phase of the subcarrier with respect to the color sync burst determines the hue (red, green, or blue). The composite color signal, consisting of the sum of the various components, appears as shown in Fig. 2(c). Note that the effective

axis of the chrominance signal may vary through the luminance range since this axis coincides with the level of the monochrome signal component. Black-and-white sets filter out the color subcarrier to recover the original luminance signal.

The amplitude of the composite signal is measured in IRE units. 140 IRE units is defined as 1 volt peak-to-peak, which is the standard interface video signal maximum amplitude.

Types of Distortion

Both black-and-white and color television are degraded by distortion in the following characteristics of the transmission system:

1. FREQUENCY RESPONSE (amplitude vs. frequency).

High frequency rolloff which starts at too low a frequency or occurs at too fast a rate causes the TV picture to look soft and lack detail. Color TV viewing tests have indicated that viewers can detect amplitude variations of only 1 or 2 dB in the frequency response, if the variations occur near the color subcarrier frequency.

2. PHASE RESPONSE (phase vs. frequency).

The phase response of a transmission system should be linear with frequency (constant time delay for all frequencies) up to 4.2 MHz and beyond. Deviations will cause lack of clarity and, in color, hue shift. Phase delay distortions as small as $\#0.1\mu$ s at the higher frequencies are easily detected by viewers.

3. TRANSIENT RESPONSE

Transient response includes both amplitude and phase response. If the phase characteristics of the system

are not ideal, a black bar may appear at the leading or trailing edge of a sharp black-to-white transition. In a color picture, hue will be shifted with respect to outline: the red of an apple will be shifted with respect to the outline of the apple. Poor low-frequency response may cause streaking in the picture.

4. DIFFERENTIAL GAIN AND DIF-FERENTIAL PHASE (gain and

phase vs. signal amplitude). Variations in gain with signal amplitude will cause white or black areas to shift towards gray, or color desaturation and a washed-out appearance. Variations in phase with amplitude are most harmful to color signals, and result in hue shift as a function of signal amplitude: saturated yellow, for example, may appear green or orange, so that a dress which appears yellow in dim light may change to green or orange in bright light.

In the VITS system, frequency response is checked by a 'multiburst' signal, phase and transient responses are checked by the 'sinesquared pulse and bar', and differential gain and phase are detected by modulated stairsteps. These signals, along with blackand-white reference levels, are inserted at the program origin.

Multiburst

The multiburst signal (see Fig. 3) is inserted on line 18 of field one. It consists of a 'white flag' used to establish the reference white level, followed by bursts of frequencies of 0.5 MHz, 1.5 MHz, 2.0 MHz, 3.0 MHz, 3.6 MHz, and 4.2 MHz. If the system has a frequency response characteristic which is flat through the 4.2 MHz range, as it

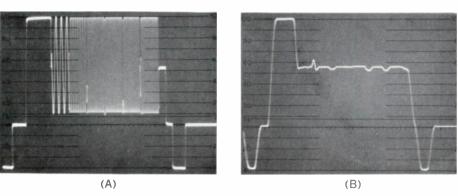


Figure 3. Oscillograms made with TV Waveform Oscilloscope displaying Vertical-Interval Test Signals. (a) Multiburst signal consists of 'white flag' and burst of frequencies of 0.5 MHz, 2.0 MHz, 3.0 MHz, 3.6 MHz and 4.2 MHz. If frequency response of channel is correct, all bursts are reproduced with same amplitude. Sweep speed is 8 μ s/cm. Vertical amplifier is in FLAT filter response position. (b) Same signal with LOW PASS filter response, showing base line of multiburst.

TV Communications

should be, the amplitudes of the bursts will be the same, and vice versa. There are obviously large gaps between the multiburst frequencies where deficiencies could occur. This test is very useful, however, because it provides a spot check on the overall system response which can be evaluated visually in a few seconds.

The multiburst signal can also be used to detect frequency-selective distortion, such as amplitude nonlinearities at the burst frequencies. Filtering out the burst frequencies with a low-pass filter leaves only the base line, or average value (Fig. 3b). If amplitude nonlinearity exists at one of the burst frequencies, the burst will be distorted and will contain a dc component which will cause a shift of the base line.

To permit making checks on the multiburst signal, a TV waveform oscilloscope provides switches for selecting line 18 of field one. A lowpass filter, selectable with a front-panel control, is built into the instrument and enables checking for base-line shifts.

Sine-Squared Pulse and Bar

The sine-squared pulse and bar (Fig. 4a) are inserted on line 19 of field one. The pulse and bar are really two separate test signals, but they are similar in that they subject the system to the same type of transient signals that are encountered during picture transmission.

When the finite-diameter beam of a camera tube seans across a blackto-white transition, the change in output voltage is not a perfect step. but is more S-shaped, closely resembling a sinusoidal peak-to-peak transition. The frequency of the sinusoid is limited by the system bandwidth, which is about 4 MHz. If such a system were tested with a faster-rise impulse or step voltage, overshoot, ringing, and phase shift might occur even in an adequate system because of excessive high-frequency components in the test signal. The sine-squared pulse is a more realistic test signal; it has accurately controllable frequency components which can be limited to the band of interest. It also has the advantages of being

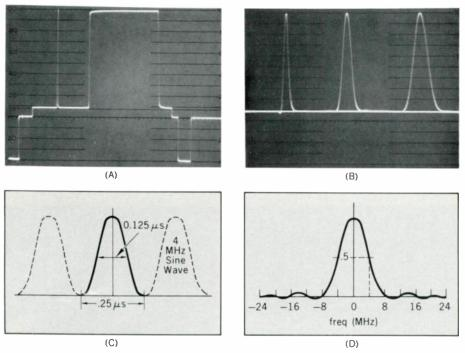


Figure 4. (a) Oscillogram of sine-squared pulse and bar used for testing transient response of channel. Sine-squared share subjects system to same type of transient as is encountered in picture transmission. Pulse tests high-frequency transient response and phase response. Bar tests mid-frequency response. Sweep speed 8 μ s/cm. FLAT filter response of oscilloscope. (b) Triple exposure showing T/2 pulse (0.0625 μ s sine-squared pulse), T pulse (0.125 μ s), and 2T pulse (0.25 μ s). Sweep speed is 0.3175 μ s/cm, repetition rate is 30Hz. FLAT response. (c) Drawing of T pulse. T pulse is one cycle of 4 MHz sine wave. (d) Spectrum of T pulse is down by factor of two at 4 MHz and is zero at 8 MHz.

easily generated to an accuracy of 1% or better, and of being mathematically tractable.

The sine-squared pulse is shown in more detail in Fig. 4(b). This is a 0.125 microsecond (half-amplitude width) pulse, known as a 'T' pulse, which has the shape of one cycle of a 4 MHz sine wave. The frequency spectrum of this pulse is shown in Fig. 4(d). The half-voltage point is at 4 MHz, and there is little energy beyond 8 MHz. Thus, most of the test energy is contained in the frequency range of interest, A '2T' pulse, with a half-amplitude width of $0.25 \ \mu s$, is often used for tests where the main interest is in the 0.5 to 2 MHz range. A 'T/2' pulse is also available for use when wider test bandwidth is desired. Fig. 4(b) shows typical T. 2T, and T/2 pulses.


The sine-squared pulse reveals deficiencies in the high-frequency transient response of the system. Its amplitude will be reduced if the high frequency rolloff of the system occurs at too low a frequency. It is also particularly sensitive to phase distortion, because its phase characteristic is linear to a frequency well above the highest video frequency. Another way of saving this is that the group delay or envelope delay characteristic of the sine-squared pulse is constant to a high frequency (> 16 MHz for the T/2 pulse). Hence, if the system does not delay all frequency components by the same amount, the sine-squared pulse will be distorted: it will no longer be symmetrical.

The other test waveform on line 19 of field one is the sine-squared bar or 'window'. This is a flattopped pulse with a duration of onehalf line. Its leading and trailing edges have a sine-squared shape corresponding to the 2T pulse. The bar is sensitive to distortions at middle frequencies: droop appearing at the top of the bar is related to streaking in the TV picture, and as little as 2 to 5% droop will indicate streaking that is readily detected by viewers.

Modulated Stairstep

The modulated stairstep used in detecting differential gain and phase is inserted on line 19 of field two. It consists of a 10-step stairstep signal going from black to

for Low-cost Local Origination: Great new formula











CONCORD VTR - 600



The R. H. Tyler Company has an economical of programming at a minimum of cost and equipment. Here's how it works: solution to local origination programming. And the formula allows maximum reliability

Start with the Concord model TCM-20 com-bination Monitor/Viewfinder camera. This economically priced camera (\$895.00) has a self-contained 6 inch monitor viewfinder enabling the operator to have full control random searching for subject. The TCM-20 monitors video tape recording playbacks. over picture image and video level control. It also permits necessary corrections to be made at camera position. Monitor eliminates too.

Add the Concord's VTR-600 Video Tape Recorder to the TCM-20 for step two in formulating local origination. The VTR-600 optimum picture and sound in an casy-to-operate, compact portable instrument. Rewas designed to record and reproduce

liable . . . Versatile. Functional indoors and (\$1.150.00) unit records up to 40 minutes on outdoors, works in motor vehicles, helistate inverter. This economy priced copters, by utilitization of available solida 7 inch reel of 1/2" video tape.

economy unit (\$2.195.00) equipped as shown) instruments are optional, and other features may be added to the Weather-Scan with ease Add the Weather-Scan II time/weather unit The all-new Weather-Scan II time/weather features high performance AFCO camera and Texas Electronics instruments. A General Electric TE-20 camera and up to 7 to the Concord camera and recorder, and your local origination package is complete. to meet any system requirements.


Start developing a local origination program complete information write today to: 1405 -Company low-cost formula into action. For 15th Street. Wellington. Texas. (806) 447-5841 for your system now. Put the R. H. Tyler

ORIGINATOR OF TIME/WEATHER EQUIPMENT FOR CATV

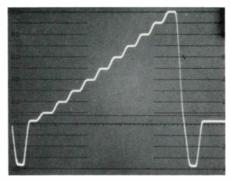
COMPANY

white, with a 3.58 MHz sine wave superimposed on each step (see Fig. 5a).

Differential gain is the variation in the gain of a transmission system as the luminance signal varies between the values for black and for white. In a properly-operating system, changes in luminance voltage should produce no change in either the height of the steps or the amplitude of the sine wave.



(A)






Figure 5. Oscillograms of VITS made with Model 191A. (a) Modulated Stairstep signal used for detecting variations in gain and phase with signal amplitude. There are 10 steps, each with 3.58 MHz burst superimposed. FLAT filter response of Model 191A. Sweep speed 8 µs/cm. (c) Modulated stairstep with Model 191A DIFFER-ENTIAL GAIN filter response. This response provides bandpass filtering centered at 3.58 MHz, plus 14 dB amplification. Low-frequency differential gain can be detected by removing the sine wave from the modulated stairstep with a low-pass filter and checking the steps for equal height (Fig. 5b). High-frequency differential gain can be detected by removing the steps with a band-pass filter centered at 3.58 MHz; this puts the 10 bursts of sine wave on the same line and permits easy comparison of their amplitudes (Fig. 5c).

Differential phase is the variation in the phase characteristic of a system as the luminance level changes from black to white. The modulated stairstep can be used in conjunction with a synchronous phase detector to check for this type of distortion. Phase shifts of 1 degree can be detected in this manner.

Applying VITS to CATV Applications

Such phase detectors are available with a vector display oscillo scope from Tektronix. The usual TV waveform monitor does not include phase detectors and a separ ate "Vectorscope" instrument must be used.

TV waveform monitors suitable for precision observation and measurement of Vertical-Interval Test Signals (VITS) are available from Hewlett-Packard as the model 191A, and from Tektronix as the model 529. Both models provide for observation of standard waveforms and for quick positive selection of the desired vertical-interval line. Selection of vertical-interval line is impossible on other general purpose oscilloscopes unless they are provided with very versatile sweep delays, and even then positive selection of the desired field is usually not possible. Use of a waveform monitor designed for this purpose is strongly recom mended.

CATV systems using microwave have direct access to video as delivered by their microwave system. Waveform monitors can be used directly to observe TV waveforms and VIT signals. Observation at various points in the system will point out where deficiencies arise. Polaroid photographs are useful for reference purposes.


CATV operators should not assume that the TV broadcasters and the networks feeding them are paragons of transmission virtue. VITS deficiencies can often be traced back to TV broadcasters and their network feeds.

Demodulators used in feeding CATV microwave systems should be carefully checked for alignment. Improperly aligned demodulators will introduce phase distortions and bandpass deficiencies which will affect multiburst and sine-squared and bar displays.

In systems using direct off-air pick up a TV waveform monitor can be advantageously used in conjunction with a good quality demodulator. The demodulator must be in good condition and alignment and should be checked against transmissions of known quality. This test can often be arranged through the co-operation of a local broadcaster. Performance of the test demodulator can be checked against the stations monitor diode demodulator right at the station and Polariod photos taken to show demodulator performance on known test patterns under optimum conditions. The demodulator/waveform monitor combination can then be used to check performance of the CATV system antenna, head-end equipment and cable transmission system by monitoring at various points in the system. Inadequate bandpass and phase distortion in head-end equipment would show up in response to multiburst and sinesquared tests. Ghosts developed in the system or in the off-air transmission path will show up in the bar signals.

A further refinement may be added by eliminating the question of quality in originating station and network. CATV systems can equip themselves with standard video test pattern generators. In conjunction with good quality modulators, performance of the CATV system can be checked during off service hours. Equipment is also available to permit a system to generate its own VITS signals and insert them at its own head-end. This requires very elaborate equipment and is probably beyond the means and resources of most systems. Large scale CATV microwave operators might consider such systems as an aid to maintaining their transmission system quality.

IMPROVE YOUR IMAGE...



TOP

QUADRATE CHANNELER ANTENNAS

-eliminate co-channel interference with high gain, wide band, narrow beamwidth design. Standard configurations available for VHF, UHF, and long distance applications.

TO

PREAMPLIFIERS

-minimize adjacent channel interference with reliable solid state construction. Field-effect-transistor front ends can accept 10 to 20 dB higher unwanted signal levels than ordinary bi-polar transistor preamplifiers.



BOTTOM


RECEIVERS

-optimize head-end performance with low-noise modular units. Separate AGC systems eliminate the effects of selective fading. Field-effect-transistor RF amplifiers minimize spurious responses and cross modulation. Compatible with existing commercial equipment.

For further information, contact Tom Smith, Marketing Manager, CATV

SCIENTIFIC-ATLANTA, INC.

Box 13654, Atlanta, Ga. 30324 Tel. 404-938-2930, TWX 810-766-4912.





BEST WAY TO EXTEND FEEDERS

SKL/7300 LINE EXTENSION AMPLIFIER

When you need that extra 800 feet in a distribution line, you can rely on system-proven SKL/7300 Line Extension Amplifiers. Plug-in pads. wide-range gain and tilt controls, and built-in equalization insure set-up flexibility and complete compatibility in ANY system. Gain to spare for handling extra cable and flat loss. you can even cascade them. For maximum plant economy, team up SKL/7300's with SKL/7500 Multitaps and SKL/262 High-Level Distribution Amplifiers.

SKĽ



SPECIFICATIONS

BAND	50-220 MHz
GAIN	24 dB min., 216 MHz
GAIN RANGE	6 dB
PADS	0, 3, 6, 9 dB
SLOPE	16 dB (cable equivalent)
SLOPE RANGE	\pm 4 dB (cable equivalent)
OUTPUT	+42 dBmV
RETURN LOSS	16 dB, min.

For more information about these and other SKL products for better CATV, please write or call.

SPENCER-KENNEDY LABORATORIES, INC. 1320 SOLDIERS FIELD ROAD, BOSTON, MASSACHUSETTS 02135, 617-254-5400



SKL/7500 MULTITAPS AND MULTITAP ADDERS

SKL/7500 Directional Taps offer high return loss, isolation and directivity to positively reduce reflections, ghosts and interference. The 7500 Multitap comes in strand or pedestal single-drop models with tap losses of 10 and 22 dB. For up to 4 outputs, just insert a Series 7500 Tap Adder. For flexibility — there's a choice of 12 different tap losses, from 3.5 to 40 dB.



SKL/262 HIGH-LEVEL DISTRIBUTION AMPLIFIER

Want to really saturate an area at the lowest cost per subscriber? — then SKL/ 262 is for you. Field-proven in hundreds of installations, a single 262 can drive 600 or more TV sets, depending on the specific distribution layout. A natural for hotels and apartment complexes, too. You can even cascade the 262 with the SKL/7300 Line Extension Amplifier for still greater coverage.

GAIN	50 dB
OUTPUT	+ 58 dBmV
CROSS-MOD	-57 dB

BEHIND THE PRODUCT

As cable te evision standards become more stringer t, we have intensified our research in the underlying science. Network ar alysis, semi-conductor physics, amplifier des gn, information theory, noise and distortion studies are among the subjects of our current computer-aided investigations. SKL's advances in CATV engineering in no small measure reflect the company's location within the largest electronics complex in the world, close to

KNOWLEDGE -

the university center of the Northeast.

Twenty years have given SKL a wealth of experience and expertise in every aspect of cable television. In applied research, in product design and manufacture, in system engineering, in CATV financing and administration, in franchise assistance, in turnkey contracts. You name it, we've done it — and we'd be happy to put them all at your service.

EADERSHIP-

NORTHEASTERN

SKL's many contributions to cable television technology have put it in the forefront of the industry. The first wideband amplifiers, the first wideband automatic level control, the first pilot-operated equalizer, the first thermal equalizer, the first directional tap, the first hybrid splitter, and now the first fully automatic solid-state system control amplifiers are all products of SKL's innovative engineering skil. Look to SKL for the significant future trends in cable television.

BLJ NGE CAN

Laser Distribution for CATV: Initial Testing This Month in NYC

A new concept in signal transmission for CATV has been developed by the Laser Link Corporation. The method involves the use of a laser beam as the medium for the transmission of broadband signals and may have special significance in the area of metropolitan CATV systems where it can be utilized to receive undistorted signals off the air and rebroadcast the processed signals to receivers atop apartment houses.


According to Ira Kamen, president of the developing corporation, the laser transmission system will have the capability of solving some of the complicated problems of urban CATV over short distances, such as adverse weather conditions due to high concentration of smog and heavy rains. It is also expected to be able to overcome the high linearity problem generally characteristic of microwave systems, and is said to be capable of handling a wide range of frequencies. The disperse beaming characteristics of the new laser system precludes damage to personnel, birds, etc. that may be in its path.


If the system proves to be effective and feasible, it could be used to solve a lot of urban CATV ills. Of prime importance is the problem which arises due to municipal regulations which require that all wires and cables be placed underground. Coupled with the enormous expense of underground plant in urban areas is the stalemate with telephone companies who own the ductwork already in existence in most cities. In addition Telco's cannot guarantee access to multiple dwellings. The laser link system provides equipment that can be owned, operated, and maintained by the system owner himself and thus frees him from telco control.

The laser system might also prove valuable in rural and suburban areas where topographical conditions necessitate stretches of underwater plant. In many areas of Florida, for example, laser links across one or two mile stretches of water could save valuable plant installation time and protect the system owner from costly maintenance expense later on.

The system is scheduled for a demonstration during the third week of November in New York City atop a penthouse owned by Bartell Media Corp., the firm which will have exclusive marketing rights in Brooklyn, N. Y. Transmission of three network color channels will be involved in the demonstration which will simulate smog and rain with smoke bombs and heavy water spray. The actual transmitting apparatus will be a millimeter microwave system and will be at 50 GHz, 10 GHz above the FCC spectrum control area. Later, a dispersed beam laser will be employed.

Laser Link Corp. is headed by Mr. Kamen and Mr. Harold R. Walker, both engineers, and Daniel J. Riesner, a financial consultant and attorney. The actual role of the firm is to develop the system, which, after the demonstration, will quite likely be purchased for manufacture by a major electronics manufacturing concern. The communications and master antenna equipment to be used are produced by JFD Electronics





Laser Link's 50 Gcs transmitting unit (at left) and receiving unit (above) are shown alongside standard dry cell and ink bottle for size reference.

Crimp out signal failure for the life of the cable.

AMP's CATV crimp fittings deliver constant 75-ohm impedance from head end to set. No conversions anywhere. No damaging torque. Fittings will last for the life of the cable with low insertion loss, high return loss and low VSWR.

AMP's fittings are quickly applied to the cable by a patented crimp with matching tools for uniformity of connections time after time. The complete line includes connectors, splices, wall receptacles and grounding blocks—the only line of coaxial crimp fittings designed specifically for CATV.

Engineered by AMP Incorporated, leader and pioneer in compression-crimp techniques. For full information, contact us directly.



AMERICAN PAMCOR, INC. VALLEY FORGE, PENNSYLVANIA A subsidiary of AMP Incorporated In Canada—Aircraft-Marine Products of Canada, Ltd., 49 Gervais Drive, Don Mills, Dntario. †Trademark of American Pamcor, Inc. •Trademark of AmP Incorporated

Here are 4 prime reasons why COMMUNICATION SYSTEMS CORP. is your best choice for CATV turnkey construction:

1. Engine<mark>eri</mark>ng

CSC utilizes is own professional engineering department to serve you better. Total integration of system design and construction, including complete head-end surveys, assures efficiency in building, highest system performance. CSC specializes in total CATV system design and construction . . . understands your problems . . . knows how to solve them. State-ofthe-art design concepts are employed to give you the most for your investment.

2. Construction

CSC backs every project with 6 years' nationwide experience in CATV system construction, including both aerial and underground techniques. Only full-time, permanent personnel people that know CATV — form CSC's crews. Surveyors ... linemen ... technicians ... all are craftsmen whose only standard is to give you maximum quality. Veteran experience guides every step of construction.

3. Independence

Benefit from the unique services of an independent contractor. No direct ties with equipment manufacturers or suppliers assures selection of equipment based on maximum return for your investment, without arbitrary selecting of brands. CSC is completely objective in this vital function. Selection is made for your system's requirements. . done with your unique problems in mind. CSC works full-time with you as well as for you.

4. Extra Service

CSC handles the entire system design and construction project for you. Every detail is planned to remove the worry from your shoulders. This includes all liaison with telephone and power companies to determine pole line rearrangements. Total CATV experience guarantees superior workmanship in every phase of construction, done by people who enjoy working for you

Let CSC handle your turnkey project we'll make your problems our problems.

COMMUNICATION

Call Jim Nishimura

140 EAST MAIN STREET • HUNTINGTON, N.Y. 11743 • (516) 271-1262

COMPLETE SYSTEM CAPABILITY

SYSTEMS



Producing More Effective Newspaper Advertising Layouts

By Samuel J. Henry Samuel Henry & Associates

Being more an art than a science, advertising puts a high premium on the work of creative people. With 1,500 advertising messages per day fighting for attention (twice the rate of 10 years ago) the artist's contribution looms larger and more important than ever. All through history, the artist has sought and found fresh new answers to old problems, has explored the mystery of what makes men tick, and held in his imaginative mind and hands the ability to best interpret (and project) man's hopes and dreams.

In this 'turned-on', fast-changing era of McLuhanism (the medium is the message), psychedelic shows (I prefer the old-fashioned kaleidoscope), and subliminal appeals (now you see it, now you don't), expounding rules for good advertising layout is a dangerous game. Even riskier is the task of helping cable system managers to become layout experts. There are as many techniques and devices for getting and holding the reader's attention - and graphically building the company's image - as there are creative advertising ideas, illustrations and headlines to convey them. What an ad suggests, or infers, can often be as important as what it actually says. A little thought given to this sudden fact-of-business-survival will serve to emphasize the necessity of getting good advertising layouts. competently prepared.

Right at the outset, then, get yourself a qualified layout man if you can.

Realizing however, the scarcity of competent commercial artists in many CATV communities (and having yet to find a really good packaged ad service for newspaper) your indulgence is earnestly beseeched while we try to pass as a creative expert.

Before attempting to set forth the customary rules and principles, it is perhaps best to list the actual purposes served by the advertising layout. These alone will help to avoid costly mistakes and advertising dollars wasted.

An effective layout is supposed to accomplish three things:

1. Catch the eye, hold the attention of the right people.

2. Make it easier to absorb and accept the message. 3. Most importantly, suggest to the reader the idea that the product or service advertised is worthwhile, and worthy of his further investigation. (This is what the research man means when he says an ad is "memorable".)

This Rule-of-3 is somewhat contrary to most businessmen's concept of the layout man's function the mistaken notion that all he has to do, really, is make sure the ad gets attention. (A quaint Madison Avenue story makes the point that a loud belch, emitted in mixed company at a social gathering, may get attention but is hardly good advertising.)

The design of an ad should serve not only to invite the eye. It should proclaim, in effect "Here is something that should interest you. What's more, you won't have to work hard to find out what it is. When you DO find out, you'll be glad you did."

A large order for *any* layout. And one which places a stern responsibility on the system operator who wants immediately measurable, profitable returns on his newspaper dollars, while hoping also to create a lasting image of quality and service in the community.

In all too many instances, system owners and managers tend to ignore or overlook advertising's most valuable function — namely building an image. Many CATV newspaper ads have a 'cut-rate drugstore' look. Yet there is little mystery attached to making your ads look the way they should.

Most of the basic principles involved in achieving better ad layouts have been learned as the result of millions of dollars spent testing the various elements (illustrations, photos, headlines, formats, sizes and types of each etc.) that go into the finished advertisement. They can be yours for the learning.

The samples of good and bad layout shown here represent degrees of taste and judgment in using the various elements. It is hard to find a 100 per cent good or bad layout. By knowing the fundamentals of sound advertising design, by being alert to the simple psychological and engineering principles involved in good layout, you can make your newspaper advertisements more productive. You can make those hard-earned advertising dollars deliver far greater return, both in understanding readers and interested prospects.

In planning your layout, decide first just what idea, impression or specific message you wish to impart. Decide also, on a dominant mood for each ad. Is it to be one of excitement — the anticipation of more enjoyable TV entertainment? Perhaps you want to convey a serious thought in connection with TV's

⁽¹⁾ The author has long taken the position that the savings resulting from the use of packaged newspaper advertising services is not great enough to compensate for loss of local flavor, that cable systems can and should build their own special image etc. and that these can best be accomplished through the use of regular newspaper ads.

One PSA flight is worth a thousand words... like lovely beautiful glamorous friendly congenial ravishing vivacious smiling delicious delectable wow!

PSA

A 'different' layout - almost a vertical billboard - this PSA ad shows clean, simple design even with a 20 word headline. It sells the idea of sampling the service.

Thursday	nightl
----------	--------

the most zowle show in the west!

LOOK-IN: CAMPUS '67

it's the fashienworks1 Disco setting1 Two terrific musical groups ! Lightworks1 Terrific models ! Recording and television stars1 And every girl* receives a bright tota brimming with gifts...door prizes, too... be with it at 7 o'clock Thursday evening 1. Magnin Los Angeles 3240 Wilshire Boulevard *no dotes, please

I. MAGNIN 6 CO

no charge for tickets, obtain them from the office manager of any I. Magnin store

I. Magnin, Cory Coffee Service, Manpower Three workmanlike layouts, I. Magnin dispenses with all illustration, relies on exciting headlines, white space and matching copy, to assure reader of delivering on overall promise. Cory and Manpower ads made good use of single column space and bold typography, though inclined to be a bit 'busy'.



3500 N. Central G.B. Square

New! On-the-job coffee break!

Finest quality fresh ground coffee ... brand of your choice ... brewed right in your office or place of business —with CORY, world's finest automatic coffee brewing equipment.



Rush de	tails about th	a Cory Coffee Servi	co Pl
NAME			
COMPAN	Y NAME		
ADDRESS			
¢17Y		STATE	

You'll

Never

Let

Go!

Why? Toyota Corona 4-door sports sedan give every driving pleasure you want. Spirited performance! 90-hp, 1900 cc engine goes to 60 in 16 seconds. Effortlessly cruises up to 90 mph, quietly. Power-smooth automatic transmission is an option hard to pass up. Economy! Owners report up to 30 miles per gallon. Low suggested retail price includes 47 safely and comfort features. Get your hands on a Toyota today. You'll be amazed how much you get for so ittle money! **\$1760**.

Tike it) that launches 600 flights a week between Lo

Angeles/San Diego and

rea. (Far more fligh

vice : Electra Jets \$13.33 Fan Jets \$15.24, Here's

ning else you'll discow our first flight. One PS.

PSA

Get Your

Hands On a

nis 3 is worts, os Angeles 7 is Purbank 78 trav

San Francisco Bay

3.50. San Diego all fligh \$6.35. New Sacramen

TOYOTA CORONA

TOYOTA MOTOR DISTRIBUTORS, HIC , Wastern Division 2055 West 190th Street, Terrance, California, 98561 - MIO-SOUTHERB, TOYOTA LTD

Toyota, Japan's No. 1 Automobile Manufacturer.

Toyota

A tight, carefully balanced layout, combining advertiser's name, price and product in use, in efficient billboardy style. There is no mistaking who is talking.





If you argue that the above ads have nothing to do with selling Cable TV (with one exception) it only proves you may be

growing coverage of world-wide news and sports. Or it might be simply variety — the basic idea of wider program choice — more channels etc. which CATV delivers. Whatever *main* idea you want to get across, you have to decide in advance: you have to make a commitment

Hints on Layout

Choose illustrations (photos or drawings) that show real people doing interesting, believable things. If it's not possible to take your own, there are good stock photos on every conceivable subject which can be bought for \$5 to \$10 from commercial photographers in most large cities.

Avoid trying to crowd too many ideas or illustrations, too much copy, into an ad. Even when it's a full page, you scare readers off.

Use white space to give ads a cleaner, inviting look. If your budget can afford it, use ads large enough to 'dominate' the page (4 columns by 12" or more). This works to create an impression of a strong, stable, successful business in the minds of some people. If you cannot afford 1/4 to 1/3 page units, the adept use of white space, typography and borders can somewhat offset the disadvantages of small space.

In general, avoid the typical layout devices which have been so overused in retail store advertising, i.e. reverses (white on black), complicated or unjustified in a rut. Creative advertising leans heavily on the association of ideas.

to one central theme, and one dominant mood,

Once these are decided, the rest is largely a matter of combining technique and common sense; of understanding the conditions and limitations under which your newspaper advertising must function. Remember

borders, bullets and other graphic symbols (unless used with restraint), headlines that tilt or run around the sides of the ad, and similar tricks. Most of them serve no real purpose and only make more work for tired eyes.

Work hard to get a happy 'blend' of basic idea, illustration and headline. Remember that these, plus a balanced, unified layout, are all indispensable elements in achieving effective newspaper advertising.

The most important words in your ad are your company name, and Cable TV. Use them in the headline if it can be done in an easy, unstilted manner. If not, at least make sure the person who 'reads and runs' will know at a glance who is advertising, and what is being advertised.

Finally — it's not what you put into your ads but what your reader gets out of them that counts. That means giving him something to remember you by — ideas he can use, delivered in the right dress. An old Chinese proverb says, "Quality, like a beautiful woman, easy to recognize, hard to find, harder to keep." Making your subscriber advertising look like Quality is the best way I know to sell CATV.



CATV **Construction and Engineering**

Consider the requirements of your CATV system.

Henkels & McCoy, Inc. provides you with skilled personnel, the latest equipment and valuable experience in:

- Outside Plant Engineering
- Aerial Line Construction
- Transmission Engineering
- Installation of Head End Equipment
- Clearance Make-Ready
- Underground Construction
- Placing Electronic Components
- Pole Line Construction
- Placing House Drops • System Balancing

Eighteen years in CATV systems construction, and over 40 years in utility construction and practices have taught us what is needed-well versed in installation of all types of cable and electronic components.

This experience and capability as the nation's largest independent telephone and CATV contractor is available to you. Discuss your needs with your Henkels & McCoy, Inc. district office, or send for a brochure describing H & M services.

East Coast

West Coast 14531 E. Garvey Street Baldwin Park, Calif. 91706

Jolly Road Blue Bell, Pa. 19422 Tel. (215) MItchell 6-8000

Central States

1800 Johnson Street Elkhart, Indiana 46514 Tel. (219) 264-1121

Southeast 3629 45th Avenue, North St. Petersburg, Florida Tel. (813) 525-1482

Tel. (213) 962-3271



your ad (even a full page) never stands alone in the newspaper. It must compete with all sizes and kinds of ads on the same or facing page. Is your illustration striking enough, your headline large enough to stand up to the competition of other ads? It *always* helps to strive for a clean, uncluttered look, with sufficient white space "framing" the message. And if your budget can't afford a large ad, be sure your headline is bold enough to stand out. Sometimes a special border helps.

There is only one way to be sure your layout is competitive. Place the actual rough on a newspaper page and see how well it stands out against all the other advertisements. In the process, ask yourself these questions:

1. Does the ad say "CABLE TV" in clear and unmistakable terms?


2. Does it illustrate people enjoying CABLE TV? 3. Does the name of your system also stand out,

making it clear just who it talking?

4. If you are making a special offer, is it featured in a box, with a coupon, or how? (Be sure your copy answers the what, when and how much of the offer.)

5. Finally, does the layout pull the eye to the right spot – somewhere slightly above and just left of the center?

Look at the sample layouts and ad examples to see how they direct and guide eye movements in propersequence. All this, of course, takes practice. But even if you never aspire to being an expert layout artist, you should know the good and bad points to look for in an advertisement.





"We'd like to put our 20 years' tower experience to work for you."

For two decades Fort Worth Tower Co., Inc., president T. W. "Tommy" Moore has been building high quality communications towers. His experience, coupled with state-of-the-art design and manufacturing techniques, is your assurance that a Fort Worth tower is the most reliable tower you can buy.

Since the early days of CATV, Fort Worth Tower Co. has **specialized** in CATV towers and support equipment. Properly supplying the growing CATV industry is a full time job . . . not a side line. Every tower is individually engineered to fit each system's unique requirements — and at economical prices.



Fort Worth Tower Co. offers a complete array of support equipment, including headend buildings, microwave reflectors, equipment lifts, and many other related items. You get maximum performance with a permatch of equipment and accessories.

Wide experience . . . specialized products . . . economical prices . . . All reasons why Fort Worth Tower Company is still LEADER IN ITS FIELD. For full information, write or call collect today.

Fort Worth Tower Co., Inc.

P.O. BOX 8597 / 5201 BRIDGE STREET FORT WORTH, TEXAS 76112 (817) JE 6-5676 DALLAS PH. (214) AN 4-2822

Commissioner Johnson: The Future of Cable Television as a Regulated Industry

Nicholas Johnson, newest member of the FCC, recently made what is considered to be a major speech on CATV and its future as a regulated industry. His remarks, entitled "Taking Hold of the Future: Issues in Cable Communications Policy," which were delivered last month at the NCTA regional meeting in Philadelphia, are published here in full.

The cable television industry has written one of the most exciting chapters in the history of American enterprise. For years we have heard forecasts of a revolution in communications. In eager anticipation, we look to the armies of scientists laboring in corporate, government, and university laboratories. Their contributions have been substantial. But it is you - not these great collective institutions - that have turned out to be the advance guard of our communications revolution. You have made its promise real in terms of service to the hamlets. suburbs, and cities of America. Ten years ago you served a mere 300,000 subscribers. Today, in spite of severe regulatory restraint, over 3 million subscribers willingly pay for your service. And in achieving this success you have challenged assumptions and habits of thought which have for decades shaped federal policy.

A Common Challenge

NCTA Chairman and former FCC Chairman Fred Ford has chastised the Commission for not "properly preparing itself and its staff for assuming the responsibility for the CATV industry that its claim of jurisdiction would thrust upon it." I agree. On the other hand, at least a part of the blame must fall on you — on the cable industry itself.

Take a case in point. In July of 1966, Philadelphia's Suburban TV Cable Company requested that the Commission authorize the conduct of an experiment designed to test the impact of CATV activity in four nearby Philadelphia suburbs. Last month, the Commission rejected Suburban Cable's proposal outright. I dissented from that decision. I especially regretted the FCC's reluctance to shed the straitjacket of judicialized procedures, engage in experimentation, and plan with you for the future the way an administrative institution ought to. But can it not also be said that Suburban Cable's proposal was too little and too late? Why are such suggestions only now reaching Commissioners' offices? Might they not have received a warmer reception before the FCC committed itself to its present policies than afterwards?

You have come so far, so fast, that it cannot be surprising that the FCC was not quite ready for you just as the American Telephone and Telegraph Company and the broadcasting industry were not ready for you. In fact, I think you may not yourselves have been ready. You



Commissioner Johnson.

may not even now be altogether prepared to cope with the implications of your own explosive growth. Originally, CATV operated only at the periphery of the television broadcasting system, in West Virginia's foothills and on Montana's plains. Success has ended that. The prospect of putting 12, 20, 40, or more channels into virtually every home in America, at costs of thousands of dollars per linear mile, resembles CATV's first incarnation about as closely as the SST resembles a Ford Trimotor.

Your future presents problems radically different from your past. Problems which are not simple. Problems which we cannot by any means ignore. And, I wish to emphasize, problems which both of us, the Federal Communications Commission and the cable television industry, have in common. We both need to decide where to go from here. We both want to predict and to shape the communications system which will be operating five, ten, twenty years hence. You want to ensure for yourselves the largest possible role in that system. The FCC wants to ensure that the system that eventually comes into being will be the one best designed to serve the public interest.

Under these circumstances, your long-run interests should not diverge substantially from those of the Commission. Specifically, it seems to me that we share interests in two very important objectives. First, we both want to see the future of CATV determined by research, analysis, and rational planning, rather than by the present combine of emotional arguments, political squabbles, factual ignorance, obsolescing policy-assumptions, and lawyers' speculations. Second, we want to see cable television acquire a wholly distinct identity — not just as a technique, but as an end-product; that is, we want to see cable systems become a source of information and entertainment for the home which simply cannot be had through any other medium.

In a moment, I will elaborate my conception of our common interest in pursuing these objectives, together with some thoughts on specific steps which the cable industry and the FCC might consider in their achievement. First, however, I would like to give you a sketch of my view of the full range of issues raised by the success story which has brought us to this point.

The Issues in Cable Television: An Overview

Like any new wave of communications technology, "cable television" carries in its wake a vast assortment of technological, economic, political, legal, and social questions which neither you nor I can ignore. Let's look at some.

1. What is "cable television"?

Many of your judgments, and ours, about your future turn on our conception of your mission and capacity. What is "cable television"? On our answer to that question turns a great deal.

Technologically, cable television is just another wire, like the telephone wire, coming into the home, It isn't much bigger than a telephone wire. And yet comparing its capacity to move information with the telephone cable is like comparing a river with a garden hose. Today it carries television signals. But it can also carry the signals necessary to print a newspaper in a home, connect a home information center (or teaching machines) with a distant computer, or provide closed circuit television signals for visiting with friends or "window shopping" from home.

The telephone company offers a similar service — with less capacity. Are we creating a new "telephone company"? The telephone system is just lots of wire, a system for switching calls, and microwave interconnection of cities. All that you cable television men lack is the switching system.

On a more limited scale, how

deeply are "cable television" men in the "television" business? Today you serve the functions of a telephone company and local station: you distribute pictures across the country by microwave, and you carry the signals from local outlets to viewers. Should you also consider entering the programming business: creating ideas for shows, recruiting and employing talent, financing and producing, and contracting with "affiliates"? Onethird of the CATV systems are engaged in limited local programming. But the fact is that "cable television" is still trying to find itself, and does not have today a defined conception of its mission.

2. What is the significance of cable television for our present system of local broadcasting?

Whatever you cablemen may someday become, you provide today little more than an alternative source of present-day television programming, and are thought of as such by the broadcasters and the FCC. Although there is little economic data to justify their fears, broadcasters have argued that CATV unleashed would bring the demise of local broadcasting stations (and impede the growth of UHF independents) and their substantial contribution to the local democratic process. Some areas receive broadcast signals that would not receive cable - most especially the rural areas. Are they to be left without service? The odds are some broadcasting stations will always be left (none have yet gone under from cable). and even if not. "translators" could be used to cover the less populated areas.

Perhaps we can reduce the high per-mile costs of laving cable to the extent that wiring sparsely settled areas could become feasible. Or perhaps the short-hop microwave facility developed by Hughes Aircraft and TelePrompTer could make extension of a cable system to outlying areas economically viable. Perhaps not. It may be vital to know. (To the extent cable television is desired because it will free up frequencies for industrial and public safety uses in the cities. the rural areas don't suffer the same frequency shortages.)

What about "cable radio"? There


HOW TO PICK YOUR CATV TARGET AND HIT IT

Thinking of CATV? Or maybe a rebuild or expansion of your current system? Whether it is one mile or a thousand ... wherevar your location is throughout the nation ... Robert G. Owens, Inc. can provide expert assistance.

From concept to completion ... any portion ... or an entire turnkey job ... we focus more than eighty management years and thousands of miles of actual aerial and underground design and construction experience on your needs.

As an independent contractor, we guarantee you the finest selection of components and materials to fit your individual requirements as well as continuing management, engineering, and consulting services.

Specialists since 1957 in CATV construction and telephone contracting.



are far more automobile and portable radios than television receivers. Would they lose the present service? So far, at least, cable has been limited to television. And radio takes little frequency space anyway: little would be saved by putting it on cable. (*All* AM radio broadcasting occupies a little more than one sixth the frequency space required by *one* TV channel.)

Can cable TV actually become a vigorous originator of a new genre of programming? Where are the programs to come from? Network programming may cost hundreds of thousands of dollars an hour to produce. Advertisers believe the expenditure warranted only because of the tens of millions of viewers in a television audience given but three choices. There does not appear to be a surplus of wasted talent under the present system. If we have difficulty keeping three outlets filled 18 hours a day today, how do we propose to provide high quality diversity on 20 channels?

Even if the talent were available. how is the programming to be paid for? Broadcasters argue that cable television is merely another form of "pay TV": charging for what broadcasters supply for free. This is something of an over-statement in view of the \$20 billion the viewing public has invested in equipment, and the \$3 billion they pay for goods each year to cover the added cost of advertising on radio and television - a rather steep price to pay for "free" television. Nonetheless, American television viewers today, including large numbers of our poverty-ridden, do not have to pay an itemized, additional monthly charge for television programming. Obviously, this is a far less serious problem so long as broadcasting stations are not run off the air, and the viewer has a choice between cable service (with its improved quality and additional channels) and "free" broadcasting service. So long as the choice remains, the viewer also has the option of cancelling the CATV service once installed.

As its exponents tell us constantly, cable offers the potential of much greater diversity than broadcasting — with its potential of 20, or more, channels. Such increased diversity offers the opportunity both for programming directed to "minority" audiences, and increasing the potential means of expression for large numbers of citizens. Television can take on more the character of radio – with its dozens of outlets in large metropolitan areas - once 20 or more channels into the home become reality. Programming for specialized splinter groups becomes possible. Educational programming in the formal and informal sense is easier. But can cable TV really deliver on this potential? Are the ideas, money, talent and audience support available to exploit its technical capacity for variegated programming.

And finally, what about copyright? So far, the cable companies have acquired their programming product for nothing - off the air, like viewers. Many stations and advertisers did not originally complain; they got greater coverage and exposure of commercials. Now broadcasters are pushing for copyright protection. CATV will have to buy its product for redistribution. This will increase cable's operating expenses, with pressures for increasing the monthly fee; it will also increase the pressure for development of CATV's own programming product.

Whatever their merits, arguments about the "local expression" of local stations, the value of "free" television, and the wide area service of broadcasting (especially to rural areas) have been at the heart of the FCC's limitations on cable's growth and cannot be ignored.

3. What are the implications of, and for, future technology?

Ultimately the public pays for any massive private investment. And once the investment is made. it heavily tips the scales against future innovation. The possibility of direct satellite-to-home telecasting will very shortly be upon us. It promises to be much cheaper than any present system for national distribution of programming. It has been, so far, successfully opposed by the broadcasters, ATT and Comsat - all of whom stand to lose from this public benefit. Once millions, or billions, of dollars have been invested in a national cable television system, there will be yet another industry to join in the pressure against change. And both cable and satellite investment have implications for the next wave of technology: the even more efficient land-based wave guide and laser beam system.

If we are to have a national cable system, perhaps we should give some attention to standards, and build a system for the 1970's and '80's. If we want 20 channels (or more) nationally they will have to be prescribed. Cable offers the potential of switching systems to and from the viewer: programming directed to a precinct or block; viewers "voting" in surveys, turning television into two-way communication. (At the very least it would be possible to have precise audience surveys, with computers sampling, and tabulating, each viewer's program choice many times a second.) Cable systems do not now possess these capabilities. If they are desired, it is far cheaper to build such features into systems as they are constructed than to add them later.

4. What are the needs for government regulation, or other protection of the public interest, regarding cable television?

No one likes, or proposes, government regulation for its own sake; it is never more than second best, and yet sometimes indispensable, when consumers (or an industry) are not fairly treated by market forces. Are there needs for regulation of cable television?

At the outset, one must note that there are significant differences between present cable television owners (and systems) that affect our answer and analysis of that question. Systems' customers may vary from 100 or so in an apartment house to 20,000 in the largest system (San Diego). Some merely provide clearer signals of local stations (New York); some bring in nearby signals to provide a full range of all networks' programming; others import signals from hundreds of miles. Some have three channels; others twelve. Some provide programming (usually just weather, or "news" from a camera on a news ticker); most do not. Ownership differs widely. Most systems are owned by local small businessmen. Increasingly systems are being acquired by multiple-system owners, equipment manufacturers, telephone companies, newspapers and others in the print media, broadcasters (possibly serving the same area as the cable system), and large conglomerate industrial concerns. Cable television now includes CBS, GE, Kaiser Industries, General Telephone, RCA, Time, Inc., and more than 100 independent telephone companies among its ranks.

What is the public's interest in this new enterprise? Picture quality, for one. There must be some standards, procedures for checking – and for processing complaints.

Pricing, for another. Most cable systems are, or soon become, monopolies. If they should not be permitted to charge what the market will bear, how (and by whom) should their rates be regulated? Should they, for this purpose, be limited to a "reasonable rate of return on investment" like the telephone and electric companies? Or should competition be required as a check?

There are engineering standards and compatability-of-systems requirements for telephone and electric companies. Should there also be for cable television companies?

How about the rate of introduction of new technology? The added investment costs may require rate increases, but improve service. Should the companies be left to make these judgments without public participation?

Historically the public (through the FCC) has been quite concerned about the ownership and programming of local broadcasting stations. Competition and program diversity have been required by law and Commission decision. No one can own television stations with overlapping signals. Newspapers are not favored as broadcast property owners. No one can own more than five VHF and two UHF stations. Do not similar considerations apply to the owner of the only twentychannel CATV system in town especially if he also owns most of the systems in the state, and a string of newspapers?

Broadcasting stations must provide local service programming, and a measure of news. Cable tele-

Bill 3 year's service for 10¢ postage by using coupons



You can gang punch a 36 payment book in less than a minute, mail it, with enclosures, for 10c. Saves over 55c per year in postage alone for every account. And the payment coupons are machine-readable in case you ever want your payments processed by a service center. And the books can promote other services! Write for the facts—or phone your nearest Allison or Cummins-Chicago Corp. office.



CATV ANTENNAS

The ASTROSCAT


Available in both 20 and 30 foot models, the ASTROSCAT aluminum parabola is available with feeds for each band or with special broad-band feeds for high and low band channels as well as UHF (Channels 14-83). The ASTROSCAT is specially designed for operation at frequencies up to 2400 MHz and is easily portable and quickly assembled with minimum personnel.



CATV YAGIS • TOWERS • ANTENNA ENGINEERING SERVICE

Choose from 26 CATV yagis, with 5, 8, or 10 elements covering channels 2 through 13 and FM, and a line of aluminum crank-up towers and scaffolding for use with both parabolas and yagis and suitable for permanent installation or for site surveys. ASTRO STRUCTURES equipment and engineering service provide the answer to any CATV antenna system problem from offices on both the east and west coast.

Write today for complete technical and price information.





if CAS isn't shipping you new all-transistorized **Channel Control** lead-end equipment you're missing a good deal .AND HERE'S WHY

Plenty of reliability-conscious CATV operators already have discovered for themselves that the versatile new alltransistorized CAS Channel Control is their best buy in head-end equipment.

As a matter of fact, well over a hundred Channel Controls already are either in actual system operation or in various stages of installation.

The CAS Channel Control gives you 12-channel processing *without* demodulation plus duplication switching, local origination, remote emergency alert and "flash" announcement capabilities.

Multiple channel capabilities

But that's not all. The Channel Control is not limited to *just* signal sources available now because it is easily adaptable to process any number of channels or frequencies desired for future multiple channel systems.

Development and manufacture of Channel Control head-end equipment rounds out a total CAS capability to offer all-transistorized CATV equipment from head-end to subscriber TV set.

For example, CAS equipment made possible the first all-transistorized CATV system using heterodyne headend equipment. This system, in Holdenville, Oklahoma, uses 11 CAS Channel Control head-end units including two for local origination, and other CAS transistorized equipment throughout the system.



Cost-savings and reliability, too

Here's what Mr. J. B. Krumme, (left), president of Holdenville Cable Co. has to say about all-transistorized Channel Control headend and other CAS equipment in his system:

"We were quite pleasantly surprised that the CAS all-transistorized CATV Channel Control head-end and line equipment cost a little *less* than leading vacuum tube gear. The increased reliability of an alltransistorized system should reduce downtime considerably and we are especially looking forward to taking advantage of the unique remote capabilities of the CAS Channel Control.

CAS's technical assistance in helping us engineer this all solid-state system was an extra benefit."

Write for technical data

If you're interested in a high reliability all-transistorized head-end capable of maintaining original sound and video quality from antenna, microwave or local origination sources, you'll want to write for pricing and full technical data on the CAS Channel Control.

You'll be glad you did.



0. BOX 4/066 • DALLAS, TEXAS /524. 214/BL 3-3661 vision may have little more economic incentive to start or continue such programming than local broadcasting stations. Should the public insist upon an equivalent obligation being imposed upon you? Will such local programming be seen by fewer viewers on one of twenty channels than on one of three or four today? How will it be promoted by CATV?

How about the law providing that stations must provide "equal opportunities" to political candidates once having afforded time to their opponents, and must treat with "fairness" all sides of "controversial issues of public importance"? Why should cable operators be exempted from such canons of decency? It does not necessarily follow that this regulatory job should be done by the FCC. Perhaps the public would be better served by state agencies, or local. Perhaps a system can be devised with adequate public protection utilizing competition in the market place. Possibly the industry could design self-regulatory schemes. But the public's interest in a properly functioning cable system is substantial and real and is ignored or rebuffed by the industry at its peril.

Few of the issues I have sketched will strike you as totally new. And I confess to having answered even fewer. But I think it useful to at least begin our dialogue with some level of agreement about the questions before us. And this is my offering. I welcome yours. Now let us turn to a selected few, and consider some proposals.

Coping with Technological Instability: Some Suggestions for the Businessman

The issues before us are enorcomplex, mously intertwined, and virtually limitless in their implications. They are a heady brew to digest. Yet they must be digested if one wants to chart a future course for the cable television industry. How can the cable television industry cope with this uncertainty? What should be your response to the challenge of continued growth and prosperity, poised as you are on the brink of radical change in your technical

and business environment? Let me offer three suggestions.

1. What's in a name?

First, I would like to suggest that you consider changing your name. I offer this suggestion only halffacetiously. Indeed, I note that in your short history you have changed your name once already. Originally the "National Community Television Association." you are now the "National *Cable* Television Association."

What's in a name? "A rose by any other name Would never smell the same And canny is a nose that knows An onion that's been called a rose."

Nor is a business or other institution the same by any other name. Consciously and unconsciously, a title shapes your conception of mission and purpose. A "container" company has less difficulty adding plastic containers to its product line of tin cans than a "can" company. A "steel" company will be slower to move into the aluminum business than a "construction materials" company.

Your recent rechristening records the fact that you have progressed beyond the business of simply piping television signals from central antennas to underserved communities. But is not "cable television" also too limited? After all, a cable which carries 20 or perhaps many more channels can bring more than simply "television" to its customers. Perhaps you should think of yourselves as members of the "cable communications" industry. But that may be a misconception as well.

Coaxial cable is no more than a technique, a technology. There are, or will be, other ways of doing the jobs cable can do. Perhaps better ways, cheaper ways. For example, many of you are already using microwave relay in your "cable" television operations. Maybe it would be more prudent to consider yourselves in the "home information and entertainment" business, or in what Robert Sarnoff has called the "knowledge industry." If you do not now adopt some such functional definition of your task, and continue to think of yourselves as "cable television"

men, you may be outflanked by someone else's communications system. What is the role of cable in a world of laser beams, pulsecode modulation, electronic switching, communications satellites, and wave guide techniques? Smell the difference when we give this rose another name?

2. Public planning: a boon for cable television

Second, I would suggest that you support the development of meaningful planning capacity by the FCC. The cable television industry and the FCC share a desperate need in this respect. We operate in an environment in which developments are to a great extent planned - but not by you or me. Professor John Kenneth Galbraith has recently argued (in The New Industrial State) that the ability to plan has brought great economic and political power to the nation's great corporations. Nowhere is his analysis more relevant than when applied to the communications industry.

None of you can create a 15,000man Bell Laboratories. None, can very often or in significant depth, ask a John Diebold for advice concerning the business implications of research and development activities being conducted by your giant competitors. Few can contract out development functions to a Hughes Aircraft. But don't feel alone. Neither can the FCC.

The government cannot even identify, let alone defend, "the public interest" unless it can begin to match the planning capability of the large corporations it "regulates." Ignorance of the future inevitably induces fear of change. Inability to plan ties a regulatory agency to the status quo – sometimes defined as "the mess we're in now." It ensures that innovation will be introduced only when it suits the interests of those who do have the wherewithal to plan. Such a situation is fully as inimical to the interests of your industry – which depends for its prosperity on the introduction of change - as it is to the interests of the public in general. If the FCC is to be freed from practices and policies of passing relevance, you must help the FCC free itself.

3. Program origination: the best guarantee of security

Finally, I want to suggest to you what I concieve to be your surest form of insurance against technical obsolescence and the antagonism of public authorities. You must turn your attention, as indeed you have begun to do, to program origination.

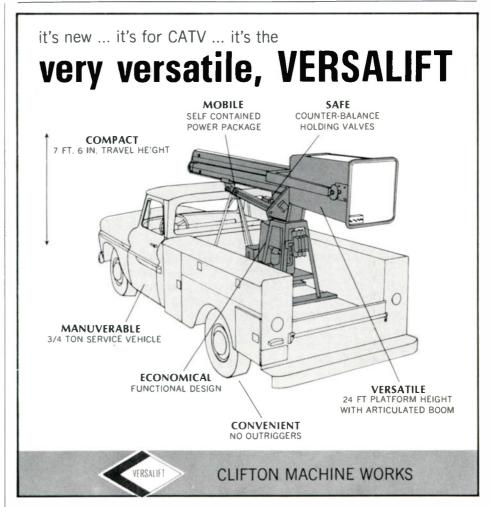
The latest statistics indicate that 527 CATV systems, 36% of the total, are today becoming involved in program origination. I realize, or course, that most of these efforts do not appear enormously impressive if compared, for example, with the ABC network's recent fourhour feature on Africa. The cable television industry is not now equipped to enter show business on a grand scale - though in truth, almost no one in television except for the networks and the movie producers and the New York and Hollywood program companies can be said to be in show business in any meaningful sense. But weather, news, and movies add up to a start, and an encouraging one. I expect bigger things to supplement them. Or perhaps I should not say "bigger." For one of the most exciting contributions of cable television may be the discovery that useful and popular information and entertainment need not cost hundreds of thousands of dollars an hour to produce.

In this connection, I wish to emphasize something which your trade publications and others have already emphasized. Cablecasters can give serious challenge to the local broadcaster on his own terrain - local expression. You, too, can bring into local homes the views of local political candidates, the play-by-play of high school football games, or the activities of local civic and social action organizations. Great amounts of money are not necessary to put such matters on your cable; vast audiences are not necessary to justify the investment. And the goodwill you will earn thereby is an asset of immediate and enduring value.

Most important, cable television offers a technical and economic basis for charging with real meaning the hackneyed term "program diversity." Diversity has always

been one of your great selling points. But generally it has meant simply the addition of an extra network or independent station. And now that most systems provide six to twelve channels, all too often it simply means providing multiple outlets from the same networks. The economics of broadcasting induce all stations to aim their programming at the largest undifferentiated possible vast mass. There is little opportunity or reason to seek out discrete groups within the mass of regular viewers, or to appeal to groups whose interest in the broadcaster's product is so slight as to leave them altogether outside the regular TV audience.

For example, a television station in Buffalo may want to produce a program of interest to citizens of Polish descent. There may not be a sufficiently large potential audience for the program in Buffalo; however, Detroit and Cleveland might be able to provide the additional audience necessary to justify the program. As things stand now,



The Versalift one man aerial lift is ideal for your CATV System. It's unique in design and incorporates all the desired features in aerial equipment ... makes Versalift a leader in versatility, work-ability. Fast ... compact ... convenient. Installs easily in a 3/4 ton vehicle. Even with booms fully extended no outriggers are needed because of special spring lock-out system. This system uses entire weight of vehicle, not just the springs.

High performance hydradulic system includes oversized hydradulic cylinders and thorough filtering of all fluid. Mechanical and electrical systems are easily maintained. Convenient, stable AC power for test instruments is available at pedestal and at bucket. And rotation is full 360°— none continuous. Versalift is safe. Features pressure by-pass valve to regulate pressure and prevent overloading. Counter balance holding valves on both boom cylinders for extra protection. The manual controls on valves and power source at pedestal over-ride controls in bucket if needed.

Versalift is an economical, easy to use, one man operated aerial lift, made-ready for CATV. Wire, write, or call for nearest dealer and a demonstration.

CLIFTON MACHINE WORKS · 201 N. AVE. B · CLIFTON, TEXAS 76634 · PHONE 817/675-3317

the Polish program would in all likelihood never be shown. Our present system of broadcasting apparently does not induce station owners to find the means for thus linking minority groups within their own community with smaller groups in other areas.

Cable may be able to change all this. It has two technical advantages of great potential importance. First its channel capacity virtually obliges the simultaneous carriage of a wide variety of programming aimed at a wide variety of audiences. Second, a cable system could, if so designed, reach selected geographic portions of a city which correspond to particular social and economic groupings. Technically, it may be possible to have different areas of a city receive their own particular combination of channels. Perhaps cable could become a viable medium for intercity interconnection of what would in effect be a number of large closed circuit systems. Whereas a local broadcaster may not be able to justify programming aimed just at the intellecturals in his market, or at the local Negro community. or at aficionados of sports cars, a regional or even a national cable network might be developed that could enhance its appeal significantly through such specialized programming.

These are stirring vistas. Some may seem presently beyond the reach of the cable television industry. But they do not seem to be obviously so. And, in any event, I can say without reservation that it is worth your while to test your ability to fulfill them. Our present broadcasting scheme is a spectacular achievement and a marvelous vehicle for mass communication. But it is a cumbersome medium for serving the variety of interests that make up the public interest. To the extent that you can refine its capacity in that regard, you will contribute mightily to your own prosperity - in 1967, 1977, and, no doubt. 1987.

The FCC and CATV: Planning for Diversity

If the cable industry is to take seriously its potential for changing the face of television programming, the FCC must take that potential seriously also. I am aware that this is not now the case. I am not happy about that situation. On the other hand, it is not easy for an institution created in 1934 to adjust overnight to the radical developments transforming communications in 1967. It is a complex matter to decide how entrenched assumptions, policies, and procedures need to be changed. After a brief survey of the setting in which communications policy is being formulated, I would like to offer some suggestions about the direction that some of those changes might take.

1. The current regulatory environment

On a narrow view, federal cable television policy is determined by the votes of seven FCC Commissioners working in conjunction with the Commission's CATV Task Force. But the place of cable television in the nation's communications system is affected by virtually all aspects of communications policy and hence by the activities and deliberations of a broad range of federal institutions. Congress, of course, has a big hand in the process. It retains an option to rewrite the Commission's cable policy at any time, either by amending the Communications Act of 1934, or through other legislative action. Presently, as we all know, Congress is actively considering a bill to define the copyright obligations of CATV systems, which includes provisions touching on most of the same concerns motivating the FCC's current CATV rules. On August 14 of this year, the President established a Task Force on Communications Policy. Its mandate includes an order to undertake a comprehensive review of the nation's over-all communications policies, and to recommend changes in the 1934 Act. The deliberations of the Task Force may well significantly affect the future of cable television.

Other federal agencies have responsibilities which bear significantly on the interests of your industry. The Office of the Director of Telecommunications Management in the Executive Office of the

President allocates frequency space among government users, negotiates with the FCC on the division of frequencies between government and private uses, and concerns itself generally with analyzing the future requirements of the nation's communications system and the alternative means which will be available to meet those requirements. The Bureau of the Budget has a continuing responsibility to coordinate and supervise the work of all executive departments and agencies. At this moment it is conducting an inquiry into the possibility of restructuring the federal government's machinery for making communications policy. in response to the President's Communications Message of August 14th.

Virtually every institution in the government has occasion to use television to promote its policies or interests in ways that could be of great significance to the cable industry. The Department of Health, Education, and Welfare, for example, is responsible for discovering and furthering educational uses of television. The Office of Economic Opportunity might be able to use cable television to communicate with its constituency about its programs and services. But for the moment at least, the FCC has found itself the leading actor on cable's stage. The role has not been entirely welcomed by the Commission.

Until very recently, the FCC was mainly engaged in quietly dotting the map with broadcast stations in accordance with its 1952 plan for a nationwide television system in accordance with its Sixth Report and Order. Then, like a genie, CATV sprang up to challenge the Commision's design. Now the Sixth Report and Order is under siege. Not only CATV, but a veritable barrage of technological changes threaten its carefully set priorities. Commissioners face a confusing welter of new inquiries. rulemakings, and hearings. Many of these proceedings, as you well know, vitally affect the interests of the cable television industry.

As we add proceeding after proceeding to our docket, our right hand is too often unaware of what our left hand is up to. At least ten important rulemakings and inquiries of relevance to you are currently in process. The subject matter of each of these is intimately related to all the others. Yet the flow of petitions, memoranda, and notices associated with each of these matters passes through the corridors of the Commission, from one office to the next, according to its own individual and internal rhythm.

Last week we heard oral argument in Docket No. 11279, our 12-year-old inquiry into subscription television. Simultaneously, we press on with the gigantic task administering the limitless of petitions for waiver and for special relief under the rules for CATV in the Second Report and Order which is not considered subscription television only because we have chosen to call it something different. In July we launched our Study of New Specialized Communications Developments, a major effort at crystal ball-gazing into the miraculous devices that must soon be absorbed into our plans and programs, such as picture-phones, facsimile reproduction of newspapers and magazines, and merchandizing via communications media. While this massive study is in its infancy somewhere at lower staff levels, the domestic satellite inquiry will pop up on the agenda of the Commissioners. Meanwhile a Further Notice of Proposed Rule Making and Notice of Inquiry' concerning the use of translators – a technological alternative to cable as a means for extending a television station's service area is awaiting the comments of interested parties. And somewhere in the FCC's cavern is a general inquiry into the communications needs and implications of the growth of computer interconnec-

tion: possible on your cables. These separate proceedings are illustrative of the Commission's many windows on the future. By refusing to put them in a common perspective, as some of you recently urged, we deliberately put ourselves in the position of the proverbial blind men seeking to divine the nature of an elephant. There is little reason to expect that rational policies will emerge from so disjointed a process.

2. Towards an updated TV blueprint

I cannot now offer a detailed scheme by which to order the full array of problems the Commission must face regarding the implications of cable TV. But I would like to offer some suggestions about one set of those problems. It is high time the FCC determine how to use cable television to diversify the range of services the nation receives from its television system.

As a starter, the Commission must reexamine some of the goals and assumptions behind the Sixth Report and Order of 1952. In 1952 the Commission decided to chart the future of television by a polestar denominated "local service." In 1967, it is clear that the means of promoting that value have radically changed. The kinds of services electronic communications can provide have radically changed. And, perhaps most important, the meaning of "local" has changed.

Do very small towns in sparsely settled areas consider themselves



autonomous, as the Sixth Report assumes? Or do they identify with regional groupings of similar communities, or as satellites of larger urban centers? Do suburbanites identify themselves as members of a metropolitan community, of a school district, or of their block? To what extent is geography simply irrelevant to the kinds of group associations which Americans seek, and which our communications system promotes, in this last third of the Twentieth Century? A professional man today, living in a satellite bedroom suburb, may have far more in common with his "community" of colleagues in the central urban area, or even London or Tokyo, than with his next door neighbors.

What distinctive roles are played by different media? Do newspapers have one function, local broadcast stations another, and cable television yet a third? How will this variety of interests be served when these different services are provided to individual homes over a single integrated complex involving, perhaps, cable and satellite systems linked to computers and switching centers? We cannot answer these questions until we admit that they exist. And we cannot do that until we stop looking upon the Sixth Report and Order as a sacred text. Faith in some aspects of the Sixth Report is fading at the Commission, I believe. But its erosion is occuring silently. No explicit confrontation with the issues involved has been forced. As a result, the dead-hand control of ideas no longer appropriate remains powerful and pervasive.

Outdated assumptions can be found in parts of the text of the Second Report and Order of 1966 on policy toward cable television. Ostensibly, the Second Report's decision to blunt the growth of CATV was designed to give the FCC time to plan. This is assuredly a laudable objective.

But, I fear, the Commission has not used the Second Report to plan. It has passed the buck to Congress. It is hoped that we will have a copyright law soon, and that that law will somehow "resolve" the place of cable television in our communications system.

We cannot expect copyright to solve our basic problems for us. And we certainly must not support copyright provisions which would seriously restrict our freedom to design solutions - such as the limitations on program origination by cable systems contained in the copyright bill presently before the Senate. Our present posture, and the Second Report and Order on which it rests, is to be regarded as purely a sometime thing. We must begin now to consider how we will supplant the restrictions of the Second Report with rules designed not to stifle CATV, but to channel its growth along lines responsive to social needs, in harmony with the other means available for serving those needs

Ultimately, television, like any other economic activity, must find its justification in the value of its product. The product of television is programs. Its value lies in the degree to which these programs deliver the full range of information, enlightenment, and entertainment demanded by a civilized and democratic society. If cable television can enhance the value of that product, it is up to the FCC to determine how, and to foster appropriate technical, economic, and regulatory changes.

Conclusion and Some Proposals

Few communications problems have proved more vexing during my first 15 months as an FCC Commissioner than those involving cable television. In these remarks I have attempted to share with you some of my present thinking about the issues that lie before us, and the paths that appear most profitable. Here, by way of conclusion, is a summary of some of the proposals I would offer at this time.

(1) The FCC and the cable industry must undertake immediately an intensified effort to comprehend the present facts and future potential of cable. This effort can be undertaken on a number of fronts:

• gathering, analysis, and publication of relevant data from present cable operators; • a coordinated undertaking of hearings, inquiries, and informal seminars and conferences bringing together the industry, government, academic and research communities;

• the preparation and distribution of contracted or in-house policy papers attempting to analyze the alternatives before us and the consequences of each.

Especially should our research and analysis efforts be directed at the question of how the introduction of cable television into the present system of broadcasting can be used to expand the capacity of the system to serve a wider diversity of programming needs.

(2) Experiments should be designed and carried out to test the economic impact of cable television on local broadcasting stations, especially UHF. They should be designed, with the consultation of the ablest scientific talent available, so as to obtain the maximum amount of relevant information with the least possible cost and disruption of present markets.

(3) A research and development program in cable and alternative technologies should be undertaken to assure the installation of cable systems with capabilities and costs best serving the public interest.

(4) The FCC should do everything within its power to encourage the cable industry's interest in program origination, particularly respecting kinds of programs not now available from networks and local stations.

(5) The Commission should give highest priority to the resolution of its inquiry into ownership patterns now developing in the cable industry and proposals for standards in this area.

Most important, you can use your imagination to seek out new kinds of markets and new sources of program supply for the potential channel capacity of your cables. The best demonstration that a need exists is that someone will pay to have it met. Finding and serving unfilled needs has been your business from the beginning. The job may be a harder one from now on. But it is no less important. And it need be no less profitable.

The guarantee of QUALITY CER-TIFIED construction of every tower has made Utility Tower Company the quality leader in CATV tower manufacturing. Unequalled in stability. Unmatched in performance. Utility CATV towers are better engineered. better built. Perfected, time-tested methods are used by experienced craftsmen to fabricate towers for every CATV application. Every tower is tested and re-tested to insure QUALITY CERTIFICA-TION. Foremost, Utility Tower Company has concern for it's product.

Building CATV towers is serious business with us

So if you're thinking seriously about buying a CATV tower . . . think of Utility . . . the company that is serious about building and erecting for you the finest CATV tower you can buy. Investigate the durability of QUALITY CER-TIFIED TOWERS. Call Utility today.



3200 N.W. 38TH / P.O. BOX 12027 / OKLAHOMA CITY, OKLA. 73112 / (405) WI 6-5551 + EASTERN DIV. / P.O. BOX 163 / MAYFIELD, KY. / (502) CH 7-3642

A Formula for Success In Cable System Operation

By Robert M. Melton, Jr. Cosmos Cablevision Corporation

Cable television is a challenge. This perhaps explains the entry of so many far sighted organizations into its somewhat bewildering, always exciting development. Is there a universal formula for success in the cable television industry? Do the same principles apply in all signal areas, or is the degree of success relative to the market? Why do some systems struggle along while others thrive under apparently similar of circumstances?

Yes, there is a formula! Success and profit will come to any system regardless of size, age and location if the formula is recognized and applied. Simply stated it is:

SHOWMANSHIP + BUSINESS + COMMON SENSE = SUCCESS

Example: During the first year of operation public response to your system was gratifying. In fact, contrary to popular conception, you did not spend a bundle on promotional gimmicks and advertising. You relied on man's natural interest in something new, paid careful attention to billing and credit on the subscriber rolls, and felt sure your good service would sell itself in a TV deprived community. Result: Your have one of the cleanest operations in the industry and also one of the smallest. The initial excitment is gone, the telephone is silent and you are hundreds of customers short of what you projected to be the first plateau. Your system has a severe case of "second year death" that can be cured only by time and an all new promotional effort.

Example: In an effort to capitalize on the high interest of the new fall TV season, your system mounts an intensive promotional effort, utilizing radio, newspaper, and direct mail, coupled with an active direct sales

About The Author

Robert M. Melton, Jr., a native of North Carolina, attended San Antonio College and the University of South Carolina. After four years in military communications with the U. S. Air Force, he spent one year in Customer Engineering with GE X-Ray Corporation; one year self-employed in the radio-TV service business; and four years in electronic distributor sales and management. He is now a branch manager (Cablevision of Sumter, S. C.) with Cosmos Cablevision Corporation, an entity of Cosmos Broadcasting Corporation, and has been affiliated with Cosmos since August of 1965. canvass. The theme is professional. Multimedia execution of the advertising plan is flawless. A rate break and reduced installation charge add emphasis. Sales begin to come in and extra service men handle the connection load. No sloppy customer service allowed. Excitment and enthusiasm builds and 600 new accounts sign on in a 60 day period. The epitome of success? Not quite. Two months later your system is deep in the throes of a disconnect problem. Delinquent accounts are outrageously high and the cost per subscriber of the excellent promotion is still accelerating.

Example: Your office secretary's conversation with a prospective new subscriber this morning chilled the marrow in your bones. It went something like this. "Good morning, Cable TV. Yes, we can put it in today, what time will you be home? Installation charge? Yes, it's \$9.95. Your neighbor got it for \$.99? Last month it was \$4.50 but \$9.95 is the regular price. Oh, next week we will probably have another special. OK, but do call us back . . ." Not only has the indescriminate use of rate reductions reflected a limited application of good common sense, it has put the entire staff on the defensive and customers and prospective customers in the dark. Suddenly you wonder how this reflects in your high disconnect rate . . .

Did either example sound familiar? There are many variations but they all show up as one or more weaknesses in the basic formula. Success is derived when the ingredients showmanship, business, and common sense compliment each other. They are to be applied in *equal parts*.

Practice showmanship every day. This doesn't necessarily mean a full page newspaper layout, a massive direct mail campaign, or a press release. Although advertising and public relations programs are necessary tools, the brand of showmanship in our formula sets the stage for the entire operation. The best kind of showmanship begins with an excellent product and the pride it generates within an organization. Your system never has a "complaint call" only requests for "technical assistance".

When asked into a customer's home to evaluate reception, look upon it as an opportunity to cement relations, sell an additional outlet, or a chance to prompt your customer to endorse cable TV when in the company of a non-subscriber. You can also communicate regularly with the hundreds of subscribers who never call on you with an inexpensive monthly

Top performer on high towers... BIG - CRIP dead-ends

Field-proven on anchor locations of high tower guys, BIG-GRIP deadends are gaining favor among design engineers and contractors for strength, reliability and ease of application. More and more BIG-GRIP dead-ends are used at the top of the tower, as well as at the anchor.

Before you specify any dead-end fitting, top or bottom, why not review the many advantages of BIG-GRIP dead-ends:

- High rated holding strength.
- Quickly applied in the field without special tools.
- Material compatibility of strand and dead-end.
- Long-length gripping . . . no concentrated stresses.
- No strand wasteage.
- Proper application easily checked by visual inspection.
- Uniform application on all guys.
 Modern design BIG-GRIP
- dead-ends look like the strand itself.

Write for complete technical information to PREFORMED LINE PRODUCTS COMPANY, 5349 St. Clair Avenue, Cleveland, Ohio 44103; dial 216/881-4900.

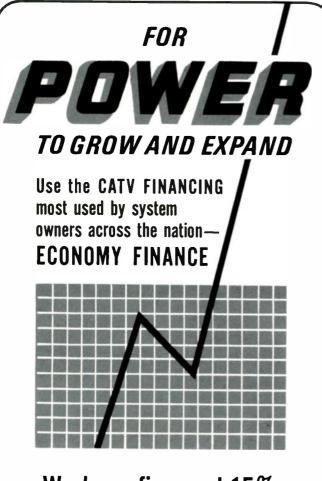
BIG-GRIP, the dead-end with plenty of holding power for big holding jobs. Material Size Rated Holding Strength

Newly acquired Preformed tensile equipment with a testing capability of 600,000 lbs. was used to test BIG-GRIP dead-ends on 37#7 Alumoweld Strand (1.01 dia.) with a rated breaking load of 100,-700 lbs. They held well above this load.

Typical rated strengths of BIG-GRIP dead-ends for some sizes of strand are shown in the table at right.

Material	Size	Rated Holding Strength			
		of BIG-GRIP dead-ends			
Alumoweld	37#7	100,700 lbs.			
Gal. Steel	5/8"	42,400 lbs.			
Gal. Steel	3/4 "	58,300 lbs.			
Gai. Steel	7/8"	79,700 lbs.			
Gal. Steel	1"	104,500 lbs.			





We have financed 15% of all systems in the country

MONEY for acquiring systems

MONEY to purchase new equipment

MONEY for system expansion

MONEY for turnkey construction

Call us collect— area code 317—638-1331. Ask for Gail Oldfather, Harold Ewen or Jim Ackerman.




newsletter mailed at billing time, to say, "thank you and please remain a subscriber."

The most profitable facet of showmanship is personal contact. Stars need publicity to remain stars; and yet many cable systems seem to endorse the "get'em and forget'em" doctrine. Never forget that your service is subject to cancellation every day. You are continually in competition with hundreds of other goods and services, tangible and intangible. You must continually solicit the allegiance of your subscribers.

And what about the non-subscriber? I have heard about scores of excellent promotional efforts that would have been even better had the system involved laid the aformentioned groundwork. Showmanship begins when the manager walks into the office each morning, when the receptionist answers each phone call, and when the service man drives to the farthest customers house to find the TV set unplugged.

Remember that business is profit and loss. Multiply your average monthly rate by your current subscriber roll. It should reflect your deposit, not the deposit you wish you had! Judging the success of your operation by the number of customers rather than the cash you are actually receiving is not an uncommon trap. As cable operators, we work hard every day for one more subscriber but we sometimes fail to remember that "nothing is sold until it is paid for". By all means promote, but be certain that you are promoting a sound business image. Uncover the real cost per new subscriber in your past efforts. Does it pay to bring on 10 new accounts if your failure to establish the true value of your service loses seven of them back for nonpayment or apathy? Don't sell your own service short! Bind showmanship and good business practices together with a strong adhesvie, common sense and you will have created a success formula second to none. Your own common sense will tell you when to promote and when not to; when to reduce your installation fee and when not to; when to expand your system and services and when not to. Rely on it.

Cable TV will continue to be a challenge. We are a young industry, with many rules still to be written. The basic ingredient for a successful industry nationally is a successful system locally. Make the formula work.



Just about every piece of electronic gear made these days seems to be described as "modular". Anything in which one part plugs into another is "of modular construction".

In itself, the idea is a good one. A complex device is built as a number of small sub-assemblies . . . or "modules". The main advantage is in servicing speed and convenience. If the unit develops a fault, the offending portion of the circuit can be quickly and easily replaced with an identical module. The unit goes back into service immediately, and the removed module can be repaired later.

Getting around to CATV amplifiers (as you knew we would) some designers have made almost the entire workings of their amplifier as one so-called "module', which simply plugs into the waterproof housing. Others have created modules in various-sized little metal boxes which fit together inside the housing.

Donn Nelson and his talented team of design engineers burned gallons of midnight oil developing a truly modular amplifier to bear the name "CASCADE".

bear the name "CASCADE". They started by designing solid-state amplifiers with a unique thermistor - controlled Temperature Compensation system. Determined to build the best, they cut no corners, and came up with six different "computer card" modules.



Obviously, these modules, in various combinations, would serve in any trunk line application. The brain-bursting part of the job was the design of an interconnecting system that would let you program the function of the unit by simply plugging in the appropriate boards.

#4 is a Low-Gcin Preamclifier

CASCADE ELECTRONICS LTD., PORT MOODY, B.C.

#5 is a Power Supply module.

#6 is a Termination board.

We call it a "C" (or chassis) board. It will accept three of the modules, and become a trunk. bridger, or combination amplifier.

Here's how to do it: Start by plugging a Power Supply module in the middle slot . . . like this:



To make a Trunk Amplifier, add a Trunk Amplifier board in the upper slot, and a Termination board in the lower position.



You now have a Trunk Amplifier. continued



The engineers ordered more oil, and designed this beauty:

TEAR OUT

continued

If you want a High-Gain Bridger, put a Bridger board in the lower position, and a High-Gain Preamp board in the upper.



Or, if a Low-Gain Bridger will do the trick, just use a Low - Gain Preamp module in the upper slot.

You want a Trunk Amplifier and a Bridger Amplifier? OK. Put a Trunk module in the top, and a Bridger module in the bottom. Your combination amplifier will look like this:



Whatever function you program for, the boards and their chassis all fit this compact, weatherproof, cast-aluminum housing.




This is CASCADE'S idea of "modular": interchangeable, replaceable. flexible. It also means less down-time, less overtime for the maintenance crew, and fewer phone calls from subscribers.

With CASCADE modular amplifiers, you and your system are always ready to take advantage of the latest technology, and you can always redesign your system without obsolesence. For example, these same Trunk and Bridger modules can readily be aligned for low-bandonly operation at full gain. Later, if you wish, they can be realigned to 12-channel specifications. To go all the way to twenty channels, just replace them with CASCADE 20-Channel modules. The choice is yours . . and you can always change

your mind later. Aren't you glad you use CAS-CADE? Don't we wish everyone did?





SPECIFICATIONS:

-	Тор	Maximum		Tap Response	Retur	n Loss	Min.	Minimum
MODEL ± 1db Top Slope	Top Slope*	Loss (Mox)	Ripple (Max)†	In	Out	Тар	Directivity	
CEDW-1/8	8db	.5db	ldb	.50db	20	20	12	16db
CEDW-1/12	12db	.5db	.5db	.50db	22	22	16	18db
CEDW-1/16	16db	.5db	.5db	.50db	22	22	18	18db
CEDW-1/20	20db	.5db	.5db	.50db	22	22	18	16db
CEDW-1/24	24db	.5db	.5db	.50db	22	22	20	16db
CEDW-1/28	28db	ldb	.5db	.50db	22	22	20	16db

Linear relationship between Ch. 2 and Ch. 13 levels,

Maximum peak to valley deviation over bandwidth 40-250 MHz.

CALL YOUR NEARBY CASCADE MAN

EAST: Dick Yearick, Sales Manager	WEST: Jon Westfield, Sales Manager			
2395 State Street	1085 Emerald Street			
Harrisburg, Pa. (717) 232-4111	Broomfield, Colo. (303) 466-0911			
₩. Опeonta, N.Y. Phil Colone	Tacoma, Wash. Joe Derocher			
(607) 432-4743	(206) 795-0396			
Decatur, Ala. Mason Hamilton (205) 353:7400	Rohnert Park, Cal. Tom Goodall (707) 795-3151			
	Orange, Cal. Steve Richey (714) 541-2345			
WAREHOUSE: 2395 State Street,	WAREHOUSE: 244 South A Street			
Harrisburg, Pa.	Santa Rose, Calif. 95401			
IN CANADA: Fred Weish Antenna Systems				

90 Beaubien Street W., Phone 276 6363

Montreal, Ouebec

LTHOD N CANADA

5594 Cambie Street, Phone 321-2621 Vancouver, B.C.

CEDW-1 directional coupler WALL PLATE

Be a hero! Free your apartment, motel and institutional subscribers from cable reflection ghosts, pilot carrier beats and local oscillator interference from nearby TV sets.

Now you can save time, save money, and reduce subscriber complaints with this new CASCADE Wallplate Coupler. It incorporates a true transformer-type directional coupler with a high degree of isolation and directivity, accurate 75-ohm impedence matching, and flat frequency response. Unusually low insertion losses mean longer runs and fewer amplifiers.

Installation is quick and neat. The CEDW-1 mounts in a regular outlet box with room to spare, and accepts standard F59 fittings for input, output and tap connections. Rugged and reliable, it features circuitry on a rigidly-mounted glass-epoxy board.

As more and more cliff-dwellers switch to color sets, their tolerance to ghosts and beats goes down. Keep them happy with this high-performance coupler. It's new from CASCADE research! Price \$6.50.

Three Roads to Liquidity for Cable System Operators

Outright Sale

When a business expands very rapidly and cannot be financed internally its sale is often advisable. When the owner of a business advances in age certain events can take place that make it advisable to sell. Estate planning can also dictate the conversion of all or part of an owner's interest in a closely held business to cash or marketable securities.

How to value the business? A business with a poor earnings record is best valued on the basis of its assets and competitive worth. One with substantial and growing earnings can be priced on a ratio of earnings to asking price.

The formulation of a basis for a price vs. earnings ratio should not be left to chance or guess. A comparative study must be developed to assure the best results. Industry study, comparative analysis, profit ratios and projections should be presented in an attractive and authoritative form.

How to sell? Most large companies today want to pay cash for smaller concerns that they acquire. Many variations of a cash transaction can be developed upon the price vs. actual physical assets and the seller's tax position. Sales are made at a round figure payable in all cash immediately. cash equal to book value with the balance related to earnings, a mortgage for the plant value repayable out of earnings, cash and convertible debentures of the buyer and even a sale of the complete business with a leaseback.

Price can depend upon terms. Generally a business in existence for a period of years and solidly intrenched in its community will bring ten times earnings. Management and depth of management becomes a factor and where a single

By Horace I. Poole President, Term Capital for Business, Inc.

personality has been responsible for the operation of the business.

The Merger Route

Many CATV owners will be attracted to this "tax free" exchange method of selling their business. Through merger with a public company and the exchange of shares they attain liquidity and at times a greater "quoted" value than they would be selling for cash.

Further, they pay no tax until they sell their shares: receive dividends from earnings coming from more diversified sources: and associate themselves with officers and directors whose experience and capabilities broaden the personal and business life of a seller.

Why do companies which are already successful choose to merge? In the last analysis they do it to increase their own earnings per share. If their stock is selling at ten times earnings their objective is, aside from special situation, to acquire by merger a company for eight times earnings.

Going Public Stock

Where there is need for additional capital to expand a profitable CATV operation. the sale of stock should always be considered. Owners like to be public: to have their stock listed on an exchange or publicly traded is a source of pride. In cases where earnings are large enough to command respect, going public through the sale of shares for the account of the business and the sale of part of the owner's holdings may be desirable. Among the factors to consider in making a decision on this matter are:

(1) Type of financing best suited to the company.

(2) Value or penalty for having an open market for the stock.

(3) Possible profit or loss based

on what the stock would sell for after the offering.

Factors involved in an underwriting:

(1) What type of underwriter can be obtained for the offering?

(2) What are the costs of registration likely to be?

(3) What price can be obtained for the stock in relation to estimated value?

(4) How long will it take to go through registration?

(5) What procedure is followed in preparing a registration statement?

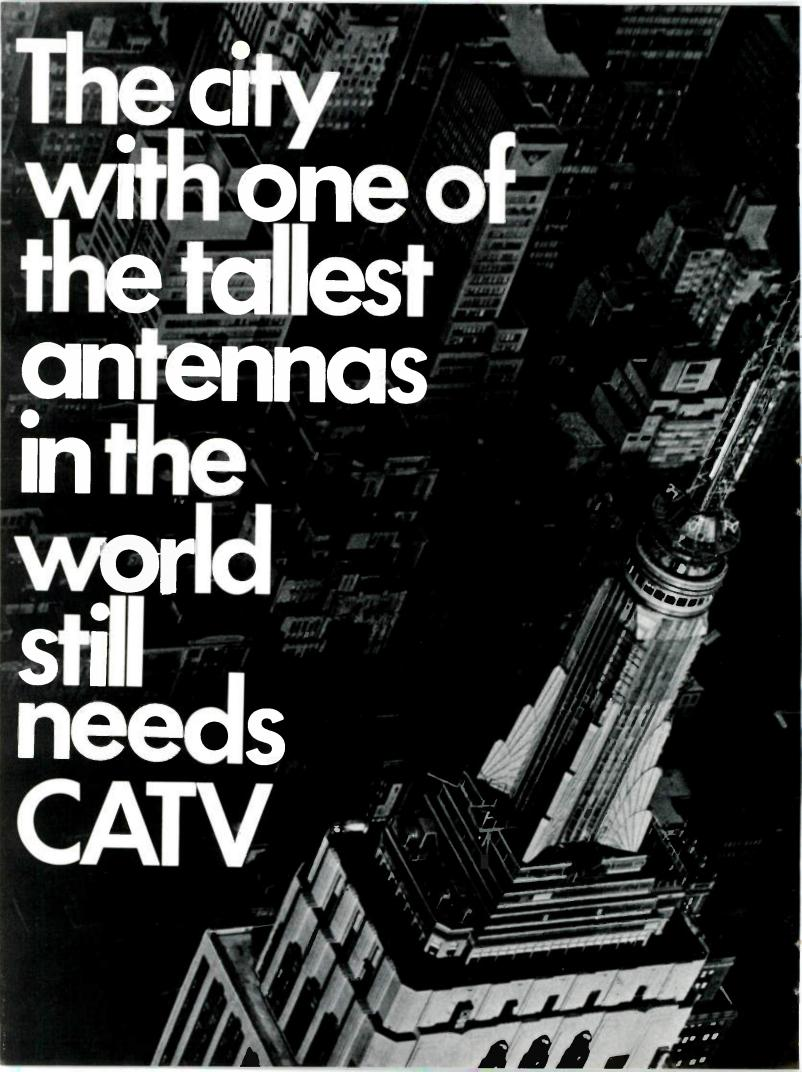
(6) Do the principal shareholders wish to sell part of their holdings?

Requirements of the Underwriter

The underwriter will want to see your company in a strong position in the industry. He will want to see an industry that has favorable future prospects. The underwriter will want to see a company with a growth of sales and earnings that compare favorably with the rest of the industry, a company whose development program is progressive.

Approach to the Market

The businessman, large or small. usually goes through a period of frustration when he ventures alone into the capital market. Wall Street is a complex mechanism which includes many different kinds of underwriters. The seeker of capital who comes unprepared and poorly introduced seldom achieves the connection most favorable to his cause. Establishing contact with the right source of funds often requires the engagement of financial counsel whose connections can be used to great advantage. The formulation of a favorable design of capital structure is a must, and each case requires a tailor-made structure. []



Both systems under construction use Alumifoam[®]

You'd think New York could get ample TV signal coverage from the top of the Empire State building—or the new and higher Trade Tower coming up. But a lot of apartment dwellers lodged in canyons between steel and aluminum skyscrapers wouldn't agree.

That's why TelePrompTer and Manhattan Cable TV are tunneling their cable under city streets and avenues, installing the CATV systems that will bring ghost-free, non-fading, clearchannel color and black and white reception to families that want it.

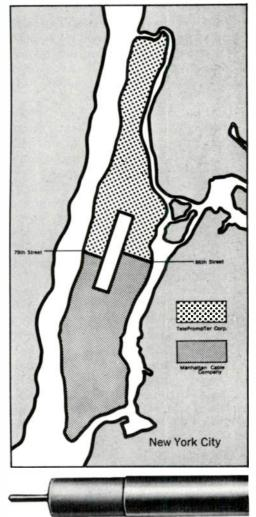
We'd like to point out that both of these franchise owners are using Alumifoam® Cable—the trade name for our seamless aluminum tube sheathed coaxial cable. And they give us potent reasons for their choice. The performance of Alumifoam is unsurpassed. A consistent 30db return loss is guaranteed, and it averages better than that. The aluminum sheath eliminates outside interference. Long life is assured because of seamless tube construction. There is no internal ridge to create a path for the longitudinal transmission of water or water vapor. Color signals are carried without degradation. Manhattan Cable has attested to the quality of the cable, based on shipments to them of up to 60,000 feet per week.

Another thing, as TelePrompTer points out—the cable is not limited in its usage to merely 12 channels, but is capable of many additional channels that they plan eventually to carry.

It's this kind of performance that's convincing more and more CATV companies to maintain the quality of their signal from reception to home set—with Times Atumifoam CATV cable.

Even in New York.





ALUMIFOAM®-New low loss trunkline

Reaching the Housewife with Subscriber Promotion Campaigns

By E. K. Ganley

Many housewives are remarkably immune to any type of sales techniques, whether by mail, in person, or on the telephone. This is, of course, due to the fact that most of today's advertising is aimed at the woman buyer.

Women are much like cats. You coax, and flatter, and sooner or later entice her to buy. She wants to feel as though you want her to buy because you like her and want to please her, not because you feel she needs the product.

She needs a really good reason to get on the cable. Vague claims of better reception are not enough. Like most men's promises (lower taxes, or mink stoles, as an example) women distrust them. Something concrete, with tangible rewards, is needed to persuade her. She'll be getting two. three, four extra channels? That sounds pretty good, because she's been wanting to see that new program on Channel 12 that her best friend on the other side of town has been raving about. But still, she thinks, she hasn't enough time anyway for her housework. How will she ever manage to squeeze in more daytime programs? You must offer her something she thinks she can't afford to miss; a giveaway program on the time/weather channel, for instance, with a free pair of nylons every hour. Or a five dollar bill. Or and better still -a bag of groceries.

But what you have to realize, when you aim your sales at women, is that you are selling a vague idea. Most women have only the barest inkling what cable television is; like automobile engines and electronics in general, the mechanics of cable TV are one of those mysteries that belong to a man's never-never land of wires and thingamabobs and doohickeys. How can you expect a wife who can't even find the circuit box, much less change a fuse, to grasp amplifiers, house drops, or microwave? You have to explain it in her terms, and at the same time get her to "adopt" it. If she takes it to her heart, like little league baseball or the Cancer Drive, you will have won her loyalty forever, plus her business.

What is in reality a group selling project can be disguised as a Ladies Day at the cable office. Send personalized invitations to a relatively small group of housewives in one area — perhaps a certain city block. But here there are dangers — chief among which is The Enemy. Where one lives, they have friends; they also have enemies. The best insurance for a flop is the blithe statement, "Everyone on your block has been invited." This smacks of the shotgun approach, and makes it appear it doesn't really matter whether you show up at all (if, after all, everyone *else* has been invited.) Give Mrs. Doe the impression that her attendance is of the greatest importance; that you personally will look for her to be there; and that she was selected personally, not at random. Better by far to say, "Several selected women in your area . . ."

On the day of the event provide a free babysitter in a good big sturdy room, and punch and cookies in another. Present a layman's explanation of how cable TV works, and show them the kind of color reception they can get, on the demonstration set. Offer a door prize — three months of free cable, for instance. Let them ooh and aah and be duly impressed by your incomprehensible electronic doodads.

A woman's primary motivation is a desire to be needed. Fulfill it. Ask their advice. Tell the group you're considering a contest for women on one of your spare channels, but can't decide which of two or three choices would be most popular. What would they watch, if it were up to them? Besides finding out which they prefer, you have also flattered them, and engendered enthusiasm for the projected contest. There's no better mode of advertising than an enthusiastic woman, and you'll be surprised how many contacts a woman has.

For a nominal expense, plus three or four hours of your time, you will have made as many as thirty supporters who will regale their husbands with cable over the dinner table. They have seen what good reception cable gives, and poor hubby will hear about it all evening long, while he adjusts and readjusts the set. Chances are good that by the next afternoon you will have received a large percentage as customers.

A particularly good prime contact source could be the woman who sells cosmetics, part time, door-todoor. She does not have customers, as such, but friends — women with whom she is familiar, and sees about every three weeks. What better ready-made house to house representative could a CATV system manager ask for? Here is a sales trained individual who is a lifelong expert at women's psychology. She needn't actually sell cable hookups, either; supply her family with free service, so that she may become sufficiently impressed about your product, and pay her \$15 a month to give one of your leaflets to each customer. Thus the woman of the house is not really being "sold" something; rather, she was "tipped off" by a "good friend."

Telephone sales are really a sticky wicket. Nothing arouses a housewife's fighting instinct faster than to have a squirming baby in one hand, a toddler clinging to her knees, a pot of stew boiling over on the stove, and a salesman giving her a fast-paced pitch over the phone. Or you may get her out of the tub — in which case you had best just pack up and sneak quietly out of town.

One authority claims you must call in the morning, once she has the children packed off to school, kissed her husband goodbye, and is sitting there in her picture book kitchen sipping coffee. If the truth were known, she is probably down on her hands and knees mopping up the raw egg she dropped during breakfast. or nursing injured feelings from the jibes she received over her coffee. Or just possibly, only that minute, got the colicky baby to sleep.

Direct mail sales techniques are probably among the most effective; which is to say, from the customer's aspect, the best of a bad thing. It helps, when possible, to personalize the addresses. Mailers sent to "occupant" are begging to be filed in the wastebasket. A standard joke with mothers is, "Junk mail? Oh, the kids love it."

Free samples are always welcome, naturally. But it has been found rather difficult to send a sample of cable service through the mail. Of course, a free trial period is a highly effective method of achieving just that. And it has the added benefit of being one of the most attractive sales techniques ever, to the female of the species. "Something for nothing," she thinks. So she takes it now, without the slightest intention of becoming a paying customer. But, come judgement day, and the time to take away those extra channels, to break away from that rapidly-becoming-a-favorite program . . . the moment of truth . . . and she exercises her woman's prerogative. She changes her mind. You have made a sale on the basis of the familiarity syndrome: it's "hers" now, even if she doesn't own it, and she'll pay for it before she'll give it back.

As to that other well-touted medium, radio: there is nothing nearly so exhausting to someone who listens a good part of the day (as a large percentage of women do) as the incessant pounding of a given commercial. The first time, it is interesting. The second time, you pick up the details of this fantastic offer. The third time the offer is not so fantastic. The fourth time it's irritating and the fifth time — if the radio is still on — it's infuriating. Instead of being a shot in the arm for your business, it turns out to be a shot in the head.

Through many years of practice in hunting bargains, careful shopping, comparing prices and package sizes. the average modern housewife has become a pretty shrewd buyer, no matter what Congress has to say. She disposes, one way or another, of a great part of her husband's paycheck, and she wants to get the best product for her money. Thus, she is wary of all advertising. She has been bombarded from all sides by bright red packages, sparkly cellophane wrappings, "new, improved, better-than-ever claims." She supports an army of Madison Avenue soothsavers. Bigger and better products appear on the shelves every year, springing up like mushrooms in a damp forest, and all clamoring for her attention. Don't put yourself in the same league. Treat the ladies gently, with consideration, and you'll most likely have a staunch ally when it comes time to persuade her husband to part with some cash.

NOW 2 WESTERN SALES CENTERS TO BETTER SERVE YOU



For 15 years CATV EQUIPMENT COMPANY has been the **experienced** CATV supplier of the West. Always offering a complete variety of equipment for every system requirement ... specializing in getting orders to you fast.

Now CATV EQUIPMENT COMPANY has two onestop equipment headquarters ... "better service for the CATV industry." Regardless of needs, we'll recommend and supply you, using our 15 years of successful business experience as guidelines ... and we'll do it at reasonable prices.





1422 – 34th Avenue Seattle, Wash. 98122 Phone (206) 325-6662 (24 hr. Ans. Service) 150 Mitchell Blvd. San Rafael, Calif. 94903 Phone (415) 479-5910

CATV System Construction

Bonita, Fla. – Southwest Florida Cable TV Inc. has received a final go-ahead from the FAA to erect a 720foot tower in Bonita.

Marianna, Fla. – H & B Communications of Beverly Hills, Calif. has posted a \$100,000 performance bond, according to city officials, to insure completion of the Marianna system within eight months. According to the bond agreement, applications must be filed with the FCC and FAA within 60 days and service must be in operation six months after the date of the applications.

Punta Gorda, Fla. – Crews are working on a barge to lay a cable under the Peace River from Charlotte Harbor to Punta Gorda, Fla. Gulf Coast Teleception, which has its headquarters in Port Charlotte, estimates that the work of getting the system across the river will require 30 to 45 days.

Sullivan, Ind. - Cable television serv-

ice is ready for Sullivan residents, according to a recent announcement, and it is presumed that service will be available to residents of nearby Linton in the near future.

New Iberia, La. — An extension of 45 miles is being made on the New Iberia system, recently acquired by Entron, Inc. The new plant has a potential of 4,800 subscribers, bringing the total system potential to 6,600. Plant miles will total 65 after the extension is completed.

Eveleth, Minn. – Construction of a 400-foot tower in Eveleth was started early in September. Carl Bloomquist and James Parise are president and vice-president respectively. Hook-up of customers is planned to start in December.

Rockingham, N.C. — The Jefferson-Carolina, Corp. which owns the local franchise, has been acquiring property easements and has contracted with Queen City Construction Co. of Charlotte for the necessary work, according to M. H. Crocker, president.

New York City, N. Y. – Cable television will soon become operable in sections of Manhattan served by the TelePrompTer Manhattan CATV Corp.

Hines, Oregon — Final installation has been completed on the new plant in the Hines and Burns, Oregon area. The new system replaces the original cables installed 11 years ago.

Greensburg, Pa. – Mel Goldberg, owner of Cable Vision, Inc. of Greensburg has promised residents that they will have the system in operation by January of 1968.

Marion, S. C. – Construction of the Marion, S. C., cablevision system was scheduled for completion during the month of September. Gregory Electric Company in Columbia has been responsible for construction of the distribution system.

Parsons, Tenn. — The construction of a cable television system in Parsons began recently, according to Larry Odle, president of Tennessee Telephone Company. Odle stated that all details of the program had been worked out and service was scheduled to begin by November 1st of this year.

Charleston, W. Va. — Capitol Cablevision Corp. has awarded Ameco, Inc. a contract to build 306.4 miles of CATV system in the Charleston metropolitan area, population 85,000. Subscriber potential is estimated at 27,000.



For perfect color transmission from your head-end modulators, you can now check the over-all alignment of the video amplifiers, modulated stage, and RF amplifiers — under their normal operating conditions — without even removing the covers! (The same method used by the broadcasters.) The TS-100B Sideband Analyzer tunes to all channels for system flexibility. Price: \$1250.00

Write today for free literature and an 8-page paper that will tell you why this unit is a must for any modern CATV system.

Look to DYNAIR for a solution to your CATV head-end problems. We have set the pace in modulator design for years. Our solid-state equipment is field-proven; no need to settle for second best. Provide the quality pictures your viewers demand: go first class...go solid-state DYNAIR!


Provide broadcast-quality signals with a solid-state modulator that approximates FCC specifications. The DYNA-MOD, triedand-proven standard from a company with over 2000 modulators in the field, will provide interference-free pictures in a full 12-channel system — with clear, crisp color! Requires only 3½ inches of rack space and 9 watts of power. Price; \$850.00



DYNAIR ELECTRONICS, INC. . 6360 FEDERAL BLVD., SAN DIEGO, CALIFORNIA . (714) 582-9211

NOVEMBER, 1967

CATV TECHNICIAN





- The Search for CATV Technical Standards
- CATV Product Review

Technicians Kevin Gossman and Thomas Tolstad are shown checking head-end gear on American Cablevision's Rochester, Minnesota system. (Photo courtesy Rochester Post-Bulletin.)

NEW FROM VIKOa ...

CATV CONSTRUCTION ACCESSORIES



400 Ninth Street, Hoboken, New Jersey 07030 N.Y.: (212) 943-5793 • N.J.: (201) 656-2020 • Wire WU: WUX-JHB, Hoboken, N.J.

Signal Propagation Theory For Cable System Technicians

By T. D. Smith Manager, Antenna & Microwave Products Scientific-Atlanta, Inc.

Cable technicians need a knowledge of the propagation of television signals when performing signal surveys, locating head-end sites, determing sources of interfering signals, and in the designing or specifying of antenna arrays. The purpose of this article is to review basic propagation theory with the hope it will provide better understanding of the propagation of television signals. First, this article defines and discusses the various regions of propagation. Second, the propagation medium and its influence on signals levels is discussed.

Regions of Propagation

For convenience, the distance from the transmitting antenna is divided into several regions; the boundaries of the regions cannot be sharply defined. The names given to the various regions denote some pertinent property of each region.

The region immediately next to the transmitting antenna is known as the "line-of-sight" region. This region extends out to radio horizon. The distance from the transmitting antenna to the radio horizon is given by the formula:

$$D = \sqrt{2h_T}$$

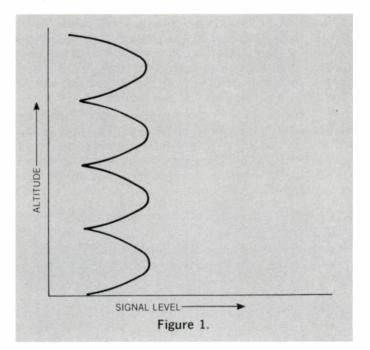
where D is the distance to horizon in miles and h_T is the height of the transmitting antenna in feet. The radio horizon is assumed to be on the ground, if the earth is a relatively smooth sphere. Any obstruction along any given path must be taken into consideration.

If the receiving antenna is also elevated, the maximum line-of-sight is given by the formula:

$$D = \sqrt{2h_{T}} + \sqrt{2h_{R}}$$

where h_{R} is the height of the receiving antenna in feet.

If the propogation path in the line-of-sight region is sufficiently free from objects that might absorb or reflect radio energy, this region can be further subdivided into a region known as "free space." The freespace region is seldom realized, because of the presence of the earth's surface. Briefly, the usual condition is such that one wave travels directly from the transmitter to the receiver. A second wave from the same transmitting antenna strikes the ground between the two antennas and then is reflected to the receiving antenna. In this instance, the ground acts as partial reflector and as partial absorber. The ground-reflected wave has traveled farther, therefore the phases of the



two waves at the receiving antenna are different. The result of this phase difference is an oscillatory signal level whose amplitude and frequency vary with respect to the height and distance from the transmitting antenna. As the energies of these two paths unite in phase, the resultant is a maximum. As they unite out of phase, the resultant is a minimum. A typical plot of signal level of height for "line-of-sight" conditions is shown in Figure One.

The space beyond the line-of-sight region is known as the "beyond-the-horizon" region. This region is shadowed from direct rays by the curvature of the earth, or other obstruction. Beyond-the-horizon region is subdivided into the diffraction region and scatter region.

The diffraction region lies adjacent to and below the radio horizon. This is the region in which most CATV towers are constructed. Energy reaching this region must be bent or reflected by some process. One such process is diffraction, which is a fundamental property of wave motion. Sharp shadows, such as would be created by a beam of light striking a solid object, are not created when RF waves encounter large obstructions. Reception is possible behind the obstruction for a short distance, but there is a shadow which is somewhat fuzzy and there is a gradual transition in signal level, rather than a sharp transition as there is in very short wavelengths such as light. While diffraction does make transmission beyond the line-of-sight possible. it introduces large losses. In the diffraction region the mean field strength decreases approximately exponentially with distance; while the mean field strength increases exponentially with antenna height.

In the past, diffraction was considered the only mechanism whereby VHF and UHF energy was supplied beyond the horizon. However, during World War II and into the late Forties. other mechanisms were discovered. One of these mechanisms is known as "tropospheric scatter." Tropospheric scatter is caused by random irregularities of the dielectric constant of the atmosphere, or "blobs."

These blobs are always present and cause faint signals to be reflected to the ground. The reflections fall well beyond the horizon in much the same way that the overhead light beam of a searchlight can be seen from the ground, or the lights of a distant city can be seen as a glow from beyond the horizon.

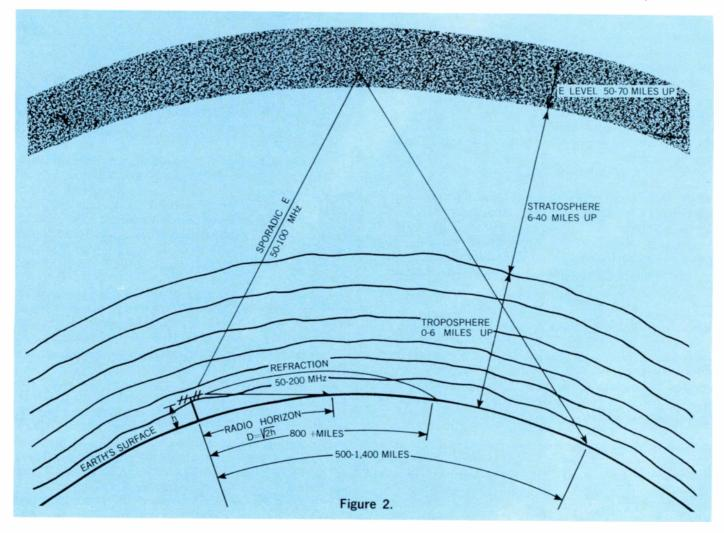
It should be noted that two types of signal fading are encountered in scatter propagation. The first is the rapid fade caused by multi-path transmission in the atmosphere. The multi-path condition is caused when a signal is reflected from many blobs which are random in location and have random motions. The received signal is the sum of these random reflected signals. The received signal may change from maximum to minimum and back to maximum in a matter of seconds. Fast multi-path fading tends to reduce the allowable bandwidth to less than five MHz. This reduction in bandwidth is caused by the time delay associated with the different paths.

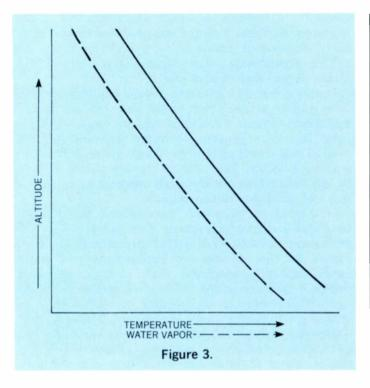
The second type of fading encountered in scatter propagation is slower. It has a period of hours, or even days. These slow changes in signal level result from a combination of variations in atmospheric refraction from day to night and of humidity and temperature changes along the scatter path.

There is one other important mechanism by which waves are propagated beyond-the-horizon. Waves can be propagated by reflections from a portion of the ionosphere known as the "Sporadic-E" layer. Occasionally, clouds of very high ionization are found in the region of the E-layer. The effects of these clouds are quite well known — their cause, however, is still subject to speculation. Sporadic-E skip distances vary from a minimum of 500 miles to a maximum of about 1,400 miles for a single hop.

The Propagation Medium

For purposes of discussion, the atmosphere is divided into various layers or regions; these are troposphere, stratosphere, and ionosphere as shown in Figure 2. The

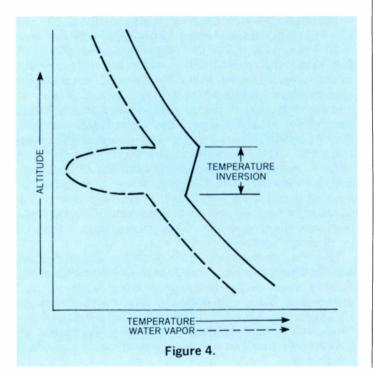





portion of the earth's atmosphere extending from sea level to a height of about six miles is the troposphere, or weather layer. This is the region of winds, storms, and rain. The temperature of the troposphere decreases about 20° F per mile of increasing altitude and reaches a minimum value near 58° F at the upper limit of the region. Meteorological changes in this part of the atmosphere are responsible for many variations in the received signal levels.

Directly above the troposphere is the stratosphere, or constant-temperature zone. The stratosphere extends to a height of about 40 miles. This region has little effect upon UHF propagation.

The E-layer of the ionosphere is located 50-70 miles



Clean, quality towers



We've tooled up to supply the microwave industry with towers that will meet the most rigid specifications. Not ordinary towers, but towers that give these important extras: quality and clean design.

What does Microflect quality mean? It means that we have gone to the extreme in design and manufacture of a superior tower line that not only has required microwave rigidity, but also shows the mark of craftsmanship. Every weldment is checked and re-checked. Quality control is carried through to the last piece of galvanized steel and hardware. We're real fussy. We've found it pays to be that way.

Now . . . about the clean design. Tubular legs and diagonals make our towers much less subject to surface loading. They're clean right down to the anchor bolts. Tubular steel and forged flanges are welded semi-automatically in specially designed jigs. This is your assurance of perfect alignment after erection.

We've also taken the "horse work" out of specifying by standardizing models up to 170 feet. Sure, we make them taller, but we'd like to custom design the high ones. As far as we're concerned, special problems need special attention and definition.



3575 25th St. S.E. * SALEM, OREGON 97302 * AC 503 363-9267

reduce interference

with the Telson PTFE Low Noise Preamplifier



When you want to eliminate interference . . . start at the top. Install Telson Low-Noise Pre-Amplifiers and put a stop to this problem.

The field effect transistors in this unit have inherent freedom from cross modulation. Result? Performance of the Telson Low-Noise Pre-Amp is remarkable in reducing adjacent channel interference.

- Gain: 18 dB minimum Noise figure: 4 dB typical
- Power requirement: 20-32v AC line powered
- Rugged, extruded aluminum package
- Price: PTFE*___/28 ... \$125.00. (*specify channel)

Order your Telson Pre-Amps today. They are designed for your specific channel requirements at an affordable price.

Other Outstanding Telson Products

• FM CHANNEL GOVERNOR - model FMG and FMGD, unequalled in providing excellent FM service

• TV CHANNEL GOVERNOR - model TVG, new solid state, crystal controlled, hetrodyne type, head-end control unit

• FILTERS - modern network or image parameter filters, to your specifications

order direct from . . .

TELE-SIGNAL ELECTRONICS LTD.



1915 Stainsburg Avenue • Vancover 12, B.C. Phone: (604) 876-6213 or (604) 876-3711 above the surface of the earth. Bombardment of this region by radiation from the sun produces ionized molecules. Sometimes clouds of very high ionization are sufficiently dense to reflect signals in the 50-100-MHz range, as was discussed above.

In free space, or a vacuum, a wave expands outward from its source. Each part of the wave travels along a radial line and has a constant velocity equal to that of light. In a homogeneous, isotropic dielectric medium, a wave will travel as it does in free space, but with a reduced velocity. The ratio of the free space velocity to the velocity in the dielectric medium is called the index of refraction of the medium.

In a windless "standard" atmosphere, the temperature and water-vapor content decrease steadily with increasing altitude. This normal gradient is shown in Figure 3. This decrease in temperature and watervapor content, associated with altitude increases, causes a decrease in the index of refraction with altitude. This results in the velocity of transmission increasing with height above the ground, and as a result the wave is bent or refracted toward the earth. As long as the change in dielectric constant is linear with height, the net effect of refraction is the same as if the wave continued to travel in a straight line, but over an earth whose radius is 4/3 (1.33) times the true radius.

Most technicians have noticed that signal strengths are higher in the evening and early morning than during mid-afternoon. This phenomenon is caused by the following conditions: as the sun goes down, air immediately adjacent to the earth cools rapidly, while the air at higher altitudes cools much more slowly. This causes the dielectric constant of the air near the earth to increase, thus creating a greater change in dielectric constant with altitude. With this increasing dielectric gradient, the effective earth radius increases. In the early morning hours, the sun warms the air at higher altitudes before the air adjacent to the earth is warmed. Consequently, the effective earth radius is again larger than 1.33 times the true radius.

When the dielectric constant decreases about 10^7 per foot of height (in the standard atmosphere the decrease is 10⁻⁸ per foot), it has the effect of making the earth flat. Under such a condition, a wave that starts parallel to will remain parallel. When the dielectric constant decreases more rapidly than 10⁻⁷ per foot of height, as shown in Figure 4, radio waves that are radiated parallel to, or at an angle above, the earth's surface, may be bent downward sufficiently to be reflected from the earth. After reflection, the wave is again bent toward the earth as it passes through the atmosphere, and the resulting path of a typical wave is similar to the path of a bouncing tennis ball. The radio energy appears to be trapped in a duct or waveguide between the earth and the troposphere. This phenomenon is referred to as either trapping or ducting.

How can one determine on a given day whether or not standard propagation conditions exist? Unfortunately, this is very difficult to determine from normal meteorological data published by local weather bureaus. However, the following meteorological conditions are conducive to non-standard or trapping conditions, although they may not necessarily produce non-standard conditions.

- 1. A barometric high
- 2. Calm or light winds
- 3. Clear skies
- 4. Nocturnal cooling of ground with clear skies
- 5. Flow of warm dry air over colder air producing a temperature inversion

The following conditions are conducive to standard propagation conditions:

- 1. Barometric low
- 2. Strong winds
- 3. Overcast skies

Conclusions

A detailed study of propagation theory allows one to draw the following conclusions about the propagation of TV signals.

Over propagation paths where the earth can be considered a relatively smooth sphere, and at times of near standard atmosphere or known atmospheric conditions, signal levels can be calculated with good accuracy by the method described in National Bureau of Standards Technical Note 101, Revised May 1, 1966, entitled Transmission Loss Predictions for Tropospheric Communication Circuits. Over mountainous paths, it is usually necessary to resort to actual on site signallevel measurements, because calculations which take into account the effect of rough terrain are complicated.

When signal surveys are being made, the survey should be conducted over a sufficient length of time to allow for the possibility of non-standard propagation conditions that can exist for one or more days. Otherwise, erroneous or misleading data would be obtained.

Sporadic-E can cause severe co-channel interference on Channels 2-6 only. Instances of the E-layer being sufficiently dense to reflect signals of frequencies higher than 100 MHz have not been confirmed. Consequently, Sporadic-E cannot account for severe co-channel interference on Channels 7-13. In order to have interference via Sporadic-E, the interfering stations must be a minimum of 500 miles away. As a consequence, the cochannel beat can be either 20 kHz, 10 kHz, or 0. Sporadic-E occurs most often in the spring and fall. While Sporadic-E can occur anytime during the day, it occurs most often in the late afternoon. Little, if anything, can be done in the selection of a head-end site. or receiving antenna array design, to minimize Sporadic-E interference.

Most co-channel interference of a prolonged and constant nature on Channels 2-6, and all co-channel interference on Channels 7-13, is caused by propagation through the troposphere. This type of co-channel interference will usually occur from stations within 200-300 miles of the receiving antenna. In most cases, there will be a 10- or 20-KHz beat associated with the interference, and on rare occasions a 0 beat. Proper design of the receiving antenna array and selection of the headend equipment will minimize this type of co-channel interference.

With a thorough understanding of propagation theory, and a knowledge of its influence on the level of received signals, a technician can better determine which channels can be received with reliable, highquality pictures.



WITH TUCKER SNO-CAT

GUARANTEE UNINTERRUPTED **HEAD-END WINTER** MAINTENANCE

Snow problems? Guarantee uninterrupted head-end winter maintenance with Tucker SNO-CAT - the SUREST-FOOTED snow vehicle ever manufactured. Tough! Specially designed for steep climbs and rough country. Travels over all types of snow. Rugged construction gives trouble-free access to isolated head-ends. Job-proved by CATV systems and microwave systems across the nation. Provide your maintenance crews with dependable, economical, winter-long transportation with Tucker SNO-CAT the reliable way to service your system.

DEALERS

D. R. SHANNON COMPANY, 1352 Rainier Ave. So, Seattle, Wash. (Wash., Northern Idaho, and Alaska)

BREBNER SUPPLY CO., P.O. Box 2447, Green Bay, Wisc .; and P.O. Box 657, Marquette, Mich. (Wisc., Mich. & Minn.) / lingwood, Ont., Canada

ED GIL CORPORATION, P.O. Box 791, Tuxedo, N.Y.; RFD #2, Ludlow, Vt. (New England States & N.J., Md., No. Carolina, Tenn., West Va., Va. & Eastern Canada)

Available in Central Canada through CANADIAN LIFT SERVICE, 99 Pine Street, Col-

Write For Free Brochure Or Demonstration Western United States



CATV Technical Standards

By Archer S. Taylor

When I was first exposed to the idea of a "Glossary of CATV Terms" I found myself a little impatient. Why work out definitions for gain, level, tilt, output and so on? We all know what they are, so why waste time trying to explain them to each other when there are so many more important things that need doing?

But hold on! Would you believe a difference between "tilt" and "slope"? Or do you use these terms interchangeably? Consider that you can "tilt" signal levels through a perfectly flat amplifier simply by "tilting" the input levels; and you can adjust the "slope" of an amplifier to eliminate a "tilt" in input levels.

"Slope" is the frequency response characteristic of an amplifier or cable; while "tilt" refers merely to the relation between signal levels however produced. We have found examples of poor performance which could be traced to a failure to understand the difference between "tilt" and "slope".

So definitions are important. And there are more. What kind of cable do you use for house drops? I'll give you odds that most operators think they use "RG-59". Or maybe you use "foam 59" which is like talking about a "silver nickel" or a "round square". If it has foam dielectric, or double shield, or polyethylene jacket, it is not RG-59/U, nor even "59 type". We need to have some standard designations for cable, and some standard test procedures (and the NCTA Standards Committee is working on it).

After much travail, the Standards Committee has finally abandoned the concept of "output capability" because it can so easily mislead the unwary. Instead, we have adopted a standard definition and method of measuring non-linear distortion products. It is a flexible *definition and procedure* which can be applied with laboratory precision at high cost or can be used for field measurements with practical reliability at modest cost. I hope cable operators will require suppliers to specify equipment in accordance with the NCTA Standard Definition.

The Committee is now considering the typical specification of "40 dB signal-to-noise ratio". What does it mean? It means one thing if measured on a 704-B or 727 selective voltmeter (incidentally, the 704B is not a field strength meter), but another thing on a Nems-Clarke 107-A Professional Field intensity meter, with 300 kHz band width and quasi-peak indicator. We need to standardize the definitions and procedure so we can compare performance meaningfully without having to use a particular meter.

Then we have a project under way to develop a

standard set of drawing symbols to represent CATV components on layout drawings. The panel was startled to find that no two manufacturers used even one symbol alike.

Many have urged our committee to adopt a standard allocation plan for TV cable channels other than those designated by FCC for broadcasting use. The "Twenty Channel" showings at Chicago have left many operators confused, hoping that the NCTA Standards Committee would straighten it all out by adopting an allocation plan.

Of course, NCTA is not the FCC (fortunately, I might add) and has no enforcement power. It seems obvious that neither members nor associates are likely to (or should) allow an impractical allocation to hamstring progress, regardless of how prestigious the Standards Committee may or may not be.

Let's look at a few of the more obvious problems. First the frequencies from 108 to 118 MHz should never be used on a CATV system for any purpose. These are allocated for automatic air navigation aids, and inadvertent radiation — perhaps due to a broken cable resulting from a truck taking out a utility pole — could be catastrophic. Actually, it would probably require an incredible chain of coincidences for real trouble to occur. Yet the consequences are so dire, and the inconveniences so slight, that there is simply no merit in taking the risk. CATV has enough adversaries without adding aeronauts to the list.

However, it must be remembered that all of the spectrum from 118 to 174 MHz and from 216 MHz up to channel 14 is heavily used by a multitude of services more or less sensitive to interference. Any channels we use involve risk both of interference to sensitive services and of interference to cable TV service. Thus it is my opinion that as soon as we move off the channels allocated to TV by FCC, we increase the risk of interference, and must of necessity increase our vigilance against inadvertent radiation.

Besides interference, there is the problem of the second harmonic of channels 2 to 6 which fall between 108 and 174 MHz. One manufacturer claims to be operating successfully without visible degradation due to second harmonic. I suspect, however, that maintenance will be more exacting than if an octave allocation were used, and more demanding than many operators may expect.

So, if we use a 2-to-1 band, and we need 20 channels of 6 MHz each, we must think in terms of 120-240 MHz, or higher. The problem then becomes one of the band width capacity of amplifiers and the performance of cable and passive devices above 220 MHz.

I do not believe it would be wise to even try to adopt a standard allocation for 20 channels at this time. Here is why. There are three (3) ways I know of to get more than 12 channels.

1. Use channels UHF 14-83.

2. Use two or more parallel cables with a switch.

3. Use non-standard channels and a converter.

When all the chips have been counted, we may find UHF distribution is the most satisfactory. I doubt it, but if so, then an allocation plan is unnecessary.

Multiple cables do not eliminate the direct pick-up problem, and the cost of a satisfactory switch at the customer's receiver is a serious hurdle. Still no allocation plan is needed.

If an allocation plan is necessary, so also will be a device in each subscriber's home designed to use the non-standard channels. Finding space on the cable for additional channels is the easiest part of the problem. This was clearly evident at the NCTA meeting in Chicago.

The plain truth is that a "set converter" is a backward step back to the days of a booster on top of the set, or a UHF converter, or an antenna rotor control. The converter is not pretty; at least it doesn't match the French Colonial or Early Antique decor of the living room. It has wires. Wires break. Wires collect dust. The kids trip over wires. That clever little supersonic remote control gadget is worthless with a set converter. Oftentimes, CATV subscribers are compelled to use "fine tuning" for the first time when they connect to the cable. Now, with a converter, you complicate things by telling them to change channels on the converter, but use the "fine tuning" on the set! Don't touch the selector on the set, though. Seems to some that an engineer's license is required to tune in the cable.

The obvious answer is a CATV receiver with built-in capability of tuning 20 or 30 channels, with detent or push-button tuning. The possible cabling of close to a million homes in Manhattan suggests, for the first time, a market large enough to attract a manufacturer's attention. Before an allocation plan for 20 or more channels is adopted, we must find out where receiver designers would prefer to have the channels. I have a strong hunch they will demand that there be no harmonically related frequency assignments.

If you have to use a converter anyway, there is no technical reason why any channels need to be assigned to the standard TV frequencies. The plan which has been demonstrated using the so-called mid-band spectrum is designed to expand the capacity of existing systems without major modifications.

This has considerable merit, particularly for those of us who have just built new plant or rebuilt old plant. But for systems yet to be built, I would prefer to leave the door open to new developments not necessarily tied to broadcast channel assignments.

There are, in fact, a number of possibilities which might be considered if we will explore and use the vast spectrum availability of cable.

For example, if we could allocate a guard band between channels of a half to one or two megacycles, it would relieve the adjacent channel interference

A REVOLUTIONARY ADVANCE IN ANTENNA DESIGN IS COMING TO THE CABLE TELEVISION INDUSTRY


The company that was first to offer the Troposcatter Parabolic Antenna to CATV operators has designed a revolutionary new parabolic antenna. Unmatched in performance, this new model performs with accuracy approaching that of microwave parabolics.

This outstanding antenna is a must for extreme distances and state-ofthe-art performance. Wait for additional information from Hosken before you make any final decisions about headend design. Watch the coming issues of **TV Communications.** It will be to your advantage!



CABLE TV ANTENNAS, LTD.

HEAD OFFICE: 335 Frankcom St. • Ajax, Ontario, Canada. BRANCH OFFICE: 601 United Office Bldg. • Niagra Falls, N. Y. TELEPHONE: (416) 942-1232.



V30 PLOW Convert the V30 workhorse trencher into a high-speed vibratory plow with one simple attachment that installs cable, copper tubing, plastic or steel pipe up to 1¼" diameter by direct feed or pull action. A mechanically - powered shaker box provides high-speed vibratory action for a tempered steel plow blade which literally knifes through the soil to lay URD lines at a depth of 24" with minimum surface damage.



NEW R60 PLOW With twice the power of the V30, this rugged attachment is capable of installing wire, pipe or flexible tubing up to $1\frac{1}{2}$ " diameter by direct feed or pull action. Sixty horse-power is delivered to your choice of feed-in or pull-type plow blade by the attachment's mechanically-powered shaker box. The R60 Plow is capable of laying URD lines at a rate of 40 fpm under average soil conditions to a depth of 30 inches.

DITCH WITCH

CHARLES MACHINE WORKS, INC. 4415 ASH STREET, PERRY, OKLAHOMA 73077	PLOW		
Please send me additional information on: R60 Plow. Please have a dealer contact petitive demonstration	D V30 me for a		
NAME			
ADDRESS STATE STATE	ZIP		

problem. Less stringent stability requirements might permit less costly converter or set design. Greater separation between visual and aural carriers would improve picture quality by easing the requirements of the sharp sound notch filter and its inherent phase distortions.

Or how about a high fidelity channel 18 MHz wide, with double sideband modulation carrying up to 6 or 8 MHz video? Pictures would not be quite movie quality, but could certainly be studio monitor quality.

Maybe equipment designers could find ways to use frequency modulation. Properly handled this might make possible 100 mile cascades, and economical rural service.

The upshot of all this is that the allocation of appropriate channels for more than 12 channel cable television probably involves equipment not yet designed. The allocation would have to be influenced by the problems of TV set and converter designers. since new equipment is required in each subscriber's home; by cable manufacturer's problems, since the allocation is almost certain to require transmission up to 250 or 300 MHz, or higher; by CATV equipment designers; and by R & D dreamers looking for new or better mousetraps in the CATV industry.

The NCTA's Engineering Sub-Committee has already initiated steps for discussions of the problem with representatives of TV set manufacturers. But no one should expect that they will soon be protected from a confusing hiatus period while the industry is testing the market to determine economic feasibility.

FLAMELESS BLOW TORCH

FOR FAST HEAT up to 1000° F

For applications requiring quick concentrated heat blast up to 1000° F, without flame. Soften, form, mold and patch plastics, etc. Temperature varied by air intake adjustments. 110-230 V. AC motor. 3 wire plug. All 110 V, models equipped with adapter for 2-prong receptacle. 8 ft. heavy duty cord. Intermittent duty. Other models available with lower temp. renge. Most of the big names in industry use MASTER HEAT GUNS in laboratories or in production.

Model HG 501-500° F. 115V-\$49.90 (Others \$44.30 to \$67.85)

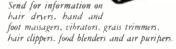
AIR HEATER BLOWER

For quick electrically heated air up to 750° F. For accelerating drying processes or for localized heating. 8.1.U. 3400. Air velocity 2000 FPM. 110-230 V. AC only. 3-wire plug. All 110 V. models equipped with adapter for 2-prong receptacle. 8 ft. heavy duty cord. Continuous duty. 2" dia. x 3" long discharge nozzle.

Model AH 501-500° F. 115V-\$59.95 (Others \$56.65 to \$90.25)

Write to Dept. 757

I



our specs in VSMF

ADVANCE ORDER FORM

8.1			-
-NI	Δ	Μ	►

FIRM NAME_____

TYPE OF BUSINESS

ADDRESS_

CITY_

STATE_

CATV Directory

OF EQUIPMENT, SERVICES, & MANUFACTURERS

I want to save \$3.00 off the regular price of \$6.95 by prepaying for my personal copy of the 1968 CATV Equipment and Services Directory, so I'm enclosing \$3.95. Please be certain that I'm the very first to be sent a copy upon publication in December 1967.

I want to save \$1.00 off the regular price of \$6.95 by giving you an advanced order for my copy of the 1968 CATV Equipment and Services Directory. So please reserve me a copy and bill me \$5.95 upon publication in December 1967.

COMMUNICATIONS PUBLISHING CORP. 207 N.E. 38th/Oklahoma City, Oklahoma 73105

ZIP CODE

NEW SUBSCRIPTION ORDER

NAME	TV Communications				
FIRM NAME	PROFESSIONAL JOURNAL OF CABLE TELEVISION				
ADDRESS	ATTENTION CIRCULATION: I wish to order a personal copy of TV Communications . Please begin my subscription immediately to this vital monthly journal, that completely covers the cable television industry.				
	Please BILL ME for - Payment Enclosed for -				
STATE ZIP CODE	□ 12 Issues of TVC \$ 8.00 □ 13 Issues of TVC \$ 8.00 □ 24 Issues of TVC \$ \$14.00 □ 26 Issues of TVC \$ \$14.00 □ 36 Issues of TVC \$ \$19.00 □ 39 Issues of TVC \$ \$19.00				
	PLEASE CHECK TYPE OF BUSINESS				
COMMUNICATIONS PUBLISHING CORP. 207 N.E. 38th/Oklahoma City, Oklahoma 73105	CATV System Operation CATV Contractor, Consultant CATV Contractor, Consultant CATV Investor Telephone or Microwave Company TV or Badio Station TV or Badio Station CATV Component Agence Dealer, Distributor or Mfr. of CATV Components CATV Investor CATV Investor CATV Investor CATV Investor CATV Components Dealer, Distributor or Mfr. of CATV Components CATV CATV Components CATV CATV CATV CATV CATV CATV				

REDUCED SUBSCRIPTION RATE

NAME	
FIRM NAME	
TYPE OF BUSINESS	
ADDRESS	
CITY	_
STATE	ZIP CODE

CATV Weekly

WEEKLY AUTHORITATIVE NEWS SERVICE OF CABLE TELEVISION

Gentlemen: Please begin my subscription to the all-new CATV Weekly news magazine immediately. I understand that this also entitles me to a free copy of the CATV Directory of Equipment and Services (\$6.95) and the CATV Systems Directory (\$8.95) when published.


ONE YEAR
 At The New Reduced
 Rate of - \$33.00

TWO YEARS

At An Even Greater Savings, Only - \$60.00

CATV PUBLICATIONS, INCORPORATED 207 N.E. 38th/Oklahoma City, Oklahoma 73105







WE HAVE TAKEN THE FIRST STEP

We have created the NATIONAL CABLE TELEVISION INSTITUTE for the technically minded man who is determined to do something about his future instead of dreaming about it. And by creating the first correspondence institute for Cable Television a gap in technology for this industry has been filled. There is no doubt about the bright future of Cable Television. There will be no doubt about **your** bright future in Cable Television once you complete an NCTI course. Because, today there is an acute shortage of skilled technical labor. Immediately, the Cable Television industry could absorb 5,000 technicians, and shortly thereafter the problem would still arise as to where to acquire educated personnel for this expanding industry.

Are you perceptive enough to realize that if you had the education to keep abreast of the changes and advancements of this fast-moving industry, success could be yours for the rest of your life? If you are, it takes only three things . . . self-discipline . . . determination . . . National Cable Television Institute.

THE NEXT STEP TO SUCCESS IS YOURS!

Be a doer, not a follower. Mail the card below for a free brochure with complete information and the answer to such questions as: How much does it cost? When can I start? What courses will be covered? Is financing available for me? Will you help me secure a job? Act now — we have taken the first step . . .


THIS CARD COULD DECIDE YOUR FUTURE IN CATV!

	CABLE TELEVISION INSTITUTE
Gentlemen:	
I am interested in NCT	and would like to obtain additional information about the Insti-
tute. Please forward imm	ediately your brochure to my attention.
Name	
Firm	Title
Address	
City	State Zip
	understand there is no charge or obligation.

PRODUCT REVIEW NEW COMPONENTS FOR CABLE TELEVISION SYSTEMS

NEW LINE EXTENDER

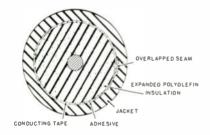
A new line extender, Model C 701, has been announced by Conductron Corp. The unit is solid-state and features four-screw modular construction. Manufacturer's specifications list the minimum full gain at 25 dB and the tilt range at O-4 dB. Typical noise figures are given as 14.5 dB at Channel 2 and 9.5 dB at Channel 13. Channel 13 output capability (12 channels) is listed as 44 dBmv with a -57 dB cross modulation.



For further information on this product contact Conductron Corp., 3475 Plymouth Road, Ann Arbor, Michigan 48107.

NEW CO-AX FROM ANACONDA

A new type of coaxial cable has recently been announced by Anaconda Wire and Cable Co. The new cable utilizes a plastic adhesive material which bonds to both metal and plastic. The bond prevents the formation of moisture pockets between the jacket and outer conductor, according to the manufacturer. This, in turn, is said to



make possible the use of a much thinner outer conductor, which results in a light, flexible cable. The cable is also available in twisted video pairs which are said to be suitable for direct connection to TV cameras. For further information on these new products contact Anaconda Wire and Cable Co., 605 Third Avenue, New York, New York 10016.

PACKARD BELL CAMERA

A self-contained, transistorized television camera with positive 2:1 interlace has been announced by Packard Bell. The model, designated 920 Sync-Lok, utilizes two counters (21:25) which include dual inline integrated circuits except for the power supply, for which silicon transistors are utilized. Employing a 12-megacycle bandwidth, the 920 Sync-Lok produces 650 lines of horizontal resolution, according to the manufacturer.



For further information on this new product contact Packard-Bell Co., Lawrence and Arnold Drive, Newbury Park, California.

NEW VTR FROM SHIBADEN

Production of a new video tape recorder, Model SV-800U, has been announced by Shibaden Corporation of America. The unit features a built-in 9-inch receiver monitor and an audiovideo modulator. It employs two rotary heads and operates on the helical scan recording principal. According to the manufacturer the unit has a response of more than 3.5 MHz, more than 300 lines in horizontal resolution, and 42 + dB in signal-to-noise ratio. Additional features include stop-motion viewing of a single frame and head over-ride switch. One-half inch wide video tape permits up to 60 minutes of continuous recording on a 7-inch reel at 7.5 ips. The built-in receiver

monitor shows the operator what is being recorded on tape and also serves as a TV screen for instant playback.



For further information on this new product contact Shibaden Corp., 58-25 Brooklyn-Queens Expressway, Woodside, New York 11377.

NEW LINE GEAR FROM C-COR

C-COR recently announced a new trunk extender amplifier, designated Model TA-34. According to the manufacturer, the unit is designed for 34 dB spacing and has a recommended operating output level of 43 dBmv at -87 dB cross-modulation. Noise figure is given as 8 dB maximum at Channel 13. The unit also has automatic level control with automatic tilt operating from either Channel 13 picture carrier or a 22 MHz pilot signal.



Hybrid tap units for CATV systems, featuring seized center conductors and a die cast housing, have also been announced by C-COR. The four-outlet



tap, utilizing hybrid directional circuitry, offers a flat response instead of the usual humped response, according to the manufacturer. Tap attenuation values are from 11 to 45 dB, feeder to



If your equipment isn't perfect



you'll be pretty blue.

Make sure your service is well-received...use Plastoid cables.

Don't be blue. Handling the tougher requirements of color programming is easy when you've installed Plastoid cables.

Plastoid is built for color. It has good frequency response and low attenuation (26 dbs. return loss). And it comes in long lengths (unspliced cable up to a mile in length). All sizes come jacketed and unjacketed with or without steel messengers. Our aluminum sheathed co-ax also resists moisture and dielectric breakdown. But what makes other cable-makers green is the list of CATV operators who insist on Plastoid.

Do we paint a rosy picture? Get our specs —and special pricing information. Call collect 212/786-6200. Today.



outlet, in five dB steps. Return loss is said to exceed 20 dB on all connections.

For further information on these new products contact C-COR Electronics, Inc., 60 Decibel Road, State College, Pennsylvania 16801.

NEW UNITS FROM TELEMATION


TeleMation, Inc., has announced the development of a six-input video control center, the Multicaster. The unit is said to operate in three modes: synchronous industrial, external EIA, or internal EIA. The Model TMV-650 features two program buses with solidstate crosspoint switching and a splitarm fader control. The Multicaster ties as many as four industrial type vidicon cameras to one central system for synchronous switching. Drive pulses generated at one master camera are carried to all other cameras for svnchronous industrial 2:1 interlace operation. Looping jacks in the unit can route the video from each camera to other system equipment, or each input

Contractors Listed

Two omissions were made in the Construction Contractors Listing which appeared in our September issue. The listing should have included:

Vikoa, Inc.; 400 Ninth St., Hoboken, N.J. 07030, ph. (201) 656-2020. Complete CATV construction services including signal surveys, strand map surveys, system design and construction, and sales promotion.

Cable T-V Construction Co.; P.O. Box 307, Iola, Kansas, ph. (316) 365-2177. Handles all phases of CATV system construction.



may be terminated in 75 ohms by switch. Also featured are a video processor, video level meter, two solidstate vertical-interval program switching buses and separate preview bus.

A miniature monochrome or color EIA sync generator, the Porta-Sync, featuring all-digital circuitry, is also now available from TeleMation, Inc.



The unit is a broadcast synchronizing generator electrically identical to Tele-Mation's TSG-2000 series, but about half the size. Timing of all wave form transitions is derived from clock pulses in the logic circuitry. Integrated circuits are used for all counting and logic functions. The manufacturer reports that phase jitter is less than 0.5 nsec.

For further information on these new products, contact TeleMation, Inc., 2275 South West Temple, Salt Lake City, Utah 84115.

NEW TRUNK EXTENDER AMPLIFIER FROM AEL

American Electronic Laboratories has developed a new trunk extender amplifier which utilizes hybrid micro circuitry. Labelled Model CT-E the unit incorporates a plug-in amplifier module and a line-powered dc supply module in a housing designed for mounting on a messenger cable. According to the manufacturer the model CT-E boosts and equalizes signals over a bandwidth of 50 to 270 MHz with a \pm 0.5 dB response flatness. Gain and tilt controls are accessible by unscrewing two bolts and opening the hinged lid of the housing. Operating gain is given as 24 dB and with tilt equalization up to 24 dB of cable. Tilt correction is obtained through continuously variable control from 0 to 7 dB, to which may be added 3, 10 or 17 dB of cable compensation by using a plugin equalizer. Gain is attenuated through a 0 to 6 dB variable control, which may be extended in steps of 3. 6, 9 or 12 dB using a plug-in head.

For further information on this new product contact American Electronic Laboratories, Inc., Colmar, Pennsylvania.

NEW ERICSSON TUBE

6EV5/CATV, a new long-life version of 6EV5, is now included in the line of LM Ericsson Longlife Tubes. It is a sharp-cutoff tetrode of 7-pin miniature type, intended for service in CATV amplifiers and other equipment. A service-life expectancy of over 40,000 hours has been reported by the manufacturer.

For further information on this new product contact State Labs, Inc., 215 Park Avenue South, New York, N. Y. 10003.

ORTHICON VIEWFINDER CAMERA SYSTEM

Maryland Telecommunications, Inc., recently announced a new Model Orth IX viewfinder camera system. The unit is portable, compact, and lightweight according to the manufacturer, and features solid-state regulated circuitry. The camera head weighs approximately 40 pounds and is adaptable to the 3" image Orthicon tube and a variety of both fixed and zoom lenses.

For further information on this new product contact Maryland Telecommunications, Inc., York and Video Roads, Cockeysville, Maryland.

SETCHELL CARLSON MONITOR

Setchell Carlson has recently announced a new monochrome TV monitor which features an aluminum chassis. The unit has a viewable picture area of 125 square inches



(15V), according to the manufacturer, and provides full power transformer operation and plug-in high voltage transformer.

For more information on this new product contact Setchell Carlson, Inc., St. Paul, Minnesota 55112.

ENCLOSURE FOR BURIED PLANT

A watertight, re-enterable enclosure for underground or direct-buried CATV plant has been announced by

Sigma Industries, Inc. Designated the SSE 60-R, the new submersible enclosure combines a glass-filled phenolic structure with Sigmaform heat-shrinkable splice covers. The two-piece threaded unit is eight inches in outside diameter and twelve inches long, with 300 cubic inches of space. The six legs protruding from the top section of the SSE 60-R are designed to be tailored in the field for different specific applications.

For further information on this new product contact Sigma Industries, Inc., 1115 O'Brien Drive, Menlo Park, California, 94025.

AERIAL LADDER

An aerial ladder, designated type CR Keystone Spasaver, is now available from Cam Industries. Inc. The truck-mounted unit features hydraulic elevation and single joy stick control. The design of the unit mounting is such that it allows the space in the truck bed to remain free. The unit also features continuous 360 ° rotation and is available in platform-to-ground heights of 23', 27' and 31'.

For further information on this product contact Cam Industries. Inc., Hanover, Pa. 17331.

NEW VIBRATORY PLOW

A new Model VP60 vibratory plow attachment, converting the Ditch Witch R60 trencher to a vibratory plow, is now available from Charles Machine Works, Inc. The 60-horsepower unit is said to be capable of laving URD lines at a rate of 40 feetper-minute and to depths of 30 inches under average soil conditions. With the attachment, the Ditch Witch in-

ADVERTISER INDEX

Allison Coupon Co., Inc Ameco, Inc	59
American Electronic Labs Inc.	15
American Pamcor, Inc.	
Astro Structures, Inc.	
B.C. Cable Contractors	
Beaver Television Associates	
Benco Television Corp	16
Canon	23
CAS Manufacturing Co	.60,61
Cascade Electronics, Ltd	71,72
CATV Equipment Co	77
CATV Weekly	91
Charles Machine Works	88
Clifton Machine Works	63
Collins Radio Co.	37
Communications Systems Corp	50
Craftsman Electronic Products, In	c21
Davco Electronics Corp.	
Dynair Electronics, Inc.	
Dynamic Radio	70
Economy Finance Co.	70
Entron, Inc.	11
Ft. Worth Tower Co., Inc.	55
Henkels & McCoy, Inc.	5/
Thermoid de Micooy, Inc	

stalls wire, pipe or flexible tubing up to 1-1/2 inch in diameter, by direct feed or pull action.



For additional information on this new product contact Charles Machine Works, Inc., 2701 Elm Street, Perry, Oklahoma 73077.

NEW AMPEX TAPE

A new low noise mastering audio tape for use with professional and consumer recorders has been recently announced by Ampex Corporation. The Ampex 404 Series mastering tape features a new uniform oxide binder formula which is said to result in true low noise characteristics in addition to providing higher frequency response and improved undistorted dynamic range.

For further information on this new product contact Ampex Corporation. 401 Broadway, Redwood City, California 94063.

AMECO BROCHURE

A list of product lines and complete capability description is contained in a new brochure available from Ameco Cable, Inc., P.O. Box 6760, Phoenix, Ariz. 85005.

STATEMENT OF OWNERSHIP, MANAGEMENT AND CIRCULATION (Act of October 23, 1962: Section 4369, Title 39, United States Code),

Date of filing: September 29, 1967

- Title of publication: TV Communications. Frequency of issue: Monthly

4. Location of known office of publication (street, city, county, state, zip code): 207 N.E. 38th, Oklahoma City, Oklahoma 73105.

5. Location of the headquarters or general business offices of the publishers (not printers): Same as above.

6. Names and addresses of publisher, editor and managing editor

Publisher (name and address) Communications Publishing Corporation, 207 N.E. 38th, Ckla-

homa City, Oklahoma 73105. Editor (name and address) Stanley M. Searle, Oklahoma City, Oklahoma.

Managing Editor (name and address) Robert A. Searle, Oklahoma City, Oklahoma.

Owner (If owned by a corporation, its name and address must be stated and also immediately thereunder the names and addresses of stockholders owning or holding 1 percent or more of total amount of stock. If not owned by a corporation, the names and addresses of the individual owners must be given. If owned by a partnership or other unincorporated firm, its name and address, as well as that of each individual must be given.)

Stanley M. Searle, Oklahoma City, Oklahoma. Patrick T. Pogue, Edmond, Oklahoma. DeLois Nell Matthews, Oklahoma City, Oklahoma.

Jean Schaefer, Oklahoma City, Oklahoma

8. Known bondholders, mortgagees, and other security holders owning or holding 1 percent or more of total amount of bonds, mortgages or other securities (if there are none, so state); None,

9. Paragraphs 7 and 8 include, in cases where the stockholder or security holder appears upon the books of the company as trustee or in any other fiduciary relation, the name of the person or corporation for whom such trustee is acting, also the statements in the two paragraphs show the affiant's full knowledge and belief as to the circumstances and conditions under which stockholders and security holders who do not appear upon the books of the company as trustees, hold stock and securities in a capacity other than that of a bona fide owner. Names and addresses of individuals who are stockholders of a corporation which itself is a stockholder or holder of bonds, mortgages or other securities of the publishing corporation have been included in paragraphs 7 and 8 when the interests of such individuals are equivalent to 1 percent or more of the total amount of the stock or securities of the publishing cornoration

10. Extent and nature of circulation.

A. Total number of copies printed (net press run): (Average number of copies each issue during preceding 12 months) 6,000. (Single issue nearest to filing date) 6,000.

B. Paid circulation:

1. Sales through dealers and carriers, street vendors and counter sales: None

2. Mail subscriptions: (Average number of copies of each issue during preceding 12 months) 5,216. (Single issue nearest to filing date) 5,216. C. Total paid circulation: (Average number of

copies of each issue during preceding 12 months) 5,216. (Single issue nearest to filing date) 5,216.

D. Free distribution (including samples) by mail, carrier or other means: (Average number of copies of each issue during preceding 12 months) 398. (Single issue nearest to filing date) 398.

E. Total distribution (Sum of C and D): (Average number of copies of each issue during preceding 12 months) 5,614. (Single issue nearest to filing date) 5.614.

F. Office use, left-over, unaccounted, spoiled after printing: (Average number of copies of each issue during preceding 12 months) 386. (Single issue nearest to filing date) 386. G. Total (Sum of E and F — should equal net

press run shown in A): (Average number of copies of each issue during preceding 12 months) 6,000. (Single issue nearest to filing date) 6,000.

I certify that the statements made by me above are correct and complete.

(Signature of editor, publisher, business manager, or owner)

Patrick T. Pogue

CATV CLASSIFIEDS

Reply to Dept., TV Communications, 207 N.E. 38th, Oklahoma City, Okla.

WANTED - CATV TECHNICIAN

Must have first or second FCC license with cable television experience. System has 9,000 subscribers and is located in sunny Palm Desert — Palm Springs, California. Good salary. For further details contact Keith Burcham, Coachella Valley Television, or phone 714/346-8157. All replies in strict confidence.

Rate for classifieds is 25 cents per word for advertising obviously of a non-commercial nature. Add \$1.00 for Box Number and reply service, per issue. Advance payment is required; minimum order is \$4.00. Classified rate to commercial advertisers is \$30.00 per column inch (21/4" col.). Deadline for all classifieds is 1st of preceding month.

CATV TECHNICIAN

Experienced in CATV installation, operation and management desires position with growing system or MSO with bright future. Resume on request. Reply Dept. T111, TV Communications.

FOR SALE

Following modulator units: one Dynair TX-4-A, new with under 25 hours use; channel 4, \$525, available immediately. Following TeleSystem's tube-type modulators, in regular use now, available approximately December 1st; Channels 2, 4, 5, 7, 9 with one complete spare for parts: \$300 each of \$1,400 for lot of five plus spare. Tahoe Systems, Inc., Box 815 Kings Beach, Calif. 95719.

MEN WANTED

Tower erection foreman and erection personnel. Year 'round employment—wages—per diem retirement plan. Must be capable of traveling. Apply Ft. Worth Tower Company, Inc., P.O. Box 8597, Ft. Worth, Texas 76112, Phone: 817/ 536-5676.

REPRINTS

Reprints of all advertisements and articles appearing in TV Communications are available as promotional aids in quantities of 500 or more. Call Patrick T. Pogue at 405/528-3523 or write TV Communications.

Please assign a reply This ad is to

W-A-N-T-E-D

BY LARGE EXPANDING CATV MULTIPLE OWNER

TECHNICIANS SYSTEM MANAGERS REGIONAL MANAGERS INSTALLERS

SEND RESUME AND SALARY REQUIREMENTS IN CONFIDENCE TO

DEPT. T113 TV Communications

WANTED - CHIEF TECHNICIAN

Relocate with group owner Southern California. Twelve channel system, 3,800 subscribers. Must know head ends, construction, system maintenance-second class phone desirable, but not a must. Ability to direct personnel a must. Good salary and benefits. Send resume and references to Dept. T112, TV Communications.

WANTED

Going cable system and/or AM-FM radio station, East Coast. Full details first letter to Dept. T104, TV Communications.

Payment enclosed for __

_____ZIP_____

___ words

Place your own classified message before the national CATV market . . . Just fill out the coupon below and mail with your check to TV Communications. Do it today for quick, effective results.

ľd	like	to	reach	the	entire	CATV	market	with	the	following	classified
message in TV Communications:											

box (\$1 chg.)

NAME_____

ADDRESS _____

CITY____

TV COMMUNICATIONS 207 N.E. 38th STREET • OKLAHOMA CITY, OKLAHOMA 73105

____STATE_____

FOR SALE

1/4" seven wire galvanized steel strand; 6000# Breaking Strength. Total footage 74250 ft. on three reels of 24750 ft. each. Priced \$20.00 per M Ft. FOB Fort Worth, Texas. Call or write: FORT WORTH TOWER COMPANY, INC.

P.O. BOX 8597 FORT WORTH, TEXAS 76112 A/C 817 — JE 6-5676

WRITERS WANTED

Share your successful subscriber promotion ideas with cable system operators all over the country . . . in TV Communications. A brief description of the promotion can be fashioned by our staff into a most helpful article for other TVC readers. Standard editorial rates will be paid Send materials, or write for more information to: Bob Searle, Managir.g Editor, TV Communications.

The Classifieds are for you. ... Use 'em for fast action.

MEN WANTED

TELEPHONE and CATV Telephone Station Installers and Splicers CATV Linemen

Call 305/683-8311, or write

BURNUP & SIMS, INC. Communication Contractors

P.O. Box 2431 West Palm Beach, Florida 33402





TV Communications



MR. SYSTEM MANAGER:

Increase your local origination capabilities by expanding your present programming. And to make certain it is properly developed, benefit from the nearly 18 years of Davco experience in CATV TOTAL PROJECT SERVICES. Davco meets all the requirements . . . immediate delivery of all orders . . . the finest major brand equipment . . . and an in-house inventory offering a complete variety of CATV merchandise. For cameras . . . tripods . . . time/weather units . . . monitor . . . lights . . . consoles . . . film chains . . . VTR's . . . news/units . . . wait no longer . . . Call Davco now.



For 12-CHANNEL operation Starline Twenty



The greatest dollar-for-dollar value ever offered to operators interested in a distribution system for strictly 12-channel operation.

Starline Twenty, installed as a 12-channel distribution system, provides more cascade-ability, better allaround performance, greater flexibility in system layout, more rugged construction and larger economies in operation and maintenance than any other 12-channe distribution system in the industry. What's more, Starline Twenty includes a line-up of mechanical and electronic design features unmatched by any other line of distribution system equipment.

Starline Twenty provides outstanding performance when installed for 20-channel operation. In either installation, Jerrold's superb specifications assure that every subscriber receives crystal-clear black-andwhite or true living-color pictures on every channel.

Get complete information about Starline Twenty, the new standard in CATV distribution systems. Write CATV Systems Division, Jerrold Electronics, 401 Walnut Street, Philadelphia, Pennsylvania 19105 or phone 215-925-9870.



FIRST IN CATV

FOR MORE CATV PROFITS

MAINLINE AMPLIFIER

vikina

ikina OLID STATE


ū

... Step up to FUTURA

OLOR

How can Futura help you to get and hold more CATV subscribers? By providing top quality color pictures on all channels . . . all the time. Futura reliability means fewer customer complaints and lower maintenance costs.

Whether you want to build a new CATV system or upgrade an old one, ask about Vikoa Turnkey Service. Call Collect Today.




viking

6

viking

100% MODULAR CONSTRUCTION

THE HOUSE THAT SERVICE BUILT . (Formerly: Viking Industries, Inc.) 400 Ninth Street, Hoboken, New Jersey 07030 N.Y.: (212) 943-5793 • N. J.: (201) 656-2020 • Wire WU: WUX-JHB, Hoboken, N. J.



YLLY

