

OUR MILLIONTH FILTER SHIPPED THIS YEAR ...

# LTER FOR EVERY APPLICATION



Dimensions:

AIRCRAFT PILTERS

quencles.

(4682A) 11/2 x 2 x 4".

UTC has produced the bulk of filters used in alreraft equipment for over a decade. The curve at the left is


that of a miniaturized (1020 cycles) range filter providing high attenua-tion between voice and range fre-

Curves at the right are that of our miniaturized 90 and 150 cycle filters

for glide path systems.

ಅ<sup>ಲ್ಲಿ</sup> ಅ

UMPERSION CONTRACTOR AND A CONTRACTOR is and money with the second condition of the terletren (samizantilitister) (s din Le masteritis in of the scool of the solution o THERE FOR PERSONNELS PRODUCT SHEADY the sufficient covers - such and su



Dimensions: (3834) 1¼ x 1¾ x 2-3/16". (2000, 1) 1¼ x 1¾ x 1¾ x 15%".

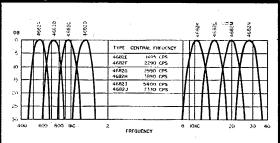
#### CARRIER FILTERS

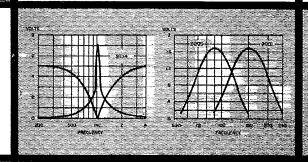
A wide variety of carrier filters are available for specific applications. This type of tone channel filter can be supplied in a varied range of band widths and attenuations. The curves shown are typical units.

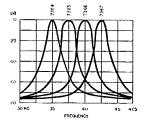
#### DISCRIMINATORS

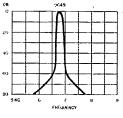
These high Q discriminators provide exceptional amplification and linearity. Typical characteristics available are illustrated by the low and higher frequency curves shown.

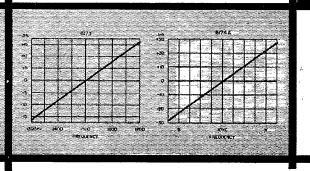
For full data on stock UTC transformers, reactors, filters, and high Q coils, write for Catalog A.















(6173) 1-1/16 x 13/2 x 3". (6174A) 1 x 11/4 x 21/4".



150 Varick Street, New York 13, N. Y. EXPORT DIVISION: 13 E. 40th St., New York 16, N. Y. CABLES: "ARLAE



# Amateur know-how is asset to W4JZO in development work on G-E micro-miniatures!

**R**OBERT BAILEY, W4JZO, is a development engineer in General Electric's Owensboro, Ky., receiving tube plant. His work centers on u-h-f, and he has taken active part in the design of G-E micro-miniature tubes—new ultra-compact metal-ceramic types with outstanding performance. A TV-tuner triode, the 6BY4 is the first micro-miniature, with others to follow.

U-h-f designers are helping to shape the electronic world of tomorrow. According to Bailey, they need the amateur's willingness to search for new solutions to new problems. Bailey strongly endorses ham philosophy as an approach to

GENERAL (

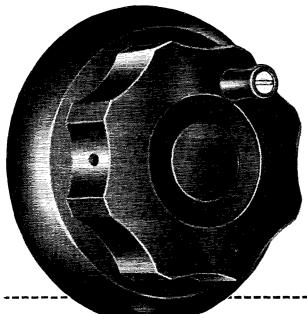
creative effort in his field. He stresses this in a G-E engineering course he conducts, and takes every opportunity to keep active as a ham by working the 75, 40, 20, and 10-meter bands with mobile phone equipment he has designed.

W4JZO has been a radio amateur since 1946. Like hundreds of other hams who design, build, and test G-E tubes of all types, he brings to his work extra experience and resourcefulness qualities reflected in a superior G-E product. Buy the tubes that hams help build! Your G-E tube distributor stocks them. *Tube Department*. *General Electric Company, Schenectady 5, N. Y.* 

ELECTRIC

Progress Is Our Most Important Product





New ease and accuracy in Sideband tuning are featured in Collins Gear Reduction Tuning Knob for the 75A-4 and KWS-1.

Operating on a 4 to 1 ratio, this quality accessory to the top SSB transmitter-receiver team eliminates the Dial Drag and has no detectable backlash. After simple installation, you'll experience smoothness unsurpassed in tuning any type signal—SSB, CW or AM. The Knob is also adaptable for best tuning of the earlier models in the 75A series.

Available soon at your nearest distributor-\$15.00.

#### It's easy, smart to own Collins

You can now operate the finest SSB station while taking up to 18 months to pay small installments. This is a *sound investment* with Collins' consistently top trade-in value and the resulting low cost per day. Ask your Collins distributor for the figures today.

Visit Collins exhibit at the National ARRL. Convention in San Francisco July 6, 7 and 8.

Colliged tive leader in communication





## **JULY 1956**

VOLUME XL • NUMBER 7

PUBLISHED, MONTHLY, AS ITS OFFICIAL ORGAN, BY THE AMERICAN RADIO RELAY LEAGUE, INC., WEST HARTFORD, CONN., U. S. A.; OFFICIAL ORGAN OF THE INTERNATIONAL AMATEUR RADIO UNION

## -CONTENTS-

#### TECHNICAL ---

Antenna Couplers for 50 and 144 Mc	22
The PMR-7 Amateur Receiver(Recent Equipment)	24
Accessories for the Single Sideband Station (Recent Equipment)	26
Keying the Radiotelegraph Transmitter Byron Goodman, WIDX	27
Audio Filters with Pot-Core Inductors (Technical Correspondence)	34
Phone QRM(Technical Correspondence)	34
I.F. Transformer Polarity (Technical Correspondence)	35
Director-Type Quads(Technical Correspondence)	35
Wide-Range Tone Controls in Ham Phone Don Martin, W8QBN	36
Multiband Operation with Paralleled Dipoles H. J. Berg, W3KPO	42
21-Mc. Coils for the Grandfather HRO <i>R. E. Moren, W4INL</i>	43
Homemade Coax Relay	62

#### BEGINNER

Twenty-five Watts for the Beginner	
C. Vernon Chambers, WIJEQ	15
Eliminating 80-Meter Novice Harmonics	
Lewis G. McCoy, WIICP	32

#### **OPERATING** —

#### GENERAL ---

The International Geoph	ysica	l YearL. V. Berkner	11
Radio Tracking of the Ec	urth S	atelliteRoger L. Easton	38
Saving A Life		• • • • • • • • • • • • • • • • • • • •	65
ARRL Board Meeting Mi	nutes		68
"It Seems to Us"	9	Hints & Kinks	56
Coming ARRL Conventions	10	World Above 50 Mc	59
Hamfest Calendar	10	New Apparatus	62
Alberta Convention	10	WWV-WWVH Schedules	63
Alaska Convention	10	Quist Quiz	63
Silent Keys	45	ARRL QSL Bureau	64
In QST 25 Years Ago	45	Happenings of the Month	66
How's DX?	46	Operating News	74
Correspondence from Members.	50	With the AREC	76
YL News and Views	51	Station Activities	82

A. L. BUDLONG, WIBUD Editor RICHARD L. BALDWIN, W11KE Managing Editor GEORGE GRAMMER, W1DF Technical Editor DONALD H. MIX, W1TS BYRON GOODMAN, W1DX Assistant Technical Editors EDWARD P. TILTON, W1HDQ V.H.F. Editor C. VERNON CHAMBERS, WIJEQ LEWIS G. McCOY, WIICP E. LAIRD CAMPBELL, WICUT **Technical Assistants** ROD NEWKIRK, W9BRD Contributing Editor, DX ELEANOR WILSON, WIQON Contributing Editor, YLs ANN B. FURR, WIZIB Production Assistant

STAFF

LORENTZ A. MORROW, WIVG Advertising Manager EDGAR D. COLLINS Advertising Assistant Chris Dunkle & Associates 3257 West 6th Street Los Angeles 5 California Representative

DAVID H. HOUGHTON Circulation Manager J. A. MOSKEY, WIJMY Assistant Circulation Manager

#### OFFICES

38 La Salle Road West Hartford 7, Connecticut.

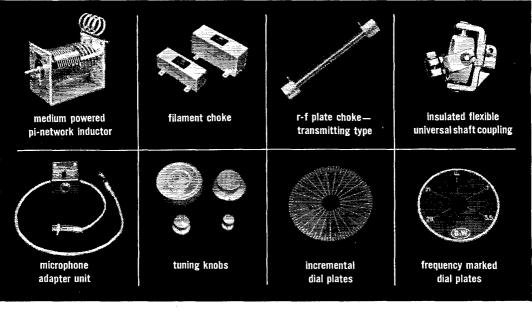
TEL.: ADams 3-6268 TWX: HF 88 Subscription rate in United States and Prossessions, \$4.00 per year, postpaid; \$4.25 in the Dominion of Canada, \$5.00 in all other countries. Single copies, 50 cents. Foreign remittances should be by international postal or express money order or bank draft negotiable in the U. S. and for an equivalent amount in U. S. funds.

equivalent amount in U. S. funds. Fintered as second-class matter May 29, 1919, at the post office at Hartford, connecticut, under the Act of March 3, 1879, Acceptance for mailing at special rate of postupe provided for in section 1102, Act of Cletober 3, 1917, authorized Reptember 9, 1922, Addltional entry at Concord, N. H., authorized February 21, 1929, under the Act of February 28, 1925.

of reoruly 28, 1925. Copyright 1956 by the American Radio Relay League, Inc. Title registered at U.B. Patent Ottice. International copyright secured. All rights reserved Quedan reservedos lodos los derechos. Printed In U. S. A.

INDEXED BY INDUSTRIAL ARTS INDEX Library of Congress Catalog Card No.: 21–9421

······



## 8

## new quality products from B&W

#### MODEL 851 Medium Powered Bandswitched Pi-Network Inductor Assembly

An ultra-compact, highly efficient, integrally bandswitched pi-network inductor assembly for single or parallel tube operation 80 through 10 meters. Rated for 2000 VDC at 250 ma input SSB-CW...1250 VDC at 200 ma input for AM. Minimum measured "Q" of 300.

#### Filament Chokes For Grounded Grid Amplifier

Broadband characteristics 80 through 10 meters. Requiring no tuning. Used with standard type filament transformers. Model FC-15 is for use with one or two tubes drawing not more than 15 amps total filament current. Model FC-30 is for one or two tubes requiring not more than 30 amps total filament current.

#### **R-F** Plate Choke—Transmitting Type

Ideal for parallel or series fed circuits., High quality grooved steatite form. Operates 80 through 10 meters. Rated for 2500 VDC at 500 ma.

#### **Insulated Flexible Universal Shaft Coupling**

Model 5300 permits a maximum of  $30^{\circ}$  angular as well as  $\frac{1}{6}$ " axial misalignment of two opposing shafts. One shaft may be above ground potential. 15,000 volt silicone glass insulation.

#### **Microphone Adapter Unit**

Provides all necessary circuitry for switching a single microphone and push-to-talk features on transmitter-SSB generator combinations.

Use Model 51MCA with B&W 5100-5/51SB-B Use Model 51MCA-B with B&W 5100/51SB UseModel51MCA-C withCollins32V/B&W51SB

#### **Tuning Knobs**

Satin-etched, machined aluminum knobs dress up any piece of equipment...give it a professional appearance. Four sizes available, one plain, three skirted. Models 900-903.

#### **Incremental Dial Plate**

Just right for indexing any rotating knob. Highly attractive. Marked with white lines over soft grey finish.  $3\frac{1}{4}$ " diameter. Model 3828.

#### Frequency Marked Dial Plates

Ideal for use with B&W turret assemblies and other bandswitched assemblies. Measuring  $2\frac{1}{4}''$  in diameter, each is marked with five band positions.

Model 3818 is marked 3.5-7-14-21-28Model 3819 is marked 160-80-40-20-10Model 3829 ( $3\frac{1}{2}$ " diameter) is marked 3.5-7-14-21-28

#### Write for literature, or see these fine products on display at your distributor's



## BARKER & WILLIAMSON, INC.

237 Fairfield Avenue, Upper Darby, Pa.

# Calibration on the nose... *Hanks to* PR's 100 K.C. FREQUENCY STANDARD

A dependable secondary frequency standard is a MUST for today's amateur station ... to determine band-edge ... to keep the VFO and receiver properly calibrated. Now you can buy a really dependable, commercial-quality PR 100 Kc. Crystal at reasonable cost. The Type Z-6A is hermetically sealed, razor-accurate, unconditionally guaranteed. Get it at your jobber.





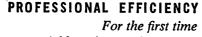
EXPORT SALES: Royal National Company, Inc., 8 West 40th Street, New York 18, N. Y., U.S. A.

#### Section Communications Managers of the ARRL Communications Department

**Reports Invited.** All amateurs, especially League members, are invited to report station activities on the first of each month (for preceding month) direct to the SCM, the administrative ARRL official elected by members in each Section. Kadio club reports are also desired by SCMs for inclusion in QST. ARRL Field Organization station appointments are available in the areas shown to qualified League members. These include ORS, OES, OPS, OO and OBS. SCMs also desire applications for SEC, EC, RM and PAM where vacancies exist. All amateurs in the United States and Canada are invited to join the Amateur Radio Emergency Corps (ask for Form 7).

		ATLANTIC DIVI	SION 717 Porter St. 3707 Woodbine Ave. 800 Lincoln Ave	
Eastern Pennsylvania	W3PYF	Clarence Snyder	717 Porter St.	Easton
Maryland-Delaware-D. C.	W3PRL K2BG	J. W. Gore Herbert C. Brooks	3707 Woodbine Ave. 800 Lincoln Ave.	Baltimore 7, Md. Palmyra
Southern New Jersey Western New York Western Pennsylvania	K2BG W2SJV W3NCD	Herbert C. Brooks Edward Graf	81 King St. RFD 1	Tonawanda
Western Pennsylvania	WINCD	K. M. Heck	RFD 1	Sharpsville
Illinois	W9YIX W9NTA	George Schreiber	SION 239 S. Scoville Ave. 276 West Sumner Ave. 929 S. 7th Ave.	Oak Park
Indiana	W9NTA	Seth L. Baker Reno W. Goetsch	276 West Sumner Ave.	Martinsville
Wisconsin	W9RQM	DAKOTA DIVIS	929 S. /th Ave.	Wausau
North Dakota South Dakota	WØKTZ WØFLP	Elmer J. Gabel		Hankinson
South Dakota Minnesota	WØFLP WØMXC	Les Frice Charles M. Bove	Custer State Park 1611 1/2 E. Lake St.	Hermosa Minneapolis 7
		DELTA DIVISI	ION	
Arkansas	W5FMF	Owen G. Mahaffey	Do- 157	Springtown Metairie
Louisiana Mississippi	W5FMO W5WZY W4SCF	Thomas J. Morgavi Julian G. Blakely Harry C. Simpson	3409 Beaulieu St. 525 So. Main St.	Greenville
Tennessee	W4SCF			Memphis
Kentucky	W4SBI	GREAT LAKES D Robert E. Fields Thomas G. Mitchell Wilson E. Weckel	Sil Central Ave (Kentucky side)	Williamson W Va
Michigan	W4SBI W8RAE W8AL	Thomas G. Mitchell	531 Central Ave., (Kentucky side) 409 Liberty 2118 Tuscarawas St., W.,	Buchanan
Ohio	W8AL	THINGON DIVIC	2118 Tuscarawas St., W.,	Canton 8
Eastern New York	W2EFU	George W. Tracy Harry J. Dannals Lloyd H. Manamon	1138 North Country Club Drive	Schenectady
Eastern New York N. Y. C. & Long Island Northern New Jersey	W2TUK	Harry J. Dannals	139 East Zoranne Drive	Farmingdale, L. I.
Northern New Jersey	W2VQR	MIDWEST DIVI	709 Seventh Ave.	Asbury Park
lowa	WØBDR	Russell B. Marquis	807 North Fifth Ave.	Marshalltown
Kansas Missour i	WOICV	Earl N. Johnston	1100 Crest Drive 15 Sandringham Lane	Topeka Ferguson 21
Nebraska	WØICV WØGEP WØCBH			North Platte
Connecticut	W1EFW	NEW ENGLAND DI	53 Homesdale Ave.	Southington
Maine W	VIBPI/VVA	Allan D. Duntley	33 Homesdale Ave.	Casco
Hastern Massachusetts	WIALP	Frank L. Baker, jr.	91 Atlantic St.	North Quincy 71
Western Massachusetts New Hampshire	WIHRV WIHS	Harold I. Preble	22 Mutter St. Route 4	Easthampton Concord
Rhode Island	WIHS WIKKR	Walter B. Hanson. ir.	54 Locust St.	Concord Providence 6
Vermont *		NODTHWESTEDN		Barre
Alaska	KL7AGU W7IWU W7CT W7ESJ W7FLX	Dave A. Fulton Alan K. Ross Leslie E. Crouter Edward F. Conyngham Victor S. Gish	Box 103 2105 Irene St.	Anchorage
Idaho Montana	W71WU	Alan K. Ross	2105 Irene St.	Boise Helena
Oregon	W7ESJ	Edward F. Conyngham	11901 Powell Blvd.	Portland
Washington	W7FLX	Victor S. Gish	SII East /Ist St.	Seattle 5
Hawaii	KH6AED	Samuel H Lewbel	P.O. Box 3564 539 Birch St. 1946 Harmil Way 3018 Berlin Way 6 Colonial Way	Honolulu
Nevada	W7JU W6WGO	Ray T. Warner	539 Birch St.	Boulder City
Santa Clara Valley East Bay	WOWGO	R. Paul Libbs Roger L. Wixson	3018 Berlin Way	San Jose Oakland 2
San Francisco	W6FDJ W6GGC	Walter A. Duckiey		San Francisco
Sacramento Valley San Joaquin Valley	W6]DN W6]PU	Harold L. Lucero Ralph Saroyan	1113 Elinore Ave. 3639 Mono St.	Dunsmuir Fresno
· · · · · · · · · · · · · · · · · · ·	-	POLNOKE DIVI	SION	
North Carolina South Carolina	W4RRH	B. Riley Fowler Bryson L. McGraw	Box 143 227 Kalmia Road	Morgantown Columbia
Virginia	W4HMG W4KX	Ionn Carl Morgan	c/o Radio Station WFVA, Box 269	Fredericksburg
West Virginia	W8PQQ	Albert H Hiv	1013 Belmont St	Forest Hills, Charleston 4
Colorado	WOHEM	Lames B Simpson	DIVISION	Colorado Springs
Utah	W7LOE W7PKX	James L. Dixon	931 Childs Ave., P.O. Box 1045	Ogden
Wyoming	W7PKX	Wallace J. Ritter SOUTHEASTERN D	P.O. Box 797	Sheridan
Alabama	W4MI W4FE	foe A. Shannon		Cottondale
Eastern Florid <b>a</b> Western Florid <b>a</b>	W4FE W4MS	Arthur H. Benzee	P.O. Box 358 1003 E. Blount St. 459 Fairway Hill Drive, S.E.	Howey-in-the-Hills Pensacola
Georgia	W4MS W4CFJ	Edward J. Collins William F. Kennedy William Werner	159 Fairway Hill Drive, S.E.	Atlanta
West Indies (Cuba-P.RV.I.)	KP4DJ	William Werner	563 Ramon Llovet	Urb. Truman, Rio Fiedras P. R.
Canal Zone	KZ5RM	Roger M. Howe	Box 462	Urb. Truman, Rio Fledras, P. R. Balboa Heights, C. Z.
	WECHENT	SOUTHWESTERN D	01VISION 6707 Beck Ave. 1020 East Maryland Ave. 4427 Pescadero	North Hollywood
Los Angeles Arizona	W6CMN W7OIF	William J. Schuch Cameron A. Allen	1020 East Maryland Ave.	Phoenix
San Diego	W6LRU	Don Stansifer	4427 Pescadero 90 Grapevine Road	San Diego 7 Oak View
Santa Barbara	W6QIW	WEST GULF DIV	/ISION	
Northern Texas*	WSTFP W5G1Q W5QDX W5FPB	Ray A. Thacker Ewing Canaday	4700 West Hanover	Dallas
Oklahoma Southern Texas	W5ODX	Hwing Canaday Morley Bartholomew	RFD 7. Box 65	Stillwater Austin
New Mexico	W5FPB	Morley Bartholomew Einar H. Morterud	RFD 7, Box 65 2717 Quincy St., N.E.	Bel Air Albuquerque
Maritime	VEIWB	Einar H. Morterud CANADIAN DIV D. E. Weeks Richard W. Roberts Cordon A. Lynn	R.R. 3	St. Stephen, N. B.
Ontario	VEIWB VE3NG	Richard W. Roberts	R.R. 3 170 Norton Ave. P.P. No. 1	St. Stephen, N. B. Willowdale, Toronto, Ont.
Quebec	VE2GL	Gordon A. Lynn	R.R. No. 1	Ste. Genevieve de Pierrefonds, P. Q.
Alberta	VE6MJ	Sydney T. Jones Peter M. McIntyre	10706-57th Ave.	Edmonton, Alta. Vancouver, B. C.
British Columbia	VE7JT	Peter M. McIntyre	981 West 26th Ave.	Vancouver, B. C.
Yukon Manitoba	VE4HL	John Polmark	109-13th, N.W.	Portage la Prairie, Man.
Saskatchewan	VESHR	Harold R. Horn	1044 King St.	Saskatoon
4				

\* Official appointed to act temporarily in the absence of a regular official.



commercial broadcast styling in one COMPLETE AMATEUR RADIO STATION



A completely contained unit in a handsome console cabinet-transmitter/exciter, linear power amplifier, receiver-affording the finest in V.F.O. or crystal. SSB, AM and CW transmission and reception. You need supply only the antenna, microphone and AC power. All the wiring is complete, and external connections are provided for antennae and microphone. The transmitting and receiving units are located for maximum efficiency in coordinated operation. A special communications speaker is positioned above the operating shelf directly in front of the operator. Console is mounted on casters and is easily expandable. Three blank panels provided in the basic cabinet for installation of any additional equipment desired. All safety and protective features incorporated. Completely enclosed, fused with the main power relay controlled by a key lock. Entire back of cabinet is enclosed and perforated for maximum ventilation and heat dissipation. \$1495.00



4401 W. Fifth Avenue • Chicago 24, Ill.



model HT-30 transmitter/exciter

Built in V.F.O. reads directly in kilocycles. V.F.O. stability is equal to most crystals-009%. There are also provisions for 1 crystal for fixed frequency operation. Selective filter system is same used by commercial communications companies for reliable sideband selection to assure continued suppression of unwanted side band energy (down 40 db or more) and distortion products. New 50 db range meter for constant monitoring of r-f output and carrier suppression. Voice control system built in with adjustable delay and anti-trip features. Front panel controls allow selection of AM, CW, and upper or lower side band. \$495.00



model SX-100 receiver "Tee-Notch" Filter provides a stable nonregenerative system for the rejection of unwanted heterodyne in SSB. The "Tee-Notch" also produces an effective steepening of the already excellent 50 mc i-f pass band (made famous in the SX-96). Upper or lower side band selectable by front panel switch. Notch depth control for maximum null adjustment • Antenna trimmer • Plug-in laboratory type evacuated 100 kc quartz crystal calibratorincluded in price • Second conversion oscillator crystal controlled-greater stability through crystal control and additional temperature compensation of high frequency oscillator circuits.

model HT-31 linear power amplifier

Continuous frequency coverage from 3.5 mc to 30 mc • Pi-network output for efficient harmonic and T.V.I. suppression • Major T.V.I. suppression built in • Does not require an antenna tuner as will feed loads from 50 to 600 ohms • Full metering of all important circuits, including input in watts • Employs two 811-A zero bias triodes in parallel. The input system is designed to be fed from a 50-70 ohm unbalanced line and requires a maximum of 10 watts drive on 80 meters. The grid tank circuit is balanced to provide all band neutralization. \$395.00

# THE AMERICAN RADIO RELAY LEAGUE, INC.,

is a noncommercial association of radio amateurs, bonded for the promotion of interest in amateur radio communication and experimentation, for the relaying of messages by radio, for the advancement of the radio art and of the public welfare, for the representation of the radio amateur in legislative matters, and for the maintenance of fraternalism and a high standard of conduct.

It is an incorporated association without capital stock, chartered under the laws of Connecticut. Its affairs are governed by a Board of Directors, elected every two years by the general membership. The officers are elected or appointed by the Directors. The League is noncommercial and no one commercially engaged in the manufacture, sale or rental of radio apparatus is eligible to membership on its board.

"Of, by and for the amateur," it numbers within its ranks practically every worth-while amateur in the nation and has a history of glorious achievement as the standard-bearer in amateur affairs.

Inquiries regarding membership are solicited. A bona fide interest in amateur radio is the only essential qualification; ownership of a transmitting station and knowledge of the code are not prerequisite, although full voting membership is granted only to licensed amateurs.

All general correspondence should be addressed to the administrative headquarters at West Hartford, Connecticut.



President . .

#### **Past Presidents**

HIRAM PERCY MAXIM, W1AW, 1914-1936 EUGENE C. WOODRUFF, W8CMP, 1936-1940 GEORGE W. BAILEY, W2KH, 1940-1952

#### Officers

.... GOODWIN L. DOSLAND, WØTSN Moorhead, Minnesota

First Vice-President . . . . WAYLAND M. GROVES, WSNW P.O. Box 586, Odessa, Texas

Vice-President . . . . . . . FRANCIS E. HANDY, W1BDI 38 La Salle Road, West Hartford, Connecticut

Vice-President . . . . . . . . PERCY C. NOBLE, W1BVR 37 Broad St., Westfield, Massachusetts

Secretary . . . . . . . . . . . . A L BUDLONG, W1BUD 38 La Salle Road, West Hartford, Connecticut

Treasurer . . . . . . . . . . . . DAVID H. HOUGHTON 38 La Salle Road, West Hartford, Connecticut

.

#### 

• • •

#### DIRECTORS

#### Canada

#### Atlantic Division

#### **Central Division**

#### Dakota Division

#### Delta Division

#### Great Lakes Division

JOHN H. BRABB 708 Ford Bidg., Detroit 26, Mich. Wice-Director: Robert L. Davis.......W8EYE 247 Highland Ave., Salem, Ohlo

#### Hudson Division

Midwest Division

#### New England Division

#### Northwestern Division

#### Pacific Division

#### Roanoke Division

#### Rocky Mountain Division

#### Southeastern Division

#### Southwestern Division

#### West Gulf Division

## "It Seems to Us..."

# IGY

The concentration with which hams pursue their hobby sometimes insulates them from the events of the outside world, but we doubt if even the most single-minded has failed to read or hear something about the upcoming International Geophysical Year. Beginning just a year from now, it will see an unprecedented cooperative effort on the part of scientists all over the world in collecting scientific data calculated to increase man's knowledge of the planet he inhabits. Dr. Berkner's article in this issue describes the overall objectives and something about the plans for their accomplishment. It's good reading, so take off a few minutes from your rag-chewing or DX-hunting and see what it's all about.

Does the radio amateur fit into this picture? Indeed he does. Scientific organizations are looking to him to provide assistance of a type that no other body of hobbyists — or professional organization — could supply. Plans for one such project, involving observations of amateur signals with the object of uncovering the basic causes of some propagation phenomena not now completely understood, are rapidly approaching completion. You'll be hearing more about this soon through the pages of QST and many of you, we know, will want to be active participants.

Probably nothing in recent years has stirred the public's imagination like the proposed Earth Satellite. How amateurs can help in this project is the subject of our second IGY article in this issue. This one won't be easy. It is primarily a task for a group such as a radio club, at least as envisioned at present. It will take technical skill. It will take organizing ability, and it will probably be necessary to enlist the cooperation of industrial and educational laboratories who may be able to lend equipment and space. It will take hard, sustained work. The reward? Satisfaction in chalking up another achievement for amateur radio, and the thrill of having participated in one of the outstanding scientific events of the century. Is your club big enough for the job?

The years 1957–1958 should be a high spot in amateur radio just as they will be in scientific progress. There will undoubtedly be other ways in which amateurs can participate in IGY — one possibility, for example, is that a world-wide communication network will be set up for transmitting information for the Alerts — providing interesting activities for practically anyone that wants to take part. We've made worthwhile contributions to scientific progress in the past; let's make the most of this opportunity to make secure our place in the sun.

#### COMING A.R.R.L. CONVENTION

June 9-10 -- Rocky Mountain Division, Estes Park, Colorado

June 15-16-17 - West Gulf Division, Galveston, Texas

July 6-7-8 — ARRL National Convention, San Francisco, Calif.

July 27-29 — Northwestern Division (Alaskan Territorial), Anchorage, Alaska

July 28-29 — Alberta Province, Edmonton, Alberta

#### A.R.R.L. ALASKA CONVENTION

#### Anchorage, Alaska - July 27-28-29

The Anchorage Radio Club is sponsoring the convention in Anchorage, July 27, 28, 29.

Anchorage is situated on Cook Inlet with the most beautiful mountains in the world all around. To see the sunset in Alaska at this time of year is an inspiring sight. As you look north, you may see the sun setting and rising at the same time.

There will be many awards this year. The registration fee is \$1.50, payable on arrival. There will be a \$5.00 advance deposit charged for anyone who would like the Club to make a hotel reservation for them. Deposit will be refunded upon arrival at hotel.

The Anchorage Amateur Radio Club found it necessary to change the dates of the convention to July 27, 28, and 29 so that all amateurs could participate in the evacuation of the cities in the Territory of Alaska on July 22.

You can drive to Alaska now from anywhere in the States. So, pack up your old kit bag full of harmonics and plan a vacation in Alaska.

#### A.R.R.L. ALBERTA CONVENTION

#### Edmonton, Alberta, Canada — July 28-29

The Northern Alberta Radio Club is sponsoring the 1956 A.R.R.L. Alberta Convention to be held in Edmonton, Alberta, Canada, on Saturday, July 28 and Sunday, July 29.

Feature speaker will be Goodwin L. Dosland, WØTSN, President, American Radio Relay League, who will present an address of interest to all amateurs. There will be activities for all: for the OM; technical talks and demonstrations, an on-the-air station, contests; and, for the YL or XYL, who is not technically-minded, an entirely separate social program. There will be fun for the entire family with contests for all.

Plan to be in Edmonton, July 28 and 29. Edmonton is situated in Canada's Mountain Playground near the world-famous Jasper and Banff National Parks.

Advance registration fee of \$5.00 for each OM, \$3.00 for each YL or XYL includes the main banquet aud Sunday Buffet Lunch. For further details and accommodation assistance, write N.A.R.C., Box 163, Edmonton, Alta.

#### HAMFEST CALENDAR

Illinois — The Annual Central Illinois Radio Amateur Picnic will be held on Sunday, July 15, at Spitler Woods, 8.3 miles from downtown Decatur off route 121, Admission free. Bring your own lunch. Registration, 11:00

Illinois — Hamfesters Radio Club is holding their 22nd annual picnic at a new site, on Sunday, August 12, at Santa Fe Park, 9100 So. Wolf Road. Site can be reached from the east by taking Route 4A (Archer Ave.) to 87th Street, in Willow Springs, and turning west to the Grove. From the west, take Route 66 to 79th Street, east to Wolf Road. Kiddie rides, convenient parking right at one of the many tables, modern facilities, and plenty of shade, are some of the features of the Park. Radio displays, food and refreshments. Bring your equipment for sale or trade. Events for kiddies and grownups, at the liveliest and friendliest gathering in the midwest. Advance donations, \$1.00; \$1.25 at the gate. Contact W9IWR for tickets or information.

Indiana — The Indiana Radio Club Council's Annual Hamfest will be held in Franke Park, Fort Wayne, Indiana, Sunday, July 15. Registration, \$1.50. Plaques to be awarded to Indiana club winning Field Day contest, and to Indiana's "Outstanding Amateur." Certificate awards to winners of other Council-sponsored contests. There will be entertainment, activities and items of general interest for the young and old. Plenty of picnic tables, also a shelter house.

and old. Plenty of picnic tables, also a shelter house. Indiana — The Turkey Run V.H.F. Picnic at Turkey Run State Park on July 29. Registration begins at 9:00 A.M. Bring the family and enjoy a basket lunch with us. Swap table and activities for the ladies. For additional information, write W9ZHL, P. O. Box 186, No. Terre Haute, Indiana.

Iowa — The annual picnic sponsored by the South West Iowa Amateur Radio Association is to be held July 15, at McKinley Park in Creston, Iowa. All amateurs invited.

Maryland — The Maryland Emergency Phone Net will hold its annual picnic at Braddock Heights Park, in Braddock Heights, Maryland (5 miles west of Frederick, Maryland, on Route US 40-A) on Sunday, July 22, from 10:00 A.M. until — . There will be contests, ladies' and children's programs. and a rummage sale. Advance registration from C. C. Worsley, W3TYJ, 104 Northwood, Silver Spring, Maryland, at 50¢ each; children under 12 admitted free.

Michigan — The Saginaw Valley Amateur Radio Association will be host to the amateurs of Michigan at the MEN and BR picnic to be held in Saginaw on July 15. Lots of entertainment, games, and contests for the hams, XYLs, and Jr. Ops. All hams and their families are cordially invited. Registration, \$1.00 for hams; 50¢ for XYLs; children free. Advance registration through W8COW, 2825 Cooper Street, Saginaw.

Montana — The 21st annual Glacier-Waterton International Peace Park Hamfest will be held Saturday and Sunday, July 21-22, at Apgar Camp Ground, West Glacier, Montana, on beautiful Lake McDonald in Glacier National Park. Special events and contests. Cabins, camping and trailer space available. Come as you are and bring the XYL and Jr. Ops. for an enjoyable visit to Montana. For further information, write Frank B. Hart. W7UPR, Route 1, Sunset Drive, Kalispell, Montana.

Pennsylvania — The South Hills Brass Pounders and Modulators, Inc. announce their 18th annual hamfest to be held on Sunday, August 5, at Totem Pole Lodge South Park, Pittsburgh, Pa. Festivities start at 12:00 noon. The inevitable Swap and Shop, plus demonstrations and activities for young and old, will make this the outstanding ham event of the year. Games to keep the Jr. Op busy. Contests to occupy the XYL. Plenty of picnic space. Plan now to attend. Register in advance and save. Pre-registration ends July 21. Make checks payable to South Hills Brass Pounders and Modulators, Inc. Send \$1.50 to S. J. Zolinas, W3QWW, 423 Parkwood Road, Pittsburgh 10, Pa. Tickets \$2.00 at the door. Novice tests will be given; bring your examination papers. Club station, W3PIQ/3, will operate on 29.2 Mc. to "zero in" the mobiles. See you at the hamfest.

Ohio — The Cleveland Area Council of Amateur Radio Clubs will hold an all-day basket picnic at Granger Lake Park on Sunday, July 29. Games for all, plenty of fun. Bring the kiddles and XYL. Registration 1:00 r.M. Admission \$2.50 per family. Granger Lake is located on Medina County Route \$21 between U. S. Route 21 and Ohio Route 94. Contact W8PCJ for additiona! information.

## The International Geophysical Year

A World-Wide Scientific Program

BY L. V. BERKNER \*

• In just twelve months the International Geophysical Year - the "IGY" - will be in full swing. Plans now approaching completion contemplate that radio amateurs will be in there pitching along with scientific teams from fortysome nations in all parts of the globe. This article, adapted from an address given at the IGY Symposium of the American Association for the Advancement of Science held at Atlanta, Ga., gives the background picture of the IGY - the areas in which new knowledge is sought and the methods by which scientific data will be accumulated. The author is President of the International Council of Scientific Unions and Vice President of the Special Committee for the International Geophysical Year.

Dr. Berkner, by the way, also was 9AWM in the early '20s. Old timers will recall his station as being prominent in DX and traffic handling in the 200-meter era.

TIGY, one should endeavor to visualize the gross setting of our environment. We live on the surface of a huge globe, some 8000 miles in diameter, hanging in space a few million miles from a number of other planets that circle the Sun. We can dig holes perhaps 5 or 6 miles into the surface of our planet or descend to the ocean bottom, but this is the limit of direct observation downward. We are surrounded by a heavy atmosphere, opaque except for the narrow "window" at the wavelengths of light, and a

\* President, Associated Universities, Inc., 350 Fifth Ave., New York 1, N. Y.

#### •

Dr. John P. Hagen, Director of the Earth Satellite Project, displays a scale model of the three stage rocket which will propel the first man made satellite into its orbit. The model, 1/25th of actual size, shows the various parts of the 72 foot long rocket which measures only 45 inches in diameter, at its base. Shown are the first stage rocket, right foreground, the second stage and the third, with satellite attached. A pointed nose cap which drops away from the man made moon encases the satellite on its flight outside the earther's atmosphere.

(Wide World Photos)

July 1956

little larger "window" that admits some radio wavelengths from space. But only recently has man risen as much as six miles above the surface. Thus our existence has been confined to a thin veneer within 5 or 6 miles from the surface of our globe. It is a veneer sandwiched on the upper side by the insulating atmosphere and the space beyond, and on the lower side by the unplumbed depths of the Earth's interior.

The environment within this veneer is controlled almost completely by circumstances arising outside of it. The character of our continents and oceans depends in an important way on events that occur far below the surface and within the Earth's interior. The energy that supports our daily existence comes largely from the Sun, 92,000,000 miles away. This solar energy varies somewhat with time, although, unfortunately, some of the most important changes are apparent only at wavelengths that do not penetrate our atmosphere. Even the atmosphere in which we are immersed and the oceans around us are in complex fluid motion, driven by energy received from the Sun. And our Earth and its atmosphere fly through a space filled with all sorts of atoms and electrons and streams of particles flying at high speed and other miscellaneous "crud," and perhaps even magnetic or electric fields in space. Moreover, our written history of observation of the system extends at most over only a millionth of its lifetime, so that the character, extent, and



rapidity of major changes are not clearly defined or understood.

#### **Geophysical Problems**

The objective of geophysics is to describe the character of our surroundings so that the organization and the interrelationship of the several elements of those surroundings can be comprehended. Since man cannot "see" very far, or very much, by direct observation, he must use the tools of every natural science to acquire information from which the character of his surroundings can be deduced. Since he is largely insulated between the layers of Earth and atmosphere, he must follow assiduously every observable clue that nature provides, so that its real meaning and its relationship to other parts of the system can be developed. Gradually, step by step, man is constructing a mutually consistent description of his surroundings. And as man learns to understand, and to describe the nature of his surrounding environment, he can invent means of utilizing it for his benefit, or at least circumventing its more damaging aspects.

Consider, as an example, such an obvious question as: How much energy does the Earth receive from space and how much and in what way does this energy change with time? Clearly this is a very important question since this energy is the basis of warmth and growth; it drives the circulation of our atmosphere and oceans, thereby creating climate and weather; it ionizes our atmosphere to support our longdistance communications; it determines the extent of ice storage near the poles, thereby adjusting our ocean levels; its changes may provide critical trigger effects that may initiate a whole chain of the most important consequences to our daily lives.

To measure the received energy and its changes is a complex matter that only now is becoming possible. In the visible spectrum of the Sun, the heat balance of energy received by the Earth and radiated back to space depends greatly on the relative cloud cover of the Earth. Just how this varies from day to day, week to week, or year to year, is not known. Measurements of the Earth's albedo 1 by means of the artificial Earth satellite in the next few years may answer this vital question with reasonable precision for the first time. Then, we will know the variation of the driving energy that underlies meteorological events. The invisible radiation, the ultraviolet and X-rays from the Sun can be deduced by measuring their ionizing effects on the outer atmosphere, or by direct observations with rockets or the artificial Earth satellite. At these wavelengths the variations of solar radiation are known to be very large, and though the total energy is small, the radical changes may trigger much larger energy changes in the unstable atmosphere through variation in critical photochemical products. Energy received from particles must be deduced by observation of the aurora, the air glow, metcors, and cosmic rays. Again, while the total energy from such sources may be small, the variations may well trigger radical changes in the unstable atmospheric system of circulation. Likewise, the interchange of energy between the atmosphere and the oceans is vitally affected by the circulation and heat storage of the ocean systems.

No one would deny that if we are to understand and perhaps control our weather and climate, we must observe and define the relative part played by each element of this complex system. But the solution of such fundamental and complex geophysical problems requires careful and coordinated observation of the events of our environment over the whole Earth. To obtain such data is the objective of the International Geophysical Year.

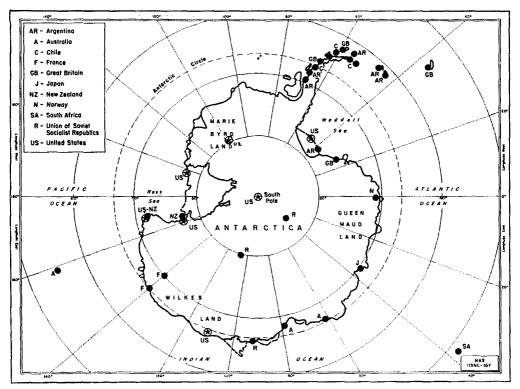
#### What the IGY Is

During the International Geophysical Year, from July 1, 1957 to December 31, 1958, the nations of the world will undertake a concentrated series of geophysical observations in accordance with a well-formulated international cooperative plan. The objective of the plan is to describe in detail the world-wide pattern of each of many terrestrial phenomena such as weather disturbances, ionospheric and geomagnetic storms, aurora displays, et al, and the changes of pattern of the disturbances as they develop in time. Since a single observer on the Earth sees only that aspect of a terrestrial disturbance apparent in his own locality, the whole pattern of the disturbance can be described only after synthesis of many simultaneous observations at suitably spaced intervals over the Earth's surface. What is needed is the sort of picture of the detailed structure and of successive changes of the event that would be seen by an observer looking at the Earth from space.

Because terrestrial phenomena recognize no national boundaries, their description requires common agreement among nations on the places where observation should be undertaken, the kinds of measurements to be made, the observing apparatus to be used, the standards and timing of measurements, and the form of presentation and publication of the results. This agreement has been arranged among the scientists and governments of the world by the International Council of Scientific Unions functioning through its Comité Spécial Année Géophysique Internationale.

During the IGY, observations will be undertaken in eleven branches of geophysics including meteorology, geomagnetism, the aurora, the air glow, ionospheric physics and disturbance, geodesy (precise latitudes and longitudes), cosmic rays, glaciology and climatology, oceanography, gravity, and seismology. Moreover, the Sun will be under continuous observation by a score of stations around the Earth for changes in sunspots, bright chromospheric cruptions, changes in the photosphere, and modifications of the

<sup>&</sup>lt;sup>1</sup> "Albedo" is an astronomical term, and is the ratio of the light reflected from an unpolished surface to the total of light falling upon it.



corona that may underlie the origins of resultant disturbances on the Earth. In fact, the interval 1957-58 was chosen for the IGY because the activity on the Sun will be nearing the maximum of its eleven-year cycle, rising sharply from the minimum in 1954 to the interval of the IGY when solar effects on the Earth are likely to be the greatest of the present epoch.

While many kinds of observations will be made continuously or at least several times each day, the more difficult, or the specialized and concentrated observations, will be made by all geophysical stations on a specific calendar of Regular World Days. Three to five Regular World Days are scheduled each month. In addition, just after the equinoxes in March and September, and the solstices in June and December, ten-day intervals of very concentrated observation of meteorological and related phenomena, known as World Meteorological Intervals, are scheduled in the attempt to define more sharply meteorological effects at the time of seasonal change. When unusual events are observed on the Sun that may presage magnetic, ionospheric, or auroral disturbances, an Alert will be transmitted to all observers several days in advance of the expected disturbance. If conditions persist on the Sun that are likely to produce terrestrial disturbance, a Special World Day will be announced one day in advance of the expected disturbance over a worldwide communication network, so that all stations will be ready when the disturbance begins. The predictions will be made by the Central Radio Propa-

July 1956

gation Laboratory of the National Bureau of Standards, Boulder, Colorado, with the advice of centers at Paris and Tokyo that will assess the data from which predictions are formulated.

#### **Observation** Points

Since geophysical stations cannot be thickly spaced everywhere, especially over the oceans, a world grid or network of stations has been organized. This network will involve thousands of observing stations. It includes lines of stations from pole to pole along meridians  $70^{\circ}$ - $80^{\circ}$ W,  $10^{\circ}$ E, and  $140^{\circ}$ E, with auxiliary meridians across Asia at approximately  $105^{\circ}$ E and  $90^{\circ}$ E. Crossing these are a band of stations around the equatorial zone that includes the geographic and geomagnetic Equators, and regions of intense observation around the geomagnetic poles of the Arctic and Antarctic in the vicinity of the zones of maximum auroral activity ( $23^{\circ}$  below the geomagnetic poles).

Special emphasis is given to normally inaccessible regions such as the Antarctic where 12 nations plan more than 30 bases to form a network over the unknown "seventh continent." Antarctic observations will be made not only in all branches of geophysics, but also field parties will branch out over the continent to make auxiliary observations as well, such as measurement of the ice thickness so that a reliable estimate of the total of Antarctic ice above sea level can be made. This survey will tell us, for example, whether the Antarctic is a real continent, or only a group of islands overlaid by an immense ice sheet, how fast the ice is melting, and how much the seas will rise as the Antarctic warms. Measurements of scismology and gravity bearing on the interior structure of the Earth will be included in the inaccessible regions to be occupied during the IGY.

In the Antarctic, the United States plans six stations: The main base and air base, Little America, near Kainan Bay 77°S, 162°W; alternate air and support base, McMurdo Sound 77°S, 172°E; main base, Knox Coast 67°S, 110°E; main base, Weddell Sea, 75°S, 62°W; advanced base, Marie Byrd Land, 83°S, 120°W; advanced base, South Pole, 90°S. This is the first attempt to establish a base on the two-mile high plateau at the South Pole In addition, the U. S. plans to provide assistance to New Zealand's two scientific stations at McMurdo Sound and Cape Adaire, 179°E, 72°S. Field parties will fan out from these stations and regular air service from New Zealand to Little America and McMurdo Sound is anticipated, with local air service between bases. In addition to New Zealand and the United States, other nations are planning Antarctic or sub-Antarctic bases as follows: USSR, three; Australia, three; Great Britain, nine; France, three; Japan, one; Norway, one; South Africa, one; Chile, three; Argentina, eight; with possibly two other bases by these or other nations. Thus, the whole continent will be covered, with many additional stations on islands, such as Macquaric, Kerguellen, and South Georgia, in the surrounding sub-Antarctic seas. Even more extensive geophysical research is planned for the now more accessible Arctic regions, of which far northern Canada is most important since it contains the north magnetic pole.

To give utmost meaning to the Antarctic work. the participating nations have joined in a series of Antarctic conferences at which joint plans have been developed. They have agreed on the location of bases to provide the best distribution of stations from the point of view of the required scientific observations. They have developed a joint radio network between stations to ensure quick interchange of observations. They have agreed on an Antarctic weather central to be established by the United States at Little America. Here, Antarctic meteorological data will be received daily, and Antarctic weather maps drawn and forecasts formulated. For the first time the Antarctic meteorological pattern will be defined not only for scientific understanding, but also to aid day-to-day Antarctic operations in the other scientific fields. Collaboration will provide mutual support for field parties from bases of other nations, and greatly reduce the hazards of field work. The Antarctic program represents international collaboration of the highest type.

#### Questions Under Study

But the concentration of work in the Antarctic is only an example of the work of more than 40 great nations in the international planning for the IGY over the whole Earth. Typical of the hundreds of geophysical problems to be examined are questions in meteorology: A huge mass of icy air, wobbling unstably like an inverted jar of jelly, rests on the two-mile high Antarctic plateau. From time to time, a huge cold mass breaks off to come tumbling down from the plateau and originating the meteorological shock waves described by Simpson on the Scott Expedition of 1911-12. The network of Antarctic and of meridianal stations is designed to answer questions such as: How do these shock waves move and influence the Earth's weather? How much interchange of air mass occurs between northern and southern hemispheres? At what levels does this interchange occur?

In geomagnetism: How do the electro jets flowing daily between the geographic and geomagnetic equators form and dissipate? What are the effects of these electro jets? How much electric current flows in auroral arcs? How do geomagnetic storms affect the electron distribution in the ionosphere?

In aurora: When auroral arcs are displayed, do they extend all around the Earth? During geomagnetic storms, do auroral displays move closer to the equator, or do they spread out over a wider band both north and south of the zone of maximum auroral activity? Do auroral arcs appear in corresponding Arctic and Antarctic latitudes simultaneously? Is there a zone of auroral activity near the geomagnetic poles during geomagnetically quiet intervals?

In oceanography: Are the bottoms of the oceans dying with loss of oxygen? What is the cause of the seasonal lowering of the oceans near the polar regions, and do they lower alternatively or simultaneously at both poles?

In cosmic rays: From geomagnetic focussing of cosmic rays into certain regions of the Earth, what can be ascertained of their nature and processes of origin? What is the character of the Earth's field outside the atmosphere where it couples with the particles of space?

In the ionosphere: How do ionospheric disturbances that affect radio transmission develop in size and move from the poles during a geomagnetic storm? Are existing theories of ionospheric disturbance on the right track? How does radio absorption develop and move at the time of disturbance?

In geodesy: What is the exact location of any point on the Earth? (New methods promise an increase in accuracy between 500 and 100 feet.) Consequently, what is the exact shape of the Earth? From precise observation of its distortion under the pull of the Moon and the Sun, what is its rigidity and what can be deduced of its interior structure?

To examine such typical problems, every type of available instrumentation will be used, including ships at sea, instrumented balloons launched daily to altitudes of nearly 20 miles, dozens of rockets carrying instruments up to (Continued on page 126)

## **Twenty-Five Watts for the Beginner**

A Simple 80-Meter C.W. Transmitter and Power Supply

BY C. VERNON CHAMBERS, WIJEQ

• This simple transmitter is an inexpensive job designed for the beginner who wants to get started on 80 meters. It features crystal control, use of a lowcost but rugged sweep tube, simple and neat construction, d.c. and r.f. indicators, TVI preventive measures, and an antenna coupler. The article also describes a combination power unit that will supply the regenerative receiver described in the June issue, as well as this transmitter.

THE TRANSMITTER AND POWER SUPPLY shown in the photographs were designed to complete a simple station for the beginner when combined with the regenerative receiver described in an article in the June issue.<sup>1</sup> The points brought out in that article in argument for building one's own first receiver apply equally to the rest of the station equipment. For learning the whys and hows of amateur equipment, there is no substitute for firsthand experience. Few, if any, of the components used in this transmitter will be wasted when the time comes to go to higher power. In fact, the unit might be used intact as an element in a rig of higher power. Meanwhile, it will provide the beginner or Novice with a dependable, relatively-inexpensive transmitter that is easy to construct and operate. The

<sup>1</sup> Mix, "The Novice Special," QST, June, 1956.


unit includes an output-coupling circuit designed for use with a balanced antenna system. The supply for the transmitter will also take care of the receiver described in the June issue.

#### Transmitter Circuit

The circuit of the one-band oscillator-type transmitter is shown in Fig. 1. It is the familiar crystal-controlled arrangement of a tuned-grid tuned-plate oscillator circuit. It works well with a large variety of tubes. In this case, the tube — a 6DQ6A — is an inexpensive one recently developed for TV sweep-circuit applications. The tube sells to hams and servicemen for only \$2.25 or so. It has high perveance which means that high power output can be obtained with low driving power.


In this circuit, the feed-back path is provided through the grid-plate capacitance of the tube. Oscillation will take place when the plate tank circuit  $C_1L_2$  is tuned slightly higher than the crystal frequency. For the Novice, the crystal frequency must fall in the 3700- to 3750-kc. range. A screen-grid tube is used because it requires much less grid-driving power than a triode. Therefore, greater output may be obtained without danger of fracturing the crystal. Since the 6DQ6A is one of those tubes that will draw a high value of plate current even when the screen voltage is relatively low, it will provide maximum power output without consuming appreciable screen power.

At the grid side,  $R_1$  and the crystal  $Y_1$  are tied



•

The 25-watt Novice transmitter is built into  $6 \times 7 \times$ 12-inch aluminum utility case (Premier AC-1276). Tuning controls at the left and right are for the antenna coupler and the oscillator plate cir-cuit, respectively. I2, a pilotlamp assembly used as an r.f. output indicator, is below the antenna control.  $I_1$  is at the lower right-hand corner of the panel. The meter is a Shurite model 950. National type R dials are used with the tuning controls and the crystal socket is a Millen 33102.



Top view of the beginner's transmitter. The aluminum chassis measures  $1\frac{1}{2}$  by  $5\frac{1}{2}$  by  $9\frac{1}{2}$  inches (Premier ACH-400). Chassis and panel are fastened together by  $I_1$ ,  $I_2$  and the crystal-socket mounting hardware. The tube socket is centered  $1\frac{1}{2}$  inches in from the panel.  $L_2$ ,  $L_3$  and  $L_4$  are supported by a 5-inch length of 1-inch-diameter wood dowel. The latter is mounted 2 inches above the chassis by means of aluminum brackets. Metal spacers,  $\frac{1}{2}$  inche cone insulators (E. F. Johnson type 135-500).

in parallel and then connected between Pin 5 of the tube and chassis. The customary grid r.f. choke is not required because of the high resistance of the grid leak,  $R_1$ . The cathode of the

6DQ6A is by passed by  $C_3$  to ground so that r.f. will not have to flow through  $R_2$ ,  $MA_1$ , the key leads and the jack,  $J_1$ . Although cathode bias is not ordinarily required in a keyed one-tube

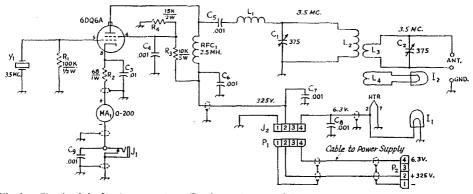


Fig. 1 — Circuit of the Novice transmitter. Fixed capacitors are disk ceramic with values in  $\mu f$ ; rest in  $\mu \mu f$ . C1, C2 - 375- $\mu\mu$ f. variable (Allied Radio, Chicago, Catalog No. 61H009).

- Pilot-light assembly (E. F. Johnson 147-306). I1, 12 -J1 - Closed-circuit jack.

- L<sub>1</sub> - Accontact male connector (Amphenol 86-RCP4). L<sub>1</sub> - Parasitic coil; 5 turns No. 16, ¼-inch diam., turns
- spaced wire diameter. L2. L3 5.5  $\mu$ h. 20 turns No. 20 tinned wire, 1-inch diam., 11/4 inches long.

L4 - Output-indicator coupling loop: 2 turns No. 20

tinned, turns spaced wire diameter. Note: L2, L3 and L4 made from a length of B & W

Miniductor type 3015.  $P_1 - 4$ -contact female cable connector (Amphenol 78-PF4).

-contact (Amphenol male cable connector 86-PM4). RFC1 - National R-100S.

transmitter, a cathode resistor,  $R_2$ , has been incorporated in the circuit. Its purpose is to prevent damage to the meter that might otherwise be caused by excessive current during tuning adjustments. The 0-200 milliammeter,  $MA_1$ , indicates the total cathode current of the oscillator tube.

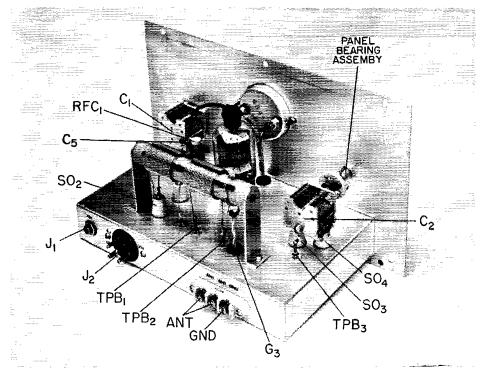
Screen voltage for the 6DQ6A is obtained from the plate supply through  $R_3$  and  $R_4$  which form a voltage divider limiting the screen voltage to approximately 135 volts during normal operation of the transmitter.  $C_4$  is a by-pass capacitor that grounds the screen for r.f.

Parallel feed is used in the plate circuit of the oscillator. The plate choke,  $RFC_1$ , must have high impedance at r.f. to prevent short-circuiting the output circuit. Since the bottom of the choke may not be at ground potential under all circumstances, it is customary to include a by-pass capacitor ( $C_6$ ) at the bottom of the choke as shown in Fig. 1.  $C_5$  allows r.f. currents generated by the tube to pass on into the tank circuit,  $C_1L_2$ , but prevents the application of d.c. to these components.  $L_1$  is a small inductor used to suppress a v.h.f. parasitic oscillation.

A parallel-tuned circuit,  $C_2L_3$ , serves as the antenna coupler for the transmitter. Provision for variable coupling between the oscillator plate circuit and the coupler is made in the mechanical layout.  $L_4$  and  $I_1$  provide an r.f. indicator useful when tuning the transmitter for maximum output. Disk capacitors,  $C_7$ ,  $C_8$  and  $C_9$ , are connected at  $J_1$  and  $J_2$  to attenuate v.h.f. harmonic current in the key leads and the power cable. This is for TVI suppression purposes.  $P_1$ ,  $P_2$  and the associated wiring are for connecting the transmitter to the power supply.

#### Construction

The front view of the transmitter shows the layout of the panel-mounted components. It is advisable to start with this phase of the construction so that the panel, after it has been drilled, may be used as a template for marking the front wall of the chassis. For the sake of finished appearance, protect the front of the panel during the marking process by laying it face down on a piece of soft cloth. Mark the necessary holes on the back side of the panel with a scriber or other sharp-pointed tool, remembering that the lay-out pattern will be reversed. Then drill a guide hole at each point with a No. 33 drill. The holes for the crystal socket and the pilotlamp assemblies are in line across the panel and each is  $1\frac{1}{4}$  inches up from the bottom edge. The socket is at the center and the lamps are  $2\frac{3}{8}$ inches in from the side edges. The shafts for  $C_1$ and  $C_2$  are directly above  $I_1$  and  $I_2$ , respectively, and each is centered  $3\frac{1}{2}$  inches above the bottom edge of the panel.  $C_1$  requires three mounting holes in addition to the shaft-clearance hole and the correct positions may be determined by



Rear view of the 25-watt transmitter.  $J_1$ ,  $J_2$  and the antenna terminals are mounted on the rear wall of the chassis.  $C_2$  is insulated from the chassis by means of an isolantite shaft coupling and a pair of Johnson 135-500 cone insulators,  $SO_3$  and  $SO_4$ .  $TPB_1$ ,  $TPB_2$  and  $TPB_3$  (National TPB bushings) provide insulated through-chassis leads for the antenna coupler. The antenna terminal strip is a Millen type 37303.

#### July 1956


measuring the spacing between the tapped holes in the front of the frame of the capacitor. 'The meter is centered between the tuning controls with its top edge  $\frac{7}{8}$  inch down from the top of the panel.

After the guide holes have been drilled, lay the panel over the front wall of the chassis. Allow the panel to extend  $1\frac{1}{4}$  inches over each end and  $\frac{1}{2}$  inch past the bottom edge of the chassis. The gap at the bottom is to provide clearance for the  $\frac{1}{2}$ -inch lip at the front of the utility box used as the cabinet. Now, using the panel as a template, mark the front wall of the chassis for the drilling of the holes for crystal socket and panel-lamp assemblies.


The panel may now be punched and drilled to accommodate the components. Mounting instructions for the meter are included in the packing box, and the spacing and the size of holes for the erystal socket and  $C_1$  may be determined by direct measurement. The capacitor  $C_1$  has a  $\frac{1}{4}$ inch shaft, but the panel hole should be  $\frac{3}{5}$ -inch diameter to prevent binding when the control is rotated. The lamp-bulb assemblies require  $\frac{7}{16}$ -inch holes and the panel bearing for  $C_2$  takes a  $\frac{3}{5}$ -inch hole. When drilling holes for the lamps and crystal socket, don't forget the similar set of holes that must be made in the front wall of the chassis. In mounting  $C_1$ , use  $\frac{1}{3}$ -inch spacers between the capacitor frame and the panel to prevent the  $\frac{1}{3}$ -inch mounting screws from bending the front rotor plate. Of course the spacers are not needed if you are lucky enough to have some  $\frac{1}{3}$ -inch 6-32 machine screws on hand, or want to cut longer screws down.

The top view of the transmitter shows the meter leads passing through a rubber grommet,  $G_1$ , located in between the tube and the panel.  $RFC_1$  is centered  $1\frac{1}{6}$  inches to the left of the 6DQ6A and a second grommet,  $G_2$ , accommodates the 325-volt lead to the choke. A soldering lug, inserted between the base of  $RFC_1$  and the chassis, is used for grounding the cold side of  $C_6$ .  $C_5$  is connected between the top of the choke and a piece of No. 16 tinned wire that runs straight down to the cone insulator,  $SO_1$ .  $SO_1$  also supports one end of the parasitic coil,  $L_1$ .  $SO_2$ , the stand-off located underneath the coil assembly, is used as a terminal for the leads from the plate end of  $L_2$  and the stator side of  $C_1$ .

A length of 1-inch-diameter wood dowel supports  $L_2$ ,  $L_3$  and  $L_4$  at the rear of the chassis. If a



The pilot-lamp assemblies, I1 and I2, are partially visible in this bottom view f the Novice transmitter. TP<sub>1</sub>, a 1-terminal tie-point strip, supports the meter side of R<sub>2</sub>. TP<sub>2</sub> provides a terminal for the 325-volt lead to R3 and RFC1. The twisted-pair link passing through G3 connects tween I2 and I4. C7 and C8 are located adjacent to Pins 2 and 4, respectively, of  $J_2$ . Pins 1 and 8 of the tube socket face toward the panel side of the chassis.



Top view of a combination supply that will take care of a small receiver as well as the transmitter.

dowel is not readily available you may be able to find an old broom or mop handle that will fit inside the type 3015 Miniductor. If the wood is a bit too small in diameter to provide a snug fit for the coil stock, it may be shimmed up by cementing a few lengths of "spaghetti" in place as shown in the top view. The general idea is that the coils should fit snugly around the form, but still be free to permit movement for coupling adjustments. The coil form is mounted on a pair of homemade aluminum brackets as shown.

A soldering lug to the right of  $SO_2$  (top view) is used for grounding the cold end of  $L_2$ . Feedthrough bushings,  $TPB_1$  and  $TPB_2$ , take care of the through-chassis leads between  $L_3$ ,  $C_2$  and the antenna terminals. The link between  $L_4$  and  $I_2$  passes through the grommet identified as  $G_3$ .

The mounting of  $C_2$  requires particular attention. This capacitor is supported on two 5%-inch cone insulators,  $SO_3$  and  $SO_4$ , as shown in the rear view. Turn the capacitor upside down with the shaft facing you. You will see four small holes in the bottom of the frame of the capacitor. The front hole on the right-hand side, and the rear hole on the left-hand side are used for mounting. These two holes should be enlarged with a No. 33 drill, and threaded with a 6-32 tap. Now insert  $\frac{1}{2}$ -inch (or longer) 6-32 machine screws in the tops of the two insulators and tighten them with a screwdriver. Cut the heads of the screws off with a hacksaw, and file the ends of the screws smooth. Thread the studs that remain (preferably about  $\frac{1}{8}$ -inch long) into the frame of the capacitor.

When mounted on the chassis, the frame of the capacitor is 1% inches behind the panel. The shaft of the panel-bearing assembly, reduced in length so that it extends about  $\frac{7}{8}$ inch behind the panel, is connected to the shaft of  $C_2$  with an *insulated* coupling. A feed-through bushing,  $TPB_3$ , at the rear of the capacitor, carries the lead from the stator of  $C_2$  to  $TPB_1$  (connected to  $L_3$ ) and then on to the antenna terminal.

The rear view shows  $J_1$ ,  $J_2$  and the antenna terminal strip mounted on the rear wall of the chassis. The placement of these components is not critical. The rear cover for the cabinet, not shown in any of the photographs, is punched with clearance holes for the cable and antenna leads which connect to the jacks and terminals.

A bottom view of the transmitter shows the arrangement of below-deck components and wiring. The r.f. wiring is done with No. 16 tinned wire (also used for r.f. leads on top of the chassis) and remaining connections are made with Belden type 8885 shielded wire. Ordinary hook-up wire may be twisted together and used for the link between  $I_2$  and  $L_4$ .

#### Power Supply

The transmitter requires a power supply delivering 300 to 350 volts at about 125 ma. A transformer rated at 90 ma. will do because of the intermittent nature of c.w. operation.

The supply shown is designed to take care of the receiver described in the June issue as well as the transmitter described here. If the supply is to be used with the transmitter only, a few of the components may be omitted.

The circuit is shown in Fig. 2. When the power switch  $S_2$  is in the receiving position shown, the filter is a three-section choke-input arrangement. Under the receiver load, the output voltage will be about 260 volts, and the filtering will be adequate for the receiver. When the switch is thrown to the transmitting position, the first filter choke is short-circuited. This not only cuts out the d.c. resistance of the first filter choke, but it also changes the filter to capacitive input. The output voltage then rises to about 325 under load.

 $C_4$  and  $C_5$  are r.f. by-passes. They help con-

### July 1956

siderably in reducing "tunable" hum that may occur at certain frequencies with a regenerative receiver.

The primary purpose of  $R_1$  is to discharge the filter capacitors after  $S_1$  has been turned off. These capacitors hold their charges for a considerable length of time after the power has been turned off. If it were not for  $R_1$ , there would be danger of a serious shock should the operator accidentally come in contact with the highvoltage circuit.

If the supply is not to be used for the receiver, the first filter choke,  $L_1$ , the transfer switch,  $S_2$ , cord and the leads from the power toggle switch  $S_1$ .

The sketch of Fig. 3 shows a rear view of the rotary transfer switch as it is mounted in the chassis. The terminal numbers correspond to those in Fig. 2. The switch is equipped with an adjustable stop which can be set to limit the travel to the two positions needed. As the switch is viewed in Fig. 3, the tongue of the stop should be inserted in the top right-hand hole.

The manner of wiring is not critical except that  $C_4$  and  $C_5$  should be connected directly from the rectifier-socket terminals to a grounding lug

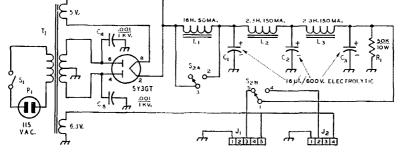


Fig. 2 — Circuit of the combination power supply. If the supply is to be used for the transmitter only,  $L_1$ ,  $S_2$  and  $f_1$  may be omitted as discussed in the text. All capacitances are in  $\mu f$ . S<sub>2</sub> is shown in the receiving position.

J<sub>1</sub> — 5-prong tube socket (Amphenol 77MIP5).  $J_2 = 4$ -prong tube socket (Amphenol 77MIP4).  $L_1 = 16$  h., 50 ma., 590 ohms (Stancor C-1003).  $L_3$ ,  $L_3 = 2.3$  h., 150 ma., 00 ohms (Stancor C-2304).

- A.c. power plug.

and the receiver power outlet,  $J_1$ , may be omitted. The high-voltage line from  $R_1$  should then be connected directly to Pin 2 on the transmitter outlet.

#### **Power-Supply Construction**

The supply shown in the photographs is assembled on a  $5 \times 10 \times 3$ -inch aluminum chassis. The placement of components on top of the chassis is not critical. All mounting holes can be made with a No. 24 drill to clear 1/4-inch 6-32 mounting screws. A 34-inch hole should be cut under the transformer at the point where the bunched leads come out. Also, a 35-inch hole should be drilled alongside each of the chokes at the point where the terminal leads emerge. These holes should be fitted with rubber grommets. The socket for the 5Y3GT takes a 11/2-inch center hole.

At the front end of the chassis, the toggle power switch,  $S_1$ , and the rotary power-transfer switch,  $S_2$ , are centered 11/4 inches from the sides and 1½ inches down from the top. The two power outlets (a 5-prong tube socket for the receiver, and a 4-prong socket for the transmitter) are similarly located at the rear end of the chassis. These outlets also require a 11/2-inch center hole.

Underneath, various mounting screws are used, as found convenient, for fastening grounding lugs and the insulated tie-points that anchor the + ends of the filter capacitors, the a.c. power S1 - Toggle switch.

- $S_2 \rightarrow Bakelite rotary d.p.d.t.$  (Centralab 1405).  $F_1 \rightarrow Power transformer: 700 volts, c.t., 90 ma.;$ 
  - volts, 2 amp.; 0.3 volts, 3 amp. (Stancor PC-8409).

fastened under one of the socket-mounting screws. In most cases, the transformer and choke terminal leads will serve to make the necessary connections.

#### Testing

Preliminary testing of the transmitter should be done with a dummy load coupled to the antenna terminals. A 15-watt lamp bulb makes a good load. Of course, in addition to the power supply, it is necessary to have a crystal and a key. It is advisable to make the key leads with shielded wire if you happen to live in an area heavily populated with TV receivers. A voltmeter is a convenient instrument to have on hand.

Connect the cable between the 4-prong receptacles on the power supply and the transmitting. Insert the crystal and key plug (key open) and adjust the spacing between  $L_2$  and  $L_3$ , and  $L_3$  and  $L_4$ , to approximately  $\frac{1}{2}$  inch and 1 inch, respectively. Rotate  $C_1$  and  $C_2$  to maximum capacitance and close  $S_1$  of the power supply.  $S_2$  of the power supply should be in the receiver position.

After the heater of the 6DQ6A has warmed up, turn  $S_2$  (power supply) to the transmitting position. Momentarily close the key while observing the cathode current registered by  $MA_1$ . It should read approximately 160 ma. Now, rotate  $C_1$ slowly toward minimum capacitance while watching for a sudden dip in current. When  $C_1$  has been adjusted to approximately 70 per cent of its total capacitance, the cathode current should drop to 50 ma. or so. Tune  $C_1$  a little farther toward minimum capacitance, thereby causing the current to increase to about 55 ma. Next, slowly decrease the capacitance of  $C_2$ . This should cause the cathode current to increase. When the current has reached a value of approximately 70 ma., retune  $C_1$  for minimum current. Repeat these adjustments —  $C_1$  for minimum followed by  $C_2$  for maximum — until the maximum resonant current (with  $C_1$  tuned for the dip) is obtained. With the loose coupling between  $L_2$  and  $L_3$ recommended above, the loaded resonant current should be approximately 80 ma. and the 15-watt lamp should start to light, indicating r.f. output from the transmitter.

The plate power should now be turned off and the coupling between  $L_2$  and  $L_3$  increased (move the inductors closer together). With the spacing between coils set at about  $\frac{1}{4}$  inch, apply power and retune the oscillator and the antenna coupler as outlined above. The minimum cathode current with both circuits at resonance should be approximately 100 ma. If it is lower than this value, increase the coupling and retune. If the loaded resonant current is above 100 ma., decrease the coupling and retune. Remember — turn off the plate power before each coupling adjustment.

Check the oscillator for reliability by opening and closing the key several times. If the current jumps suddenly to a high value (indicating that the circuit has stopped oscillating), adjust  $C_1$  to the high-frequency (toward minimum capacitance) side of resonance. The oscillator should be quite stable when  $C_1$  is tuned off resonance just far enough to cause a 5-ma. increase in current. For example, if the loaded value of current is 100 ma, with  $C_1$  set for the dip, reducing

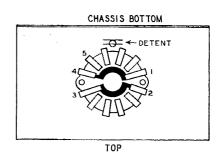


Fig. 3 — Sketch showing a rear view of  $S_2$  with terminal numbering corresponding to that of Fig. 2.

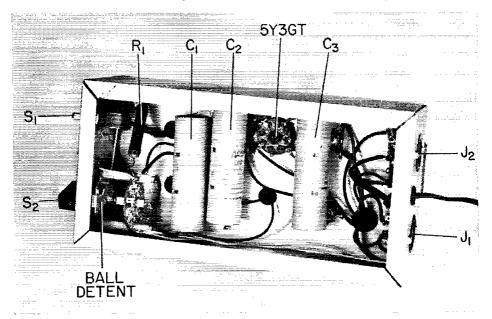
the capacitance of  $C_1$  for a current of 105 ma. should stabilize the operation.

The coupling between  $L_3$  and  $L_4$  may now be increased (move  $L_3$  over toward  $L_4$ ) sufficiently to cause the r.f. output indicator,  $I_1$ , to glow brightly enough to illuminate the panel jewel. Turn off the plate power each time an adjustment is made and increase the coupling very slowly. Overcoupling between the two coils will cause the 60-ma. lamp to burn out.

If a voltmeter is available, it may now be used to check the plate and screen voltages. If the transmitter is loaded to 100 ma., the meter should register approximately 325 volts at the B+ end of  $R_3$  (the side connected to  $J_2$ ). The screen voltage, measured at the junction of  $R_3$ and  $R_4$ , should be around 135 volts.

#### The Antenna

While any of a number of different antennas might be used with this transmitter, the output coupling circuit has been designed for one (Continued on page 138)



Bottom view of the combination power supply.

## Antenna Couplers for 50 and 144 Mc.

Shielded Couplers for the V.H.F. Station

• Unless only a short transmission line is needed for the run from transmitter to array, losses may run rather high if coax is used on v.h.f. antenna systems. Yet modern transmitter design and the need for TVI protection demand the use of coaxial output coupling. The best combination for most v.h.f. installations is some form of balanced transmission line for the main run, and an antenna coupler to handle the conversion from the balanced line to the coaxial transmitter connection. Here are shielded couplers to do the job on 50 and 144 Mc.

**T**<sup>HOUGH</sup> antenna couplers are quite general on lower frequencies, they are still something of a rarity in v.h.f. stations. Why bother with a combination of coils and capacitors, when a simple balun of coaxial line will serve the same purpose?

There's nothing wrong with the balun approach, provided we recognize its limitations. The balun will convert from coax to balanced lines, and step up the impedance from 50 to 200, or 75 to 300 ohms, in the process, but it will do no more. Transmission line of 200 ohms impedance is little used, and the common polyethylene-insulated 300-ohm lines leave quite a bit to be desired, particularly in wet weather. Probably the best transmission line for most v.h.f. installations is the open-wire variety, with impedance ranging from 400 to 600 ohms. A balun will not do the job properly with this sort of line.

In addition, few v.h.f. antenna systems actually present a purely-resistive load of 300 ohms at the transmitter end. Measurement of impedance, at the end of the line or at the antenna, may show values well away from those that can be matched with simple coaxial baluns. A moderate mismatch between the antenna and the transmission line will do very little harm, provided that some provision is made for tuning the line, and for coupling to it properly. That's where our antenna couplers come in. With them you can make almost any antenna system that is fed with a balanced line take power on 50 and 144 Mc. — and that can be highly useful in an emergency.

The writer recently made use of the two antenna couplers described below in this way. Some changes in our arrays for 50 and 144 Mc. had been started, and then were held up by a stretch of the nasty weather that New England can serve up in March. For a week or so we got in some tolerable operating on 6 and 2 by using a 68-foot doublet that is fed with about 100 feet of open-wire line. It was something less than a red-hot v.h.f. antenna, but the couplers made it possible to load properly, and the antenna didn't do too badly. With another coupler of similar circuitry,<sup>1</sup> the same doublet also serves well enough for our occasional excursions on all the "d.c. bands" from 30 to 3.5 Mc.


#### Construction

Antenna couplers for lower bands are usually constructed with their tuned circuits out in the open. Shielding is desirable, but the large coils needed for those frequencies would require quite large enclosures. Metal in the field of a coil reduces its "Q", so we should allow for free space all around the coil for at least half its diameter. On 50 or 144 Mc. we can satisfy this requirement and still build the antenna coupler in a compact package.

Our couplers are housed in aluminum utility boxes 3 by 4 by 6 inches in size. These are the two-piece variety, and all the components are mounted on one of the pieces. With only slight modification a standard chassis could be used, the shielding being completed by adding a bottom cover.

The two units are identical in external appearance, and similar components are used. The main tuning capacitor,  $C_2$ , is fastened to the front wall 114 inches in from the left side. The series capacitor,  $C_1$ , and the coaxial fitting,  $J_1$ , are 11/8 inches up from the bottom of the rear wall, 11/8 and 23/4 inches, respectively, from the left edge, as viewed from the back. A standard crystal

<sup>1</sup> See the Transmission Lines chapter of any recent edition of the *Handbook* for details.



From outside the 50- and 144-Mc. antenna couplers are identical. Opposite sides are shown in this view. socket,  $J_2$ , is the terminal for the balanced line. It is mounted on the top, one inch from the edge.

Details of the interior arrangement should be obvious from the photographs. The 50-Mc. coils are cut from commercially-available stock inductors, though they can, of course, be made by hand. The coupling winding,  $L_1$ , is inserted inside the tuned circuit. The polyethylene strips on which the coils are wound keep the two coils from shorting to each other, so no mechanical support other than that provided by the leads is needed. The leads to  $L_1$  are brought out between the turns of  $L_2$ , and are insulated from them by two sleeves of spaghetti, one inside the other. Do not use the soft vinyl type of sleeving, as it will melt too readily if, through an accident to the antenna system, either coil should run warm. In the 144-Mc. unit the positions of the coils are reversed, with the tuned circuit,  $L_2$ , at the center, and the coupling coil on the outside.

The components are designed to stand up under fairly high power. Smaller parts could be used if operation is to be at the 100-watt level or lower, but there would be no great saving in cost. Similar tuning capacitors are used in both couplers, but some of the plates are removed from the one in the 144-Mc. unit. This provides easier tuning, though it has no great effect on the minimum capacitance, and is therefore merely a matter of convenience. The capacitor may be left in its original condition, if you want to save it that way for some other eventual use.

#### Adjustment

There is only one way to adjust an antenna coupler properly. That is by means of some form of standing-wave bridge. Anything else is guesswork. You can come up with an adjustment that will work, but you will never know if it is the optimum, except by checking the standing-wave ratio on the coaxial line from the transmitter to the coupler.

If you have a power-indicating bridge such as the Micromatch, you make the adjustment with normal transmitter power. With the simpler form of bridge it will be necessary to drop the power level to that recommended for the bridge in question. Adjustment of the coupler is the same for either, however, and once it is set correctly it may then be used for that antenna system at any power level, and with any length of coax, and any transmitter.

Set the bridge to read forward power, and with the antenna connected to  $J_2$  adjust the antenna coupler capacitors and the transmitter tuning

> Interior of the antenna couplers. The 50-Mc. coupler is at the left.

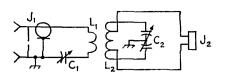



Fig. 1 -Circuit and parts information for the v.h.f. antenna couplers.

- C<sub>1</sub> -- 100-μμf. variable for 50 Mc., 50-μμf. for 144 Mc. (Hammarlund MC-100 and MC-50).
- C<sub>2</sub> 35-μμf. per-section split-stator variable, 0.07-inch spacing (Hammarlund MCD-35SX). Reduce to 4 stator and 4 rotor plates in each section in 144-Mc. coupler for easier tuning; see text. J<sub>1</sub> — Coaxial fitting, female.
- $J_2 Crystal socket.$
- L<sub>1</sub> 50 Mc.: 4 turns No. 18 tinned, 1 inch diameter, %-inch spacing (Air-Dux No. 808T). 144 Mc.: 2 turns No. 14 enam., 1 inch diameter,
  - 144 Mc.; 2 turns No. 14 enam., 1 inch diameter, 13-inch spacing. Slip over L<sub>2</sub> before mounting.
- L<sub>2</sub> 50 Mc.: 7 turns No. 14 tinned, 1½ inch diameter, ¼ inch spacing (Air-Dux No. 1204). Tap 1½ turns from each end.
  - 144 Mc.: 5 turns No. 12 tinned, 11/2 inch diameter, inch long. Tap 11/2 turns from each end.

roughly for maximum reading. Now set the bridge to read reflected power, and adjust the antenna coupler capacitors, first one and then the other, until minimum reflected power is achieved. Unless the line input impedance is very highly reactive it should be possible to get the reflected power reading down to zero, or very close to it. As far as the antenna coupler is concerned, the job is now complete, for the antenna presently in use. Adjustment from here on, for maximum transfer of power from the transmitter, is done *entirely* at the transmitter. If you can't get the transmitter to load properly now, you need some modification of its coupling system. If the bridge shows zero reflected power, the coax link now represents a purely resistive load for the transmitter. Leave it that way, and go to work on the rig!

The couplers were checked in the lab with resistive loads from 100 to 1600 ohms, over which range it was possible to show a 1:1 s.w.r. in the coax line and load the transmitters effectively. This simulates a mismatch of up to 5.3 to 1 for 300-ohm lines, or 4.5 to 1 for 450-ohm lines. It is unlikely that a v.h.f. array built to any standard design will have an s.w.r. of anything like this order. Antennas intended for use on the other bands may present higher or lower values, but a slight juggling of the line length should make it possible to load them effectively with the couplers shown.

-E. P. T.



July 1956



## The PMR-7 Amateur Receiver

O LD-TIMERS will be able to recall when "allwave" receivers that tuned the broadcast band and the amateur bands were nothing more than conventional broadcast receivers with the ham bands and a b.f.o. added to them. Performance was what you might expect from such a compromise. But those days have disappeared, if the PMR-7 is an example. This new job is an amateur-bands receiver with the broadcast band added.

The PMR-7 is a double-conversion receiver intended primarily for mobile use, but its light weight and compactness suggest that it would work well into plans for portable operation. Since separate power supplies for a.c. or 6/12-volt d.c. operation are available, it isn't hard to visualize using the receiver in the car on the way to a summer spot and then using the receiver for portable work at the temporary ham shack.

To start at the beginning, let's look at a block

layed a.v.c. rectifier. Delayed a.v.c. is used to provide maximum sensitivity when a.v.c. is used, since in ordinary a.v.c. circuits, inherent noise in the receiver will reduce the sensitivity of the receiver. Employing delayed a.v.c. prevents this bias from being applied to the amplifiers until the signal at the a.v.c. rectifier diode is in excess of 8 volts.

Following the detector, the pentode section of a 6AN8 is used as the first audio amplifier, and the triode section is used as a squelch control tube. Squelch, of course, permits the receiver to be automatically silenced in the absence of an incoming signal, and is a feature that is appearing in many of the mobile recivers these days.

The audio output stage is a 6AQ5. The block diagram shows no voltage stabilization; this is taken care of in the two power supplies, and stabilized voltages are applied to the b.f.o. and to the high-frequency oscillator. An S-meter

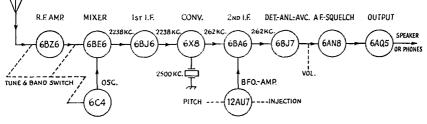


Fig. I — Block diagram of the PMR-7 receiver. Manual gain control is applied to the r.f. stage and the first i.f. stage; a.v.c. is applied to these stages and to the second i.f. stage.

diagram of the receiver. A 6BZ6 r.f. stage is used. followed by a 6BE6 mixer with a 6C4 highfrequency oscillator. The first i.f. is 2238 k.c., and a 6BJ6 amplifier at this frequency builds up the gain before the second conversion. A 6X8 triode-pentode converter follows, with the triode oscillator portion crystal-controlled at 2500 kc. The second i.f. is at 262 kc., and a single 6BA6 is used here before the signal is detected in one of the three diodes in the 6BJ7. The b.f.o. is one of the 12AU7 triodes, and the other 12AU7 triode is used as a buffer or "B.F.O. Amplifier." B.f.o. amplifier output is introduced to the 6BA6 grid, and the amplitude of the b.f.o. voltage can be controlled by the injection control, a 10K potentiometer shunting the plate circuit of the b.f.o. amplifier. The purpose of the isolation amplifier is to prevent the b.f.o.<sup>\*</sup> from locking in with the signal present at, the i.f. amplifier, and to allow variation of the injection voltage without varying the b.f.o. frequency.

The 6BJ7 is a triple diode that serves as a diode detector, automatic noise limiter, and de-

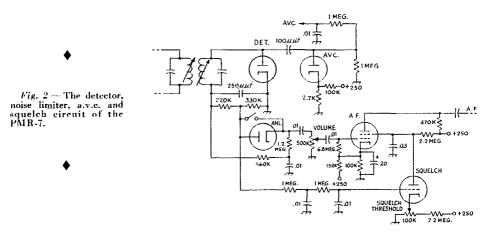
 $c_{k,m}$ 

circuit is provided in the receiver, and an S meter is part of the a.c. power supply. For mobile operation, an external S-meter unit is available that can be mounted in a convenient location in the car.

The selectivity curve printed in the 18-page instruction book shows the 262-kc. i.f. bandwidth to be 3 kc. at 6 db. down.

The PMR-7 weighs only  $8\frac{1}{2}$  pounds, and the panel is  $4\frac{5}{3}$  inches high by 7 inches wide. The depth is  $11\frac{1}{2}$  inches. A slide-rule tuning dial is used, and the tuning knob is a large one on the right-hand side of the dial. String drive moves the three-section tuning capacitor and the scale pointer. A large knob on the left-hand side of the dial provides b.f.o. adjustment; this should be a nice operating convenience during the reception of s.s.b. signals. The BAND SWITCH and ANTENNA TRIMMER are controlled by knobs directly underneath the dial, and concentric knobs at the lower outside corners handle the SQUELCH, INJECTION, R.F. GAIN and AUDIO VOLUME functions. The a.v.c.-off switch is part of the squelch

#### QST for




control. Slide switches are provided for turning on the b.f.o. and the automatic noise limiter.

#### **Circuit Details**

To equalize the over-all gain on the various bands, a section of the bandswitch throws in additional cathode bias in the r.f. stage at the lower frequencies. The instruction book doesn't mention it or the reasoning behind it, but it seems like a good principle to keep in mind for a homemade receiver, as a means for getting a good balance between signal-to-noise ratio and signal-handling capability over the frequency range.

The detector, delayed a.v.e., automatic noise limiter and squelch circuits are shown in Fig. 2. The a.v.e. diode gets its delay bias from the 2700-ohm resistor in its cathode circuit, bled through the 0.1-megohm resistor from the + supply. The automatic noise limiter is the wellknown series type that adjusts itself to the incoming carrier level. In the squelch circuit, the squelch control tube draws plate current through the 2.2-megohm resistor and brings the screen of the audio tube down to a low voltage. This can cut off the audio tube because the cathode of the audio stage is held above ground by the 150K-100K voltage divider. When a signal comes through the receiver, the developed negative voltage at the detector is applied to the grid of the squelch tube and cuts it off, returning the audio tube to normal operating conditions with contact-potential bias. The voltage level at which the squelch tube cuts off is determined by the bias network in its cathode circuit (labeled SQUELCH THRESHOLD).

The PMR-7 and its power supplies are manufactured by Multi-Products Co., Oak Park, Mich. --- B. G.



The PMR-7 is a 10-tube doubleconversion receiver intended for mobile, portable or home use, The front-end coils are loused in the nine cans to the right of the tuning gang and in two cans to the rear of the gang.

Julv 1956

25

## Accessories for the Single Sideband Station

**T**<sup>F</sup> THE AVAILABILITY of accessory equipment is an indication of the maturity of an activity, then single sideband has definitely arrived. Two of the three items to be described would have been welcomed as far back as 1948; the third item meets a demand that grew out of voicecontrolled break-in operation.

#### The ''Timemaster''

In rapid round-table and net operation, made possible through the use of voice-operated break-in, there has been some tendency for the operators to forget to comply with the FCC regulation that requires station identification at least once every 10 minutes. The "Timemaster" is designed to help them remember. It is an electrically-driven timer that, running continuously, sounds a bell every 10 minutes to remind the operator that the FCC may be monitoring his transmissions. A knob on the front of the unit permits setting the first interval to anything less than 10 minutes, and a switch is provided for turning the unit off when no QSO is in progress. Housed in a small black plastic box 4 inches high by  $2\frac{3}{4}$  inches wide and  $2\frac{1}{2}$ inches deep, the Timemaster is inconspicuous in any station.

#### The ''Tonemaster''

Although everyone has a need at one time or another for a convenient source of single-frequency audio tone, the "Tonemaster" will probably find its maximum application in a single sideband station. It is a battery-powered transis-

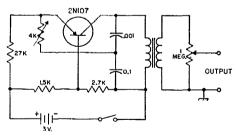


Fig. 1 — Circuit diagram of the Tonemaster, a transistor audio oscillator. The 4000-ohm resistor is a feedback control; setting the control to the point where the oscillator is just beginning to oscillate usually results in best output wave form. The transformer is a pushpull audio transformer, Stancor A53C or equivalent.

tor oscillator that delivers a good sine wave, at a frequency of approximately 1200 cycles. An output level-setting adjustment on the panel permits matching the output to normal microphone output or considerably more. Anyone who has scrounged around for an audio tone to use in a two-tone test of his sideband amplifier or exciter will appreciate the usefulness of this little device. Two penlite cells furnish power for the unit, and the manufacturer says their life in the Tonemaster is the same as their shelf life. The unit we examined gave a slight improvement in output wave form when only one cell was used, but at a natural sacrifice in maximum output voltage. The Tonemaster is housed in a plastic case 4 inches high by  $2\frac{3}{4}$  inches wide by  $2\frac{1}{2}$ inches deep. The on-off switch is part of the output-level control, and the output terminals are at the rear of the unit.

#### Low-Pass Audio Filter

The virtues of a low-pass filter in the speech equipment of a phone rig have been talked about for years and need not be repeated here. It is also fairly well known among sidebanders that they can make their rigs a little better by using a low-pass filter to "protect" the audio phaseshift network in their phasing-type exciters. (A filter-type exciter is protected by the sideband filter.) A low-pass filter will also help to reduce high-frequency noise in a receiver, although this is usually not necessary in a receiver that incorporates high i.f. selectivity, as many of the current receivers do. The P2938 is a compact low-pass filter that is down only 6 db. at 3000 cycles but drops rapidly to 40 db. down at 3500 cycles. Beyond this frequency the attenuation is never less than 35 db. (at 4500 cycles), and it is above 40 db. beyond 5300 cycles. The filter has an input impedance of 10,000 ohms and an output impedance of 12,000 ohms, and the fact that the permissible d.c. through it is 50 ma. means that its application is not limited to extremely low-level stages. The filter is so small  $(15\% \times 15\% \times 21\%$  inches) that it should be easy to find room for it in almost any piece of existing equipment. A two-page instruction sheet shows its circuit, frequency response, and several suggestions for connecting it in the equipment.

The Timemaster, Tonemaster and Low-Pass Audio Filter are products of Lakeshore Industries, Manitowoc, Wisc. -B.G.

### Strays 🐒

In Milwaukee, Wis., there are two "C. W. Hamms" in one family. Carl is W9DWH and Charlotte is W9UNY.

K4HEN lives on Duck Ave. in Key West.

W8VHF is a Technician Class licensee.

## **Keying the Radiotelegraph Transmitter**

Considerations for the C.W. Perfectionist

BY BYRON GOODMAN, WIDX

• Here is a résumé of many of the factors involved in obtaining a good c.w. signal. Some of the suggestions you may want to put into practice in your shack, and some of the points may seem too fine to worry about. But regardless of your reaction, it will be hard to avoid the realization that good keying of a transmitter involves slightly more than providing a key jack in the oscillator cathode circuit.

SECTION 12.133 OF THE FCC REGULATIONS SAYS "... The frequency of the emitted ... wave shall be as constant as the state of the art permits." It also says "... spurious radiation shall not be of sufficient intensity to cause interference in receiving equipment of good engineering design including adequate selectivity characteristics, which is tuned to a frequency or frequencies outside the frequency band of emission normally required for the type of emission being employed by the amateur station."

If the FCC ever decided to enforce these regulations to the strict letter of the law, citations would be received by a large percentage of the current crop of stations. Let's be honest about the thing; in 1956 the state of the art is such that an emitted wave can be mighty doggone stable, yet many phone and code stations show f.m. and chirp that leaves them open to a citation by the Commission. Splatter and key clicks represent violations of the spurious radiation clause, and it isn't hard to find evidences of them in any of the ham bands. This article will deal with code transmitters, showing where they fail to meet the regulations and suggesting methods for improvement. The author isn't naïve enough to think that all amateurs care about the quality of their code signals, so long as they aren't cited by the FCC, and the article is intended for those hams who have some pride in their signals and would like to know what to do about it.

There are four factors that have to be considered in the keying of a transmitter. They are r.f. clicks, envelope shape, chirp and backwave.

#### R.F. Clicks

Whenever any circuit carrying d.c. or a.c. is closed or broken, the small or large spark (depending upon the voltage and current) generates a small amount of r.f. during the instant of make or break. This r.f. covers a frequency range of many megacycles. A typical example of this type of miniature transmitter is when a lamp or other appliance is switched off in the house; at that

July 1956

instant a click may be heard in the broadcast or short-wave radio. When a transmitter is keyed, of necessity some current must be handled by the key (and relay, if one is used), and the minute spark at the contacts usually causes a click in the receiver. This click has no effect on the transmitter, although many amateurs think it has. Since it occurs at the same time that a click (if any) appears on the transmitter output, it is obviously impossible for one to judge the clicks on his own transmitted signal by observation within the shack unless he has first removed the effects of these r.f. clicks. Fortunately, this is usually a simple matter, involving only a small r.f. filter at the contacts of the key (and relay, if used). The effectiveness of the filter can be easily checked by interrupting the normal amount of current with the key and listening to observe if any click can

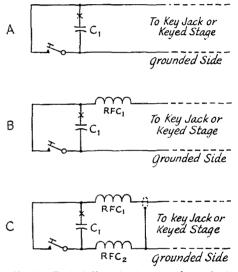


Fig. 1 — Typical filter circuits to apply at the key (and relay, if used) to minimize r.f. clicks. The simplest circuit (A) is a small capacitor mounted at the key. If this proves insufficient, an r.f. choke can be added to the ungrounded lead (B) or in both leads (C). The value of C<sub>1</sub> is .001 to .01  $\mu$ f., RFC<sub>1</sub> and RFC<sub>2</sub> can be 0.5 to 2.5 mh., with a current-carrying ability sufficient for the current in the keyed circuit. In difficult cases another small capacitor may be required on the other side of the r.f. choke or chokes. In all cases the r.f. filter should be mounted right at the key or relay terminals; sometimes the filter can be concealed under the key. When cathode or center-tap keying is used, the resistance of the r.f. choke or chokes will add cathode bias to the keyed stage, and in this case a high-current low-resistance choke may he required, or compensating reduction of the grid-leak bias (if it is used) may be needed.

A visible spark on "make" can often be reduced by the addition of a small (10 to 100 ohms) resistor in series with  $C_1$  (inserted at point "x"). Too high a value of resistor reduces the arc-suppressing effect on "break." be heard. In other words, if your key normally handles, for example, 50 ma. of current, the effectiveness of the filter can be checked by keying that amount of current, without the transmitter running. The current can be obtained from your power supply through a suitable resistor (computed by Ohm's Law). If you don't care to go to this trouble, and often it isn't necessary, listen on a lower frequency band than your transmitter and see if applying an r.f. filter at the key reduces the clicks. Do this with the gain control of the receiver backed off and only a short length of wire connected to the receiver antenna terminal. This check will work if your transmitter keying is already fairly "soft," but it is not a sure-fire test like interrrupting the normal amount of current with no radio transmitter running.

#### Envelope Shape

The key clicks that go out on the air with your signal, and which make up one of the forms of spurious radiations mentioned in the opening paragraph (the other two are harmonics and parasitic oscillations), are controlled by the shape of the envelope of the signal. The envelope is simply the outline of the oscilloscope pattern of your transmitter output, but you don't need an oscilloscope to observe the effects. Fig. 2 shows representative scope patterns that might be obtained with a given transmitter under various

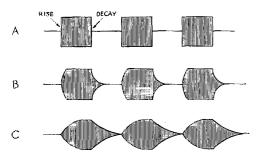


Fig. 2— 'Typical oscilloscope displays of a code transmitter. The rectangular-shaped dots (A) have serious key clicks extending many kc. either side of the transmitter frequency. Using proper shaping circuits increases the rise and decay times to give signals with the envelope form of B. This signal would have practically no key clicks. Carrying the shaping process too far, as in C, results in a signal that is too "soft" and is not easy to copy.

conditions. The pattern at Fig. 2A is the transmitter output with no envelope-shaping provisions. A signal like this has horrible clicks on the air, which are the inescapable result of turning the transmitter on and off too rapidly. The clicks can be reduced by providing circuits that cause the transmitter output to rise to full output and drop off to zero output relatively slowly each time the key is closed and opened. The pattern of such a transmitter might look like Fig. 2B, and it would be found that such a signal shows little if any clicks outside of the narrow receiver

At the moment it is sufficient to appreciate y, listen r transt that the on-the-air clicks are determined by the shaping, while the r.f. clicks caused by the spark at the key can only be heard in the station receiver and possibly a broadcast receiver in the same house or apartment. nna ternsmitter is not a lamount At the moment it is sufficient to appreciate that the on-the-air clicks are determined by the shaping, while the r.f. clicks caused by the spark at the key can only be heard in the station receiver and possibly a broadcast receiver in the same house or apartment. The frequency-stability reference in the opening paragraph refers to the "chirp" upserved on

ing paragraph refers to the "chirp" observed on many signals. This is caused by a change in frequency of the signal during a single dot or dash. Chirp is an easy thing to detect if you know how to listen for it, although it is amazing how some operators will listen to a signal and say it has no chirp when it actually has. The casiest way to detect chirp is to tune in the code signal at a low beat note and listen for any change in frequency during a dash. The lower the beat note, the easier it is to detect the frequency change. Listening to harmonics of the signal will multiply the frequency change and make it quite obvious.

range over which the code signal can be heard.

If the shaping process is carried too far, and a

signal like Fig. 2C is obtained, it may be found that the keying is too "soft" and, while it shows

no clicks anywhere, it is not too easy or pleasant

to copy under weak-signal conditions.

The "state of the art" is such that code transmitters can be built with no chirp, and it is fortunate (for some!) that the FCC hasn't seen fit to enforce the regulation. Actually, a small amount of chirp, while noticeable, does not prevent copy even under the sharpest selectivity conditions, although it is sometimes said that high-selectivity receivers can't hold chirpy signals. This just isn't true, unless the chirp is so bad that the signal shouldn't be on the air anyway. The main reason for minimizing chirp, aside from complying with the letter of the regulations, is one of pride, since a properly-shaped chirp-free signal is a pleasure to copy and is likely to attract attention by its current rarity. Chirps cannot be seen on an oscilloscope pattern of the envelope.

#### Backwave

The last factor is "backwave," a signal during key-up conditions from some amplifier-keyed transmitters. It isn't a very important factor these days, since most amateurs are aware of it, although some operators listening in the shack to their own signals and hearing a backwave think that the backwave is heard on the air. It isn't necessarily so, and the best way to check is with an amateur a mile or more away. If he can't hear a backwave on your S9+ signal, you can be sure that it isn't there when your signal is weaker. Backwave is undesirable on your signal because it makes your signal a little harder to copy, even with acceptable shaping and no chirp.

#### Amplifier Keying

You can look at keying an amplifier either as turning it on and off with the key (and shaping

#### QST for

Ľ

t

properly) or as "modulating" the carrier with the proper envelope. (The proper envelope might be something resembling Fig. 2B.) Using the latter approach, you recognize immediately that the applied modulation must have no effect on the oscillator frequency if chirp is to be avoided. In a phone transmitter this means having adequate isolating stages between modulated stage and oscillator, and it means *exactly* the same thing in a code transmitter. Many two-, three- and even four-stage transmitters are utterly incapable of completely chirp-free amplifier keying because the severe "modulation" of the output stage has an effect on the oscillator frequency and "pulls" through the several stages. This is particularly true when the oscillator stage is on the same frequency as the keyed output stage, but it can also happen when frequency multiplying is involved. Another source of reaction is the variation in oscillator supply voltage under keying conditions, although this can usually be handled by stabilizing the oscillator supply with a VR tube. If your objective is a completely chirp-free transmitter, the very first step is to make sure that keying the contemplated amplifier stage (or stages) has no effect on the oscillator frequency. This can be checked by listening on the oscillator frequency while the amplifier stage is keyed. Be sure to listen for chirp on either side of zero beat, to eliminate the possible effect of a chirpy receiver caused by line-voltage changes or pulling. If no chirp of the steadily-running oscillator can be detected, you know that the transmitter can be keyed without chirp in the stage or stages you used for the test. You have no assurance that the transmitter can be keyed in an earlier stage without chirp until you make the same test with the earlier stage. Be proud if your transmitter can be amplifier-keyed without chirp, but don't be surprised to find that it can't. Many transmitters, including some commercial designs, won't pass the test. They just don't have sufficient isolation and buffer action.

An amplifier can be keyed by any method that reduces the output to zero. Neutralized stages can be keyed in the cathode circuit, although where powers over 50 or 75 watts are involved it is often desirable to use a keying relay or vacuum tube keyer, to minimize the chances for electrical shock. Tube keying drops the supply voltages and adds cathode bias, points to be considered where maximum output is required. Blockedgrid keying is applicable to many neutralized stages, but it presents problems in high-powered amplifiers and requires a source of negative voltage. Output stages that aren't neutralized, such as many of the tetrodes and pentodes in widespread use, will usually leak a little and show some backwave regardless of how they are keyed. In a case like this it may be necessary to key two stages to eliminate backwave. They can be keyed in the cathodes, with blocked-grid keying, or in the screens. When screen keying is used, it is not always sufficient to reduce the screen voltage to zero; it may have to be pulled to some negative value to bring the key-up plate current to zero, unless fixed negative control-grid bias is used. It should be apparent that where two stages are keyed, keying the earlier stage must have no effect on the oscillator frequency if completely chirp-free output is the goal.

Shaping of the keying is obtained in several ways. Blocked-grid and vacuum-tube keyers get suitable shaping with proper choice of resistor

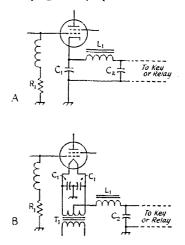


Fig. 3 — The basic cathode (A) and center-tap (B) keying circuits. In either case  $C_1$  is the r.f. return to ground, shunted by a larger capacitor for shaping. Voltage ratings at least equal to the cut-off voltage of the tube are required.  $T_1$  is the normal filament transformer.  $C_2$  can be about 0.01  $\mu$ f.

The shaping of the signal is controlled by the values of  $L_1$  and  $C_1$ . Increased capacitance at  $C_1$  will make the signal softer on break; increased inductance at  $L_1$  will make the signal softer ou make. In many cases the make will be satisfactory without any inductance.

will be satisfactory without any inductance. Values at  $C_1$  will range from 0.5 to 4  $\mu$ f., depending upon the tube type and operating conditions. The value of  $L_1$  will also vary with tube type and conditions, and may range from a fraction of a heary to several hearys. When tetrodes or pentodes are keyed in this manner, a smaller value can sometimes be used at  $C_1$  if the screenvoltage supply is fixed and not obtained from the plate supply through a dropping resistor.

Oscillators keyed in the cathode circuit cannot be softened on break indefinitely by increasing the value of  $C_1$  because the grid-circuit time constant enters into the action.

and capacitor values, while cathode and screengrid keying can be shaped by using inductors and capacitors. Sample circuits are shown in the illustrations, together with instructions for their adjustment. There is no "best" adjustment, since this is a matter of personal preference and what you want your signal to sound like. Most operators seem to like the make to be heavier than the break; we established this some years ago by using a group of Headquarters operators as guinea pigs and trying out the sound of a number of different envelope shapes on them. All of the circuits shown here are capable of a wide range of adjustment.

#### Oscillator Keying

The reader may wonder why oscillator keying hasn't been mentioned earlier, since it is widely used. The sad fact of life is that excellent oscil-

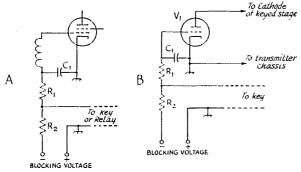


Fig. 4 — The basic circuit for blocked-grid keying is shown at A.  $R_1$  is the normal grid leak, and the blocking voltage must be at least several times the normal grid bias. The click on make can be reduced by making  $C_1$  larger, and the click on break can be reduced by making  $R_2$  larger. Usually the value of  $R_2$  will be 5 to 20 times the resistance of  $R_1$ . The power supply current requirement depends upon the value of  $R_2$ , since closing the key circuit places  $R_2$  across the power supply.

An allied circuit is the vacuum-tube keyer of B. The tube  $V_1$  is connected in the cathode circuit of the stage to be keyed. The values of  $C_1$ ,  $R_1$  and  $R_2$  determine the keying envelope in the same way that they do for blocked-grid keying. Values to start with might be 0.47 megohm for  $R_1$ , 4.7 megohm for  $R_2$  and 0.0047  $\mu$ f, for  $C_1$ . The current drain on the power supply is very low, but the voltage must be at least several hundred volts. The 6B4-G or other low plateresistance triode is suitable for  $V_1$ . To increase the current-carrying ability of a tube keyer, several tubes can be connected in parallel. A vacuum-tube keyer adds cathode bias and drops the supply voltages to the keyed stage and will reduce the output of the stage.

lator keying is infinitely more difficult to obtain than is excellent amplifier keying. If the objective is no detectable chirp, it is probably impossible to obtain with oscillator keying, particularly on the higher frequencies. The reasons are simple. Any keyed-oscillator transmitter requires shaping at the oscillator, which involves changing the operating conditions of the oscillator over a significant period of time. The output of the oscillator doesn't rise to full value immediately, so the drive on the following stage is changing, which in turn may reflect a variable load on the oscillator. No oscillator has been devised that has no change in frequency over its entire operating voltage range and with a changing load. Furthermore, the shaping of the keyed-oscillator envelope usually has to be exaggerated, because the following stages will tend to sharpen up the keying and introduce clicks unless they are operated as linear amplifiers.

Acceptable oscillator keying can be obtained on the lower-frequency bands, and the methods used to key amplifiers can be used, but chirp-free clickless oscillator keying is probably not possible at the higher frequencies. Occasionally some additional shaping of the signal will be introduced on make through the use of a clamp tube (and associated time constants) in the output stage, but it is no help on break.

#### Break-In Keying

The usual argument for oscillator keying is that it permits break-in operation, which is true. If break-in operation is not contemplated and as near perfect keying as possible is the objective, then keying an amplifier or two by the methods outlined carlier is the solution. For operating convenience, an automatic transmitter "turner-onner," which will turn on the power supplies and switch antenna relays and receiver muting devices, can be used. The station switches over to the complete "transmit" condition when the first dot is sent, and it holds in for a length of time dependent upon the setting of the delay. It is equivalent to voiceoperated phone of the type commonly used by s.s.b. stations. It does not permit hearing the other station whenever the key is up, as does full break-in.

Full break-in with excellent keying is not easy to come by, but it is easier than many amateurs think. Many use oscillator keying and put up with a second-best signal.

Three solutions to chirp-free break-in keying have been developed. One is the "silent v.f.o.," which consists of a well-shielded oscillator and buffer stage running continuously at a low frequency. The output is keyed before it gets out of the shielded compartment, and in some applications several subsequent stages are also keyed. The

system is still subject to sharpening by following stages, but it is quite satisfactory and is used in at least one commercial transmitter.

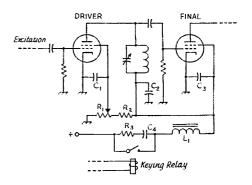


Fig. 5 — When the driver stage plate voltage is roughly the same as the screen voltage of a tetrode final amplifier, combined screen and driver keying is an excellent system. The envelope shaping is determined by the values of  $L_1$ ,  $C_4$ , and  $R_3$ , although the r.f. bypass capacitors  $C_1$ ,  $C_2$  and  $C_3$  also have a slight effect. R<sub>1</sub> serves as an excitation control for the final amplifier, by controlling the screen voltage of the driver stage. If a triode driver is used, its plate voltage can be varied for excitation control.

The inductor  $L_1$  will not be too critical, and the secondary of a spare filament transformer can be used if a low-inductance choke is not available. The values of  $C_4$  and  $R_3$  will depend upon the inductance and the voltage and current levels, but good starting values are 0.1  $\mu$ f. and 50 ohms.

To minimize the possibility of electrical shock, it is recommended that a keying relay be used in this circuit, since both sides of the circuit are "hot." As in any transmitter, the signal will be chirp-free only if keying the driver stage has no effect on the oscillator frequency. A second approach is to use a conversion exciter, in which two oscillators (one crystal-controlled, one v.f.o.) run continuously and their outputs, with suitable buffer stages intervening, are fed to a mixer stage. The mixer stage output is the sum or difference frequency of the two oscillator frequencies, which have been selected to give a sum or difference in an amateur band. When the mixer stage is turned off by keying, no output appears in the amateur band, and the effect is the same as keying an oscillator stage

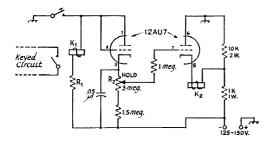
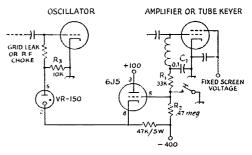


Fig. 6 — Circuit for an automatic transmitter "turner-onner." This system is similar to voice-controlled break-in, in that the first character of the transmission turns on the transmitter, and the transmitter holds on for a time after the operator stops sending. The transmitter is keyed through keying relay  $K_1$ ;  $R_1$  is a dropping resistor that limits the relay current to two or three times its rated value (faster relay operation is obtained this way),  $K_2$  is a sensitive relay that controls the transmitter power and the antenna relay — a 10,000-ohm Potter & Brumfield LB-5 will be satisfactory. The setting of the HOLD control,  $R_2$ , determines the length of time  $K_2$  will hold in after the operator stops sending.

that cannot possibly chirp. The oscillator frequencies must be selected carefully so that none of their harmonics fall within an amateur band, and sufficient selectivity must be present in stages following the mixer to insure that no spurious signals are amplified. If the mixer alone is keyed, its envelope is subject to sharpening by later stages unless they are linear amplifiers.

A third approach is to turn the oscillator on fast before a keyed amplifier stage can pass any signal and turn off the oscillator fast after the keyed amplifier stage has cut off. The principle is called "differential keying" and a number of circuits have been devised for accomplishing the action. One of the simplest can be applied to any grid-block keyed amplifier or tube-keyed stage by the addition of a triode and a VR tube, as in Fig. 7. The triode is used as a cathode follower; with the key up a negative bias is applied to the oscillator grid through the VR tube and the 10,000-ohm resistor. When the key is closed, the 6J5 cathode goes immediately to ground potential, the VR tube is extinguished and the bias is removed from the oscillator. The oscillator turns on quickly. In the meantime, the amplifier bias, the voltage to which  $C_1$  is charged, is discharging through  $R_1$ , the amplifier grid leak. The oscillator is turned on before the amplifier bias has been reduced to a value low enough for conduction through the tube. When the key is opened, the oscillator continues to run until the grid of the cathode follower has reached a voltage of more than -175 volts, by which time the amplifier has stopped conducting. Using this keying system for break-in, the keying will be chirp-free if it is chirp-free with the VR tube removed from its socket, to permit the oscillator to run all of the time. If the transmitter can't pass this test, it indicates that more isolation is required between keyed stage and oscillator.

If you have come this far, it is reasonable to assume that you're interested in the keying of your rig, and you might be in search of perfection. It isn't easy to achieve. We have seen a keyed output stage that pulled the oscillator through a doubler stage and a buffer stage. We have seen rigs that chirped worse on 80 than they did on 10, attributable probably to the v.f.o. being on 80 meters. The point to all this is,



*Fig.* 7 — When satisfactory blocked-grid or tube keying of an amplifier stage has been obtained, this VR-tube break-in circuit can be applied to the transmitter to furnish differential keying. The constants shown here are suitable for blocked-grid keying of a 6146 amplifier; with a tube keyer the 6J5 and VR tube circuitry would be the same.

With the key up, sufficient current flows through  $R_8$  to give a voltage that will cut off the oscillator tube. When the key is closed, the cathode voltage of the 6J5 becomes close to ground potential, extinguishing the VR tube and permitting the oscillator to operate. Too much shunt capacity on the leads to the VR tube, and too large a value of grid capacitor in the oscillator, may slow down this action, and best performance will be obtained when the oscillator (turned on and off this way) sounds "clicky." The output envelope shaping is obtained in the amplifier, and it can be made softer by increasing the value of C1. If the keyed amplifier is a tetrode or pentode, the screen voltage should he obtained from a fixed voltage source or stiff voltage divider, not from the plate supply through a dropping resistor.

simply: Chirp on c.w., and f.m. with a.m. phone stem, from the same cause, insufficient isolation between modulated (keyed) stage and frequencycontrolling stage. Phone signals get by where c.w. signals don't because few operators bother to listen for the f.m. on phone, and because the modulation of the carrier about a mean level isn't as drastic as the full-off-to-full-on modulation in code work. So let's face it; obtaining a truly satisfactory c.w. signal involves problems of the same magnitude as getting a good amateur phone signal, and they can be solved similarly by know-how and attention to detail.

## **Eliminating 80-Meter Novice Harmonics**

How To Make a Cheap Low-Pass Filter

BY LEWIS G. McCOY, WIICP

• If you're a Novice operating in the 80meter band, trouble in the form of an FCC "QSL" like the one shown here may be lying in wait for you — unless you've done something to make sure your transmitter harmonics are under control.

W of us would really enjoy being the recipient of us would really enjoy being the recipient of a "card" like the one below. Maybe you've already had the dubious pleasure of being on the receiving end of an official FCC notice. If you have, then you're certainly familiar with the cold, clammy feeling that comes over you when you find you're in trouble with the FCC.

In recent months the FCC has been sending out quite a number of official notices to Novices. The bulk of these are going to Novices who operate in the 80-meter band and have second harmonics that interfere with other services. The back of the form explains the procedure to be followed in replying to the notice, and concludes with this: "The answer shall contain a full explanation of the incident involved and shall set forth the action taken to prevent a continuation or recurrence thereof." The purpose of this article is to describe the action that needs be taken.

First, let's find out exactly what a harmonic is and how it can cause trouble. What is wanted from every transmitter is a signal in which all the output power is one frequency only, but transmitters don't happen to work that way. The desired "fundamental" output is always accompanied by outputs at frequencies that are simple multiples -2, 3, 4, etc. — of the fundamental frequency. So if the fundamental frequency is, say, 3725 kc., there will also be some output on 7450 kc., on 11,175 kc., on 14,900 kc., and so on up. When these signals are delivered to the antenna and radiated, they may interfere with other radio services, since for the most part they do not fall in amateur bands.

A very common setup is one in which the antenna system is "off-center fed," using 300-ohm twinline for the feeder and a set of balun coils between the transmitter and the 300-ohm line. Unfortunately, in such a system there is nothing to keep the harmonics from reaching the antenna and being radiated. In fact, in *any* antenna system that is multiband and uses an untuned feedline, there is absolutely nothing to keep the antenna from radiating harmonics just as well as it radiates the fundamental.

Your radio world may revolve around 3700 to 3750 kc. but if you take time to tune around outside the amateur bands you'll find that the radio spectrum is crowded with other services. If you listen around 7450 kc. you'll find numerous commercial stations, and under some eircumstances, depending on band conditions, it doesn't take a very strong harmonic from your station to do a good job of fouling up legitimate reception of one of these commercial stations.

#### Are Your Harmonics Too Strong?

How are you going to be sure that you won't interfere with one of these services? Fortunately, it isn't very difficult to find out whether you have strong harmonics. One of the best methods is to have another ham listen for them. He should be a few miles away from you, preferably, because a ham next door would be so close that he couldn't help but hear harmonics from your rig. Besides

CC Form 793 lav. "Jan. 1952	FEDERAL COMMUNICATIONS COMMISS	10N Olema, California
	OFFICIAL NOTICE OF VIOLA	ATION (Station location)
0: John Q. Public	<b>)</b>	(call sign) Ameteur
RFD 3 Olema, Califor		(Class of service)
	below are brought to your attention for t ements of law and treaty.	he purpose of enlisting your cooperation
Date and time of ir:	March 29, 1950	6 10:12 P.M., PST
		(indicate time zone))
	mpliance with Section 12.133 of the prvice. Radiation of second harmoni	· · · · · · · · · · · · · · · · · · ·
the Anateur Radio Se	- 19 State (1997) - 19 State (	le on 7415 ke. is a potential
the Amateur Radio Se	ervice. Radiation of second harmoni	le on 7415 ke. is a potential
the Amateur Radio Se source of interferen	prvice. Radiation of second harmoni- noe to hadio services assigned this C	le on 7415 ke. is a potential
the Amateur Radio Se source of interferen John Sm Kalio Sm	prvice. Radiation of second harmoni- noe to hadio services assigned this C	Ic on 7415 kc. is a potential frequency. Address your reply, in duplicate, to:
the Amateur Radio Se source of interferen	prvice. Radiation of second harmoni noe to hedio services assigned this with ginger. Do NOT address your Charge. reply to an individual	Ic on 7415 kc. is a potential frequency. Address your reply, in duplicate, to: FEDERAL COMMUNICATIONS COMMISSION

which, you could easily overload his receiver and that would cause harmonics to be generated in it, so his observations wouldn't be reliable. You're interested only in those harmonics that actually "get out."

If you find that your harmonics can be copied some distance away then you know you'll have to do something about getting rid of them. Don't wait for the FCC to act. If your friend hears you

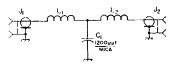


Fig. 1 -- Circuit diagram of the low-pass filter.

- C<sub>1</sub> 1200-μμf. mica. J<sub>1</sub>, J<sub>2</sub> RCA type phono jacks. J<sub>1</sub>, L<sub>2</sub> 10 turns No. 18, 1-inch diam., 8 turns per inch (B & W 3014, A single length of stock is enough for both coils).

it's no doubt only a matter of time before you get an official notice from the FCC monitors.

Maybe you're in a position where you can't have a friend listen for you. Then the thing to do is to build an absorption-type wavemeter so you can do the checking yourself. The Radio Amateur's Handbook gives constructional details of an indicating wavemeter (Fig. 21-11 in the 1956 edition) that is sensitive enough for checking harmonics. Such an instrument is also very useful for making sure that you're tuned up on the right band and not on some harmonicallyrelated frequency. To check for harmonics on an open-wire line, couple the wavemeter closely to the line and carefully tune it through the harmonic frequencies. If the wavemeter shows that any harmonics are present, even though just detectable, then you had better take steps to eliminate them.

#### Reducing Harmonic Strength

One of the best devices for attenuating harmonics is the link-coupled antenna tuner. Since several couplers that will do the job are described in the Handbook, in the chapter on transmission lines, we won't discuss them further here but will go on to still another method for getting good harmonic attenuation — one that doesn't require any operating adjustments. This is the use of a low-pass filter between the transmitter and feeder - not the TVI type of low-pass filter that eliminates harmonics above 30 Mc. or so but one designed to attenuate all harmonics above the band in use. In the case of 80-meter operation the filter would have a "cut-off frequency" near 5 Mc, meaning that everything above 5 Mc. is attenuated. This not only reduces the secondharmonic output but also attenuates the v.h.f. harmonics that could cause television interference. In other words, it kills two birds with one stone.

Such a filter is very simple to build and is inexpensive. The unit shown in the photograph


July 1956

costs only about a dollar. The filter is designed for use in 52-ohm coax cable, and consists of just two coils and a capacitor, as shown in Fig. 1. The chassis is a coffee can which, in addition to being about the most inexpensive chassis one could use, also affords excellent shielding.

#### How to Use the Filter

If you use the type of antenna system mentioned earlier, the filter should be installed between the transmitter and balun coils. A short length of RG-58/U can be used to connect it to the rig, and another piece of the same type of cable can be used between the filter and the balun coils. If your system uses coax feed to the antenna then all you need do is insert the filter in the coax line near the transmitter. With a system using a coax-link antenna coupler, the filter should be installed between the rig and the antenna coupler.

In considering operation on bands other than 80, remember that the filter cut-off frequency is 5 Mc. If you wish to operate on 40 meters the filter should be removed from the line — other-



Coffee-can low-pass filter, for attenuating harmonics from the 3700-3750-kc. Novice band. The two RCA type phono jacks are mounted on opposite sides of the can approximately 11/2 inches from the bottom. L1 and L3 are supported by their leads, the ends of the coils being soldered to the pins on the jacks and the common connection of the coils to one lead from C<sub>1</sub>. The other end of C1 is soldered to the bottom of the can. The lid should be put on the can when the filter is in use.

wise you may burn it out, and even if that doesn't happen you won't be able to put power into the autenna.

Either the link-coupled antenna coupler or the low-pass filter should be used to prevent harmonic radiation. In fact, it doesn't hurt to have both — then you can be practically certain there will be no harmonic radiation. In addition, the adjustable antenna coupler offers an excellent method for tuning a multiband antenna system.

# • Jechnical Correspondence

#### AUDIO FILTERS WITH POT-CORE INDUCTORS

St. John's College Cambridge, England

Technical Editor, QST:

In the April 1955 issue of QST I discussed the application of Ferroxcube pot cores to high selectivity i.f. amplifiers. In this article I mentioned that I had constructed various audio-frequency filters with bandwidths of about 30 cycles. I still receive requests from amateurs for circuit details. Fig. 1 shows such a filter. This filter can be built right into the circuit of my original amplifier (as shown in Fig. 4 of my article) with negligible circuit alterations. Two tuned circuits are used with slight overcoupling (i.e., kQ = 1.24, designed for a trough depth of 0.2 db.) for Tchebycheff behavior in the passband. The flat top greatly reduces ringing. The bandwidth is 40 cycles at 30 db. down, and 25 combined, as in Fig. 3 of my article. This will give a somewhat elaborate but extremely selective filter. The coil  $L_m$ (earlier article) should be 22.5 mh.

The method of tuning was as follows: The two coils were individually tuned to the same frequency, using matched capacitors and pruning turns on the coil. This can be done quite quickly. Each was resonated at a frequency of 888 cycles. The circuits were then coupled without readjustment. Since capacity coupling is used, only one limit frequency is affected, and so the center frequency of the coupled circuit is lowered (to 862 cycles). — John S. Betrose

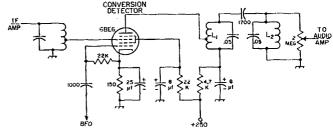
#### PHONE QRM

572 Rincon Ave. Livermore, Calif.

Technical Editor, QST:

For many years there has been no doubt that the amateur bands are crowded. Due to the modulation sidebands, this

Fig. 1 — Circuit of the conversion detector and audio filter. This was used with a 20-kc. i.f. amplifier; if a higher-frequency i.f. is used, the 6BE6 cathode resistor should also be by-passed with a 0.1- $\mu$ f. capacitor. The 0.05- $\mu$ f. capacitors across L1 and L2 and the 1700- $\mu\mu$ f. coupling capacitor should be high-quality units.



 $L_1$ ,  $L_2 - 635$  mh., Q  $\cong$  32. (North Hills Electric Co., 203-18 35th Ave., Bayside 61, N. Y., No. 700I is applicable.)  $L_1$  tapped at  $\frac{1}{2}$  total turns.

cycles flat on the top. The center frequency is 900 cycles since this frequency seems to be in more favor than the 1000 cycles as originally used. The experimental frequency response is given in Fig. 2. Because capacity coupling is used,

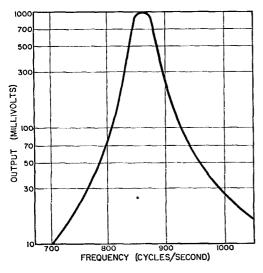


Fig. 2 — Frequency response of audio-frequency filter.

the shape of the frequency response is not quite symmetrical; the low-frequency side continues to drop, whereas the high-frequency side starts to flatten out at 40 db. down. This effect was discussed in my original article. To obtain steep skirts, shunt and series coupling circuits could be

34

is even worse in the phone bands. So far about the only method employed which theoretically alleviates phone crowding is s.b., though this is not the prime intention of most users. Unfortunately, as most everyone knows (especially those with receivers in which the a.v.c. cannot be cut off), despite all the articles on trick methods of attempting to reduce the interference, s.s.b. effectively creates more interference and splatter than several a.m. stations as a general rule.\* This is much more pronounced if one happens to be close to a (local) s.s.b. station.

There is another effective method of reducing phone crowding which is not only much less costly, but also does not require complicated adjustment and balancing. Reference is made to an article by the writer in Nov. 1950 QST entitled "Andio Quality and Cutoff Frequencies;" also to the complete paper entitled "Narrow Band Speech Spectrum in Relation to Reduced Channel Crowding," presented at the Winter General Session of the A.I.E.E. in New York in Jan. 1953, and listed as No. 53-144, obtainable from the A.I.E.E. in New York for 60 cents to nonmembers or 30 cents to members. In both these papers is a curve showing the relations between top and bottom frequency limits of reproduced speech, and the relative amount of degradation as the passband is compressed or broadened. In brief, as the upper limit is lowered, the lower limit must be proportionately raised to preserve good articulation and intelligibility.

To test out the theory, a passband of only 3800 c.p.s. (total range 300 to 1900 c.p.s.), provided by an inexpensive filter and also incorporating clipping, has been used since 1953 with excellent results. In most cases, unless the other stations are notified, they never know the difference or, if anything at all, just wonder why they are apparently receiving n.b.f.m. without slope tuning effects. If one listens hard, the clipping has the normal effect of making a crystal mike sound more like a carbon type, but nothing more. In fact, some stations worked have commented on the bc. type quality. As a matter of fact, with care the speech band can be compressed to only 1000 c.p.s. (approximately 400- to 1400-c.p.s. limits) under good conditions, with a reasonable degree of articulation, Full details on the 3800

OST for

c.p.s. pass system and filter are covered in an article by the writer in March 1955 *Kadio & Television News*, entitled "Narrow Band Unit." Of course, this method could also be applied to s.s.b. and give narrower sidebands.

It is suggested that if all hams using phone were to adopt this simple and inexpensive system, it would be to the advantage of all phone-band habituts.

As a matter of interest, this proposal is up for consideration with the FCC as an alternative to forcing fixed service radiotelephone stations below 25 Mc. to the complexities and expense of s.s.b., per the FCC Docket No. 11513 of Oct. 1955.

- J. P. Neil, W6PNW

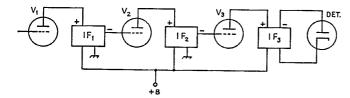
\* (QST editors do not accept this statement.)

#### I.F. TRANSFORMER POLARITY

1937 Flowers St. Sucramento 21, Calif.

Technical Editor, QST:

In WØMCN's article on the transistorized radio in the May issue, it was stated that the leads on one of the i.f. cans had to be reversed or the gain of the i.f. stages went to "pot." He also stated that he has run into this same problem in the past on several other i.f. strips. I have also encountered the same condition, and I believe a possible explanation is as follows:



From the figure, it will be assumed to start that the i.f. transformers are so phased during wiring that as the top of the plate winding goes positive, the grid lead goes negative. In other words, there is a phase reversal across the transformer.

Thus, as the plate of  $V_1$  goes positive, the plate of the second detector goes negative and is in phase with the grid of  $V_1$ . In other words, the output is in phase with the input, and there is a great possibility of oscillation in the i.f. stages if the gain of the i.f. strip is sufficient. However, if the leads to one of the i.f. windings is reversed, then the output is no longer in phase with the input or grid of  $V_1$ .

and the tendency for oscillation is removed. If the number of i.f. stages is reduced to two, then the i.f. gain is also reduced, thereby reducing the tendency of self-oscillation, even though the output may be in phase with the input.

In view of the above discussion, if it becomes necessary to reverse the leads on one i.f. can winding to make the i.f. stages work — brother, you're in trouble!

- E. J. Clerkin, K&CNI.

#### DIRECTOR-TYPE QUADS

Leslie-McCauley Clinic 211 N. Grand Okmulgee, Oklahoma

Technical Editor, QST:

In the article in QST for January, 1955, in regard to the cubical quad antenna, I made mention of the fact I had used a director-type quad experimentally on 50 Mc. Since the article appeared I have received hundreds of letters from all over the world, many asking about the director-type quad and also about the three-element quad. A three-element quad has not been used here. Many of the fellows said they planned to build one but so far I know of no one who has done so.

After much scratching on paper and the old bald head, it was decided to try a director-type quad on 20 meters. The one described in QST was taken down and a new quad

hoisted up. The new one used a director spaced eight feet from the driven element, made 5 per cent shorter than the driven element, and tuned with a stub. It was tuned by pointing the antenna toward a local station about a mile away and then varying the position of the short on the stub for maximum gain. There was a gain of several "S" units when the director was tuned properly. This seemed very encouraging, but several months' use on 20 c.w. has shown very little gain and poor over-all performance.

The front-to-back ratio is practically nonexistent and the front-to-aide ratio is no better than would be expected from a dipole. In fact, the experience here would indicate that the director-type quad is little, if any, better than a good dipole. It must be realized that this was a very crude experiment and subject to error. The 50-Mc. tests would indicate that a good, efficient director-type quad could be built and would also indicate that a three-element quad is quite possible.

I would appreciate very much hearing from others who have experimented with the quad in any form.

- S. B. Leslie, jr., M.D., W5DQV



Maj. Bill Holcomb, W9SDP, now at 4775 West Ave., Washington 28, D. C., would like to get in touch with others who have experienced the "long delayed echo" phenomenon (at least several seconds).

A "Global Time Conversion Simplifier" is available for \$1.00 from Daiger Associates, Chamber of Commerce Bldg., Newark, N. J. It is a chart  $17 \times 22$  inches in size, and enables even a child to readily read off the time at almost any point on the globe.

Another device of possible interest to the DX man is a "Day and Night Calculator," available at the present time only from Wilhelm Bruns, Lindhorst, Germany. This indicator consists of a series of plastic disks covering the various months, which are to be fitted in accordance with


## July 1956

detailed instructions over a master map of the world. With this device you can determine how much and what part of the path between any two points is in darkness. No other propagational factors are taken into account.

#### ----

Col. John Hays, of Bellevue, Nebr., seeing that his radio-controlled garage doors were being controlled by some unknown signal, put a pair of headphones across the output of the superregen receiver on 27.255 Mc., and there was W6BPD coming through loud and clear.

W9LQE reports that an irritating case of intermittent TVI was caused by four 41-foot spans of clothes line wires fastened to two T-supports made of pipe. Grounding all wires on both ends completely cured the difficulty.



Although this hi-fi preamplifier can be used to good advantage in phonograph and tape-recorder work, it is used at W8QBN to restrict the voice range to a good "communications" value and to compensate for variations in microphone responses. As the text points out, the numbers on the controls no longer agree with the actual performance of the unit.

#### «

# Wide-Range Tone Controls in Ham Phone

Applying "Hi-Fi" Circuitry to Preamp Design

BY DON MARTIN,\* W8QBN

• Adding a few tone-control circuits to your audio amplifier or preamp will give you a chance to compensate for deficiencies in microphone response and also to utilize your voice for maximum communications effectiveness. The one-tube preamplifier presented here can handle the job easily, since it offers a wide range of control.

URING THE CONSTRUCTION of a "hi-fi" amplifier I happened on what seems to me like a helpful device for many phone men. The need came about because my high-quality microphone (Shure 55C) didn't have enough output to drive my Viking II to 100 per cent modulation. That is not good, and some sort of preamplifier was clearly indicated. Using the hi-fi techniques, this preamplifier is different than the usual in that it incorporates three independent response controls: lows, highs, and middle range. In the flat position it can be considered a high-fidelity unit, since it is flat within 0.2 db. from 20 to 20,000 cycles. This, of course, has no place in amateur radio and is not the way it is used. By variation of the three controls it is possible to boost the usable frequencies and attenuate the undesirable to any degree over a range of 40 db. This is done without introducing any harmonic distortion and permits adjusting the rig for maximum communications "punch."

I happen to have a very high voice. I cut the highs and the very lows and boost the midrange. It is really very effective, and a nice feature is that anyone can find the shortcomings in his voice (and microphone) and adjust the preamp to compensate.

#### The Circuit

The circuit of the preamplifier is shown in Fig. 1. Four inputs were used in this unit because I hate to get caught with microphones or other audio sources with different types of plugs on their cables, and the four inputs have different types of jacks. The selectable input isn't necessary, of course, and a more standardized station could eliminate it and save the price of three jacks, three capacitors and switch  $S_1$ .

Both sections of a 12AT7 are used in the preamp. Varying the position of the arm of the 1-mcgohm "mid-range" control changes the response in the 500- to 5000-cycle range. The "lows" control varies the gain in the 20- to 500cycle range, and the "highs" control takes care of the frequencies above 5000 cycles. By changing the relative settings of the controls it is possible to get practically any kind of low-, middle- or high-frequency emphasis or attenuation. Once established for a given microphone and voice, the volume level is established by the setting of the volume control in the output circuit. At W8QBN the highs and lows controls are usually set at minimum and the middle range control is set at about the mid point. This gives a nice "communications" response in the 500- to 3000-cycle range. The volume control must be set low enough to avoid overdriving a subsequent audio stage in the transmitter.

#### Construction

While the construction ideas of others will undoubtedly differ from mine, it is suggested

<sup>\*</sup>c/o Electrend Products Corporation, St. Joseph, Michigan.

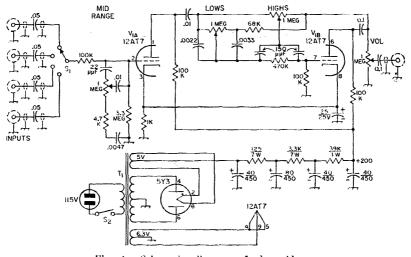


Fig. l — Schematic diagram of the wide-range preamplifier. All resistors  $\frac{1}{2}$  watt and all capacitances in  $\mu f$ . unless specified otherwise.

 $T_1$  — Small power transformer (Stancor PM-8401 or equivalent).

that the input and output leads be shielded to avoid the possibility of oscillation or excessive hum. A common ground bus was used instead of a chassis return, and the chassis connections in Fig. 1 represent connections to this ground bus, except at the input and output jacks. In the two versions I have built, no trouble with hum or oscillation was encountered, and the signal-tonoise ratio is excellent. You will notice from Fig. 1 that there is plenty of power-supply filtering, and this is absolutely necessary in any equipment that will pass 60 cycles and lower.

In the photograph of the front panel, the center control is labeled "turnover." This isn't an attempt to confuse the readers of QST; it is because the makers of decals don't furnish a label marked "mid range." The numbers around the peripheries of the three center controls are not correct any more, but they were correct with some earlier circuit values that were used. The frequencies cited earlier in the text correspond


to the ranges that can be expected with the circuit values given, but it would be worth while to calibrate any preamplifier of this type by using a signal generator.

#### Use

A final word of warning is in order. Anyone who builds this or a similar preamplifier should not use it on the air set for maximum frequency response. Emphasizing the higher voice frequencies is not a considerate way to operate in our crowded bands, even if you do have a yen to sound less masculine than normal. From my personal standpoint, the unit has several purposes. The primary one is to *limit* the transmitted bandwidth. It is also of some aid to the older man who sounds too young, or the younger operator who sounds too old. With certain judicious variations of the tone controls, they can all sound like W2KR, W8SCS, and the few others who are gifted with wonderful communications voices!



A view underneath the chassis shows that shielded wire was used for the input and output circuits. A common ground bus was used instead of chassis grounds.



# Radio Tracking of the Earth Satellite

An Opportunity for Amateur Collaboration

BY ROGER L. EASTON\*

• The radio amateur, traditionally a discoverer and history-maker in the field of radio communication, will unquestionably be keen to participate in one of the most spectacular scientific experiments of this or any other age - the launching of the first man-made Earth Satellite. Amateur cooperation will not only be welcome but is actively being sought. The job is tough enough to challenge the best of us, and is probably too big to be handled on anything but a group basis. Successful participation will require hard work and long-range planning beginning now, even though the actual launching is more than a year away.

This article describes a simplified tracking system that has been worked out for amateur use. It is not a complete technical exposition but rather a broad outline of principles, including a brief description of equipment required for a tracking installation. It gives enough of an idea of the magnitude of the undertaking to enable a group such as a radio club to decide whether it has the needed technical and other resources.

Interested groups are invited to make their intentions known to ARRL Headquarters. As the satellite program progresses, it is expected that more detailed information will become available. Amateurs have the opportunity not only to aid in tracking but also to make some real contributions in the development of suitable equipment. It's another chance to prove our worth to science.

O<sup>N JULY 29, 1955, the White House announced</sup> that the United States planned to launch small, unmanned, earth-circling satellites as part of the United States participation in the International Geophysical Year, from July 1, 1957 to December 31, 1958.

"Project Vanguard" is the name assigned to the Department of Defense part of this program. The project was undertaken by the Department of Defense at the request of the U. S. National Committee for the International Geophysical Year, established by the National Academy of Sciences, and of the National Science Foundation, which are sponsoring U. S. participation in the IGY.

Department of Defense participation is on a three-service basis, with Navy management under the Chief of Naval Research. Project Vanguard is established at the Naval Research Lab-

\*Naval Research Laboratory, Washington 25, D. C.

oratory, which has the responsibility for implementing the technical program, including the production of the three-stage rocket vehicle and the launching and radio tracking of the satellite. Astronomers will search for the satellite with optical instruments but visibility conditions will make acquisition a difficult task. Of interest to radio amateurs is the fact that the satellite will carry a 108-Mc. transmitter system that should be detectable over much of the U. S.

This article describes a simple interferometer system which can be used to detect the satellite's presence and, with some refinement, to measure its angular position. Interested amateurs around the world can perform a real service to the statellite program by building and manning satellite tracking stations. Such a station would be a large undertaking and would be more suitable for a club project than for individual effort. In addition, the backing of a university or an industrial firm would be desirable as a possible source of some of the more expensive components needed for a tracking system.

#### Satellite Path

The northernmost latitude over which the satellite will pass will not be known exactly until the first satellite is launched. Since it will be launched from Cape Canaveral, Florida, it will reach a latitude of at least 28.5 degrees even if fired due east. If fired away from due east the maximum latitude can only increase, the most likely value being 36 degrees. The altitude of the satellite may vary from about 200 miles to about 800 miles, so that it will be detectable from latitudes much greater than 36 degrees, especially when at its greatest altitude (apogee).

The path traced by the satellite in space will be a slowly rotating ellipse, while the path traced by the subsatellite point on the earth's surface will be approximately a sine wave. At the maximum latitudes reached by the orbit, the times of passage will be roughly 90 minutes apart, becoming earlier by about 30 minutes per day. Each station at the maximum latitude will be able to receive from as many as four consecutive passes and will then have to wait until about the same time (minus 30 minutes) on the following day.

#### **Radio Transmitter**

The transmitter will emit a 108-Mc. signal with a power output of at least 10 milliwatts for a minimum period of two weeks. This signal will be used for proving the presence of the satellite, for determining its orbit, and for directing optical equipment. Ultimately, the orbital measurements may be used to measure the shape and size of the earth, and intercontinental and interisland distances.

The satellite antenna system will probably consist of four radiators spaced equally around a great circle on a sphere so as to produce circular polarization in the plane of the radiators. When the satellite is launched the direction of polarization will be normal to the direction of travel. When the satellite has travelled 90 degrees around the earth, the radiators will be parallel to the earth's surface, if disturbing torques are negligible, and a station below would receive a circularly polarized signal. The portion of the earth's surface receiving circular polarization will be most suitably situated to receive the satellite transmissions because of the rotation of the plane of polarization through the ionosphere by the Faraday effect. This favorable situation can exist initially at two locations on the earth's surface, at approximately South Africa and Hawaii. These optimum locations will shift because of the earth's rotation and also because of the rotation of the elliptical satellite orbit resulting from the earth's equatorial bulge. The rotation of this ellipse could mean that favorable polarization for the United States will occur when the satellite has been in orbit for about two weeks, if torques acting upon the satellite do not disturb its initial orientation.

In areas where the polarization of the signal from the satellite is linear, a linearly-polarized ground antenna will receive a signal that will vary as a function of the degree of polarization. As the satellite passes through the antenna pattern, the received signal strength will vary approximately sinusoidally because the Faraday rotation is dependent on the angle between the radio path and the ionosphere. The frequency of the variation can be used to measure the total ionization content in the radio path, and the latter information can be used to correct the measured satellite position for ionospheric refraction.

#### **Radio Tracking Systems**

Several versions of tracking systems have been considered for this project. The primary system, called "Minitrack," will be used at a number of stations in the western hemisphere to obtain basic orbital data. The Minitrack system is nonambiguous and will provide satellite ephemerides' so that after the first few satellite orbits the future path of the satellite over the earth's surface can be predicted.

Since the Minitrack system requires a large installation, a simpler tracking system called the "Mark II Minitrack" has been devised. While the simplified system will give ambiguous data, the ambiguities can be resolved by the use of data from the Minitrack stations. By using the two systems together it will be possible to determine the position of the satellite over any ground point as accurately with the Mark II Minitrack system as with the complete system.

<sup>1</sup> An astronomical term meaning a table of locations of a celestial body at regular intervals of time. — Ed.

The Mark II Minitrack, like the Minitrack system, is based on the interferometer principle. This principle is well known to radio astronomers and to students of optics, but it may not be too well understood by radio amateurs so it will be described in some detail.

The interferometer principle as applied to the simplified Minitrack system is shown in Fig. 1.

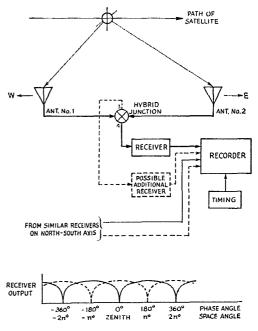


Fig. 1 - The Mark II Minitrack System.

Here two antenna arrays are separated by many wavelengths and are connected together by transmission lines. The midpoint of the transmission lines is connected to a hybrid tee and to a receiver (or receivers) which actuates a meter or recorder.

The geometry of the situation is shown in Fig. 2. We assume the satellite S is at a distance which is great compared with the separation between antennas. If we make the distance  $SP = \overline{SA_1}$  then  $A_1P$  will be approximately perpendicular to  $\overline{SA_2}$  since the angle  $\overline{A_1SP}$  is small. The phase difference that will be read will be proportional

to the distance  $\overline{PA_2}$ , and  $\cos \alpha$  will equal  $\frac{\overline{PA_2}}{\overline{A_1A_2}}$ .

Now let us assume that the distance  $\overline{PA_2}$  is an integral number of wavelengths. Then the voltages from the two antennas arriving at the hybrid in Fig. 1 will be in phase and the meter will record a maximum output. If the distance  $\overline{PA_2}$  is an odd number of half waves the voltages from the two antennas will be out of phase and will cancel at the hybrid in which case the output will be at a minimum.

As the satellite travels across the antenna pattern the distance  $\overline{PA_2}$  will vary so that the receiver output will vary from a maximum to a minimum sinusoidally. The number of maxima

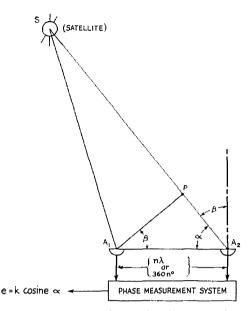


Fig. 2 — Geometry of the radio phase comparison system.

and minima can be increased by increasing the baseline distance  $\overline{A_1A_2}$ . For a 50-wavelength baseline a minimum will occur for approximately each angular degree traveled. For example, if the satellite is at 200 miles and is traveling at 25,000 feet per second, this will occur about once per second. The minimum may be made sharp and thus useful for satellite position measurements by distortion of the output.

#### System Requirements

Details of the hybrid tee used in Fig. 1 are shown in Fig. 3. The hybrid allows each antenna to look into a matched load and also gives two outputs. As is shown in Fig. 1, when output 3 is a maximum, output 4 is a minimum. The use of two receivers is advantageous for if a minimum is present on both simultaneously we can infer that such a minimum is not a true phase minimum but is due to a loss of signal.

For a tracking installation a large, level field will be needed. The two antennas, 500 to 1000 feet apart on an east-west line, should be level to  $\frac{1}{2}$  inch and the antenna pattern area should be free of tall obstacles. To preclude excessive noise in the system, the installation should be removed from population centers, industrial installations, busy highways and other noise sources. The antenna and receiver system needed will depend on the signal strength received from the satellite, on the signal-to-noise ratio required for the system, and on the noise in the system.

Assuming a transmitted power  $(P_t)$  of 10 milliwatts, a transmitter antenna gain  $(G_t)$  of

0.5 (referred to isotropic), a receiving antenna gain  $(G_r)$  of unity, a wavelength  $(\lambda)$  of nine feet, and a range (R) of 1000 miles  $(5 \times 10^6 \text{ feet})$ , we can compute a theoretical signal strength from the following well-known formula:

$$P_{\rm r} = \frac{P_{\rm t}G_{\rm r}G_{\rm t}\lambda^2}{(4\pi R)^2} = \frac{(0.01) (1) (0.5) (81)}{16\pi^2 (25) 10^{12}} = 10^{-16} \text{ watts.}$$

The noise power in a perfect receiver is about  $4 \times 10^{-21}$  watts/cycle or 204 dbW/cycle (decibels below one watt per cycle of bandwidth). A noise figure of 4 db. and a predetection bandwidth of 10 kc. gives the noise as 160 dbW or  $10^{-16}$  watts.

Since a predetection S/N of at least 10 db. is required, either the bandwidth must be reduced, the receiving antenna gain increased, the transmitted power increased, or the distance reduced. The predetection bandwidth can be reduced to perhaps 5 kc.<sup>2</sup>

The transmitted power and the range may be considered as fixed, leaving only the receiving antenna gain as a variable. The Minitrack antenna will cover an area of about  $2.5\lambda^2$  and will provide a gain of about 50, or 17 db. These changes give a theoretical received power of  $5 \times 10^{-15}$  watts or 0.5  $\mu$ v. With a 5-kc. predetection bandwidth a predetection S/N of 20 db. is obtained.

The Minitrack antenna array consists of twelve parallel half-wave dipoles to give a narrow pattern in the east-west direction and a wide pattern in the north-south direction. The wide northsouth pattern is required to cover a large region in the sky because the stations are far apart. If a north-south line of closely spaced stations could be built, the north-south antenna pattern could be reduced. With an average satellite altitude of 300 miles and the stations spaced 50 miles apart, the beamwidth could be cut to about 10 degrees. An antenna with an equal east-west beamwidth would give an antenna gain of about 300, or better than 24 db. Such an antenna would give a receiver input power of  $30 \times 10^{-15}$  watts or more than  $1\mu v$ . across 50 ohms.

In addition to permitting larger antenna gains, a line (or lines) of several stations has further advantages. It can back up the Minitrack system for acquisition of the satellite and it would always permit near-vertical observations of each satellite orbit at some station. The vertical observation will reduce the effect of ionospheric and atmospheric refraction and thereby will make conditions favorable for the most accurate satellite position measurements, as well as reduce the range from the satellite to the ground station.

#### Tracking Equipment

Some components for the simplified system are identical with components for the Minitrack system and will be briefly described. Other components are different and are still being designed.

The antenna for the Minitrack may consist of 12 parallel dipoles giving a 12-dogree east-west beamwidth and a 60-degree north-south beam-

<sup>&</sup>lt;sup>2</sup> Since amateurs have been using considerably smaller bandwidths than this in v.h.f. scatter work, it seems as though a considerable improvement may be possible in this respect, assuming that other requirements of the Minitrack system do not preclude the use of high selectivity. — Ed.

width with a power gain of about 40. Its dimensions will be about 7 by 55 feet. Another promising antenna possibility for the simplified Minitrack would be the center-ied full-wave fourdipole array. It should have nearly the same gain and could easily be made rugged to minimize phase shifts due to distortion of the elements.

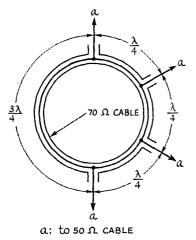


Fig. 3 --- Coaxial-line hybrid junction.

The transmission line used for either system must have a low loss and be stable in phase. For the Minitrack system  $\frac{7}{8}$ -inch air-dielectric cable will be used. This cable is suitable but the cost is high. Another type that will be tested is the similar type made with  $\frac{3}{8}$ -inch tubing. This cable has a greater loss but is less expensive. The only inexpensive low-loss cable is the "railroad" or "ladder" type of balanced line. If it could be so placed as to be stable in phase it would be suitable.

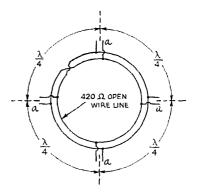
The hybrid junction can be made in several ways. If the transmission line is coaxial, one of the most easily built types is the solid-dielectric cable (70-ohm) type shown in Fig. 3. With balanced line the type shown in Fig. 4 is feasible. Other types can be made using lumped constants. The hybrids should be made so that the crossarm isolation is at least 30 db.

A low-noise preamplifier is a necessity for either tracking system. The preamplifier built for the Minitrack system uses type GS 6299 tubes and, with some tube selection, has a noise figure of less than 3 db.

It is possible that for the simple signal-minimum detection system an ordinary communications receiver and frequency converter could be used in conjunction with the preamplifier to make a satisfactory receiving system. A special double receiver is being designed specifically for this application. It will amplify both hybrid outputs, using a common local oscillator and a combined automatic-gain-control voltage derived from the larger signal. In addition to the greater advantage in output indication and signal-tonoise ratio can be obtained by combining the two receiver i.f. outputs in a product detector.

While a large number of recorders that would be suitable are manufactured, all are expensive. For a single-axis system, an accurate time standard recorded with a single channel of data would have value. The position of the minimum with respect to time should be found to a few milliseconds. A pen recorder such as a Sanborn or Brush may be adequate and a string oscillograph or oscilloscope recorder using strip film run at about 3 inches per second would quite certainly be suitable.

Calibration of the tracking system appears to be a most difficult task. Evaluation of methods using transmitters in balloons, helicopters and airplanes is being made at the present time,



#### a: to 300 A LINE

Fig. 4 — Balanced-line hybrid junction.

and consideration is being given to a plan for employing a roving calibration team trained and equipped to calibrate stations rapidly.

#### Conclusions

Amateurs throughout the world could make a real contribution to the scientific Earth Satellite program by building systems to receive the radio emissions from the satellite. Although considerable thought and effort has gone into the design of a tracking system which could be adopted for use by amateurs, the design has not gone very far, and much more design thought is needed. It is felt that amateurs can add much to the system that has been described, and further details will be given if the response from those interested in the project warrants — especially from those able to make a real effort to measure satellite positions accurately. In addition to the support of western hemisphere amateurs, support is sought from amateurs living in the  $\pm$  36-degree latitude regions throughout the world.

Although this article has been written especially for radio amateurs, it should be emphasized that aid from universities, industrial firms, and laboratories would be welcomed.

(Continued on page 184)

## July 1956

t

# Multiband Operation with Paralleled **Dipoles**

## A Simple Antenna System with Coax Feed

BY H. J. BERG.\* W3KPO

• The idea of connecting dipoles in parallel for multiband operation is by no means new, having been suggested at least as early as 1937,<sup>1</sup> and more recently by W8MOK.<sup>2</sup> However, the many who are not familiar with previous material are sure to find this revival of a multiband system fed with coax well justified.

THE INCREASED FLEXIBILITY of the modern amateur transmitter accents the need for a single antenna for multiband operation. Few have space for an antenna farm; most of us must be content with the average-sized city lot. As a result, we can erect but one antenna.

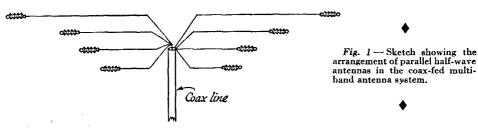
There are several well-known ways of achieving multiband operation with one antenna. It is most often accomplished by the use of tuned feeders, or a long wire fed at the end without feeders. This requires an antenna tuner. To change bands, it is necessary to change coils in the tuner, rearrange taps, and retune. On the other hand, if the single antenna is fed with a nonresonant line, its operation must be limited to the one band for which it is cut.

An antenna commonly referred to as the "300-ohm off-center-fed Windom," has gained

sion line as well as from the antenna gives rise to variation in the radiation pattern from band to band, feed-point impedance variation and the appearance of r.f. on supposedly grounded circuits and house wiring. The last-mentioned effect has been so bad in some cases as to ruin the performance of a well-shielded v.f.o. In spite of these troubles, many have continued to use it from lack of any other choice.

For some time, the author, in common with many others, has been in search of a simple multiband system that could be fed efficiently with coax cable. Finally, an item that appeared in Radiotron Designer's Handbook<sup>4</sup> served as a reminder of a system that was described in QSTmany years ago. The arrangement is so simple that it is surprising that more frequent use has not been made of it in recent years.

The principle of the system is shown in Fig. 1. The arrangement consists of separate dipoles for each band, all connected in parallel to a single coaxial transmission line. With one of the dipoles operating at its resonant frequency, its feedpoint impedance will, of course, be suitable for matching a low-impedance line (approximately 70 ohms). The remaining lower-frequency dipoles will be at or close to harmonic resonance at the operating frequency. However, since their halves will be in phase, the impedance presented to the



considerable popularity, because it is reputed to be a system that permits operation on several bands with a "flat" line. However, those who have investigated the design of this antenna have discovered that its practical operation must involve considerable compromise.<sup>3</sup> Many more have learned by experience that there are other disadvantages. Unbalanced feeder currents result in feeder radiation. Radiation from the transmisline will be high and essentially resistive. This high impedance will be in parallel with the 70 ohms of the active dipole and therefore will have negligible effect on the line termination, and little current will flow to the longer dipoles.

The remaining higher-frequency dipoles will present an impedance consisting of resistance and capacitive reactance. However, the resulting impedance will also be high compared to the 70 ohms of the active dipole.

A departure occurs in the case of 15-meter operation. On this band, the 7-Mc. antenna will be close to resonance at its third harmonic, and its center impedance will be low - of the order of 100 ohms or so. Also, at this frequency (21 Mc.),

<sup>\* 19</sup> Herold Drive, Irwin, Penna.

W9YPQ, "Hints and Kinks," QST, June, 1937.
 W8MOK, "Hints and Kinks," QST, December, 1954.
 Wrigley, "Characteristics of Harmonic Antennas,"

the 14-Mc. dipole will show inductive reactance, while the 28-Mc. dipole will show capacitive reactance. However, the resultant is still high compared to 70 ohms. Since the 7-Mc. dipole presents a fairly-close match to the line, considerable power will be fed to it, and there is some question as to the value of including a separate dipole for the 15-meter band. The radiation pattern of the 7-Mc. dipole at its third harmonic will be essentially nondirective, although there will be fairly sharp nulls at angles of about 20 degrees with the direction of the dipole wire.

#### Construction

There are several ways in which the antenna elements can be suspended. W9YPQ suspended one set of elements from the one above it, using insulator-terminated wood spreaders about one foot long. In the author's installation, the elements are simply allowed to droop about two feet, one below the other. Ropes attached to the end insulators are brought back up to a common anchoring point. The elements could also be fanned out, either vertically or horizontally, provided that the angle of fanning does not become too great. The lengths of the elements should, of course, be the same as those for dipoles for each band.

Several other local hams are using this antenna system with excellent results, and much DX has been worked. With a bandswitching transmitter we can hop from band to band as quickly as with the receiver, since there is no need to fuss around with an antenna tuner.<sup>6</sup> Checks with a Millen s.w.r. bridge show that the s.w.r. never exceeds 1.5 to 1 <sup>6</sup> on any of the bands on which the autenna has been operated. These include 40, 20, 15 and 10 meters. Those who have space can add an 80-meter dipole, of course.

 $^5$  This system will, of course, respond to harmonics and submultiples of the output frequency. Therefore more than ordinary care must be used in suppressing these frequencies. — Ed.

 $^6$  Confirming by measurements on a similar system at A.R.R.L. Hq. — Ed.

# 21-Mc. Coils for the Grandfather HRO

**Revamping Unused Coils for the 15-Meter Band** 

BY R. E. MOREN,\* W4INL

THE WRITER HAS in his possession an HRO receiver of rather ancient vintage. As a matter of fact, it is Serial No. 26 and is enjoying its twentieth year of almost constant service. True, it has undergone rather extensive surgery and has an additional i.f. stage, a built-in Signal Slicer and Select-o-ject, sundry voltage regulators and a modified front end. It has, therefore, become a part of the family and a new receiver is not contemplated since it is doubtful that major improvements would be noted with the latest and certainly more expensive receivers.

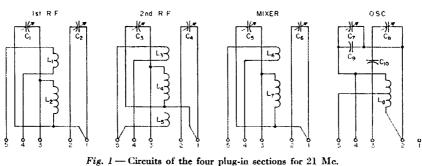
With the advent of sunspot activity it was decided to investigate the 21-Mc. band and this entailed a new set of coils. Since the price tag attached to 21-Mc. coils for this receiver indicated an outlay of approximately \$50.00, this avenue of approach was abandoned in considerable haste. However, there was on hand a set of general-coverage coils in the 14/30-Mc. range which was not in use Within four hours a set of bandspread 21-Mc. coils was in the receiver, constructed, as you may have guessed, by modifying this set of general-coverage coils.

In view of the fact that there must be hundreds of old HROs in service, the information necessary for others to make a similar modification is pre• If you are the owner of one of the early models of the HRO receiver and have any set of coils that can be sacrificed for the purpose, you can easily modify the coils for 21-Mc. bandspread operation, as described here by W4INL.

sented forthwith. Further, the information covered in the text and the schematics makes it sufficiently clear so that the alteration is not necessarily confined to the 14/30-Mc. coils.

A few general comments are required. In each coil, i.e., first and second r.f., mixer, and h.f. oscillator, the capacitor formerly used as a trimmer is used as a padder after modification. This necessitates the installation of a second variable capacitor on the phenolic apparatus board to be used as a trimmer. Since the National Company obviously used the same apparatus board for general-coverage and bandspread coils, space is already provided for mounting the additional capacitor. In the writer's case, a Johnson type 30M8 air trimmer was used with each coil (a total of 4). It was mounted, with the nut provided, by filing away the raised portion of phenolic adjacent to the unused mounting hole. The mounting hole was then enlarged and counter-bored from the equipment side to provide a

<sup>\*406</sup> South Maple St., Graham, N. C.



L<sub>5</sub> — See text.

terminal 4.

L<sub>3</sub> --- See text.

- C1, C3, C5, C7 30 μμf. (Johnson 30M8). C2, C4, C6, C8 Original trimmer, approx. 30 μμf., shown wired as padder.
- C9 -20-µµf. silver mica.
- $C_{10} 0.0025 \mu f.$  mica.
- L<sub>1</sub>-3 turns close-wound. (On 14/30-Mc. generalcoverage coil, this is the original coil with 1 turn removed.)
- I.2 5 turns No. 22 enam. (On 14/30-Mc. coil, remove turns from end of coil connected to terminal 1.)

spot for the trimmer which permits adjustment from the top of the receiver. As a consequence, both trimmer and padder are accessible from the top, thus facilitating final alignment. All coils, with the exception of  $L_3$  in the second r.f. stage, are wound on the original 1-inch-diameter forms.

Additional comments concerning the second r.f. coil are in order. The 14/30-Mc. generalcoverage coils for this stage are made with the primary  $(L_3)$  wound on a  $\frac{3}{8}$ -inch form which fits inside the 1-inch form used for the secondary. Both forms are mounted on an L-bracket with a single 6-32 screw. No modification of the primary is required. However, in the event this particular coil set is not being modified, 20 turns of No. 28 d.c.c. wire, scramble-wound on a <sup>3</sup>/<sub>8</sub>-inch form, over a length of ¼-inch will suffice for the primary. The secondary winding consists of 5 turns of the original coil produced by removing turns from the end of  $L_4$  connected to Terminal 1 in the second-r.f. unit.  $L_5$  is an unterminated winding used in the 14/30-Mc. coil for this stage and is not modified. If another coil set is used for this modification,  $L_5$  is not required.

L4-5 turns No. 22 enam., spaced one wire diameter.

Lo--3 turns No. 28 d.c.c. interwound with first 3

 $L_7 - 6$  turns No. 22 enam., spaced one wire diameter.

Ls - 6 turns No. 22 enam., spaced one wire diameter, tapped two turns from the end connected to

turns of L7 at Terminal-3 end.

All schematics are drawn with the components shown in the physical positions they occupy if the phenolic board of each coil is turned equipmentside up with the contacts toward the viewer. The contacts, which together with the spring fingers provide the necessary connections to the receiver proper, are numbered in the manner stamped on the coil mounting board.

Receiver alignment is straightforward and was accomplished in about 30 minutes. Optimum alignment of the old HRO used by the writer placed 21 Mc. at 90 on the receiver dial and 21.45 Mc. at 400. As is customary, the h.f. oscillator is on the high side of the received signal. Early models of the HRO were mildly guilty of oscillator pulling when either the r.f. or mixer stages were peaked. In the writer's case this situation was rectified by installing a 6BE6 mixer tube in the place of the original tube. The circuit used is the one described in Fig. 5-11B on page 83 of the ARRL Handbook, 1955 Edition.




#### "

Hank Yahnel, W2SN, was tendered a Testimonial Dinner at the Robert Treat Hotel in Newark, N. J., on May 6, by his many friends in the second call area. Here, Fred Barkalow, W2BVS, presents Hank with the plaque commemorating the culmination of his twenty-three years as W2/K2 QSL Manager, while Master of Ceremonics Bill Leonard, W2SKE, looks on approvingly.

## OST for

### Silent Reps

I is with deep regret that we record the passing of these amateurs:





QST for July, 1931, had a technical section devoted largely to the so-called "ultra-high frequencies." James Lamb discussed developments in ultra-high frequency oscillators, showing how they could be made to work to about 200 or 300 megacycles, and urged more use of stable oscillators. Ross Hull in turn described a successful superregen receiver for the five-meter band, while George Grammer rounded out the technical end of the issue with an article on inexpensive crystal control for the 80-, 40- and 20-meter bands. The new equipment feature 25 years ago was a review of some new six-volt tubes (types 236, 237 and 238) that looked like they'd be real good for amateur receivers.

Looking over the station descriptions and the technical articles shows how popular the type '10 tube was 25 years ago. And W7CT wrote in to tell how he immersed his 210 in an oil bath to keep his transmitter frequency from creening.

K. B. Warner reported on the May meeting of the Board of Directors, and a photograph of the conference table showed some familiar faces that you'll also find elsewhere in this "25 years later" issue — Budlong, Segal, Handy and Reid.

In the "Correspondence" section, R. A. Chipman, VE4IC, commented upon the odd coincidence of his hearing a ZL on the same day that two physicists of the Smithsonian Institute recorded a large number of sun spots.

# Strays?



Here we see two versions of the amateur wireless station owned and operated by Clarence N. Crapo. The picture at the left shows station "CN" operating at



Brockton, Mass., back before WW I. At the right is the present-day setup at W9VD, in Milwaukee, Wis. The old-time gear includes a "fransatlantic Tuner" covering 1000 to 20,000 meters, a "shortwave coupler" covering 200 to 2500 meters, plus such items as Clapp-Eastham headset and glass-enclosed variable condenser. "CN's" antenna was a 4-wire flat-top 65 feet long with a 30-foot ground lead. We can probably all recognize the equipment at W9VD. OM Crapo's ham experience spans some 45 years, and he has been a long-time member of the League as well as SCM of the Wisconsin section.



#### CONDUCTED BY ROD NEWKIRK,\* W9BRD

#### Which:

Occasionally out of the "How's" mailbag flutters correspondence unmistakably stamped as time-capsule material for the enlightenment of some future radio age. Extracted from one such letter are the following tabulations painstakingly prepared by VR2BC, formerly VP1GG. While these statistics are representative, their interpretation and projection should be clearly circumscribed. Hence bear in mind this somewhat awesome title:

Data On Equipment Used By United States Amateur Stations Which Communicated With VP1GG By 14- and 21-Mc. Radiotelephone From January, 1954. To July, 1955

#### TABLE I

	IADLE I	
Tran	smitter Power Input	
Power Range (W.)	14 Mc. (%)	21 Mc. (%)
0-25	0.0	1.3
26-50	4.6	13.0
51-100	9.6	24.7
101-250	36.7	49.9
251-500	27.7	6.0
501-750	7.2	1.9
751-1000	14,2	3.2
Reports Analyzed	1398	1468
	TABLE II	
	Antennas	
Type	14 Mc. (%)	21 Mc. (%)
1-element rotary	0.0	1.9
2-element beam	12.0	10.3
3-element beam	,48.8	27.2
4-element beam	3.5	3.3
5-clement beam	1.7	*
Dipole	2.0	7.0
Doublet dipole	2.3	7.0
Folded dipole	3.2	4.5
Long-wire	3.8	13.6
Rhombic	1.7	2.2
Ground-plane	5.7	6.7
Zepp	*	1,9
Vee	2.3	1.7
Cubical quad	*	1.9
Windom	4.8	4.2
Vertical	2.8	3,3
Mobile (whip)	*	1.4
Other	5,4	1.9
Reports Analyzed	1204	1440
* Less than one per cer	nt.	

\* Less than one per cent. Norz: Some of the "antenna types" specified actually are feed types. E.g., Windom and Zepp feed may be applied to long-wire antennas, dipoles, etc.

Comments by ex-VP1GG, on Table I. "With all one hears about the high-power guys, the proportion of 751-1000-watt entries was surprisingly low — nor were they confined exclusively to W6-land; hi!"

On Table II: "Antennas were a varied lot. However, a beam scemed to be a necessity for 20 meters. Fifteen meters allowed not only lower power but a wider range of wire antennas. There was evident a small but increasing tendency toward the 'shortened' beam."

#### What:

What: Our DXpeditionary season is in full swing and the tide rolls on unabated. Add to our April "maybes" these possibilities: VK6MK, W6ITH to ZC3 VQ9 VU5; ZE3JO to Zanzibar; FY7TE, PJ2AA to French and/or Dutch St. Martin; VQ5GC to VQ9; KTIUX and others to Ifni; IIDCO to San Marino; VP2VB/P (VRIB-VK9TW) to VU5 VQ9; W6NJU and friends to KC4 (Navassa); and W7FNK (FO8AI) to VK9 and/or ZM areas. And watch out for the usual LX1 PX1 3A2 and HE sleepers! Meanwhile, CE69 AB AC AD, FB8BI (Juan de Nova), VK9TW, XE4A and YV6AA developments stirred things up on

CF.98 AB AC AD, FB8BI (Juan de Nova), VK9TW, XE4A and YVØAA developments stirred things up on **20** phone. W1APA, refugee from 7-Mc. atmospherics, collected KG8 1BO 6NAA (14,259) 1200 (MT, KX6BU, SV38 WN (191) 3 of Crete, WO (196) 1, 5As ITZ 2TP 3TY and hears KC4USA's a.s.b. (215) regularly. KC4USV (208) is another antarctican still stalked interpret and the start of the start of the start of the start of the start KG6IG of the Volcances, VS3 IGP 2D0 2EE 6CW 6CY and 4X4DR (110) 1.....ET2US and FP8AP are phones no longer needed by W4TFB ..... W81IN's efforts are crowned by FB8ZZ (140) 14..... OO5s AH AN AZ RC and CR6A1 are fairly short skip for CR7CO (200) ..... Pretty pasteboards are available from the following 14-Mic. A3 actives specified by the Neuvark News Radio Club and West Gulf DX Club: AP2C. CN2BD CRs 5SP (115) 22, 6AU 6CK 9A1 (100) 17-18, CT3AN, DUs 1AP 7SV, EAs 6AR 8A1 8BB 8CC 9AR, FT8 2MZ (155) 23, 2PA 2TA (140), 2US, 3LF, FB8s BC (120) 3, BR, F98X/FC (90) 22, FG7ZB (145) 4, F68s AK (160), AP (175), BM, FL8AB, FM7Ws F N QX, FO8s AB AD (159), AK, FU8AC (163) 7, GD3UB, HA5s AP (135) 10, KBA (115) 3, KBK (118) 3, HCGCI (195) of the Galapagos, HE91AA (153), HI6EC, HR3HH, HZ1s AB (195), TA (159) 21, 11YAK/Trieste, ISIANU (233) 4-5, KB6BA, newly-activated KG61A on Ie Jima, KJ6BMI (255) 12, KM6AX, KR6SA, KT1s DJ (38, 4, OX3CP, OY2Z (115), SPs 2AH (175) 5, 2CC (140) 5, 5CC (145) 5, ST2s AM (200), DB (168) 1, SUIAS (122), 2, KDS (197) 2, OD5s AB (117) 4, AU AV (112) 4, BO (138) 4, OX3CP, OY2Z (115), SPs 2AH (175) 5, 2CC (140) 5, SCC (145) 5, ST2s AM (200), DB (168) 1, SUIAS (122), 2, WD KG6, W7VND/KG6, LU92CC, MP4s BBF (155) 3, BBL (132) 2, KDS (197) 2, OD5s AB (117) 4, AU AV (112) 4, BO (138) 4, OX3CP, OY2Z (115), SPs 2AH (175) 5, 2CC (140) 5, SCC (145) 5, ST2s AM (200), DB (168) 1, SUIAS (123), V45 SW (3.s.b.), V9 WM, TA3US (176) 4, UB5KBR (132) 4, UG6KAA, UO2AN (150) 5, VK1e DS JI (116) 8, VS9 BS CS DB RH, VPs IEI IEK IMA 2DL 2KM 2KN 5BE/Turks 7NG 7NJ SAK 8BQ 8BS, VOs 2



AP2RH of Lahore, activated and operated by G3FNF, is rolling up an outstanding DX record on 20 c.w. When Ray's line voltage is up to "normal" the 61.6-807 rig at left runs 25 watts to a fixed 2-element collinear 30 feet high. An unreconstructed Marconi CR-100 handles incoming-r.f. chores. The outbound AP2RH QSL tally is already nearing the thousand mark after very few months on the air.

<sup>\* 4822</sup> West Berteau Avenue, Chicago 41, Illinois.

20 code is its usual self, generous as ever, W3TYW reached a fast 86/71 through CR6AI, CT2BO (90) 23, DU78V (85), E49D17(5) 7 who is sitill intern on an Intrip, F9RY/FG, FF8AJ (47), FP8AP (71), HP1EH, HBCB/Trietet (66), L21KP2 (41), OX3RG (23), SJ, 220KW, WT, TF8SV (83), ZBLE CH (CN EB and ZC4IP), and the construction of the self state of the self stat

15 c.w. took the warm season harder than Brother Twenty but some of the boys just ignored the dip. W2DEC found EA8BF, HA5BO, JAICR, LZIKAA,



UC2KAB, VS1GV, ZC4IP, ZD1DR and 3V3AN ready and willing ...\_\_DU6IV, ET2PA (60) 0, JAs 1CJ 1CO 1EC SAT 9AB, KA2s KS USA, KC6AL (18) 18, KW6CA (41) 2, KX6NC (68) 13, OY2Z (59) 23, TF5TF (30) 22, UA3KBA (40) 12, VF5BE/Turks (20) 14, VP6AY (5) 20 of the Falklande, VO4RF (1) 18, VO5GC (58) 13, VO6LQ (31) 14, VU2HF (48) 14, W2JNA/ZD4 (30) 22, 4X4s BT (26) 22, IE (62) 13, YOS galore and 9S4AL checked in at K2QQO but UA3CR and 457NG escaped ...\_\_W1CTW and W6ZZ, both 15-meter specialists, inmintain a close 21-Mc. countries race with 107 and 111 totals, respectively, W1CTW's being c.w.-only. Cal picked UP MP4OAL, VF5/Turks, VG5, VO4KPB, YS10, 4X4s DR and FA, while Miles busied himself with SP1KAA, SV#WS, ZBIAY and others...\_Here and there quickly, now, at W2HSZ: GD3FXN, OD5AV, SV1AB, VO4CC, VU2 4X4, K2ENO: GD3FA8s [71, ZB1CN, K26MF; FA8s, V02GW, W8TYW; HB101, PZ1RM, VP1SD, ZB1AY, K4ABE: CN8AF, CT2BO, JA3BB, IT1AI, W6CAN, HB1UA, VQ2, ZP5HX 23, W5FTP: FA SP, IT1ZWS, YU3JS, W011M; KG6IG of Chichi, W6RZS: left 7 Mc. for FB8BX, VU2MD, YV5BJ, K6ENX: SPs VU2, W0PRM: SP DU, DL4ZC; JA1QN, KZ5CS)

left 7 Mc. for FB8BX, VU2MD, YV5BJ, KöENX: SPs VU2, WØPRM: SP DU, DL4ZC: JAIQN, KZ5CSi **15** phone efforts netted CR5SP (23) 3-4, EAØAC (295) 17, ET2PA (285) 22, MP4s BBW (245) 1, KAC (220) OD5AV (170) 18, ST2DB (190) 22, new Crete candidate SV6FP (233) 0, VS6AE (180) 16, VO3GM (230) 19, ZK1BS (230) 9, ZM6AR (225) 3-4 and 954AX (240) 0-1 for W9ICL to make it 132 on 21-Mc. voice. ZD8SC remained aloof ..... Featured at W6IIM: KA2s, KW6CA, VO2AW, W6PNIE/KG6, YN1ARM and ZP5IT. .... JAs KAa, KGIFR, KR6AF, VO4EO and ZS9G worked W6ZZ who recently filed with NZART for WAP certification. .... Thirty-five watts is still the bait at VE7AIH, good for FB8BZ (140), Kuwait MP4, OD5 CR5, SP5CC, SV1AD, VP3 2DL 5DC/Turks. VOs 4FO 5GC (130), VS2DB, ZBIEB, ZP5CF, Z89, Z85 3G and 7C. Gus intends to move up to 28 Mc, where a 16-element curtain array is readying for action..... KURSZ's fine list almost duplicates that of W9ICL, adding CRe 6AG 9AH (240) and 4X4CK (240). Good fishin''..... W9NLJ tried a new homespun 2-el. spinner on EL12A, VPs 1JH 3YG 7NG, VQ4 and a ZS2. .... GC6FQ 13, CR9, JAICO 5, KR6MY 13, VK9DB, VPJDA I, VS1FE and others clicked with W7PEG ..... Hold on tight for this one. K2GVS, seanning 15 phone, heard a carrier modulated by ZS1s B and SW working duplex (ZS1B turned out to be transmitting on 6 meters). The ZS2 then were heard to contact W1VFU, via 15, of course. K2GVS who never can hear each other ordinarily, then QSOd each other along the 20,000-mile path. Anything can happen on 151. .... Quickies around the circuit, 21-Mc, phone luck at W1/WX: 5A3TV (205). W3TW' VPTNK. KADRO: HHISGR, KV4BI, VP1ML, YV5BY, ZP. W4 UWC: reached 90 on 15 A3, worked EA9AR, KG6FAE, SV0WT. WRNOH: P12AF, VP2 ZS9. CRC0: JAIANG, KR6PI, VOS HJ 3DQ, ZS3B. KA3CY: BV1US, CR9, DU6IV, VSa 2EW 6CY ......<NNRC choices for the choosy 15-meter phone shopper: CN2AD, CR86BX 7D19AF, CT3AN, EA8 BQ 9A7 9EE, ELs 2C 4A, FF8s AP BM, GC4LI, HE9LAA (215), HZ1AB,</li>

47

KB6BA. KG6NAA. KT1WX, KX6ZB, LX1s DC (170), SI, MP4s BBL (150), BBZ, OQ5s DR GY, VPs 1EK 5RR/Turks 8BD, VQs 2DT 2FU 3DQ 4CK 4ERR 5EK (125), VS6AE, VU2RX, Y13WW, ZB1s BJ AJX, ZDs 2JDB 4BB 4BQ 4BV, ZS3s BB S, 4X4s BD (200) and BL.

15 Novice news is keynoted by WN7CNL's rich roster: K2HGU/KW6, KG6NAB, JA1QN, JA3s AB BN JM LK, KA2KS, VK/ZLs galore and South Americans, all by way of an Adventurer and HQ-140X. WH6s BQB BRX BTH, WL7s BNIZ BQZ and BRZ are Novice-to-Novice QSOs specified..... KN6OPF reached No. 45 on such as FK8AO, LA3A, OQ5QS, VK9RM and VQ2GW----Novice gallon and 3-el. Mosley helped..... WN/KN heres and theres, at WN8FHG: HPIEH, WPAAEP. KN5BXG: XEs, Euros, ZL3GQ, KN60P1: Hawaiians, VKs, VR1B. WN8CGF: HK3PC, VP4ThI, WN8C NX: HG:MK (225), WN8DSV: Euros, including a PX1AR. KV4AA, PY7AN, KN0CER: FA8BJ, Euros, PY6AC, SM8AKE/MIL..., In addition to the interesting angle of the number of ARRL DXCC Countries List countries hooked by Novice DXets, we're in the market for info on hooked by Novice DXers, we're in the market for info on which, if any, DX stations have scored WN/KN WAS. Also, who has worked the most "Novice countries" — WP4 WH6 WL7, et al — of the several active on the DXCC List?

10 phone doings carry through the hot months with should give you some idea: CRs 5AC 7AG, DM2AKD, EAØAC, ET2AB, FGTXB, FYYE, GC2F2C, GD3s IBQ UB, HII7RA/m, HI6EC, IIYAK/Trieste, KGIKK, TPG rarity LU5XE, LXIDC. OOS 5BK 5CJ 5FV ØBL, ST2NG, SVØWX, VPs IEE 2GW 2LS 3HAG, VOs 2FJ 2HJ 2JW 2RH 2C 4EO 4EU 4RF 5GC, YUIAA, ZBIZR, ZDs 3BFC 4BR, ZE2s JJ KR, ZP55E, ZSs 3B 9G, 4X4s BD CW and FV. A new 6-element Telrex, 22 feet high, contributed ...\_ ET2FM (495), KT1OZ (400), MP4KAC, YUIAD and ZD6RMI swelled W1EKU's 10-meter voice total to a healthy 155. Vern notes several commercial BC-type signals scattered throughout the 28-MC. range which do not appear scattered throughout the 28-Mc. range which do not appear

10 code slackened noticeably but W2HSZ scared up CN8AF, CRs 6AI 7AF, CT3AB, KT1UX, OQ5CP, VQ2GW, YO3RA, ZB1AY, ZE5JA and ZP9AY An indoor ground-plane (1) and 20 watts make Europeans come back to K21TZ ..... W4LDD and W8GZF caught GC3HFE and DM2ASO without modulating..... OA3B, PZIBS, VPs ISD 3YG and a ZP raised W3TYW ...... Anybody messing with our 27-Mc. DX range?

HI8FR's Bill Long makes with a phone QSO in Ciudad Trujillo during the Dominican Republic's 1956 International Fair of Peace and Brotherhood. That receiver is an RCA AR-88 and the transmitter, located five miles from the shack, a remotely-controlled RCA ET-4339. Dominican Republic QSOs, normally rare on phone and even rarer on c.w., were made extremely available through the recent heavy 14-Me. operation schedule of H18FR. (Photo via #21WP)

I prandeza nacional. -1411 \*\*\*T S 08 δF Web. 8.20 an pa

40 code holdouts battle static in the attic right now but 7-Mc. DX is there to work. K6EYT found DUTSV, JAs 1KF 1VX 3AF 3BB 8AH, KX6AF, W41KC/KW6 and VP3YG, not to mention a bevy of ZLs ....Briefly, at K2PGP: PY7AFK on 10 watts. W4EUH: HA5KBK, OK3BG, K6DV: JA1AEA c.w.-to-s.s.b., ZK1AC (5) 8. K6OIZ: KJ6BN (5) 10, VP7NJ (72) 11. WØVBS: ZL3GU 7, heard JA8AE. DL4ZC: HE9LAB, UQ2KA0..... Novice 7-Mc. comments, from KN5BXG: KV4BK, KN60PI: WH6BTI (164) 8. WN7CNL: WH68 BMD BOK BRF BSP BSR BTU BVS, WL78 BRD BSS. WP4ACS. WN8CNX: ZL3GQ, KV4 WH6. WN8EEZ: KV4, KH6BLH.

80 code, mirabile dictu, is still with us in midsummer! W4TFB clipped FA8BG, KH6PM, OK3EA, PJ2AJ, VP8 3YG 9BM, YU3BC, ZLIBY and 9S4AX around 3714 kc.

#### Where:

Where: OD5AI, scoretary of Radio Amateurs of Lebanon, gives RAL's official address as P.O. Box 3245, Beirut, and names OD5BO QSL manager. We assume OD5-bound QSLs thus can be addressed either to the society or to OD5BO's QTH as follows. Other RAL officers are OD5s AH, pres.; AC, treas.; and AJ, technical advisor .... CR6CW, LARA QSL chief, announces a campaign to boost the out-bound Angola QSL quota and invites W/K complaints on the subject ..... Don't hold your breaths for 9S4BX (SMLS, WIS JTD and ODW relay 9S4AX's vertict that BX is BL..... Hollandia's JZ0FS accepted W7PHO's kind offer to act as QSL agent. We here re-commend all W/KS who are assisting overseas DX with QSL chores. The very least we can do to cooperate with such volunteers is to sup-ply clear QSO data and self-addressed envelopes when least we can do to cooperate with such volunteers is to sup-ply clear QSO data and self-addreesed envelopes when availing ourselves of their gratuitous services ..... A cutie via W1WPO: W3ITW received a *cablegram* acknowl-edging his 14-Mc. c.w. QSO with VP8BR.... Now uaustered out of the army, 4X4DK promises W1RDV he'll he catching up on his backlog of 3000 undispatched con-firmations ..... From VU2SX of Bombay: "We have received a number of cards addressed to VU2XS. I have made inquiries with our licensing authorities and find that aboutses


CX3NR, P.O. Box 37. Montevideo, Uruguay ..... EA6AW, Box 313. Palma de Mallorea, Balearie Islands ....EL2ES/MM, (QSL to LA3OL) .....EL2FC/MMI (QSL to G3FPZ via RSGB) ......ET2FM, J. Meston,

KR6QC, known back in Jersey as K2GRK, is among Okinawa's more versatile ham spirits. In addition to collecting over a thousand QSOs with some 60 countries during his first year on the island, Ski serves as OARC's activities director and handles the KR6 QSL bureau with the XYL's assistance. The KR6QC layout fea-tures a Viking I, BC-779 and SP-600 hearing aids, a ground-plane, and a QST-inspired one-element rotary for 15. KR6QC, together with KR6s LJ, PO, RN and RU, also frolic about with 10-meter scotter-mobiles. With the Okinawa storm season at hard you'll often find KR6QC alternating with KR6QW as NCS of the local typhoon-emergency net on 14,150 kc.



Box 25E, Asmara, Eritrea \_\_\_\_\_FY7YE (QSL via W5JLU) \_\_\_\_\_\_HK4BD, Hector Posada T., Apartado Postal 2:263, Mcdellin, Colombia \_\_\_\_\_\_JA6AA, Y. ltahashi, 2:47 Sansodori, Fukuoka City, Japan \_\_\_\_\_\_JZPS (QSL via W7PHO) \_\_\_\_\_ ex-KA2CY (QSL to KA3CY) \_\_\_\_\_\_KA3CY, Capt. E. E. Worrell, 849th AC&W Sqda., Box 11, APO 47, San Francisco, Calif. \_\_\_\_\_K66KG (QSL via KC6UZ) \_\_\_\_\_\_KC6KG (QSL via KC6UZ) \_\_\_\_\_\_KC6KG (QSL via KC6UZ) \_\_\_\_\_\_KC6KG (QSL via KC6UZ) \_\_\_\_\_\_KC6KG (QSL via KC6UZ) \_\_\_\_\_\_KK16ASP/KB6 (QSL to KB6CA) \_\_\_\_\_KT1OZ, Via 28400, U. S. Legation, Tangier Zone \_\_\_\_\_KT1OZ, Via 28400, U. S. Legation, \_\_\_\_\_\_DSBO, Abram Ladki, Box 2559, Heirut, Lebanon \_\_\_\_\_OSBO, Abram Ladki, Box 2559, Heirut, Lebanon \_\_\_\_\_OSBD, Zoz São Paulo, Brazil \_\_\_\_\_\_\_PY7BG, E. de O. Paula, P.O. Box 228, Sor Paulo, Brazil \_\_\_\_\_\_\_PY7BG, E. de O. Paula, P.O. Box 288, Fortalza-Ceara, Brazil \_\_\_\_\_\_PZ1AC (QSL to FX Sofa, Bulgaria) \_\_\_\_\_\_PY7KD, E. SUMMYR, Box 95, Stode, Sweden \_\_\_\_\_SYØWN, A. McCormack, General Delivery, Iraklion, Crete \_\_\_\_VYØKN, A. McCormack, General Delivery, Iraklion, Crete \_\_\_\_UZAA (QSL to FX Sofa, Bulgaria) \_\_\_\_\_\_PY1BL, HUBU (QSL via KV4AA) \_\_\_\_\_\_PY1SH, PO, Box 280, Belize, Br. Honduras \_\_\_\_\_VP2LH (QSL via VP4T e/o Cable & Wireless Ltd., Ascension Island \_ . . . \_ ZE2JV.

OY7ML, although tucked tightly into a corner of a small Thorshavn dwelling, is the all-band standout among Faeroes Islands DXers. Martin's rig runs 75 watts, his receiver is a German army-surplus item, and the skywires range from long-wire types to groundplanes. OY7ML prefers code work but keeps a 25-watt modulator handy to oblige the phone gang. In the past year over 1500 OY7ML OSLs, 500 to W/K stations, have been dispatched. (Photo via W8DLZ)




#### Whence:

sponsoring DX awards purposely so difficult to obtain that they won't be bothered by entries, JARL's JA8AA an-nounces "availability" of 88-JA diplomas. Just collect 88 JA8 

(Continued on page 134)

XZ2KN proved a most hospitable host when K2CAH X2ZNN proved a most nospitable lost when R2CAII visited his Rangoon shack last December. There K2CAII, radio officer aboard S.S. Exemplar, was delighted to chat directly with his mother in New York via an XZ2KN-W2BDS 14-Mc. phone contact. Tara Singh receives with that RCA model and transmits with a homemade 80-watter which feeds a 34foot-high 5-element rotary beam.



July 1956



The publishers of QST assume no responsibility for statements made herein by correspondents.

#### ANYWAY, IT'S FREE

1138 North Country Club Drive Schenectady 9, New York

Editor, QST:

The free-lance tactics of WØGYZ (May QST) in trying to dump that Hawaii message makes any traffic man shudder. Next time, put it on any traffic net and it will start on the way pronto. Get a net directory, OM, and don't be the subject of ridicule among your office friends.

- Geo. W. Tracy, W2EFU

Route #5 Clarksville, Tenn.

Editor, QST:

This article shows several facts which are listed below.

(a) The article was not funny to most ARRL members. (b) The page could have been used for a good technical article.

(c) If you want to move traffic, go to a net.

(d) Never brag about amateur radio traffic handling in a way to lead people to believe that amateur radio competes with commercial communications.

(e) Get familiar with the National Traffic System and become active in same - help support and make possible your claims.

(f) If you desire to work DX for any reason don't call CQ DX.

-" "Slim" Wilson, W4WQT

#### CONELRAD COMPLIANCE

1333 Wingohocking St. Philadelphia 40, Pa.

Editor, QST:

. . . Thanks to W1DF (p. 34, Jan. QST) for a good, inexpensive and compact monitor and also an interesting experiment with transistor and crystal diode.

- Thomas J. Tourish, WN3DSN

#### RELAYS

Editor, QST:

Box 345 Hillburn, N. Y.

My congrats to E. B. Blett (p. 28, May QST) on his excellent article on using surplus relays. I had a number of those little critters that I had salvaged from an SCR-522, and I am glad to see someone print a way to use them. - Jon E. Averu

#### TWO FOR ONE

21 Summit Road Lexington, Mass.

Editor. OST: Following instructions, I built the transistorized, codepractice oscillator as per diagram on page 46 of Feb. QST. It works fine both as a code oscillator and as a one-station

broadcast receiver. To bring in WNAC (Boston), all I have to do is place a finger on the metal part of the key. - Richard P. Cromwell

#### ENCOURAGED

8136 Wortser Avenue No. Hollywood, Calif.

Editor. UST: I was very pleased to see that so much interest exists on the subject of our Extra Class license. The various comments on my original letter (QST, Feb., '56) indicate a real desire on the part of most amateurs, even those who may be years getting the blue ticket, to have something to shoot for.

The few who took my suggestion for phone on 3600 kc. literally may have misunderstood. I meant that merely as an example of the type of privilege that should be granted to those who earn it.

Another answer was from one who seemed to feel that Extra Class men desired a QRM-free band. Well, who doesn't? However, mark my word, any Extra Class band would not stay QRM-free long. Once the word is out that the ticket has some meaning, the FCC will have their hands full giving the tests

One more comment, and I'll let the rest of the gang take this matter up and, I hope, keep it going. To the guy who suggested a distinctive call sign, such as the full call, followed by /E. . . . We're not looking for glory. . . . we're just looking for a reason for having the ticket. No reason, unless you call a pretty piece of blue-lettered paper a reason. exists today.

How about it, fellows? Are we going to let this die on the vine, or will we bring some kind of advancement and incentive program back to our commercialized, plug-in hobby? ~ Richard B. Blanchard, Jr., W6UYG/QYR

#### EDITORIAL COMMENT

111 Copeland Street Rochester, New York

Editor, QST:

. . . I think your two editorials (March and April QST) show that you realize at headquarters that we have not uplifted our hobby by letting down the barrier. We have only increased the interference by a highly transient group of hobbyists that have probably harmed ham radio more than they have helped it. Let's not ever let it get any worse - Joe Cragge, W2RLI

#### **REPLIES TO W7ZFY**

6322 - 32nd St., N. W. Washington 15, D. C.

Editor, QST:

I would like to augment the letter from W7ZFY (May). First of all, there certainly are not enough questions on the FCC exams about operating. This results in unsavory practices on our DX bands, such as improper calling and zerobeating with rare DX not to mention the guys who simply will not bide their time in a pile-up. . . . - Frank S. Colligan, W3RYX

Route 1 --- Box 1089 Hood River, Oregon

Editor, QST:

My apologies to W7ZFY. The FCC exam for General is a little tougher than 2nd class phone now, and a lot tougher than it was 20 years ago. . . .

— Bob Bair, W7WKA

1530 Dupont Drive Lemon Grove, Calif.

Editor, QST:

It has always been my understanding that amateur radio is a privilege granted by the Government to everyone desiring to use it; people in all walks of life. If the FCC took the same attitude as W7ZFY, then about the only people able to enjoy amateur radio would be the boys holding electrical and electronic degrees, and others in the radio field.

Many busy people in other professions and types of work who do not have the time to make an extensive study of radio would be left out in the cold, so to speak. It is a selfish attitude to say the least, and here is hoping the men in the FCC never see it that way.

-W. A. Stevens, K6JZL





#### BY ELEANOR WILSON,\* WIQON

#### COMING YL GET-TOGETHERS

- ARRL National Convention, San Francisco, July 6th, 7th, and 8th. You still have time to ride the train or ratch a plane to get in on THE amateur radio gathering of the year. Peggy Detsch, W6PCN, and Gertie Cassady, W6FEA, and their committees are all ready to see you thru the best time you've ever had at any convention. Last month's column carried a résumé of the big doings. Plans are still popping too. We (and the word is used literally) will see you there.
- Virginia Bring the family and a full lunch basket to W4HLF's annual picnic for the YLRL 75 meter phone net on August 19th at Skyline Drive, Big Meadows. Write NCS Arlie Hager, W4HLF, Box 479, Orange, Va., for details.

#### \_...\_


REMEMBER the AWTAR July 7th - 10th

#### Club Doings

Los Angeles YLRC — Officers for the 1956-57 term are Pres. W6QGX; Vice Pres. W6DXI; Recording Secy. K6EJE; Corresponding Secy. W6WRT; and Treas. W6-JMC.

SPARCYLs — New officers are Pres. W4B1L; Vice Pres. WN4EBQ; and Secy.-Treas. W4BAV. YLs who attended the Orlando Hamfest at Rock Springs, Fla. on April 8th were K4DQG, W4s AVA ATV BAV BIL BWR CWV HRC

\*YL Editor, QST. Please send all news notes to W1QON's home address: 318 Fisher St., Walpole, Mass.



Here's a refreshing picture to look at in the summertime or anytime, for that matter. Gracing the beautiful Alpine terrain is Italian YI. IICWK. Elena uses a TBS50-D on 80, 40, 20, 15 and 10 at her home in Trento. (Photo via W4TFB and W9BRD.)

PIK SDI TDK UPT WPD ZVW KN4s EAC EIJ ISB and W8ATB. W4ZVW, Ellie, hostessed an informal breakfast at her Orlando home for visiting YLs. The club's Floridora net has moved to 7230 kc., Monday 8:00 A.M. EST. W4BWRis NCS, with W4s BIL and CWV alternates.

LARK — Publicity Chairman W9SYX, Peggy, reminds us of the certificate offered to all amateurs who work ten members of the Klub. A list of the ten contacts, with the

The 50 YLs and 185 XYLs who attended the 1956 Dayton Hamvention enjoyed a well-organized round of activities planned by Women's Chairman Ruby Rhude, W8MDK and Assistant Chairman Betty Hall, WN8AXA. Interest in the experimental YL Forum was so high that a repeat next year has been promised. The forum panel members shown on the left are Mary Meyer, W9RUJ; Ruth Rickett, W8LGY, YLRL Eighth District Chairman; WN8AXA, Moderator; W8MDK, Mistress of Ceremonies; Esther Stuewe, W8ATB; Helen Smith, W8SPU; and Jeanette Ebur, W3QPQ. "Unusual Opportunity for Public Service" was the keynote talk by W3QPQ. W8ATB summarized her participation in last year's Flint tornado disaster. W8SPU discussed two meter civil defense operation, and W9RUJ commented on a variety of her amateur radio experiences. Chatting about matters YL over a cup of coffee in the photo at right are hostessee Thora Duckwitz and Kay Weigert and Dolores Senfeld, W8TXL, Butch Davidson, W8MXA, and W8ATB. Other highlights of the women's program included a lunchcon, social hours, and the showing of a collection of rare lace by guest speaker Mrs. John Groff of Dayton.



## July 1956

time and band worked, should be sent to Gladys Jones, W9MYC, 4232 Hampton Ave., Western Springs, Ill. *YLRL* — The new call and QTH of Lou Littlefield, form-

LIRL — The new call and QTH of Lou Littleheld, formerly WINCW, Custodian of the YL/WAS certificate is K4HEF, P. O. Box 5098 Ft. Lauderdale, Florida.

We regret to record the passing on May 3rd of Alice Bourke, W9DXX, of Homewood, Illinois. One of our earliest YL v.b.f. and DX operators, Alice had written a while ago that her enthusiasm for amateur radio had never waned but increased with each day.

#### Keeping Up With The Girls

During the summer months W6SXG, Ruth, takes over for her OM W6OWP with scheduled ARRL Code Proficiency transmissions. . . . It's now 210 countries con-firmed for W6UHA, Maxine. . . . W4DEE, Beulah, is putting her new kw. rig to work on 20 s.s.b. . . . W7SYF, Mary, is a new ORS appointce. . . . From W#COK comes word of the marriage in February of CO2ZB to TG9AZ. . . Attending the Eureka Springe, Arkansas Hamfest in April were K5BNQ, KN5s AVS DFB DKV DOT and W0s JDB and OMM. . . . W8HUX, Marvel, and W4HLF, Arlie, now have WAS-YL awards to add to their certificate collections. . . . W7s HHH SYF and ULK are conducting code training classes in their respective homes. . . At the wedding of K6CYZ, Sister Patrice, to Brother Jerome in March, Los Angeles YLRC members K6EIA and 1168 KER QOG and UHA presented the couple with a gift from the club. . . . W8OSD, Virginia, has finished assembling a vacuum tube voltmeter and is now working on a scope for herself. . . . K6AWP, Kathie, is a member of the U.S. Coast Guard Auxiliary.

#### 1956 YL-OM Contest Results

As one enthusiastic participant summarizes the YL-OM contests, "They get better and better!" We might add they get bigger and bigger too. For this year's seventh annual affair YLRL Vice President W9YBC checked a record 348 logs (124 YL-224 OM).

Along with the logs, Gloria received the following OM observations:

W9LNQ - "I was pleasantly surprised at the very efficient operating of the YLs."

W1QMM — "Operating skill and ethics were outstanding. Real fun. Let's do it twice a year."

K2DSW — "Brought up my YLCC about 60 notches so that I'm now up to about 175."

K6OHM -- "Wish I were a YL sometimes."

and YL comments:

W4CWV/LKM — "I got every state but Mississippi."

W6WSV — "We are certainly getting an international flavor to our contest. Heard W2MWY work YSIO and a ZL giving out his No. 6."



W1SCS

W4HLF -- "The OMs were just wonderful. Wish I could QSO each one again." VE3AJR -- "I heartily recommend the YL-OM contest,

VE3AJR — "I heartily recommend the YL-OM contest, especially to any gal who is in need of a morale-booster. It is the one time the OMs stand in line waiting to talk to you, and it is a better cure for a sagging ego than the purchase of a new bonnet."

On to see how many gals boosted their morale and how many OMs stood in line. Here are the top winners. Congratulations to all.

YL

The YL aggregate winner (phone and c.w. scores combined) is Arlie Hager, W4HLF, with a score of 42,816.

First Place Phone	WISCS	30,622
Second Place Phone	K5BNQ	29,050
Third Place Phone	W4CWV/LKM	27,710
First Place C.W	W4BLR	17,272
Second Place C.W	W3YTM	15,000
Third Place C.W.	· · · · · · · VE3AJR	14,082

#### ОМ

The OM aggregate winner is Robert Panek,	K2DSW,
with a score of 3.351.	
First Place Phone	1,715
Second Place Phone	1,462
W6FGJ	1,462
Third Place Phone	1,100
First Place C.W	1,750
Second Place C.WW3MAX	1,725
Third Place C.W	1,687
W9GOC/SZR	1.687

#### - SCORES

	YL PH	IONI	E		W2OWL W3MAX/OQF	142 14,965	19 285	6* -{2*		W5EGD W5WUX	8,872 6,550	169 131	42* 40*	17,141
			Sections	4 ggre-	W3VVN	12,350	260	38*	19,743	W6JZA	23,456	417	45*	
Call	Score C	ontacts	Worked	yate	W3MDJ	10,500	210	50		W6QGX	21,902	466	47*	
W1SCS	30.622	502	61		W3YTM	7,650	225	34	22,650	K6EXQ	13,781	315	35*	
WICEW	4.060	112	29*		W3UTR	3,375	90	30*	8,092	K6HVC	11,015	258	34*	13,415
WIYNI	2,840	74	28*	7.152	W3MSU	96	11	7*		W6EHA	2,420	121	16*	3,005
WIRLQ	1,820	104	14*		W4CWV/LKM		326	68*		W6WRT W6QMO	1,460 1.312	73 150	16* 7*	4,425
WIVXC	1,211	57	17*	5,790	W4HLF	26,880	336	64*	42,816	-				1,120
WIQON	975	60	13*		W4KYI	25,350	390	52*	36,510	W7BHZ	12,201	227	43*	
WIVYH	224	<b>28</b>	8	-	W4RLG	2,007	73	22*	11,335	W7MUT	3,607	111	26*	
K2LTN	1,569	78	18*		K5BNQ	29,050	415	56*		W7CPQ	2,730	91	30	
K2GCD	1,331	71	15*		W5DRI	10,803	201	43•		W8MBI	857	49	14*	1,107
K2CUQ	617	38	13*		W5SPV	8,878	193	46	•	W8KLZ	88	11	9	2,341

\* Low power multiplier used. A number of logs submitted for confirmation only are not shown.

W9UON	5,010	167	24*	7,530	W9LOY	92	0	20	19*	TTO A TIT			0.04	
								39		W8AJW	1,462	45	26*	1,722
W9LOY	3,075	123	20*	4,001	W9SYX	68	0	32	17*	W8UVD	468	25	15*	1.099
K9AMD	3.045	84	29*		W9USR	31	5	21	12*	W8SVL/6			-4*	
					100010	51	3	~1	12		55	11		70
W9KSZ	860	86	8*		KØBFS	13.00	16	204	51*	W8SDD	15	4	3*	867
W9LDK	470	47	8*							W8UPH	7	3	2*	
					WØKJZ	6,19	1	127	39*					332
W9SYX	143	23	5*	823	WØZWL		8	9	7*	W8RAB	1	1	1*	144
1241.00					1104111		0	5			-		_	
KØACC	8,815	215	41	·····	KL7AZI	1.00	0	0.0	24*	W9CMC	1,715	49	28*	100.0
WØSZH	8,251	223	37			1,08		36						
					KP4ZV	4,44	0	120	37	W9OMM	783	23	19*	•
Købfs	8,027	169	38*	21,032	KZ5KA			96		W9TKR	761	29	21*	2,141
WØFVE	2,100	70	24*			4,32			36*					2,111
1102 112	2,100	10	44		VE3AJR	14.08	32	262	43*	W9SZR	697	31	18*	
KG4AC	10,692	243	44		VE5DZ	1,53		59	26	W9VOD	297	17	14*	
					V LODL	1,00	-	98	20	W9GIL				000
KL7ALZ	525	60	7*								212	17	10*	232
KP4ZV	5,293	121	35*	9,733		OM PH	SO N	15		W9UTL	112	10	<b>9</b> •	123
				3,100		OM FI	101	V Li		W9ITM	100	10	8*	
KZ4VR	9,030	210	43		W1BNS	1.080	36	21*				10		716
										W9BBD	90	9	8*	8.0.A
	X77 C	* ***			WIULS	573	27	17*		W9NLF	52	7	6*	
	YL C	.w.			W1BFB	560	28	20	a4					
		-								W9CNF	31	5	5*	340
WIRLQ	11,30	0	226	40*	W1FEA	96	11	7*	636	W9UQB	11	3	3*	
WIYYR	7,31	5	133	44*	WILQ	87	10	7*	567	Mandu	11	0	-3 ·	
										WØYJM	712	30	19*	1 9 4 9
W1YPH	5,76	0	144	32*	WIOPZ	56	9	5*	180					1,243
W1WPX	4,72	0	118	32*				-		WØWAJ/O	708	27	21*	
					K2DSW	1,292	47	22*	3,351	WØIUB				
WIVXC	4,57	8	111	33*				21*	0,001		468	25	15*	1,343
W1YNI	4,31	•	115	30*	W2COB	945	36		_	WØBLH	446	21	17*	·····,
					W2MCO	712	30	19*	747					
W1BBS	34	3	25	31*						WØWXG	270	18	12*	
					K2PIC	637	34	15*	795	WØZZT	220	16	11*	
W2EBW	5,58	SO 08	180	31	K2HXR	577	33	14*	1.522				8*	
W2MWY	4,48		102	44	W2FLD		25			WØQWS	100	10		588
						500		16*	1,350	WØAIN	37	6	5*	147
W2DXD	3.00	0	100	24*	K2OPJ	375	25	12*	937	WØSGG	20			
K2DSL			70	13*			22			Maada	20	4	4*	508
	1,13				K2DEM	302		11*	370	VO6N	100			
K2INQ	28	60	20	14	K2MTL	261	19	11*		VUON	130	13	10	165
•					K2PPB	100	10	8*						
W3YTM	15.00	0	300	50										
W3QPJ	9.89		214	37*	W2BVN	96	11	7*	535		OM.	CW	7	
											0	C. W	•	
W3VNN	7.39	3	169	35*	W3DDV	701	33	17*	1,226	W1NLM	80			
WALLUR	1.71			37+	Wawwit	551							40	20
W3UTR	4,71	7	102	37*	W3VWJ	551	29	19						
W3UTR W3TSC	4,71 3,93	7		37* 32	W3VWJ W3ZHQ	551 472				W1AJZ	63	0	28	18*
W3TSC	3,93	.7 16	102 123	32	W3ZHQ	472	29 27	19 14*	1,497	W1AJZ W1FEA	63 54	0	28 27	18* 16*
		.7 16	102		W3ZHQ W3YLL	472 468	29 27 25	19 14* 15*	1,497 1,211	W1AJZ	63	0	28	18* 16*
W3TSC W3NHI	3,93 36	.7 16 18	102 123 23	32 16	W3ZHQ	472	29 27	19 14*	1,497	W1AJZ W1FEA W1RFC	63 54 52	0	28 27 26	18* 16* 16*
W3TSC W3NHI W4BLR	3,93 36 17,27	.7 16 18 72	102 123 23 282	32 16 49*	W3ZHQ W3YLL W3MDO	472 468 228	29 27 25 19	19 14* 15* 12	 1,497 1,211 1,404	W1AJZ W1FEA W1RFC W1LQ	63 54 52 48	0 0 0 0	28 27 26 24	18* 16* 16* 16*
W3TSC W3NHI	3,93 36	.7 16 18 72	102 123 23	32 16	W3ZHQ W3YLL W3MDO W3QLW	472 468 228 191	29 27 25 19 17	19 14* 15* 12 9*	1,497 1,211 1,404 641	W1AJZ W1FEA W1RFC W1LQ	63 54 52	0 0 0 0	28 27 26	18* 16* 16* 16*
W3TSC W3NHI W4BLR W4HLF	3,93 36 17,27 15,93	.7 16 18 72 16	102 123 23 282 209	32 16 49* 61*	W3ZHQ W3YLL W3MDO	472 468 228	29 27 25 19	19 14* 15* 12	 1,497 1,211 1,404	W1AJZ W1FEA W1RFC W1LQ W1QMM	63 54 52 48 47	0 0 0 0 0 75	28 27 26 24 25	18* 16* 16* 16* 19
W3TSC W3NHI W4BLR W4HLF W4HLF W4KYI	3,93 36 17,27 15,93 11,16	.7 16 18 72 16	102 123 23 282 209 186	32 16 49* 61* 48*	W3ZHQ W3YLL W3MDO W3QLW W3OP	472 468 228 191 135	29 27 25 19 17 12	19 14* 15* 12 9* 9*	1,497 1,211 1,404 641	W1AJZ W1FEA W1RFC W1LQ W1QMM W1JYH	63 54 52 48 47 40	0 0 0 0 5 0 0	28 27 26 24 25 25	18* 16* 16* 16* 19 16
W3TSC W3NHI W4BLR W4HLF	3,93 36 17,27 15,93	.7 16 18 72 16	102 123 23 282 209	32 16 49* 61*	W3ZHQ W3YLL W3MDO W3QLW W3OP W3UZS/4	472 468 228 191 135 78	29 27 25 19 17 12 9	19 14* 15* 12 9* 9* 7*	1,497 1,211 1,404 641 935	W1AJZ W1FEA W1RFC W1LQ W1QMM	63 54 52 48 47	0 0 0 0 5 0 0	28 27 26 24 25	18* 16* 16* 16* 19
W3TSC W3NHI W4BLR W4HLF W4KYI W4RLG	3,93 36 17,27 15,93 11,16 9,32	.7 16 18 72 16 50 27	102 123 23 282 209 186 182	32 16 49* 61* 48* 41*	W3ZHQ W3YLL W3MDO W3QLW W3OP W3UZS/4 W3RRI	472 468 228 191 135	29 27 25 19 17 12	19 14* 15* 12 9* 9*	1,497 1,211 1,404 641	W1AJZ W1FEA W1RFC W1LQ W1QMM W1JYH W1WMH	63 54 52 48 47 40 27	0 0 0 0 0 5 0 7 0 7 0	28 27 26 24 25 25 18	18* 16* 16* 19 16 12*
W3TSC W3NHI W4BLR W4HLF W4KYI W4RLG W4EJQ	3,93 36 17,27 15,93 11,16 9,32 9,04	7 66 68 72 66 60 27 15	102 123 23 282 209 186 182 201	32 16 49* 61* 48* 41* 36*	W3ZHQ W3YLL W3MDO W3QLW W3OP W3UZS/4 W3RRI	472 468 228 191 135 78 30	29 27 25 19 17 12 9 6	19 14* 15* 12 9* 9* 7* 5	1,497 1,211 1,404 641 935 	W1AJZ W1FEA W1RFC W1LQ W1QMM W1JYH	63 54 52 48 47 40	0 0 0 0 0 5 0 7 0 7 0	28 27 26 24 25 25	18* 16* 16* 16* 19 16
W3TSC W3NHI W4BLR W4HLF W4KYI W4RLG	3,93 36 17,27 15,93 11,16 9,32	7 66 68 72 66 60 27 15	102 123 23 282 209 186 182	32 16 49* 61* 48* 41*	W3ZHQ W3YLL W3MDO W3QLW W3OP W3UZS/4	472 468 228 191 135 78	29 27 25 19 17 12 9	19 14* 15* 12 9* 9* 7*	1,497 1,211 1,404 641 935	W1AJZ W1FEA W1RFC W1LQ W1QMM W1JYH W1JYH W1WMH W10PZ	63 54 52 48 47 40 27 12	0 0 0 0 0 0 0 75 0 0 70 23	28 27 26 24 25 25 18 11	18* 16* 16* 19 16 12* 9*
W3TSC W3NHI W4BLR W4HLF W4KYI W4RLG W4EJQ W4EJQ W4TIE	3,93 36 17,27 15,93 11,16 9,32 9,04 10	7 66 72 66 60 27 15 00	102 123 23 282 209 186 182 201 10	32 16 49* 61* 48* 41* 36* 8*	W3ZHQ W3YLL W3MDO W3QLW W3OP W3UZS/4 W3RRI W3AXT	472 468 228 191 135 78 30 24	29 27 25 19 17 12 9 6 6	19 14* 15* 12 9* 9* 7* 5 4	1,497 1,211 1,404 641 935  39 875	W1AJZ W1FEA W1RFC W1LQ W1QMM W1JYH W1WMH W10PZ K2DSW	63 54 52 48 47 40 27 12 2,05	0 0 0 0 0 0 5 0 0 7 5 0 0 7 0 23 3 8	28 27 26 24 25 25 18 11 61	18* 16* 16* 19 16 12* 9* 27*
W3TSC W3NHI W4BLR W4HLF W4KYI W4RLG W4EJQ	3,93 36 17,27 15,93 11,16 9,32 9,04 10	7 66 68 72 66 60 27 15	102 123 23 282 209 186 182 201	32 16 49* 61* 48* 41* 36*	W3ZHQ W3YLL W3MDO W3QLW W3OP W3UZS/4 W3RRI W3AXT K4ARP	472 468 228 191 135 78 30 24 697	29 27 25 19 17 12 9 6 6 31	19 14* 15* 12 9* 9* 7* 5 4 18*	1,497 1,211 1,404 641 935  39 875 1,237	W1AJZ W1FEA W1RFC W1LQ W1QMM W1JYH W1JYH W1WMH W10PZ	63 54 52 48 47 40 27 12	0 0 0 0 0 0 5 0 0 7 5 0 0 7 0 23 3 8	28 27 26 24 25 25 18 11	18* 16* 16* 19 16 12* 9*
W3TSC W3NHI W4BLR W4HLF W4KYI W4RLG W4EJQ W4EJQ W4TLE W4CCN	3,93 36 17,27 15,93 11,16 9,32 9,04 10	7 86 88 72 86 80 27 15 90 5	102 123 23 282 209 186 182 201 10 2	32 16 49* 61* 48* 41* 36* 8* 2*	W3ZHQ W3YLL W3MDO W3QLW W3OP W3UZS/4 W3RRI W3AXT K4ARP W4IA	472 468 228 191 135 78 30 24	29 27 25 19 17 12 9 6 6 31 30	19 14* 15* 12 9* 9* 7* 5 4	1,497 1,211 1,404 641 935  39 875	W1AJZ W1FEA W1FEA W1LQ W1QMM W1JYH W1JYH W10PZ K2DSW K2KDW	63 54 52 48 47 40 27 12 2,05 1,75	0 0 0 0 0 0 5 0 0 7 5 0 0 7 0 23 5 8 6 0	28 27 26 24 25 25 18 11 61 50	18* 16* 16* 19 16 12* 9* 27* 28*
W3TSC W3NHI W4BLR W4HLF W4KYI W4RLG W4EJQ W4TIE W4CCN K5ADQ	3,93 36 17,27 15,93 11,16 9,32 9,04 10 11,42	7 66 68 72 66 60 27 15 00 5 28	102 123 23 282 209 186 182 201 10 2 223	32 16 49* 61* 48* 41* 36* 8* 2* 41*	W3ZHQ W3YLL W3MDO W3QLW W3OP W3UZS/4 W3RRI W3AXT K4ARP W4IA	472 468 228 191 135 78 30 24 697 600	29 27 25 19 17 12 9 6 6 31 30	19 14* 15* 12 9* 9* 7* 5 4 18* 16	1,497 1,211 1,404 641 935  39 875 1,237 993	W1AJZ W1FEA W1FEA W1LQ W1QMM W1JYH W1VMH W1VPZ K2DSW K2KDW W2SAW	63 54 52 48 47 40 27 12 2,05 1,75 1,35	0 0 0 0 0 0 0 0 0 0 0 0 0 0 3 8 60 0 2	28 27 26 24 25 25 18 11 61 50 52	18* 16* 16* 19 16 12* 9* 27* 28* 26
W3TSC W3NHI W4BLR W4HLF W4KYI W4RLG W4EJQ W4EJQ W4TLE W4CCN	3,93 36 17,27 15,93 11,16 9,32 9,04 10	7 66 68 72 66 60 27 15 00 5 28	102 123 23 282 209 186 182 201 10 2	32 16 49* 61* 48* 41* 36* 8* 2*	W3ZHQ W3YLL W3MDO W3QLW W3OP W3UZS/4 W3RRI W3AXT K4ARP W4IA W4JUJ	472 468 228 191 135 78 30 24 697 600 585	29 27 25 19 17 12 9 6 6 31 30 26	19 14* 15* 12 9* 9* 7* 5 4 18* 16 18*	1,497 1,211 1,404 641 935  39 875 1,237 993 1,795	W1AJZ W1FEA W1FEA W1LQ W1QMM W1JYH W1JYH W10PZ K2DSW K2KDW	63 54 52 48 47 40 27 12 2,05 1,75	0 0 0 0 0 0 0 0 0 0 0 0 0 0 3 8 60 0 2	28 27 26 24 25 25 18 11 61 50	18* 16* 16* 19 16 12* 9* 27* 28*
W3TSC W3NHI W4BLR W4HLF W4KYI W4RLG W4EJQ W4TIE W4CCN K5ADQ W5EGD	3,93 36 17,27 15,93 11,16 9,32 9,04 10 11,42 8,26	7 66 88 72 66 80 87 15 90 5 88 88	102 123 23 282 209 186 182 201 10 2 223 147	32 16 49* 61* 48* 41* 36* 8* 2* 41* 45*	W3ZHQ W3YLL W3MDO W3QLW W30P W3UZS/4 W3RRI W3AXT K4ARP W4IA W4JUJ W4CHK	472 468 228 191 135 78 30 24 697 600 585 510	29 27 25 19 17 12 9 6 6 31 30 26 24	19 14* 15* 12 9* 7* 5 4 18* 16 18* 16 18* 17*	1,497 1,211 1,404 641 935  39 875 1,237 993	W1AJZ W1FEA W1RFC W1LQ W1QMM W1JYH W1WMH W10PZ K2DSW K2KDW W2SAW K2HXR	63 54 52 48 47 40 27 12 2.05 1,75 1,35 94	0 0 0 0 0 0 0 0 0 0 0 0 0 0 0 0 0 0 0	28 27 26 24 25 25 18 11 61 50 52 36	18* 16* 16* 19 16 12* 9* 27* 28* 26 21*
W3TSC W3NHI W4BLR W4HLF W4KYI W4RLG W4EJQ W4TLE W4CCN K5ADQ W5EGD W5KEC	3,93 36 17,27 15,93 11,16 9,32 9,04 10 11,42	7 66 88 72 66 80 87 15 90 5 88 88	102 123 23 282 209 186 182 201 10 2 223 147 138	32 16 49* 61* 48* 41* 36* 8* 2* 41* 45* 38*	W3ZHQ W3YLL W3MDO W3QLW W3OP W3UZS/4 W3RRI W3AXT K4ARP W4IA W4JUJ	472 468 228 191 135 78 30 24 697 600 585	29 27 25 19 17 12 9 6 6 31 30 26	19 14* 15* 12 9* 9* 7* 5 4 18* 16 18*	1,497 1,211 1,404 641 935  39 875 1,237 993 1,795	W1AJZ W1FEA W1EQ W1LQ W1QMM W1JYH W1WMH W10PZ K2DSW K2KDW K2KDW K2KDW K2KDW K2KDW K2KDW	63 54 52 48 47 40 27 12 2,05 1,75 1,35 94 85	0 0 0 0 0 0 0 0 0 0 0 0 0 0 0 0 0 0 0	28 27 26 24 25 25 18 11 61 50 52 36 38	18* 16* 16* 19 16 12* 9* 27* 28* 26 21* 18*
W3TSC W3NHI W4BLR W4HLF W4KYI W4RLG W4EJQ W4TLE W4CCN K5ADQ W5EGD W5KEC	3,93 36 17,27 15,93 11,16 9,32 9,04 10 11,42 8,26 6,55	7 66 88 72 86 80 27 15 90 5 88 85	102 123 23 282 209 186 182 201 10 2 223 147 138	32 16 49* 61* 48* 41* 36* 8* 2* 41* 45* 38*	W3ZHQ W3YLL W3MDO W3QLW W3QP W3UZS/4 W3RRI W3AXT K4ARP W4IA W4JUJ W4CHK W4CHK	472 468 228 191 135 78 30 24 697 600 585 510 412	29 27 25 19 17 12 9 6 6 31 30 26 24 22	19 14* 15* 12 9* 7* 5 4 18* 16 18* 16 18* 17* 15*	1,497 1,211 1,404 641 935 	W1AJZ W1FEA W1RFC W1LQ W1QMM W1JYH W10PZ K2DSW K2KDW W2SAW K2KDW W2SAW K2HXR K2GTC W2FLD	63 54 52 48 47 40 27 12 2.05 1,75 1,35 94 85 85	000000000000000000000000000000000000000	28 27 26 24 25 25 18 11 61 50 52 36 38 38 34	18* 16* 16* 19 16 12* 9* 27* 28* 26 21* 18* 20*
W3TSC W3NHI W4BLR W4HLF W4KYI W4RLG W4EJQ W4TLE W4CCN K5ADQ W5EGD W5KEC W6QMO	3,93 36 17,27 15,93 11,16 9,32 9,04 10 11,42 8,26 6,55 3,11	7 66 7 66 7 66 7 7 66 7 7 60 7 7 15 90 5 8 8 8 5 12	102 123 23 282 209 186 182 201 10 2 223 147 138 83	32 16 49* 61* 48* 41* 36* 2* 41* 45* 38* 30*	W3ZHQ W3YLL W3MDO W3QLW W3QP W3UZS/4 W3RI W3AXT K4ARP W4IA W4JUJ W4CHK W4CHK W4CVO W4WSF	472 468 228 191 135 78 30 24 697 600 585 510 412 393	29 27 25 19 17 12 9 6 6 31 30 26 24 22 21	19 14* 15* 12 9* 7* 5 4 18* 16 18* 17* 15*	1,497 1,211 1,404 641 935 	W1AJZ W1FEA W1RFC W1LQ W1QMM W1JYH W10PZ K2DSW K2KDW W2SAW K2KDW W2SAW K2HXR K2GTC W2FLD	63 54 52 48 47 40 27 12 2.05 1,75 1,35 94 85 85	000000000000000000000000000000000000000	28 27 26 24 25 25 18 11 61 50 52 36 38	18* 16* 16* 19 16 12* 9* 27* 28* 26 21* 18* 20*
W3TSC W3NHI W4BLR W4HLF W4KYI W4RLG W4EJQ W4TIE W4CCN K5ADQ W5EGD W5EGD W5EEC W6QMO W6PCA	3,93 36 17,27 15,93 11,16 9,32 9,04 10 11,42 8,26 6,55 3,11 2,96	7 66 72 66 72 66 72 66 72 7 15 7 5 88 85 12 33	102 123 23 282 209 186 182 201 10 2 223 147 138 83 79	32 16 49* 61* 48* 41* 36* 2* 41* 45* 38* 30* 30*	W3ZHQ W3YLL W3MDO W3QLW W3QP W3UZS/4 W3RRI W3AXT K4ARP W4IA W4JUJ W4CHK W4CHK	472 468 228 191 135 78 30 24 697 600 585 510 412	29 27 25 19 17 12 9 6 6 31 30 26 24 22	19 14* 15* 12 9* 7* 5 4 18* 16 18* 16 18* 17* 15*	1,497 1,211 1,404 641 935 	W1AJZ W1FEA W1EQ W1QM W1QMM W1JYH W1WMH W10PZ K2DSW K2KDW W2SAW K2HXR R2GTC W2FLD W2NIY	63 54 52 48 47 40 27 12 2.05 1,75 1,35 94 85 78	000000000000000000000000000000000000000	28 27 26 24 25 25 18 11 61 50 52 36 38 34 33	18* 16* 16* 19 16 12* 9* 27* 28* 26 21* 18* 20* 19*
W3TSC W3NHI W4BLR W4HLF W4KYI W4RLG W4EJQ W4TIE W4CCN K5ADQ W5EGD W5EGD W5EEC W6QMO W6PCA	3,93 36 17,27 15,93 11,16 9,32 9,04 10 11,42 8,26 6,55 3,11 2,96	7 66 72 66 72 66 72 66 72 7 15 7 5 88 85 12 33	102 123 23 282 209 186 182 201 10 2 223 147 138 83	32 16 49* 61* 48* 41* 36* 2* 41* 45* 38* 30*	W3ZHQ W3YLL W3MDO W3QLW W30P W3UZS/4 W3RI W3AXT K4ARP W4IA W4JUJ W4CHK W4CHK W4CVO W4WSF W4DKE	472 468 228 191 135 78 30 24 600 585 510 412 393 350	29 27 25 19 17 12 9 6 6 31 30 26 24 22 21 20	19 14* 15* 12 9* 7* 5 4 18* 16 18* 15* 15* 14*	1,497 1,211 1,404 641 935 39 875 1,237 993 1,795 1,533 796	W1AJZ W1FEA W1RFC W1LQ W1QMM W1JYH W1WMH W1OPZ K2DSW K2KDW K2KDW K2KDW K2KDW K2KDW K2KDW K2KDW W2SAW K2GTC W2FLD W2NIY W2EMW	63 54 52 48 47 40 27 10 2 2,05 1,35 1,35 94 85 78 85 78	0000050003880025550038	2x 27 26 24 25 25 18 11 61 50 52 36 3x 33 33 36	18* 16* 16* 19 16 12* 9* 27* 28* 26 21* 18* 19* 19 18
W3TSC W3NHI W4BLR W4HLF W4KYI W4RLG W4EJQ W4TLE W4CCN K5ADQ W5EGD W5KEC W6QMO W6PCA K6HVC	3,93 36 17,27 15,93 9,04 10 11,42 8,26 6,55 3,11 2,96 2,40	7 66 7 7 66 7 7 60 7 7 15 00 5 88 85 12 30 0	102 123 23 282 209 186 182 201 10 2 223 147 138 83 79 64	32 16 49* 61* 48* 41* 36* 8* 2* 41* 45* 38* 30* 30*	W3ZHQ W3YLL W3MDO W3QLW W3QLW W3UZS/4 W3UZS/4 W3RRI W3LA W4IA W4IA W4IJJ W4CHK W4CHK W4CHK W4WSF W4DKE W4WRH	472 468 298 191 135 78 30 24 697 600 585 510 412 349 350 332	$\begin{array}{c} 29\\ 27\\ 25\\ 19\\ 17\\ 12\\ 9\\ 6\\ 6\\ 31\\ 30\\ 26\\ 24\\ 22\\ 21\\ 20\\ 19\\ \end{array}$	19 14* 15* 12 9* 7* 5 4 18* 16 18* 15* 15* 15* 15* 14*	1,497 1,211 1,404 641 935 	W1AJZ W1FEA W1RFC W1LQ W1QMM W1JYH W1WMH W1OPZ K2DSW K2KDW K2KDW K2KDW K2KDW K2KDW K2KDW K2KDW W2SAW K2GTC W2FLD W2NIY W2EMW	63 54 52 48 47 40 27 10 2 2,05 1,35 1,35 94 85 78 85 78	0000050003880025550038	28 27 26 24 25 25 18 11 61 50 52 36 38 34 33	18* 16* 16* 19 16 12* 9* 27* 28* 26 21* 18* 19* 19 18
W3TSC W3NHI W4BLR W4HLF W4KYI W4RLG W4EJQ W4EJQ W4TIE W4CCN K5ADQ W5EGD W5KEC W6QMO W6PCA K6HVC K6BUS	3,93 36 17,27 15,93 11,16 9,32 9,04 10 11,42 8,26 6,55 3,11 2,96 2,10 2,10 1,27	7 66 88 72 60 87 15 00 5 88 85 12 30 07 2	102 123 23 209 186 182 201 10 2 223 147 138 83 79 64 53	32 16 49* 61* 48* 41* 36* 2* 41* 45* 38* 30* 30* 24	W3ZHQ W3YLL W3MDO W3QLW W30P W3UZS/4 W3RI W3AXT K4ARP W4IA W4JUJ W4CHK W4CHK W4CVO W4WSF W4DKE	472 468 228 191 135 78 30 24 600 585 510 412 393 350	29 27 25 19 17 12 9 6 6 31 30 26 24 22 21 20	19 14* 15* 12 9* 7* 5 4 18* 16 18* 15* 15* 14*	1,497 1,211 1,404 641 935 39 875 1,237 993 1,795 1,533 796	W1AJZ W1FEA W1RFC W1LQ W1QMM W1JYH W1VMH W10PZ K2DSW K2DSW K2DSW K2BSW K2HXR R2CTC W2SAW W2SAW W2SAW W2SAW K20PJ	63 54 52 48 47 40 27 12 2,05 1,75 1,75 94 85 85 85 86 4 56	0 0 0 0 0 0 0 0 0 0 0 0 0 0 0 0 0 0 0	2x 27 26 24 25 25 18 11 61 50 52 36 38 33 36 30	18* 16* 16* 19 16 12* 9* 27* 28* 26 21* 18* 19* 18 15*
W3TSC W3NHI W4BLR W4HLF W4KYI W4RLG W4EJQ W4EJQ W4TIE W4CCN K5ADQ W5EGD W5KEC W6QMO W6PCA K6HVC K6BUS	3,93 36 17,27 15,93 11,16 9,32 9,04 10 11,42 8,26 6,55 3,11 2,96 2,10 2,10 1,27	7 66 88 72 60 87 15 00 5 88 85 12 30 07 2	102 123 23 209 186 182 201 10 2 223 147 138 83 79 64 53	32 16 49* 61* 48* 41* 36* 2* 41* 45* 38* 30* 30* 24	W3ZHQ W3YLL W3MDO W3QLW W3QP W3UZS/4 W3RRI W3LX W4IA W4IA W4IJJ W4CHK W4CHK W4CHK W4WSF W4DKE W4WRH W4WZT	472 468 228 191 135 78 30 24 697 600 585 510 412 393 350 332 64	29 27 25 19 17 12 9 6 6 6 31 30 26 24 22 21 20 19 8	19 14* 15* 12 9* 7* 5 4 18* 16* 15* 15* 15* 14* 14*	I,497 1,211 1,404 641 935 	W1AJZ W1FEA W1RFC W1LQ W1QMM W1JYH W1VMH W10PZ K2DSW K2DSW K2DSW K2BSW K2HXR R2CTC W2SAW W2SAW W2SAW W2SAW K20PJ	63 54 52 48 47 40 27 12 2,05 1,75 1,75 94 85 85 85 86 4 56	0 0 0 0 0 0 0 0 0 0 0 0 0 0 0 0 0 0 0	2x 27 26 24 25 25 18 11 61 50 52 36 3x 33 36 30	18* 16* 16* 19 16 12* 9* 27* 28* 26 21* 18* 19* 18 15*
W3TSC W3NHI W4BLR W4HLF W4KYI W4RLG W4EJQ W4TIE W4CCN K5ADQ W5EGD W5KEC W6QMO W6PCA K6BUS W6EHA	3,93 36 17,27 15,930 11,16 9,33 9,04 10 11,42 8,26 6,55 3,11 2,96 2,40 1,27 5,5	7 66 88 72 66 87 7 50 5 88 85 23 30 22 55	102 123 23 209 186 182 201 10 2 233 147 138 83 79 64 53 36	32 16 49* 61* 48* 41* 36* 8* 2* 41* 45* 38* 30* 30* 30* 30* 30* 13*	W3ZHQ W3YLL W3MDO W3QLW W3QLW W3UZS/4 W3UZS/4 W3RRI W3LA W4IA W4IA W4IJJ W4CHK W4CHK W4CHK W4WSF W4DKE W4WRH	472 468 298 191 135 78 30 24 697 600 585 510 412 349 350 332	$\begin{array}{c} 29\\ 27\\ 25\\ 19\\ 17\\ 12\\ 9\\ 6\\ 6\\ 31\\ 30\\ 26\\ 24\\ 22\\ 21\\ 20\\ 19\\ \end{array}$	19 14* 15* 12 9* 7* 5 4 18* 16 18* 15* 15* 15* 15* 14*	1,497 1,211 1,404 641 935 39 875 1,237 993 1,795 1,533 796	W1AJZ W1FEA W1RFC W1LQ W1QMM WJYH W10PZ K2DSW K2KDW W2SAW K2KDW W2SAW K24CDW W2SAW K24CDW W2SAW K20TC W2FLD W2FLD W2FLD W2FLD W2FLD W2FLD W2FLO W2FLO W2FLO W2FLO W2FLO W2FLO W2FLO W1FEA W1FEA W1FEA W1FEA W1FEA W1FEA W1FEA W1FEA W1FEA W1FEA W1FEA W1FEA W1FEA W1FEA W1FEA W1FEA W1FEA W1FEA W1FC W1FEA W1FC W1FC W1FC W1FC W1FC W1FC W1FC W1FC	63 54 52 52 48 47 40 27 12 2.05 1,75 1,35 94 ×55 64 64 64	0 0 0 0 0 0 5 0 0 0 3 8 0 2 5 5 0 0 3 8 0 2 5 5 0 0 3 8 2 5 5 0 0 3 8 2 5 5 0 0 3 8 5 0 2 5 5 0 0 3 8 5 0 2 5 5 0 0 3 8 5 5 0 0 3 8 5 5 9 0 3 8 5 5 9 0 3 8 5 5 9 0 3 8 5 5 5 5 9 1 8 5 5 5 5 5 5 5 5 5 5 5 5 5 5 5 5 5 5	2x 27 26 24 25 25 25 18 11 61 50 52 36 3x 34 33 63 30 25	18* 16* 16* 19 16 12* 9* 27* 28* 26 21* 18* 20* 19* 18 15* 19
W3TSC W3NHI W4BLR W4HLF W4KYI W4RLG W4EJQ W4EJQ W4TIE W4CCN K5ADQ W5EGD W5KEC W6QMO W6PCA K6HVC K6BUS	3,93 36 17,27 15,93 11,16 9,32 9,04 10 11,42 8,26 6,55 3,11 2,96 2,10 2,10 1,27	7 66 88 72 66 87 7 50 5 88 85 23 30 22 55	102 123 23 209 186 182 201 10 2 223 147 138 83 79 64 53	32 16 49* 61* 48* 41* 36* 2* 41* 45* 38* 30* 30* 24	W3ZHQ W3YLL W3MDO W3QLW W3QLW W3UZS/4 W3RRI W3AXT K4ARP W4IA W4JUJ W4CHK W4JUJ W4CHK W4USF W4DKE W4WSF W4DKE W4WRH W4WZT W5LVM	472 468 228 191 135 78 30 24 697 600 585 510 412 349 350 332 64 920	29 27 25 19 17 12 9 6 6 31 30 26 24 22 21 20 19 8 40	19 14* 15* 12 9* 7* 5 4 18* 16 18* 15* 15* 14* 8 23	1,497 1,211 1,404 641 935 	W1AJZ W1FEA W1LQ W1LQ W1QMM W1JYH W10PZ K2DSW K2KDW W2SAW K2HXR K2HXR K2HXR K2HXR K2HXR K2HXR K2HXR K2CPJ W2FLD W2FLD W2FLD W2FLD W2FLD W2FLD W2FLD W2FLD W2FLD W2FLD W2FLD W2FLA W1FEA W1FFC W1FA W1FFC W1FA W1DA W1DA W1DA W1DA W1DA W1DA W1DA W1D	63 54 52 48 47 40 27 12 2.05 1,35 5 1,35 5 7 8 5 7 8 5 7 8 5 7 8 4 7	0 0 0 0 0 5 0 0 0 3 80 2 5 5 0 3 8 2 5 7 2	2x 27 26 24 25 25 18 11 61 50 52 36 34 33 36 30 25 27	18* 16* 16* 19 16 12* 9* 27* 28* 26 21* 18* 20* 19* 18 15* 19 14*
W3TSC W3NHI W4BLR W4HLF W4KYI W4RLG W4EJQ W4TIE W4CCN K5ADQ W5EGD W5KEC W6QMO W6PCA K6BUS W6EHA W6WSV	3,93 36 17,27 15,930 11,16 9,33 9,04 10 11,422 8,26 6,55 3,11 2,96 2,96 2,295 1,27 5,57 5,12	7 66 88 72 66 60 77 15 00 5 88 85 12 30 02 25 5 33	$\begin{array}{c} 102\\ 123\\ 23\\ 282\\ 209\\ 186\\ 182\\ 201\\ 10\\ 2\\ 223\\ 147\\ 138\\ 83\\ 79\\ 64\\ 53\\ 36\\ 11 \end{array}$	32 16 49* 61* 48* 41* 36* 8* 2* 41* 45* 38* 30* 30* 30* 24 13* 9*	W3ZHQ W3YLL W3MDO W3QLW W3QP W3UZS/4 W3RRI W3LX W4IA W4IA W4IJJ W4CHK W4CHK W4CHK W4WSF W4DKE W4WRH W4WZT	472 468 228 191 135 78 30 24 697 600 585 510 412 393 350 332 64	29 27 25 19 17 12 9 6 6 6 31 30 26 24 22 21 20 19 8	19 14* 15* 12 9* 7* 5 4 18* 16* 15* 15* 15* 14* 14*	I,497 1,211 1,404 641 935 	W1AJZ W1FEA W1RFC W1LQ W1QMM WJYH W10PZ K2DSW K2KDW W2SAW K2KDW W2SAW K24CDW W2SAW K24CDW W2SAW K20TC W2FLD W2FLD W2FLD W2FLD W2FLD W2FLD W2FLO W2FLO W2FLO W2FLO W2FLO W2FLO W2FLO W1FEA W1FEA W1FEA W1FEA W1FEA W1FEA W1FEA W1FEA W1FEA W1FEA W1FEA W1FEA W1FEA W1FEA W1FEA W1FEA W1FEA W1FEA W1FC W1FEA W1FC W1FC W1FC W1FC W1FC W1FC W1FC W1FC	63 54 52 52 48 47 40 27 12 2.05 1,75 1,35 94 ×55 64 64 64	0 0 0 0 0 5 0 0 0 3 80 2 5 5 0 3 8 2 5 7 2	2x 27 26 24 25 25 25 18 11 61 50 52 36 3x 34 33 63 30 25	18* 16* 16* 19 16 12* 9* 27* 28* 26 21* 18* 20* 19* 18 15* 19
W3TSC W3NHI W4BLR W4HLF W4KYI W4RLG W4EJQ W4TIE W4CCN K5ADQ W5EGD W5KEC W6QMO W6PCA K6BUS W6EHA W6WSV W7COX	3,93 36 17,27 15,932 9,040 10 11,42 8,226 6,555 3,11 2,962 2,404 1,22 5,82 2,404 1,22 5,82 2,404 1,22 5,82 2,404 1,22 5,82 2,404 1,22 5,82 2,404 1,22 5,82 2,404 1,22 5,82 2,404 1,22 5,82 2,404 1,22 5,82 2,404 1,22 5,82 2,404 1,22 5,82 2,404 1,22	7 66 87 72 66 75 75 75 75 75 75 75 75 75 75	$\begin{array}{c} 102\\ 123\\ 23\\ 282\\ 209\\ 186\\ 182\\ 201\\ 10\\ 2\\ 223\\ 147\\ 138\\ 83\\ 79\\ 64\\ 53\\ 36\\ 11\\ 153\\ \end{array}$	32 16 49* 61* 48* 41* 36* 2* 41* 45* 38* 30* 30* 24 13* 9* 44	W3ZHQ W3YLL W3MDO W3QLW W3QLW W3QLW W3QLW W3UZS/4 W3RRI W3AXT K4ARP W4IA W4UA W4UA W4UA W4UHK W4UCH W4WSF W4DKE W4WRH W4WZT W5LVM W52WR	472 468 228 191 135 78 30 24 697 600 585 510 412 349 350 332 64 920 90	29 27 25 19 17 12 9 6 6 31 30 26 24 22 21 20 19 8 40 9	19 14* 15* 12 9* 7* 5 4 18* 16 18* 15* 14* 14* 14* 14* 23 8	1,497 1,211 1,404 641 935 	W1AJZ W1FEA W1RFC W1LQ W1LQMM W1JYH W1VMH W10PZ K2DSW K2DSW K2DSW K2DSW K2DSW K2HXR K2OPJ W2FLD W2FLD W2FLD W2FLD W2FLD W2FLD W2FLD W2FLD W2FLD W2FLD W2FLD W2FLD W2FLD W2FLA W2FLA W2FLA W1LQ W1LQ W1LQ W1LQ W1LQ W1LQ W1LQ W1LQ	63 54 52 48 47 40 27 12 2.05 1,77 1,35 1,35 94 85 78 85 78 85 78 64 64 57	0 0 0 0 0 0 0 0 0 0 0 0 0 0	2x 27 26 24 25 25 25 18 11 61 50 52 36 3x 36 30 25 27 25	18* 16* 16* 19 16 12* 9* 27* 28* 26 21* 18* 20* 19* 18 15* 19 14* 18
W3TSC W3NHI W4BLR W4HLF W4KYI W4RLG W4EJQ W4TIE W4CCN K5ADQ W5EGD W5KEC W6QMO W6PCA K6BUS W6EHA W6WSV	3,93 36 17,27 15,930 11,16 9,33 9,04 10 11,422 8,26 6,55 3,11 2,96 2,96 2,295 1,27 5,57 5,12	7 66 87 72 66 75 75 75 75 75 75 75 75 75 75	$\begin{array}{c} 102\\ 123\\ 23\\ 282\\ 209\\ 186\\ 182\\ 201\\ 10\\ 2\\ 223\\ 147\\ 138\\ 83\\ 79\\ 64\\ 53\\ 36\\ 11 \end{array}$	32 16 49* 61* 48* 41* 36* 8* 2* 41* 45* 38* 30* 30* 30* 24 13* 9*	W3ZHQ W3YLL W3MDO W3QLW W3QLW W3QLW W3UZS/4 W3RI W3AXT K4ARP W4IA W42UJ W4CHK W4CHK W4CHK W4CHK W4CHK W4WSF W4DKE W4WRH W4WRH W4WZT W5LVM W5ZWR W6FGJ	472 468 228 191 135 78 30 24 600 585 510 412 303 350 332 64 920 90 1,462	29 27 25 19 17 12 9 6 6 31 30 26 6 31 30 26 24 22 21 20 19 8 40 9 45	19 14* 15* 12 9* 7* 5 4 18* 16 18* 15* 15* 15* 14* 14* 8 23 8 26*	1,497 1,211 1,404 641 935 	W1AJZ W1FEA W1RFC W1LQ W1QMM W1JYH W10PZ K2DSW K2BDW W2SAW K2BDW W2SAW K2GTC W2PLD W	$\begin{array}{c} 63\\ 63\\ 54\\ 52\\ 48\\ 47\\ 10\\ 27\\ 12\\ 2.05\\ 1.75\\ 1.75\\ 94\\ 85\\ 78\\ 64\\ 56\\ 47\\ 45\\ 45\\ 45\\ 45\\ 45\\ 45\\ 45\\ 45\\ 45\\ 45$	0000050003800255003825208	2x 27 26 24 25 25 11 61 50 52 38 34 33 60 25 27 27 27 27 27	18* 16* 16* 19 16 12* 9* 27* 28* 26 21* 18* 19* 15* 19 14* 13*
W3TSC W3NHI W4BLR W4HLF W4KYI W4RLG W4EJQ W4EJQ W4TIE W4CCN K5ADQ W5EGD W5KEC W6QMO W5FCA K6BVC K6BUS W6EHA W6WSV W7COX W7PTX	3,93 36 17,27 15,933 9,04 11,42 8,266 6,555 3,111 2,96 2,400 1,275 55 12 6,73 2,331	7 6 8 7 6 6 7 7 6 6 7 7 5 7 5 7 5 7 8 8 7 7 5 7 5 7 8 8 5 7 7 5 7 7 5 7 7 5 7 7 5 7 7 5 7 7 5 7 7 7 5 7 7 7 7 7 7 7 7 7 7 7 7 7	$\begin{array}{c} 102\\ 123\\ 23\\ 209\\ 186\\ 182\\ 201\\ 10\\ 2\\ 223\\ 147\\ 138\\ 83\\ 79\\ 64\\ 53\\ 36\\ 11\\ 153\\ 75\\ \end{array}$	32 16 49* 61* 48* 41* 36* 2* 41* 45* 30* 30* 30* 24 13* 9* 44 25*	W3ZHQ W3YLL W3MDO W3QLW W3QLW W3QLW W3QLW W3UZS/4 W3RRI W3AXT K4ARP W4IA W4UA W4UA W4UA W4UHK W4UCH W4WSF W4DKE W4WRH W4WZT W5LVM W52WR	472 468 228 191 135 78 30 24 697 600 585 510 412 349 350 332 64 920 90	29 27 25 19 17 12 9 6 6 31 30 26 24 22 21 20 19 8 40 9	19 14* 15* 12 9* 7* 5 4 18* 16 18* 15* 15* 15* 14* 8 23 8 26* 22*	1,497 1,211 1,404 641 935 	W1AJZ W1FEA W1RFC W1LQ W1LQMM W1JYH W1VMH W10PZ K2DSW K2DSW K2DSW K2DSW K2DSW K2HXR K2OPJ W2FLD W2FLD W2FLD W2FLD W2FLD W2FLD W2FLD W2FLD W2FLD W2FLD W2FLD W2FLD W2FLD W2FLA W2FLA W2FLA W1LQ W1LQ W1LQ W1LQ W1LQ W1LQ W1LQ W1LQ	63 54 52 48 47 40 27 12 2.05 1,77 1,35 1,35 94 85 78 85 78 85 78 64 64 57	0000050003800255003825208	2x 27 26 24 25 25 25 18 11 61 50 52 36 3x 36 30 25 27 25	18* 16* 16* 19 16 12* 9* 27* 28* 26 21* 18* 20* 19* 18 15* 19 14* 18
W3TSC W3NHI W4BLR W4HLF W4KYI W4RLG W4EJQ W4TIE W4CCN K5ADQ W5EGD W5KEC W6QMO W6PCA K6BUS W6EHA W6WSV W7COX	3,93 36 17,27 15,932 9,040 10 11,42 8,226 6,555 3,11 2,962 2,404 1,22 5,82 2,404 1,22 5,82 2,404 1,22 5,82 2,404 1,22 5,82 2,404 1,22 5,82 2,404 1,22 5,82 2,404 1,22 5,82 2,404 1,22 5,82 2,404 1,22 5,82 2,404 1,22 5,82 2,404 1,22 5,82 2,404 1,22	7 6 8 7 6 6 7 7 6 6 7 7 5 7 5 7 5 7 8 8 5 7 2 3 7 7 5 7 5 7 8 8 5 7 7 5 7 8 8 7 7 5 7 7 5 7 7 5 7 7 5 7 7 7 5 7 7 7 7 7 7 7 7 7 7 7 7 7	$\begin{array}{c} 102\\ 123\\ 23\\ 282\\ 209\\ 186\\ 182\\ 201\\ 10\\ 2\\ 223\\ 147\\ 138\\ 83\\ 79\\ 64\\ 53\\ 36\\ 11\\ 153\\ \end{array}$	32 16 49* 61* 48* 41* 36* 2* 41* 45* 38* 30* 30* 24 13* 9* 44	W3ZHQ W3YLL W3MDO W3QLW W3QLW W3UZS/4 W3RZ W3UZS/4 W3RZ W4JA W4JUJ W4LHK W4USF W4UKE W4WSF W4UKE W4WSF W4UKE W4WSF W4WKH W4WZT W5LVM W5LVM W6FGJ W6JVA	472 468 228 191 135 78 30 24 697 600 585 510 412 393 350 332 64 920 90 1,462 1,100	29 27 25 19 17 12 9 6 6 31 30 26 6 31 30 26 24 22 21 20 19 8 40 9 45 40	19 14* 15* 12 9* 7* 5 4 18* 16 18* 15* 15* 14* 8 23 8 26* 22*	1,497 1,211 1,404 641 935 	W1AJZ W1FEA W1RFC W1LQ W1QMM W1JYH W10PZ K2DSW K2KDW W2SAW K2HXR K2HXR K2HXR K2HXR K2HXR K2HXR K2HXR K2OPJ W2CO K2EWR K2JAE W2ENO	63 54 52 48 47 40 27 12 2.05 1,35 5 1,35 5 64 5 6 4 5 6 4 5 6 4 5 6 4 5 7 2 7 2 2 2 2 2 2 2 2 5 6 4 5 2 7 8 5 2 7 8 5 2 7 8 5 2 7 8 12 2 12 2 12 2 12 2 12 2 12 2 12	00000500038002550038252080	2x 27 24 25 25 18 11 61 50 38 36 33 36 30 25 77 57 18	18* 16* 16* 19 16 12* 9* 27* 28* 26* 21* 18* 19* 18* 19* 18* 19* 19* 18* 19* 19* 19* 19* 10* 12* 12* 12* 12* 12* 12* 12* 12
W3TSC W3NHI W4BLR W4HLF W4KYI W4RLG W4EJQ W4TIE W4CCN K5ADQ W5EGD W5KEC W6QMO W5FCA K6BVC K6BUS W6EHA W6WSV W7COX W7PTX W7PUV	3,93 36 17,27 15,933 9,04 11,42 8,266 6,555 3,111 2,96 2,400 1,27 55 6,73 2,33 2,32 2,28	7 66 87 16 16 16 10 15 10 15 10 15 10 15 10 15 10 15 10 15 10 15 10 15 10 15 10 10 10 10 10 10 10 10 10 10	$\begin{array}{c} 102\\ 123\\ 23\\ 282\\ 209\\ 186\\ 182\\ 201\\ 10\\ 2\\ 201\\ 10\\ 2\\ 201\\ 138\\ 83\\ 79\\ 64\\ 53\\ 36\\ 11\\ 153\\ 75\\ 25\\ \end{array}$	32 16 49* 61* 48* 41* 36* 2* 41* 45* 30* 30* 30* 30* 24 13* 9* 44 25* 9*	W3ZHQ W3YLL W3MDO W3QLW W3QLW W3QLW W3QLW W3UZS/4 W3RRI W3AXT K4ARP W4IA W4JUJ W4CHK W4UJJ W4CHK W4USF W4UKE W4WRH W4WZT W5LVM W5ZWR W6FGJ W6JVA K66DAC	472 468 228 191 135 78 30 24 697 600 585 510 412 332 64 920 90 1,462 1,100 945	29 27 25 19 17 12 9 6 6 31 30 26 24 22 21 20 19 8 40 9 9 45 40 36	19 14* 15* 12 9* 7* 5 4 18* 16 18* 15* 14* 14* 8 23 8 26* 22*	1,497 1,211 1,404 641 935 	W1AJZ W1FEA W1EFC W1LQ W1LQMM W1JYH W1VMH W10PZ K2DSW K2DSW K2DSW K2DSW K2DSW K2DSW K2CDW W2SAW K2DY W2SAW K2DFJ W2CO K2EWR K2JAE W2BVN W2LRO K2EFJ	$egin{array}{c} 63\\ 54\\ 52\\ 48\\ 48\\ 47\\ 10\\ 27\\ 12\\ 2.05\\ 1.77\\ 1.\\ 2.05\\ 1.77\\ 1.38\\ 56\\ 44\\ 56\\ 56\\ 41\\ 45\\ 56\\ 41\\ 45\\ 56\\ 41\\ 42\\ 22\\ 22\\ 22\\ 22\\ 22\\ 22\\ 22\\ 22\\ 22$	0000050003 80225500382 57208000	2× 27 24 25 18 11 61 50 52 38× 34 336 30 25 27 25 7 18	18* 16* 16* 16* 19 16 12* 9* 27* 28* 26 21* 18* 20* 19* 18 15* 19 14* 18 15* 19 14* 18* 19 11* 19 16 12* 19 16 12* 19 16 12* 19 16 12* 19 16 12* 18* 28* 26 21* 18* 19 18* 26 21* 18* 20* 18* 20* 18* 19* 18* 20* 18* 19* 18* 19* 18* 19* 18* 19* 18* 19* 18* 19* 18* 19* 18* 19* 18* 19* 18* 19* 18* 19* 18* 19* 18* 19* 18* 19* 18* 18* 19* 18* 18* 18* 18* 18* 18* 18* 18
W3TSC W3NHI W4BLR W4HLF W4KYI W4RLG W4EJQ W4TE W4CCN K5ADQ W5EGD W5KEC W6QMO W6PCA K6BUS W6PCA K6BUS W6EHA W6WSV W7COX W7PTX W7PUV W8QOQ	3,93 36 17,27 15,93 9,04 10,42 8,26 6,55 3,11 2,96 2,40 1,27 5,5 5 5 8,73 2,34 1,33	7 6 6 8 7 6 6 7 7 6 6 7 7 6 6 7 7 6 6 7 7 5 0 0 5 2 8 8 5 2 3 0 0 2 5 2 3 0 0 2 5 3 0 0 7 5 0 0 5 2 8 8 5 2 3 0 0 2 5 3 0 0 2 5 3 0 0 2 5 3 0 0 2 5 3 0 0 2 5 3 0 0 2 5 3 0 0 2 5 3 0 0 2 5 3 0 0 2 5 3 0 0 2 5 3 0 0 2 5 3 0 0 2 5 3 0 0 2 5 3 0 0 2 5 3 0 0 2 5 3 0 0 2 5 3 0 0 2 5 3 0 0 2 5 3 0 0 2 5 3 3 3 1 3 1 3 1 3 1 1 1 1 1 1 1 1 1 1 1 1 1	$\begin{array}{c} 102\\ 123\\ 282\\ 209\\ 186\\ 182\\ 201\\ 10\\ 2\\ 223\\ 147\\ 138\\ 83\\ 79\\ 64\\ 53\\ 36\\ 11\\ 153\\ 75\\ 25\\ 232\\ \end{array}$	$\begin{array}{c} 32 \\ 16 \\ 49^* \\ 61^* \\ 48^* \\ 41^* \\ 36^* \\ 2^* \\ 41^* \\ 45^* \\ 38^* \\ 30^* \\ 30^* \\ 30^* \\ 24 \\ 13^* \\ 9^* \\ 44 \\ 25^* \\ 9^* \\ 46^* \end{array}$	W3ZHQ W3YLL W3MDO W3QLW W3QLW W3QLW W3QLW W3QLW W3QLW W3QLW W3QLW W3QLW W3QLW W3QLW W3QLW W4QKL W4QL W4WRH W4WRH W4WZT W5LVM W5ZWR W6FGJ W6JVA K6DAC W6PAL	472 468 228 191 135 78 30 24 697 600 585 510 412 332 64 920 90 1,462 1,100 945 588	29 27 25 19 17 12 9 6 6 31 300 26 24 22 21 200 19 8 40 9 45 36 36 29	19 14* 15* 12 9* 7* 5 4 18* 16 18* 15* 15* 14* 8 23 8 26* 22*	1,497 1,211 1,404 641 935 937 1,237 993 1,795 1,533 796 1,146 	W1AJZ W1FEA W1RFC W1LQ W1QMM W1JYH W10PZ K2DSW K2KDW W2SAW K2HXR K2HXR K2HXR K2HXR K2HXR K2HXR K2HXR K2OPJ W2CO K2EWR K2JAE W2ENO	63 54 52 48 47 40 27 12 2.05 1,35 5 1,35 5 64 5 6 4 5 6 4 5 6 4 5 6 4 5 7 2 7 2 2 2 2 2 2 2 2 5 6 4 5 2 7 8 5 2 7 8 5 2 7 8 5 2 7 8 12 2 12 2 12 2 12 2 12 2 12 2 12	0000050003 80225500382 57208000	2x 27 24 25 25 18 11 61 50 38 36 33 36 30 25 77 57 18	18* 16* 16* 19 16 12* 9* 27* 28* 26 21* 18* 19* 15* 19 14* 13* 13* 12* 11* 10* 10* 10* 10* 12* 12* 12* 12* 12* 12* 12* 12
W3TSC W3NHI W4BLR W4HLF W4KYI W4RLG W4EJQ W4TIE W4CCN K5ADQ W5EGD W5KEC W6QMO W5FCA K6BVC K6BUS W6EHA W6WSV W7COX W7PTX W7PUV	3,93 36 17,27 15,933 9,04 11,42 8,266 6,555 3,111 2,96 2,400 1,27 55 6,73 2,33 2,32 2,28	7 6 6 8 7 6 6 7 7 6 6 7 7 6 6 7 7 6 6 7 7 5 0 0 5 2 8 8 5 2 3 0 0 2 5 2 3 0 0 2 5 3 0 0 7 5 0 0 5 2 8 8 5 2 3 0 0 2 5 3 0 0 2 5 3 0 0 2 5 3 0 0 2 5 3 0 0 2 5 3 0 0 2 5 3 0 0 2 5 3 0 0 2 5 3 0 0 2 5 3 0 0 2 5 3 0 0 2 5 3 0 0 2 5 3 0 0 2 5 3 0 0 2 5 3 0 0 2 5 3 0 0 2 5 3 0 0 2 5 3 0 0 2 5 3 0 0 2 5 3 3 3 1 3 1 3 1 3 1 1 1 1 1 1 1 1 1 1 1 1 1	$\begin{array}{c} 102\\ 123\\ 23\\ 282\\ 209\\ 186\\ 182\\ 201\\ 10\\ 2\\ 201\\ 10\\ 2\\ 201\\ 138\\ 83\\ 79\\ 64\\ 53\\ 36\\ 11\\ 153\\ 75\\ 25\\ \end{array}$	32 16 49* 61* 48* 41* 36* 2* 41* 45* 30* 30* 30* 30* 24 13* 9* 44 25* 9*	W3ZHQ W3YLL W3MDO W3QLW W3QLW W3QLW W3QLW W3QLW W3QLW W3QLW W3QLW W3QLW W3QLW W3QLW W3QLW W4QKL W4QL W4WRH W4WRH W4WZT W5LVM W5ZWR W6FGJ W6JVA K6DAC W6PAL	472 468 228 191 135 78 30 24 697 600 585 510 412 332 64 920 90 1,462 1,100 945 588	29 27 25 19 17 12 9 6 6 31 300 26 24 22 21 200 19 8 40 9 45 36 36 29	19 14* 15* 12 9* 7* 5 4 18* 16* 15* 15* 15* 14* 14* 8 23 8 26* 22* 21* 19*	1,497 1,211 1,404 641 935 	W1AJZ W1FEA W1RFC W1LQ W1QMM W1JYH W10PZ K2DSW K2BDW W2SAW K2BDW W2SAW K2ADW W2SAW K2ADW W2SAW K2ADW W2FLD W2PLD W	$\begin{array}{c} 63\\ 54\\ 52\\ 48\\ 47\\ 27\\ 12\\ 2.05\\ 1.75\\ 1.35\\ 94\\ 85\\ 78\\ 65\\ 47\\ 45\\ 43\\ 27\\ 22\\ 22\\ 11\\ 11\\ 12\\ 12\\ 12\\ 12\\ 12\\ 12$	000050003880255003882752080007	2x 27 24 25 18 11 61 552 36 34 33 36 30 25 27 25 18 16 15	18* 16* 16* 19 16 12* 9* 27* 28* 26 21* 18* 19* 15* 19 14* 13* 13* 12* 11* 10* 10* 10* 10* 12* 12* 12* 12* 12* 12* 12* 12
W3TSC W3NHI W4BLR W4HLF W4KYI W4RLG W4EJQ W4TIE W4CCN K5ADQ W5EGD W5KEC W6QMO W6PCA K6BUS W6EHA W6WSV W7COX W7PTX W7PUV W8QOQ W8UAP	3,93 360 17,27 15,932 9,040 100 11,42 8,226 6,555 3,11 2,962 2,404 1,22 5,82 2,404 1,22 5,82 2,333 2,334 6,555 3,11 2,962 2,962 2,404 1,22 1,22 1,23 2,334 6,555 3,346 6,555 3,11 2,962 3,962 3,972	7 6 8 7 6 8 7 6 6 7 7 6 6 7 7 5 8 8 5 2 3 0 2 5 3 8 5 2 3 0 2 5 3 0 2 5 3 0 2 5 3 0 5 3 1 5	$\begin{array}{c} 102\\ 123\\ 23\\ 282\\ 209\\ 186\\ 182\\ 201\\ 10\\ 2\\ 223\\ 147\\ 138\\ 83\\ 79\\ 64\\ 53\\ 36\\ 11\\ 153\\ 75\\ 25\\ 232\\ 164\\ \end{array}$	32 16 49* 61* 48* 41* 36* 2* 41* 45* 38* 30* 30* 24 13* 9* 44 25* 9* 44 45* 9* 44 45* 45* 45* 45* 45* 45* 45*	W3ZHQ W3YLL W3MDO W3QLW W3QLW W3UZS/4 W3RZ W3RXT W4JA W4JUJ W4LHK W4UXF W4UKE W4WSF W4UKE W4WSF W4UKE W4WSF W4UKE W4WSF W4WSF W4WSF W4WSF W4WSF W4WSF W4WSF W4WSF W4WSF W4WSF W4WSF W4WSF W4WSF W4DX W4DX W6DAL W6DAL W6DY	472 468 228 191 135 78 30 24 697 600 585 510 412 333 350 332 64 920 90 1,462 1,100 945 688 308	29 27 25 19 17 25 9 6 6 31 300 26 24 22 21 20 19 8 40 9 45 40 36 6 29 22	19 14* 15* 12 9* 7* 5 4 18* 16 18* 15* 15* 14* 8 23 8 26* 22* 21* 19	1,497 1,211 1,404 641 935 875 1,237 993 1,795 1,533 796 1,146 	W1AJZ W1FEA W1RFC W1LQ W1QMM W1JYH W10PZ K2DSW K2KDW W2SAW K2HXR K2GTC W2SAW K2HXR K2GTC W2PLD W2RTC W2PLD W2PLD W2PLD W2PJ W2CO K2EWR K20PJ W21CO K2EWR K2JAE W21RO K2EKJ K2INV/VE3 K2PIC	63 54 55 48 47 10 27 12 2.05 1.35 55 64 56 47 47 45 43 43 27 27 22 21 8	00000500038002555038825520800077	2x 27 24 25 25 25 18 11 61 50 25 36 3x 33 36 25 725 27 25 718 16 15 14	18* 16* 16* 19 16 12* 9* 27* 28* 26* 21* 18* 19* 18* 19* 19* 18* 19* 19* 19* 19* 19* 19* 10* 10* 10* 12* 12* 12* 12* 12* 12* 12* 12
W3TSC W3NHI W4BLR W4HLF W4KYI W4RLG W4EJQ W4EJQ W4TIE W4CCN K5ADQ W5EGD W5KEC W6QMO W5KEC W6QMO W5KEC W6QMO W6FCA K6HVC K6BUS W6EHA W6WSV W7COX W7PTX W7PUV W8QOQ W8UAP W8KLZ	3,93 36 17,27 15,933 9,04 9,04 11,42 8,226 6,55 3,11 2,96 2,140 1,27 56 6,55 3,2,12 1,27 57 1,23 2,34 2,34 2,33 6,355 6,3	7 6 8 12 16 10 10 10 10 10 10 10 10 10 10	$\begin{array}{c} 102\\ 123\\ 23\\ 282\\ 209\\ 186\\ 182\\ 201\\ 10\\ 2\\ 223\\ 147\\ 138\\ 83\\ 79\\ 64\\ 53\\ 36\\ 11\\ 153\\ 75\\ 25\\ 232\\ 164\\ 69\\ \end{array}$	$\begin{array}{c} 32 \\ 16 \\ 49^* \\ 61^* \\ 48^* \\ 41^* \\ 8^* \\ 2^* \\ 41^* \\ 45^* \\ 38^* \\ 30^* \\ 30^* \\ 30^* \\ 24 \\ 13^* \\ 9^* \\ 41^* \\ 9^* \\ 46^* \\ 31^* \\ 26^* \end{array}$	W3ZHQ W3YLL W3MDO W3QLW W3QLW W3QLW W3QLW W3QLW W3QLW W3QLW W3QLW W3QLW W3QLW W3QLW W3QLW W4UN W4UX W4UX W4UX W4UX W4UX W4WRH W4WZT W5LVM W5ZWR W5ZWR W6GQJ W6GAL W6GAL W6DY	472 468 228 191 135 78 30 24 697 600 585 510 412 393 350 332 64 920 90 1,462 1,462 1,100 945 6888 308 212	29 27 25 19 17 12 9 6 6 6 31 30 6 6 31 30 6 24 22 21 20 9 9 40 9 9 45 40 36 22 22 17	19 14* 15* 12 9* 7* 5 4 18* 16 18* 15* 15* 14* 8 23 8 26* 21* 19* 19* 19*	1,497 1,211 1,404 641 935 9375 1,237 993 1,795 1,533 796 1,146 577 2,278	W1AJZ W1FEA W1EFC W1LQ W1LQMM W1JYH W1VMH W10PZ K2DSW K2DSW K2DSW K2DSW K2DSW K2DSW K2DSW K2DSW K2DSW K2DSW K2DSW K2DSW K2DSW K2DSW K2DSW K2DS W2DSW K	$egin{array}{c} 63\\ 54\\ 52\\ 52\\ 48\\ 48\\ 47\\ 10\\ 27\\ 12\\ 2.05\\ 1.77\\ 12\\ 2.05\\ 1.77\\ 1.38\\ 56\\ 64\\ 56\\ 56\\ 41\\ 45\\ 56\\ 41\\ 43\\ 27\\ 22\\ 18\\ 14\\ 14\\ 44\\ 14\\ 44\\ 14\\ 44\\ 14\\ 14\\ 14$	000050003 8025500382 572080007770	2× 27 24 25 18 11 61 50 52 38× 33 30 25 27 81 16 15 14	18* 16* 16* 19 16 12* 9* 27* 28* 26 21* 18* 20* 19* 18* 15* 19 14* 18* 15* 19 14* 18* 19* 18* 19* 18* 28* 20* 18* 20* 18* 20* 28* 20* 28* 20* 28* 20* 28* 20* 28* 20* 28* 20* 20* 20* 20* 20* 20* 20* 20
W3TSC W3NHI W4BLR W4HLF W4KYI W4RLG W4EJQ W4TIE W4CCN K5ADQ W5EGD W5KEC W6QMO W6PCA K6BUS W6EHA W6WSV W7COX W7PTX W7PUV W8QOQ W8UAP	3,93 360 17,27 15,932 9,040 100 11,42 8,226 6,555 3,11 2,962 2,404 1,22 5,82 2,404 1,22 5,82 2,333 2,334 6,555 3,11 2,962 2,962 2,404 1,22 1,22 1,23 2,334 6,555 3,346 6,555 3,11 2,962 3,962 3,972	7 6 8 12 16 10 10 10 10 10 10 10 10 10 10	$\begin{array}{c} 102\\ 123\\ 23\\ 282\\ 209\\ 186\\ 182\\ 201\\ 10\\ 2\\ 223\\ 147\\ 138\\ 83\\ 79\\ 64\\ 53\\ 36\\ 11\\ 153\\ 75\\ 25\\ 232\\ 164\\ \end{array}$	32 16 49* 61* 48* 41* 36* 2* 41* 45* 38* 30* 30* 24 13* 9* 44 25* 9* 44 45* 9* 44 45* 45* 45* 45* 45* 45* 45*	W3ZHQ W3YLL W3MDO W3QLW W3QLW W3QLW W3QLW W3QLW W3QLW W3QLW W3QLW W3QLW W3QLW W3QLW W3QLW W4UN W4UX W4UX W4UX W4UX W4UX W4WRH W4WZT W5LVM W5ZWR W5ZWR W6GQJ W6GAL W6GAL W6DY	472 468 228 191 135 78 30 24 697 600 585 510 412 393 350 332 64 920 90 1,462 1,462 1,100 945 6888 308 212	29 27 25 19 17 12 9 6 6 6 31 30 6 6 31 30 6 24 22 21 20 9 9 40 9 9 45 40 36 22 22 17	19 14* 15* 12 9* 7* 5 4 18* 16 18* 15* 15* 14* 8 23 8 26* 21* 19* 19* 19*	1,497 1,211 1,404 641 935 875 1,237 993 1,795 1,533 796 1,146 	W1AJZ W1FEA W1EFC W1LQ W1LQMM W1JYH W1VMH W10PZ K2DSW K2DSW K2DSW K2DSW K2DSW K2DSW K2DSW K2DSW K2DSW K2DSW K2DSW K2DSW K2DSW K2DSW K2DSW K2DS W2DSW K	$egin{array}{c} 63\\ 54\\ 52\\ 52\\ 48\\ 48\\ 47\\ 10\\ 27\\ 12\\ 2.05\\ 1.77\\ 12\\ 2.05\\ 1.77\\ 1.38\\ 56\\ 64\\ 56\\ 56\\ 41\\ 45\\ 56\\ 41\\ 43\\ 27\\ 22\\ 18\\ 14\\ 14\\ 44\\ 14\\ 44\\ 14\\ 44\\ 14\\ 14\\ 14$	000050003 8025500382 572080007770	2× 27 24 25 18 11 61 50 52 38× 33 30 25 27 81 16 15 14	18* 16* 16* 19 16 12* 9* 27* 28* 26 21* 18* 20* 19* 18* 15* 19 14* 18* 15* 19 14* 18* 19* 18* 19* 18* 28* 20* 18* 20* 18* 20* 28* 20* 28* 20* 28* 20* 28* 20* 28* 20* 28* 20* 20* 20* 20* 20* 20* 20* 20
W3TSC W3NHI W4BLR W4HLF W4KYI W4RLG W4EJQ W4EJQ W4TIE W4CCN K5ADQ W5EGD W5KEC W6QMO W5FCA K6BVC K6BVS W6PCA K6BVS W6PCA K6BVS W6WSV W7COX W7PTX W7PUV W8QOQ W8UAP W8KLZ W8MBI	3,93 36 17,27 15,933 9,04 9,04 11,42 8,295 2,52 1,27 55 1,27 57 1,27 57 1,27 57 1,27 57 1,27 1,27 57 1,23 2,34 2,34 2,34 2,34 2,34 2,33 2,21 2,25 2,25 2,25 2,25 2,25 2,55 3,11 2,95 3,11 2,95 3,11 2,95 3,11 2,95 2,140 3,11 2,95 2,140 3,11 2,95 2,140 3,11 2,95 2,140 3,11 2,95 2,140 3,11 2,95 2,140 3,11 2,95 2,140 3,11 2,95 2,140 3,11 2,95 3,11 2,95 3,11 3,11 3,11 3,11 3,11 3,11 3,11 3,11 3,11 3,11 3,11 2,2,140 2,341 3,23 3,23 3,23 3,23 3,23 3,23 3,23 3,23 3,23 3,23 3,25 2,21 2,25 3,35 3,55 3	7 6 8 12 16 10 10 10 10 10 10 10 10 10 10	$\begin{array}{c} 102\\ 123\\ 23\\ 282\\ 209\\ 186\\ 182\\ 201\\ 10\\ 2\\ 223\\ 147\\ 138\\ 83\\ 79\\ 64\\ 53\\ 36\\ 11\\ 153\\ 75\\ 25\\ 232\\ 164\\ 69\\ 20\\ \end{array}$	$\begin{array}{c} 32 \\ 16 \\ 49^* \\ 61^* \\ 48^* \\ 41^* \\ 36^* \\ 2^* \\ 41^* \\ 38^* \\ 2^* \\ 30^* \\ 30^* \\ 30^* \\ 30^* \\ 24 \\ 13^* \\ 9^* \\ 46^* \\ 26^* \\ 10^* \end{array}$	W3ZHQ W3YLL W3MDO W3QLW W3QLW W3QLW W3QLW W3QLW W3QLX W3RI W3LX W4UN W4UA W4UA W4UA W4UA W4UA W4UA W4UA W4UA	472 468 228 191 135 78 30 24 697 600 555 510 412 383 350 332 64 920 90 1,462 1,100 945 688 308 212 210	29 27 25 19 17 12 9 6 6 31 30 6 24 22 21 20 9 8 40 9 9 45 40 36 29 22 21 7 21 21 20 5 19 17 12 12 9 17 12 25 19 9 17 25 19 17 25 19 17 25 19 17 25 19 17 25 19 17 25 19 17 25 19 17 25 19 17 25 19 17 25 19 17 25 19 17 25 26 17 25 19 17 26 26 24 22 22 22 24 22 24 22 24 22 24 22 24 22 24 22 24 22 24 22 24 22 24 22 24 22 24 22 24 22 22	19 14* 15* 12 9* 7* 5 4 18* 16* 15* 15* 15* 14* 14* 8 23 8 26* 22* 21* 14 14* 14*	1,497 1,211 1,404 641 935 937 1,237 993 1,795 1,533 796 1,146 	W1AJZ W1FEA W1RFC W1LQ W1LQMM W1JYH W1JYH W10PZ K2DSW K2BDW W2SAW K2BDW W2SAW K2ADW W2SAW K2ADW W2SAW K2ADW W2FLD W2PLD W2PLD W2PLD W2PLD W2PLO K2BWR K2JAE W2DVN W2ICO K2EFJ K21RO K2FJ K21RO K2FJ K2PLO W2CPA K2CKW	$egin{array}{c} 63\\ 54\\ 52\\ 52\\ 48\\ 47\\ 10\\ 27\\ 12\\ 2.05\\ 1,75\\ 1,35\\ 56\\ 56\\ 47\\ 45\\ 45\\ 43\\ 27\\ 22\\ 22\\ 22\\ 15\\ 15\\ 15\\ 16\\ 14\\ 48\\ 14\\ 14\\ 14\\ 14\\ 14\\ 14\\ 14\\ 14\\ 14\\ 14$	00000500038002550038825520800077700	2x 27 24 25 18 11 61 55 25 36 x 34 33 6 30 25 75 27 18 15 14 4 8	18* 16* 16* 19 16 12* 9* 27* 28* 26 21* 18* 19* 18* 15* 19* 14* 13* 13* 12* 11* 18* 19* 18* 19* 19* 10* 10* 10* 10* 10* 10* 10* 10
W3TSC W3NHI W4BLR W4HLF W4KYI W4RLG W4EJQ W4EJQ W4TIE W4CCN K5ADQ W5EGD W5KEC W6QMO W5KEC W6QMO W5KEC W6QMO W6FCA K6HVC K6BUS W6EHA W6WSV W7COX W7PTX W7PUV W8QOQ W8UAP W8KLZ	3,93 36 17,27 15,933 9,04 9,04 11,42 8,295 2,52 1,27 55 1,27 57 1,27 57 1,27 57 1,27 57 1,27 1,27 57 1,23 2,34 2,34 2,34 2,34 2,34 2,33 2,21 2,25 2,25 2,25 2,25 2,25 2,55 3,11 2,95 3,11 2,95 3,11 2,95 3,11 2,95 2,140 3,11 2,95 2,140 3,11 2,95 2,140 3,11 2,95 2,140 3,11 2,95 2,140 3,11 2,95 2,140 3,11 2,95 2,140 3,11 2,95 2,140 3,11 2,95 3,11 2,95 3,11 3,11 3,11 3,11 3,11 3,11 3,11 3,11 3,11 3,11 3,11 2,2,140 2,341 3,23 3,23 3,23 3,23 3,23 3,23 3,23 3,23 3,23 3,23 3,25 2,21 2,25 3,35 3,55 3	7 6 8 12 16 10 10 10 10 10 10 10 10 10 10	$\begin{array}{c} 102\\ 123\\ 23\\ 282\\ 209\\ 186\\ 182\\ 201\\ 10\\ 2\\ 223\\ 147\\ 138\\ 83\\ 79\\ 64\\ 53\\ 36\\ 11\\ 153\\ 75\\ 25\\ 232\\ 164\\ 69\\ 20\\ \end{array}$	$\begin{array}{c} 32 \\ 16 \\ 49^* \\ 61^* \\ 48^* \\ 41^* \\ 36^* \\ 2^* \\ 41^* \\ 38^* \\ 2^* \\ 30^* \\ 30^* \\ 30^* \\ 30^* \\ 24 \\ 13^* \\ 9^* \\ 46^* \\ 26^* \\ 10^* \end{array}$	W3ZHQ W3YLL W3MDO W3QLW W3QLW W3UZS/4 W3RZ W3RZ W4JA W4JUJ W4LA W4JUJ W4LHK W4UX W4UX W4UX W4UX W4WSF W4WSF W4WSF W4WSF W4WSF W4WSF W4WSF W4WSF W4WSF W4WSF W4WSF W4WSF W4WSF W4WSF W4WSF W4WSF W4DX W4DX W4DX W4DX W4DX W4DX W4DX W4DX	472 468 228 191 135 78 30 24 697 600 585 510 412 393 350 332 64 920 90 1,462 1,462 1,100 945 6888 308 212	29 27 25 19 17 12 9 6 6 6 31 30 6 6 31 30 6 24 22 21 20 9 9 40 9 9 45 40 36 22 22 17	19 14* 15* 12 9* 7* 5 4 18* 16 18* 15* 15* 15* 14* 8 23 8 26* 22* 21* 19* 14 10* 8 *	1,497 1,211 1,404 641 935 875 1,237 993 1,795 1,533 796 1,146 	W1AJZ W1FEA W1EFC W1LQ W1LQMM W1JYH W1VMH W10PZ K2DSW K2DSW K2DSW K2DSW K2DSW K2DSW K2DSW K2DSW K2DSW K2DSW K2DSW K2DSW K2DSW K2DSW K2DSW K2DS W2DSW K	$egin{array}{c} 63\\ 54\\ 52\\ 52\\ 48\\ 47\\ 10\\ 27\\ 12\\ 2.05\\ 1,75\\ 1,35\\ 56\\ 56\\ 47\\ 45\\ 45\\ 43\\ 27\\ 22\\ 22\\ 22\\ 15\\ 15\\ 15\\ 16\\ 14\\ 48\\ 14\\ 14\\ 14\\ 14\\ 14\\ 14\\ 14\\ 14\\ 14\\ 14$	000050003 8025500382 552080007770	2× 27 24 25 18 11 61 50 52 38× 33 30 25 27 81 16 15 14	18* 16* 16* 19 16 12* 9* 27* 28* 26 21* 18* 20* 19* 18* 15* 19 14* 18* 15* 19 14* 18* 19* 18* 19* 18* 28* 20* 18* 20* 18* 20* 28* 20* 28* 20* 28* 20* 28* 20* 28* 20* 28* 20* 20* 20* 20* 20* 20* 20* 20
W3TSC W3NHI W4BLR W4HLF W4KYI W4RLG W4EJQ W4TIE W4CCN K5ADQ W5EGD W5KEC W6QMO W5EGD W5KEC W6QMO W6PCA K6BUS W6PCA K6BUS W6EHA W6WSV W7COX W7PUV W8QOQ W8UAP W8WAP W8WAI W8UAP W8KLZ W8MBI W9JUJ	3,93 36 17,27 15,932 9,040 9,02 9,040 10 11,422 8,26 6,55 3,11 2,96 2,400 1,22 6,73 2,33 6,353 6,354 6,354 2,211 2,212	7 6 8 7 6 8 7 6 8 7 6 8 7 5 8 8 5 2 3 0 2 5 3 8 8 5 2 3 0 2 5 3 3 3 3 3 3 1 4 0 5 5 5 8 8 5 5 2 3 0 0 2 5 5 3 8 8 5 5 2 3 0 0 2 5 5 3 8 8 5 5 2 3 0 0 2 5 5 3 8 8 5 5 2 3 0 0 2 5 3 3 1 3 1 1 1 1 1 1 1 1 1 1 1 1 1	$\begin{array}{c} 102\\ 123\\ 23\\ 282\\ 209\\ 186\\ 182\\ 201\\ 10\\ 2\\ 223\\ 147\\ 138\\ 83\\ 79\\ 64\\ 53\\ 36\\ 11\\ 153\\ 75\\ 25\\ 232\\ 164\\ 69\\ 20\\ 255\\ \end{array}$	32 16 49* 61* 48* 41* 36* 8* 2* 41* 36* 8* 2* 45* 30* 30* 24 13* 9* 14 25* 9* 46* 31* 25* 9* 46* 30* 30* 24 30* 30* 24 30* 30* 30* 30* 30* 30* 30* 30*	W3ZHQ W3YLL W3MDO W3QLW W3QLW W3UZS/4 W3RZ W3RZ W4JA W4JUJ W4LA W4JUJ W4LHK W4UX W4UX W4UX W4UX W4WSF W4WSF W4WSF W4WSF W4WSF W4WSF W4WSF W4WSF W4WSF W4WSF W4WSF W4WSF W4WSF W4WSF W4WSF W4WSF W4DX W4DX W4DX W4DX W4DX W4DX W4DX W4DX	472 468 228 191 135 78 30 24 697 600 585 510 332 350 332 64 920 90 1,462 1,100 945 688 308 212 210 60	29 27 25 19 9 6 6 31 20 26 24 22 20 19 8 40 9 45 40 9 9 22 21 20 19 8 40 9 8 40 9 8 8 40 9 8 8 40 9 8 8 40 9 8 8 40 9 8 8 9 8 8 9 8 9 8 8 9 8 9 8 9 9 8 8 9 9 8 8 9 8 9 9 8 9 8 9 9 8 8 9 9 8 8 9 9 9 8 8 9 9 8 9 9 8 8 9 9 8 9 8 8 9 9 9 9 8 8 9 9 9 9 8 8 9 9 9 9 8 8 9 9 9 9 9 9 8 8 9	19 14* 15* 12 9* 7* 5 4 18* 16 18* 15* 15* 15* 14* 8 23 8 26* 22* 21* 19* 14 10* 8 *	1,497 1,211 1,404 641 935 937 1,237 993 1,795 1,533 796 1,146 	W1AJZ W1FEA W1RFC W1LQ W1QMM W1JYH W10PZ K2DSW K2KDW W2SAW K2KDW W2SAW K2KDW W2SAW K2HXR K20PJ W2PLD W2PLD W2PLD W2PLD W2PLD W2PLD K2EWR K2DAE W2PLO K2EWR K2JAE W21RO K2EKJ K2INV/VE3 K2PLC W2CPA K2DEM	63 54 52 47 47 47 47 2.05 1,35 1,35 855 78 64 56 47 47 47 47 47 47 47 855 78 78 64 57 27 22 22 18 18 855 78 72 222 18 14 14 8 8 8 14 14 8 8 8 8 8 14 14 8 8 8 8 8 8 8 8	0000050003800255500382252080007770008	$\begin{array}{c} 28\\ 27\\ 24\\ 25\\ 25\\ 18\\ 11\\ 61\\ 50\\ 36\\ 38\\ 33\\ 36\\ 25\\ 27\\ 25\\ 18\\ 16\\ 14\\ 14\\ 8\\ 23\\ \end{array}$	18* 16* 16* 19 16 12* 9* 27* 28* 26* 21* 19* 19* 19* 19* 19* 19* 19* 1
W3TSC W3NHI W4BLR W4HLF W4KYI W4RLG W4EJQ W4TIE W4CCN K5ADQ W5EGD W5KEC W6QMO W6PCA K6BUS W6EHA W6WSV W7COX W7PTX W7PUV W8QOQ W8UAP W8KLZ W8MBI W9JUJ W9WZL	3,93 360 17,27 15,932 9,040 100 11,42 8,226 6,555 3,11 2,902 2,404 1,22 5,825 2,414 1,22 1,233 2,333 2,333 2,232 2,255 12,432 12	$\begin{array}{c} 7 \\ 68 \\ 726 \\ 607 \\ 7500 \\ 588 \\ 85 \\ 2300 \\ 255 \\ 3131 \\ 605 \\ 250 \\ 3131 \\ 605 \\ 200 \\ 3131 \\ 605 \\ 200 \\ 3131 \\ 605 \\ 200 \\ 310 \\ 300 \\ 310$	$\begin{array}{c} 102\\ 123\\ 23\\ 282\\ 209\\ 186\\ 182\\ 201\\ 10\\ 2\\ 233\\ 147\\ 138\\ 83\\ 79\\ 64\\ 53\\ 36\\ 11\\ 153\\ 75\\ 25\\ 232\\ 164\\ 69\\ 20\\ 255\\ 248\\ \end{array}$	32 16 49* 61* 48* 41* 36* 2* 41* 45* 38* 30* 30* 24 13* 9* 44* 25* 9* 44* 25* 9* 41* 26* 13* 9* 44* 25* 9* 41* 45* 9* 45* 45* 9* 45* 45* 9* 45* 45* 45* 45* 9* 45* 45* 45* 45* 9* 45* 45* 45* 45* 45* 45* 9* 45* 45* 45* 45* 45* 45* 45* 45	W3ZHQ W3YLL W3MDO W3QLW W3QLW W3QLW W3UZS/4 W3RI W3AXT W4IA W4JUJ W4LA W4JUJ W4LHK W4UXF W4UKE W4WSF W4UKE W4WSF W4WSF W4WSF W4WSF W4WSF W4WSF W4WSF W4WSF W4WSF W4WSF W4WSF W4WSF W4DKE W4WSF W4DKE W4WSF W4DKE W	472 468 228 191 135 78 30 24 697 600 585 510 332 332 332 64 920 90 1,462 1,100 945 648 308 212 210 60 60	29 27 25 19 17 12 9 6 6 31 300 26 6 24 22 21 20 9 8 40 9 9 45 36 6 29 22 21 21 9 8 8 40 9 8 8 40 8 8 8 8 8 8 8 8 8 8 8 8 8 8 8 8	19 14* 15* 12 9* 7* 5 4 18* 16 18* 15* 15* 15* 15* 14* 8 23 8 26* 22* 21* 19* 14 10* 8 * 4*	1,497 1,211 1,404 641 935 1,935 1,237 993 1,795 1,533 796 1,146 	W1AJZ W1FEA W1EFC W1LQ W1LQMM W1JYH W1VMH W10PZ K2DSW K2DSW K2DSW K2DSW K2DSW K2DSW K2DSW K2DSW K2CO K2EWR K2OPJ W2CO K2EWR K2JAE W2EVN WZ	63 54 52 48 48 47 27 12 2.05 1.77 1.33 94 ×55 64 45 56 47 45 43 22 22 22 18 14 45 43 45 56 47 45 56 47 45 56 47 47 47 56 56 56 56 56 56 56 56 56 56 56 57 57 57 57 57 57 57 57 57 57 57 57 57	0000050003 80025550382 5720800077000855	$\begin{array}{c} 2 \times \\ 27 \\ 24 \\ 25 \\ 18 \\ 11 \\ 61 \\ 52 \\ 38 \\ 33 \\ 33 \\ 25 \\ 27 \\ 18 \\ 14 \\ 8 \\ 23 \\ 7 \\ 16 \\ 14 \\ 8 \\ 27 \\ 7 \\ \end{array}$	18* 16* 16* 16* 19 12* 9* 27* 28* 26 21* 18* 20* 19* 18* 15* 19 14* 18* 13* 12* 19* 14* 18* 19* 18* 19* 18* 19* 18* 20* 19* 18* 20* 19* 19* 19* 19* 19* 19* 19* 19
W3TSC W3NHI W4BLR W4HLF W4KYI W4RLG W4EJQ W4TIE W4CCN K5ADQ W5EGD W5KEC W6QMO W5EGD W5KEC W6QMO W6PCA K6BUS W6PCA K6BUS W6EHA W6WSV W7COX W7PUV W8QOQ W8UAP W8WAP W8WAI W8UAP W8KLZ W8MBI W9JUJ	3,93 36 17,27 15,932 9,040 9,02 9,040 10 11,422 8,26 6,55 3,11 2,96 2,400 1,22 6,73 2,33 6,353 6,354 6,354 2,211 2,212	$\begin{array}{c} 7 \\ 68 \\ 726 \\ 607 \\ 7500 \\ 588 \\ 85 \\ 2300 \\ 255 \\ 3131 \\ 605 \\ 250 \\ 3131 \\ 605 \\ 200 \\ 3131 \\ 605 \\ 200 \\ 3131 \\ 605 \\ 200 \\ 310 \\ 300 \\ 310$	$\begin{array}{c} 102\\ 123\\ 23\\ 282\\ 209\\ 186\\ 182\\ 201\\ 10\\ 2\\ 223\\ 147\\ 138\\ 83\\ 79\\ 64\\ 53\\ 36\\ 11\\ 153\\ 75\\ 25\\ 232\\ 164\\ 69\\ 20\\ 255\\ \end{array}$	32 16 49* 61* 48* 41* 36* 8* 2* 41* 36* 8* 2* 45* 30* 30* 24 13* 9* 14 25* 9* 46* 31* 25* 9* 46* 30* 30* 24 30* 30* 24 30* 30* 30* 30* 30* 30* 30* 30*	W3ZHQ W3YLL W3MDO W3QLW W3QLW W3QLW W3UZS/4 W3RI W3AXT W4IA W4JUJ W4LA W4JUJ W4LHK W4UXF W4UKE W4WSF W4UKE W4WSF W4WSF W4WSF W4WSF W4WSF W4WSF W4WSF W4WSF W4WSF W4WSF W4WSF W4WSF W4DKE W4WSF W4DKE W4WSF W4DKE W	472 468 228 191 135 78 30 24 697 600 585 510 332 332 332 64 920 90 1,462 1,100 945 648 308 212 210 60 60	29 27 25 19 17 12 9 6 6 31 300 26 6 24 22 21 20 9 8 40 9 9 45 36 6 29 22 21 21 9 8 8 40 9 8 8 40 8 8 8 8 8 8 8 8 8 8 8 8 8 8 8 8	19 14* 15* 12 9* 7* 5 4 18* 16 18* 15* 15* 15* 15* 14* 8 23 8 26* 22* 21* 19* 14 10* 8 * 4*	1,497 1,211 1,404 641 935 1,935 1,237 993 1,795 1,533 796 1,146 	W1AJZ W1FEA W1RFC W1LQ W1QMM W1JYH W10PZ K2DSW K2KDW W2SAW K2KDW W2SAW K2KDW W2SAW K2HXR K20PJ W2PLD W2PLD W2PLD W2PLD W2PLD W2PLD K2EWR K2DAE W2PLO K2EWR K2JAE W21RO K2EKJ K2INV/VE3 K2PLC W2CPA K2DEM	63 54 52 48 48 47 27 12 2.05 1.77 1.33 94 ×55 64 45 56 47 45 43 22 22 22 18 14 45 43 45 56 47 45 56 47 45 56 47 47 47 56 56 56 56 56 56 56 56 56 56 56 57 57 57 57 57 57 57 57 57 57 57 57 57	0000050003800255500382252080007770008	$\begin{array}{c} 28\\ 27\\ 24\\ 25\\ 25\\ 18\\ 11\\ 61\\ 50\\ 36\\ 38\\ 33\\ 36\\ 25\\ 27\\ 25\\ 18\\ 16\\ 14\\ 14\\ 8\\ 23\\ \end{array}$	18* 16* 16* 19 16 12* 9* 27* 28* 26* 21* 19* 19* 19* 19* 19* 19* 19* 1
W3TSC W3NHI W4BLR W4HLF W4KYI W4RLG W4EJQ W4EJQ W4TIE W4CCN K5ADQ W5EGD W5KEC W6QMO W5KEC W6QMO W5KEC W6QMO W5KEC W6QMO W6FCA K6BUS W6EHA W6WSV W7COX W7PTX W7PUV W8QOQ W8UAP W8KLZ W8MBI W9JUJ W9WZL W9MLE	3,93 360 17,27 15,932 9,04 9,04 9,04 11,42 8,249 2,460 2,160 2,160 2,21 1,27 55 12 6,55 3,11 2,95 2,140 2,23 2,21 2,221 2,221 2,221 2,241 2,241 2,241 2,241 2,221 2,21 2,241 2,	7 688 2260075 00 5 288 5 2 300 2 553 2 231 1055 220 1100 5 389 5 2 300 2 553 2 231 1055 220 1100 55	$\begin{array}{c} 102\\ 123\\ 23\\ 209\\ 186\\ 182\\ 2009\\ 186\\ 201\\ 10\\ 2\\ 223\\ 147\\ 138\\ 83\\ 79\\ 64\\ 53\\ 36\\ 11\\ 153\\ 75\\ 25\\ 232\\ 164\\ 69\\ 20\\ 216\\ 248\\ 1105 \end{array}$	32 16 49* 61* 48* 41* 36* 2* 41* 45* 30* 30* 30* 24 13* 9* 46* 10* 39* 30* 30* 30* 30* 30* 30* 30* 30	W3ZHQ W3YLL W3MDO W3QLW W3QLW W3QLW W3QLW W3QLW W3QLW W3QLW W3QLW W3QLW W3QLW W3QLW W3QLW W4UN W4UX W4UX W4UX W4UX W4UX W4UX W4WSF W4UX W4WSF W4UX W4WSF W4UX W52WR W52WR W52WR W6JQL W6JQL W6JAC K6HBA K60HM W6KNS W7SFK	472 468 228 191 135 78 30 24 697 600 585 510 412 393 350 332 64 920 90 1,462 1,462 1,100 945 6888 308 212 210 60 40 787	29 27 25 19 17 12 9 6 6 31 300 26 24 22 21 200 19 8 40 9 45 40 36 6 22 21 7 21 8 8 40 9 22 22 17 25 9 8 8 40 9 8 8 40 9 8 8 40 9 8 8 8 40 9 8 8 8 40 9 8 8 8 40 9 8 8 8 9 8 8 8 9 8 9 8 8 9 8 9 8 8 9 8 9 8 9 8 8 9 8 9 8 9 8 8 9 8 9 8 8 9 8 8 9 8 9 8 8 9 8 9 8 9 8 9 8 8 9 8 9 8 9 8 9 8 9 8 8 9 8 8 8 9 8 8 9 8 8 9 8 9 8 8 9 8 8 9 8 8 9 8 9 8 8 9 8 8 9 8 9 8 8 9 8 9 8 8 9 8 9 8 8 9 8 9 8 8 8 9 8 8 8 9 8 8 8 9 8 9 8 8 8 8 9 8 9 8 8 8 8 9 8 8 8 8 8 8 8 8 8 8 8 9 8 8 8 8 8 9 8 8 8 9 8 9 8 8 8 8 8 8 8 8 8 8 8 8 8 9 8	19 14* 15* 12 9* 7* 5 4 18* 16 18* 15* 14* 8 23 8 21* 19* 19* 14* 23 8 21* 19* 19* 19* 14* 23 8 21* 21* 12* 12* 12* 12* 12* 12*	1,497 1,211 1,404 641 935 	W1AJZ W1FEA W1RFC W1LQ W1QMM W1JYH W1VMH W10PZ K2DSW K2DSW K2DSW K2DSW K2DSW K2DSW K2DSW K2DSW K2DSW K2DSW K2DSW K2DSW K2DSW K2DSW K2DS W2CO K2EWR K2JAE W2EVN W2EVN W2EVN W2EVN W2EVN W2EVN W2EVN W2EVN W2EVN W2EVN W2EVN W2EVN W2EVN W2EVN W2EVN W2EVN W2EVN W2EVN W2EVN K2DEM W2CO K2DEM W2CO K2DEM W2CO K2DEM	63 54 52 205 1,75 1,35 94 85 57 45 45 45 45 45 1,85 57 45 1,35 57 45 45 45 45 45 45 45 45 45 45 45 45 45	00000500038025500382252080007770008555	2× 27 24 25 18 11 61 52 36× 33 33 30 25 27 18 15 14 18 37 4	18* 16* 16* 19 16* 12* 9* 27* 28* 26* 20* 19* 15* 19* 14* 18* 15* 19* 14* 18* 12* 10* 15* 19* 14* 15* 19* 18* 12* 18* 19* 18* 12* 18* 19* 18* 12* 18* 19* 18* 12* 18* 18* 19* 18* 18* 19* 18* 18* 18* 19* 18* 18* 19* 18* 18* 18* 18* 19* 18* 18* 18* 18* 18* 18* 18* 18
W3TSC W3NHI W4BLR W4HLF W4KYI W4RLG W4EJQ W4TIE W4CCN K5ADQ W5EGD W5KEC W6QMO W5KEC W6QMO W5KEC W6QMO W5KEC W6QMO W5KEC W6QMO W5KEC W6QMO W5KEC W6QMO W5KEC W6QMO W5KEC W6QMO W5KEC W6QMO W6PCA K6BUS W6EHA W6WSV W7PUV W8QOQ W8UAP W8UAP W8UAP W8KLZ W8MBI W9JUJ W9WZL W9MLE W9UON	3,93 36 17,27 15,932 9,040 9,02 9,040 10 11,422 8,26 6,55 3,11 2,96 2,400 1,27 55 2,33 6,353 12,215 2,213 2,215	$\begin{array}{c} 7 \\ 6 \\ 8 \\ 7 \\ 6 \\ 6 \\ 7 \\ 5 \\ 6 \\ 7 \\ 5 \\ 6 \\ 7 \\ 5 \\ 6 \\ 7 \\ 5 \\ 6 \\ 7 \\ 5 \\ 6 \\ 7 \\ 5 \\ 7 \\ 5 \\ 6 \\ 7 \\ 5 \\ 7 \\ 7$	$\begin{array}{c} 102\\ 123\\ 23\\ 282\\ 209\\ 186\\ 182\\ 201\\ 10\\ 2\\ 223\\ 147\\ 138\\ 83\\ 79\\ 64\\ 53\\ 36\\ 11\\ 153\\ 75\\ 225\\ 232\\ 164\\ 69\\ 20\\ 255\\ 248\\ 105\\ 84\\ \end{array}$	32 16 49* 61* 48* 41* 36* 8* 2* 41* 36* 8* 2* 45* 30* 30* 24 13* 9* 14 25* 9* 46* 30* 24* 10* 39* 33* 24* 10* 39* 33* 24* 39* 30* 30* 24* 39* 30* 30* 24* 39* 30* 30* 24* 30* 30* 30* 24* 30* 30* 30* 30* 30* 30* 30* 30	W3ZHQ W3YLL W3MDO W3QLW W3QLW W3QLW W3QLW W3QLW W3QLW W3QLW W3QLW W3QLW W3QLW W3QLW W3QLW W4DKE W4UA W4UA W4UA W4UA W4UA W4WRH W4WZT W4DKE W4DKE W4WRH W4WZT W5LVM W5ZWR W6FGJ W6JVA K60HA K60HA K60HA K60HA K60HA K60HA K60HA K60HA K60HA K60HA	$\begin{array}{c} 472\\ 468\\ 228\\ 228\\ 191\\ 135\\ 78\\ 30\\ 24\\ 697\\ 600\\ 555\\ 510\\ 412\\ 383\\ 350\\ 332\\ 64\\ 920\\ 90\\ 1,462\\ 1,100\\ 90\\ 1,462\\ 1,100\\ 945\\ 688\\ 308\\ 212\\ 210\\ 60\\ 40\\ 787\\ 292\end{array}$	29 27 25 19 17 12 9 6 6 31 30 6 26 4 22 21 19 8 40 9 9 22 22 11 9 8 40 9 9 22 21 25 19 17 17 25 9 6 6 6 31 30 6 26 4 22 25 25 19 19 17 25 5 9 17 25 5 9 17 25 5 9 17 25 5 9 17 25 5 9 17 25 5 26 19 17 25 5 26 19 26 17 25 26 24 22 22 22 22 20 26 24 22 22 22 20 20 20 20 20 20 20 20 20 20	19 14* 15* 12 9* 7* 5 4 18* 16* 15* 15* 14* 15* 14* 23 8 26* 21* 14* 14* 8* 6* 4* 21* 13*	1,497 1,211 1,404 641 935 937 1,237 993 1,795 1,533 796 1,146 577 2,278 9962 	W1AJZ W1FEA W1FEA W1LQ W1LQMM W1LQ W1JYH W10PZ K2DSW K2BDW W2SAW K2SAW K2SAW K2SAW K2SAW K2SAW K2CPJ W2FLD W2FLD W2FLD W2FLD W2FLD W2FLD W2FLD W2FLD W2FLD W2FLD W2FLO K2EWR K2JAE K21RV/VE3 K2FJ K21RV/VE3 K2FJ K2CKW K2DEM W2FLO W2CO K2EM K2DEM W2FLO W2FLO W2FJ K2CKW K2DEM K2DEM W2FLO W2FJ K2CKW K2DEM W2FJ K2CKW K2DEM W2FLO W2FJ K2CKW K2DEM W2FJ K2CKW K2DEM W2FJ K2CD W2FJ K2CD W2FJ W2FJ W2FJ W2FJ W2FJ W2FJ W2FJ W2FJ	$egin{array}{c} 63\\ 54\\ 52\\ 52\\ 48\\ 47\\ 102\\ 27\\ 12\\ 2.05\\ 1,75\\ 1,75\\ 1,75\\ 56\\ 47\\ 45\\ 56\\ 56\\ 47\\ 45\\ 27\\ 22\\ 22\\ 18\\ 15\\ 15\\ 15\\ 14\\ 8\\ 6\\ 6\\ 1\\ 1\\ 1,72\\ 12\\ 1\\ 1\\ 1,72$	0000050003 80255003822 5720800077000855 5 25	$\begin{array}{c} 2 \\ 2 \\ 2 \\ 2 \\ 2 \\ 2 \\ 2 \\ 2 \\ 2 \\ 2 $	18* 16* 16* 19 16 12* 9* 27* 28* 26 21* 18* 19* 18* 15* 19 14* 13* 13* 10* 9* 8* 10* 14* 19* 15* 19* 15* 19* 15* 19* 10* 10* 10* 10* 10* 10* 10* 10
W3TSC W3NHI W4BLR W4HLF W4KYI W4RLG W4EJQ W4EJQ W4TIE W4CCN K5ADQ W5EGD W5KEC W6QMO W5KEC W6QMO W5KEC W6QMO W5KEC W6QMO W6FCA K6BUS W6EHA W6WSV W7COX W7PTX W7PUV W8QOQ W8UAP W8KLZ W8MBI W9JUJ W9WZL W9MLE	3,93 360 17,27 15,932 9,04 9,04 9,04 11,42 8,249 2,460 2,160 2,160 2,21 1,27 55 12 6,55 3,11 2,95 2,140 2,23 2,21 2,221 2,221 2,221 2,241 2,241 2,241 2,241 2,221 2,21 2,241 2,	$\begin{array}{c} 7 \\ 6 \\ 8 \\ 7 \\ 6 \\ 6 \\ 7 \\ 5 \\ 6 \\ 7 \\ 5 \\ 6 \\ 7 \\ 5 \\ 6 \\ 7 \\ 5 \\ 6 \\ 7 \\ 5 \\ 6 \\ 7 \\ 5 \\ 7 \\ 5 \\ 6 \\ 7 \\ 5 \\ 7 \\ 7$	$\begin{array}{c} 102\\ 123\\ 23\\ 209\\ 186\\ 182\\ 2009\\ 186\\ 201\\ 10\\ 2\\ 223\\ 147\\ 138\\ 83\\ 79\\ 64\\ 53\\ 36\\ 11\\ 153\\ 75\\ 25\\ 232\\ 164\\ 69\\ 20\\ 216\\ 248\\ 1105\\ \end{array}$	32 16 49* 61* 48* 41* 36* 2* 41* 45* 30* 30* 30* 24 13* 9* 46* 10* 39* 30* 30* 30* 30* 30* 30* 30* 30	W3ZHQ W3YLL W3MDO W3QLW W3QLW W3QLW W3QLW W3QLW W3QLW W3QLW W3QLW W3QLW W3QLW W3QLW W3QLW W4UN W4UX W4UX W4UX W4UX W4UX W4UX W4WSF W4UX W4WSF W4UX W4WSF W4UX W52WR W52WR W52WR W6JQL W6JQL W6JAC K6HBA K60HM W6KNS W7SFK	472 468 228 191 135 78 30 24 697 600 585 510 412 393 350 332 64 920 90 1,462 1,462 1,100 945 6888 308 212 210 60 40 787	29 27 25 19 17 12 9 6 6 31 300 26 24 22 21 200 19 8 40 9 45 40 36 6 22 21 7 21 8 8 40 9 22 22 17 25 9 8 8 40 9 8 8 40 9 8 8 40 9 8 8 8 40 9 8 8 8 40 9 8 8 8 40 9 8 8 8 9 8 8 8 9 8 9 8 8 9 8 9 8 8 9 8 9 8 9 8 8 9 8 9 8 9 8 8 9 8 9 8 8 9 8 8 9 8 9 8 8 9 8 9 8 9 8 9 8 8 9 8 9 8 9 8 9 8 9 8 8 9 8 8 8 9 8 8 9 8 8 9 8 9 8 8 9 8 8 9 8 8 9 8 9 8 8 9 8 8 9 8 9 8 8 9 8 9 8 8 9 8 9 8 8 9 8 9 8 8 8 9 8 8 8 9 8 8 8 9 8 9 8 8 8 8 9 8 9 8 8 8 8 9 8 8 8 8 8 8 8 8 8 8 8 9 8 8 8 8 8 9 8 8 8 9 8 9 8 8 8 8 8 8 8 8 8 8 8 8 8 9 8	19 14* 15* 12 9* 7* 5 4 18* 16* 15* 15* 14* 15* 14* 23 8 26* 21* 14* 14* 8* 6* 4* 21* 13*	1,497 1,211 1,404 641 935 	W1AJZ W1FEA W1RFC W1LQ W1QMM W1JYH W1VMH W10PZ K2DSW K2DSW K2DSW K2DSW K2DSW K2DSW K2DSW K2DSW K2DSW K2DSW K2DSW K2DSW K2DSW K2DSW K2DS W2CO K2EWR K2JAE W2EVN W2EVN W2EVN W2EVN W2EVN W2EVN W2EVN W2EVN W2EVN W2EVN W2EVN W2EVN W2EVN W2EVN W2EVN W2EVN W2EVN W2EVN W2EVN K2DEM W2CO K2DEM W2CO K2DEM W2CO K2DEM	$egin{array}{c} 63\\ 54\\ 52\\ 52\\ 48\\ 47\\ 102\\ 27\\ 12\\ 2.05\\ 1,75\\ 1,75\\ 1,75\\ 56\\ 47\\ 45\\ 56\\ 56\\ 47\\ 45\\ 27\\ 22\\ 22\\ 18\\ 15\\ 15\\ 15\\ 14\\ 8\\ 6\\ 6\\ 1\\ 1\\ 1,72\\ 12\\ 1\\ 1\\ 1,72$	0000050003 80255003822 5720800077000855 5 25	2× 27 24 25 18 11 61 52 36× 33 33 33 25 27 18 15 14 18 23 7 4	18* 16* 16* 19 16* 12* 9* 27* 28* 26* 20* 19* 15* 19* 14* 18* 15* 19* 14* 18* 12* 10* 15* 19* 14* 15* 19* 18* 12* 18* 19* 18* 12* 18* 19* 18* 12* 18* 19* 18* 12* 18* 18* 19* 18* 18* 19* 18* 18* 18* 19* 18* 18* 19* 18* 18* 18* 18* 19* 18* 18* 18* 18* 18* 18* 18* 18
W3TSC W3NHI W4BLR W4HLF W4KYI W4RLG W4EJQ W4TIE W4CCN K5ADQ W5EGD W5KEC W6QMO W5KEC W6QMO W5KEC W6QMO W5KEC W6QMO W5KEC W6QMO W5KEC W6QMO W5KEC W6QMO W5KEC W6QMO W5KEC W6QMO W5KEC W6QMO W6PCA K6BUS W6EHA W6WSV W7PUV W8QOQ W8UAP W8UAP W8UAP W8KLZ W8MBI W9JUJ W9WZL W9MLE W9UON	3,93 36 17,27 15,932 9,040 9,02 9,040 10 11,422 8,26 6,55 3,11 2,96 2,400 1,27 55 2,33 6,353 12,215 2,213 2,215	$\begin{array}{c} 7 \\ 6 \\ 8 \\ 7 \\ 6 \\ 6 \\ 7 \\ 5 \\ 6 \\ 7 \\ 5 \\ 6 \\ 7 \\ 5 \\ 6 \\ 7 \\ 5 \\ 6 \\ 7 \\ 5 \\ 6 \\ 7 \\ 5 \\ 6 \\ 7 \\ 5 \\ 7 \\ 7$	$\begin{array}{c} 102\\ 123\\ 23\\ 282\\ 209\\ 186\\ 182\\ 201\\ 10\\ 2\\ 223\\ 147\\ 138\\ 83\\ 79\\ 64\\ 53\\ 36\\ 11\\ 153\\ 75\\ 25\\ 232\\ 164\\ 69\\ 20\\ 255\\ 248\\ 105\\ 84\\ \end{array}$	32 16 49* 61* 48* 41* 36* 8* 2* 41* 36* 8* 2* 45* 30* 30* 24 13* 9* 14 25* 9* 46* 30* 24* 10* 39* 33* 24* 10* 39* 33* 24* 39* 30* 30* 24* 39* 30* 30* 24* 39* 30* 30* 24* 30* 30* 30* 24* 30* 30* 30* 30* 30* 30* 30* 30	W3ZHQ W3YLL W3MDO W3QLW W3QLW W3QLW W3QLW W3QLW W3QLW W3QLW W3QLW W3QLW W3QLW W3QLW W3QLW W4DKE W4UA W4UA W4UA W4UA W4UA W4WRH W4WZT W4DKE W4DKE W4WRH W4WZT W5LVM W5ZWR W6FGJ W6JVA K60HA K60HA K60HA K60HA K60HA K60HA K60HA K60HA K60HA K60HA	$\begin{array}{c} 472\\ 468\\ 228\\ 228\\ 191\\ 135\\ 78\\ 30\\ 24\\ 697\\ 600\\ 555\\ 510\\ 412\\ 383\\ 350\\ 332\\ 64\\ 920\\ 90\\ 1,462\\ 1,100\\ 90\\ 1,462\\ 1,100\\ 945\\ 688\\ 308\\ 212\\ 210\\ 60\\ 40\\ 787\\ 292\end{array}$	29 27 25 19 17 12 9 6 6 31 30 6 26 4 22 21 19 8 40 9 9 22 22 11 9 8 40 9 9 22 21 25 19 17 17 25 9 6 6 6 31 30 6 26 4 22 25 25 19 19 17 25 5 9 17 25 5 9 17 25 5 9 17 25 5 9 17 25 5 9 17 25 5 26 19 17 25 5 26 19 26 17 25 26 24 22 22 22 22 20 26 24 22 22 22 20 20 20 20 20 20 20 20 20 20	19 14* 15* 12 9* 7* 5 4 18* 16 18* 15* 14* 8 23 8 21* 19* 19* 14* 23 8 21* 19* 19* 19* 14* 23 8 21* 21* 12* 12* 12* 12* 12* 12*	1,497 1,211 1,404 641 935 937 1,237 993 1,795 1,533 796 1,146 577 2,278 9962 	W1AJZ W1FEA W1FEA W1LQ W1LQMM W1LQ W1JYH W10PZ K2DSW K2BDW W2SAW K2SAW K2SAW K2SAW K2SAW K2SAW K2CPJ W2FLD W2FLD W2FLD W2FLD W2FLD W2FLD W2FLD W2FLD W2FLD W2FLD W2FLO K2EWR K2JAE K21RV/VE3 K2FJ K21RV/VE3 K2FJ K2CKW K2DEM W2FLO W2CO K2EM K2DEM W2FLO W2FLO W2FJ K2CKW K2DEM K2DEM W2FLO W2FJ K2CKW K2DEM W2FJ K2CKW K2DEM W2FLO W2FJ K2CKW K2DEM W2FJ K2CKW K2DEM W2FJ K2CD W2FJ K2CD W2FJ W2FJ W2FJ W2FJ W2FJ W2FJ W2FJ W2FJ	63 54 52 205 1,75 1,35 94 85 57 45 45 45 45 45 1,85 57 45 1,35 57 45 45 45 45 45 45 45 45 45 45 45 45 45	0000050003 80255003822 5720800077000855 5 25	$\begin{array}{c} 2 \\ 2 \\ 2 \\ 2 \\ 2 \\ 2 \\ 2 \\ 2 \\ 2 \\ 2 $	18* 16* 16* 19 16 12* 9* 27* 28* 26 21* 18* 19* 18* 15* 19 14* 13* 13* 10* 9* 8* 10* 14* 19* 15* 19* 15* 19* 15* 19* 10* 10* 10* 10* 10* 10* 10* 10

W9CMC

W3YTM





W3MDO	1,176	49	24	W6DAC	750	30	20*	W9RQF	807	34	19*
W3ZHQ	1,025	41	20*	W6CLZ	110	11	8*	K9BJV/WØHAW	735	28	21*
W3CIN	900	36	20*	W6ACL	101	9	9*	W9KLD	725	29	20*
W3AXT	851	37	23	K60HM	90	9	8*	W91TM	616	29	17*
W3OP	800	32	20*					W9NH	520	26	20
W3YLL	742	33	18*	W7VIU/7	540	27	16*	W9ZA	488	23	17*
W3YUW	637	30	17*	W7CJZ	456	24	19	W9CHD	420	21	16*
W3BIP	580	29	16*	W7FZB	11	3	3*	W9CNF	308	19	13*
W3DDV	525	28	15*	W8AQ	920	40	23	W9YYG	243	15	13*
W3QLW	450	24	15*	W8SDD	852	31	22*	W9RKP	231	21	11
W3KQD	406	25	13*	W8UMP	675	30	18*	W9YDQ	96	11	7*
W3ZSX	345	23	12*	W8UVD	630	28	18*	W9GIL	20	4	- <b>f</b> *
W3WHK	300	20	12*	W8UPH	325	20	13*	W9UTL	u	3	3*
W3SIJ	275	20	11*	W8KPL	323	19	17	WØYJM	1,531	49	25*
W3RYV	123	11	9*	W8AJW	260	16	13*	WØGAX		49 38	20*
W3RRI	9	3	3	W8EKK	210	15	14	WØZBL	1,045 1,025	41	20*
W4JUJ	1,210	44	22*	W8YPT	192	14	11*	WØIUB	875	35	20*
W4CHK	1,023	39	21*	W8RAB	143	13	11	WØYRY	531	30 25	17*
W4ZQK	900	36	20*	W8BDO	112	10	<b>9</b> •	WØQWS	488	23	17*
W4WRH	813	31	21*	W8JWX	31	5	5*	WØSOG	488	23	17*
K4ARP	540	27	16*	W8SVL/6	15	4	3•	KØAXH	297	17	14*
W4WSF	402	23	14*	W8BMX	11	3	3*	WØAIN	110	11	14 8*
W4IA	393	21	15*								
W4HFU	356	19	15*	W9BZW	1,687 ),	ria <sup>54</sup>	25*	CT1CO	56	8	7
W4ZPR	100	10	8*	W9GOC/SZR		<sup>1'ie</sup> 54	25*	VE2CP	373	23	13*
W5ZWR	487	26	15*	W9TKR	1,380	46	24*	VE2IL	123	n	9*
W5GIF	52	7	6*	W9LNQ	1,207	42	23*	VE3AVS	320	20	16
				W9KA	1,050	40	21*	VE6SX	292	18	13*
W6JVA	1,178	41	23*	W9CXY	1,017	37	22*	VO6N	35	7	5

#### Äwards

Aggregate YL winner W4HLF retires the large silver cup (W1BFT award), Arlie having now won it for three successive years. Aggregate OM winner K2DSW has been awarded a new silver cup for permanent possession. Gold cups have been awarded to W1SCS, K5BNQ. W4BLR, W9CMC, K2KDW, and W3MAX. Third time second place OM winner W8AJW retires a gold cup. Small silver cups have been awarded to W6FGJ and W3YTM. Seventy-three certificates have been issued to top winners and highest phone and c.w. scorers in each district.

YLRL Vice President W9YBC announces that the club would like to award all trophies on a permanent basis instead of on the progressive basis heretofore in effect. A new plan calls for smaller cups for first place c.w. and phone for both the YL and OM sections of the contest and for eventual retirement of the aggregate and second place cups.

#### My First YL-OM Contest

It really isn't possible to put down on paper an adequate account of the pleasure I derived from my very first YL-OM Contest. To say that I enjoyed it is the prize understatement of the year.

For weeks I looked forward to the arrival of the contest week-end. I had forewarned all friends and relatives not to come to see us at that particular time lest they think me rude and anti-social. The day before the fateful Saturday I feverishly cleaned the house, baked, and prepared foods which I knew the OM and the junior ops could manage at mealtime without disturbing me. That department was under control.

I had a few anxious moments just before the contest hour arrived, as a resistor in the final of the transmitter decided to go south. The OM managed to get that repaired in the nick of time, and I entered the skirmish at zero hour in the midst of the heavily QRMd 20-meter band. Three hours of digging OMs out of that mess was all my poor ear drums could stand without rest, so I skooted down to the 75meter band. There I remained for the rest of the afternoon and throughout the night.

At 5:27 A.M. the grind proved too much for me, and I fell exhausted on the divan in the living room, where I caught a few winks until 7:55, at which time I fired up the rig on 20. The pickings there proved slim, so I returned to 75 for a couple of good hours. A hurried peek at 15 meters told me the band was open, so at 10:00 A.M. I moved up there. Then the fun began. I got calls faster than I could answer them, and the needed multipliers started falling in line.

The biggest thrill of the whole contest came when I was frantically trying to sort out an OM's call from a mass of heterodynes. I was trying to make a W8 out of him when it finally dawned on me that he was saying GM8-Scotland. I nearly fell off my chair but managed to recuperate sufficiently to make the necessary exchange with a few more comments, doubless incoherent to him. In rare state, I gave the same number to three consecutive stations. What a calm, cool, collected DX operator I am!

By then my voice was worse for the wear. For two weeks I had been fighting off a throat irritation. This endurance contest really aggravated my condition, but giving up was out of the question. I held on with the tenacity of a bulldog. Fortunately, the 15-meter band and my vocal chords both held out until 8:47 P.M.

A brief visit on 20 netted only two contacts, so back to 75 I went. However, I lost the race with my voice and the clock, for my voice left me completely, and the curfew sounded before I managed to scrape up my last three evasive states — North Dakota, South Dakota, and Wyoming.

The final tally — 415 stations, 56 sections, and one completely exhausted, voiceless gal. Despite my mute, listless state I felt a sense of deep satisfaction. It had been a strenuous grind, but I had thoroughly enjoyed every minute of it.

The finishing touch to the contest came a week later. The GM3 — bless his heart — QSLed. Now, my most prized QSL card is a wonderful souvenir and a reminder of what a wonderful time I had in my first YL-OM contest.

#### -Doris I. Anderson, K5BNQ

P.S. I did not enter the c.w. portion of the contest. The OM vetoed that. He said that I had made myself sick on the phone portion (which indeed I had), and he was not going to have me beating my brains out in a c.w. contest. I'll be in there next year, though, I betcha!

# Preview-1956 ARRL DX Contest High C.W. Scores

MORE BAND OPENINGS, more countries, more contacts, higher multipliers, higher scores — why even the so-called golden years of 1947–1950 were *never* like this! Logs from upwards of 90 countries mirror scores of a height previously only dreamed of. Better conditions plus more DX added up to staggering tallies in the U. S. and Canada too; 17 single-op and four multioperator totals far surpass any W/VE efforts in the nine preceding postwar Competitions. Gad, look at the W6s! You can derive some fascinating comparisons of your own from the *claimed* scores, multipliers and QSO figures below:

Single Oper	ato,		W1JYH200,220	188	355
• •			W10DW199,406	179	372
W3DGM771,840	320	804	W3EKN 198,975	175	380
W3LOE752,247	333	761	W8ZJM198,831	191	347
W4CEN 699,720	343	680	W1TX 197,904	186	356
W4KVX692,874	329	702	W9JIP195,978	178	367
W3MSK691,650	318	725	W9VUL194,805	185	351
W2WZ684,200	311	734	WØNWX194,580	180	361
W3BVN681,090	311	7 <b>3</b> 0	W5KC192,096	174	368
W2HJR <sup>1</sup> 661,896	317	696	W5DF192,060	194	330
W3JTK595,064	306	648	W2GGL190,473	173	367
W6AM <sup>2</sup> 586,677	307	637	W6SRF183,027	169	361
W9IOP511,840	280	610	W1CJH180,564	164	367
W6GAL/7487,720	274	594	W6EHV180,009	177	339
W3EIV487,613	287	567	W6WB179,595	195	307
W9FJB,465,908	269	578	W2AGW179,247	149	401
W4OM 463,590	255	606	W6SR 176.295	161	365
W8FGX458,052	266	574	W3ZAL172,044	177	324
W3GHS445,824	<b>25</b> 8	576	W1KFV171,150	163	350
W6ITA <sup>3</sup> 435,120	259	560	W4PNK170,940	154	370
W6TT420,750	255	550	W5ZD168,642	162	347
W4KFC404,730	270	501	W2EQS168,388	172	327
W9LNM390,780	260	501	W2ESO166,496	172	324
W9HUZ371,952	246	504	W1ZDP158,576	176	303
W9APY/5351,900	230	510	W1VG158,099	157	337
W2AIW348,867	219	531	K2QQO156,519	153	341
W6BPD326,268	<b>22</b> 8	477	W8YIN154,980	164	315
W1BIH313,110	213	490	W1ME154,008	184	279
W1AXA311,022	222	467	W6LRU 152,624	162	314
W4DQH306,896	226	454	W4LVV152,133	157	324
W4UXI306,450	225	454	W3IYE151,662	161	314
W4LZF297,000	225	440	W2TE151,364	158	320
W9ABA295,611	211	467	W7PQE149,575	155	323
W6PYH285,633	213	447	W3EIS149,565	169	295
W6FSJ281,610	210	447	W28AW147,315	161	305
W6FOZ/6276,135	205	449	W1AB141,900	172	275
W9GRV274,722	218	422	W8PUD141,375	145	327
W2JT270,630	194	465	W4MGD,140,896	148	318
W6VUP264,576	212	416	W6JWT139,728	142	328
W5CKY262,080	208 223	420 391	W1TW139,464 W1FZ138,033	149 147	312 313
W4BGO261,579	223	391	W6IDY 136,155	147	313
K2DCA 261,356	223 196			145	283
WØGDH259,896 W6KEV258,795	213	442 405	W9UNG134,991	149	302
W6LDD251,006	194	405	W6CUQ134,696 W3ADZ134,532	149	302
W8UPN250,308	204	409	W3CGS 132,561	143	303
W60YD248,811	197	403	W2HSZ131.595	155	285
W6SWG247,104	192	429	W7DAA130,521	139	313
W3MFJ240,660	191	420	W9ERU129,438	141	306
W1DLC237,820	188	423	W80CK <sup>5</sup> 126,270	138	305
W8EV235,128	202	388	W2TQC125,504	148	284
W5GEL231,240	205	376	W8CEG125,160	149	280
VE4RO225,990	186	405	W2GSN124,488	133	312
W1AW4212,940	195	364	W6ATO123,939	141	293
W4MZP212,493	193	367	VE2YA123,662	146	283
W8RQ210,924	189	372	W9GIL123,120	152	270
WØDAE209,808	188	372	W1NI123,088	157	262
W8DUS207.968	194	358	W3EQA 122.430	159	261
W4LQN 206,973	183	377	W2CWK122,157	147	277
W2EWD204,522	178	383	W6ALQ121,800	140	290

July 1956

W3CPB120,360	136	295	X	E20K	400, 158	94	1420
	148	271		P3YG		68	1595
	157	255	Р	Y7AN		67	1563
W4BBP118,818	138	287		P4JE		77	1272
	150	261		E3AG		78	1218
	140	279		K3PC		74	1253
	142	271		AØUN		66	1354
	147	260		L4ZC		71	1106
	130	285		K2GW.		64	1223
	138	263	н	B9NL	234,240	64	1221
	136	262		J2AV		64	1198
	137	260		P1SD <sup>6</sup>		55	1371
	137	258		TIUX		65	1149
	148	236		U8AE		67	1113
	146	237		P4KD		62	1134
	141	238		A8BF		66	1033
		200		KIIH		58	1125
Multiple Oper	at			J2AJ		62	1029
				LIMQ		72	859
	332	831		R6LJ		56	<u>91</u>
	330	805		JIBZ		53	1044
	332	785		5RI		64	851
	289	636		B1AY		64	836
	259	554		A9RZ		56	858
	246	574		A4ED		52	919
	239	515		A1AB		51	894
	248	483		P9AY		58	792
	219	512		LIJW		59	754
	198	400		43AF		59 50	841
	188	385				55	763
W1MX153,272	161	320		9MS		35 45	1005
	140	330		15C		43 54	765
W3VOS138,538	162	283		A3AB		48	850
W6BAX115,866	123	314		T1CO		40 62	646
W3GHD115,000	125	312		8VJ		57	648
W4NPT111,381	137	271		W5SL 35MP		58	628
K6BFC 102,570	130	263				59	623
				KIBS		59 60	623
Single Opera	to			[9J		54	653
				K3DG		54 57	003 598
KV4AA 1,028,518 10		3235		2QT		57 48	711
XE1A966,048 11		2776		BNU			
KH6IJ909,792 10		2916	0	Z1W	, .100,271	59	639
	93	2812		Multi	le Ope	rat	or
	98	2053					
	39	2196		H6AYG.		90	2526
	88	2149		E2NF		89	2174
	86	1913		X6AF		57	1046
KP4ZW467,562	82	1897	J.	A1KF	166 992	56	1025

<sup>1</sup> W3GRF, opr. <sup>2</sup> W6YMD, opr. <sup>3</sup> W6IBD, opr. <sup>4</sup> W1WPR, opr. <sup>5</sup> W8DJN, opr. <sup>6</sup> W3VKD, opr.

That's believed to be a reasonably accurate picture of the global skirmish. Of course, some foreign c.w. men who were knocking off the W/VE gang by the hundreds haven't yet been heard from and their submissions may occasion some juggling of the above. Again, it must be remembered that the standings are based on unchecked reports. During the intensive checking program, adjustments will cause some scores to be raised, others lowered. Having strayed from the straight and narrow, a few entrants will wind up -- sob! -- among the disgualified. But with logs from many strange-sounding prefixes gracing the contest desk as we write, the final results are certainly worth a patient QRX! Watch QST for them. While you're waiting, flip to page 75 to espy a real whopper of a DXCC Awards list one which already echoes the DX heyday of last February and March.



#### COIL SHIELDING HINTS

THE aluminum containers used for packing 20and 36-exposure 35-mm film make excellent shields for miniature plug-in coils. The hump in the screw cap can be pressed flat with any blunt instrument. Attach this cap to the chassis along with the coil socket. The aluminum cover may then be screwed in place over the coil making a solid installation, both electrically and mechanically. The appearance of the assembly leaves nothing to be desired.

If you are not lucky enough to have a spare packing can or two on hand, you may be able to secure a small supply from a local film concern. — Stanley P. Guth, W7KGF

Some of the more expensive cigars come in aluminum humidors which, when eut down to size, make fine shields for small slug-tuned inductors. The removable cap for the case is drilled or punched at the center so that it may be fastened to the chassis along with the coil. A hole should be placed in the top of the shield so that the coil may be tuned after the shield is mounted in place.

- Ernest A. Coons, W1JLN

#### HOMEMADE WIRE STRIPPER

 $\mathbf{A}^{N}$  old hacksaw blade, two washers, a machine screw and a nut are the only parts needed for making the simple wire stripper shown in Fig. 1.

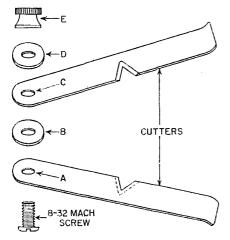


Fig. I — Sketch of the homemade wire stripper. The cutters are made from an old hacksaw blade. B and D are No. 8 flat washers. A, C and E are referred to in the text.

Length of the stripper cutters may suit individual taste — anything from half the length of a hacksaw blade down to one inch or so. A miniature modet with 1-inch cutters is a handy tool to carry in one's pocket.

The exploded sketch of the stripper shows the various components arranged in the order of assembly. The machine screw passes through A, B, C and D and is locked in place by E. The nut illustrated is a knurled terminal removed from a dead dry cell. In the final assembly the lead end of the machine screw is soldered to the top side of the locking nut.

The cutter members are prepared with the aid of a vise, a grinding wheel and a half-round file. The blade may be cut into sections of the desired length merely by clamping it in the vise and then bending. One edge of the file is used to cut the V-shaped cutting notches. The grinding wheel is used to remove the teeth, bevel the outside edges of the cutting slots and smooth off the open ends of the cutters. The holes at the ends of the cutters are the ones already found in the hacksaw blade. Any attempt to drill new holes with an ordinary drill will be most unsuccessful.

It is not necessary to round the ends of the cutters outward as shown. However, this finishing touch may be added by applying heat and then bending with the aid of the vise.

--- Billy E. Allen

# MODIFYING UNDERSIZE SURPLUS PHONE JACKS

UNFORTUNATELY, many of the inexpensive surplus phone jacks have too small a bore to accommodate a standard size phone plug. An easy way to convert these cheap but undersize jacks into useful equipment is to mount them firmly in an old chassis and then redrill the bore with a 14-inch drill. After this simple operation, behold, a standard jack!

-- Rev. Michael Windolph, W9NEL

# USE FOR DISCARDED VOLTAGE REGULATORS

AMATEURS should not overlook scrapped auto inductors. Each regulator has two or three inductors wound with No. 10, 12, or 14 wire which may be removed intact with a little care. Such coils may be put to good use in many ham applications. Parasitic suppression circuits and v.h.f. tanks are only two of the likely spots where these ready-made jobs will come in handy. — Otto Woolley,  $W \otimes SGG$ 



#### PLASTIC DUST COVERS FOR HAM USE

THE Seal-Sac Co. of Fall River, Mass., manufactures a plastic cover measuring 10 inches wide, 20 inches long and 12 inches high that makes an ideal dust cover for receivers and other pieces of ham gear. This particular model sells for approximately \$3.00 at the local department stores. The Seal-Sac brand appears to be of better quality than several other makes readily available.

-Harry O. Jones

#### SPARE TUBE STORAGE

TO PREVENT those embarrassing hours of silence due to tube failures, almost every ham, at one time or another, makes some attempt to keep spare tubes on hand; some even striving to have on hand, at all times, a tested spare for each socket. These attempts usually run afoul of storage and inventory problems, so that a tube failure still results in a mad scramble for a spare.

One happy solution to this problem is to store the tested spare tubes in racks, mounted on the




Fig. 2 — Racks for spare tubes, spare fuses, and indicator lights mounted on rear door of rack cabinet. Two tube pin straighteners are also permanently mounted here to insure availability.

back door of the rack cabinet, as shown in Fig. 2. The racks are cut from chassis bases 17 inches long and 3 inches deep, drilled for the requisite sockets, and then painted with crackle enamel to match the rack cabinet.

After sockets are inserted in the proper holes, the racks are mounted on the rack cabinet door at the approximate level of the chassis for which they hold the spare tubes, and the tubes are inserted. Small racks for spare indicator lamps and fuses are also mounted on the cabinet door, as are

July 1956

straighteners for tube pins, so that they are always available when needed.

By marking each socket with the designation of the tube which it should hold, inventory is a matter of seconds, as removal of a tube immediately exposes the number of the tube to put on the want list.

--- Ronald L. Ives

#### CORRUGATED CARDBOARD STORAGE RACK

**H**ERE is an idea which keeps resistors and capacitors from being lost. It also comes in very handy when doing construction work.

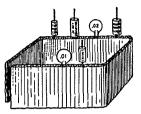


Fig. 3 - A handy storage rack for capacitors, resistors and other small components having pigtail leads.

The sketch, Fig. 3, is self-explanatory. A piece of corrugated cardboard is bent into a square with the corrugated edge up. The wire leads on the resistors and capacitors are then stuck into the corrugations to hold the parts in place.

– Bob Ellis

#### USING REYNOLDS "DO-IT-YOURSELF" ALUMINUM FOR SHIELDING

THE Reynolds do-it-yourself aluminum products are now available from many hardware stores. Most of the items are relatively inexpensive and some of them are ideally suited to ham-type shielding projects. Nice thing about shopping for the metal is that it is stored in "openfor-inspection" display racks — right where you can examine each piece or shape for its adaptability to a particular job. Here are three suggestions on how to use the material for shielding transmitters.

--- Ed.

One form of extruded aluminum comes in fiveand six-foot lengths. It is designed for those hardy souls who wish to construct their own storm sash. The strips have a groove nearly  $\frac{1}{4}$ -inch deep which is intended for holding glass in place. Strips of this metal can be used for holding flat shielding plates at such places as the rear of a cabinet, the top of a box, etc.

This type of strip may be fastened to three sides of an opening. A sheet of aluminum large enough to cover the opening is then inserted, slide-door fashion, into the grooves. METEX TVI-20-S electronic weatherstripping (see page 89, QST, September, 1953) can be sewed on the inside of the door (the side facing in toward the cabinet) at the unclamped end to prevent r.f. leakage. If the aluminum sheet is too thin to fit snugly inside the grooves, it is advisable to weatherstrip along all four sides of the door. Handles can be bolted in place to facilitate easy removal, and holes may be punched wherever ventilation is necessary.

- H. L. Kreh, W8TCH

The <sup>3</sup>/<sub>4</sub>-inch aluminum angle manufactured by Reynolds may be used as corner posts for shielded chassis enclosures. But what must throw many fellows is the problem of making neat corners without special tools and with all surfaces flush.

A solution to this problem is shown in Fig. 4. It is believed to be the simplest possible. Note

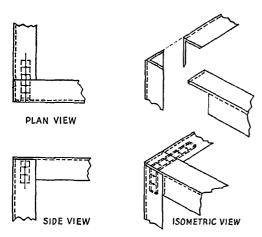


Fig. 4 — Sketches of the corner post described by W2RCP.

that only one cut is necessary other than a square end and that is just to cut away  $\frac{3}{4}$  inch of the vertical flange of the front-to-back member. A simple right angle strap underneath and suitable machine- or self-tapping screws complete the three-way joint.

--- F. Landsperger and Wendell P. Munro, W2HCP

Reynolds also offers an assortment of  $36 \times 36$ inch sheets to work with. Plain, patterned and perforated aluminum is available in this size. Although the material is quite thin, it is rugged enough for use as the flat surface of many shielded enclosures. The perforated stock is the most expensive, selling at a local hardware store for \$2.98 per sheet. Plain aluminum sheets are \$2.49 at the same store.

— Ер.

#### SIMPLE KEYING MONITOR

I THE KEYING circuit uses a low-voltage relay, and if you want a simple means of following your own fist, try hooking an ordinary buzzer in series with the line to the relay. The stunt has been used here at W4TP for about 15 years. The buzzer requires adjustment and the tone emitted, with 6 volts a.c. applied to the sounder, is a not unpleasing T6.

-Hugh W. Holt, W4TP

•1

Ι

51

h

1

υ

ł

1

1

1

٤

.

3ĺ

1

Й

t]

#### ANOTHER INEXPENSIVE WIRE STRIPPER

IN THE field of inexpensive ready-made wire strippers, the Mueller No. 27 test clip just about takes the cake. This clip — the sided mesh teeth job rated at 20 amperes — sells for 11 cents (mail-order house price) and does a swell job of removing insulation from hookup wire.

- Jack Nelson, W2FW

#### LIGHTNING PROTECTION ON PARALLEL-WIRE LINES

LIGHTNING PROTECTION at amateur stations of a grounding switch or a homemade needle gap of some kind. The first method doesn't offer any protection for those hardy operators who keep the station going during a thunderstorm, and the second method is often a jury rig that isn't too satisfactory. William R. Deal, associate League member in New Hampshire, suggests that the high-voltage protectors used on telephone lines might do the trick. He says that the Reliable 20HV and 30HV units (2000- and 3000-volt breakdown, respectively) can be purchased through telephone jobbers, and he gives the address of three such suppliers:

Telephone Repair and Supply Co., 1760 West Lunt Ave., Chicago 26, Ill.

Buckeye Telephone and Supply Co., 1250 Kinnear road, Columbus 21, Ohio

Suttle Equipment Co., Lawrenceville, Ill.

The unit shown in Fig. 5 (the 20HV) consists of three carbon electrodes mounted on a ceramic base. Leads from each electrode are



Fig. 5

brought out separately through neoprene bushings; the ground lead is 6 feet long and the others, which connect to the feedline, are 2 feet long. A mounting bracket and a protective aluminum housing are furnished with the units. Mr. Deal says the units were selling singly for a little over \$3.00 a year ago.

(Continued on page 146)

QST for



#### CONDUCTED BY EDWARD P. TILTON,\* WIHDQ

The MAGIC WORD in communications circles these days is "scatter." Results of research on the possibilities of this new medium for v.h.f. communication over long distances are now public knowledge, and there is no longer any doubt that we must revise all our estimates of the worth of frequencies above 30 Mc., in the light of recent demonstrations of scatter techniques. But what, outside of a major threat to our peace of mind, does scatter propagation hold for v.h.f. men?

Ionospheric and tropospheric scatter and their potential for the amateur were discussed by W2ALJ in March QST. If you have not already digested this first authoritative article on the subject, we recommend that you do so without delay. We're not going to repeat his information here, but we would like to talk a bit about practical results.

The aspect of scatter communication that appeals to the communications engineer is the very high degree of reliability it can deliver on circuits of 600 to 1300 miles or so. The scatter signal is always there; if you run enough power, and use big enough antennas and good enough receivers, you can achieve reliability running very close to 100 per cent. But such reliability is of little concern to us as hams. Much of our progress, in over half a century of hamming, has resulted from our willingness to use techniques that pay off only a small part of the time. Our highly-regarded lower bands offer nothing approaching round-the-clock reliability, and our most interesting frequencies afford long-distance communication only a few hours a day at their best. And they may be dead or nearly so for months at a time.

Their very uncertainty is what makes them exciting, for quite a few of us. Let's look at scatter from the same viewpoint — that of the opportunist who uses a medium when it can be made to work, for what it may be worth at a given moment.

We'll skip tropospheric scatter for the present. We have demonstrated that it can be used for communication over distances up to 400 miles or more, on any of our v.h.f. bands, if we use fairly high power, high-gain beams and low-noise receivers. To make the most of it we must use c.w., and we have to be content with weak signals, but we have plenty of proof that it will work within the practical framework of amateur radio.

Ionospheric scatter we've used hardly at all, but we should start! So long as we stay within the legal amateur power limit we're not likely to see anything in amateur v.h.f. work that will approach the reliability of the famous Cedar Rapids-to-Washington circuit that has been grinding out a communications-quality signal on 49.8 Mc. for more than five years now, but we can use scatter techniques over similar distances.

On 50 Mc., and to a limited extent on 144, ionospheric scatter offers the possibility of amateur v.h.f. communication over 600 to 1300 miles, without the need for waiting for any of the familiar DX phenomena. To make the grade on 144 Mc. involves a high degree of skill and coordination of effort at both ends of the path, for the signals come through mainly in short bursts. These are reflections from meteor trails. You can

50	A Are	Mc.
WØZJB48           WØZJB48           WØGLS48           WØGLS48           WSAJG48           W9ZHL48           W9QZH48           W9QZH48           W9QZH48           W9QZH48           W9DZM48           W1LL48           W9DZM48           W9DZM48           W9DZM48           W10CY46           W18 N45           W18 N45           W18 N45           W18 N41           W18 PC36           W22 MU47           W22 MU46           W22 MU41           W22 MU45           W22 WH35           W20 RA34           W30 QU46           W30 QU46           W30 QU46           W30 QU41           W30 QU41           W30 QU41      <	W4 MS.         40           W4 FNR.         39           W4 IUJ.         38           W4 RFR.         37           W4 BEN.         35           W4 KK.         31           W50 NS.         48           W5SFW.         47           W5GNQ.         46           W50 NS.         45           W5JLY.         43           W5ML.         44           W5ML.         41           W5FRC.         44           W5FY.         43           W5ML.         41           W5FRD.         43           W5FY.         44           W5FY.         41           W5FFAL.         41           W5FFAL.         41           W5FFAL.         41           W5FY.         26           W5EYF.         26           W5EYF.         26           W6CAN.         45           W6GAN.         45           W6GAN.         45           W6GAN.         46           W6GOF.         31           K6GOF.         31           K6GOF.         31           K6GOF	W80JM         43           W80JM         43           W81PD         42           W81PD         41           W92HB         41           W9QLV         48           W9QUV         48           W9QVP         47           W9R0M         47           W9QKM         47           W9QHH         41           W9R0M         47           W9R1H         41           W0NFH         41           W0NYF         47           W0NYF         44           W0URQ         44           W0URQ         40           W0TH         43           W0CNM         40           W0TWQ         41           W0CNM         40           W0FFU         37           W0FRU         37           W0CNM         43           W0CNM         44           W0CNM         35           W0FEU         37           W0FEU         37           W0FEU         32           VEALE         35           VEALE         35           VEALE         35

## July 1956

hear them at any time, if you know exactly where and when to listen for the station you're working with.

Normally they're of little value, though there is an eeric thrill to be had from listening to them pinging in at a rate of some 2 or 3 each minute. The time to bear down is during meteor showers, when bursts come often enough to overlap and produce considerable periods of readable c.w. Meteor showers are predictable in advance. The next one, and probably the best bet of the year, will peak toward the end of the second week in August.

A summary of early amateur work in this field, together with recommended methods for communicating by meteor reflections, can be found in this department in QST for October, 1954. This is the story of the work of W4HHK and W2UK, whose pioneering investigation of meteorscatter on 144 Me. won them the 1955 ARRL Mcrit Award. It was one of the outstanding amateur stories of recent years.

Some fine metcor-scatter work is now being done on the West Coast by W7LHL, Scattle, Wash., W6AJF, Sonoma, Calif., and W6NLZ, Long Beach. We reported the first Washington-California 2-meter QSO, by W7LHL and W6AJF, last month. Now comes the longer haul, about 1000 miles, between W7LHL and W6NLZ, first made on May 6th, at 0600 to 0725 PST. Precisely-timed transmissions and special meteorreporting techniques (see October, 1954, QST) brought this about. W6NLZ reports that W7LHL peaked at S7, and though frequent repeats were needed, he was able to copy all the essential information, despite 2 S-units of line noise. Meteor signals on 144 Mc. may not last for long at a time, but they certainly are not weak!

The possibilities of ionospheric scatter on 50 Mc. are just now beginning to show. W2ALJ predicted that scatter communication should work on 50 Mc., within the legal amateur power limit. Experience is proving him right. But what may surprise many v.h.f. men is that identifiable signals are being heard over an 850-mile path with the transmitter running as low as 75 watts input!

A year ago your conductor made a few deadband tests on 50 Mc. for W4HHK. Back came the report that the c.w. signal was easily identifiable, and audible perhaps 75 per cent of the time. This was with Handbook-style, 4-element arrays at both ends of the 1020-mile path, and about 350 watts power output at W1HDQ. Last fall we put up a stacked 3-over-3 array (1956 Handbook) and began making scatter tests each Saturday and Sunday morning. These have been heard and identified by W4GJO, Ft. Myers, Fla., W4IKK, Rome, Ga., W4LNG, Atlanta, W4OLO, Bristol, Tenn., W4RFR, Nashville, W4HHK, Collierville, and W9AAG, Woodhull, Ill. These stations range from 625 to 1200 miles distant, and their angular spread is more than 50 degrees.

Recently we've concluded each test transmission with a "CQ DX." This brought answers from W4IKK. You'd hardly call what followed a ragchew, but Bill's signal has been heard practically every time he has called, and several contacts of sorts have been made. The clincher: W41KK runs only 75 watts input to an 815 final! His antenna is a 3-over-3 similar to that at W1HDQ. The signal of W41KK has been identified also by W1ELP, Lexington, Mass., W1CLS, Weston, Mass., and W21DZ, Denville, N. J., that we know of. Scatter tests made each week end by W2FBZ, Montclair, N. J., have also netted heard reports from W41KK and others.

The signals received on these circuits are very different from those encountered over similar distances on 144 Mc. There are meteor bursts, of course, but there is also a faint background signal that is audible nearly all the time. Only W4IKK's peaks are readable at W1HDQ, but Bill copies quite a bit of what we send to him. Phrases like 'pse send 5 min for recording" "band seems normal here," "look for W2IDZ this freq," and the like are caught by him regularly, and he has made solid copy for up to 2 minutes at a time. A communications engineer wouldn't think much of what we hear from each other, but there's enough signal every try to make it real fun to attempt the exchange of useful information. With the legal limit of power, and some skill and cooperation at both ends, ionospheric scatter will work on 50 Mc. You're missing something if you don't try it, even if you're quite a few db. below the 1-kw. level!

A late report, just as we were sending this up to the printer: W7LHL sends word that W7FEG, Seattle, worked W6NDP, Fresno, via ionospheric scatter, May 20th, 21st and 22nd. W7FEG was able to hear the W6NDP signal at all times. W7LHL, using his 96-clement 2-meter array, was also able to hear the signal from W6NDP solidly, except when it was lost occasionally in high ignition noise peaks.

#### Here and There on the V.H.F. Bands

Though we're still only entering the new solar cycle, a phenomenal amount of intercontinental DX was worked this spring on 50 Mc. From latter March, through April, and even up to late May, as we write. South American contacts were made from all parts of the South. There were scattered reports of openings farther north as well. Here are specific dates and contacts not previously reported.

April 22nd: Many LUs worked from Southern California between 0730 and 1300 PST, reported by W6ABN. Earlymorning reception of LUs confirmed by W6UXN.

April 23rd: LU5CK worked and LU7DDH heard by W6UOV, San Mateo, 1031 to 1100 PST. April 25th: LU2EW worked by K5CYP, W5MJD and

April 25th: LU2EW worked by K5CYP, W5MJD and W5SFW, Amarillo, Texas, around 1300 CST. Two other LUs heard by W5SFW. LU8MA worked W5BXA. About this date (exact day unknown) W7BDB, Ely, Nev., is reported by W7QDJ as having worked PY2AA at 1715 MST.

April 28th: LU7AT and LU7DDG worked by W4GJO, Ft. Myers, Fla. Spanish-speaking stations and DX harmonics heard from 1449 to 1531 EST. WØCNM, Grand Junction, Colo., heard OA4, 1800 to 1900 MST, reported by WØFKY.

May 10th: KØCEB, St. Louis, Mo., worked XE1GX. May 13th: CO22X worked into St. Louis area. PY2CV

May 13th: CO2ZX worked into St. Louis area. PY2CV worked by KØCEB, reported by WØWEQ.

May 23rd: Details incomplete, but apparently widespread opening to South America from the Middle West. WØUSQ, Davenport, Iowa, worked LU9MA at 1930 CST. W9AFP, West Chicago, III., says that several W9s also worked him about 2000 CST. WØWKB heard LU9MA at 1930, but had antenna trouble and could not raise him. VE3ANY/W8, Livonia, Mich., also reports reception of South American signals at this time.

As was the case with every break to South America from the northern part of this country during the previous sunspot cycle, this May 23rd opening was associated with a pronounced aurora. In fact, the Midwestern stations were hearing aurora signals at the time that the South Americans were worked. W9AFP had worked WØORE in South Dakota via the aurora in the middle of the afternoon.

The night of the 24th brought a tremendous surge of aurora that had 50-Mc. signals boiling in all the way from Maine to Minnesota, many of them readable on voice. As this information is being compiled on May 25th, we have only personal observation to go on. No monitoring of the 144-Mc. band was possible at W1HDQ, due to 144-Mc. antenna trouble, but it is assumed that the 2-meter band was at least equally active.

The disturbance that broke May 23rd and was still going on as we write was a recurrence of a record outbreak on April 26th, which produced some of the strongest signals and the most southerly DX yet reported. That session started early in the evening of the 26th and carried over through the following morning. Before it was through, DX that was definitely auroral in character had been worked on 144 Mc. from North Carolina. Tennessee, Arkansas, and Mississippi. And possibly it is more than a coincidence that 2-metr DX reported as being tropospheric was worked from Texas and California, among other places, at the same time.

The aurora was visible at least as far south as Wilmington, N. C., where W4MDA saw it around 2145 EST and began checking the 2-meter band. He caught the end of the early peak, so stayed with it to see if it would come back after midnight. It did, with a vengeance, and Frank worked W3RUE, Pittsburgh, W2AZL and W2CXY in Northern New Jersey, and W8LOF, Piqua. Ohio.

W4HHK. Colliersville, Tenn., calls the April 26th-27th the best aurora in his v.h.f. experience. Paul heard his first DX at 2020 CST, and between then and 0140 the following morning, he worked W8SVI, W8PT (that's our old friend, W9PK), W2CXY, W2PAU, W2AMJ, W2AZL, W8DX and W4RUE. The contact with W2AMJ, Bergentield, N. J., is about 980 miles, one of the longest 2-meter surora hauls ever reported. The other W2s are only a few miles nearer. W5JTI, Jackson, Miss., nearly 200 miles directly to the south, was heard entirely by aurora reflection at times. Most signals peaked on a heading of 30 to 35 degrees east of north. True bearing to the W2s is 60 degrees east. The aurora signals of W4HHK were heard as far to the northeast as W1REZ, Fairfield, Conn., just over 1000 miles.

W2WFB, Ithaca. N. Y., logged 91 2-meter stations in 6 call areas and 17 states during the April 26th opening. W4BUZ, Greensboro, N. C., was his farthest-south contact, 500 miles.

During all the aurors turmoil there was a tropospheric opening from Texas to the north. This netted W5AJG and W5ABN, Dallas, and W5SWV, Dennison, a new state in WØFKM, Joplin, Mo. Is aurora associated with weather phenomena? Many of us have thought so for years. Coincidence: W6LSB, Hood, Calif, had a short period of the strongest signals he has ever heard from Southern California that same evening. He had just concluded a weak-signal c.w. contact with W6DNG compton. Calif., at 2230 PST, when he heard W6DNG pounding in S7. This lasted for 3 to 4 minutes, and then the signal faded back to its customary 339. W6DNG later reported that W6LSB's 90-watt phone had been S6, though normally they work only by the use of 500 watts on c.w. This is a 350-mile path over 8500-foot mountains.

April 26th netted a new state on 50 Mc. for W7ACD, who is back in business at the same old stand, Shelley, Idaho. Louie caught W7YDZ, Ogden. Utah, via aurora, having heard very short skip on 21 and 28 Mc. He was also heard by W7ILL, Big Piney, Wyoming. This spread from W1 to W7, with the southern limit as yet unknown, makes the April 26th-27th period worth a little late reporting. There has never been anything quite like it in v.h.f. annals heretofore.

Sporadic-E skip on 50-Mc. was frequent during May, and there were enough stations operating on 6 so that few openings went unnoticed. In many areas QRM was beginning to be a real problem. This will not be helped by everyone, low-powered and high, staying in the first megacycle of the band. K6PBW, Northridge, Cal., writes that there

#### 2-METER STANDINGS

	v.s			<b>U</b> . S	
	Area	Miles		Areas	Miles
W1FZJ 21	ព័	1120 910	W5FEK 8 W5VY 7	23	580 1200
W1REZ 21 W1RFU 19 W1RJQ 19 W1AJR. 17 W1ZY 17 W1UIZ 17 W1UIZ 17 W1BCN 16 W1KCS 16 W1AF0 15	6 7 6	1150			1200
WIHDO 19		1020	W6WSQ.5 W6NLZ.5 W6DNG.4	33	1280
W11ZY 17	6 6	810 750	W6WSQ.5 W6NLZ.5 W6DNG.4	2	1000 350
W1U12	5	680	W6ZL 3	2	1400
WIECN.16	5 5 5	650 600	W6AJF 3 W6BAZ 3	- 3	640 320
WIAFO. 15	- 5	810	W6ZL. 3 W6AJF 3 W6BAZ 3 W6MMU 3 W6ORS. 3	2	240
	5	520	W6ORS. 3 W6L8B. 2	10100010101010101	$\frac{200}{360}$
W2ORI. 26 W2NLY 23 W2BLY 23 W2AZL 21 W2DWJ 21 W2AMJ.20 K2CEH.19 W2UTH 19 W2UTH 19 W2WFB 19 W2WFB 19 W2CBB.19 W2CBB.19 K2IEJ.18 W2AOC.18	8	1000			
W2NLY 23 W2BLV 22	÷	1050	W7VMP. 6 W7LEE. 5 W7JU. 4	4	1280 1020
W2AZL 21	87776	1020	W7JU 4	2	353
W2DWJ .21	6	$720 \\ 960$	W7LHL 3 W7YZU 3 W7YZU 2	8299	1000 240
K2CEH 19	7	910	W7JUO. 2	$\tilde{2}$	140
W2UTH 19	67-1-666	880 650	10210 217 90	8	1200
W2WFB 19	B	900	W8RMH.25	588	800 750
W2CBB. 19	6	740 745	W8WXV.28 W8RMH.25 W8LPD.25 W8DX.24 W8SRW.23	- 8	750 720
W2AOC. 18	6	660	WSSRW 23	- 2	850
W2KIR 18	6		W8SVI22	- 8	$\frac{725}{710}$
W2RXG 17 K21XJ 17	66	675 925	W8JWV22 W8BAX21	8	685
K21EJ., 18 W2AOC, 18 W2KIR., 18 W2RXG, 17 K21XJ., 17 W2PAU, 16 W2PCQ, 16 W2LHI, 16	6	740	W8WRN.20	\$1-\$\$\$\$\$t-t-t-	670
W2PCQ18 W2LHI 16	$\frac{6}{5}$	650 550	W8EP 18 W8ZCV 17	4	800
			W8LPD25 W8DX24 W8SRW.23 W8SVI22 W8JWY.22 W8BAX.21 W8WRN.20 W8EP18 W8ZCV.17 W8RWW17 W8RWW17	7	970 630
W3BGT28	- S	740 950		6	610
W3KCA21	7		W9KLR26	8	850 760
W3GKP. 21	57	800 740	W9ZHL25	8	760
W3BGT28 W3RUE25 W3KCA21 W3GKP21 W3KWL.19 W3NKM.19 W31BH19 W31BH19 W3FDF18 W3FPH18 W3FPH18	00767076777	860	W9EHX 24	7	820 725 850
W31BH19	7	650 720 750	W9FVJ . 23	2	850 1000
W3BNC. 18	- 2	750	W9GAB23	7	850
W3FPH. 18	7	720	W9WOK .22	8	860 750
	•		W9KLR26 W9ZHL25 W9EQC.24 W9EHX.24 W9EHX.24 W9BPV.23 W9BPV.23 W9BPV.23 W9BVCK.22 W9UCH.92 W9UCH.92 W9UCH.92 W9UCF.21 W9KPS.21 W9KPS.11	887877887776	250 960
W4HHK, 29 W4AO, 23 W4MKJ 20	2	$\frac{1280}{950}$	W9UED 22 W9KPS 21 W9MUD 19 W9REM 19 W9LF 19 W9ALU 18	7	660
W4AO	21-2	950 725	W9M0D.19 W9REM.19	6	640
W4JCJ19	6 7 6	660	1001 12 10	ĝ	
W40LK 18	6	830 720 600	W9ALU18 W9JGA18 W9MBI16	67677	800 720
W4UMF.18	ĝ	600	W9MBI16	Ž	660
W4VLA	- 4	825 1000	W911Y15 W91EE15 W9DSP15 W9DDG.16	6	560 780
W4HJQ 15	Ż	650	W9DSP. 15	Ē	760
W4CLY.15 W4ZBU 14	5	720 800		6	700
W4M761 500 W4J7CV18 W4J7EV18 W4OLK .18 W4OLK .18 W4UMF .18 W4VIA .17 W4TLV16 W4HJQ .15 W4TLV .16 W4HJQ .15 W4ZEU .14 W4WCB .14 W4WCB .14 W4WCB .14 W4WCB .13 W4SOP .13 W4SOP .13	6777555576	740 720	WØEM827 WØGUD.25 WØIHD25 WØUOP18 WØONQ17	8	1175
W4TCR.14	57	720 650	WOGUD .25	8776	1065 870
W4IKZ 13	6	720	WOUOP18	6	
W4SOP 13	5	680 650	W000P18 W00NQ17 W01NI16 W00AC14 W0TJF13	65	1000 830
W4CPZ 12 W4UDQ 11 W4MDA 11	5 5 5	850	WOAC14	5	725
W4MDÅ.11	5	680	WØTJF13	4	
W5RCI	2	925	VE3DIR.26	8	915
W5RC121 W5JT119 W5HEH.15 W5AJG14	77755553	1000 830	VE3DIR.26 VE3ATB.24 VE3DER.16	877	910 820
W5AJG, 14	5	1280	VE3BON.15	Ż	820 790
W5ABN. 12 W50NL 10	55	780 1400	VE3BPB.13 VE2AOK 12	6 5	715 550
W5VW10	5	1180	VE3AQG.11	7	800
W5ALH, 15 W5AJG, 14 W5ABN, 12 W5QNL, 10 W5VW, 10 W5SWV, 10 W5SWV, 10 W5MW 9	3	600 570	VE3DER, 16 VE3BQN, 15 VE3BPB, 13 VE2AOK, 12 VE3AQG, 11 VE1QY, 11 VE1QY, 11	+	900 365
W5ML 9	ż	700			000


are upwards of 250 active 6-meter stations in Southern California alone, but most of the activity is below 51 Mc. Reception of DX at the low end is getting difficult, but most of the operators stick there.


This is not as senseless as it might seem, as the territory above 52 Mc. is full of TV birdies. Avoiding Channel 2 trouble is much easier at the low end, too. 52 to 54 Mc. takes on the aspect of a "guard band" for TV — and in amateur lands it probably causes less grief to TV owners than would its use by any other service.

In less densely populated areas (by v.h.f. men, at least) piling up on one frequency is advantageous. W4TKL, Huntsville, Ala., says that getting everyone in the state on 145.35 Me. has paid off in increased a-tivity everywhere. This works well in emergencies, too. Tornado traitic from and to the Birmingham disaster area was handled efficiently on the 145.35-Me. channel.

W4TKE. Gainesville, says that activity is developing well throughout Florida, but stations above 145 Mc. have trouble getting attention when the band is open. He

(Continued on page 142)





Coaxial relay made by W1QVF. Cylindrical portions are standard plumber's fittings. Home-made coaxial relay partially disassembled at the right shows how the movable arm is operated by a surplus relay, through a driving rod of polystyrene.

# Home-Made Coaxial Relay

Some fellows just like to make their own gadgets. To them, making something out of parts intended for other purposes is as much a part of ham radio as talking on the air. Such a ham is W1QVF, and the device shown in the accompanying photograph is typical of his brain children: a coaxial relay made entirely of readily available parts. Its cost was a fraction of that asked for a commercial equivalent. How about time? Well, that's part of the game!

The principal components are two standard plumber's fittings, three coaxial connectors and a surplus relay. Some spare relay contacts, a bit of spring bronze or berrylium copper, pieces of copper or brass rod, a short length of polystyrene rod and some assorted small pieces of aluminum complete the parts list.

The photographs tell the story. The plumbing parts are a 'I fitting and a coupler used for copper pipe work. They require no machine work for this application. The fixed contacts of the relay are two screws of suitable length, with their heads filed flat, soldered to the center conductors of the coaxial fittings. If spare relay contacts are available, they can be soldered to the screw heads to provide a more durable contact surface, but the screw heads will do, if need be.

The movable arm is a stiff rod fitted with relay contacts. The end of this rod may be seen projecting from the barrel of the relay in the dissembled view. It passes through a hole in a polystyrene rod, which is actuated by the relay mechanism. The inner end of the movable arm is slotted to take a short length of spring bronze, which is soldered to it. The other end of the spring is soldered to the inner conductor of the coaxial fitting at the antenna end of the relay.


If you're the gadgeteer type, this is more than enough information to enable you to duplicate Tom's relay assembly, though if you run true to form you'll have thought of some modifications of your own, by now. If you're not, no amount of detail would convince you that an operation of this kind is preferable to spending ten dollars for a relay of the manufactured variety.

-E.P.T.

## **New Apparatus**

Experimenters will be interested in a series of test clips that have recently been made available. The basic clip is furnished in a number of different mountings: threaded stud, banana plug, threaded stud with insulating washers, and pin plug. It is also available with a plug-in adapter consisting of two banana plugs spaced ¾ inch.

These clips stand  $1\frac{1}{3}$  inches high above the arch of the spring, and a novel feature is the fact that the spring pressure can be increased by turning the hexagonal head adjacent to the bow of the spring. The Scries 2 Test Clips are sold only in assortments of 19 picces by the North Hills Electric Co., 203–18 35th Ave., Bayside 61, N. Y.



#### WWV-WWVH SCHEDULES

For the benefit of amateurs and other interested maintains a service of technical radio broadcasts over WWV, Beltsville, Md., and WWVH, Maui, Territory of Hawaii.

The services from WWV include (1) standard radio frequencies of 2.5, 5, 10, 15, 20 and 25 Mc., (2) time announcements at 5-minute intervals by voice and International Morse code, (3) standard time intervals of 1 second, and 1, 3 and 5 minutes, (4) standard audio frequencies of 440 cycles (the standard musical pitch A above middle C) and 600 cycles, (5) radio propagation disturbance warnings by International Morse code consisting of the letters W, U or N, together with digits from 1 through 9, indicating present North Atlantic path conditions and conditions to be anticipated. (See ARRL Handbook for details on interpretation of forecast symbols.)

The audio frequencies are interrupted at precisely two minutes before the hour and are resumed precisely on the hour and each five minutes thereafter. Code announcements are in GCT using the 24-hour system beginning with 0000 at midnight; voice announcements are in EST. The audio frequencies are transmitted alternately: The 600-cycle tone starts precisely on the hour and every 10 minutes thereafter, continuing for 3 minutes: the 440-cycle tone starts precisely five minutes after the hour and every 10 minutes thereafter, continuing for 3 minutes. The fourth minute of each 5-minute period is silent, and voice announcements are made during the fifth minute. Each carrier is modulated by a pulse, heard as a faint clock-like tick; the pulse at the beginning of the last second of each minute is omitted.

# Strays 🕉

W6NOB thinks that many California hams may now accidentally get their calls on their new automobile license plates. All 1956 California registrations bear three letters and three digits, so that a "call combination" is not too remote a possibility.

W1SSZ reports that he recently held a very pleasant QSO with W8GIN, of Weston, West Virginia, on 40 c.w. He now thinks this was a pretty potent contact as a couple of days later, when he next went on the air, the hangover produced a QSO with W8HIC, in Huntington, West Virginia. No beer can antennas were used in any of the contacts, however.

K4CHK reports that a Louisville, Kentucky, broadcasting station begins one of its newscasts with the following in Morse Code: "QST QST QST, STANDBY." K4CHK comments that this emphatically attests to the popularity of hams. (It probably also proves that some good ham works at the b.c. station.)

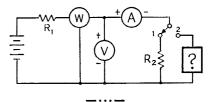
## July 1956



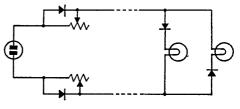
Mr. Burns Hansen, W7UKB of Salt Lake City, submits this puzzler for those who solved the May Quiz in a few minutes and for any others who are interested in this sort of thing.

The circuit is shown below. In position t of the switch, the d.c. wattmeter, voltmeter and animeter show certain values. In position 2 the voltmeter and ammeter show their same values, but the wattmeter indicates a negligible amount of power. Problem: What's in the box marked with a question mark, and what is the ratio of  $R_1$  to  $R_2$ ? (Hint: The box contains real, not theoretical, components.)

The genius rating on this one is  $9\frac{1}{2}$  minutes.



LCDR William A. Baker of Lakehurst, N. J., solved the Quist Quiz in the May issue, and built a model with an interesting variation. Instead of using the two switches, he substituted two rheostats. As a consequence, the brilliance of either lamp can be controlled independently, to add further to the mystery. The circuit is shown below. Six-watt 117-volt lamps, 75-ma. rectifiers and 5000-ohm 6-watt rheostats were used.



#### FEEDBACK

Ouch! In W10LP's article "Procuring Funds for RACES Gear" in June QST, mention was made of a tax rate of 40¢ per thousand dollars (p. 55, left-hand column). Many readers have expressed the fervent wish that *their* tax rate could be this low. Actually, of course, it should have read "forty dollars per thousand."

#### **ARE YOU LICENSED?**

• When joining the League or renewing your membership, it is important that you show whether you have an amateur license, either station or operator Please state your call and/or the class of operator license held, that we may verify your classification.

#### A.R.R.L. OSL BUREAU

The function of the ARRL OSL Bureau system is to facilitate delivery to amateurs in the United States, its possessions, and Canada of those OSL cards which arrive from amateur stations in other parts of the world. Its operation is made possible by volunteer managers in each W, K and VE call area. All you have to do is send your QSL manager (see list below) a stamped-self-addressed envelope about  $4\frac{1}{4}$  by  $9\frac{1}{2}$  inches in size, with your name and address in the usual place on the front of the envelope and your call printed in capital letters in the upper left-hand corner.

- W1. K1-D. W. Waterman, W1IPQ, 99 Flat Rock Rd., Easton, Conn.
- W2, K2-E. F. Huberman, W2JIL, Box 746, GPO, Brooklyn 1, New York. W3, K3 - Jesse Bieberman, W3KT, P.O. Box 400, Bala-
- Cynwyd, Penna. W4, K4 - Thomas M. Moss, W4HYW, Box 644, Municipal
- Airport Branch. Atlanta, Ga. W5, K5-Robert Stark, W5OLG, P.O. Box 261, Grape-
- vine, Texas. W6, K6 - Horace R. Greer, W6TI, 414 Fairmount St.,
- Oakland, Calif. W7. K7 - Mary Ann Tatro, W7FWR, 513 N. Central,
- Olympia, Wash. W8, K8 - Walter E. Musgrave, W8NGW, 1294 E. 188th
- St., Cleveland 10, Ohio. W9, K9 - John F. Schneider, W9CFT, 311 W. Ross Ave., Wausau, Wisc,
- WØ, KØ Alva A. Smith, WØDMA, 238 East Main St., Caledonia, Minn.
- VE1 --- L. J. Fader, VE1FQ, 125 Henry St., Halifax, N. S. VE2 - Harry J. Mabson, VE2APH, 122 Regent Ave.,
- Beaconsfield West, Que. VE3 - Leslie A. Whetham, VE3QE, 32 Sylvia Crescent,
- Hamilton, Ont. VE4 - Len Cuff, VE4LC, 286 Rutland St., St. James, Man.
- VE5 Fred Ward, VE5OP, 899 Connaught Ave., Moose
- Jaw, Sask.
- VE6- W. R. Savage, VE6EO, 883 10th St. N., North Lethbridge, Alta.
- VE7 H. R. Hough, VE7HR, 2316 Trent St., Victoria, B, C.
- VE8 W. L. Geary, VE8AW, Box 534, Whitehorse, Y. T. VO-Ernest Ash, VOIA, P.O. Box 8, St. John's, Newfoundland.
- KP4 E. W. Mayer, KP4KD, 1061, San Juan, P. R.
- KH6 Andy H. Fuchikami, KH6BA, 2543 Namanu Dr. Honolulu, T. H. KL7 – Box 73, Douglas, Alaska.
- KZ5 Catherine Howe, KZ5KA, Box 407, Balboa, C. Z.

## Strays 🐒

WN1HUR has recently been the subject of a considerable amount of conversation around the QST offices. First of all, he is the man at the Rumford Press in Concord, N. H., who handles the QST account, makes sure it gets printed on time, etc. Secondly, until recently he had never worked a station outside the borders of the U.S. So what happens? One noontime he goes home, calls CQ on 15 meters, and raises MP4KAC in Kuwait for his very first piece of DX! But when he told us about it, he had to confess that he didn't raise a G that he had heard the same noon!





Aha! Here we see W1DX (left) looking enviously at the 50 kw. final of a TV transmitter at the GE plant. While on a speaking trip to Syracuse, Goodman was given the grand tour of Electronics Park by C. G. Lloyd, manager of broadcast equipment engineering, and W2KUD, advertising and sales promotion manager.



A new French movie, soon to be released in the U.S. under the title, "Race for Life," is based on an incident in which hams secured a drug for the crew of a French trawler stricken with food poisoning. Here, in a scene from the movie, is an actor playing the part of F8YT. who was instrumental in getting the drug to the trawler. The script was written by Clouzot, author of the famous thriller "Diabolique," and is directed by the equally famous Frenchman, Cristian Jaque. (Courtesy of F9MH)

## 🔆 Strays 🐒

Can anyone challenge W8JMY as being the youngest to obtain an Extra Class License? His was dated just five days after his 15th birthday.

#### You'd better double-check the size of your QSL cards, as it appears that the postoffice is now cracking down on oversized cards. If cards exceed a size of $3\frac{9}{16}$ by $5\frac{9}{16}$ inches, they must be charged with 3¢ postage at the letter rate. Our thanks to W1AVS for calling our attention to the Postal Bulletin of May 3, 1956.

# Saving a Life

Back Pressure—Arm Lift Method of Artificial Respiration

• Safety is a prerequisite for us all but accidents do occur, and then proper knowledge of first aid is a real asset. The American Red Cross, in advocating use of the system of artificial respiration described herewith, suggests that instruction in this art is an excellent project for radio clubs, so that their membership would become better acquainted with the mechanics of this system.

#### How To Do It

a) Position of the subject: Place the subject in the face-down, prone position. Bend his elbows and place the hands one upon the other. Turn his face to one side, placing the cheek upon the hands.

b) Position of the operator: (Fig. 1). Kneel on either the right or left knee at the head of the subject, facing him. Place the knee at the side of the subject's head, close to the forearm. Place the opposite foot near the elbow. If it is more comfortable, kneel on both knees, one on either side of the subject's head. Place your hands upon the flat of the subject's back in such a way that the heels lie just below a line running between the armpits. With the tips of the thumbs just touching, spread the fingers downward and outward.

c) Compression Phase: (Fig. 2). Rock forward until the arms are approximately vertical and allow the weight of the upper part of your body to exert slow, steady, even pressure downward upon the hands. This forces air out of the lungs. Your elbows should be kept straight and the pressure exerted almost directly on the back.

d) Expansion Phase: (Fig. 3). Release the pressure, avoiding a final thrust, and commence to rock slowly backward. Place your hands upon the subject's arms just above his elbows, and draw his arms upward and toward you. Apply just enough lift to feel resistance and tension at the subject's shoulders. Do not bend your elbows, and as you rock backward the subject's arms will be drawn toward you. Then drop the arms to the ground. This completes the full cycle. The arm lift expands the chest by pulling on the chest muscles, arching the back, and relieving the weight on the chest.

The cycle should be repeated 12 times per minute at a steady uniform rate. The compression and expansion phases should occupy about equal time, the release periods being of minimum duration.

(Continued on page 140) .



Fig. 1 -- Position of the operator



Fig. 2 --- Compression phase



Fig. 3 — Position for expansion phase



#### 160-METER CHANGES

The Coast Guard is in the process of reorganizing the Loran System of radionavigation to provide coverage to new areas, and increase the effectiveness of the system. In order to make the change smoothly and without hazard to the safety of life, it has become necessary to change amateur privileges in the 160-meter band in some respects. The new rules are actually temporary, and it is expected that they will be in force about a year, after which allocations in 160 meters should return to the normal postwar pattern.

Though the rules are effective July 9, FCC requests amateur compliance immediately on a voluntary basis, because of the safety aspects; operations under the new setup in this country started May 1.

Briefly, no operation in the 1.8-Mc. band is now permitted to amateurs in 'Texas (east of 99° W and south of 32° N), Louisiana, Mississippi, Alabama, Georgia, Florida, Puerto Rico, Virgin Islands, Alaska, Guam, and other territories and possessions where operation was not previously permitted in the band. In the following states, there is a power restriction of 200 watts daytime, and 50 watts night: Oklahoma, Kansas, Missouri, Arkansas, Illinois, Indiana, Kentucky, Tennessee, Ohio, West Virginia, Virginia, North Carolina, South Carolina, and Texas (west of 99° W or north of 32° N). Other areas have no change in their allocations or privileges.

The Coast Guard authorities have kept the alterations to an absolute minimum consistent with safety of the ships and aircraft using the Loran System (which, of course, has absolute priority in the 1.8–2.0 Mc. band).

The official text of the FCC action follows:

#### Before the FEDERAL COMMUNICATIONS COMMISSION Washington 25, D. C.

In the Matter of

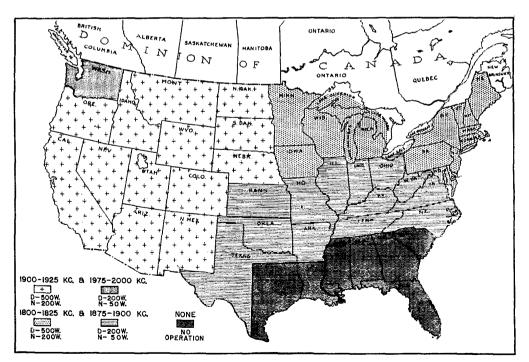
Amendment of Parts 2 and 12 of the Commission's Rules to modify the areas of permissible sharing between the Amateur Service and Loran stations in the band 1800-2000 kc.

#### ORDER

1. At a session of the Federal Communications Commission, held at its offices in Washington, D. C. on the 16th day of May, 1956;

2. The Commission having under consideration its proposal in the above entitled matter; and

3. IT APPEARING, that footnote NG23 to the table of frequency allocations contained in Section 2.104(a)(5)



The 160 × Band Under the New Rules.

of the Commission's Rules and that Section 12.111(a) of the Commission's Rules stipulate that the Amateur Service may use certain portions of the band 1800-2000 kc in certain areas in accordance with the following conditions (among others):

- (1) The use of these frequencies by the amateur service shall not be a bar to the expansion of the radionavigation (Loran) service;
- (2) The amateur service shall not cause harmful interference to the radionavigation (Loran) service; and
- (3) The provisions of this footnote and section shall be considered as temporary in the sense that they shall remain subject to cancellation or revision, in whole or in part, by order of the Commission without hearing whenever the Commission shall deem such cancellation or revision to be necessary or desirable in the light of the priority within this band of the Loran system of radionavigation; and

4. IT FURTHER APPEARING, That as a means of preventing harmful interference from being caused to the maritime mobile use of 2009 kc ou the west coast of Florida, and to permit the orderly expansion of Loran service in the West Indies/Caribbean area, the carrier frequency of the Gulf of Mexico Loran Chain was changed from 1950 kc to 1850 kc on May 1, 1956; and

5. IT FURTHER APPEARING, That the West Indies Loran Chain scheduled for operation later this year will also operate on 1850 kc; and

6. IT FURTHER APPEARING, That the east coast Loran chain will then be operating on 1950 kc, and the west coast, West Indies, and Gulf of Mexico Loran Chains will then be operating on 1850; and

7. IT FURTHER APPEARING, That the existing frequency sharing arrangement between the amateur service and Loran as set forth in footnote NG23 and Section 12.111(a) no longer provides the protection from interference required by a navigational aid; and

8. IT FURTHER APPEARING, That the continued use of frequencies by the amateur service in accordance with the aforementioned existing sharing arrangement may constitute a hazard to the safety of life and property through interference to the Loran system of radionavigation; and

9. IT FURTHER APPEARING, Therefore, that pursuant to the provisions of Section 4(a) of the Administrative Procedure Act, the issuance of a Notice of Proposed Rule Making in this matter, prior to an Order effecting the necessary rule changes would be contrary to the public interest; and

10. IT FURTHER APPEARING. That the public interest, convenience, and necessity will be served by the amendments herein ordered, the authority for which is contained in Section 303(c), (f), (h) and (r) of the Communications Act of 1934, as amended;

11. 1T IS ORDERED, That effective July 9, 1956, Parts 2 and 12 of the Commission's Rules are amended as set forth in the Appendices hereto: Provided however that,

#### EXAMINATION SCHEDULE

The Federal Communications Commission will give Extra and General Class amateur examinations during the second half of 1956 on the following schedule. Remember this list when you need to know when and where examinations will occur. Where exact dates or places are not shown below, information may be obtained, as the date approaches, from the Engineer-in-Charge of the district. Even stated dates are tentative and should be verified from the Engineer as the date approaches. No examinations are given on legal holidays. All examinations begin promptly at 9 A.M. except as noted.

Albuquerque, N. M.: October 6.

Amarillo, Texas: September 12.

Anchorage, Alaska, 53 Federal Bldg.: By appointment. Atlanta, Georgia, 718 Atlanta National Building, 50 White-

hall St. S. W.: Tuesday and Friday at 8:30 A.M.

inasmuch as the safety of life and property at sea is involved in this matter and the Gulf Loran Chain is already in operation on 1850 kc, all amateurs are requested to comply with this Order on a voluntary basis immediately upon receipt of the information contained herein.

FEDERAL COMMUNICATIONS COMMISSION

MARY JANE MORRIS Secretary

Attachments: Appendices 1 and 2 Released: May 17, 1956

NOTE: Rules changes herein will be included in Amendments 2-21 and 12-19.

#### APPENDIX 2

The table associated with Section 12.111(a) (4) of the Commission's Rules is amended to read as follows:

Агеа	Authorized hands, kc		nput power vatts
		Day	Night
Minnesota, Iowa, Wisconsin, Michigan, Pennsylvania, Mary- land, Delaware, and states to the north of these including the District of Columbia	1800-1825 1875-1900	500	200
North Dakota, South Dakota, Nebraska, Colorado, New Mex- ico, and states to the west of these states (except State of Washington)	1900-1925 1975 <b>-2</b> 000	500	200
State of Washington	1900-1925 1975-2000	200	50
Oklahoma, Kansas, Missouri, Arkansas, Illimois, Indiana, Kentucky, Tennessee, Ohio, West Virginia, North Carolina, South Carolina, Texas (West of 99° W or North of 32° N)	1800-1825 1875-1900	200	50
Hawaiian Islands	1900-1925 1975-2000	500	200
Texas (East of 99° W and South of 32° N), Louisiana, Missis- sippi, Alabama, Georgia, Flor- ida, Puerto Rico, Virgin Is- lands, Alaska, Guam, and other Territories and Possessions of the U. S. not listed above.	None	No Operation	No Operation

- Baltimore, Md., 400 McCawley Bldg.: Monday through Friday. When code test required, between 8:30 A.M. and 9:30 A.M.
- Beaumont, Texas, 329 P. O. Bldg.: By appointment.

Birmingham, Ala.: September 6, December 5.

Boise, Idaho: Sometime in October.

- Boston, Mass., 1600 Customhouse: Wednesday through Friday 9:00 A.M. to 10 A.M.
- Buffalo, N. Y., 328 P. O. Bldg.; Thursday.
- Butte, Mont.: Sometime in September.

Charleston, W. Va.: Sometime in September and December.

- Chicago, Ill., 826 U.S. Courthouse: Friday.
- Cincinnati, Ohio: Sometime in August and November.
- Cleveland, Ohio: Sometime in September and December.
- Columbus, Ohio: Sometime in July and October.
- Corpus Christi, Texas: September 6, December 6,
- Dallas, Texas, 500 U. S. Terminal Annex Bldg.; Tuesday.
- Davenport, Iowa: Sometime in July and October.
- Denver, Colo., 521 New Customhouse: 1st and 2nd Thursdays, 8 A.M.
- Des Moines, Iowa: Sometime in July and October.

Detroit, Mich., 1029 Federal Bldg.: Wednesday and Friday.

- Fort Wayne, Ind.: Sometime in August and November. Fresno, Calif.: September 14, December 14.
- Grand Rapids, Mich.: Sometime in July and October.
- Hartford, Conn.: September 12.
- Hilo, T. H.: October 8.
- Honolulu, T. H., 502 Federal Bldg.: Monday through Friday.
- Houston, Texas, 324 U. S. Appraisers Bldg.: Tuesday and Friday.
- Indianapolis, Ind.: Sometime in August and November.
- Jackson, Miss.: September 12, December 5, 12:30 P.M.
- Jacksonville, Fla.: October 13.
- Jamestown, N. D., October 10.
- Juneau, Alaska, 6 Shattuck Bldg.: By appointment.
- Kansas City, Mo., 3100 Federal Office Bldg.: Friday. 8:30 A.M.
- Knoxville, Tenn.: September 19, December 19.
- Lihue, T. H.: October 17.
- Little Rock, Ark.: August 15, November 1, 12:30 P.M.
- Los Angeles, Calif., 539 U. S. Post Office and Courthouse: Wednesday, 9 A.M. and 1 P.M.
- Louisville, Kentucky: Sometime in November.
- Memphis, Tenn.: July 12, October 11.
- Miami, Fla., 312 Federal Bldg.: Thursday.
- Milwaukee, Wisconsin: Sometime in July and October. Mobile, Ala., 419 U. S. Courthouse and Customhouse:
- Wednesday, by appointment.
- Nashville, Tenn.: August 1, November 1.
- New Orleans, La., 608 Federal Office Building, 600 South St.: Monday through Wednesday, code tests at 8:30 A.M. and 1 P.M.
- New York, N. Y., 748 Federal Bldg., 641 Washington St.: Monday through Friday.
- Norfolk, Va., 402 Federal Bldg.: Monday through Friday except Friday only when code test required.
- Oklahoma City, Okla.: July 17, October 16.
- Omaha, Nebr.: Sometime in July and October.
- Philadelphia, Pa., 1005 New U. S. Customhouse: Monday through Friday, 8:30 A.M. to 2 P.M.
- Phoenix, Ariz.: Sometime in July and October.
- Pittsburgh, Pa.: Sometime in August and November.
- Portland, Maine: October 9.
- Portland, Ore., 507 U. S. Courthouse: Friday, 8:30 A.M. for 20- and 13-w.p.m. code tests.
- Roanoke, Va.: October 6.
- St. Louis, Mo.: Sometime in August and November.
- St. Paul. Minn., 208 Federal Courts Bldg.: Friday, 8:45 A.M.
- Salt Lake City, Utah: September 15, December 15.
- San Antonio, Texas: August 9, November 8.
- San Diego, Calif., 15-C U. S. Customhouse: By appointment.
- San Francisco, Calif., 323-A Customhouse: Friday.
- San Juan, P. R., 323 Federal Bldg.: Thursday, and Monday through Friday at 8 A.M. if no code test required. Savannah, Ga., 214 P. O. Bldg.: By appointment.
- Schenectady. N. Y.: September 12-13, December 5-6, 9 A.M. and 1 P.M.
- Seattle, Wash., 802 Federal Office Bldg.: Friday.
- Sioux Falls, S. D.: September 12, December 12, 10 A.M.
- Spokane, Wash.: Sometime in September.
- Syracuse, N. Y.: Sometime in July and October.
- Tallahassee, Fla.: July 14.
- Tampa, Fla., 410 P. O. Bldg.: By appointment.
- Tulsa, Okla.: August 14, November 27.
- Tucson, Ariz.: Sometime in October.
- Wailuku, T. H.: October 12.
- Washington, D. C., 104 Briggs Bldg., 22 and E Sts., N. W.: Monday through Friday, 8:30 A.M. to 5 P.M.
- Wichita, Kansas: Sometime in September.
- Williamsport, Penna.: Sometime in September and December.
- Wilmington, N. C.: December 1.
- Winston-Salem, N. C.: August 4, November 3.

NOTE: Only General Class and Amateur Extra Class license examinations are given at FCC offices and examining points listed above. All examinations for Novice, Technician and Conditional Class licenses are conducted by volunteer supervisors.

#### MINUTES OF 1956 SPECIAL MEETING OF THE BOARD OF DIRECTORS

#### THE AMERICAN RADIO RELAY LEAGUE, INC.

#### May 11-12, 1956

1) Pursuant to due notice, the Board of Directors of The American Radio Relay League, Inc., met in special session at the Statler Hotel, Hartford, Conn., on May 11, 1956. The meeting was called to order at 9:33 A.M. EDST, with President Goodwin L. Dosland in the Chair and the following directors present:

P. Lanier Anderson, Jr., Roanoke Division James P. Born, Jr., Southeastern Division

- John H. Brabb, Great Lakes Division
- Victor Canfield, Delta Division
- George V. Cooke, Jr., Hudson Division
- Robert E. Cowan, West Gulf Division
- Gilbert L. Crossley, Atlantic Division R. W. Denniston, Midwest Division
- Harry M. Engwicht, Pacific Division
- Alfred M. Gowan, Dakota Division
- Walter R. Joos, Southwestern Division
- Claude M. Maer, Jr., Rocky Mountain Division
- Harry M. Matthews. Central Division
- Philip S. Rand, New England Division
- Alex Reid, Canadian Division R. Rex Roberts, Northwestern Division

Also in attendance as members of the Board, without vote, were Wayland M. Groves, First Vice-President; F. E. Handy, Vice-President; Percy C. Noble, Vice-President; A. L. Budlong, General Manager. Also in attendance, at the invitation of the Board as a non-participating observer, was Atlantic Division Vice-Director Charles O. Badgett. There were also present Treasurer David H. Houghton, Technical Director George Grammer, Assistant General Manager John Huntoon, Assistant Secretary Lee Aurick, General Counsel Paul M. Segal and Quayle B. Smith of his office.

2) On motion of Mr. Born, unanimously VOTED that the minutes of the 1955 special meeting of the Board of Directors are approved in the form in which they were issued by the Secretary.

3) On motion of Mr. Rand, unanimously VOTED that the minutes of the 1956 annual meeting of the Board of Directors are approved in the form in which they were issued by the Secretary.

4) On motion of Mr. Reid, unanimously VOTED that the annual reports of the officers to the Board of Directors are accepted and the same placed on file.

5) Without objection, ORDERED that the reports of the Finance Committee and Membership & Publications Committee be deferred for consideration later in the meeting. Mr. Brabb, as Chairman of the Planning Committee, stated that no matters had been referred to his Committee and it would, therefore, have no report at this meeting. Mr. Reid, as Chairman of the Merit Award Committee, announced that the 1955 award was to be made jointly to Paul M. Wilson, W4HHK, and Ralph E. Thomas, W2UK.

6) On motion of Mr. Gowan, unanimously VOTED that the annual reports of the directors to the Board of Directors are accepted and the same placed on file.

7) At this point, supplementary oral reports were rendered by the officers of the League.

8) Moved, by Mr. Roberts, to request of the Federal Communications Commission that it now give consideration to extending the 14-Mc. phone sub-band from 14,300 kc. to 14,350 kc. Moved, by Mr. Brabb, to amend the motion so that this privilege would be available only to holders of the Amateur Extra Class license, as an incentive. After discussion, on motion of Mr. Gowan, unanimously VOTED that the amendment be further amended to provide that the privilege be available also to Advanced Class licensees. Whereupon, the question being on the amendment as amended, the same was unanimously ADOPTED. Moved, by Mr. Denniston, to further amend the motion that the sub-band be changed to read 14,325-14,350 kilocycles; but, after discussion, the motion to amend was lost. The question thereupon being on the motion as earlier amended, the same was unanimously ADOPTED.

9) The Board was in recess from 10:38 A.M. until 10:47 A.M.

10) Moved, by Mr. Engwicht, that action be started to shorten procedure and lines of communicating complaints and/or violations in the matter of Official Observer policing of the amateur bands, and the OOs send carbon copy of second same violation notice to the District FCC Field Office upon second or subsequent violation. But, after discussion, the yeas and nays being ordered upon request, the question was decided in the negative; whole number of votes cast, 15; necessary for adoption, 8; yeas, 2; nays, 13; all the directors except Messrs. Brabb and Engwicht voted opposed, except for Mr. Reid, who abstained. So the motion was rejected.

11) Moved, by Mr. Engwicht, the adoption of the following resolution:

WHEREAS, the United States will take part in the International Geophysical Year in 1957-58 by launching of the first artificial satellite, and WHEREAS, the optical satellite tracking program has been assigned to the Smithsonian Astrophysical Observatory, Cambridge, Mass., by the National Academy of Sciences, and WHEREAS, the Astronomical League, American Association of Variable Star Observers, the Western Amateur Astronomers and the International Astronautical Federation have been designated as collaborating agencies for satellite observations by non-professional observers, and WHEREAS, it has been proposed to enlist the aid of amateur radio operators to take part in a communications network which will be established for the transmission of observations as soon as they are made,

BE IT RESOLVED, that the members of the Pacific Division of the American Radio Relay League request the League's Board of Directors to volunteer the services of America's radio anateurs to assist in this program. and that the Board immediately launch a study of the best way in which such a program can be carried out in cooperation with the above-named societies.

But there was no second, so the motion was lost. At Mr. Maer's request, with unanimous consent, ORDERED that the minutes show the resolution was regarded as unnecessary in view of the oral report of the General Manager on plans already in progress for participation by the League and its members in such a program.

12) Moved, by Mr. Engwicht, that the ARRL recommend the origination and award of the Double-Century or 200-country DX certificate to those who presently or in the future qualify and who apply for same, the rules to be precisely the same as for DXCC, except regarding the number of confirmed countries; but, after discussion, the motion was lost.

13) Moved, by Mr. Engwicht, that Field Day stations in all time zones, will start and end at the same time. It is further suggested that starting and ending time be 3 P.M. Central Standard Time. But there was no second, so the motion was lost.

14) Moved, by Mr. Engwicht, that the ARRL investigate a suitable incentive program to stimulate interest in the Amateur Extra Class license. This survey to take no longer than six months, and be started no later than June, 1956. Reason, that a step structure of licensing offers incentive for radio amateurs to advance themselves and the radio art. But there was no second, so the motion was lost.

15) Moved, by Mr. Engwicht, that the ARRL Board of Directors investigate having a recall procedure for all elected officials of the League; but, after discussion, the motion was rejected.

16) Moved, by Mr. Engwicht, that in view of the fact that the state of the art is going into other modes of operation, the ARRL publications should have a section for these new modes, including RTTY, and QST should carry articles on these new modes of operation; but, after discussion, the motion was rejected.

17) Moved, by Mr. Engwicht, that the Board of Directors investigate a suitable incentive program for articles in QST on radio subjects; but, after discussion, the motion was rejected.

18) Moved, by Mr. Engwicht, that ARRL be directed to once again recognize the Trunk Line type of net operation and steps be taken to bring this group of operators into the National Traffic System; but there was no second, so the motion was lost.

19) On motion of Mr. Engwicht, unanimously VOTED that the ARRL General Manager investigate the feasibility of adding to the list of supplies available to members a selection of medals, plaques, cups and other suitable trophies, to be used by radio clubs in making awards to members. Since none of the commercial suppliers of trophies have any that are particularly designed trophies suitable

The ARRL Board of Directors and League officials at a lunchcon recess during the meeting in Hartford on May 11th. Sated, l. to r.: Dakota Director Gowan; West Gulf Director Cowan; Delta Director Canfield; Southwestern Director Joos; Pacific Director Engwicht; First Vice-President Groves; Northwestern Director Roberts; Midwest Director Denniston; Vice-President and Communications Manager Handy; General Counsel Scgal; President Dosland; Secretary and General Manager Budlong; Asst. General Manager Huntoon; Treasurer Houghton; Canadian Director Reid; Vice-President Noble; New England Director Rand; Rocky Mountain Director Maer; Great Lakes Director Brabb; Hudson Director Cooke; standing, l. to r.: Technical Director Grammer; Counsel Quayle B. Smith; Roanoke Director Anderson; Southeastern Director Born; Central Director Matthews; Atlantic Vice-Director Badgett; Atlantic Director Crossley; Asst. Secretary Aurick.



for such amateur activities as Field Day operating contests construction contests, public service, etc.

20) On motion of Mr. Maer, unanimously VOTED that the Communications Manager be requested to determine the feasibility of transferring to the Rocky Mountain Division that part of western Nebraska situated in the mountain standard time zone and report his determination to the next meeting of the Board.

21) Moved, by Mr. Maer, that the Board now discuss generally the question of public relations and more specifically the report of the Communications Manager on the creation of a field public relations appointment. But, after discussion, on motion of Mr. Brabb, unanimously VOTED that the matter be laid on the table.

22) Moved, by Mr. Born, that the 1957 annual meeting of the Board be held in Miami, Florida; but, after discussion, the motion was rejected.

23) Moved, by Mr. Joos, to amend the Articles of Association by adding a new Article 8A to read as follows: "Upon the fixing or calling of a meeting of the Board of Directors under Article 5, any Director may, upon five days" notice to the Secretary, designate the Vice-Director to attend in his place and, for that meeting only, the Vice-Director shall hold the office of Director." But on motion of Mr. Crossley, unanimously VOTED that the matter be laid on the table.

24) Moved, by Mr. Joos, that the Board instruct the General Manager to immediately institute a Novice department section in QST; but, after extended discussion, the motion was rejected.

25) During the course of the above action, the Board recessed for luncheon at 12:18 P.M., reconvening at 1:53 P.M., with all Directors and other persons hereinbefore mentioned in attendance.

26) Moved, by Mr. Joos, that the Board hereby instruct the General Manager to immediately start the study of an up-grading incentive plan for the FCC amateur license structure and report to the Directors within six months for approval (additions or deletions) before petitioning FCC accordingly. On motion of Mr. Maer, after extended discussion, VOTED to amend the motion by striking the text and substituting therefor the following: "That the General Manager be requested to make a study of the feasibility of returning amateur licensing to an incentive plan and to report to the Board at its next meeting the result of his study, together with any recommendations resulting therefrom." The question then being on the motion as amended, the same was unanimously ADOPTED.

27) Moved, by Mr. Joos, that the Board appropriate necessary funds to defray the expenses of those directors who wish to attend the 1956 National ARRL Convention. Moved, by Mr. Brabb, to amend the motion, by striking therefrom the words, "the 1956" and substituting therefor the word "any"; the vote on the amendment resulting in a tie, 8 in favor to 8 opposed, the Chair cast his vote in the negative, so the motion to amend was rejected. On motion of Mr. Roberts, unanimously VOTED that the matter be laid on the table.

23) On motion of Mr. Joos, VOTED, 9 votes in favor to 5 opposed, that the Board now review the salary of the General Manager. At this point, 2:55 P.M., the Headquarters officers and employees retired from the meeting, and the Chair appointed Quayle B. Smith to act as Secretary protem. The discussion was completed without formal action, and the Headquarters officers and employees thereupon returned to the meeting at 3:35  $\pm$ .M.

29) Moved, by Mr. Cowan, that Article 5 of the Articles of Association be changed by eliminating from the last

#### OFFICERS' REPORTS AVAILABLE TO MEMBERS

Each year the officers of the League make comprehensive written reports to the directors. The Board has made these reports available to interested members, in a volume which also includes reports of the directors. The cost price is 75 cents per copy, postpaid. Address the General Manager at West Hartford, Conn. paragraph thereof the words, "during the first quarter of each year at a time and place to be fixed by the President upon at least forty-days' notice," and substituting therefor the words, "at a time and place as provided in the By-Laws," so that the sentence will then read as follows: "The Board shall meet annually at a time and place as provided in the By-Laws." After extended discussion, the yeas and nays being ordered, the question was decided in the affirmative; whole number of votes cast, 16; necessary for adoption, 12; yeas, 15; nays, 1. All the directors voted in the affirmative, except Mr. Maer, who voted opposed. So the Articles of Association were amended.

30) Moved, by Mr. Cowan, that By-Law 20 be amended to read as follows: "The annual meeting of the Board of Directors shall be held at West Hartford on the second Friday in May of each year, at a place to be designated by the President and notified by the Secretary. The time and place of annual meetings may be changed provided that specific provision is made therefor by (1) majority vote of the directors at the next preceding annual meeting, or (2) majority vote by the directors in a mail vote initiated by the Executive Committee or on petition of at least five directors, such mail vote to be taken at least sixty days previous to the date proposed for the meeting." Moved, by Mr. Roberts, to amend the motion to specify the date as the first Friday and Saturday in the month of June; but there was no second, so the motion to amend was lost. The question then being on the original motion, and the yeas and nays being ordered, the question was decided in the affirmative: whole number of votes cast. 16; necessary for adoption, 11; yeas, 16; nays, 0. All the directors voted in the affirmative, so the By-Law was amended.

31) On motion of Mr. Cowan, unanimously VOTED that, should the date and/or place of the annual meeting of the Board be changed in accordance with the provisions of Paragraph 20 of the By-Laws, notice thereof shall be given as soon as possible thereafter in QST, official bulletin and other media, for the information of all ARRL members.

32) Moved, by Mr. Cowan, that Paragraph 6 of the Rules and Regulations of the Communications Department he changed to read as follows: "The of any Section Communications Manager may be declared vacant by the Executive Committee upon recommendation of the Communications Manager whenever it appears to be in the best interests of the membership so to do. Pursuant to such action, the Communications Manager shall thereupon appoint an Acting Section Communications Manager to serve until the next succeeding meeting of the Board of Directors. at which time the Board will review the case and, if the action of the Executive Committee is confirmed, then the Communications Manager shall cause the election of a new Section Communications Manager to be held, as provided in Paragraph 5," But, after discussion, on motion of Mr. Maer, unanimously VOTED that the matter be laid on the table.

33) On motion of Mr. Cowan, unanimously VOTED that the Section Emergency Coordinator of each Section is authorized to attend the official Annual ARRL Convention in his Division and may receive reimbursement for his actual expenses on the same basis and subject to submission and approval of his report of activities there as provided for organization trips.

34) Moved, by Mr. Cowan, that the action of the Board as reported in OST of July, 1952, page 38, paragraph 58, be changed to read as follows: "(3) Exceptional travel requirement. In cases where official meetings or other official contact with state or regional Civil Defense authorities makes travel for attendance in adjacent sections especially desirable, an SEC may in such case be authorized to travel exceptionally, as one of the authorized trips, but only after co-ordination with the division director and by advance permission of the ARRL Communications Manager; no reimbursement, in such special cases, however, may cover any travel to a point more than 100 miles beyond the boundary of his own section; except that this 100-mile limitation shall not apply if the trip so exceeding it is for the purpose of attending the official Annual ARRL Convention of the Division in which the SEC holds office and such attendance at his official Annual ARRL Convention as one of his organization trips is hereby authorized, subject to the same regulations with respect to prearranged meeting and subsequent reports." But, after discussion, on motion of Mr. Cooke, unanimously VOTED that the matter be laid on the table.

35) Moved, by Mr. Cowan, that the maxium number of reimbursable SEC organization trips be changed from ten to five per section per year; but there was no second, so the motion was lost.

36) Moved, by Mr. Cowan, that the General Manager provide a codification of all rules and regulations concerning conventions, affiliated societies, and the Communications Department, together with Board minutes regariling travel and expense reimbursoment for League officials and other regulations and restrictions, and publish same in a booklet with the Articles of Association and By-Laws, in sulficient number so that all those affected by such regulations may have a copy on request. Moved, by Mr. Maer, that the motion be amended by striking therefrom the words, "same in a booklet with the Articles of Association and By-Laws; in but the motion to amend was lost. Whereupon, the question being on the original motion, the same was unanimously ADOPTED.

37) Moved, by Mr. Crossley, that paragraph 6 of the Rules and Regulations of the Communications Department be changed to read as follows: "Where an SCM is believed by his electorate to be unsatisfactory in the performance of his duties of office, a recall petition may be filed by full ARRL members of that section. When not less than 5% of the full ARRL members of that section sign such petition and it is filed with the Executive Committee. Briefs by the petitioners secting forth their reasons and an answer by the accused SCM shall be the evidence upon which the Executive Committee shall be nettive Committee shall be held according to regulations." But there was no second, so the motion was lost.

38) On motion of Mr. Crossley, unanimously VOTED that the General Manager be instructed to file with FCC in the name of the League the request that the 125-mile circle be re-established for examinations of Novice, Technician and Conditional Class liceases.

39) The Board was in recess from 4:24 P.M. until 4:43 P.M. 40) Moved, by Mr. Crossley, to make the following addition to Article 7 of the Articles of Association, or a new Article: "The Secretary shall submit by mail, telegraph or telephone vote for determination or decision of the Board of Directors, where opinions are asked or should be filed on any pending FCC docket, legislative or Congressional act, or any legal instrument in which the League is interested when such filing is to be made in the name of the League. This may require a preliminary letter, which shall be made at the discretion of the Secretary, and informal answer by the directors before the tinal poll. 60 % affirmative vote shall be accepted by the Executive Committee as approval.' Moved, by Mr. Brabb, that the motion be amended by striking the text and substituting therefor the following: "that Article 7 of the Articles of Association be amended by substituting the word 'shall' for 'may' in the fourth sentence thereof"; but there was no second, so the motion to amend was lost. On motion of Mr. Maer, unanimously VOTED that the matter is laid on the table.

41) Moved, by Mr. Crossley, that Article 8 of the Articles of Association, after line 10, be amended to read as follows: "vacant, the vacancy in the office of Director shall be filled by appointment of the President, the appointce to have the same eligibility requirements as the elected Director." But, with the permission of his second, Mr. Crossley withdrew the motion.

42) Moved, by Mr. Crossley, to make the following addition to Article 8 of the Articles of Association, or a new Article: "The Vice-Director having been duly elected by the electorate of the Division shall represent that Division at the Board Meeting instead of the Director when the dulyelected Director is incapacitated due to illness, accident, or injury, and the Director or his physician shall have filed with the Secretary such positive statement before the start of the Board of Directors' meeting being held on proper notice. The Vice-Director shall serve instead of the dulyelected Director and shall have all expenses paid as though the Director and shall have all rights and responsibilities of the elected Director until the normal return to his home, after which all responsibilities shall return to the elected Director. Nothing herein shall be interpreted that this temporary transfer of responsibilities shall be made at any other time or for any other reason." But there was no second, so the motion was lost.

43) Moved, by Mr. Crossley, that Article 9 of the Articles of Association be amended to read after the word "Treasurer," "all of whom shall be elected by the Board," But there was no second, so the motion was lost.

44) Moved, by Mr. Crossley, to make the following addition to Article 12 of the Articles of Association, or another suitable Article: "No person shall be an officer, director or vice-director of the League, unless at the time of his assuming office he is a member of the League." But, after discussion by the General Counsel, with the permission of his second, Mr. Crossley withdrew die motion.

#### BOARD THANKS VOLUNTEER A.R.R.L. OFFICIALS

In reviewing the work of the League for the past year the ARRL Board of Directors again found that much of our progress is due to the volunteer efforts of elected and appointed officials in the administrative and field organization of our association. By unanimous action the Board has again expressed its sincere thanks to the Vice-Directors, director assistants, SCMs, SECs and QSL Managers — an action which we know all amateurs will heartily endorse.

45) Moved, by Mr. Crossley, to amend paragraph 13 of the By-Laws to make the time of filing nominating petitions more specific so that it would read, "12 noon EST (or EDST or Division Time", and also to add that such pettions must be filed with the Secretary "at his office in West Hartford, Connecticut." But there was no second, so the motion was lost.

46) On motion of Mr. Crossley, unanimously VOTED, after discussion, that properly-worded certificates be provided for issue by the respective Director to his appointed assistant directors in their division, naming them as assistant directors for the year ending December 31, ——. These certificates to be similar in size to that SCM, SEC and like appointments, with a suitable wording applying to the assistant director.

47) On motion of Mr. Crossley, after discussion, unanimously VOTED that properly-worded certificates be provided for the issue by the respective SCM to his appointed assistant SCM, naming him as assistant SCM for the year ending \_\_\_\_\_\_. To be in line with the particular SCM election date. These certificates to be similar in size to that of SCM, SEC and like appointments, with suitable wording applying to assistant SCM.

48) Moved, by Mr. Crossley, that the Board instruct the Secretary in the name of the League, to investigate and, if found feasible, to make a formal filing with FCC favoring a restriction in the 2-meter band (144-148 Mc.). That only c.w. operation be permitted in the highest 500 kc, of that band, (147.5-148 Mc.). After extended discussion, moved, by Mr. Denniston, that the motion be amended so that the lowest 100 kc. would be the exclusive c.w. band; but there was no second, so the motion to amend was lost. The question then being on the original motion, the same was rejected, 6 votes in favor to 7 opposed. On further motion of Mr. Crossley, VOTED that the subject of an exclusive c.w. allocation on the 144-Mic, band be referred to the Planning Committee for study.

49) Moved, by Mr. Crossley, that the Board instruct the Secretary in the name of the League to investigate and, if found feasible, to make a formal filing with FCC to permit the use of RTTY in the 160-meter band (or portion of it). Moved, by Mr. Maer, that the motion be amended to provide that similar privileges also be requested in the e.w. portion of the 10-meter band; but, after discussion, the motion to amend was rejected, 5 votes in favor to 7 opposed. The question then being on the original motion, the same was ADOPTED.

50) On motion of Mr. Matthews, unanimously VOTED that a 1957 National Convention be authorized under the sponsorship of the Chicago Area Radio Club Council.

51) Moved, by Mr. Matthews, that the League embark on a continuing effort, in QST, to smooth out the ill-will between a.m. and s.s.b.; but there was no second, so the motion was lost.

52) Moved, by Mr. Matthews, that the ARRL Communications Department review Field Day rules to grant greater rewards to FD stations using amateur designed and built transmitters; but, after discussion, the motion was rejected.

53) On motion of Mr. Brabb, after discussion, unanimously VOTED that the General Manager be instructed to take such steps as necessary for the return of 160 meters to the amateur service, the same as it was prior to World War II.

54) On motion of Mr. Brabb, VOTED that greater publicity be given in QST to the amateur code of ethics.

55) Moved, by Mr. Brabb, that the General Manager authorize a greater expense account to the Technical Department provided the Technical Director deems it necessary; but, after discussion, during which it was explained that sufficient funds are already made available in line with Mr. Brabb's thoughts, unanimous consent being given, the motion was withdrawn.

56) Moved, by Mr. Brabb, that the General Manager investigate the feasibility of granting life membership to certain members of the League, such as those with twenty years or more continuous membership. But, after discussion, on motion of Mr. Born, unanimously VOTED that the matter be referred to the Planning Committee.

57) The Board recessed for dinner at 6:16 p.m., reconvening at 8:50 p.m., with all directors and other persons hereinbefore mentioned in attendance.

58) Moved, by Mr. Cooke, that the General Manager be instructed to investigate the feasibility of petitioning the FCC to include in the requirements under Part 12:44(c) of the Rules Governing Amateur Radio Service, titled, "Manner of Conducting Examinations," the requirements of written test examinations be the same as those of examiners conducting code tests for Conditional, Technician or Novice class license in addition to the present requirement of being at least twenty-one years of age. If the General Manager finds same to be feasible, he be further instructed to so petition the Commission. But there was no second, so the motion was lost.

59) Moved, by Mr. Cooke, that the General Manager he instructed to publish either by supplement or in an issue of QST as soon as practicable a ten-year index of all QSTarticles during that period. After discussion, moved by Mr. Maer that the motion be amended to provide that the League publish a reprint of the annual indices for ten years, at cost. The question being on the amendment, the same resulted in a tie vote, 7 in favor to 7 opposed, whereupon. the Chair cast the deciding vote in the negative, and the motion to amend was rejected. The question then being on the original motion, the same was unanimously rejected.

60) Moved, by Mr. Cooke, that the editor of QST be requested to have written and published in an early issue of UST an article composed of procedures on file as developed by amateurs in those states successful in obtaining favorable legislation and issuance of special amateur callletter license plates. But, after discussion, during which the General Manager brought out that this information is already available through the League in other forms, the motion was withdrawn.

61) Moved, by Mr. Cooke, that Article 25 of the By-Laws, wherein, as a part of that Article, is listed those counties in the state of New Jersey now comprising a portion of the Hudson Division and known as the Northern New Jersey (NNJ) section, be rewritten to include the counties of Sussex, Warren, Hunderdon, and Somerset, designated at present in the Southern New Jersey (SNJ) section, Atlantic Division. Further, that the Communications Manager of the League, upon passage of this motion, take conventional measures, as required by the Rules and Regulations of the Communications Department, in establishing these four counties within the NNJ section, territorially and administratively. After discussion, the yeas and nays being ordered, the question was decided in the affirmative: whole number of votes cast, 15; necessary for adoption, 12; yeas, 15; nays, 0; all directors voted in the affirmative except Mr. Reid, who abstained. So the By-Law was amended.

62) On motion of Mr. Cooke, unanimously VOTED to adopt the following resolution:

WHEREAS, on November 7, 1955, Henry W. Yahnel, W2SN, resigned after twenty-three years of continuous service to the American Radio Relay League and the radio amateurs in the W2 call area in the capacity of OSL Manager.

BE IT RESOLVED that the Board of Directors meeting in Hartford, Connecticut, on May 11, 1956, cognizant of such exemplary service, does hereby express its deep appreciation of his devotion, loyalty, and sacrifices for the welfare and pleasure of amateur radio.

63) On motion of Mr. Denniston, unanimously VOTED to grant affiliation to the following societies:

Mueller Brass Co. Employees "Brass Pounders" Amateur

Radio Club..... Northwest St. Louis Amateur

Port Huron, Mich. Normandy, Mo.

Radio Club.... Bethpage Amateur Radio Club.

Bethpage, L. I., N. Y. Hamilton, 111.

Mississippi Valley Radio Club... 64) At this point, Mr. Denniston conveyed to the Board the best wishes for continued success of ARRL of the President and other officers of the Liga Mexicana de Radio Experimentadores; in acknowledging these good wishes, the President expressed the Board's own best wishes to the

L.M.R.E. 65) Moved, by Mr. Rand, that the President appoint \* National TVI Committee composed of two members of the Board and Mr. George Grammer - said committee to study the national TVI situation and make recommendations to the Executive Committee for action. After extended discussion, on motion of Mr. Maer, unanimously VOTED to amend the motion by striking the text and substituting therefor the following: "The ARRL expresses its appreciations for the fine work of the TVI committee system instituted by FCC, and to further assist in this program directs that the President appoint a committee composed of two members of the Board and Technical Director Grammer, to study the national TVI situation and make recommendations to the Executive Committee for assistance to this program." The question then being on the motion as amended, the same was unanimously ADOPTED.

66) Moved, by Mr. Rand, that the General Manager is hereby authorized to reimburse the Vice-Director and director assistants of each division for travel expenses to not more than two director-assistant meetings per year within their division. Travel vouchers to be approved by the Director and may include actual expenses, such as cost of meals, one night in a hotel and 71% cents per mile for distance traveled. But, after discussion, on motion of Mr. Cowan, VOTED that the matter be laid on the table.

67) Moved, by Mr. Rand, that the members of the Board of Directors be allowed to travel to two informal meetings per year with the directors of neighboring divisions, and that the General Manager is hereby authorized to pay the actual travel expenses of each Director to said meetings out of the funds allocated for the administration of ARRL affairs in that division. But there was no second, so the motion was lost.

68) Moved, by Mr. Rand, that the Planning Committee study methods of encouraging amateurs to spend more of their operating time on the v.h.f. and u.h.f. bands. After discussion, on motion of Mr. Maer, unanimously VOTED that the motion be amended by striking the text and substituting therefor the following: "that the ARRL Headquarters Staff is commended for its work in the v.h.f. and u.h.f. fields, and that the Board urges the continuation of this endeavor." The question then being on the motion as amended, the same was unanimously ADOPTED.

69) On motion of Mr. Brabb, at 10:17 P.M., the Board recessed under orders to reassemble at 9:00 A.M. on the morrow. The Board reassembled at the same place on May 12, 1956, and was called to order by the Chair at 9:05 A.M., with all directors and other persons hereinbefore mentioned in attendance.

70) On motion of Mr. Rand, unanimously VOTED that an awards committee be appointed each year, and that this committee be empowered to decide which awards to make, the qualifications therefor, and the methods of obtaining candidates. Actions of this committee shall be subject to approval of the Executive Committee.

71) Moved, by Mr. Rand, that the General Manager make informal inquires of the FCC and the FCDA to ascertain the desirability of making RACES a permanent service and to find out how ARRL can help to further implement this service. But, after discussion, the motion was rejected.

72) On motion of Mr. Born, unanimously VOTED that the General Manager is hereby authorized to reimbures the division directors for actual expenses incurred by them during the year 1956 in the proper administration of ARRL officie in their secretion divisions on a work of the

mairs in their respective divisions up to amounts as i	ollows:
Canadian Division Director	\$1000
Atlantic Division Director	1400
Central Division Director	1000
Dakota Division Director	700
Delta Division Director	900
Great Lakes Division Director	800
Hudson Division Director	800
Midwest Division Director	900
New England Division Director	1000
Northwestern Division Director	900
Pacific Division Director	1500
Roanoke Division Director	. 600
Rocky Mountain Division Director	800
Southeastern Division Director	1300
Southwestern Division Director	1200
West Gulf Division Director	1000
72) On motion of Mr. Engricht unanimously U	משדנע

73) On motion of Mr. Engwicht, unanimously VOTED that the General Manager is hereby authorized to pay him the sum of \$194.54 for expenses incurred in the administration of the Pacific Division during the year 1955, in excess of the amount previously authorized.

74) On motion of Mr. Born, unanimously VOTED that the General Manager is hereby authorized to pay him the sum of \$55.02 for expenses incurred in the administration of the Southeastern Division during the year 1955, in excess of the amount previously authorized.

75) On motion of Mr. Crossley, unanimously VOTED that the General Manager is hereby authorized to pay him the sum of \$46.13 for expenses incurred in the administration of the Atlantic Division during the year 1955, in excess of the amount previously authorized.

76) On motion of Mr. Roberts, unanimously VOTED that the General Manager is hereby authorized to pay expenses for the operation of ARRL committees during the year 1956, but not to exceed amounts as follows:

Planning Committee	\$2000
Finance Committee	1500
Merit Award Committee	250
77) On motion of Mr. Born, unanimously VOTED	that

the number of authorized organization meetings permitted to Section Communications Manager be changed from five to ten.

78) On motion of Mr. Roberts, unanimously VOTED that, to continue the Board's policy of reimbursing Section Communications Managers and QSL Managers of the League for certain travel in furthering ARRL organizational activities, the General Manager is heroby authorized to pay during the year 1956 a total amount not to exceed \$5,000, under terms prescribed by the Communications Manager following the general pattern established by the Board.

79) On motion of Mr. Born, unanimously VOTED that, to continue the Board's policy of reimbursing Section Emergency Co-ordinators for certain travel in furthering ARRL organizational activities, the General Manager is hereby authorized to pay during the year 1956 a total amount not to exceed \$5,000, under terms prescribed by the Communications Manager following the general pattern established by the Board.

(Continued on page 128)

### ۲

Some action shots during the 1956 Board meeting. Top: Engwicht discusses a motion, while Canfield, Joos, Roberts, Q. B. Smith of Counsel's office, and (back to camera) Maer listen. Upper center: General Mgr. Budlong makes a supplementary report; around the table are Handy, Grammer, Counsel Segal, Q. B. Smith, President Dosland, and (back to camera) Huntoon. Center: Contemplating a legal point are President Dosland, Huntoon, Houghton, Reid, Noble, Counsel Segal, Rand, and Handy. Lower center: Handy discusses as Roberts, Denniston, Grammer, and (back to camera) Houghton absorb. Bottom: Confering during recess are Maer, Crossley, Groves, Brabb, and Q. B. Smith.

July 1956













F. E. HANDY, WIBDI, Communications Mgr. GEORGE HART, WINJM, Natl. Emerg. Coordinator PHIL SIMMONS, WIZDP, Asst. Comm. Mgr., C.W.

How To Send Well. "My experience may entitle me to a few lines, which may be of help. . . . Telegraphing over the air is different than over a wire. On the air there is static, interference, and fading making signals difficult to receive. The heavier, the more solid, the smoother these transmitted signals of yours are the better chance they have of getting through, and the easier they are to read. Sending well is of prime importance to your success as a communicator. Fine transmitting is like beautiful music, and it is music when properly done. Note, for example, that to fall down three times on sending any word, three efforts must be made, all to accomplish but one thing. This puts a useless and unnecessary burden on the receiving operator. Some of the technique on the air is bungling of a beautiful art and no excuse or alibi really covers the circumstance.

#### OPERATION ALERT, 1956 July 20th-21st

Amateurs throughout the nation will be busily participating in Operation Alert, the nationwade civil defense annual exercise, on July 20th and 21st. We hope you will be one of them; if not, we hope you will read this anyway because it concerns you.

While full details of the exercise are not available at this writing (ECs will be informed as the date approaches, and we presume radio officers will of course be informed through civil defense channels), we know two things of primary concern to us: (1) that amateurs are expected to participate, both those already authorized in RACES and those planning RACES operation, and that amateurs not participating are expected to cooperate by avoiding use of RACES segments; (2) that a nationwide concleta alert will be conducted in which all radio services will be concerned — which means that we amateurs will be expected to observe our conclude regulations (see page 47, October 1955 QST), which will still on that date be on a voluntary basis.

FCC's Public Notice of last year requesting amateur cooperation in Operation Alert included "any other similar test exercise or drill held in the future," so it is effective for the coming July exercise. We think the part pertaining to amateurs should be quoted:

"Any RACES stations operating under an approved plan may be asked to participate . . . Amateur radio operators who are not included in an approved RACES plan may be asked to participate . . . on RACES frequencies . . . and their operation must be in accordance with Subpart A of Part 12 . . . Amateurs who do not participate in this exercise are expected to cooperate by not operating on RACES frequencies during the period of the exercise." (Italies ours.)

If you are involved in any RACES planning, see your radio officer for details of your participation. If not, consult your EC to find out if your AREC organization plans to participate in coordination with local civil defense. See you July 20th and \$18!! ROBERT L. WHITE, W1WPO, DXCC Awards LILLIAN M. SALTER, W1ZJE, Administrative Aide ELLEN WHITE, W1YYM Asst. Comm. Mgr., Phone

Make up your mind that you cannot, you will not, you shall not fall down in transmitting code or procedures. Then you will attract the receiving operator to you, make him want to contact you, not cause him to throw the switch and run out of his shack in disgust." — W5AFA

On the subject of fists, W7OE adds a contribution of his own: "The only way I know whether my characters are at least readable is to listen to what I send, to make sure my dots are DOTS, my dashes DASHES and my spaces correct enough so they are so recognized. . . . Some guys either have no way of monitoring their own stuff or don't recognize proper character formation. Dots too long; dashes too short; spaces questionable. Arrange a way to listen as you transmit. Examine your own fist; are you making the characters clear, sharp and easily distinguishable? Sure, you know what you're trying to say; you have a written copy in front of you or it's in your head. What about the other guy? Give him a thought and examine your own fist!" --- Pacific Area Net News

**Operator License Suspensions.** Reference to Operating News of January and February QST indicates the several types of violations of FCC amateur service regulations for which operator license suspensions are being made. There follows the two latest:

FCC ordered (30 Aug. '55) that the Novice and Technician Class amateur operator licenses of Arnold Joseph Lipman, Los Angeles, California, be suspended for the remainder of the license term as to Novice Class and for a period of one year with respect to Technician Class, it appearing that said license on various occasions in the period May-July '55 and on July 13, '55 in particular, operated KN61DN and K61DN in the 3.8-4 Mc. frequency band using A-3 euission, a violation of Sec. 12.23; also that after changing address he, without first notifying the FCC Field Office of intended portable operation, engaged in operation in violation of Sec. 12.91 and 12.93. The order provided that the license be turned in to FCC and KN61DN not be permitted to be operated by any person in this period.

The matter of this suspension was designated for a hearing before a Commission examiner in mid-January but just before date of said hearing in March, on motion of the safety and Special Radio Services Bureau, FCC granted a motion by the Hearing Examiner continuing indefinitely the pending action to dismiss the proceedings and affirm the suspension order. Such suspension order was affirmed by FCC on 4 April 1956.

FCC ordered (26 March, 1956) that the amsteur operator license of Joseph T. Collins, Thienaville, Wisconsin, be suspended for a period of one year, and that the license be turned in to the office of the Commission in Washington, D. C., it appearing that the licensee (1) while operating his station W9PYM failed to properly identify said radio station by transmitting the call sign, a violation of Sec. 12.82; (2) that said licensee in this period Oct. 1-Nov. 30, '55 and particularly on Nov. 15 and 20 transmitted an unmodulated earrier in violation of Sec. 12.134; (3) failed to maintain an accurate radio log of W9PYM, violation of Sec. 12.136; (4) failed to operate W9PYM in accordance with good engineering and good unateur practice, violation of Sec. 12.151; (5) that said licensee transmitted unidentified radio communications, a violation of Sec. 12.159, and (6) that said licensee on these occasions and dates named, engaged in the operation of his amateur radio station W9PYM and interfered with or caused interference to radio communications or signals transmitted to or from other radio stations in violation of Sec. 12.160 of FCC rules.

On Discourtesy in Operating. There are numerous practices that rate discussion and betterment, possibly none so abused as the directional CQ. When a CQ call is followed by indication of city, state, country, band, etc., it should under most circumstances be clearly recognized that this is a clarification to aid in getting specific replies or communications connections with the points or band segments specified. The good communicator will carefully respect all such wishes.

W6JBP writes to note the abuse of this type of indication in DX work. Others have noted their difficulties in contracting specific nets or groups, and animosity to the operators concerned, when persons *not* related to those nets responded with utter disregard for the indicator!

"I heard YV4AU calling CQ AFRICA on 14.086 Mc. Though I have not worked this country I refrained from calling, knowing he desired Africa. When he signed, the band went haywire with U. S. stations . . . and . . . calling him. YV4AU then called QRZ AFRICA ONLY. He was again deluged with calls and did not work any station on the same approximate frequency for over an hour. It is not my purpose to put the finger on fellow hams but I have sent a copy of this letter to YV4AU to apologize for the conduct of my brother hams here in the U. S. A. Many amateurs are probably well aware that DX stations refuse to answer W stations because of this sort of thing every day." --F, E, H.

#### BRIEF

Members of the Rappahannock Valley Radio Club, after due deliberation, turned down the Virginia State Prison Camp near Fredericksburg as site for Field Day operations. They decided it might not be a good spot for getting out!

#### DXCC NOTES

Announcement is hereby made of the addition of the island Nauru to the ARRL Countries List. This island is located in the west Pacific Ocean 26 miles south of the equator, longitude 167 degrees E and lies west of the Cilbert Islands. This announcement follows as a result of the operation from Nauru by G2RO and the subsequent submission of a confirmation by a DXCC member.

DXCC credit will be given for Nauru starting September 1, 1956, for creditable confirmations dated on or after November 15, 1945. This will permit foreign amateurs to start receiving credit at the same time as those in the U.S. A. Do not submit Nauru confirmations before September 1, 1956.

In the future ARRL DX Competitions, those making contact with amateur stations located on the island of Nauru may claim credit for a separate country in accordance with DXCC rules.

	DX	CENTURY	CLUB AWA	R D S	
	HONOR ROLL		W5CEW200	W5UX160	F9IL140
W1FH		W8NBK253	W9FJB200	W6YK	SM6ID 136
W1FH	W68YG256 W3BE8254	W3NBK253 W3JTC253	W5EB 198	VE7VC160	W7PEY133
W6AM. 263	W3GHD254	W8K1A 253	W8KPL194 ON4NC191	W4AIX	SM3AKW 132 W1GDY. 131
W6VFR	G2PL254	W6DZZ253	WØNLY190	W8CED 152	WOHOF 131
WORNV	W2AGW254 W9NDA253	W68N	W6EAY190	W3HER 151	W1LHZ130
W6ENV258 W6MX258 PY2CK257	11 511 511 200	W3KT252	W8KML 190 ZS1BK 189	W2BOK150 W3AFU150	WØQBA130 VEIEK130
			W8TMA188	W7PHO150	W6SOP 129
	Radiotelephone		W1LZE 185 W6TXL 184	W9ALI150 PY4Z8150	JA6AO126 W6ITH123
PY2CK249	W9RBI	W1NWO221 W1MCW220	W5DMR. 182	WØIEV146	WIONC 121
W1FH	GM3DHD.224 W9NDA221	WIMCW220 W3JNN220	WIFTY 181	YV5AK 146	JA1CR 121
ZS6BW236 W8HGW231	W6AM	W1JCX220 W8GZ218	WOOVZ181 ZS2AT181	W7FB 143 W8HMI 143	KP4WD121 W1AW120
W8HGW231		W8GZ218	W1B1L179	JA6AD 143	W1WAL
			K2BU178	W3ARK 149	W2IWC120 W3MDO120
From April 15	to May 15, 1956, J	DXCC certificates	W7HQC173 K2GFQ172	W3VOS 141 W4UX1 141	W3MDO120 W3SOH120
	s based on postwar of have been issued by		WUNV 170	G2FYT 141	W4JBO 190
munications Den	artment to the ama	teurs listed below.	W3WU170	WLIEL 140	EA7CP 120
			W5KBU167 W1TYQ165	W2FBS140 W2FJH140	ZD2DCP116 OH5PE114
	NEW MEMBER:	S	W5ABY165	W3AS 140 W4GHP140	W1PEG113
VS6CG166	VP5DC 105	W8HNX101	W3VKD163	W4GHP140 W8CQ140	W1N1110
W1DE0	W3ZAL103 K6CJQ103	WØLBB 101 JA8AQ101	W21RV	11FO	W5ZZR 110 W6GMC110
W41M1	K6EWL103	VE10M101	W2AEB160		OH2UD110
W6K1G112	W6VJW103	ZS6AEA101			
W1ZZK111 W6GBG111	HB9RM103 W1PWK102	W1JLN 100 W41A100		Radiotelephone	
W8PHZ111	W3CDG102	WØLLU100	W8BF	W2AEB150	W7PEY,132
$W7DZO \dots 110$ CO2WD \dots 110	DJ2AE102 VK2ZH102	E188	CN2CO210 W3GHD190	W9WHM 150 ZP5CF 150	W3VKD 128
W9ROU 108	W1PFA 101	112FD 100	W8KML 190	W5DMR142	W61TH 123 W7HQC 123
HB9NU 108	W4J11	KP4YT 100	W8QJR	W2JY141	CT1MB122
W1FVF107 HB9MW107	W7CFA101 W7QGF101	OE8KI100 OK3HM100	W8BKP180 W8VDJ173	W5GXP140 WØIEV140	W8AJH120 11AIJ117
K6BFC 105	W/QGF101	ZLIAJU100	W6GVM171	PY4LP 140	WØCPM115
			W5KBU160 W5YLL160	PY428137	SM5RY111
	Radiotelephone		W31LL100	W5EB 133	ZS2AT111
W8JIN138	WØGFO107 HB9NU106	$W5ZU1 \dots 102$ 11 $ZZG \dots 102$	WIVE NO Cal	Rear and Conti	
PY4GC 125 PY7VG 115	WØIOS 105	W6CLS101		Area and Conti	
DL3VZ110	W4EEO103	W1DBM100	W4TO	VE3QD	VE8AW181 VO6EP 190
W4BYU109 W6QOG108	DL3RM103	W5HJA100 ZS1MO100	WØYXO250	V E5QZ 140	VO6EP190 ZS6BW242
			VE1HG159 VF2WW189	VE6VK 120 VE7HC 209	4X4RE218 ZL2GX251
	ENDORSEMENI		V FA2 VV VV189	VE/HC, 209	n20A
W6CUQ250 W6T1232	GM3DHD .230	W8MPW211		Radiotelephone	
W6T1232 W7GUV230	ON4AU	G2MI211 W3DRD210	W2BXA203	WØAIW201	VE5YE 140
WARKP 230	W8UAS224 HB9J224 CN8MM222	W9ABA210	W4HA	VE1CR 120	VE7ZM 140
W88YC230 W9FKC230	CN8MM222	W2PRN204	W5BGP216	VE2GQ	ZL1HY205
w9FKC230	W7GBW216	W4LZF204	W7HLA 185	VE3KF 163	OD5AB 170

#### July 1956

#### 75




We've heard quite a number of our emergency organizers voice the opinion that since "anything goes in an emergency," there is no need to consider the amateur or RACES riles in making our emergency plans. This would include such details as unlicensed operators, off-frequency operation, illegal operating and unauthorized inter-service operation, to name just a few. In short, anything that needs to be done can be done in an emergency anyway, so why not just go ahead and plan to do it?

We think there is a lot that is basically wrong with this philosophy. It is quite true that in an emergency things can be and frequently are done that would not be allowed in normal times. But these are spur-of-the-moment incidents which arise chiefly through lack of planning; that is, if the operation had been properly planned, the illegal operation made temporarily legal through necessity would not have been required. That's why we have regulations for emergency operation, that's why we have the AREC and RACES, that's why all this advance planning is necessary. We can't flout all these plans, and the regulations devised for the purpose of making the plans effective, without creating confusion and chaos should the real thing come along.

So let's stop taking refuge in the thought that "when the balloon goes up" we can do whatever we have to do to accomplish what we have to accomplish. This may be true to a certain extent, but in no event is it a good basis for planning.

At 0800 on March 8, the level of the Allegheny River at Warren, Pa., was above flood stage. W3YUL and W3NQA proceeded with hand-carried type equipment to the West Side of Warren, where the streets and U. S. Route 6 were under from 2 to 6 feet of water. Communications were established on 75 meters to coordinate dispatching of boats, trucks and workers for the evacuation of approximately 1000 persons. These stations were the only stations of any type active in this section of Warren and were in contact with Red Cross Headquarters and C.D. Control Center through W3YZR and W3ZFB. This operation was continued until 1430. W3CYU, at the C.D. Control Center, kept in constant contact with the Pennsylvania C.D. West Baker



Net on 3990 kc. Area C.D. Director Ross Webb utilized this station and net for submitting his reports to Harrisburg. Some of the operation was conducted on MARS frequencies. Other amateurs active in the operation in Warren included the following: W3s LRE OMK TOJ TY WAQ YZS PHC UZB VVJ BOZ CLB LVF, WN3s BHH DZQ.

Eastern Wisconsin experienced a heavy snow storm on March 10, stranding almost 3000 people at Neenah. When it became apparent that they could not get home due to the heavy snow, W9WZI of Neenah contacted W9GUE and W9IEI in Green Bay. W9JCL, located in the Neenah High School gymnasium, sent messages from the students to W9GSS located in the high school office, over an intercom. W9GSS telephoned the messages to W9WZI, who, in turn, relayed them to W9GUE and W91EI. They telephoned the messages to the many anxious parents who were very relieved and happy to receive them. Operations started at 2208 on March 10 and ended at 0015 on March 11 on 3950 kc, — W9GSS.

#### -----

While driving his mobile unit near Brunswick, Md., W3TJV came upon an accident in which a small boy was fatally injured. He immediately contacted W3OXL and W3FBR, who summoned an ambulance and the highway patrol. W3TJV remained at the scene until the highway patrol arrived, since the accident occurred at a treacherous spot in the road. Thanks to prompt action by W3TJV, authorities reached the scene promptly.

#### **—** · · · ·

Rain, snow and freezing rain caused considerable disruption of communications facilities in South Dakota starting on April 2nd. Amateurs started handling emergency communications on the morning of the third via the South Dakota Weather Net, a regular net which had operated week days all winter under WØZWL and KØARF. As skip shortened, considerable relaying was necessary, mostly through WØEXX. Later, EXX assumed control of the emergency net. Operation during the two days of net operation (April 3rd & 4th) was directed by WØUVL and WØGDE, assisted by WØs ZWL VQC RMK and UAJ. Approximately 75 "formals" were handled for various agencies and persons, although a great many more than that were "informals." Traffic consisted of phone patches. weather reports, communications for Governor Foss regarding his travel plans, flight plans for a senator, and operational details for the telephone company, electric company (mostly REA), bus lines, railroads. trucking companies, Associated Press, local police departments, Corps of Engineers and broadcast stations. In addition, several death and funeral messages were handled. WØSCT reports that 70 operators representing 48 towns in 8 states (Colo., Wyo., Nebr., S. Dak., N. Dak., Iowa, Minn. & Wis.) took part in the message handling. Twenty-nine additional stations in 27 towns reported into the net to assist if needed, and help keep the frequency clear. The following list does not include those already mentioned: WØs AZR BCO BHP BQH BQS BWM CMJ DIY DM DVB EUJ FKE FLP FAW GJJ HAX HVY HWM HWS HVQ EFR ILL IUK IRJ IYN KFC KSW KYN LFJ LO MJJ MMQ MZJ NWM OZC PHR QEK RSP RTD SCT SMV TAS UMX URC VHB VHP VMM WMA WRY WSS WUU YMB YQR ZMU ZRA, KØS ARE BMM BXI WBF WBW, W7PKX W7YSF W9SQM.

#### · -- · · · --

On Mon. April 9 the Red Cross welfare in Miami, Florida, was requested by a local hospital to contact the son of a critically ill mother, who was somewhere in Guayaquil, Ecuador, about 2000 miles southwest of Miami. Lacking an address, the Red Cross then requested the American Red Cross Amateur Communications Service (ARCACS) to attempt delivery. W4GGQ transmitted the message to K4AHW on the Dade Emergency Net, who the following


**«** 

W7ZNN, located at the Spokane Valley Range in Opportunity, Wash., transmitted and received scores in the Idaho State Gallery Rifle Championship match, held in February. W7NGA was the contact at the other range in Twin Falls, Idaho. W7ZAJ assisted at W7ZNN while W7HQT and W7RSP relayed when necessary. Above is W7ZNN operating while a Rifle Assn. official looks on. *Ploto courtesy of Outdoor Empire*.

Most of the work at the USCDARA Conference was done by committees. This ad hoc committee was convened to consider a special problem. Seated around the vened to consider a special problem. Scated around the table, left to right, are: WILKF, Conn. C.D. Radio Officer and chairman of the Frequency Allocations Committee (ARRL Atlantic Div. Director); W8DUA, FCDA; committee secretary; W2BGO, USCDARA Chairman; W2OUT, chairman of the SOP Committee; W1NJM; W8LBM, FCDA; W2QGH, technical adviser to Engineer Allocations and VH E Committee to Frequency Allocations and V.H.F. Committees.

afternoon contacted HC1RT in Quito, Ecuador. HC1RT translated the message into Spanish and passed it to HC1DU who relayed it to HC2AF in Guayaquil, whose son delivered the message in person. The addressee upon receipt of the message, called the Miami Hospital via amateur radio approximately 1700 April 10th. A reply message via the original channel was received early Wednesday afternoon advising the son was departing for Miami Wednesday evening. W4GFQ stood by to assist during all the above operations. - W4IYT, SEC Eastern Fla.

At 1505 on April 15 a severe tornado struck five small towns near Birmingham, Ala., killing 24, injuring over 200 and rendering 1113 people homeless. The Birmingham Emergency Net (AENR) went into emergency session at 1520 on both 10 and 2 meters. The mobile control center was moved to the McDonald's Chapel area, the worst hit. Emergency traffic was handled for the Red Cross, Civil Defense, Salvation Army, National Guard, Highway Patrol and other civic groups. Welfare traffic into the area began



At the USCDARA Conference in Battle Creek, Mich., April 5-6, J. A. MacGregor, W8DUA, of FCDA, pre-sents a chart showing RACES progress from 1952 to 1956.

about 2000 on six meters. Stations working with AENR included: W48 ASW AVX AZE DFE DTT EDR ERW EWB FSW GET GFW HVH KNW KRL NQK NZZ OLG PXN RKS RTI SX TRM WLM WJX YEG YXX YYH ZSJ ZRZ, K48 AJZ AMQ, WN48 GLO GXL.

The Alabama Emergency Net (AENP) went into emergency session at 1518, handling emergency traffic until 2130 when welfare traffic was accepted. The net closed at 2341. NCS were W4s HKK TKL RLG and K4s ACO AOZ. Other participating stations: W4s CRY DTT EVD GLR MI SX UHA WJX.

The Alabama Teen Age Net (AENT) went into special session at 1830 to handle welfare traffic. The load was so heavy a second frequency was activated, and traffic was handled until 2330. Active stations included W4s AZC DXB

### Julv 1956



and GUV, with W9TIP helping to keep the frequency

Thus is the Alabama AREC organization prepared to go into action in an emergency. Over 100 other stations checked into the nets but were not called into active participation. - W4TKL, SEC Alabama

The Alamogordo Radio Club (N. M.) was involved in emergency operation from April 27th to April 29th during the Lincoln National Forest fire at a fire camp near Sacramento Village, N. M. The first amateur on the scene was W5ZU from Roswell, operating mobile. Later W5PCC took over and on Friday night, April 27, mobile W58 DVA ICT NT and K5ANZ arrived at the site after which a fixed station was set up under call of W5IGC. The main points of communication were from the first camp and Holloman A.F.B. to the military amateur station there. Traffic concerned Air Force personnel fighting the fire and the handling of weather reports. Communication was maintained until Air Force troops were recalled Sunday afternoon after the fire was well under control,

Eighteen SECs submitted monthly reports for March activities, representing 4924 AREC members. This is an increase in number of reports but a decrease in number of AREC members from last year. Sections reported : W. N. Y., San Joaquin Valley, Wash., E. Fla., Mo., NYC-LI, Colo., Nebr., Minn., E. Pa., N. Tex., N. Mex., Ore., Santa Barbara, Mont., Wis., Santa Clara Valley, Ala.

#### **RACES** News

FCDA has announced the dates for "Operation Alert, 1956" as July 20th-21st. We hope to make detailed infor-



mation available, as we did last year, to all ECs. This is notice to all others interested that the nationwide civil defense test will take place a month later than last year, and that amateurs in RACES, as well as those planning for RACES, will be participating. A separate heading elsewhere on these pages will give what details we have at

this writing. Your EC or radio officer will be able to give you further details as the date approaches.

Three new states - Iowa, New Hampshire and Montana - have had their RACES plans approved by FCC. This makes exactly 40 states now authorized for RACES, leaving only eight to go. Of those eight, several have RACES plans under way and should be authorized shortly; in some of them, local RACES plans have already been approved. We're looking forward to the day, perhaps not too far dis-tant, when all 48 states will be RACES authorized and local authorizations can be made on a planned statewide basis.

The states can be further tied together in regional RACES plans, and this is gradually being accomplished. FCDA Regions 4 and 6 already have approved RACES plans on file, and Region 5 is in the advanced planning stages. The picture is increasingly one of nationwide communications organization - through amateur radio.

#### A.R.R.L. ACTIVITIES CALENDAR

June 23rd-24th: ARRL Field Day July 7th: CP Qualifying Run — W60WP July 18th: CP Qualifying Run — W1AW July 21st-22nd: CD QSO Party (c.w.) July 28th-29th: CD QSO Party (phone) Aug. 3rd: CP Qualifying Run — W60WP Aug. 16th: CP Qualifying Run — W1AW Sept. 1st: CP Qualifying Run — W1AW Sept. 13th: Frequency Measuring Test Sept. 13th: Frequency Measuring Test Sept. 13th-16th: V.II.F. QSO Party Oct. 5th: CP Qualifying Run — W1AW Sept. 15th-16th: V.II.F. QSO Party Oct. 15th-16th: Simulated Emergency Test Oct. 15th-28th: CD QSO Party (c.w.) Oct. 27th-28th: CD QSO Party (phone) Nov. 3rd: CP Qualifying Run — W60WP Nov. 10th-11th, 17th-18th: Sweepstakes Nov. 13th: CP Qualifying Run — W1AW

#### MEET THE SCMs

Robert L. Scott, who has just announced his resignation as SCM of Vermont because of the pressure of other duties. was licensed in 1948 with the call W1RNA.

A participant in various QSO Parties and in CD and LO Parties, Bob was section award winner in the '51. '52, and '53 Swepstakes and holds W-VT #3 and WANE #29 rertificates. He still maintains his Official Relay Station, Official Phone Station, Official Observer, and Official Bulletin Station appointments and is one of New England's Assistant Directors. He also is District Radio Officer in the Vermont Civil Defense Division, Public Service awards have been issued to him for emergency work during the 1950 North-



eastern Hurricane, the 1952 Vermont Snowstorm, and the Worcester Tornado and he has been awarded an Edison Radio Award hurricane citation and one from the Armed Forces Club of Boston. Until a year or so ago WIRNA was a member of the Deepsea Dragnet, the Seagull Net, TCPN, the Vermont Phone Net, and the Vermont C.W. Net and served as alternate director, director, and Net Control about five nights a week on TCPN.

W1RNA's transmitters are a Globe King 400A, a TBS-50C, and an SCR-522; receivers include an HRO-7, a Super Pro 200, and an SCR-522; and the antennas are a 120-ft. center-fed with 52-ohm coax, a long wire, and a threeelement vertical 2-meter beam. For emergency work there is a BC-654A transmitter and receiver and an HRO-7 with a 6-volt power supply. While the 80-meter band is preferred, Bob also works 20-meter c.w. and phone and 10-meter phone, in addition to 2 meters for local ragchews.

When he is not working as Deputy Collector of Customs for the U. S. Customs Service at St. Albans, Vt., or helping the XYL, W1VEP, raise three jr. operators. Bob occupies himself with stamp collecting, swimming, fishing, baseball, football, boxing, and wrestling.

#### WIAW SUMMER SCHEDULE

(All times given are Eastern Daylight Saving Time) Operating-Visiting Hours:

Monday through Friday: 1300-0100 (following day). Saturday: 1900-0230 (Sunday). Sunday: 1500-2230. Exception: W1AW will be closed from 0100 July 4th to

1300 July 5th in observance of Independence Day. A mineographed local map showing how to get from main

highways (or from HQ. office) to W1AW will be sent to anateurs advising their intention to visit the station.

Official ARRL Bulletin Schedule: Bulletins containing latest information on matters of general amateur interest are transmitted on regular schedules.

Frequencies:

C.w.: 1885, 3555, 7080, 14,100, 21,010, 50,900, 145,600 kc. Phone: 1885, 3945, 7255, 14,280, 21,330, 50,900, 145,600 kc.

Times:

Sunday through Friday, 2000 by c.w., 2100 by phone.

Monday through Saturday, 2330 by phone, 2400 by c.w. General Operation: Use the chart below for determining times and frequencies for W1AW general contact with any amateur. Note that since the schedule is organized in EDST, the operation between 0000 and 0100 each day will fall in the evening of the previous day in western time zones.

Code-Proficiency Program: Practice transmissions at 15, 20, 25, 30 and 35 w.p.m. on Monday, Wednesday and Friday, and at 5, 71/2, 10 and 13 w.p.m. on Sunday, Tuesday, Thursday and Saturday are made on the above-listed frequencies. Code practice starts at 2130 each day. Approximately 10 minutes' practice is given at each speed. On July 18th and August 16th, instead of the regular code practice, WIAW will transmit a certificate qualifying run.

#### CODE PROFICIENCY PROGRAM

Twice each month special transmissions are made to enable you to qualify for the ARRL Code Proficiency Certificate. The next qualifying run from W1AW will be made on July 18th at 2130 EDST. Identical texts will be sent simultaneously by automatic transmitters on 1885, 3555, 7080, 14,100, 21,010, 50,900 and 145,600 kc. The next qualifying run from W60WP only will be transmitted on July 7th at 2100 PDST on 3590 and 7128 kc.

Any person may apply; neither ARRL membership nor an amateur license is required. Send copies of *all* qualifying runs to ARRL for grading, stating the call of the station you copied. If you qualify at one of the six speeds transmitted, 10 through 35 w.p.m., you will receive a certificate. If your initial qualification is for a speed below 35 w.p.m., you may try later for endorsement stickers.

Code-practice transmissions are made from W1AW each evening at 2130 EDST. Approximately 10 minutes' practice is given at each speed. References to texts used on several of the transmissions are given below. These make it possible to check your copy. For practice purposes, the order of words in each line of QST text sometimes is reversed. To get sending practice, hook up your own key and buzzer and attempt to send in unison with W1AW.

#### Date Subject of Practice Text from May QST

July 3rd: . . . All-Transistor Communications Receiver, p. 11

- July 6th: Radio Astronomy, p. 17
- July 9th: Reception with Product Detectors, p. 20
- July 12th: A Transistor Code-Practice Set, p. 24
- July 18th: A Dual Quad for 15 and 10, p. 26
- July 20th: Using Those Surplus Relays, p. 28
- July 24th: 22nd ARRL Sweepstakes Results. p. 42
- July 26th: The Great Flood West Coast Version, p. 50

#### APRIL CD PARTIES

Rewarded with top-notch conditions, ARRL appointces and officials had a splendid time pounding brass April 14th and 15th, Official Observer W6YMD's dazzling 251,181pointer is shaded in modern party history only by W6MUR's 271,953 back in October, 1954, and scores of above 100,000 came from all around the field organization.

Those primed for microphone work the following week end found the bands in quite the opposite shape. V.h.f. was alive with aurora. The attending flutter on 75- and 40-phone signals discouraged many from CD activity and scores nosedived. This is not to detract from the results of W2AEE.



W3TMZ and K6BWD, whose totals were accumulated under downright dismal conditions.

The highest claimed scores are shown below. Figures after each call indicate score, number of contacts and number of ARRL sections worked. Final and complete results will appear in the July CD Bulletin.

C.	W.

		* •
	251,181-443-63	K6OIZ
W4KFC	. 194.240-599-64	K2EDH
	. 193,095-606-63	W3TMZ83,050-302-55
K2QQO,	. 192,340-607-62	W7UJL
W6BIP	176,415-340-57	W7VI11/779,305-170-51
K6GUZ	.156,780-287-60	W2AYJ
W1JYH	. 156,465-506-61	W2AZS
W3JNQ	.154,025-500-61	K2AFQ76,725-335-45
W3VOS	, 146,010-466-62	W6CMN74.360-148-55
	. 139,240-260-59	W4WHK
	. 137,380-254-55	VE7KL
	134,560-464-58	W3GJY/368,970-235-57
	. 118,900-403-58	K.6EC
	. 117,705-407-57	W88WZ
W2AEE <sup>1</sup>	114,260-388-58	K4BA1 66,515–249–53
	. 112,689-218-57	W1AW <sup>3</sup> 64,530-232-54
	112,290-215-57	K2BHQ63,750-250-50
	110,715-357-61	W6NJU63,448-158-44
	109,480-384-56	W6U'IV
	106,720-361-58	WØRLQ 60,420-207-57
	.104,940-212-55	W1JTD
	. 104,390-207-55	W2OXL
	, 104.076-196-59	W9WLY
	99,300-331-60	WØWDW56,220-212-52
W7GHT	98,838-212-51	VE2YU
K2CPR	98,325-338-57	W1NXX
	97.350-325-59	W9CXY52,275-198-51
	. 96.57 -326-58	VE3EAM51,275-205-50
	95.040-352-54	W2EEN
	93,240-327-56	W2KEL 51,040-225-44
K2DSW	. 92,400-330-55	VE2DR 50,600-224-44
W3WZL	92,220-342-53	

PHONE

W2AEE <sup>1</sup>	W1FZ
K6BWD	W4JUJ
W2VCZ 11.060-76-28 W8NOH 10,395-72-27	W1JYH
W4NYN	

<sup>1</sup> Multiple operator <sup>2</sup> W9SZR, opr. <sup>3</sup> W1QIS, opr.

#### NATIONAL CALLING AND EMERGENCY FREQUENCIES (kc.)

3550	3875	7100	7250
14,050	14,225	21,050	21,400
28.100	29.640	50,550	145.350

During periods of communications emergency these channels will be monitored for emergency traffic. At other times, these frequencies can be used as general culling frequencies to expedite general traffic movement between amateur stations. Emergency traffic has precedence. After contact has been made the frequency should be vacated immediately to accommodate other callers.

The following are the National Calling and Emergency Frequencies for Canada: c.w. - 3535, 7050, 14,060; phone - 3765, 14,160, 28,250 kc.

#### NATIONAL RTTY CALLING AND WORKING FREQUENCIES

3620 kc. 7140 kc.

#### TRAFFIC TOPICS

Funny thing how many ORS show up in the quarterly CD Parties that one scarcely hears of at other times. Good operators, too—operators we could use in the traffic nets. On the other hand, there scenn to be a good many ORS who never get into the CD Parties at all, who do handle plenty of traffic and get into networks regularly. Which are you—a contest ORS or a traffic-handling ORS? Or both?

We want to make it clear that participation in CD parties is a privilege, not a duty, of appointment. Appointees who are unable or disinclined to participate in CD parties need not feel that by not doing so they are lacking fulfillment of their appointment qualifications. By the same token, participation in CD Parties alone is not sufficient reason to hold an ORS appointment. ORS is a traffic-handling appointment. If you don't handle traffic or get into

July 1956

some traffic net regularly, you don't deserve to be ORS, whether you run up a big score in the CD Party every three months or not. The same goes for other appointments, of course — but ORS by far outnumber other appointees in CD Parties.

Now we're not saying you should avoid participation in CD parties! They're a lot of fun and we recommend them. Just let's keep them in their proper perspective as an appointment privilege.

#### -----

'Transcontinental Phone Net reports the following traffic totals for April: 1st Call Area - 765; 2nd Call Area - 894; 4th, 9th and 10.h Call Areas - 464; Total - 2123. The North Texas - Oklahoma Traffic Net reports 30 sessions, 730 stations, for a traffic total of 396.

#### -----

National Trafic System. The grapevine has it that there are a lot of traffic men, many of them participating in NTS, who do not know what NTS really is nor how it is designed to work. If you are one of these, we'd like very much to hear from you, because we have a little publication which happens to be labeled "CD-24" and is entitled "The ARRL National Traffic System." True, it has no pictures, no jokes, and, we suppose, presents a somewhat formidable pedagogical appearance. But we'd like you to know what NTS is and what it's trying to do — even if you don't agree with it. That's your privilege. Before you disagree with something, however, make sure you know exactly what it is you're disagreeing with. Many of us are inclined to agree with Joe just because he's a swell guy. April reports:

	Ses-			Aver-	Repre-
Net	sions	Traffic	Rate	age	sentation (%)
1RN	25	374	0.63	15.0	92*
2RN	25	263	0.69	9.5	98.6*
3RN	63	378	1.43	5.8	77.8
4RN	21	100	0.25	5.0	59.2*
RN6	55	434	0.37	7.8	56.6
RN7	50	236		4.7	34.4
9RN	30	652	1.24	21.7	98.3*
TEN	67	1214		18.1	65.7
TRN	33	57		1.7	81.8
EAN	24	873		36.4	95.8
CAN	21	654	1.01	31.0	100
PAN	28	1055	0.87	37.6	100
Sections	541***	3320		6.1	
TCC Eastern	39**	557			
TCC Central		1087			
TCC Pacific	104**	1375			
Summary	983	12629	3RN	9.8	
Desard	000	10600	1 57	170	MAND

Record 983 12629 1.57 17.8 100 % \* Regional net representation based on one session per night.

\*\* TCC functions reported, not included as net sessions. \*\*\*Sections nets reported: MSN & Minn. Phone (Minn.); lowa phone; S. Dak. Emerg. Phone: AENB, AENP & AENT (Ala.); NCN (Calif.); WVN (W. Va.); Tenn. CW & Tenn. 160 CW; KYN (Ky.); NTX (N. Tex.); CN (Conn.); GSN (Ga.) IFN (Ind.); QKS, QKS SS & QKN (Kans.).

Have you noticed that more nets are making over 1.00 in the "Rate" column? This is an indication that our NTS nets are learning to handle traffic faster at regional and area level. We assume of course that this increase in speed is accomplished at no sacrifice in efficiency or accuracy. The "rate" is the number of message handled ner minute during that net session of the month when the most traffic was handled. Some nets do not report duration of this net session, so it's not always possible to compute their "rate."

"Rate" does not apply to section-level nets. We prefer that they take their time. At regional, area and TCC level proficiency increases and there is a need for better efficiency (efficiency = accuracy + speed). This month three nets made better than 1.00 in the "rate" column. This is something to be proud of, providing accuracy is the same or better. We cannot calculate accuracy; we leave it to each net manager to see to it that his net puts accuracy before speed and operates on the basis of accuracy plus speed (i.e., efficiency) rather than speed minus accuracy (i.e., inefficiency).

Regional and Area Net notes: Conn. and W. Mass. were represented in every 1RN session. W2NAK has earned his 2RN certificate. W3UE reports 3RN now holding sessions at 1830, 1945 and 2130 EST Monday thru Priday. W4BVE reports for 4RN, although he has moved out of the region. Still no RN5 Manager appointed at this writing; any volunteers? RN6 certificates have been issued to W6s RNY FNE RFW TDO and K6ASX; W6ZRJ reports a tie-in with civil defense for statewide (Calif.) coverage. RN7 still needs representation from Wyoming, Montana, Saskatchewan, Alberta and Alaska. W9DGA has been awarded a 9RN certificate. Most TEN traffic is handled in the early session, at 1700 CST. TRN welcomes VE3BIA as a new representative from Ontario.

Transcontinental Corps: Eastern Area TCC reports were received (at W807PB) from the following: W1AW, W1EMG, W1NJM, W2AEE, W22RC, W3COK; Central Area TCC reporters included W9CXY, W9DO, WØBDR, WØDQL, WØKJZ, WØLGG, WØSCA. WØKQD lists the following participating in Pacific Area TCC: W6s ADB BPT GJP IPW RFW VZT YHM, W7s DXV FRU, K7NBK, WØs KHQ KQD TUT and KØWBB (last but a heck of a long way from least). Frequencies used for TCC are 3670, 3650. 3665, 3675, 7080 and 7145. During the summer, it is hoped to make more use of 20 meters (14,130 kc.), especially for the backward jump from J to D (Pacific to Eastern). TCC continues its excellent work in clearing inter-area traffic.

#### KC4USA AND KC4USV ACTIVE

The times these Antarctic stations are working both the east and west coasts has ranged from 0200 to 0800 GMT dially, according to a late report from K4GFR. Garrett and Montgomery (Monty) at KC4USV, McMurdo Sound, have contacted numerous W's using 14,050 to 14,070 kc. c.w. and some voice operation has been on 14,210 kc.


Little America V, KC4USA, has but four radiomen at the base. There has been much phone operation, according to field reports, but K4GFR believes the 14,330-kc. e.w. sked has been curtailed due to personnel shortages. Outstanding message service has been provided the boys in Antarctica by individuals and nets (TCRN for one) and arrangements through a Syracuse club. Cooperation of all amateurs is requested by the Staff Communications Officer to facilitate traffic handling, by giving it priority over general-contact work.

There are reportedly 93 men wintering over at McMurdo Sound and 73 at Little America, so here's an important amateur traffic jub to be done.

#### TRAINING AID NOTES

Our Training Aids section announces the addition of a new film entitled *Sound Wares*, (F-33). The film explains sound origination, the emanation of sound waves, compression and rarefaction, cycles, wavelength and amplitude, and the speed of sound through air, water and metal. This film should prove enjoyable and educational to the Novice and Old Timer alike. The 16-mm. sound film is in black and white and runs about 25 minutes. It is available to any ARRL-attiliated club. When requesting this film, please give a month's notification *prior* to the desired show date.

TA-21, a complete and up-to-date listing of all aids available to ARRL-affiliated clubs, has just been revised. Club officers will find this new list more useful, since it now carries a short review of the subject matter of many films. Other information includes: a complete listing of slide collections and film strips, information on obtaining non-Training Aid films, recorders and keyers, tapes for code practice, and a complete run-down on quizzes for general usage. A radiogram or short note to the Communications Department will send your TA-21 on its way.



#### BRIEFS

(To all ARRL members in the N.N.J. and S.N.J. Sections) Pursuant to Board action transferring Sussex, Warren, Hunterdon and Somerset counties of New Jersey from the Atlantic to the Hudson Division, effective as of this date of publication there is announced a resectionalizing to include these four counties in the Northern New Jersey Section, Hudson Division,

The following New Jersey counties constitute the Northern New Jersey Section: Bergen, Essex, Hudson, Hunterdon, Middlesex, Monmouth, Morris, Ocean, Passaic, Somerset, Sussex, Union and Warren.

The following New Jersey counties constitute the Southern New Jersey Section: Atlantic, Burlington, Camden, Cape May, Cumberland, Gloucester, Mercer and Salem.

F. E. Handy, Communications Manager

A WAS certificate was issued to W8TZO March 7th for QSLs confirming contacts with amateurs in the 48 state capital cities.

Members of the newly-formed Radio Amateur Teletypists Society are meeting the second Monday of each month in the Minneapolis-St. Paul area. Club officers for 1956 are WBBP, WØHZR, and WØLFI (nicknamed Quick Brown Fox, Lazy Dog, and RY, respectively). Demonstrations of installation, maintenance and use of such TTY equipment as the Model 14, 15 and 26 machines, have been on the program recently. Anyone interested in attending is invited to get in touch with one of the above officers for details.

Winners of BPL Certificates for April traffic:

winners of BPL Certificates for April trainc:					
Call Orig	. Recă.	Rel.	Trel.	Total	
W7POV 9	0 702	759	34	1608	
W7BA 5 W2KEB 66 W3WIQ 10	2 689	624	61	1426	
W2KEB60	6 639	425	236	1366	
W3W1Q10	រូ 518	606	65	1292	
W2KFV	8 561 3 578	472 570	190	$1241 \\ 1162$	
WOCPI	a aza 8 560	516	$\frac{1}{44}$	1128	
WOCPI WØBDR	9 550	502	13	1128	
WØBDR	9 465	413	71	968	
W7VAZ	2 385	345	40	812	
W9NZZ	8 242 4 321		240	650	
WUGAR 9	3 290	300 307	5 6	630	
KØFDX 70	302	200	20	626 604	
W6GYH35	123	90	29 33	600	
W3CUL	$     \begin{array}{ccc}             123 \\             2 & 271 \\             7 & 231 \\             7 & 231 \\             \end{array}     $	226	33	592	
K6WAY 3	7 231	263	8	539	
W9SHR	1 271	240	18	538	
W0GBJ	259	198	57 25	522	
Waur 1	5 259 7 247 5 239	219 208	25 48	518 510	
W9SHR	253	241	19	509	
W7APF	255	246	15	506	
WØKQD5	1 248	203	2	504	
K4AHA		245	1525	503	
Late Reports: W0OHJ (Mar.)					
WOOHJ (Mar.)	4 501 3 354	500	1	1006	
WZERII (Mari) 3	354	300	52	709	
W7APF (Mar.)	5 306	300	6	617	
More-The	in-One-Oper	rator St	ations		
Call Orto		Rel.	Del.	Total	
W6YDK	1 .77	600	677	1378	
KUFFI	2 389 7 312	341 307	22	854 628	
KØWBB10 KØFEI K7WAT7	244	222	40	583	
BPL for 100 c	or more origina	tions-plu	8 deliverie	8:	
W5FEC 427	W3BUD 132	W4Y	AA 105		
W3POT 192	W8PHA 123	WØN	AA 105 IY 102 VX 101		
WØYOY 183	W8NOH 122	W3Y	VX 101		
KNOCEO 164 W6USY 162	VE5CW 118 W9KTX 113	1.4	ate Reno	rts:	
W6U8Y 162 K2DEM 151	K4BBR 112	NZ50	B (Mar HA (Mai	$\frac{131}{130}$	
W3Z8X 140	WIWSN 106	W7A	HV (Ma	·) 109	
WØTVR 134	W4DDY 105			103	
	• •				
	an-One-Oper		ations		
W1ECV 269	W9ZPU/9 11	3 L.a	te Repoi	rts:	
		K6L	ГА (Маг	.) 136	
		K4FI	Y (Mar	.) 121	
HPL medallions	(coo 1 107 105	1000 -	A A have		
BPL medallions awarded to the for listing: W1EMC The BPL is oper Canada Cuba awa	llowing amut	eurs sin	n lost m	c neen	
listing; WIEMC	A. WGEVC.	W6G	JY W	WLIN	
The BPL is open	n to all amater	irs in the	United	States.	
Canada, Cuba, and	d U. S. possess	ions who	o report t	o their	
Canada, Cuba, and SCM a message t originations-plus- d	otal of 500 or	more,	or 100 o	more	
inessages must be	handled or	ny caler	idar mon	th. All	
in 48 hours of rece				s with-	
	ape, in scanua	a Ann	с юш,		

### Let's Get The Story Straight

N THE OLD DAYS of radio the quality of the best laboratory equipment was actually quite poor. The Federal Communications Commission recognized this state of affairs when it adopted rating transmitters by their d.c. plate input power. Old laboratory equipment is now relegated to museums, and in the same category fall some measurement procedures for transmitters.

AM SURE that all of us are aware that the only power which provides a QSO is r.f. output power delivered to an antenna. For good and valid reasons, it is necessary that the FCC adhere to its current input ratings for amateur transmitters and certain commercial units. However, as purchasers and users of transmitters, let us consider all facts necessary to compare transmitters properly.

CONSIDER, for a moment, two transmitters each advertised as having plate inputs of 500 watts. A quick rule-of-thumb would indicate that each of these units produces an out-power of 350 watts, but this isn't necessarily true.

**C**<sub>NE DESIGNER</sub> may spend considerable time optimizing all tube and circuit parameters and thus achieve  $70 \frac{6}{20}$  efficiency, while the second may not be aware of all the required engineering facts and thus achieve only  $55 \frac{6}{20}$  efficiency. For c.w. operation these differences are not of major importance, but on a.m. and s.s.b. output power ratings can become of considerable importance when the balance of the story is investigated.

OICE FREQUENCIES are complex waves and, therefore, a voice transmitter should be rated when modulated with a complex wave and not a sine wave. As most modulators, mixers, converters or amplifiers are to some degree non-linear, distortion products are bound to be present in the output of the transmitter.

 $\mathcal{H}_{NY}$  HUM or noise common to any of the stages will also be present in the output.

HUS, it can be seen that to compare any transmitters properly, additional information is needed. To evaluate a transmitter fully the following is required: Plate input and r.f. power output into a resistive load under the various modes of operation, i.e., c.w., a.m. and s.s.b. Hum and noise must be indicated on c.w. as well as voice operation. On voice operation the distortion levels should be indicated and, in addition, the carrier suppression and unwanted side band suppression measured across the output load should be given when dealing with s.s.b.

S.s.B. r.f. power output data without distortion product levels is meaningless.

OOD LABORATORY equipment has been available for some time and all the foregoing data can be measured with a fairly high degree of accuracy.

**B**<sub>EFORE QUOTING</sub> performance characteristics in your air discussions, be sure you have carefully made your measurements with good equipment, or carefully read the manufacturer's data. — Cy Read, W9AA

Bielfallyin Jr. W. J. Hoseyan WSAC

for hallicrafters



• All operating amateurs are invited to report to the SCM on the first of each month, covering station activities for the preceding month. Radio Club news is also desired by SCMs for inclusion in these columns. The addresses of all SCMs will be found on page 6.

#### ATLANTIC DIVISION

**ATLANTIC DIVISION** EASTERN PENNSYLVANIA — SCM, Clarence Snyder, W3PYF — SEC: NNT RM: AXA PAM: TEJ, EPA nets: 3850, 3610 kc, The EPA C.W. Net will diaband during the summer months and VRSs who wish to continue handling traffic can call in on 3850 kc. at 1800 EDT daily Mon. through Friday. GCW announces that KGN has been suppointed Assistant EC for the Gettysburg Area. SOC and YUW are new OOS. ZSX, only 12 years old, made BPL and was appointed ORS during April. The Philadelphia wireless Asan, reports new officers are YHU, pres.; JWC, vice-pres.; QEZ, rcc. secy.; YXU. corr. secy.; NHX, treas.; and ZS, mem. director. The club bass a 2-meter transceiver project in progress. WBE now is stationed in Brooklyn. CL has a new 20-meter vertical. CUL is back from Florida. BNR is now in Army MARS. YGX made WAC. DHJ is going as.b. YAZ reports that Monroe County is going 6 meters for c.d. VBI is the new president of the Lancaster Radio Transmitting Society. PVY got an OTC certificate. DGM has moved to Oak Ridge, Tenn. VVS has a new mobile. The following Novices have lost the "N"; ZJD, FJH, and IFJV. New officers of the Delaware-Lehigh Ama-ter MC are NNT, pres.; NF, vice-pres.; GZR, secy.; and RUY, treas. KJJ has a new Globe King final. The AN Net W3GZQ, corr. secy.; DVB, act. chairman. DJH was speaker at the Carbon County ARC banquet and at the Delaware-Lehigh ARC dinners. WN3GOT and W3GMT are father-son combine in Bethlehem. The big picnic of the Delaware-Lehigh ARC dinners. WN3GOT and W3GMT are father-son combine in Bethlehem. The big picnic of the VN. Net, and the Anthracite Net will be held in Hershey on M3GZQ, corr. secy.; DVB, act. chairman. DJH was polaware-Lehigh ARC dinners. WN3GOT and W3GMT are father-son combine in Bethlehem. The big picnic of the Plansylvania Phoon Net, the Eastern Pennsylvania CM, Net, and the Anthracite Net will be held in Hershey on Agn 12th. Registration is 1.00 per call. Mail resistra-stid the perennial CUL. ZBE is now on s.b. running 300 watts to 8376.

318. MARYLAND-DELAWARE-DISTRICT OF COLUM-BIA — SCM, John W. Gore, W3PRL — The CSRC and WRC sponsored a Facsimile Demonstration Apr. 6th at the West Hyattsville Building and Loan Association Audi-torium which was quite informative and enjoyed by all. The CARC sponsored a visitation to WAAM-TV studios and transmitter on Apr. 23rd. This trip was conducted by the chief engineer, Mr. Wolf, and included every nook and curner and all couloment, and was most interesting and the chief enviroer. Mr. Wolf, and included every nook and corner and all equipment, and was most interesting and informative. WAG and OSR discussed "Nets and their Operations" at the first March meeting of the WRC; at the 2nd March meeting, BWT displayed bis 1914 spark trans-mitter, which is still in operating condition. The QCWA held its April meeting at WTOP Broadcast House on Apr. 7th. JTV/M, while driving near Brunswick, Md., came upon an accident where a young boy had been struck by an auto. He immediately contacted OXL and FBR in Hagers-town, who notified the Maryland State Police and they dispatched police and ambulance to the scene of the acc-dent, OXL has a new 813 rig and a new 75-meter vertical (top hat and all) and tests have been very successful. The dent, OXL has a new 813 rig and a new 75-meter vertical (top hat and all) and tests have been very successful. The ARA code classes ended the first week in April with 9 Novice exams being piven. There were two father-son combinations, Charles B, and Charles R. Cowan and H. N. and Ronald Taylor. DEK took his General Class exam in April. GIN and GIP are new Novices in the Hagerstown Area. EQK made the headlines in the Baltimore papers as

a result of working KC4USA on Mar. 19th. Operators are "Red" and "Mac." He was advised that USV was on the air in April from McMurdo and USP and USB will be on in October or November. ZSR now has a Heathkit VFO and shortly will have a new receiver. WZL advises that the Andrews Electronic Assn. has been issued the call K3FBX. MSN is trying for WAS on 20 meters with a 20A s.b. ex-citer on c.w. using drooping dipole center 20 ft. high. So far he has 33 states. BUD received a QSL from OD5LX to complete WAC. UE advises the Third Regional Net will operate through the summer on 3500 kc. at 1930; 2045/2230 Daylight Time. CVE reports that the TCRN now has a direct relay into Little America. PQT set up a portable station located at the Boy Scouts of the Southern Mary-land District in camp at the Paturent Naval Air Base from Apr. 27th to 30th and was set up to give them an opportun-And District in temp at the rativent Navai Ar base from Apr. 27th to 30th and was set up to give them an opportun-ity to see the AREC in operation and to use its facilities to send messages back home. Demonstrations and talks describing amateur radio to the campers was scheduled as a part of the program. Calvert County families of the Souts were advised that they could also and addiscrements to their describing amateur radio to the campers was scheduled as a part of the program. Calvert County families of the Scouts were advised that they could also send radiograms to their sons in camp by telephoning the two AREC stations in their county, WG or Elwood Fonner. ZME has received his appointment as ORS, QCB has received his Gonset Con-verter and AF-67 so is all set for mobile operation. ZGN is operating portable from school on 40 and 20-meter c.w. and phone with DX-35 and S-38D. HKS reports a trial on his new all-band antenna in the April CD party. The Md. Emergency Phone Net will hold tis Annual Picnic on July 22nd from 10 A.m. to 6 r.m. at Braddock Heights Park just outside of Frederick, Md. In accordance with procedure of the past two years. the SCM has received a Proclamation from the Governor designating the week June 18-23 as "Amateur Radio Week" in Maryland and in accordance visu with past Proclamations, this week coincides with Field Day. Traffic: (Apr.) W3WZL 518, UE 510, WV 306, CVE 276, BUD 252, PQT 217, K3WBJ 182, W3UCR 95, ZGN 69, PRL 63, RV 58, PKC 50, ZSR 28, RV1/3 27, PQ 3, BKE 2, HKS 1, OYX 1, (Mar.) W3ZSR 18. SOUTHERN NEW JERSEY — SCM, Herbert C. Brooks, K2BG — SEC; ZVW PAM: ZI, BZJ, Pennington, ex-Northern N. J. traffic-handler, has received his ORS ticket in this section. Old-Timers Nite, sponsored by the DVRA, was a big success, 3HYO, K2MJE, and K20OK are now SJRA members. K2KTS expects a new beam soon. K2HPY and KN2SEO are active in the Pennagrove Area. RG, transistor DXer, has worked nearly a thousand miles on one-quarter watt. LS, Pleasantville Otticial Observer.

DVRA, was a big success. 3HYO, K2MJE, and K2OOK are now SJRA members. K2KTS expects a new beam soon. K2HPV and KN2SBO are active in the Pennsgrove Area.
 RG, transistor DXer, has worked nearly a thousand miles on one-quarter watt. LS, Pleasantville Official Observer, reports nearly one hundred discrepancies in April. HDW received an EAN certificate for his QNI in that net. Ed has a new kit transmitter. HAZ, Trenton, received the WFJS certificate and has applied for WCZ-25. YRW, Delaware Valley 2-Meter Net manager, continues to do a fine job. VX, YRW, and ZNB are proud owners of new equipment. K2JGU reports a very fine c.d. drill in Gloucester County with both fixed and mobile rigs doing a fine job. Service personnel, present at the drill, were impressed with the speed and accuracy demonstrated. As a rosult of our visit to the Southern Counties Radio Club meeting we hope to have an active EC in Atlantic County in the near future. SVV, Trenton, is now EC for Mercer County and expects to appoint assistants to help him coordinate the facilities in that area. RUX, Cumberland County EC, reports there were several drills and hidden transmitter hunts in preparation for the May Day c.d. drill. Those participating were BBG, DFR, GMJ, BMC, RUX, SUH, WHD, K2BET, LTZ, and KN2MVB. Their fine work and cooperation with local officials is a good example of coordinate of of PKE and WBE in the effort to establish a RACES head-quarters station in that County. Twenty activity reports were received this month – an all-time high. Keep up the fine work. Traffic: W2HDW 257, YRW 233, RG 162, H2W 93, EWR 73, OOK 36, W2ZI 32, K2JGU 28, HPV 8, W2SUG 4, HAZ 2.
 WESTERN NEW YORK – SCM, Edward Graf, W2SJV – Officere of the KBT are K2DVD, pres.; K2CZO, vicepres.; K2CLJ, seey.; UGB, treas, K2KXE has been appointed OO, VEY renewed as EC for Wayne County as did CYD for Onondago County, K2ITN has been appointed OES, K2ITG was issued a Net certificate. OE and his XJL are on a trip to Bermuda for a vacation. Atla

(Continued on page 88)



#### 150 watts CW input ... 100 watts AM phone!

This compact new VHF transmitter offers instant bandswitching coverage of both 6 and 2 meters. Completely shielded and TVI suppressed, the "6N2" may be used with the Viking "Ranger," Viking 1, Viking 11, or similar power supply-modulator combinations capable of at least 6.3 VAC at 3.5 amp., 300 VDC at 70 ma., 300 to 750 VDC at 200 ma. and 30 or more watts of audio. Power input is rated at 150 watts CW and 100 watts AM phone ... cathode keying results in excellent waveform.

The Viking "6N2" may be operated by external VFO or built-in crystal control. 8 to 9 mc. crystals are used in a pentode oscillator, which doubles in the plate circuit. This avoids tricky overtone circuits, eliminates critical adjustment and prevents frequency output which is not harmonically related to the fundamental of the crystal. VFO operation may be obtained by simply plugging in an external VFO with an 8-9 mc output and turning the VFO/Crystal switch to the VFO position. Provision for zeroing the VFO is also provided.

The final amplifier uses a type 5894 dual tetrode in a push-pull circuit . . . final tank is a dual band device and requires no switching when changing bands. High efficiency is obtained by the use of silver plated balanced tank circuits with parallel lines for maximum efficiency on 2 meters.

#### TUBE LINE-UP

6U8 (Pentode Section) -- Crystal -- Oscillator -- Doubler6U8 (Triode Section) -- Tripler6360 Tripler-Driver64Q5 Clamper

The Viking "6N2" is available completely wired and tested or as an easy-to-assemble kit. All tuning controls are located on the front panel . . . all circuits are metered for easy tune-up. Cabinet is finished in attractive maroon and grey with green nomenclature. Complete kit includes assembly instructions, photographs, diagrams, and step-by-step wiring directions. Wiring, all necessary hardware furnished — no drilling or metal work necessary. Dimensions: 13%" x 8%" x 8%". Shipping Weight: 14 pounds.

Cat. No. 240-201. Viking "6N2" Kit with tubes, less crystals, key and microphone.



Cat. No. 240-202-2. Viking "6N2" wired and tested with tubes, less crystals, key and microphone.

\$129.50 Amateur Net

NOTE: Scheduled for August delivery — price subject to revision at time of delivery.



For unusual engineering and technical employment opportunities . . . write to our engineering department

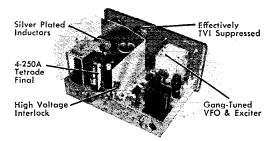
Capacitors • Inductors • Knobs • Dials • Sockets • Insulators • Plugs • Jacks • Pilot Lights our engineering deportment.



\*P.E.P. Input with Auxiliary SSB Exciter

The Viking "Five Hundred" is a complete 500 watt transmitter for the 80 through 10 meter amateur bands. All exciter stages are ganged to the VFO tuning . . . unit is designed throughout for outstanding operating convenience and flexibility. The "Five Hundred" consists of two compact units: an RF unit small enough to place on your operating desk beside your receiver; and a power supply/modulator unit so compact it may be placed in most any convenient location. All operating controls are located on the front panel of the RF unit within easy reach of the operator.

The Viking "Five Hundred" has been designed for either crystal or VFO control. Instant bandswitching, the "Five Hundred" is effectively TVI suppressed and filtered . . . contains a Pi-L network output circuit, with silver plated final tank coil, capable of loading virtually any



antenna system. Safety and protective features include: a tamper-proof, key-operated mainswitch; cabinet interlocks; excitation and bias failure protection; fused fila-. ment and plate supplies; and high voltage time delay.

Other Features: Built-in VFO is temperature compensated and extremely stable; high gain audio circuit with push-to-talk control; timed sequence keying which applies wave shaping to the keyed amplifier stages for perfect "make" and "break" on your keyed signal; low level audio clipping.

The Viking "Five Hundred" is available completely wired and tested or as an easy-to-assemble kit. The RF unit is housed in an 18 gauge steel cabinet, finished in attractive maroon and grey with green nomenclature. Power supply cabinet is finished in maroon enamel. Dimensions: RF unit - 11%" x 21%" x 17%". Power Supply - 10%" x 20%" x 15%": Total Shipping Wt.: 200 lbs.

Cat. No. 240-500. Viking "Five Hundred" Kit complete with tubes, less crystals, key and microphone......



Amateur Net

Cat. No. 240-500-2. Viking "Five Hundred" wired and tested with tubes, less crystals, key and microphone.

\$799.50 Amateur Net

NOTE: Scheduled for September delivery - prices subject to revision at time of delivery.



Johnson Amateur Equipment is sold only through Authorized Johnson Distributors—most offer convenient time payment plans. For complete information see your distributor.

Capacitors • Inductors • Knobs • Dials • Sockets • Insulators • Plugs • Jacks • Pilot Lights

This compact transmitter gives you outstanding flexibility and performance . . . power to punch through terrific QRMI The "Valiant" may be operated by built-in VFO or crystal control . . . VFO is temperature compensated and extremely stable – operates in the 1.75 to 2.0 mc. and 7.0 to 7.45 mc. ranges. High efficiency pi-network tank circuit matches antenna loads from 50 to 600 ohms . . tunes out large amounts of reactance . . final tank coil is silver plated. Other features: Complete TVI suppression; timed sequence keying; high gain push-to-talk audio system; low level audio clipping; built-in low pass audio filter; self contained power supplies; and single knob mode switching.

The "Valiant" is available completely wired and tested or as an easy-to-assemble kit. Dimensions:  $115/8'' \times 211/8'' \times 173/8''$ . Complete with tubes, less crystals, key and mike.

Cat. No. 240-104. Viking "Yaliant" Kit.... \$34950

Amateur Net

Cat. No. 240-104-2. Viking "Valiant" wired and tested.....Net Net \*P.E.P. input with auxiliary SSB exciter



#### 90 watts P.E.P. input SSB! AM and CW at the flip of a switch! VIKING "PACEMAKER"



Designed for the amateur who wants more than just a single sideband exciter, the exciting new Viking "Pacemaker" has the power to put it in the transmitter class with unmatched flexibility of operation and control. Completely self-contained and effectively TVI suppressed — bandswitching on 80, 40, 20, 15 and 10 meters. Extremely stable built-in VFO operates in 3 to 4 mc. region. "Foolproof" voice controlled operation — VOX and anti-trip controls easily adjusted. Pin-etwork output circuit will load virtually any antenna system . . . plenty of power here, too, to drive conventional or grounded grid amplifiers up to a full kilowatt.

Handsome maroon and grey cabinet . . .  $115\%'' \times 211\%'' \times 17\%''$ . Supplied as a completely wired and tested unit only -- all tubes and crystals furnished, less key and mike.

Cat. No. 240-301-2. Viking "Pacemaker" \$49500 wired and tested.....

Amateur Net

### JOHNSON AUDIO AMPLIFIER

#### Self-contained 10-watt speech amplifier with power supply

The Viking Audio Amplifier is designed for driving high powered modulators, such as found in the Viking Kilowatt. Completely self-contained, with speech clipping and filtering incorporated for higher average modulated carrier power while maintaining maximum intelligibility.

Three inputs are provided; a high gain, high impedance input for use with crystal or dynamic microphones; a high impedance input requiring approximately 85 mv for use with a remote microphone amplifier or low level speech system; an unbalanced 680 ohm input for use with a phone patch or 500-600 ohm line.

Output transformer feeds a 500 ohm line or modulator grids directly. Audio filter limits frequency range to 3500 cycles, and an adjustable clipper provides up to 20 db clipping. Control circuit for push-to-talk operation, if used, is routed through from microphone input to output connectors.

Available wired and tested or as a complete kit with tubes. Dimensions: 8"x53%"x137%".



Cat. No. 250-33. Viking Audio Amplifier Kit....

.\$7350 Amateur Net

Cat No. 250-33-2. Viking audio amplifier wired & tested..\$99.50 Amateur Net


2833 SECOND AVENUE SOUTHWEST · WASECA, MINNESOTA

See your distributor. Johnson Amateur Equipment is sold only through Authorized Johnson Distributors-most offer convenient time payment plans. For complete informa-

Capacitors . Inductors . Knobs . Dials . Sockets . Insulators . Plugs . Jacks . Pilot Lights

tion see your distributor.

So you want \$149.50 for a Slicer!



That's a down payment on a house! What's in there — gold plated coils?

> Okay, so we surrender. --- No gold plated coils, but filters, and boy, they cost money, and toroids for stability and full electrical bandspread.

> You see, most slicers on the market are of the phasing type, and without trying to beat a dead horse we think better results are obtained with filters, even if they are more costly.

> A look at the characteristic of the sideband filter in our slicer shows what we mean. We're trying to take some of the mystery out of this sideband thing, so we'll try to make it fast. The GSB-1 was designed to take in an I.F. frequency of 455 kc  $\pm 3$  kc and its output plugs into almost any phonojack. Both these facilities are available in most receivers with little difficulty, and the GPR-90 already has the jacks and switches in place.

### So what good is the thing?

I can tune in an SSB

signal without the slicer. It's a little tough, but I can do it! Well, so you can, but here's why a slicer can help you.

First . . . Selectivity—The GPR-90 is a pretty selective receiver, yet in its widest position the bandwidth at 40 db down is 17 kc wide and the narrowest 5.5 kc. The slicer filter has a bandwidth of 4.5 kc at 40 db down, and this is cascaded with the selectivity of the receiver, so that the received aperture against very steep skirts is 3 kc. Since SSB is usually confined to 400 cps to 3 kc, the entire pass band is filled with intelligence.

- Second... Noise—Within reason, the narrower the pass band the less the amount of inherent noise.
- Third . . . Product Detector—The usual receiver with power or grid leak detector is excellent for AM, but falls down considerably when carrier is supplied locally (BFO on.) On strong signals over-modulation cccurs and requires considerable manipulation of gain controls. Linear or diode detection tends to wash out in the presence of a strong adjacent signal. The product detector in the slicer eliminates these defects.

Fourth...


Reduced tuning rate—The dial on your receiver tunes a signal through the pass band so rapidly that the receiver B.F.O. control must be used. The band spread dial in the slicer which is calibrated in CYCLES per second, enables the signal to be tuned in with ease.

The above advantages adhere not only for SSB but for C.W. as well, and even double sideband A.M. with carrier fares better when selectivity rather than quality of reproduction is required.

So that's what you spend your money for. You don't have to buy our slicer to do it. You can buy kits and make Q 5er's and put in Q multipliers, but when you're all done you could have bought all the convenience in one matching package, the GSB-1 for \$149.50.

### The TECHNICAL MATERIEL CORPORATION

# Single Sideband Adapter- GSB-1



The TMC Model GSB-1, Single Sideband Adapter is a filter type slicer permitting accurate and simple tuning of SSB signals.

The 455 Kc input is converted to a low frequency by means of a mixer and oscillator combination which allows selection of either sideband. The difference frequency is fed to a carefully designed and manufactured bandpass filter, which restricts the band width to 3 Kc at the 6 db points. This filter is so effective that the skirt width 40 db down is only 4.5 Kc. The filter output, in turn, is fed through a second mixer, or product detector, where it is combined with a stable 17 Kc local oscillator. The result is once again passed through a filter having a cutoff at 5 Kc, thus eliminating all unwanted mixer products. The output is a relatively noise and interference free audio signal.

The TMC Model GSB-1 contains a number of features which make it a more useful device. Since single sideband signals require critical frequency adjustment, this unit has been provided with electrical band spread which reduces tuning to the point of greatest simplicity and ease. In addition, AVC is provided within the Model GSB, over and above that which already exists within the receiver, thus serving to further prevent powerful local stations from overloading the slicer. A noise limiter, which reduces impulse peaks, has also been included in this unit.

The Model GSB-1 although originally designed for use with the Model GPR-90 receiver (which already provides the proper terminals) may be used with any receiver which will provide .3 volts (rms) R.F. input at approximately 455 Kc and where access to an audio grid is available.



Illustrated with the GSB-1 (right side) is the TMC Receiver GPR-90 (center) and the companion speaker - Bulletin 1790.

# The TECHNICAL MATERIEL CORPORATION

#### FRONT PANEL CONTROLS:

- Power ON/OFF Switch
  - AVC ON/OFF Switch
- SSB-AM Selector Switch
- Upper or Lower Sideband Selector Switch
- Noise Limiter ON/OFF Switch
- AVC FAST/SLOW Switch
- Main Tuning

#### SPECIFICATIONS:

FREQUENCY RANGE:

- 452-458 Kc.
- TYPE OF RECEPTION:
- AM, SSB (Upper or Lower), CW IF INPUT VOLTAGE:
  - 0.3 volts rms (normal) for 0.3 volts rms audio output.
- IF INPUT VOLTAGE RANGE: 0.1-10 volts rms (with AVC).
- AVC CHARACTERISTIC: With 40 db change in input signal,
  - output remains constant within 9db
- INPUT IMPEDANCE:
- High-from IF.
- OUTPUT IMPEDANCE:
  - To match audio grid.
- INPUT POWER:
- 115 volts, 50/60 cycles, 46 watts. CABINET SIZE:

12" wide x 10" high x 15" deep. Matches GPR-90 for height & depth

> TMC Single Sideband Adapter GSB-1 (Bulletin 194Q) Complete with all instructions AMATEUR NET

> > 87

(Continued from page 82) 75A-4 receiver. The Batavia ARC project is building hve 10-meter walkie-talkies. GHU renewed as EC for Jefferson County. K2GBN now is in New Jersey. ZOC, ALR, and 10-meter wakie-talkies. GHU renewed as EC for Jefferson County. K2GBN now is in New Jersey. ZOC, ALR, and OkH lost 2-meter antennas in a recent storm. ENI now is in W6-Land. QBD gave an interesting talk and demonstration on transistors at the RAWNY. K2KTK gives code practice each Wed. at 2100 EDST on 3551 kc, then tunes the band for contacts. The Watertown ARC elected the following officers: KN2PDL pres.; GHU, vice-pres.; KN2PDJ, secv.; SPE, treas. The Corning ARC received from Mr. Cilley a gift of 4 acres on which to build a club house. The high school at Clinton. N. Y., has an informal club, which merts each Friday. The KBT held an auction night in April. K2-HPT and KIN dropped the "N" from their calls. New calls in Elmira are KN28 RYP, RSL, and RTQ. K2HPT is put-ting together a DX-100. KN2PKT has WAS confirmed. The RARA heard K2DQ on converters. simplified equip-ment for use with b.c. receivers. K2QQO put up a new 21-Mr. beam in mid-February and worked 88 countries for a total of 115. Traffic: (Apr.) W2RUF 281, K2LSF 264, W2ZRC 194, K2IYP 113, W2EMW 84, JIR 81, OE 74, K2AMZ (2, W2RUT 54, GBX 43, SIV 39, K2KNV 37, KXE 37, ISR 34, W2ZLT 33, K2KTK 32, CUQ 24, W2COB 22, BKC 17, FEB 15, RQF 13, FPW 10, IEP 4, K2QQO 4. (Mar.) W2ZRC 205, K2KXF 26. WESTERN PENNSYLVANIA - SCM. R. M. Heck. W3NCD - SEC: GEG. RMs: UHN, NRE, NUG, and GEG. PAMs: LXE and AER. Reports from the Mon Valley ARC (2HV) are that BFA and DZW now hold General Class tickets. The club's Sun., 1-r.m. meeting on 3980 kc, is for club news and information to members. At the last meeting

ARC (ZHV) are that BFA and DZW now hold General Class tickets. The club's Sun., 1-r.m. meeting on 3980 kc, is for club news and information to members. At the last meeting Don Pavlack gave an interesting talk on transistor theory and use. The Steel City ARC (KWII) reports regular monthly meetings are well attended. WN3AYY was c.w. Novice Sweepstakes winner for W. Pa. WN3GEN (the XYL of NKM) is working 40-meter c.w. NKM did FB in the SS. WHY and SVJ have purchased most of the parts necessary for the club's s.s.b. job. APN is on 10 meters with an FB signal. UHM is watching stock cars. RSL fixed up the club transmitter. The Cumberland Valley ARC is planning a visit to the Potomac Edison Power Plant at Williamsport Md., arranged by the South Penn. Power Co. Club in-structors expect to have a number from their classes ready for their Novice exam soon. Hamietur News, the Horse-shoe Radio Club (QZF), congrats Don Slee and his XYL on the arrival of a new jr. operator. FZT and WN3GAS are on with new tickets, and ZUF is joining the YLRL. Novice Contest results show WN38 BZD, 57 points; EGV, 37.5 points; BVK, 22.5 points. ZUH is on 15 meters. YPA was home from Lehigh University for Easter. FZT has an AR-3 receiver and home-brew rig. YOZ has a new antenna. ZUG again is mobile. ZVA has a new Gonset and is going mobile. KQD will be mobile soon. TAW has a new transmitter and WN3DPH has a new SX-99. The Radio Association of Frie is in the process of clearing directors. New faces at the meetings are ZLD, FVH, ZBF, and WN3DLM. At a recent meeting Lewis McCoy, 11CP, from the ARRL, gave a very interesting talk on TVI to a turnout of about 50 annateurs. AWV, of Corry, reports ten hams a tpresent active in that area. A new call is WN3GNC. LIG has a new 500-watt rig. NVB is doing real well in services radio work. OIE is busy signtsceing in Florida. ADN is joining the ranks of s.s.b. BFB, KLD, and STK participated in a recent search for a missing light aurcraft. QN is in a new QTH, VGT has been transferred to tickets. The club's Sun., 1-r.M. meeting on 3980 kc. is for athlet active ratio with other of the basis schward in Florida. ADN is joining the ranks of s.s.b. BFB, KLD, and STK participated in a recent search for a missing light aircraft. QN is in a new QTH. VGT has been transferred to Pittsburgh by his company. The club's new Comtruck has new lettering, and at least one rig soon will be operating. The Breeze Shooters Net meets Mon. at 8 P.M. 29 Nec. Check-in time may change to 2100 local time so keep in touch with the BSN for the official dope. ABW and ZRW have new beams up. A new ham is WN3GCB, the son of ERIJ/ERK. EXD now is General Class. UJP has a new 65A. BEX was the best hamfest ticket salesman, selling mostly to non-hams, reports UJP. UHN reports Novices BVE and EMV passed the General Class exam. Traffic: (Apr.) W3WIQ 1292, YUI, 148, W90ZQ/3 135, W3UHN 50, SIJ 32, NCD 20, LSS 17 VKD 7, BZR 1. (Mar.) W3NRE 148, YUL 126, NUG 11. (Feb.) W3NUG 17.


#### **CENTRAL DIVISION**

**CENTRAL DIVISION** ILLINOIS — SCM, George T. Schreiber, W9YIX — SEC: HOA. RM: BUK. Asst. RM: CTZ. PAM: UQT. Cook County EC: HPG. Section Nets: IEN, phone, 3940; ILN, c.w., 3515 kc. Brothers PFC and KKN are sporting new rigg, 350 and 150 watts, respectively. Other new equip-ment: UZE and VNW. both with DX-1008; K9AXL, a Globe King; and K9AMD, an Elmac in a new Mercury. Prexy BSA of the Mississippi Valley Radio Club reports attendance never was so good. At the end of this column you will find the final traffic total of MRQ. Asst. RM. who has retired from business and moved to W4-Land. Illinois smatures mourn DXX. Alice Bourke, who died in April. Have you read the FB page which AA writes for Halli-crafters? El. likes his new three-element beam on a 65-foot to wer. KJ lost his 54-footer in a recent windstorm. Congrats to NET and his XYL on a jr. operator. We are glad to report that Director UQT is out of the hospital and on the recovery road. EVZ reports that YWL is now DL4CX and would like

single-sideband contacts with his friends in the Midwest on 20 meters, and that LU8EF is seeking 21-Mc. contacts with Champaign-Urbana stations to contact his son at the university. TLC enjoys Fsk. FrX has completed a seven-stage double conversion receiver. New ORS appointees are SHR, K9CFJ, and UBL A new OES is SPB. A new call heard is KN9CVU, Bricks and sparks flew from the house of OUF, but damage was not great. He's congratulating himself on proper lightning arresters. The Greenville College Radio Club now has 16 members and would like to exchange club newspapers. The club operates KUBJV. The first disaster the St. Clair Amateur Radio Club's truck was used in was when a man (non-club member) climbed in was used in was when a man (non-club member) collimbed in it and committed suicide. The Rockford group is organizing a new club, reports NJG, with forty amateurs interested. The group's 2-meter net is organized for c.d. work. FJY replaced his storm-damaged three-element with a Quad. TXC reports fun with his 10-meter walkic-talkie when the band is open. UAZ sold his homebrew kw. s.s.b. job and TXC reports fun with his 10-meter walkie-talkie when the band is open. UAZ sold his homebrew kw. s.s.b. job and replaced it with a store rig of one-eighth the power. YLU revently bought half interest in a California broadcast sta-tion, but will stick personally to ham bands. CKU would like to hear from old buddies who served in radio with him in China under the call AC2RN. JCX received her A-1 Operator certificate. NII now has au "antenna farm" near Dixon and again is active. NN received WASM and OHA awards from overseas, also a heard card from Chicago the same day. KHJ enjoyed a fast motor trip to California. working mobile both ways. With summer here both OAL and YMI have forsaken radio for boating, but swear to he "back in the fall." JID and K3P EF both passed the General Class exam. EU reports that MARS is going great in the Ottawa Area with a net with 14 members on 2258 kc. UZ has fun on s.s.b. and swears be still can use a bug. The Chicago Area Radio Club Council is talking about a national conven-tion in Chicago in '57. Traffic: (Apr.) W9D0 968, SHR 538. MAK 316, YYG 176, OKI 140, K9CFJ 127, W9ICF 120, AA 91, UB 184, CT2 66, YIX 59, STZ 44, FAW 36, YFO 33. BUK 26, FRP 24, MRQ 24, VHD 24, IDA 23, EDH 19, SXL 16, VYG 176, OKI 140, K9CFJ 127, W9ICF 120, AA 91, UB 184, CT2 66, YLX 59, STZ 44, FAW 36, YFO 33. BUK 26, FRP 24, MRQ 24, VHD 24, IDA 23, EDH 19, SXL 16, VEY 16, VSX 16, JUA 15, PCQ 11, K9AMD 8, W9HPG 7, TLC 7, BA 6, LL 6, PVD 4, YFO 2. (Mar.) W9ICF 56, TNN 41, UBI 10. (Feb.) W9ICF 34. INDIANA — SCM, Seth Lew Baker, W9NTA — Asst. SCM: George H. Graue, 9BKJ, SEC: QYQ, RMs: DGA. JBQ, TQC, and UQP. PAMs: CMT, EQO, and UXX. WW resigned as RM for KFN and TQC has taken over this position. Other appointments: DD7, HST, and LD5 us OFSs; JZU, PUD, and TTB as OESs; BKJ, HfIN, and IFZ as OOs; and DZC as OBS. New ECs and their counties: C2Z Pulaski, EHE Porter, HRW Dubois, PIN Whitley, and VPJ Fayette. HUF is Radio Officer for Howard County. EQO reports IFN traffic as 173 and WWT reports 121 for RFN. EHZ repor replaced it with a store rig of one-eighth the power.

by FO, the former entor, rease send news terms to her. Several clubs now have monthly papers, among them Kokomo, Connersville, Indianapolis, South Bend and South Bend Mobile, Terre Haute, and Evansville, The Tri-State College ARC elected 1TVL, pres.; 9KLO, vice-pres.; and OKV, secy-treas, The club station, PMZ, is on 80, 40, and 20 meters. Ex-9QVX now is K4HXP, operating from Winter Park, Fla., on 10, 15, and 20 meters. LSZ was voted a Hoosier Courtesy Award at the 1RCC meeting. IAG won an NC-300 at Dayton. UQP won a Naval ROTC 4-year scholarship at Northwestern U, BUQ received an OT certificate. EQZ, HRY, LSJ, VMI, and YIT have DX-100s. A new Novice at Kewauna is KN9CWC, JBQ expects to be on soon with 810s running 700 watts. EAO, LSG, and BEY are mobile. HIU has a half-hour spot on WBRD on Sundays. MJN now is Gen. Class and CUT is Tech. KDY is back on the air after a round-the-world trip. State-wide frequencies for RACES are 50.7 a.m., 145.2 a.m., and 147.3 f.m. Contact ZKX, State RACES Officer, or QYQ, the SEC, for information on local frequencies. HQF has an NC-300, YFD has 105 worked and 63 confirmed and FGX has 91. Vincennes has a new club organized with RVM as pres. VPJ has a 2 meters. GNA and MYI have Elmac mobile rigs. The Kokomo Club holds regular AREC drills on 80, 40, and 6 meters. Those making BPL were NZZ and KTX. This seare as meadilion for KTX. Be sure to send in your traffic reports so we can maintain our position among the leading sections. Traffic: (Apr.) W9NZZ 650, ZYK 405. TT 376, TQC 251, EHZ 225, JVO 201, KTX 192, SVL 138. JOZ 102, DGA 86, SWD 64, UQP 64, EQO 63, BKJ 59. WBA 57, VNV 41, NTA 35, AB 22, ALL 21, UXK 21. CMT 19, QYQ 18, HPO 15, LGD 11, STC 10, WTY 10, AZF 8, CC 8, DOK 8, NTR 7, QR 7, AMW 6, DKR 6, WHL 6, HST 4, NSY 4, YVS 3, CDW 2, PPS 2, WLY 2, GDL 1, HUF 1, WAU 1, (Mar.) W9SVZ 56, WUH 41, WISCONSIN — SCM, Reno W. Goetach, W9RQM — WISCONSIN — SCM, Reno W. Goetach, W9RQM —

(DDI I, HUF I, WAU I, (MAR.), WEX.
 WLY 8, WRO 4.
 WISCONSIN — SCM, Reno W. Goetsch, W9RQM — SEC: OVO, PAMs: AJU, NRP, and ESJ. RMs: KQB and BVG, Nets: WIN 3685 kc., 6:30 r.m. daily; BEN, 3950 kc. daily; WPN, 1215, Mon.-Sat., 0930 Sun. Wisconsin mobile and emergency frequency: 29,620 kc. About 425 enjoyed the WVRA Hamiest at Wausau, May 12th. CXY is back at traffic-handling again and a 75A4 now adorns his shack. (Continued on page 90)



For low to medium powers, mobile or fixed station, the Eimac 4-65A is truly one of the most versatile tubes in amateur use today. The least expensive and smallest of the Eimac internal-anode tetrodes, this compact, rugged tube is ideal for all-band CW, AM, and SSB rigs.

Short, heavy leads and low interelectrode capacitances contribute to stable, efficient operation of the 4-65A at high frequencies. The tube operates over a wide range of plate voltages – 600 to 3000 volts with power inputs from 90 to 345 watts – and as with all Eimac tetrodes, it requires low driving power and simplifies transmitter construction.

For mobile use, the radiation-cooled 4-65A is a natural. Its instant heating filament eliminates battery drain during stand-by periods. And through application of filament and plate power simultaneously, no warm-up periods are required.

> For further information on the 4-65A, write the Eimac Amateur Service Bureau or visit your Eimac distributor.



EITEL - MCCULLOUGH, INC. SAN BRUNO. CALIFORNIA The World's Largest Manufacturer of Transmitting Tubes

ILR is working with a 10B s.s.b. exciter. Eight operators manned ZPU/9 at the U. of W. engineering exposition and originated 112 messages. AKY requests all hams in Vernon County to contact him for membership in AREC/RACES. KN96CXL is uew in Green Bay. EIZ has a class of new operators on the way. SQM brought his new final along to operators on the way. KN9CYL is new in Green Bay. EIZ has a class of new operators on the way. SQM brought his new final along to the lumfest. A new operator at GOC is KN9CHK, DYG sent in cards for his DXCC. UDK has a new NC-300. WN9CAN worked a DL4 on 21 Mc. The Blackhawk Club has a new Viking Ranger, KLJ is editor of the *Blackhawk* (*Hatchet*, a newsy club paper. Both the phone and e.w. mets held separate meetings at the Wausau Hamfest, KQB's report on the WIN indicates increased activity, but additional outlets could be used. Both March and April QNI on the BEN were close to 1200, GAB works 81FX diaily at 10 r.M. CST on 144 Mc. 12D Batred a new 50-Mc. inal using a pair of 4-65As. TCJ is driving to the ARRL National Convention in California with a trailer-load of RTTY gear. YQH is the new EC for Winnebago County. GHG has been active on 75. 40, and 20 meters. Newly affi-liated with ARRL, are the Outagamie and Waukesha Radio Clubs. KXK worked MP4QAL to bring his total to 156 confirmed and 167 worked. IVE moved to Arizona. GPI is Wisconsin State Coordinator for MARS, QIQ has a new Viking Ranger. NUC is working 50 Afc. with QRP (3-watt) rig. YLR missed getting a CO2 on 50 Mc. because of a bad relay. KQB is contemplating a change of frequency for WIN to 3535 kc, to get clear of ITV, CCO is busy in Navy radio school. Traffic: (Apr.) W9CXY 192. SAA 129, XPU/9 114. KQB 65, GOC 55, AKY 37, OMT 26, EIZ 18. MCK 17, SQM 15, OVO 10, RQM 10, IZD 5, RTP 5, (Mar.) W9GOC 25.

#### DAKOTA DIVISION

DARGUTA DIVISION NORTH DAKOTA — SCM. Elmer J. Gabel, WØKTZ — There is very little news mainly because of poor band conditions, with practically no day-time activity on the lower frequency bands. It will be necessary to rely on individual and club activity reports if this column is to continue. On May 1st the c.w. boys closed down for the summer. Look for them Sept. 3rd at 1830 on 3670 kc. Traffic: WØLHB 74. WRK 71, KØFEM 68, WØFVG 52. KTZ 34, BFM 26, UBG 21, KLP 19, KØADI 13, CND 9, ATK 7. SOUTH DAKOTA — SUM Lap Data WØFU D. There

RTZ 34, BFM 26, UBG 21, KLP 19, KØADI 13, CND 9, ATK 7.
SOU'TH DAKOTA — SCM, Les Price, WØFLP — There is more net news than anything else this time. The S.D. C.W. Net report by SMV for April shows 13 stations. QNI 89, low 5, high 9, average 6.8; QTC 36, low 0, high 7, average 2.9. The Phone Net had 29 sessions. QNI 974. high 51, low 20, average 33.5, traffic handled 114. UVL blew the choke out of his big rig. There should be more news but no one sends it in. Traffic: WØGDE 39, SMV 39, BQS 38, DIY 23, NNX 23, BQH 18, EXX 12, GWS 12, KØARE 9.
MINNESOTA — SCM, Charles M, Bove, WØMXC — Asst. SCM: Vince Smythe, ØGGQ, SEC: CTX, RMs: KLG and PQL. PAMs: JIE and LUX. ZEL has been appointed ORS. Carl Jabs, formerly 9BVH, paid a visit to the St., Paul Radio Club recently. IXXW attended the Powered Model Aeroplane meet in North East Minneapolis. The Minneapolis Kadio Club will hold its Annual Picuic again this year at the Lake Nokomis Park Pavillion on Sun., Aug. 19th. Everyone is welcome. The Albert Lea hams had a fine display at the annual hobby show. We would like to see more hams check into the Minneapolis. would like to see more hams check into the Minnesota Junior Net. This net meets daily Mon. through Fri. at 1700 CST ou 3700 kc. Net controls are IRJ, KLG, AZF, and ZLV. The St. Paul Radio Club, Inc. held its annual election with the following results: LPX, pres.; PDN, vice-pres.; THY, scey.; and KKO, treas. VBD finally got rid of his TVI and is merrily hamming again. GTX handled seven pieces of traffic on 2 meters. Can anyone beat that? TUS is planning on operating portable on emergency power atop a fire lookout tower. VBS received a CP certificate with a 30-w.p.m. sticker. DQL has been holding down TCC skeds one night a week. Nobody seems to know WDW's OBS sked. so here it is: Mon., Wed., and Fri. at 1815 on 3959 kc. and Sun, at 1700 on the same frequency. VBS worked ZL3GU and KH6AYP. Believe it or not, 47 stations turned in traffic reports this month for another high. The Minnesota Noon Net. moved to <u>40</u> meters for the summer because of band ould like to see more hams check into the Minnesota Junior reports this month for another high. The Minnesota Noon Net moved to 40 meters for the summer because of band conditions on 75 meters. Minnesota nov has another traffic and emergency net. It is called the Minnesota Teen Age Net and is open to everyone 16 years old or younger, It meets on phone at 1700 on 3810 kc, daily. Net controls are WDY, VXO, and CKE. Anyone, regardless of age, having traffic for Minnesota may dispose of it on this net. Traffic WdKJZ 278, WVO 232, TUS 199, KLG 198, DQL 162, RLO 125, GTX 37, UMX 67, IRJ 61, WDW 61, KFN 47, QVR 42, ZBL 39, QXF 35, WMA 34, ALW 30, EHO 28, KWC 23, LUX 24, OSJ 19, NNG 18, KNR 17, QDZ 15, TCK 15, VEP 15, MXC 14, RVO 13, HMV 12, IIW 11, VEM 11, AEE 10. CVD 10, EMZ 10, KXW 10, LST 10, IMJ 9, BUO 7, UMJ 6, VBD 6, ZEL 6, ZLV 6, FCU 5, GGQ 5, OPA 5, LIG 4, VEZ 3, ALW 2.

#### **DELTA DIVISION**

ARKANSAS — SCM, Owen G. Mahaffey. W5FMF — ZJI is a new OPS. K5DKT has graduated from the KN

class. There is a new Novice in Booneville, KN5EUY, A new EC is ZJI, at Huntsville, KRO is in the process of build-ing a kw, rig; he is leaving soon for a short course at Southern Methodist University in Dallas, Tex. Please send in some new. Traffic: (Apr.) W5FMF 17, KRO 6, (Mar.) W5MED 17, KRO 6, (Mar.) W5MED 17.

17. LOUISIANA — SCM, Thomas J. Morgavi, W5FMO — The combination hamfest and lishfry held by the Lake Charles Club was a complete success with more than 125 attending. BMK has his mobile working again. BWZ also is mobile setup aboard his launch, *The Broker*, ZAK is building a new 10-meter beam. Congrats to KNSEVB, who soon will be on with a DX-100. The Deep South Mobile Club of Baton Rouge operates on 3805 ke. Transmitter hunts are held each Sun. at 2 p.M. OVV won the last hunt. HKZ has a new 815 final on the air getting fine reports on 75 meters. Because of pressing duties as Mayor of Lindsay, FKA has been off the air but has his mobile working again. HKZ has a new 813 final or the air getting fine reports on 75 meters. Because of pressing duties as Mayor of Lindsay, FKA has been off the air but has his mobile working again. DLR is putting his DX-100 together, KOQ and SR are thinking in terms of mobile rigs. The Westside ARC, ABD, held a Field Day outing at Fontainbleu State Park. CEW has a total of 212 countries worked. He recently worked Japan on 80-meter c.w. which gives him WAC on 80, 40, 20, 15, and 10 meters. Recently the Crayfish Net of South Louisiana held an all-day picnic at Bayou Corne, with 27 hams and their families attending. Thanks to the XYL of KBBFU for this report. FOR expects to be in Poughkeepsie. N. Y., until about Sept. 1st. He would appreciate contacts on 20 meters with Baton Rouge stations. MXQ reports regularly with a good traffic count. He operates RN5-CAN. the Hurricane Net, and MARS. K5AGJ now has his MARS appointment. YSN is building a new final, p.p.4-2504. SVP has an 43 QSO with KC4USA. K5AE is sweating out the final weeks of school before vacation and DX. BMD is working on a new 813 rig. FMO has gone sideband. Traffic: W5MXQ 144, K5AGJ 52, W5YSN 23, FMO 15, K5AE 5.

MISSISSIPPI - SCM, Julian G. Blakely, W5WZY

Traffic: W5MXQ 144, K5AGJ 52, W5YSN 23, FMO 15, K5AIE 5. MISSISSIPPI — SCM, Julian G, Blakely, W5WZY — The Cleveland Radio Club held its annual hamfest at In-dianola, Miss., on June 10th. Prizes were an NC-98, a DX-35 and a 60-foot steel tower to mention just a few. Director Canfield BSR, attended. It was the first 'fest of the season. A meeting was held recently in Jackson to lay the groundwork for a statewide RACES plan. Attend-ance was good. At this writing much discussion' has been heard about Field Day plans this year. The Rollingfork Club made plans and from the looks of things Field Day participation should double last year's excellent operation. Drop us a line about the plans for your hamfest so that it can be announced in plenty of time. Traffic: W5IGW 118, JHS 61, WZ 26, RIM 4, WZY 2. TENNESSEE — SCM, Harry C. Simpson, W4SCF — SEC: RRV. PAM: PFP. RM: IV. The sincere thanks of all TN members goes to WQW on his retirement as RM after two fine years. FLW reports nice 6-meter openings on three days in April. His many AF4 friends will be surprised to learn that WQT has applied for Army MARS! So has CLM. WQT also reports that the Tenn-Tucky ARC has 3 new Novice, and I new General Class members and says the Birmingham 'fest was really great! Congrats to EIN, new Extra Class. ZZ reports regular Knoxville to Nashville 6-meter skeds with AY, and he is planning a new 32-element colinear. WQW was amazed at working SUF on TN. UVU has a new 80-10-meter 500-watt rig and has given his YL her Novice exam. DMS reports he is now QNI TN with the Tenn. Tech. club station. Orchids to WQW. IV, et al. for a wonderful c.w. meeting in Nashville. Double feature — see the Smokies in full color and HIH in full beard! PL is doing fine and sends regrets at missing the Nashville meeting. BAO, operating mobile on 75 meters with 3 watts, made Cotton Carnival tours and worked stations all over, with SCF as co-pilot. K4GFL reports recomping a visit from WQW, and regular visits from BQG, BAO, and SCF. IV. our new RM, has a kw. on the Novice call. Congratulations, Carolyn, on being Cooke-ville's first YL ham. She will run 70 watts, ten times the power of OM Al. GGM tells of EARS (Emergency Amateur Radio Society, Maury Co.), and 12 students in their new code classes. Our Delta Division Director spoke at the Memphis ARC meeting. This club will hold auchter fine 'fest July 1st at Shelby County Penal Farm (outside the gates). Welcome back to ham radio for ODN, who is building cubical quads for 15, 10, and 6 meters on a 70foot tower. Thanks to both the phone and c.w. nets for their fine emergency operation during the Lexington Tornado. YMB, news editor for WREC-TV, gave out daily smug reminders about the deadline on compulsory auto inspection. You guessed it, he got a ticket for no inspection tag! Traffic: W4PL 351, VJ (9, IV 56, TZD 54, HLR 49, UVL 36, TIE 34, SCF 31, UWA 21, EIN 18, PFP 16, SZI 13, JVM 12, ZZ 11, PAH 7, K4ABE 6, GFL 6, W4PVD 6, PNG 5, HUT 4, YPG 3, TIZ 2, UVU 2, DCH 1, FLW 1, WGCT 1, WGW 1 WQT 1, WQW 1.

(Continued on page 92)



#### **Operator-Designed and Laboratory-Engineered for Amateur Communications**

High Selectivity and Rejectivity Precisely tunes the signals you want, even at high frequencies. Rejects unwanted signals and undesirable noise.

- Easy Tuning and Smooth Operation Unique two-speed control knob provides smoother, accurate tuning and scanning.
- Mechanical and Thermal Stability Highly stable components and construction prevent frequency shift or drift.
- Structural Rigidity and Strength Heavy steel chassis, cast aluminum panel and rugged steel cabinet assure stable, long-life service.

MODEL 4301 SIDEBAND DETECTOR-SELECTOR



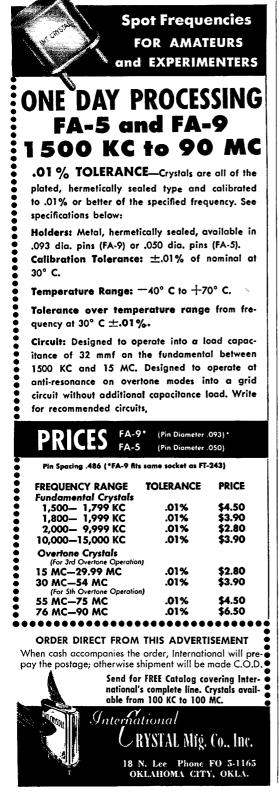
New RME 4301 provides easy-to-tune, stable SSB reception of both carrier present and carrier suppressed types. Plugs directly into the RME Model 4300 receiver or easily connects between IF and audio stages in any other communications receiver. Built-in power supply. Size: 10 in. high, 8½ in. wide, 10 in. deep. Net \$75.00 Model 4302-Matching Speaker in enclosure. Net \$17.50 This completely new receiver includes many deluxe features usually found only in higher priced models. It provides injection control of the beat frequency oscillator. Particularly useful for CW and SSB reception.

Large, evenly graduated, illuminated dial covers all six amateur bands from 1.76 mc to 29.8 mc (160 thru 10 meters). Unique differential 75:1 or 1:1 ratio tuning control. Plates in tuning condenser are triple-spaced to reduce drift and microphonics. Selectivity control with four positions. IF curve is 2.8 kc wide without crystal filter, attenuation 60 db down at 7 kc above or below the desired frequency. Crystal filter has phasing control for variable rejection of unwanted adjacent signals. Excellent image rejection. High sensitivity of 2 microvolts for 10 db signal-to-noise ratio. Temperature-compensated. Drift is negligible after 20-minute warm-up. Extreme stability permits single sideband reception with or without adapter. ANL. Antenna trimmer permits peak adjustment. 4-position function switch. Two coaxial jacks for SSB adapter. 4-ohm speaker terminals. Transmitter relay control.

Controls include: Dual-speed tuning, AF gain, BFO pitch, BFO injection, antenna trimmer, calibration adjust, band selector, RF gain on-off, function switch, 3-position receive-standby-transmit switch, 4-position crystal selectivity control, crystal phasing-rejector control, ANL. Size: 10 in. high, 16½ in. wide, 10 in. deep. Finished in attractive instrument-gray. 117 volts, 50-60 cycle AC.

To own the 4300 means more QSO's! See your EV-RME distributor or write for Bulletin No. 240 --- Q67





#### **GREAT LAKES DIVISION**


KENTUCKY — SCM, Robert E. Fields, W4SBI — SEC: CDA, PAM: YYL. RMs: ZDB and ZDA. Traffic seems to be falling off now that the weather is getting warmer, but we hope to keep both KYN and KPN running throughout the summer. K4DLI reports that he has an allband doublet up now and it is working FB. YOK has qualified for 25-wp.m. CP certificate and is quite active in local AREC drill periods; he also is well on his way toward DXCC with 49 countries confirmed. NGN came through this month with a traffic report of his own. As most of you know, he and Earl combine their report for NIZ. By the time this goes to press 4URF/1 should be a civilian again, and the fellows can start looking for a big signal on the air. He is building p.p. 813s with 100TH modulators and will run approximately 900 watts input. SBI is ill at this writing. I am sorry about the error in the May issue of QST concerning the Mammoth Cave Hamfest. We were too late for a correction in the next issue; however, W1AW, our Headquarters station, did run a special bulletin giving the correct time. Traflic: W4QCD 199, KKW 112, ZDA 90, NIZ 84, ZDB 74, CDA 67, NGN 27, BZY 25, SBI 25, YOK 25, HSI 24 URF/1 13, K4DLI 9, W41SH 9, ZUK 9, SZB 7.


Is binding p.p. 513s with 10511 mountable and with run approximately 900 watti input. SBI is ill at this writing. I am sorry about the error in the May issue of QST concerning the Mammoth Cave Hamfest. We were too late for a correction in the next issue; however, W1AW, our Head-quarters station, did run a special bulletin giving the correct time. Traffic: W4QCD 199, KKW 112, ZDA 90, NIZ 84, ZDB 74, CDA 67, NGN 27, BZY 25, SBI 25, YOK 25, HSI 24, URF/13, KADLI 9, W4JSH 9, ZLK 9, SZB 7. MICHHGAN — SCM, Thomas G. Mitchell, W8RAE — Asst. SCM (c.w.): Joe Beljan, SSCW; Asst. SCM (phone): Bob Cooper, 8AQA. SEC: GJH. BPL certificates were issued to PHA for March and April and to NOH for April. New appointments were issued to GKT as ORS and to SYV as OO Class IV. Despite the poor conditions during April, our traffic total was up twenty-five per cent over the March level. The following stations took part in the February 14/15 Frequency Measuring Test: OSI, IYZ, HPR, AYY, and SPF. It is interesting to note that none of these stations are OO appointees. Reports from the active OOs indicate that most of the offenses are being made by the Novices, particularly in the matter of harmonic radiation above the 7-Me. band. This is a problem of mounting concern and the used to Us indicate that most of the offenses are not the our tow lub is being organized in the region of Antrim and Kalkaska Counties. It is to be known as the Chain O' Lakes Radio Club. Fellows in that area who are interested may contact NUL for details. According to individual reports and activity on the 6- and 2-meter bands. Those bands are not the voids they used to be, fellows. What's more, the fellows who are there are eager to have more company. There doesn't seem to be much activity toward 10-meter AREC mobiles as yet. Perhaps it is too son to expect results, but the decision made at Grand Rapids was unanimous in favor of that as the prime mobile frequency for AREC work in order to provide support to other areas. Traflic: (Apr.) W8FLW 273, NOH 2

Shi (28 19, 16X 10.
 OHIO — SCM, Wilson E. Weckel, W8AL — Asst.
 SCMa: J. C. Erickson, 8DAE; and E. F. Bonnet, 80VG.
 SEC: UPB, RMs: DAE and FYO, PAMs: HPP and HUX.
 The Canton ARC toured the local Bell Telephone plant.
 LPX lost all his antennas in the recent big blow. VWE has
 IO-meter mobile. We regret to report the passing on of DGV and of WJ's father. CVZ built a 10-15-meter converter and a Q multiplier. TXO got WAS in capital cities and an Extra Class license. PBX has a new SX-96. Cincinnati has an active 6-meter phone net. The Marietta ARC celebrated its third birthday and has four new Novices, KN8s AUX, AWS, and BDZ, KN8AGP is operating from Marietta College. New Vienna (pop. 800) boasts 15 hams. The Canton ARC enjoyed a talk by 11CP on "Causes and Cures of TV1." JDN/8 made 66 contacts from Vinton City in the Ohio Q80 Party. KN8AGM is a new ham at O.S.U. UIM has a new club house. KN8AT is a nino-year-old YL. VIY is on 220 Mc. IJG worked 29 states on 6 meters. BVJ is in the inspital. NQQ has a uew DX-100. JWC had a heart attack. CMB needs 2 states for WAS on 6 meters. BJM. EPC, FLD, ICS, LXR, SRM, SZF, and UEM have DX-100 rigs. HZJ is running a kw. on all bands. EQN, chairman of the Ohio Intrastate QSO Party, reports the Ohio Council of Amateur Radio Clubs are GQ, chairman; EMK, vice-chairman; HM, oscy, and AL, treas. We need better coverage on BN on 3580 kc. At 1700 EST Mon, through Fri. The Gallia County RC's new otlicers are KNM, pres.; QVT, vice-pres.; and FCO, Becy-treas. TFV and CQT got their General Class licenses. UPB monitored 3860 kc, at 2 PA. EST and 3580 kc, at 3 P.M. EST Mon, through St. The Gallia County RC's new otheres are KNM, pres.; QVT, vice-pres.; and FCO, Becy-treas.



**Channelized reception**...in the new **HQ-150**, the crystal filter can be used to peak a desired signal and suppress an undesired signal. In combination with the Q-multiplier, a maximum of two undesired signals can be suppressed at variable points within either or both sidebands. Three of these endless operational combinations are—





in both sidebands.



Both suppressing QRM in upper sideband.

#### Yes, the Hammarlund HQ-150 Communications Receiver is really different and much better than other receivers in its price class!

The one big difference is the incorporation of a Q-multiplier, **plus** the Hammarlund crystal filter. This means virtually unlimited combinations of peaking or nulling operational advantages which are not included in any other receiver at any price.

The built-in crystal filter and Q-multiplier, together with unexcelled bandspread tuning,


will result in more solid contacts in today's crowded hambands. If you're looking for a receiver that's **really different**, take a look at the Hammarlund HQ-150—operate it! It has all the inherent quality typical of the HQ series, plus outstanding operational advantages found in no other receivers. Write for complete technical details... ask for Bulletin No. Q-756.





MANUFACTURING COMPANY, INC., 460 West 34th Street, New York 1, N.Y. INTERNATIONAL DIVISION: 13 East 40th Street, New York 16, N.Y.

93



Eimac preformed finger stock is the inexpensive, efficient answer to many circuit and equipment design problems ... Used for efficient electrical contact in high-frequency tuning devices, in coaxial tube sockets, for electronic weather stripping around access doors in equipment, and for dozens of other purposes, resilient silver-plated EIMAC finger-stock is outstandina.

EIMAC finger stock is accurately heattreated to maintain uniform mechanical properties, can be fitted around a  $\frac{1}{2}$ -inch radius, and may be fastened by screws, rivets, clamps or soft soldering.

#### A size for every need -

Single Edge	Width	Doubl <del>e</del> Edge	Width	Klystron Types
CF-100	17/32	CF-200	13/16	CF-700
CF-300	31/32	CF-400	111/32	CF-800
CF-500	13/8	CF-600	21/4	



For further information write our Application **Engineering Department.** 

#### TEL-M°CULLOUGH, INC.

SAN BRUNO CALIFORNIA The World's Largest Manufacturer of Transmitting Tubes

done a wonderful job putting Lucas City RACES on the map. QKR and his XYL were blessed with twins, a boy and a girl. Seneca City has an active 2-meter net. CUZ made General Class. New appointments: BKP, DL, GFE, and SWZ, as OOs. HXB as ORS; PCK as OES. Despite what has been said before, the fifth Dayton Hamvention was the largest, with more than 1900 attending. There were more than 900 at the banquet and 259 took the FCC examinations for various classes of licenses. John Reinartz, K6BJ, was the keynote speaker and spoke on "Reminiscences of Ama-teur Radio." LRR was awarded the trophy for outstanding service to amateur radio and/or the public during 1955. UPB, our SEC, presented the Ohio Council of Amateur Radio Clubs' cup to IKM. representing the Canton Ama-teur Radio Club for its having the largest Field Day score in Ohio in 1955. Prize winners will be announced later. Traffic: (Apr.) W8VTP 336, AXX 170, DAE 138, HNP 86, AL 56, PLQ 49, VWX 35, ARO 33, HR 30, HXB 28, WE 23, CTZ 21, BEW 20, CVZ 18, HZJ 11, QIE 7, DG 3, JDN 2, RO 1, (Mar.) W8LZE 5, PBX 4, BUM 2, LMB 2.

#### HUDSON DIVISION

HUDSON DIVISION EASTERN NEW YORK - SCM, George W. Tracy, W2EFU - SEC: RTE. RMs: BXP and K2BJS. PAMs: GDD and IJG. Section Nets: NYS on 3615 kc. at 1900 EDT; ESS on 3590 kc. at 1800 EDT; NYSPETN on 3925 kc. at 1800 EDT; SRPN on 3980 kc. at 1030 EDT; IPN on 3970 kc. at 1500 EDT; MHT on 3716 kc. each Sat. at 1300 EDT. The Crystal Radio Club celebrated its 25th anniversary Apr. 21st. Albany Association officers for 1956 are ONE, pres.; GPC, vice-pres.; ZOY, secy.; k2CT, treas. APF has returned from a world trip loaded with pictures of hams and places. K2HJX is planning to go mobile. FEN installed a station at the Boy Scout Jamboree in Albany Armory. 8AVT/2 now is operating as K41FT in Roanoke, Va. 2WXQ/2 received his degree from R.P.I. in June. K2HON visited W1SEO in Burlington, Vt. K2B5D is work-ing portable from Lake George for the summer. Edison Award winner JIO was guest of the Schenetady Association in May. New appointment: K2D1M as OO. Endorsements: MHE as OO and OES. Civil defense "Operation Alert" has been rescheduled for the week end of July 20th. The SARA held its Spring Dinner June 1st for members and their families. Your SCM would welcome applications for Official Observer appointments. We need more in the section. How many clubs and independent groups operated during Field Day? Send us a card if you were active. Traffic: (Apr.) W2BXP 210. EFU 60. ATA 52. K2BE 24 AWA 18 BR

Observer appointments. We need more applications for Onicial Observer appointments. We need more in the section. How many clubs and independent groups operated during Field Day's Bend us a card if you were active. Traffic: (Apr.) W2BXP 210, EFU 60, ATA 52, K2BE 32, AWA 18, BBJ 14, EKS 13, W2GDD 9, K2HQJ 7, W2GTC 5, K2CXO 4, W2GTB 4, WWK 4, WZQ/2 4, K2HJX 3, OSY 3, HNW 2, HON 1, W2TYC 1. (Mar.) W2WZQ/2 10, SIAND — SCM, Harry J, Dannals, W2TUK — SEC: ADO. PAMs: NJL and OBW. RM: WFL. Section Nets: NLL, 3630 kc. nightly at 1930 EDST and Sat. at 1915 EDST, NYC-LIPN, 3908 kc. Mon, through Sat. from 1730 to 1830 EDST, WFL reports the operation of NLL with 10 stations per evening handling 176 messages in 25 sessions. The net held its Tenth Anni-versary Dinner with 43 persons in attendance. Guest speak-ers were 1NJM. from ARRL, and K2FZ, from FCC. All hands wish the NLI Net continued success. OBW and the NYC-LIPN roll along in fine shape with 99 different stations reporting in handling 125 messages. KFV is the Second Call Area Director for TCPN and his XYL, KEB, is national secretary for the same net. DLO/4 now signs K4IGX from the East Florida section. Pete is active on all bands and has new Telrex beams for 6 and 2 meters, 15 elements on the latter band. EEN is building cubical quads for 15 and 20 meters. K2CMV completed a 6-meter crystal-controlled con-verter. K2GO passed his Tech. Class exam. KN2RTE joins dad, K2MFD, and sister, K2PFA. The Newtown HSRC, K2LBD, has a new heath VFO. The first YL member of the K2OEE in the last 6-meter opening, Herb will be operating as K2OEE/4 from Sparta, Tenn., during the summer and will have his beault in this direction during band openings. JCA has devoted much of his time to Official Observer work, particularly with regard to check king Novice harmonics. Will have mix beam in this direction during band openings. JCA has devoted much of his time to Official Observer work, particularly with regard to checking Novice harmonics. All Novices are urged to check their transmitters carefully. Bill and this section's OO appointces are ready to assist at any time. HQD is mobiling with an Elmac. 40YO/2 is a new member of the Levittown ARC. New members of the Amateur UHF Club are K2QGT and R. Katz. QPQ won the club's 420-Mc. oscillator contest. PCJ is a new member of the NYRC. New officers of the Columbia U. ARC are K2DPG, pres.; K2JYD, vice-pres.; K2ERS, treas.; K2IWV. tech. dir.; ISDO, comm. mgr. K2DEM has five continents confirmed and is looking for Asia to complete WAC. BO and EC installed new keyers in their Vikings. K2s GHS, JVB, and KMF are using Gonsetson 2 meters. Look for K2GHS/1 from Massachusetts and K2KMF/1 from Maine during the summer on all bands. K2CUT's new Windom antenna has improved his signal. The Anityville Memorial HSRC. K2GKQ, has 70 watts on 10 meters. GP's 2 watts on 144 Mc. reached New Jersey, A new harmonic at HAC kept Ed busy, but not on the air! OBUT's preparation for the Board Meeting kept George off the air but he did manage (Continued on page 36)



### signals with B & W

steps to superior


#### (1) MODEL 5100-B-AN OUTSTANDING AM-CW TRANSMITTER

• high level push-to-talk AM telephony ... 140 watts input • clean CW break-in on all bands ... 180 watts input • sparkling SSB ... 180 watts peak envelope input ... when combined with the 51SB-B companion sideband generator • bandswitched throughout • integral VFO or crystal frequency control • coverage of 80 through 10 meter amateur bands • unitized construction • pi-network final • integral low-pass filter • handsome styling • TVI suppression.





Net Price.....\$475.00



#### (2) Model 51SB-B Generator For Superlative SSB

- completely bandswitched
- voice operated control
- powered by 5100-B transmitter
- No wiring required
- push-to-talk speaker deactivating circuit—TVI suppression • unitized construction.

Net Price . . . . . \$265.00



#### (3) Model 370 Adapter For Reception You Never Dreamed Possible

- truly exceptional SSB reception, select upper or lower sideband at the flip of a switch
- true single signal CW operation suppresses unwanted heterodyne by 50 db
- select either sideband of an AM signal
- may be combined with any communications receiver
- normal operation of your receiver is not disturbed in any way
- Net Price . . . . \$131.50



Net Price . . . . . \$279.50

WRITE FOR LITERATURE OR SEE THESE FINE PRODUCTS AT YOUR DISTRIBUTOR'S Prices subject to change without notice.



### BARKER & WILLIAMSON, INC.

237 Fairfield Avenue, Upper Darby, Pa.




#### (4) Model 51SB Generator For Sparkling SSB With Your Present Transmitter

- easily added to your present B&W 5100-5100B, Collins, Johnson, or other commercial composite home built transmitters
- complete with power supply and tubes
- outstanding SSB transmission from 80 through 10 meters with frequency control provided by your own transmitter
- all the features of the 51SB-B SSB generator at left.

2 or 6 METERS with Tecraft

Tecraft Transmitters For 220, 144 or 50 Mc.

Hi-Level Plate Modulation • Hi-Impedance Mike • Provisions for Metering All Stages • Tuned Antenna Output System to 52/72 Ohm Line • RF Output-Indicator • Power Requirement 6.3 v AC @ 4 amps & 250 v DC @ 250 ma. • Tubes: 6AU6 osc.; 5763 Buf/Dblr; 6360 Buf/Mult; 6360 final amp.; 12AX7 speech amp. & driver; 2–6AQ5 modulators • Power Input to Final, 20 Watts.



Tecraft converters may be had with IF output frequencies to suit the tuning range of your receiver, and provide the ideal system, in terms of extreme sensitivity, maximum stability, low noise, high gain and selectivity.

LOW NOISE FIGURE: Approximately 4 db. 1 microvolt of signal will provide better than 20 db. thermal noise quieting.

**SENSITIVITY:** Approximately 1/10 microvolt input will provide a signal 6 db. over noise level.

GAIN: Better than 30 db.

MODEL: CC5-50, CC5-144, CC5-220 for Collins 75A1, 2, 3......Specify IF 26–30 Mc. Collins 75A 4.....Specify IF 28–30 Mc. National NC-300.....Specify IF 30–35 Mc.

**MODEL:** CC5-50 and CC5-144. For General Coverage receivers. Choose either 6-10, 7-11, 8-12, 10-14, 12-16, 14-18. Any of above in kit form, **\$29.75.** 

CC5-220. For 14-19 Mc. only. Wired only.

AT YOUR DEALER, OR WRITE The

Equipment Crafters Inc.

RIVER EDGE, NEW JERSEY, COLfax 2-0159=

a few hours in the CD Patty. K2GWW is now up to 42 countries. K2KRC handled traffic from W9-Land on 50 Mc. during the opening. BQM had a visit from MP4KDS, ruler of Kuwait, Arabia, who spoke to his home station. DCI completed a 10-meter riz. LCF is conducting code practice on 50.25 Mc. (M-W-F, 1900 to 1930) using m.c.w. for the benefit of Gonset owners. MISK does a similar job on Sat. at 0930 on 28.9 Mc. OKU has a new NC-300. WL vacationed in Florida. K2KTT has VK2 confirmed on 20 meters using only an AT-1 rig. K2MDB is anxious to contact 420-Mc. stations in Brooklyn. KN2QWC added 5 more states toward WAS. A new NC-300 sits on the operating table at IVS. Bob "pinned" his girl friend, Sue, with an ARRL pin1 5ZRA/2. GG's son and your SCM's brother, returned from CN8-Land and is now stationed at Pinecastle AFB, Fla. The Fordham RC will auction equipment for anateurs with the commission from sales going to the Braille Tech. Press. W2RRR and KN2RRR are both members of the Fordham RC K2BTT is looking for groups interested in radio chess in order to get up some matches. Traffic: (Apr.) W2KEB 1366, KFV 1241, VDT 276, AEE 256, K2DEM 240, KXZ 129, W2B0 95, WFL 94, K2GHB 70, W2TUK 67, K2CUI 64, W20ME 57, K2OPJ 49, AMP 29, W2LOK 26, PDU 26, GPI 80, BW HS, LDQ 17, K2DVT 13, W2HAC 12, PF 9, K2EQH 8, W2EC 6, OBU 6, UGF 6, K2ADL 4, W2AYJ 4, DUS 4, ELK 3, JCA 3, K2GWW 5, (Feb.) K2ABW 6. NORTHERN NEW JERSEY — SCM. Llovd H. Mana-

5. (Feb.) K2ABW 6. NORTHERN NEW JERSEY - SCM, Lloyd H. Mana-mon, W2VQR - SEC: IIN. PAM: CCS. RMs: MLW, CGG, and NKD. New officers of the Avenuel Radio Club are K2PVC, pres.; K2IBC, secy. IZXA is a new member of Northern New Jersey. The new call is K25KK. Paul is on from the new QTH with a DX-100 and an HQ-140X. The Bloomfield RACES group again is publishing a very fine monthly news letter entitled The Signal. K2PIM has received his 20-w.p.m. Code Proficiency sticker. Art is adding a new antenna system for 10-meter operation. adding a new antenna system for 10-meter operation. K2MTL now is on 2 meters with a 522 transmitter and new ground plane. The Raritan Bay Radio Amateurs official K2MTL now is on 2 meters with a 522 transmitter and new ground plane. The Raritan Bay Radio Amateurs official club paper, Sideband Splatterings, makes for very interesting reading. Our deepest sympathy goes to QHF in his recent loss and family misortune. GNQ has just completed the first course in a series that he intenda to conduct as RACES Officer for Bergen County. Forty-five student operators attended the course. The April NJN report received from MLW shows 25 sessions held during the month with an attendance of 334 and a traffic count of 247. NJN meets daily at 1900 on 3695 kc. New members are invited to call in at any time. The IRAC held a very successful trans-mitter hunt and picnic on May 13th, YGM is spending lots of time at his home QTH tutoring candidates for the Novice exam. A new net has come into being in Northern New Jersey on 10 meters at 1705 each day. It is composed of guys and dolls who work mobile on the way home from work. Name of the net is Nuttynet. The IRAC meeting noom is open for code practice sessions every Mon. at 1900 hours. The address is Community Bldz., 1143 Clinton Ave., Irvington. New members are invited to attend. HXU is back after a year of QRL. NIY still is limited to few DX contacts and ragchews. KN2SEB is a new ham in River Edge. After only two weeks on the air George had worked seven states with his Viking Adventurer. RGV reports for the Lakeland Amateur Radio Assn., which held its picnic on June 10th in celebration of its 10th anniversary. The affair was a very successful one with rigs on 6 and 2 meters guiding guests to the bicinic scene. The program consisted on June 10th in celebration of its 10th aniiversary. The affair was a very successful one with riss on 6 and 2 meters guiding guests to the picnic scene. The program consisted of a hidden transmitter hunt, contests for children, games for all, and FB prizes. LRO is doing some rebuilding on the low frequencies and on 2 meters. GVU has qualified for Class I OO. The Raritan Valley Hadio Club meets the lst and 3rd Fri, of each month at 2000 hours at the club house in Middlebush. Anyone interested in becoming a member Chees 2 (O., the Markan Valley Mattice Gub Meets the 1st and 3rd Fri. of each month at 2000 hours at the club house in Middlebush. Anyone interested in becoming a member should attend a meeting or contact K2JOM. CVW should be back in full stride with the closing of college, K2DHE is the new RACES RO for Monmouth County, Our thanks to ENM, the retiring RO. The coming of warmer weather has necessitated that K2ICE increase the speed of the blower mounted in the Gonset Communicator. We look for a clean take-off any moment now. NIE is becoming an expert with the varnish brush aboard mobile NIE, the cruiser Jane K. K2IPR is looking for teletype contacts on 2 meters. Look for him on the low end of the band. K2POO now is General Class, DVD is a new member of the 2-meter gang. Traffic: W2MLW 234, K2EQP 107, KGB69, W2BRC 43, K2MTL 25, W2OXL 16, CFB 8, NIY 6, GVU 5, CVW 2, K2JOM 2.

#### MIDWEST DIVISION

IOWA -- SCM, Russell B. Marquis, WØBDR -- New officers of the 75-meter Phone Net are CSP, BDR, FLM, GKN, HNE, and LPW, directors; YUA, net control; KJN, ERP, BTX, and KØBEC, alternates: WLY, secy. NGS vacationed in Arkansas. BDR visited the Davenport and Clinton Clubs. SLC has a new Eldico transmitter. The Fort Dodge Club has organized a 6-meter emergency net with five stations active so far. KNØDTC has 2nd-class phone license. KNØDPT, BRE, CQC, DHQ, AAF, and (Continued on page 98)

### HOW MUCH SHOULD YOU PAY FOR A GOOD ROTARY BEAM?

The only true measure of value is (a) performance and (b) amount of aluminum per dollar cost. Study these specifications—compare them—and you too will agree, along with thousands of hams, that GOTHAM beams are best!

TYPE OF BEAM. All Gotham beams are of the full halfwave plumber's delight type; i.e., all metal and grounded at the center. No wood, tuning stubs, baluns, coils, or any other devices are used.

GAIN. Gotham beams give the maximum gain obtainable. Our 2-element beams give a power gain of four (equivalent to 6 db.); our 3-element beams give a power gain of seven (8.1 db.); and our 4-element beams give a power gain of nine (9.6 db.)

**FRONT-TO-BACK RATIO.** We guarantee a minimum F/B Ratio of 19 db. for any of our 2-element beams; 29 db. for any of our 3-element beams; 35 db. for 4-element beams.

MATCHING. Matching of the transmission line to the beam is extremely simple and quick. Everything is furnished and the matching is automatic. No electronic equipment or measuring devices are required.

ASSEMBLY AND INSTALLATION. No special tools are required for assembly and installation. Entire job can be done by one man in less than an hour. Full instructions are included with each beam.

**MAST.** Any Gotham beam can be mounted on a simple pipe mast. Diameter of the pipe should be between 34'' and 1%''.

STANDING WAVE RATIO. A very low SWR of approximately 1.5 to 1 will result from following the instruction sheet, depending on the height above ground and the surrounding area. If an SWR indicator is available, Gotham beams can be quickly and easily adjusted to 1.1.


STANDARD AND DELUXE BEAMS. Standard beams in the 6, 10 and 15 meter bands use  $\frac{5}{6}$ " and  $\frac{34}{4}$ " tubing elements; the deluxe models for these bands use  $\frac{7}{6}$ " and 1". In 20 meter beams, the standard has a single boom, while the deluxe uses twin booms.

### NEW VERTICAL ANTENNAS

ENGINEERED VERTICAL ANTENNAS for 40 meters, 80 meters, 160 meters. Gotham proudly announces three vertical antennas for operation on 40 meters, 80 meters, and 160 meters. Each antenna is absolutely complete with 2–12 foot lengths of tubing and a loading coil, can be assembled in less than two minutes, and requires no special tools or electronic instruments for adjustment and operation. Radiation is omnidirectional, with maximum radiation at the very low angles necessary for DX operation. These three vertical antennas have been developed over a period of three years in response to requests by hams for efficient, fool-proof, small-space, low-cost antennas for 40, 80, and 160 meters. Literature available.

#V40 vertical for 40 meters	.\$14.95
#V80 vertical for 80 meters	.\$16.95
#V160 vertical for 160 meters	.\$18.95

**HOW TO ORDER**: Send coupon with check or money order directly to GOTHAM or visit your local distributor. Immediate shipment by Railway Express, charges collect. Foreign order, accepted.



This Full Size Gotham Cost Only \$21.95 And Brought In 87 Foreign Countries, All Continents And 30 Zones On 35 Watts!

#### MAIL THIS COUPON TODAY! 10-DAY MONEY BACK GUARANTEE

GOTHAM Dept. QST 107 E. 126th ST. NEW YORK 35, N. Y.				
		K 35, N. Y.		
Enclosed find check or money-	order for:			
2 METER BEAMS				
Deluxe 6-Element	\$9.95	12-EI \$16.95		
6 METER BEAMS	12.95	T match 14.95		
Deluxe 3-El Gamma match		T match 24.95		
Std. 4-El Gamma match	16.95	T match 19.95		
Deluxe 4-El Gamma match		T match 28.95		
	20.75			
10 METER BEAMS	11.05			
🗍 Sia. 2-El Gamma maich 🗍 Deluxe 2-El Gamma maich	11.95	T match 14.95		
Std. 3-El Gamma match	16.95	T match 21.95		
Deluxe 3-El Gamma match		T match 25.95		
Sid. 4-El Gamma match	21.95	T match 23.93		
Deluxe 4-El Gamma match		T match 30.95		
<u></u> ,	27.75			
15 METER BEAMS				
Std. 2-El Gamma match	19.95	T match 22.95		
Deluxe 2-El Gamma match		T match 32.95		
Std. 3-El Gamma match	26.95	T match 29.95		
📋 Deluxe 3-El Gamma match	36.95	T match 39.95		
20 METER BEAMS				
Std. 2-El Gamma match	21.95	[ ] T match 24.95		
🗍 Deluxe 2-El Gamma match	31.95	T match 34.95		
Std. 3-El Gamma match	34.95	T match 37.95		
Deluxe 3-El Gamma match	46.95	🗍 T match 49.95		
(Note: Gamma-match beams u		ohm coax.		
T-match beams use 300 ohm lin NEW ! RUGGEDIZED HI-GAIN (		METER DEAME		
Each has a TWIN boom, extra he				
hardware and everything needed.	Guarantee	d -		
high gain, simple installation and al	l-weather re	·		
sistant. For 52, 72 or 300 ohm tran Specify which transmission line you v	ismission line			
Beam #R6 (6 Meters, 4-El) Beam #R10 (10 Meters, 4-El)	40.9	5		
Beam #R15 (15 Meters, 3-El)	49.9	s l		
Name				
Address				
City	Zone.	State		

97



### PERSONNEL WANTED.

#### FACTORY MANAGER

Must be capable of supervising following departments: Engineering, Drafting, Sheet Metal, Tool and Die, Electronic Production, Painting, Mechanical Production, etc. Plant employs approximately 200 people.

#### PROJECT ENGINEER

Capable of designing and constructing prototypes for amateur-commercial trans.-recvr. equipment to 500 MC.

#### PRODUCTION SUPERINTENDENT

To have complete charge production lines - approximately 100 women covering trans.-recvrs., production scheduling, etc.

#### CHECK-OUT MAN

For Transmitter/Receiver production line.

#### LABORATORY DIRECTOR MANAGER

Complete charge of small commercial electronic lab. (15 men.) Work with Chief Engineer.

#### TECHNICAL WRITER

To write instruction book material, assist with bill of materials, and answer technical letters.

Moving expenses paid, group life insurance. Plant located in the San Fernando Valley, adjacent to Los Angeles. Send complete resume including photograph, salary requirements, etc. in first letter. Amateur Radio License Preferred for All Positions Listed Above.

> Address F. R. Gonset, Personal AT



AAK have dropped the "N." KN9EMR is a new Novice. RQW received an OBS appointment. Lewis McCoy, IICP, from ARRL Headquarters, visited the Cedar Rapids and Sioux City Clubs giving talks on TVI. GIT has a 70-foot vertical. RFC has a sked with KC+USA. K3DBW and YI are new TLCN members. YHP is whipping out a local v.h.f. newsletter for the Quad City Area is growing by leaps and bounds. The Midwest Division Director, Iowa SCM, and SEC all belong to the Central Iowa Amateur Club. BDR has a new NC-300. QQA made WAS on 75-meter phone. 6WLY/0, Volga. worked KC4USA on 40-meter c.w., being told he was their first QSO on that band. Traffic: (Apr.) W9SCA 1162, BDR 1103, BJP 364, LGG 329, LCX 263, CZ 171, QVA 117, LJW 88, BLH 68, Y1 40, UTD 33, KJN 30, KøDBW 27, WøKVJ 23, NGS 21 NYX 21, PKT 7. PTL 17, K3WAD 13, WøWF 12, K3BAX 10, WøCLS 10, DJY 6, EEG 5, JFJ 4, FNIZ 3, FDM 2, GQ 2, QQA 2. (Mar.) WøWFD 64, IKP 14, GQ 8, KØASR 7. KANSAS — SCM, Earl N. Johnston, WøICV — SEC: PAH, RM: QGG. PAM: FNS, Congratulations to our new RM, QGG. Besides taking on the RM job Jim is EC for Zone 7 Woodson, Allen, Bourbon, and Neosho Counties. OBS operating on 3810 kc., and ORS. The Scott County c.d. station, YLO, set un at the state lake Apr. 7th for a demonstration for Boy Scouts. Mobiles MI, EUP, OWJ, and LIF, with ZUX and YLO at the fixed station, were in close contact during the test. ZUX, while tuning on ti neters for alleged TVI Apr. 4th, heard eight or nine 5-9 plus signals from the 8th and 9th district, MOX/Ø has a new crystal converter for 2 meters. On May 2nd about 20 stations from Kansas, Oklahoma. Texas, Nebraska, Indiana, Ohio, and Missouri were heard. Louis's daily sked with QDH, of Salina, clicks about 50 per cent of the time. KØFLJ is the new call at Forbes AF Base. Recent high winds took KØFEI'S 15-meter beam but the tive-ele-ment Telrex on 20 meters came through OK. Incidentally, KØFEI 628, W3BLI 443, NIY 205, FNS 174, MIXG 155, QG 615, OHJ 125, TNX 117, ABJ 75, SAF 57, TVNI 45, QG 62 6, FDJ 25, RXM 23, VZM 15, WYR/Ø 15, TNA

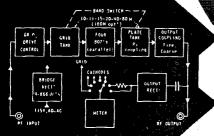
10. ECD 2. MILEONY I. (Mail) WHOLE MOS. (MGEP — MILSOURI — SCM, James W. Hoover, WØGEP — SEC: MFB. PAM: BVL. RMs: OUID and QXO. State nets: Mo. Emergency Net, Mon., Wed., and Fri., 3900 kc. 1800 CST; and Missouri Net; Mon. through Fri., 3580 kc., 0700 and 1900 CST. All Missouri stations are invited to participate. Reports indicate that April was "new equipment month" in Missouri with OMI and ZHI, NC-300 receivers: VTF and KØBWT, Viking transmitters: TDR, an EE-2 electronic key; JHY and ECCO, 10-meter walkie-talkie; ZYI, a Heathkit VFO: SZT, a 500-watt Clobe King; VTF, a 10-meter beam. OMM and CPI both reported that a good time was had at the Eureka Springs Hamfest. WIC and KØBDT are now operating s.s.b. KØACK is trying 6 meters. SAK received his high school diploma on May 11th. CBV is back on the air after a long absence. RTW is trou-Reverse SAK received his high school diploma on Niav 11th. CBV is back on the air after a long abscnee. RTW is trou-bled with a weak signal because of loading problems on a new antenna. ETW will be at Pt. Reilly, Kans, for a 6-week ROTC summer camp this year. PME, Missouri's stellar OO, is suffering from spring fever but managed to get out annuber of OO notices. TDR received a CP-25 certificate. FCE will have more time for traffic since being relieved of his duties as acting chief of police. JIIY is now mobile on 10 meters. The 6-meter gang had a field day with the open-

his duties as acting chief of police. JHY is now mobile on 10 meters. The 6-meter gang had a field day with the open-ing on April 15th. New appointments this month are JHY and K1AWC, as OOs, YKC and RWG as ECs, and K'AWC as OBS. Twenty-one stations answered roll call on the Springfield Emergency Net. 29,626 kc. during the last session. Traffic: (Apr.) WØCPI 1128, GAR 626, GBJ 522. BVL 119, OMM 94, OUD 89, RTW 61, KIK 52, IIR 44, WAP 41, CKQ 31, VPQ 30, HUI 25, SAK 24, YKC 23, GEP 11, KØBDT 9, WØKA 8, QFD 8, TDR 7, EEE 6, MFB 6, QMF 6, VPP 6, BUL 2, ECE 2, VTF 2. (Mar.) WØTDR 41, KA 28, JHY 3, QFD 2. NEBRASKA — SCM, Floyd B, Campbell, WØCBH — Asst. SCM: Tom Boydston, ØVYX, SEC: JDJ. PAM: MAO. The new PAM for Nebraska is none other than MAO. The raw PAM for Nebraska is none other than average of 29,1, total traffic 121, time spent on the net 1069 minutes, longest session 77 minutes and the shortest 14 minutes, longest session 77 minutes and the shortest 14 minutes, the an average length of 35.8 minutes. A new member of the net is K%BYK. QNIE for NSS: Total 238 with an average of 9.6, total traffic 43, K%CPD and K§A WO now have their General Class licenses. New members are KNØCSJ and KN%ELC. K4EMH is the new call for the Tri-State Radio Club. Weekly tests are held on 3900 kc. and the station located at City Hall, also is on 6 meters. The Gering Club is experimenting on 2 meters for emergency work. KJP stopped in North Platte for a short but very (Continued on page 100) (Continued on page 100)



linear amplifiers cover a frequency range of nearly 100 to 1, encompass nine amateur bands . 160, 80, 40, 20, 15, 11, 10, 6 and 2 meters!





SSB...250-300W P.E.P. CW...220-240W AM.....80-100W Carrier

Model 500W...compact...handsome...powerful! Pi network output, single knob bandswitching. Covers 10, 11, 15, 20, 40 and 80 meters and has provisions for an extra band which may be 160 meters.

Amplifier is fully stable, completely free from parasitics. Adjustment in AM, CW or SSB is easy, rapid. Full metering, positive overload-relay protection and excitation control contribute materially to simple tuneup.

Operation may be AB<sub>1</sub> or AB<sub>2</sub> with excellent linearity and extremely low harmonic output. 80 microfarad capacitor in power supply filter assures excellent dynamic regulation, increased peak power output. Driving power is extremely low...only a few watts...for full SSB, AM or CW operation.

#### VHF RF LINEAR AMPLIFIERS

These amplifiers provide power outputs of 50-60 watts with only 4 to 5 watts of driving power. furnished readily by any of the Ganset Communicators.

Model 500W

Amateur net . . . 339.00



Models for 2 or 6 meter amateur operation or, on special order, for aircraft, commercial or governmental frequencies. 2 and 6 meter models, certified as meeting applicable FCDA specifications are also available.

Simple, fool-proof, effective. Pushpull 826 VHF triodes with forced-air cooling...built-in heavy duty AC power supply...internal antenna relay. Complete, ready to operate.

2 meter ..... 149.50

6 meter ..... 149.50





#### the

100

ONLY COMPLETE LINE of

### Ceramic Transmitting Capacitors

Smaller and more economical than mica, vacuum, or oil-filled paper types for the same applications

- Eleven terminal styles. Capacitance, 3 to 1,000 mmf., 5 KV to 20 KV d.c.
- Extremely low power factor down to .1%.
- Low moisture absorption. Meets applicable MIL specifications.

R Double-cup design affords long leakage paths - provides large area to dissipate heat.

#### Increasingly used in equipment like this:

Transmitters Mobile transmitters Tuned tank circuits Antenna circuits Induction heaters

Diathermy equipment X-ray equipment Electronic welding equipment Cyclotrons Other applications

See your Centralab distributor.

Write for Catalog 29.

entralab

**DIVISION OF GLOBE-UNION INC.** 912G E. Keefe Avenue • Milwaukee 1, Wisconsin In Canada: 804 Mt. Pleasant Rd., Toronto, Ontario 0-5628

welcome visit while returning from Arizona. What a mobile set-up he has! CDG is a new member of MARS. The West-era Nebraska Net reports 35 sessions held. The net has changed the time to 0700 MST. All club secretaries are urged to get the RACES forms in to JDJ, at Lincola. Those wishing forms may contact Fran now. VEA has a new DX-35. LRK recently tuade some repairs to his beam. Trailic: (Apr.) W0ZJF 267, YOY 183, ZAG 183, UJK 176, DDT 144, TIP 79, K0FBD 72. W0MAO 67, EGG 42, FRS 26, KXK 26, K0CDG 23, BDJF 22, W0FBY 20, NIK 19, ORW 19, SPK 14, HQN 11, BOQ 8, PPT 8, TFZ 8, VGH 8, ZNI 5, LAY 4, KFY 4, KLB 4, RMO 4, DDP 3 QKR 3, KN0BQY 1 (Mar.) W0ZWG 60, ZWF 3.

#### **NEW ENGLAND DIVISION**

QKR 3, KNØBQY 1 (Mar.) W9ZWG 60, ZWF 3. **NEW ENGLAND DIVISION** CONNECTICUT — SCM, Milton E. Chaffee, W1EFW — SEC: LKF. RM: KYQ. PAM: YBH. Tratific Nets: MCN, 3640 kc. at 0045 Mon.-Fri.; CN, 3640 kc. at 1845 Mon.-Sat.: CPN, 3880 kc. at 1800 Mon.-Sat. and 1000 Sun. KYQ reports fair to good conditions on CN. which met 25 times and handled 293 for an average of 11.8. RGB (22), KYQ (21), and AVS (19) were most frequently QNI. On MCN, 74 messages were handled in 20 sessions with BVB (18), RGB, RFJ, and IBE (17) most regular. We welcome YBH as our new PAM, succeeding LWW. RRE prepared the April CPN report which shows traffic 120 in 28 sessions and RRE. VOV, and EOR/11 having the highest QNI. EFW thanks all who helped move the ECV traffic from the Progress Exposition in Southington. IUC and FKE are new reporters on CN. EQL, FDJ, and GNS have qualified to drop the 'N'' from their calls. FVV, active on is meters, raised his states worked to 16 on that band. YU reports OBS schedules will resume in the fall after the an-tenna relocation, etc., is settled. The HCARA-sponsored talk by KGBJ (ex-1QP) was well attended including several non-member old-timers. FB bulketins were received from the Manchester and Middlesex Clubs. How about others? FB reports from OOS BVB, GIX, and VW with particular reference to Novice harmonics in the 7400-kc. area were received. New EC appointers are VIY and NQO. Renewals of ORS went to WFR. EDA, UED, and YYM; EC to RPX: OPS to YYM: and RM to KYQ. Appointees of all types are requested to watch expiration dates, and if you desire renewal send along certificates for endorsement. Inquiries are invited regarding any appointment in which you may be interested. AWK reports successful operation of the booth at the Ansonia Scout Show. BDI is improving antennas for 15 and 20 meters and also has a new DX-100. UKY was married recently and now is located at Trumbull with a new DX-35. BRL and his XYL went to California. He has a 10-meter mobile using Letting 240. Traffic: beam over to horizontal. QCC, in the Bangor Area, has some layout on 2 meters. It would pay you to go and look at it. Also Russ could give you some pointers on u.h.f. opera-tion. Sorry to lose IKW from our State, but good wishes to you, Dave, in your new location. ZM is breaking ground on Zipper Hill for the new mansion. He's got to wait about three years before he becomes a grass roots State of Mainer. Congrats to the Androscoggin Annateur Radio Assn. on its 15th anniversary. Hope you all had fun and ran up a large score Field Day. The gang on 3900 kc. surely misses EBJ. Dig that rig out of the moth balls, Amos. We also hope Helen is feeling better. We have a retraction to make such a mistake. Traffic: WILKP 163, CEV 46. EFR 45. BCD 34, BX 26, UDD 22, BBS 18, ZUL 10, OTQ 9, FSK 8, BCB 7, FCS 4. EASTERN MASSACHUSETTS — SCM. Frank L. Baker, jr., WIALP — New appointments: SRG as OO. Appointments endoreed: GGJ Woburn. TVD Andover, WNP Concord. WAG Tsunton, YHY Fall River, BWH Attleboro, AWA North Reading. DVY Beverly, as ECS. QMJ as ORS. GGJ, UKO, and VYI as OPSs. PXH as OES. AWA as OBS. The South Shore Club lected VOU, pres.; FBT and MME vice-pres.; TUP, secy.; TZQ, treas. Milton and Holbrook have RACES licenses. Sector 1-B Head-quarters station is on the air on 2, 6, and 10 meters. AJU is home again. The South Shore Club LA, had a station on the air at a Science Show at the Quincy Armory sponsored by WJDA and handled messages for those present. ROB is mobile on 10 meters. KFG, ex-9FJK, is on 2 meters. (Continued on page 108)

# RCA

### ANNOUNCES OPPORTUNITIES

## In Guided Missile Test Instrumentation

### **For Electronic Technicians**

At the following locations

#### PATRICK AIR FORCE BASE, FLORIDA

Engineering development technicians Radar Communications Test Equipment

#### CAPE CANAVERAL, FLORIDA

Radar	Timing
Radio	Telephone
Telemetry	Optics

Enjoy pleasant Florida living and working at these locations. Liberal company benefits. Relocation assistance.

#### INTERESTING DOWN-RANGE ASSIGNMENTS

Radar Telemetry Radio Timing Telephone Optics

These positions are located in the Bahama Islands. Salary, 30% differential, meals and lodging furnished. Return to U.S. every 3 months.



For information and arrangements for personal interview, send complete resume to:

Mr. H. C. Laur RCA Service Co., Inc., Dept. N-18G P.O. Box 1226, Melbourne, Florida



By BOB BERGE (W9KRU) **Project Engineer** 

# off the cuff stuff

#### DID YOU KNOW THAT . . .

Amateur history was made recently. Lee (W9EH), Sandwich, Illinois made a successful QSO on 10 meters using a Transistor Oscillator! He contacted Tom (W7DND) in Seattle with a c.w. test signal. Actually, skip conditions were bad and QRM was abundant; but contact was made and hams in this area greeted the news with great interest. This took place at approximately 12 o'clock, CST.

Circuit development and packaging of the Transistor Oscillator was done by Bob Berge (W9KRU). The unit consists of a miniature crystal-controlled transistor oscillator completely packaged in the JK Thermystal. With 6 V.D.C. at 2 ma. input, approximately 2 mw. output is achieved. For this history-making feat a four over four ten meter beam 80 feet high was used for transmission and a 36 element beam was used for reception.

We at The James Knights Company feel justly proud of this feat when we remember that W9EH is president of our company, that W9KRU is a research and development engineer at JK, and that development of this Transistor Oscillator took place in our laboratories.

More things are bound to happen at JK that will be of interest to the amateur. WHY? Because the following hams work here:

W9EPU, W9TZZ, W9JGU, K9ARN, W9EH, W9KRU, W9AWC, and W9EYY.



WRITE THE JAMES KNIGHTS COMPANY SANDWICH, ILLINOIS

JFQ has AT-1, FBT has General Class ticket. Heard on 2 meters: UBF, FJX, RX, IFL, FAO, 11VJ, RCY, JTU, VDE, KIDF, KCO, QPU, KCY, ION, and GYU mobile in plane. Heard on 10 meters: TTS, EMZ, AF, GVV, YCM, BJX, NUP, and UBU. Heard on 75 meters: WJM, MJQ, CUY, ZSJ, HQO, KIX, KSU, and QA, AYG, BW, BGW, QKM, HJP, GDJ, LQQ, and CLF took part in the Feb-ruary F.M.T. The Braintree Radio Club held a meeting and MME discussed the 2-meter project. Radis Amateur Open House held a meeting and AAT talked on spark trans-mitters and old receivers. KII and GUY are new in Brain-tree, UVM has a DN-100, RWY, KPX, and QPT have been on the sick list. CTR says that the following MARS mem-bers picked up some gear at the Army Base: AUU, EPE, TUD, DWO, HGH, LVR, TUP, OI, EG, and JKO. CTR is fixing up his 2-meter rig. GDJ is working on a mobile rig. WNIIU, new in Lawrence, is on 40 meters. NF has a B&W 5100-B transmitter. WN1IHC has completed a new rig. EMG received a BPL medallion. WSN built a walkie-talkie for 2 meters. EPE's son, WNIKEE, will leave for Guam for 18 months duty. UKO has a one-element rotary beam. CSS has a new DX-100. To all Novices who are on 80-meter c.w., watch your harmonics outside of the 40-meter baud, AGA spent 5 weeks in Florida. WNIFTD is B&W 5100-B transmitter WNITHC instruction of the second structure of the secon

# 6 & 10 M. BEAMS AT NEW LOW PRICE

Skysweeper


3-Element 6-Meter Beam Complete Ready-to-Assemble

#### 5-Element 6-Meter Beam Complete Ready-to-Assemble NET

Exclusive Tri-Boom and Quad-Boom construction. Extra-rugged. Cut to 52 mc. with SWR 1.2 or less at resonance. Covers 6-meter band. Terminates in SO-239 coaxial socket.

#### IN STOCK AT THESE DISTRIBUTORS AND OTHERS

California, Burbank; Volley Elect. Sup. Co., 1302 W. Magnolia Culver City; Bill Thompson Radlo, 11159 W. Washington Blvd. Los Angeles; Kierulff Electr., 820 W. Olympic Blvd. Los Angeles; Radio Prods. Sales, 1501 S. Hill St. Long Beach; Scott Radio Supply Co., 266 Alamitos Ave. San Diego; Western Radio & TV Sup., 1415 India St. Euro Enveloped (Indexta & Palmy Co., 164) Markets St. San Francisco; Offenbach & Reimus Co., 1564 Market St. San Francisco; Television-Radio Supply Co., 1321 Mission St. Santa Barbara; Channel Radio Supply, 523 Anacapa St. Florida, Fort Lauderdale; Certified Electronic Distributors Inc., 2606 South Federal Highway Miami; Walder Radio & Appliance Co., 1809 N.E. Second Ave. Miami; Walder Kadio & Appliance Co., 1809 N.L. Second Av Illinois, Chicago; Altilde Radio Corp., 100 N. Western Ave. Chicago; Atronic Corp., 6566 N. Sheridan Rd. Chicago; Grean Mill Radio Supply, 145 W. 111h St. Chicago; Grove Electron Supply, 4103 W. Belmont Chicago; Premier, 3239 W. North Ave. Rockford; J & M Radio & TV Supplies, 1133 Railroad Ave. Latence Distribution Control & Padio Supplies, 1133 Railroad Ave. Indiana, Evansville; Castrup's Radio Supplies, 1014 W. Franklin St. Hammond; Broadwin Radlo & IV Co., 6547 Kennedy Ave. Indianapolis; Graham Electr. Sup., Inc., 102 S. Pennsylvania St. South Bend; Radio Distributing Co., 1212 High St. Iowa, Council Bluffs; World Radio Labs, 3415 W. Broadway Massachusetts; New Bedford; E. A. Ross & Co., 1663 Purchase St. Michigan, Ann Arbor; Purchase Radio Supply, 605 Church St. Battle Creek; Warren Radio Co., 308 W. Columbia. Detroit; M. N. Duffy & Co., 2040 Grand River Ave. Filmt; C&S Electronic Sup., 758 E. Witherbee St. Grand Rapids; Radio Parts, Inc., 542 Division Ave., S. Laurium; Northwest Radio of Mich., 435 Tamarack St. Muskegon; Bell-Lourim Electr., 1339 Peck St. Muskegon; Filzpatrick Elect. Supply Co., 444 Irwin Ave. Minnesota, Minneapolis; Electronic Center, Inc., 107 N. Third Ave. St. Paul: Hall Electric Co., 566 N. Robert St. Missouri, Butler; Henry Radio New Hampshire, Concord; Evans Radio, P.O. Box 312 New Jersey, Newark; Variety Elect. Co., 488 Broad St. Somerville; Masters TV Supply Co., 96 N. Gaston Ave. Teaneck; Homer M. Ross Electr. Dist., 367 Queen Anne Rd. New York, Buffalo; Genesee Radio & Parts Co., 2550 Delaware Ave. Mineola, L. I.; Arrow Electronics, 525 Jericho Tnpk. New York City; Arrow Electronics, 55 Cortlandt St. New York City; Harvey Radio Co., 103 West 43rd St. Mo Mo Ohio, Cincinnati; Steinberg's Inc., 633 Walnut St. Dayton; Srepco, Inc., 314 Leo St. Warren; D & J Electronic Supply Co., Inc., 207 Elm Road, S.E. Oregon, Portland; United Radio Supply, Inc., 22 N.W. 9th Ave. Pennsylvania, Philadelphia; Radio Elect. Serv. Co., 701 Arch St. South Dakota, Watertown; Burghardt Radio Supply, P.O. Box 746 Texas, Forth Worth: Electronic Equipment Co., 919 Florence St. Washington, Everett; Pringle Radio Wh'les'le Co., 2514 Colby Ave. Seattle; Amateur Radio Supply Co., 224 Cedar St. Wisconsin, Janesville; Thompson Electronics, 110 N. Academy St. Kenosha; Chester Radio & Parts Co., 2012 52nd St. Milwaukee; A. and F. Electro-Mart, 7833 W. Greenfield



Model HM6-5AK 5-Element 6-Meter Beam

Matches 52-ohm cable. 3-element can be rotated with TV rotator. No cutting, trimming or tuning necessary.

SWR at resonance is 1.2 or less. Sufficiently broadband for low SWR at band ends. All interconnecting harness is 1 KW 72-ohm twin lead, terminating in SO-239 coaxial socket mounted in weather-resistant connector box. Can be fed from any length of 52-ohm coaxial cable. (Other impedances on special order.) Easily assembled with screw driver, wrench, and pipe pliers. Constructed of drawn aluminum tubing, hot-dipped steel structures, nickel and cadmium plated hardware, and stainless steel "T"-straps. No cutting, no trimming, no tuning necessary. Just set up and connect according to instructions. Lower resonance can be obtained by use of special Element Extender Kit available at small extra cost.

2

#### **AVAILABLE NOW! ALL YAGI TYPES** (15-20-40 Meter Beams are on the way)

	sweeper exclusiv Id-Boom Construc	
Model HM6-3AK	3-element	Net, \$10.95
Model HM6-5AK	5-element	19.95
Model HM6-10AK	5-over-5	33.25
	t to 29 mc. Cover	

aturing Skys oeper exc Model HM10-3AK 3-element, full size Net, \$22.95 Model HM10-4AK 4-element, full size 27.95 Also available with Baluns at slight extra cost.

#### 2-Meters-Cut to 146 mc. covers 144-148 mc.

Model HM2-3AK	3-element	Net, <b>\$ 4.95</b>		
Model HM2-5AK	5-element	7.80		
Model HM2-7AK	7-element	10.50		
Model HM2-10AK	5-over-5	12.95		
Model HM2-14AK	7-over-7	16.95		
NEW				
Model HCR2-1 AK	<b>Corner Reflector</b>	Net, <b>\$27.95</b>		
NEW 220 and 440 mc. Yagi Beams				

odel HM22-7AK (220 mc.) odel HM44-7AK (440 mc.)	7-element	Net, \$ 5.10 4.20	
odel HM44-7AK (440 mc.)	7-element	4.20	

All prices slightly higher Far West and Southwest

103

Special antennas for Police Point-to-Point, Civil Air Patrol, Civil Defence and Commercial Communications on special order.



### For A Complete Line of Ham Equipment

TECRAFT TRANSMITTERS



The Tecraft 1½, 2 or 6 Meter Transmitters employ Hi-level plate modulation, use a hi-impedance mike, have provisions for metering all stages, tuned antenna output system to 52/72 ohm line and have an RF output indicator. Require 6.3 volts AC/DC at 3.89 amps and 250 volts DC at 250 ma. Tubes: 6AU6 osc., 5763 Mult./amp., 6360 Mult./amp., 6360 final amp., 12AX7 speech amp. & Driver, 2-6AQ5 Modulators. Power input to final 20 watts. Effective power output 10.8 watts. Complete with tubes, crystal and plugs ... .....\$59.95

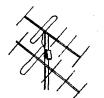


Tecraft Converters for 1½, 2 or 6 Meters

Widely accepted by Hams, CAP and CD everywhere where top quality performance and highest quality is a must. The IF output frequency range for this model is either 14-18, 26-31 or 30-35 MC for the new NC-300. On Models CC5-50, CC5-144, CC5-220 please specify IF frequency required. Write for free literature.....\$42.50

Model CC5-50 & 144 in kit form......\$29.75

SKYSWEEPER "Little Jewel" 2 Meter Beam Model HM2-10AK



A 10 element 5-over-5 beam terminated in a coax socket (SO-239) ready to connect to 52-ohm cable. The SWR is less than 1.2 measured. Weighs 9 pounds, is mechanically balanced and can be turned with the average TV rotator. Shpg. wt. 11 lbs. NET..... .....Only \$12.95

> Trade-ins Welcomed ALL PRICES F.O.B. N. Y. C.



banquet at the Chateau Harmony in Granby, HRV was Field Day chairman for the HCRA. The MARS radio training program is being held at Springfield Armory under the guidance of Capt. Schreck, director of AA1WAV. Code the theory instructions are being ably handled by MNG and WLE. A radio class under the direction of KUL finished up with 18 members. At exams held recently in Springfield. of the graduates passed the General Class test. RO HRV of Easthampton, has received 6-meter equipment for the town c.d. station for the RACES program. A communications room is being prepared in the town hall and equip-ment will be in operation there very soon. Word from ex-TRB, now KL7BHG/4 operating in Florida, is that he expects his 1 call back soon. The Sector 3D Net in the Clim-

expects his I call back soon. The Sector 3D Net in the Clin-ton Area meets on 10 meters every Mon, at 1930 EDST. They will change net operation from 10 to 6 meters soon. Trathc: WIBVR 98, ZUU 65, HRV 60, DVW 21, TAY 17, AJX 14, AGM 6, RWR 5, DWA 2, NEW HAMPSHIRE — SCM, Harold J. Preble, WIHS - SEC: BXU, RMs: CRW and COC. PAM: CDX, The Granite State Phone Net operates Mon, through Fri. at 1730 and Sun, at 0900 on 3842 kc. New Hampshire Emet-sency. Net operates Sun at 1300 on 3850 kc. Equipment is prove the operates Sun, at 1300 on 3850 kc. Equipment is being secured by the State for ten County RACES Head-quarters and State Headquarters in Concord. See your local EC for information on the latest developments at the local level. Check in Sun, for further information. Plans are being completed for the N. H. State ARRL Convention as the being completed State State Array Convent The to be held Sept. 30th at the State Armory, Concord. The Concord Brasspounders had an FB station in operation at the recent Do It Yourself Hobby Show in Concord with rigs ou 2 and 10 meters and RTTY. WBM is building a new "00-watt rig for 6 meters, 8KAY is looking for New Hamp-shire contacts on 2 meters. The EC for Strafford County shire contacts on 2 meters. The EC for Strafford County reports fine cooperation from the c.d. director in getting equipment for RACES. The situation was the same at Keene. A hearty welcome to the following Novices: IBI, ICL, ICT, IDN, IJX, IKM, IMB, KVG. IBRN is now SFFI. Traffic: (Apr.) W1IP 94, HOU 52, COC 36, GMH 26, FZ 21, AIJ 14, BYS 12, VZS 8, (Mar.) W1WBM 50. VERMONT - SCM, Robert L. Scott, W1RNA - SEC: SIO, PAM: RPR. RM: OAK, Vt. nets meet on 3860 and 3520 kc. RPR resigned as PAM as of May 1st. It is with regret that his resigned and PAM as of May 1st. It is with the VTN went on summer sked May 14th, operating Mon., Wed., Fri., and Sat. evenings at 1930 hours. At this time your SCM is considering seriously of resigning to allow someone else who has more time to be on the air to take over. RNA firmly believes that the SCM should be on the air either phone or .w. or both to keep track of the goings. air either phone or c.w. or both to keep track of the goings-on first hand. Traffic: WIOAK 129, VZE 34, AVP 25, IT 21, ZNM 15, RNA 14.

#### NORTHWESTERN DIVISION

**DORTHUESTERN DIVISION** IDAIO – SCM, Alan K. Rose, WTWU – Lewiston: Granized, IDZ heads the group, with YBV as Asst. EC. GMC is debugging mobile for a California trip. The Lewis ton-Clarkston gaug moeter on 3920 kc. each Sun, at 1300 for a round table. Giford: VWS keeps running out of Official Observer cards for mailing to Novice harmonics in the 7.4-7.5-Mc. region. It is urged that all Novices have someone locally check their 3700-3750-kc. signals for 2nd harmonics. Moscow: VQC reports receiver trouble so was off for a few days. He checks into the FARM Net on 3935 kc. and the C.D. Net on 3997 kc. The National C.D. Tests are sched-uled for July 20th and 21st. All 1 daho stations are urged to check in on 3509.5, 3997, or 1995 kc. when the time comes. Boise: Visitors in May were BNU and ACD. Traffic: (Apr.) W7GMC 220, VQC 3, (Mar.) W7GMC 203. Motion (MCC 220, CQC 3, (Mar.) W7GMC 204. Motion (MCC 220, CQC 3, (Mar.) W7GMC 205. Motion (MCC 220, CQC 3, (Mar.) W7GMC 205. Motion (MCC 220, CQC 3, (Mar.) W7GMC 205. So no with a DX-100 and a new 20-meter beam. JHR is back on mobile in Miles City for a few weeks. TAT has a fig on in Bozennan, PXR is working as.b. VHS has a new Giforereiver for his car and is setting up a Model 26 Tele-type for RTTY. MQI has a new Harvy-Wells unit. ARF is ustalling a 10-meter beam. CHK took the Conditional Class examination and expects to be on phone soon. BMI Class dawing the St. Stoot pole for beams. SVB is working ni Lewistown for the summer. MXA and his XYL have a sub for one and safet on the Harlo gauge is trying worked Midway again on 80-meter phone. The above news as hard to get and came from only one source. Please ley us hard to get and came from only one source. Please ley us hard to get and came from only one source. Please ley us hard to get and came from only one source. Please ley us hard to get and came from only one source. Please ley was hard to get and came from only one source. Please let us have some reports. We would like to know if there is any other activity in Montana. Recent appointments and en-dorsements: KGJ as RM, COH and UWY as ECs. Traffic:

dorsements: KGJ as RM, COH and UWY as ECs. Traile: WYSFK 40. OREGON — SCM, Edward F. Conyngham, W7ESJ — PRA has a new ground-plane for 2 meters and is now active on the OSN, OEN, OARS, RN7, and Snake Fye Nets. WFO, having been relieved as scoretary of OARS, is now ragchewing and practicing c.w. WLL has a new three-ele-ment beam for 10 meters, also some fine mobile equipment, *Continued an areas u*(8). (Continued on page 106)

Engineering writers work with during to produce to prod research and development engineers during research and development engineers during formation stages of new equipment. for use in formation stages redunical manuals, for use in been convice technical manuals. ormation stages of new equipment to produce in even and training as periodical manuals, for use in even to be as specialized as specialized training, as well as specialized training, as well as specialized training, as the arcrews. The antibooks for USAI arcrews. ENGINEERING WRITING



AIR FORCE, NAVY AND AIRFRAME CUSTOMERS RECEIVE FULL-TIME SERVICE AND INSTRUCTION ON FIRE CONTROL SYSTEMS AND GUIDED MISSILES.

Hughes maintains a highly trained organization of expert engineering support to the armed services and airframe manufacturers using the Company's equipment, wherever operational bases or plants are located. Each of the engineers devoted to this work holds a degree in electrical engineering or physics, and is experienced in electronics equipment maintenance or design. These men are assigned to five separate divisions of the department; Engineering Writing, Training School, Field Engineers, Technical Liaison, Field Modification.

HOW HUGHES SUPPORTS ITS **PRODUCTS FOR** MAXIMUM FIELD PERFORMANCE

TINIO RODIALCRADOR

Alter Hild Hand House Here and the sector and the s

TRAINING SCHOOL

A completely staffed and equipped school is operated to train qualified military and company personnel in maintaining Hughes equipment. Instructors are graduate engineers or physicists with backgrounds in development work or university instruction. FIELD ENGINEERS

The field engineer works with squadron efficients of snare parts and test calibration, and providents Mannenaure personnul, and in the pravisioning S'spare parts and test equipment, and provides haison to the laboratory design around read Pare parts and test equipment, and provides liaison to the laboratory design groups testilling in continuous product improvement 

#### ENGINEERS AND PHYSICISTS

If you feel that you are qualified for any of the above positions, send us your resume and qualifications.

.:/#7:m

SCIENTIFIC STAFF RELATIONS

UGHES

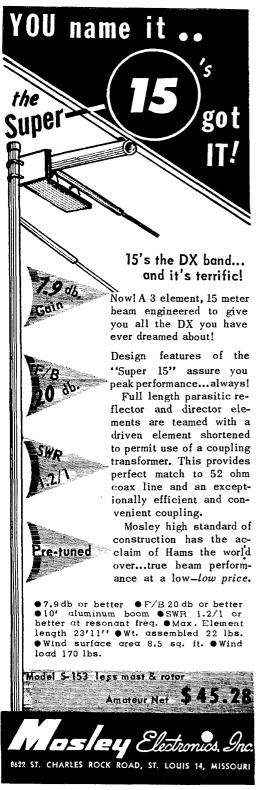
RESEARCH AND DEVELOPMENT LABORATORIES

Hughes Aircraft Company

Culver City, Los Angeles County, California

Alande Engineers VACATIONING IN SOUTHERN CALIFORNIA? YOU ARE INVITED TO VISIT HUGHES.

CUIRS, Elseiners, are essential and the current of the constant of the current of



and is doing OO work. TSH has been active on OEN. BVH has been trailic-handling on OSN in addition to doing MARS work. ABJ is working both OSN and OEN. ATQ is working the OARS Net. YZM is on both the OARS and the Columbia River Nets. 3860 kc. JCJ has a new 7 match and is working the OARS Net. YUY is practicing to get the C.P. 30- and 35-w.p.m. certilicate. APF made BPL in March and April. QYS is active with SEC work. TSH is having VFO troubles. The OARS's new officers are VGI, pres.; LRT, vice-pres.; WNTDGA, seey.; GUR, treas.; PTJ, act. mgr.; WFP. FD mgr.; JCJ, chairman of Board of Directors. The OARS's new officers are Voregon Amateur Radio Call Book. OSN has discontinued the Saturday night net sessions. Those presently reporting to OSN are ABJ, AQK, HVH, BZD, KAB, OMO, PRA, QNI, TSH, UJL, UVD, WJB, YFE, YUY, ZND, and ZXC; with THY, PHJ, WQR, UIU, YYU, WLT, OE/6, TAZ, APF, and GVV making occasional check-ins. Traffic: (Apr.) W7APF 506. QKU 454, BVH 53, PRA 41, OMO 36, LT 32, YUY 30, HDN 19, BLN 14, ABJ 10, GUB 10, YZM 4, JCJ 2, WFO 1. (Mar.) W7APF 617, WPW 30, GUR 22, QYS 11. WASHINGTON — SCM, Victor S. Gish, W7FIX --CUZ reports a 209 traffic count for April — his first full month of holding a license. BA reports a six-way s.s.b. round table — ZI3IA, VK3AEE, ZSGOY, W2QZ, DL4EW, and WTBA — and also ran a phone patch to Tacoma for KC4USA. RGL reports the North Kitsap Radio Club has been organized, with Paul as first general chairman (pres.). CGJ dusted off his license and bought a Gonset Communi-cator. PSL is moving back to the Clarkston Area, WN7CUI wants to be is moving back to the Clarkston Area, AlB was

cator. PSL is moving back to the Clarkston Area. WN7CUI wants to get a Novice Net started on 80 meters. AIB was elected precident of the West Seattle Amateur Radio Club and still is experimenting with antennas. CWN, working 20 meters, reports new prefixes for him are GI, EL, and DJ, CV 20 meters, reports haw prefixes for him are GI, EI, and DJ. PGY reports band conditions are very poor for NTN's morning sked (0630 PST 3920 kc.) and he is thinking of moving to 40 meters for the summer. EVF has a recorder he uses to monitor transmissions. GAT is QRL print shop and c.d. work. Skagit C.D. is going to 2 meters with five stations now equipped — PQT (RO), ZSH, ZEK, LAN, and GAT, WN7BEC is on the air with a DX-35. CLZ says "Glad you are in again for two more years, Vic. Sort of like being a good notato nealer in the Army once on KP says "Glad you are in again for two more years. Vic. Sort of like being a good potato peeler in the Army, once on KP, never off — Hi!" Right you are, Vilas, being SCM seems to be a job not wanted by many but we don't mind. How-ever, we would appreciate more reports. EVW renewed his OPS appointment. Four made BPL this month — PGY, BA, VAZ, and K7WAT. Add two for March — FRU and AHV, KTL, now on 75 meters, is getting ready to take down his 10-meter beam and move to West Virginia July 1st. Traffic: (Apr.) W7PGY 1608, BA 1426, VAZ 812, K7WAT 583, W7FRU 387, CUZ 209, RGL 76, USO 68, RXH 38, UNI 27, AIB 22, APS 19, FZB 12, GVV 12, AMC 10, EHH 10, WQD 9, EVW 5, CLZ 3, CJQ 2, HDT 2. (Mar.) W7FRU 709, AHV 104, EYF 45, TH 40, GAT 11, OPC 4.

#### PACIFIC DIVISION

PACIFIC DIVISION NEVADA — SCM, Ray T, Warner, W7JU — BJY con-tinues to do a good job dispensing "Worked 25 Nevada" certificates. Those wishing to qualify for this certificate should send carks directly to BJY in Boulder City. CNG, of Carlin, is active on 40-meter phone. VYC, Las Vegas EC, has reorganized the Vegas mobiles. Both Henderson and Vegas mobiles assisted in parade control in the recent "Industrial Day" celebration. The Southern Nevada Amateur Radio Club held its annual picnic May Gth on the shore of Lake Mead. VIU and YNO, of Winnemucca, were both quite active during the last CD Party. The 2-meter bug is getting JLN and BVZ. A number of ARRL appoint-ments are available to active hams in the Reno Area. Write to see if you can gualify.

bug is getting JLN and BVZ. A number of ÅRRL appointments are available to active hams in the Keno Area. Write to see if you can qualify. SANTA CLARA VALLEY — SCM, R. Paul Tibbs, W6WGO — Asst. SCM: Roy E. Pinkham, 6BPT. SEC: NVO. There were twenty-cight persons present at the Pacific Division Director's meeting held in San Jose Apr. 21st. These included representatives from clubs and nets as well as SCM, SEC, and EC in the division. HC was NCS of the open forum at the Freeno Hamfest held prior to the ARRL Board Meeting in Hartford. KNéRUA is a new call heard in Son Tore the Max present at the Area in the formation of the AARA, talking on noise figure in receivers. CFK traded in his s.b. exciter and came home with a Viking II transmitter. He also installed a set of the new five-band doublet coils. UTV is moving his TV store to a new location in Willow Glen. ZBJ finished rebuilding his rig and is cleaning up those nasty leaks that let the old TVI get out to do damage. DOC has been QRL with school work so cannot get on the air much of late. The TVI Committee still is going strong helping those of us who are at work cleaning up harmonics and such from our rigs. It is possible to clear up all TVI caused by spurious radiation from transmitters by working, trying all sorts of hints and kinks, finding circuits that are resonant at frequencies falling in the TV bands, and shielding and by-passing. The time is spent in finding the part of (Continued on page 108) ing and by-passing. The time is spent in finding the part of (Continued on page 108)

YES HENRY HAS ALL THE NEW EQUIPMENT FTRST!







S-102 S-106 For top performance with extra pull power and ability to tune in stations.

\$29.50 Down 20 monthly payments of \$14.65 \$295.00 Cash Price

A few items in stock for immediate shipment are: CASH 20 Monthly Cash Down PRICE Model Payments \$ 49.95 S38D 5.00 2.47 90 05 <u>nn</u> 53A ŠŔŚ 00 119.95 5**X9**9 5X96 SX62A 35.00 210 05 R46B speaker **HT30** йтз1 \$94-\$95

6.00

#### TOP TRADE-INS

We try to top all offers. Your trade-in makes down payment. Write for our offer.

#### EASY TERMS

90 days open account or 10% down—up to 20 months. We finance. Payment within 90 days cancels all interest. Write for details.

#### ALL RECONDITIONED APPARATUS

Nearly all makes and models— Big savings—Ten day trial—90day warranty, 90-day full trade back on new apparatus. Write for bulletin.

#### PERSONAL SERVICE---FAST DELIVERY

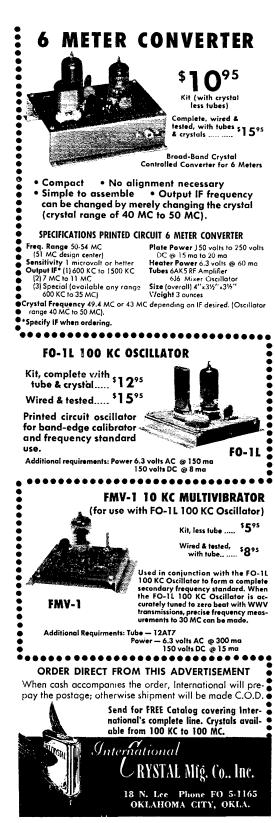
Your inquiries and orders handled same day. Write, phone or wire us.

#### COMPLETE STOCKS

Henry has everything in the amateur equipment field, new or used . . . transmitters and receivers.



"World's Largest Distributors of Short Wave Receivers."



the circuit from which this radiation is coming. Once this is located, the rest is simple. It can be done, so let's all do our part by pitching in. Traffic: W6YBV 397, K6GID 145, DYX 134, W6BPT 95, ZRJ 60, AIT 29, KN6LSL 3. EAST BAY — SCM, Roger L. Wixson, W6FDJ — Asst. SCMs: Harry T. Cameron, 6RVC, and Oliver A. Nelson, ir., 6MIXQ, SEC: WGM, PAM: LL, RMs: EFD, JOH, and IPW. A recent Official Bulletin has indicated that an increasing number of Novices have been reported by edical monitoring stations. My CO perocte for this by official monitoring stations. Aly OO reports for this month bear this out. We had reports on seven Novices for harmonic and spurious radiation. I feel it is up to the experienced amateur to give these newcourers a hand in getting their equipment operating properly. Everybody is busy getting ready for the National Convention that will be held getting ready for the National Convention that will be held in San Francisco July 6-7-8. From the reports coming in, it should be one of the greatest shows ever put on. Let's get behind it and show the rest of the nation that we really can put on a convention. Around the clubs in the East Bay: The RTTY Society of Northern California had an FB dinner in San Francisco. Talks by EFT and MTJ were enjoyed by all. The East Bay Club had a movie, "This is Automation." The film was arranged for by SY. The Oakland Radio Club, Inc., had a movie on c.d. operations in Syracuse, N. Y. A second picture was shown on the development of the jet plane. The SARO held its meeting in San Francisco and on the program was a tour through the RCA Communications Center, The Hayward Club had a talk on RTTY given by yours truly. For its second meet the RCA Communications Center, The Hayward Club had a talk on RTTY given by yours truly. For its second meet-ing of the month the club had a talk on TVI problems and their cure, given by WGO. The Hayward Club still is doing an FB job with its Novice classes. Once again 1 would like to invite club sceretaries to inform me of their club meetings and what they had on the program. This is your column and 1 would like to include every club in it. I depend a lot on your letters and comments, so drop me a line and lot me know what is going on. Diesse. A ward from I depend a lot on your letters and comments, so drop me a line and let me know what is going on, piesse. A card from ITH tells me he has inished mailing out 2500 QSLs for his activity as FS7RT. Reg has his new 90-ft. 3-band trap rotary completed and reports its working Fb. My apologies to K6WAY for not sending in his BPL report. A recent letter from 2BFD tells of ZL1 WB copying our RTTY signals on 40 meters. The boys are sending him some gear so he can get on RTTY regularly. QST on RTTY is being sent each Wed, night on 3625 kc. and 7145 kc. at 7:00 r.M. A special thanks to members of the Oakland Radio Club, Inc., for the splendid job they did in recovering Harry's Gonset Communicator. Recent arrests made by the Police Depart-ment have shown that communications play a vital part Communicator. Recent arrests made by the Police Depart-ment have shown that communications play a vital part in robberies. These criminals are constantly on the lookout for some unsuspecting ham who will furnish them with the necessary communications they need to pull hold-ups and other crimes. Bootlegging is the first step in breaking the law we amateurs live by and obey. Don't let your buddy get away with it. Protect your hobby by being a good citizen, Traffic: K6WAY 539, W61PW 248, K6EPC 68, W6ASI 14 citizen, Tu W6ASJ 14

get away with it. Protect your hobby by being a good citizen. Traffic: K6WAY 539, W61PW 248, K6EPC 63, W6ASJ 14. SAN FRANCISCO — SCM, Walter A. Buckley, W6GCC — A demonstration ou transistors by the Pac. Tel. & Tel. Co. was enjoyed by the members of the Sonoma County Radio Amateurs at its April meeting. The club has decided to hold meetings at its present meeting place instead of changing over to Scout's Hall, as suggested. YQZ, a member of the Humboldt Radio Club, received the "Commendation Ribbon with Pendant" from high officials of the National Guard for his work in radio communications during the flood disaster while on duty with the Guard. K6IRD of the same club, has dropped the "N" from his call, 2APF and his XYL sent word to PHT that they are enjoying their travels in Madrid. The Central California Radio Council held its April meeting in Mt. View, Each meeting is held in a different city, with member clubs acting as host for the month. K6EEE was hostess at her QTH for the April meeting of the Young Ladies Radio Club of S.F. K6GYA is now a commissioner of the Amateur Radio Commission in American Legion Net. Technical lims of general interest to all wore shown at the regular montily meeting of the San Francisco Radio Club in place of the usual guest speaker. SY came in first at the 29er Club's hidden transmitter hunt. K6ANP gave all the follows a merry chase with the transmitter hidden under a lumber pile. K6HIY what the 6-meter transmitter hidden next to the local police station and had to go into detailed explanations with the boys on duty as to just what was taking place before the hunt could go on, KFS won the honors by first finding the hidden spot. About eighty-five and april at the fijo Wah Cafe in San Francisco. The gang grows bigger each month. GQA sent in his regular monthly OV report with two full pages, many being boys with "N" "second harmonics." BIP worked 360 stations in 58 sections in the April CD Party and placed third in the nation. W6KFS, K6HYW, K6JES, and K6HHL camped at Black Mountain



# honorable ancestor of the UNIVAC

In theory many centuries have gone into the development of the Univac<sup>®</sup> Only recently, at Remington Rand Univac, has it achieved product perfection. The tremendous strides forward in the past few years are due to the imagination and creative genius of the scientists and engineers of Univac. Recognized leaders in the field of electronic computer systems, they are the men who set the standards for others to follow. You can become a member of this team ... where ambition and professional skill find their reward in limitless opportunities in an expanding organization.

#### Immediate openings for:

FIELD LOCATION ENGINEERS with a college degree in a scientific or engineering field and experience in electronics. Extensive electronic background may substitute for some college. Many opportunities for rapid advancement.

FIELD LOCATION TECHNICIANS with technical school background and preferably some experience in electronics. These positions can lead to full engineering responsibility.



B Registered in U. S. Patent Office

Send complete resumé to

# Remington Rand Univac.

DIVISION OF SPERRY RAND CORPORATION

MR. D. A. BOWDOIN Dept. JP-6 2300 W. Allegheny Ave. Philadelphia, Pa. MR. KURT PINKE Dept. JS-6 1902 W. Minnehaha Ave. St. Paul W4, Minn. MR. FRANK KING Dept. JN-6 Wilson Avenue South Norwalk, Conn.



countries in April and says 20-meter c.w. DX is excellent. FEA and QMO both handled 128 pieces of traffic for April. QMO now is on the day shift at USA and is able to check in on the NCN Nct as a regular. SWP's XYL has requested this SCM to dispose of all Pat's private radio gear as the doctor reports that his case is hopeless. FEA. WJF, EJY, JWF, and GGC and his XYL enjoyed the hamfest at Freeno. Calif. Lots of reservations are counter in for the JWF, and GGC and his XYL enjoyed the hamfest at Freeno, Calif. Lots of reservations are coming in for the National ARRL Convention being held in San Francisco July 6th, 7th, and 8th. A good time is planned for all. Traffic: W6FEA 128, QMO 128, K6IFM 48, W6WJF 34, GGC 20, GHI 16, JWF 6, SACRAMENTO VALLEY — SCM, Harold L. Lucero, W6JDN — AKB and WSH paid a visit to JDN the day before the fishing season opened. IVD has a new SK-100 end honce for good IVY, has loss in the ad upgram


and hopes for good DX; he also is going in the c.d. program. K6EHT is doing fine work in the CVN, RN6, SEVN nets. Thirty attended a spaghetti feed at K6AKF's and also Thirty attended a spagnetti leed at K6AKF's and also took part in the hidden transmitter hunt, which was won by K6AKF. The nice thing was that the cooking was done by the XYL of AKF, K6EQR furnished home-made ice cream and pie, KYO furnished a cake, and SXF and K6BJV furnished the beverages. K6CNE is putting the finishing touches on a high-power c.w. final. K6HYC is a new traffic man on CVN. K6ASX is getting ready to go into the Navy. CNA is doing a wonderful job as RM for the section. Give him more aid, fellows, Even I check in at times when home. K6ER still is making out the cards to aid those before the K6ER still is making out the cards to aid those before the FCC sends theirs. This is a wonderful service, Joe, and I know many really appreciate your effort. Just keep it up.

FCC sends theirs. This is a wonderful service. Joe, and 1 know many really appreciate your effort. Just keep it up. Fellows, let's try to attend the convention in San Francisco. It's going to be the best, I am told, Traffic reports have fallen off, fellows. What's the trouble? We hope that the report for June will be larger. The Director's meeting was held in San Jose, Calif. Because of illness it was impossible for me to attend, Hope to be at the next one. Traffic: W6CMA 180, K6EHT 83, W6JDN 5. SAN JOAQUIN VALLEY — SCM, Ralph Saroyan, W6JPU — The Freeno Amateur Radio Club held its annual hamfest with an attendance of 271. One out of three won prizes. OML, from Mojave, won the 10B exciter. We'll be the will be on s.b. right soon. SGH won the DX-100. and this ought to put Jerry on the air. PCC is going hizh-power mobile, at least 1 kw. OHB is on 10 meters. JPU is being bootlegged down in North Hollywood, according to reports. DVL showed his usual lucky strenk at the hamfest. FYM was a recent visitor to Freeno. OVR burned out his 2-meter gear because of a faulty rogulator on his motor-generator. We understand HYZ is going to get married. K6GTI is going to plunge into s.s.b. The 2-meter repeater is being heard in the Los Angeles Ares. ZYR and K6LTP teamed up to win the 75-meter hunt at the hamfest. K6BP has a new square-corner reflector on 2 meters. OSX K6LTP teamed up to win the 75-meter hunt at the hamfest. K6BP has a new square-corner reflector on 2 meters. OSX is back on 2 meters. KNNRUQ can't load an antenna. DBH bought a Gonget for 2 meters. K6CRI judged the best mobile at the hamfest. The Stockton Radio Club has a membership of 160 and is getting bigger all the time. The club has a very fine roster in booklet form. HKV is on s.s.b. with a 20A and a very fine signal. I need an EC for the Merced Area, and an EC for the Modesto Area. It is important to get all reports in to me by the first of the month, because I send mine off on the sixth. Traffic: W6ADB 159, W6EBL 23.

#### **ROANOKE DIVISION**

NORTH CAROLINA - SCM. B. Riley Fowler, W4RRH - A special tribute to the Official Observers in North Carolina: These men are doing a spendid job. They W4RRI — A special tribute to the Official Observers in North Carolina: These men are doing a spendid job. They are your friends, and it may be that the corrective measures you are to do will keep you from a citation. The Official Observers in the State are K4DJZ, W4HUW, and JZQ. Congratulations to our PAM, DRC, for his timely bulletin on procedure and traffic-handling. Our NEC, ZG, held meetings with the State C.D. Director and the c.d. official State Civil Defense set-up. Congratulations. Plans are going forward with emergency communications in the State Civil Defense set-up. Congratulations. Plans are going forward with emergency communications in the State. We have the following generators available, according to the count this month: MARS members 35, anateurs 53, and available to amateurs 17, for a total of 105. I am sure there are more. Please write me. VUF sende a splendid report on the Kinston Amateur Radio Club. These hoys have purchased a bus and are plaring radio gear with a generator in it. TLA reports that the Rocky Mount group has a special power line to the club station and gave a demonstration for the orphanage there. HUW sent a report for Raleigh. Max has an old ambulance with a 300-watt transmitter, a receiver, and a generator. FUS reports on the Catawba Valley Club's Field Day plans. HKB reports on the C.D. 2-meter Net. Traffic: W90N1/4 65, W4BCE 23, RRH 23, DRC 22, DSO 20, DTI 20, ZWF 20, FDP 10, RKW 7, FUS 3, K4AJR 2. SOUTH CAROLINA — SCM, Bryson I. McGraw, W4HMG — DX is on 420 Mc, with 2 tons of gear and has 6 wats output, CHD is active on three nets. EGI is going FB on 160 meters with a 100-watter. ZQS is gedring a big kick out of the flowery compliments from HDR, to the chagrin of OM CAL, ZGP is our first mobile marine with *(Continued on page 112)* 

## get the final word



## on ham equipment from **VALLEY** electronic supply company!

We're a Western company that lives up to the Western reputation for square dealing. When you want guaranteed new equipment, certified used equipment or you want to trade get the final word from Valley!





You Command Over 200 Years of Ham Experience! The hams at Valley have been in amateur radio from spark gap to SSB. They'll help you get the final word on the equipment you want or the problems you want solved, so call 'em, phone 'em or write 'em!

SOY		
	ILO:	
5KSI		
	DPI	
5YM		
	iYP.	
CRI		
	ilt	
16JJ		
	<b>VB</b>	
5VCI		



JOHNSON "PACEMAKER" Amateur Net: \$495.00



GONSET G-66 Amateur Net: \$169.50



MULTI-ELMAC AF-67 Amateur Net: \$177.00


Valley Has All the Equipment! In stock, ready for delivery – Johnson, Hallicrafters, National, Collins, Multi-Elmac, Barker & Williamson, Harvey-Wells, Master Mobile, Gonset. Also certified used equipment. Trade-ins! Order any piece of equipment you want now for 10% down, balance in up to 2 years.

## **VALLEY** electronic supply company

Two Western Locations 1302 W. Magnolia Blvd., Burbank, Calif. Phone VIctoria 9-4641 17647 Sherman Way, Van Nuys, Calif. Phone DIckens 2-5143 some prices slightly higher west of the Rockies

FREE Novice Classes at Both Stores • W6LTY & W6QJI instructors • 210 Novices Licensed Through Our Classes







Triple Globe Spanner \*10,15,20M; one feed line

20M Globe Spannette




**Top Construction! Top** Performance! Low Prices!

WRL's NEW Clobe Spanner **BEAM SERIES!** 

- ✓ Sturdy
- ✓ Full-Sized
- 10 Day Free Trial
- One Full Year Guarantee

Many extra features including the specially designed "Carpet Beater" ends on the 10, 15 and 20M Beams to reduce vibration fatigue!



a complete Elmac aboard the 50-footer *Dolphin*. HDR is doing an FB job for the WX Bureau during the tornado sceason. KALM is yearning for OM K4ANI, in Korea. Scalions to the character who tried to entice NCS EOZ (who remained the gentleman) into a hassle. NQP's new 610 sounds FB here. We welcome newcomer KN4HE. Greetings to the new Edisto Amateur Radio Club of the Williston, Barnwell, and Springfield Areas. Officers are DSK, pres.; GDL, vice-pres.; HMU, act. mgr. ETB, secy. Highway Patrolman K4DSK has been dubbed "Dennis The Menace" by the 75-meter phone gang. (His real name is Dennis.) Mobile NCS DXW heeds fixed-station help badly for the Sunday drills. AVU is doing an FB job as Columbia EC. TWW reports improvement on the bad a.c. line noise in parts of his area. Novices should watch har-monics in the 3700-3750 kc. region. UUB reports the Spartanburg Club has new beams and FB DX and a major 75-meter converter project for all member cars. AWB and PB QSL via 6 meters from Nebraska. VIW is QRT for USN. LIP is upping power to 100 watts after being a confirmed low-power man. NWB is nightly NCS for the 50.250-Mc. gang in the Greenville Area. ZRH, our SEC, is putting faith in a 2-meter north-south net for the hurricate sensons. Congrats to CEL on the birth of a new daughter. We all low OAK, an FB operator. Congrast to ZVA, a new Class I Official Observer, EKG is a new AREC member. EGH is receiving the FB WX Bureau Award for flooded river work. Traffic: W4YAA 112, ANK 24, HMG 18, K4EGI 15. W4ZIZ 9. WARGINIA — SCM, John Carl Morgan, W4KX ---

VIRGINIA — SCM, John Carl Morgan, W4KX — TYC is the new VN mgr., succeeding PXA, who now works nights at WRAD. PFC, back in the BPL column, now has a gallon on 15 meters. K4BBR made BPL the hard way. FOR is back chasing traffic after a long layoff. SHJ is at sea. LW is due back at the old QTH in Arlington in August. VPU now is stationed in DL4 and PJW has been transferred to Exitems K4DKA says being a burg actor in a school play. see. Dw is due back at the one of AT in Aring con in Arigusta VPU now is stationed in DL4 and PJW has been transferred to Eritrea. K4DKA says being a ham actor in a school play cuts into ham radio. BYZ has a new B&W 5100 and is Mon. NCS of VFN. KRR bemoans that earning a living reduces air time, but look at his traffic total! IA reports the Morning Watch Net is going well. Ev also got his 100th confirmation for DXCC. JUJ has a new YLCC certificate. Twelve-year-old KN4TYE is a new one in Arlington. The Danville Club now is at home in a Mt. Top club house. UCH is working all over the map with a 5-over-5 on 6 meters. HMK and C72B exhibited rigs at Jr. Science Day at U. Va. HQN is planning a 150-foot steel tower when he gets time to light. CVO is rebuilding into a studio-type console. K4AET reports fine DX on 10 meters with the beam still on the ground. If surprised all hands by trying 75-meter phone! BIJ completely rebuilt to de-TVI in the extreme fringe area. BZE moved out of the attic and now is using brother-in-law HTs Viking II. Tom reports some 50 or more showed up for the Richmond Club's QSO Party, Net Managers urge all NCSs to send in lists of those reporting during their sessions each week promptly so as to assure inclusive in Sublice reporter Targited and the Cartory in Sub to assure

Bihow 1115 Vinlig M. 1001 Club's QSO Party. Net Managers urge all NCSs to send in lists of those reporting during their sessions each week promptly so as to assure inclusion in Bulletin reports. Traffic: (Apr.) W4PFC 630, FOR 249, K4BBR 164, W4AD 107, IA 82, K4DBC 60, W4SHJ 56, BYZ 39, K4AET 38, W4CVO 20, SZT 20, K4EAQ 16, W4CXQ 14, K4DKA 13, W4TYC 9, CZB 8, BRF 6, AQA 2, K4CZB 2, W4LW 2, KX 1. (Mar.) W4KRR 246, (Feb.) W4KRR 340.
 WEST VIRGINIA - SCM, Albert H. Hix, W8PQQ -SEC: GEP, PAMa: FGL and GCZ. RMs: DFC, GBF, HZA, and JWX, ETF is Assistant Radio Officer for the State of West Virginia civil defense system. He is now running 400 watts on 75 meters. 4FLQ is now located in Charleston and became a member of the Kanawha Radio Club. New Novices in Huntington are FNI and IHY. SDU is on 20-meter phone now. KBT is working lots of DX on 15 meters, as is LSG. LVV has a new 40-meter ground plane. LShas new s.b. rig. The following attended the Dayton Hamvention: AFB, AHF, NYH, LS, CLX, PQQ, and HZH/ORT. Others of the Tri-State Club are IVV, pres.; EZR, vice-pres.; ESH, secy.; IEQ, treas.; and WNSFNI, property manager. JUI will operate a portable station at the Salvation Army camp near Berkley Springs July 2nd to 9th. Please keep an ear open for lis traffic. GBF, PZT, and SNP did a good job in the recent Frequency Measurement Test. UMR is set up on all bands and is working lots of choice DX now on 28, 21, and 14 Mc. CWY is doing a bang-up job on 14 Mc. PQQ has been handling traffic from the Byrd station, KC4USV, at Mc-Murdo Sound. UQP worked KC4USA on phone at the base station. GHQ is on 7 Mc. with 300 watts. BK Is rebuilding his 2-metre gear and is putting up his 32-element beam on a 66-ft, pole. HZA made a seven-band contact with K2DSW during the April CD Party. Traffic: W8HZA 74, KXD 41, JWX 30, PZT 20, PQQ 5, UYR 5.

#### **ROCKY MOUNTAIN DIVISION**

COLORADO — SCM, James B. Simpson, WØHEM — SEC: NIT. RMs: KQD and MYX. PAM: IUF. Officers of the Lamar Radio Club are WTN, pres.; NVY, vice-pres.; and NVX, secy-treas. KØDWZ reports the club meets the last Friday of each month and had the TV dealers at the last meeting and explained the club's TVI set-up. The club set up on Apr. 13th and 14th two rigs for display (Continued on page 114)

# COMMUNICATION HILCO World's Largest Field Service Organization

Electronic Background . . . is the pioneer in the servicing of electronic. equipment for BOTH industry and government. In all areas of the United States, and in nearly every section of the world, PHILCO men are at work on vital communications installations.

TECHREP

IVISION

## ELECTRICAL ENGINEERS and TECHNICIANS

... at all levels and in all fields of electronics are needed for long range, challenging and really interesting assignments, guaranteed to utilize the fullest skills of men who are specialists in the Design, Maintenance and/or Instruction of others in Communication, Radar and Sonar Equipment.

Men . . . who can qualify for our important projects are assured that there is no other company offering more fully paid benefits to its employees . . . PLUS valuable family insurance and hospitalization programs . . . PLUS top pay, special assignment bonuses and a planned, fully integrated program for merit and faithful service salary increases.

... is the time to evaluate your past and present growth potential against the FUTURE. Write NOW for the PHILCO EMPLOYMENT STORY.

22nd & Lehigh Ave., Philadelphia 32, Pa.

MAR

NTED

NOW

First In Income and Employee Benefits!

# **Cramped For Space?** NOW...a maximum of signal a minimum of antenna


## WESTERN GEAR'S NEW COAXIAL-TENNA

- matches 72 ohm coax
- high efficiency, excellent radiation pattern
- expertly machined, strong aluminum construction

 built in brass coaxial connector; Coaxial-Tenna mounts on 34 inch pipe



## DELTA-TENNA GROUND PLANE



- matches 52 ohm coax
- gold anodized elements
- uniform loading characteristics over an entire amateur band

 meets or exceeds all FCDA specs

Prices (either type) \$19.95 (2 mtr.), \$24.95 (6 mtr.), \$29.95 (10-11 mtr.). Can be supplied for any commercial or amateur frequency from 25-465 megacycles. In stainless steel or brass at extra charge.

Available through any major parts house or send your check or money order direct, allowing 8 lbs. (10-11), 6 lbs. (6), or 2 lbs. (2) for shipping charges.

WESTERN GEAR CORPORATION **ELECTRO PRODUCTS DIVISION** 

132 W. Colorado Street • Pasadena 1, California

"The difference is reliability" • Since 1888



and moved 95 messages through KQD, K&WBB, and NVU. Those participating were WPY, WTN. WPX, TDG, and K&CXF. The new officers of the Ski Hi Radio Club are OHB, pres.; OGI, vice-pres.; KN&AOX, seev.; OXS, trass; and James H. Craft, program director. OXQ gave a winter course in fundamentals, KQD gave the code, and now we have six more hams. KN&EQC, KN&EQI, KN#EQI, KN#EQL, and two others who have not yet received their calls. The Monte Vista High School Radio Club has a station set up with the call K1DSE. The trustee is HOP. Two new licensces are KN#EI and KN#EIX. K&#VB as been named EC for Pueblo. Trailie: K4WBB 854, FDX; 04, 04KQD 504, TVR 327, KN#CEO 323, V#TNK 277, NVU 157, TVI 135, EKQ 104, SWK 104, K#DXF 73, WOA, 50, AGU 23, DRY 23, HOP 26, VLS 20, NIT 19, QUT 14, WVG 13. UTAH — SCM, James L. Dixon, WTLQE — Greetings, fang, glad to be your new SCM. Thanks to UTM for doing for each month. I will take some reports via 75-meter phone. JPN had his OBS, OPS, and OO appointments cancelled be and bis OBS, OPS, and OO appointments cancelled be and so. addet ret c.w. Marv has sen this 2100th QSL FJE has the BW-5100 back from the factory de-TVled and a.s.b. added. He lost his 10-meter beam in the wind. NIA sold his UX-100 and has a new NC-300 with 250 worked ACD for the first 6-meter Utah-Idaho contact. QG and VTJ have a new 10-meter three-element beam and are working ZL, VK, and South American DX. Blind NIA sold his UX-100 and with so and with 250 worked ACD for the first 6-meter Utah-Idaho contact. QG and VTJ have a new 10-meter three-element beam and are working ZL, VK, and South American DX. Blind working AVC. JSS, and WN7DHM, the newest. A RACES authorization has been issued for Weber County and Ogden City. Assistant ECs for Ogden are LRP, NHL, OCX, SZZ, and VHS, There are a number of station appointments.

#### SOUTHEASTERN DIVISION

**SOUTHEASTERN DIVISION** ALABAMA — SCM, Joe A. Shannon, W4MI — SEC: TKL. Asst. SEC: COU. PAM: K4AOZ. RMI: KIX. The Tuscaloosa Area has a new General Class licensee, K4GRA, and two new Novices, KN4HLL (the XYL of KN4HMQ) and KN4IPQ. K4BDJ is racking up DX on 80-meter c.w. WOG needs only 23 more for DXCC but can't find 'em! GJW has 76 countries confirmed. BMMI is working 10 and building for 2 meters. ZUP reports that the Muscle Shoals Club now has a DX-100 and soon will have its club station, JNB, on the air. BJL got the bugs out of the 813 and now is active on 75 meters both fixed and mobile. KCQ has a new test bench operating. HHG has a Viking II, an HQ-140, and mobile on 75 meters. The Decatur Club has produced six new Novices as a result of its training II, an HQ-140, and mobile on 75 meters. The Docatur Club has produced six new Novices as a result of its training program and has two more ready for Conditional Class. A class for Technician is planned if enough interest is shown. YFN reports 100 watts on 75 and 40, a 15-watter on 2, and 15 watts on 75 and 10 meters mobile. YRO is doing some careful transmitter shopping. Traffic: (Apr.) W4RLG 307, UHA 266, KIX 133, K4AOZ 65, W4DTT 53, UJJ 51, EVD 45, WOG 39, K4AOZ 37, W4HON 32, YRO 26, DXB 20, AVX 19, CNU 12, DGH 10, TXO 10, WHW 10, HHG 9, RTQ 9, SXS 7, FFZ 6, HPE 6, CRY 5, LEN 5, TOI 5, EWB 3, YFN 3, GJW 2, ZUP 1, (Mar.) K4FDY 471, W4KIX 99, EJZ 34, NZM 15, FEC 11, HTP 4, RYY 4, YNG 4, BMM 2. EASTERN FLORIDA — SCM, Arthur H. Benzee,

HOI S. EVB 3. FIV. S. GJW 2.20 F 1. (Har.) RepDY 471. W4KIX 99. EJZ 34, NZM 15, FEC 11, HTP 4, RYT 4, YNG 4, BMM 2.
 EASTERN FLORIDA - SCM, Arthur H. Benzee, W4FE - SEC: IYT. Jacksonville: DU was set up in midtown, as usual, on Armed Forces Day to handle tratlic. K4BGU is on s.s.b. The Duval County Emergency Net will shift to 50 Mc. Dade County: K4ANW is on 2 meters with beam and ARC-4; YJE purchased a 75A-4; DTV installed a 40-ft. crank-up tower; LFL has a new four-element 10-meter beam and 51SB exciter; ZPO also has a new 40-ft. crank-up tower with 10-over-20 beams; WWJ installed a 51SB; KGJ has a folded dipole on 75 and 40 meters; WUS is leaving for M.I.T.; the ARCACS has the call K41WT for Red Cross Hq. Olficers of the Miami Springs Radio Club are HQW, pres.; K4AEE, vice-pres.; EWA, secy.-treas. DEN is rotating NCS each Mon. with good success. LNT reports growing interest in 2 meters on the West Coast. DVR reports the installation of a 5-band doublet which is really working. CNSCV visited K4AHW and made contacts home in Montevideo. Lake City: New Novices are KN4s 1(1, IQJ, IQK, IQL, and IQR. St. Petersburg: New Novices; KN4s IKW, IHI, IJN, and GOZ. K4CUY; NEJ, orange County; K4GZN, Gilchrist County; NKD, Orange County; K4GZN, Gilchrist County; ratific (Ar). W4PIU 509, K4AHA 503, W4LMT 168, GOG 29, EHW 5.
 WW4HED 40, AZJ 35, CGQ 30, FSS 27, ZJZ 25, KGJ 23, WM 21, EHW 20, BWR 17, GOG 17, YNM8, (Mar.) W4HKT 168, GOG 29, EHW 5.
 WEASTERN FLORIDA – SCM, Edward J. Collins, W4MS/RE – SEC: PLE, ECs: MFY and HIZ. RMs: K4AEPA mod W4AXP. We welcome the following new hams to the section: K41XY, KN94IYQ, KN4UD, and KN4IVE. (Continued on page 116)

(Continued on page 116)

## ALWAYS HAS IT ... IN STOCK For IMMEDIATE DELIVER

## The W3DZZ Antenna

Model FT-200 SET OF TRAPS For 5-Band Wire Antenna

10, 15, 20, 40 and 75/80 Meters • 75 Ohm Twin-Lead or Coax Feed Line • Concentric Coil and Condenser Completely Potted in Polyester Resin . High-Voltage Polystyrene Insulation on Concentric Capacitor \$1295

#### ANTENNA KIT for FT-200 Traps

150' #12 Copper-Weld Wire • Special Center Insulator • 2 End Insulators • 2 additional Egg-Type Insulators **\$6**90

RG11/U Coax ...... RG59/U Coax ...... .07 per ft. 72 ohm kilowatt twin lead... .06 per ft.

#### MODEL FT-100 BEAM ANTENNA

#### **3-Band Parasitic Array**

#### for 10, 15 & 20 Meters

Over 8 db. gain on 20 & 15 meters, somewhat higher on 10 meters  $\circ$  In most installations the front to back ratio exceeds 30 db. on 10 & 20 meters and 25 db. on 15 meters. · Boom consists of two 12-ft, lengths of 21/4" dia. tubing with .065" wall. Weighs 55 lbs. • Total length of elements less than 28 ft. • Clean design with shortened elements gives low wind resistance • Uses RG8U as feed line • Trap capacitor insulation is of highest quality polystyrene.

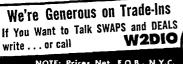
Complete with hardware, assembly \$195.00



10 miles or more-depending on location and terrain. Amplitude modulated radio telephone operates on fixed frequency of 465 megacycles (Citizens Radio Band). RF power input is 2 watts; power output is 1/3 wait. Power supply operates on any 115 volt AC outlet or a 6 volt DC power source. Tubes: 6AV6, 6AF4, 6A55, Weight: 4 lbs. Dimensions: 9" x 6" x 5" FCC approved.

Single unit, complete with mike.....\$6975 

Also available for 12 volt DC (plus 115. volt AC) at same price.



NOTE: Prices Net, F.O.B., N.Y.C. Subject to change without notice.





#### 1%, 2 or 6 METERS with

## TRANSMITTERS

For 220, 144 or 50 Mc. Hi-Level Plate Modulation • Hi-Impe-dance Mike • Provisions for Metering All Stages • Tuned Antenna Output System to 52/72 Ohm Line • RF Output Indicator Power Requirement 6.3v AC @ 4 amps & 250v DC @ 250 ma • Tubes;
 6AU6 osc; 5763 Buf/Dblr; 6360 Buf/Mult;
 6360 final gamp; 12AX7 speech amp & driver; 2-6AQ5 modulators • Power Input to Final, 20 Watts.

Complete with tubes and plugs.....\$5995 



# ecraft JOHNSON VIKING SSB-CW-AM Transmitter

- Completely New Design 80-40-20-15-10 Meters •
- (Bandswitching)
- Stable, Accurately Calibrated VFO
- **Effective TVI Suppression** •
- 90 Watts Input (Not Just an "Exciter") . ٠ **Efficient Pi-Network Tank**
- Circuit Output
- Speech Filter with 3500 cps Cutoff Completely Self-Contained
- Complete, with all control

to 150 lb. Load.

\$49500 connector plugs

CORNELL-DUBILIER TR-4 ROTATOR

Built-In Thrust Bearing • Calibrated Direc-tional Meter Indicator • Mfr.'s Rating Up

Complete.....\$29.37

4-Conductor Control Cable, per ft. .03

JAMES Model C-1450

Mobile-Fixed Power Supply

Powers both transmitter and receiver

#### Make HARVEY's your One-Stop Supply Source for SSB Equipment



#### H A L L I C R A F T E R S **Complete Receivers**

for 2 and 6 Meter Bands

Geared for VHF use by novice, technician or CAP • High sensitivity • Low frequency drift • 7 tubes plus rectifier • Built-in 5" PM speaker • Antenna input terminals (coax and twin lead) • Standby terminals Phone tip jacks.

Model S-102:

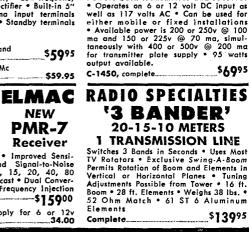
143-149 Mc 2-Meter band and CAP (148.14 Mc)	\$ <b>59</b> 95
Model S-106: 49-55 Mc	
6-Meter band	



NEW **PMR-7** Receiver

New Slide Rule Dial . Improved Sensitivity, Selectivity and Signal-to-Noise Ratio 7 Bands—10, 15, 20, 40, 80 and 160 m. plus Broadcast • Dual Conversion • Variable Beat Frequency Injection for SSB Reception.....

PSR-6/12 power supply for 6 or 12v 34.00 DC.



52 Ohm Match • 61 ST 6 Aluminum \$13995

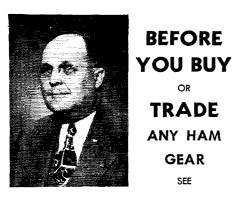
Whenever you think of mobile-think of HARVEY's HARVEY is known the world over, wherever Hams operate, as a reli-

able source for Ham Equipment. All orders shipped same day received.



115

\$6995



## WARD, W2FEU



**REYCO** Multiband Antenna Coils In Stock for IMMEDIATE SHIPMENT

#### **REYCO MULTIBAND COILS**

(See page 22 in Mar. '55 QST)

#### Bands 80-40-20-15-10

Antenna Length 108 ft. 72 Ohm Feed

One Pair Coils Covers Both Phone—CW Bands

Coil specs: Weight 6 oz. Length 6". High Q and tensile strength. Waterproofed.

Price per pair....\$

Shipping Weight 1 lb.

Plus Postage

)50

Extra heavy duty 72 ohm twinlead. Matches center impedance of antenna using Reyco coils. Easily handles 1 KW. 6¢ per ft. plus postage. A real value. SEND FOR FREE SAMPLE

Time Payments Arranged at Low Cost Through Our Local Bank on Purchases of \$100.00 Net and Over

#### ADIRONDACK RADIO SUPPLY

185–191 W. Main St., Amsterdam, N. Y. Tel. Victor 2–8350 Ward J. Hinkle, Owner K4AFF, the Pensacola High Radio Club, has its DX-35 perking. CYQ has a new car but is not mobile. ROM is C.D. Radio Officer over Ft. Walton way. MFY is QRL car noise, CMJ has been in W5-Land, KKH and RRF are running 10-meter coverage of the section with Vert polarization mobile. LPP is another newcomer to the section. KN41LA is furing up the rig. K4IFQ will be heard shortly. UXW proudly operates his de luxe mobile rig. The Pensacola Amateur Radio Club held open house in the new club rooms at Municipal Airport. ZAE has joined the Navy but will retain his OO and OES work. K4DKG has been appointed OPS. JLW has been busy getting the final watt into his FB antenna assembly. UYZ has a new 32V-3. AXP keeps the LO Nite hot. CCY is trying to compress a kw, into minimum band width. DAO/DEF is busy helping new hams. QK keeps Hurricane Net drills, UCY is happy that 10 meters is open. K4DDD is QRL building gear for a bigger and better station. HJA is enjoying his 75A-4 receiver. 6TOR/4 has a.b.b. gear going ore Milton way. KN4E111 says his 30 watts have a rough time on 40 meters at night. ZPN keeps up his good work. BGG is building a quad antenna. K1EAP is working on 6-meter gear. K4AGM is dusting off 6-meter equipment. VR keeps 7-M.c. e.w. pounding. PAA has a new NC-300. MS is working on his antenna farm and looking for a tall tower at RE. HIZ has been doing more than his share of work on the club station. ZFL is custodian of K4AFF. NJB is building a new receiver. EQR is getting ham fever after a long layoff. JPD operates happily TV1-free. RDC keeps going on low power. PQW wants a B&W 5100 transmitter. K4AKP and W4AXP. The Tallahassee gang is really getting things set up. ACB and YUU are the guiding lights. CDE keeps Blounstown on the map. CHZ has just completed an FB v.f.o. ACB wrote an FB article on CD for The Buy, the Tallahassee Club paper. I know there is activity in Panama City and I'd like to include it here. How about it, someone? Don't orget the Mobile and Tallahassee Hamfests coming off in June. Traffic: W+J


forget the Mobile and Tallahassee Hamfests coming off in June, Traffic: W4JLW 3. GEORGIA — SCAI, William F. Krennedy, W4CEJ — SEC: YTO, PAMS: LXE and ACH, RMS: MTS and PIM. Nets: GUN, 3495 kc, at 1830 EST on Tue, and Thurs., 0800 EST on Sun, ATLCW, 7150 kc, 2100 EST Sun, The Georgia State Net (GSN) meets Mon, through Fri, at 1900 EST on 35.00 kc, PIM is NCS. The Atl, Ten-meter Phone Net meets at 2200 EST on Sun, at 22(600 kc, K4DMK is new LC for Charlton County, K4HAV, K4CJW, and K4HPN now are Generals. The Teen Are Club now has its constitution. KN4GIA and KN4ETX are now Technicians. The Confederate Signal Corps turned out six new Novices. Thirty mobile, units participated in the Atlanta 1959 School Alert Evacuation. Menbers of the Atlanta Radio Club, Confederate Signal Corps, and the Kennehoochie Radio Club did a wonderful job in the evacuation. YEK did a fine job as EC for Fulton and DeKalb Counties in the Alert. The South Ga, Rag Chewers Club had wonderful pienic in Thomasville. MM is the club call of the Atlanta getting a good and faithful operator. ZSC is building a new relay system. LNG has the mobile to 12 volts. ACH, Ga. Cravker Net manager, now has completed his emergency station with an emergency power supply. All had a good time at the Dublin radio pienic on Apr. 15th. BWD is son took his Novice exam. Don't forget the Augusta Hamfest on July 20th. The Atlanta Radio Club nade 21 new Novices in April and is holding a school for those interrested in the Technician Class license. VTA has noved to East Point C.D. Headquarters. ZD, our Southeastern Division Conference in April and is holding a school for those interrested in the Technician Class license. VTA has noved to East Point C.D. Headquarters, ZD, our Southeastern Division Conference in April and is holding a school for those interrested in the Technician Class license. VTA has noved to East Point C.D. Headquarters, ZD, our Southeastern Division Conference in April and is holding a School for those interrested in

WEST INDIES — SCM William Werner, KP4DJ — SEC: HZ. The West Indies ARRL Convention/Hamfrest was well attended by 175 hams and their families. The presence of General Manager Budlong and Director Born gave prestize to the affair. Forty-four hams, including Ws4FE, GHU, HZ, ZD, 5UEQ, 6CIW, TBSG, and K9BPY were initiated into the Royal Order of the Wouf Hong Apr. 14th. W2FME, a PAA pilot, arrived too late for ROWH ceremonies but attended the Hamfest at Bayamon the next day. KP4ABA was the first to be initiated. ABA has applied for OBS appointment, WR, in Aguadila, transmite Official Hulletins on 3925 kc, running 400 watts. KV4BA, of St. Thomas, attended the convention. The Chief of the San Juan Weather Bureau has asked for a volunter to report to the Antilles Net, 3815 kc. to obtain weather reports from the islands to the cast and south of P.R. W3CVE, NCS of TCN, requests a San Juan outlet for traffic including Weather Bureau traffic from Washington, D. C. If interested contact your SCM or the Chief of the USWB at International Airport. KD worked VRIB for DXCC No. 212; he received a QSL card from FS7RT, French St. Martins. a WPR-N-50 certificate, and a WPR-400 sticker. KD has worked 54 WP4s and 406 KP4s. KD (Continued on page 118)

. .

# FIELD ENGINEERING WITH A <u>FUTURE</u> - AT RAYTHEON

**Your opportunity:** Raytheon needs men qualified for field engineering who are interested in building a future in electronics. Field experience has enabled many of our engineers to become Raytheon executives. Here's a partial list of former field engineer-hams who are now executives at Raytheon:



40 ft. high-gain radar antenna.

W1BBO-G. S. Humphrey, Asst. Vice Pres. & Mgr., Gov't. Equip. Div.
W1CLS-A. A. Farrar, Asst. Vice Pres. & Mgr., Gov't. Relations Div.
W1SZ -C. C. Rodimon, Mgr., Field Requirements, Gov't. Relations Div.
W1GWD-O. L. Dewey, Mgr., Gov't. Service Dept.
W1EEE-E. K. Doherr, Asst. Mgr., Gov't. Service Dept.
W1CMU-G. E. Dodge, Supervisor, Field Engineering
W1PAW-W. R. Burrows, Supervisor, Technical Section

#### Unlimited opportunities are open to you in these programs:

MISSILES—air-to-air, ground-to-air

RADAR—search, fire control, bombing, countermeasures

Other Equipment—ship and airborne sonar, microwave relay links, UHF and microwave communications

For the past 30 years Raytheon has designed and built advanced electronic equipment. One of its present projects is the world's most publicized radar—the Arctic DEW LINE radar.

You'll rate preference if you have a college degree. However, if you have an extensive electronic background, send in your application. Hams make fine field engineers. Valuable special training prepares you for your assignments.

Attractive salaries, benefits, allowances. Interesting domestic and overseas assignments. Write to Ed Doherr for information.



## **Raytheon Manufacturing Company**

Government Service Department 100 River Street Waltham 54, Mass.

Excellence in Electronics



Mail this coupon today for new free brochure showing 7 towers. NAME\_ ADDRESS\_ CITY. STATE OST-7 TELESCOPES **CRANK DOWN TO ADJUST** 3 SIZES - 30 - 40 - 50 FT. The answer to your prayercrank it up or down. Used by hundreds of hams—testimonials available. Lower it for storms. Install it yourself. SPRING LOADED RACHET WINCH can be padlocked. Good looking, husky, yet light. 3/4 in. aircraft type tubular steel. Hoist cable tested for 920 lbs. 50 ft.— \$90.00 (100 lbs.)蔬 F.O.B. 40 ft.— \$68.95 ( 80 lbs.) F.O.B. 30 ft.— \$55.75 ( 60 lbs.) St. Petersburg Also 40 ft. layover available. All packed in strong shipping carton. HANE eliminates concrete BRACKET simplifies installation HINGED BASE Easy to service 10 ft. sections build up to 80 ft. Easy to install with simple lock joint. Strong aircraft type tubu-Г lar steel—light weight. 20 ft. Towers (35 lbs.)—\$31.95 🌃 10 ft. Towers (20 lbs.) — \$15.00 🗱 lo. Yue TOWERS, Inc. 701-707 49th St. So., • St. Petersburg, Fla.


worked KP4ZV on 80 meters to complete the OM-XYL team ZW-ZV. WP4ADR sends greetings to the gang from Fort Kilmer, Edison, N. J. W4OY also attended the Con-vention/Hamfest ZV skeds W4ZIR three times weekly for traffic. Her OM, ZW has 131/87 for DXCC. WW has left for the States. Mayaguez: La WT ha estado muy activa repartiendo las pruebas que hacian VA portable con DG portable, ambas del Colegio de Agricultura. Durante el "Open House" del Colegio CO operando DG portable hicieron una magnifica demostracion a los visitantes comuni-candose con WT deade el salon de fisica. DO frente el nuevo andose con WT deade ei salon de fisica. US frente s'onum-candose con WT deade ei salon de fisica. US frente s'onum-complicado mecanismo. K V4BA de St. Thomas paso una semana en Mayaguez visitando familiares, despues de iaber visitado Ramey AFB donde fue huesped de WW, luego de HG y WT. ZW and ZV visited WT. There are now three mobiles in Mayaguez. CG, DL, and DO. HG has at last received a new coil for his JX-100. Three new Novices in Mayaguez are WP4AFE, AFK, and AFL. GH and GI work 20 meters only. CO. DV, and RA renewed AREC membership. DJ, HZ, and QA were NCS operators at KP4P0/CKP4 at Police Headquarters during April on 3925 kc. Students (and future hams) of the Colegio Ponceño are having an SWL Contest. If you receive a card from any of them please send your QSL right away. Send your photos aud stories for *Ground Wave*, official paper of the PRARC, to Box 3533, San Juan. Test messages from Police Headquarters dor QSLed via the police V.H.F. Net within two minutes of original transmission. KP4DV here hom reducified ace OO Cleare L DW is incde CA P. candose con WT desde el salon de física. DO frente el nuevo 3925 kc. were delivered and QSLed via the police V.H.F. Net within two minutes of original transmission. KP4DV has been reclassified as OO Chass I. DV joined C.A.P. as director of communications. WTBSG/KP4 is awaiting reissuance of his KP4WX call. KP4AAB's sister is now KP4AEU; she will be on 6 meters from Rio Piedras. KV4BA applied for EC. OBS, and OPS appointments. KV4BD returned from the States. Traffic: KP4WT 90, ZW 10, DJ 4. CANAL ZONE - SCM, Roger M. Howe, KZ5RM -The tuna clipper Dominator was in port again in April and W6VDA/MM had some of the KZ5 gang aboard to see the very fine movie he has on the art of tuna fishing. KA has been awarded a certificate for placing top in this district in the c.w. section of the Seventh YL-OM Contest. NM and LM are enjoying a Stateside vacation. When last

district in the c.w. section of the Seventh YL-OM Contest. NM and LM are cnjoying a Stateside varation. When last heard from they were in Houston, Tex. RV and VR had a visit from TI2BX. DG and GD had visits from FO8AD and VSIBD, who stopped in to say hello on their way through the Canal Zone. We want to welcome KZ5FC and his XYL, KZ5FD, to the Canal Zone. Jim already has a 15-meter beam in the air thanks to the "washer" gang. a 15-meter beam in the air thanks to the "washer" gang, K4GYF was a recent visitor to the Zone. He is the brother of RM and no stranger to these parts, having been raised here. This is his first trip to the zone in eight years. Traffic: (Apr.) KZ5GB 119, HA 90, DG 77, CF 72, VR 69, RM 11. (Mar.) KZ5GB 196.

#### SOUTHWESTERN DIVISION

SOUTHWESTERN DIVISION ANGELS – SCM, William J, Schuch, Wolfnah Arthur Stern, PIB and MEP, C'H is very QRL on tXN, Sty PAMs: PIB and MEP, C'H is very QRL on tXN, Sty is busy with tatile, DX, and school. QCL made and pB traffic score. GJP is covering the 141- and 3.5-ML et al. School Straffic and OO job. K61YF is doing a nice of the SCN. K6GUZ writes that the Rio Hondo Club had, bon SCN. K6GUZ writes that the Rio Hondo Club had, school SCN. K6GUZ writes that the Rio Hondo Club had, bon SCN. K6GUZ writes that the Rio Hondo Club had, bon SCN. K6GUZ writes that the Rio Hondo Club had, bon SCN. K6GUZ writes that the Rio Hondo Club had, bon SCN. K6GUZ writes that the Rio Hondo Club had, bon SCN. K6GUZ writes that the Rio Hondo Club had, bon SCN. K6GUZ writes that the Rio Hondo Club had, bon SCN. K6GUZ writes that the Rio Hondo Club had, bon SCN. K6GUZ writes that the Rio Hondo Club had, bon SCN. K6GUZ writes that the Rio Hondo Club had, bon SCN. K6GUZ writes that the Rio Hondo Club had, bon SCN. K6GUZ writes that the Kie Hondo Club had, bon school SCN. K6GUZ is bond school School SCN. K6HOD is moving in to a new home in Valley. K6BEQ is mostly c.d. these days. K6ELX is in a new CHI. K6BFG bond August. K6HK is using QRP with lots of success bond and usust. K6HK wing is building new gear. K68 NH is back in the traffic fold. The local gang apparently is mostly c.d. these traffic fold. The local gang apparently is MTM 2.8 K6HM Y. FIA 6.0 MLP 5.5 K6EA 5.8 W6EX SCN M 40 FDO 38 INH 35. CMN 30, WRT 28 ML23. WRT 8.4 K6HM Y. FIA 6.0 MLP 5.5 K6EA 5.4 W6L7 K6H 7.0 MKN, THA 5.0 ML94 5.5 K6EA 5.4 W6L7 K6H 7.0 MKN, THA 5.0 ML94 5.0 ML94 5.5 WEAT 5.5 WEA

(Continued on page 120)



"Okay! Okay! | know it's powerful, but | don't need one."



DYNAMOTOR Brand new, government surplus. 12 VDC input. 440 VDC, 400 ma output. Can be filtered with 2 mfd paper condenser. Starting relay not included. Has snap-on mounting plate with Jones 5-412-AB socket for input and output leads. Size 5¾Hx4½Dx9<sup>™</sup>W, and weighs 13½ lbs. Net.....\$14.95



MULTI-ELMAC PMR-7 MOBILE RECEIVER. Less Power Supply. Net......\$ 159.00

PSR-612 POWER SUPPLY. 6-12 VDC. Net......\$ 34.00

All prices f. o. b. St. Louis . Phone CHestnut 1-1125



Dan't get yourself in a whirl thinking about how you can pay for that new ham gear you have been dreaming about. Your used (factory-built) communications and test equipment, plus a Walter Ashe "Surprise" trade-in allowance, will go a long way toward making your dream come true. Here is how — just tellus what used equipment you have to trade and what new gear you want. Our liberal, money-saving "Surprise" trade-in allowance will more than please you. Get your trade-in deal working today. Wire, write, phone, or use the handy coupon.



MULTI-ELMAC TRANS-CITER MODEL AF-67. Net .....\$ 177.00





#### VIKING "PACEMAKER"

New transmitter for SSB, AM, and CW. Built-in VFO. Wired and tested. Net.....\$ 495.00



MORROW MOBILE RECEIVER MODEL MBR-5. 80 thru 10 meters. Dual conversion. 13 tubes, Less power supply and speaker. Net.,\$ 224,50

WRITE	FOR	FULL	INFORMATION	ABOUT	OUR	TIME	PAYMENT	PLAN

WALTER ASHE RADIO COMPANY 1125 Pine Street, St. Louis, Mo. C Rush "Surprise" Trade-In Offer on my	Q-7-56
for	
Name Addre s s	



Mo. Vern is KøBZC and Clara is KøBZB. Ex-DFE, of Ajo, paid the gang a visit. He now lives in Illinois. WKM, ZBK, and UXZ have new DX-100s. OIF pushed the big rig back for one also. OAS has a new all-band antenna and is getting the best signal reports ever. AMM has left us to go to Europe. OAH is on up in Idaho. Every month the Phoenix gang goes somewhere for a picnic. Everybody is welcome to come. Listen on 3805 kc. for the time and place of the next one, WY has been skin-diving to the bottom of Montezuma Well to study the floor of the well. Traffic: W7NFL 116, OIF 35. LVR 12. LOJ 4. SAN DIEGO-SOM, Don Stansifer. W6LRU — K6IPV is now an OO, and LWT is an OES. LWT is active on 2 and 6 meters, and 420 Mc. from San Diego, and is now working on amateur TV gear. K6DGB is now in KR6 for the Navy. The Sixth Annual Upper-Ten Pienie will be held on July 22nd at Glenn County Park near Cardiff. A new member of the YLRL is TYDN/6, who teaches in ta Jolla. J2ZE is in the Marine Corps and stationed at Camp Pendleton. Among the San Diego Section 6-meter gang who got good DX during the recent South American openings were K6DWX, COE, JBW, IBY, and W6WNN. BAM still is trying to find time for DX, and hopes to reach 200 countries by 1965. K6DXA, in Indio, is very active, and checks in on two San Diego nets. JVA is up to 51 countries now. BGF is heard regularly on 14-AIC. c.w. with a nice signal from his DX-100, and no key clicks. K60OI//6, 70 miles east of San Dizgo, 3:300 feet up in the mountains, is looking for contacts on 144 Mc. from the los Angeles and San Diego Areas. Bob runs a Gonset into a 6-element beam. The newly-formed Ryan Club has drafted its consti-tution and plans to affliate with ARRL and conduct code and theory classes. The May San Diego DX Club meeting was held at the home of GBG, who now is in DU-Land. NIF is back in town for a siz-months stay before returning to W4-Land. He was a top 28-Mc. c.w. DX operator in 1946-7 from this serea with QRP. UZL has moved over the hill to Ocean Beach, and is working FB DX on He has done an excellent job. Congratulations to SK. KeAE, and GBG on their excellent job. Congratulations to SK. CAE, and GBG on their excellent results in the recent F.M.T. SK is now a Class I OO. KTE and UWL have left for KA-Land. Traffic: (Apr.) W6YDK 1378. SK 230, K6DXA 15, JYO 11, W6JVA 6. (Mar.) W4UOA/6 14, W6JVA 4.

#### WEST GULF DIVISION

NORTHERN TEXAS — Acting SCM, Ray A. Thacker, WSTFP — SEC: PYI. PAMs: TFP and IWQ. RMs: KPB and PCN. What a line thing it would be for our hobby if all QO appointies were doing as terrific a job as BKH is. WSTFP - SEC: FYI, PAMs: TFP and IWQ, RMs:
 KPB and PCN. What a fine thing it would be for our hobby
 fall OO appointees were doing as terrific a job as BKH is.
 Here is a man who is spending many hours in the service of this fellow hobby ists. It sure is good to hear DTA/5 back on the air after a duty tour overseas - traffic reports will pick up for sure! The Dallas ARC was invited to head-duarters at the Red Cross facilities, an arrangement that should prove a boon to both organizations. JXU, SFW, MJD, and CYN report is meter contact to the Argentine!
 Bvands hot, doean i it? KYM reports antenna research at an end - he's satisfied, FCX "took the big step." His sounds hot, doean it? KYM reports antenna research at an end - he's satisfied, FCX "took the big step." His new XYL is favorable to ham radio. RHP advises that 235 registered at the recent NETEN Hamfest in Tyler. CF, PYI, and AQD were on the rostrom. A big time was had by all in the City of Roses. The NETEN reports 81 per cent attendance for April. NT-O checked in 1750 stations and handled (80 messages in the public service during March and April. K5BDF has completed a new air-conditioned shack. We sure hated to see RRM move to Oklahoma but were happy for him over the reason! Our loss is Oklahoma's gain! October 1st is the deadline for applying for your at the Galveston Convention! Traffic: W5KPB 361. DTA/5 259. FFB 208. RP 125, BKH 120, FCX 100. FJB 90, FFP 49, YKT 27, OCV 23, YPI 23, JFX 10, ZTG 10, CF6.
 OKLAHOMA - SCM, Ewing Canaday, W5GIQ - Asst. SCMI 5 James R. Booker, 5ADC, RM: GVS, PAM: MFX. A word of thanks to all for their well wishes. As your SCM I want to help and be helped by the whole gang. James (Reedy) Booker, ADC, has been appointed assistant SCM. Other appointments will be made. We need sations as OGS, OPSs, and OESS. The ACARC hamfest in Oklahoma City was quite an affair, with 239 paid registrations. Some 70 ham attended a weather short course Apr. Sth at Oklahoma

120

# **RADIO SHACK SUMMER SALE**

#### Worth Over \$150.00

Popular 40-meter transmitter sought after by hams and novices everywhere! Variable frequency range 7 to 9.1 mc, can also be used as VFO on 40, 20, 10, 6 and 2-meter xmtrs! Operates with input up to 120 watts, with maximum voltages applied. Complete with 1626, 1629, two 1625 tubes; and calibrating crystal. 24 volt filaments easily rewired for 12 volt operation, Front panel locking-type controls for variable frequency setting, antenna coupling, antenna inductance. Black crackle finished case measures 514 x 7 x 1214". Less power supply. Limited quantity. Ship. Wt. 12 lbs. **Q-9912** 



NEW! VEEDER-ROOT 000-999 COUNTER!





ATEST addition to the family of widely-read ARRLp ublications, this manual is a useful and informative guide to mobile radio. It is a collection of many articles on tried and tested equipment, presented in an orderly fashion for easy reading and reference.

CONTENTS include a section on receiving, with valuable information on automobile noise suppression; a group of articles describing over 30 different mobile transmitters; sections on mobile antennas and power supplies; and excerpts from FCC's regulations governing mobile operation. The Mobile Manual for Radio Amateurs should be on the bookshelf of everyone interested in the installation, maintenance and operation of mobile stations.

#### \$2.50

U.S.A. Proper \$3.00 Elsewhere

## AMERICAN RADIO RELAY LEAGUE

WEST HARTFORD 7, CONNECTICUT

welfare traffic out of Drumright within hours of the tornado there on Apr. 9th. He was assisted by ZBD, ZBJ, ZBL, CMO, CTI, and OGA of the Tulsa gang. RST brought mobile and WEI also helped. GIQ furnished power for a funeral home. We recret to report that JBX passed away on May 12th. The Enid Club reports the purchase of a DX-35 for emergency and portable operation. KL7GN is now K5EXU. Among new Novices are KN5s DWO, DUC, EVF, and EQE at Cushing and ERO and ETM, Enid. Traffic: (Apr.) W5FEC 470, K5AOV 290, W5QAC 86, MFX 72, GIQ 68, GVS 51, GXH 42, KY 34, CCK 30, PNG 22, ADC 16, EHC 14, RST 14, WEI 5, VAX 4, KN5GBA 2.

KN5GDA 2 SOUTHERN TEXAS — SCM, Morley Bartholomew, WSQDX — SEC: QEM, Bryan, Tex., was completely without communications when struck by a tornado Apr. 5th, Within minutes DJO had set up a base station on emergency power and had a number of mobiles assisting police. They were DPP, DPT, RAL, FXQ, RAS, WQN, UJC, AC, YSA, GHX, SOO, WVU, WVY, HAI, IYQ, GBR, JUS, and K5s BDA, BEF, and FFN, AQN is president of the Freer RC; KN5GPX is secretary-treasurer; Pee Wee Mullins, vice-president; and Jake Hammack, activity manager, Pee Wee and Jake are sweating out the mail for their licenses. The club members all belong to ARRL. The Brazoria County ARC has made very good progress along c.d. lines this year and is working for a club station. PAR has a new mobile rig. The Magic Valley Radio Amateurs, Inc., of McAllen and the upper Rio Grande Valley reports lots of activity in that section. EJT won a 4-400A tube hy being the first one to find the hidden transmitter at the San Antonio RC picnic in New Braunfels. LVE was second, DKF was third, DKK was north, and OZQ was fifth. IAH hid the transmitter. LUU and his XYL are the new chitors of *Gutter Dope*. TQL was not hurt, but his car and mobile installation were completely destroyed by fire after another car plowed into him from behind. ANQ and TTF are attempting to install a 10-meter mobile in their outboard runabout. Traffic: WSMN 27, FXQ 21.

Inis car and mobile installation were completely destroyed by fire after another car plowed into him from behind. ANQ and TTF are attempting to install a 10-meter mobile in their outboard runabout. Traffic: WSMN 27, FXQ 21. NEW MEXICO — SCM, Einar H. Monterud, WSFPB — SEC: FHP, RM: RKS, The NMEPN meets on 3838 kc. Tue, and Thur, at 1800 MST, Sun, at 0730; the NM Breakfast Club meets on 3838 kc. daily except Sun, at 0700-0800 MST, Let's have a few show up for the NM C.W. Net on 3633 kc. at 1900 MST. A nice letter was received from NQG giving information on the local amateurs, also several pictures of John and his station; he has had only a local contact on 144 Mc. so is building a 100-watt rig. Also a copy of the first issue of the HARC Communicator was received. Congratulations on the club paper. The Mesilla Valley Radio Club held its sixth annual banquet and elected the following officers: WHH, pres.; K5CAW, vicepres.; K5DDS, secy.; VFZ, treas. CIN, SGC, and WKW operated from Four Corners April 7th and 8th, operating in four states and three call areas and making 139 contacts. They received a nice write-up with pictures in the local naper. QNT is active on 40-meter c.w. 6BZB is at Farmington installing equipment at CAA facility. Traffic: W5MIYM 82, UAR 39, K5F1IU 35, W5GEM 8, RKS 8, FPB 5, ZU 4, KKW 2, LEF 2, NQG 2, RFF 2.

#### **CANADIAN DIVISION**

MARITIME — SCM, Douglas C. Johnson, VE1OM — Asst. SCMs: Fritz A. Webb, 1DB; Aaron D. Solomon, 1OC. SEC: RR. VC reports the North Shore ARC is holding a hamfest on Sept. 1st and 2nd, Details will follow, JD is active again and classing DX on 3.5-Me. e.w. with a QRO rig. MH has a new 32-V transmitter, WB, PF, EV, IZ, ACX, PZ, FQ, VO1T, and WIJSH/VO1 attended a civil defense course at the C.D. College at Arnprior, Ont., recently. VE2ATQ operated fixed portable in P.E.I. and N.S. during a business trip. Members of the Dartmouth ARC enjoyed a tour of the Newport Naval Radio Station, and later visited ham shacks nearby. The host was PX, assisted by AV. New HARC executives are LY, pres.; DB, vice-pres.; EK, treas.; uc-3EA, secy.; FQ, bulletin editor. WL is getting good results with a new two-element 50-Mc. beam. FQ and OM also are active on 50 Mc. WP is happy with his new all-band tuned doublet. MZ, ex-IVO, is using a new rig with an 807 final. OO appointee BN reports keeping frequency violators in line. Reports are sudly lacking from Newfoundland and Labrador. How about news from you boys in VO-Land? Trailic: VE1FQ 120, AO 66, VB 55, OC 50, AV 46, YO 42, BL 20, WP 20, ME 18, YB 16, OM 19, DB 6, GA 6, XQ 4, WL 2.

kceping frequency violators in line. Reports are saily lacking from Newfoundland and Labrador. How about news from you boys in VO-Land? Traffic: VEIFQ 120, AO 66, VB 55, OC 50, AV 46, YO 42, BL 20, WP 20, ME 18, YB 16, OM 9, DB 6, GA 6, YQ 4, WL 2. ONTARIO -- SCM, G. Eric Farquhar, VE3IA -- DPO reports rapid strides being made in the recently-formed Amateur Radio Philatelic Society. Sessions are held Mon. at 2000 EDT on 3780 kc. AEJ, ALE, PH, DPO, and W60CO solicit inquiries from anyoue interested. AVS attended the Kirkland Lake Annual Dinner. VE6HI, ex-3EO, now is located in Calgary, Sympathy is extended to BV on the loss of his mother. CCV is Official Bulletin Station for the Hull and Ottawa Area. VZ, CJM, and BZB are ORS appointment holders. APO gave a very interesting and constructive demonstration of home-built tape-recording equipment and AGU explained single sideband operation at the recent Ottawa Club meeting. High tribute to (Continued on page 124)

# Save \$\$\$ on your vacation!

Come to New York City's big annual Summertime Festival of Fun and Bargains. We cordially invite you to come visit HAM HEADQUARTERS, USA, and to take advantage of the

## **GREATEST CLEARANCE SALE**

#### in our thirty-one year history!

We've slashed price tags all over the place, on display models, on demonstrators, trade-ins, surplus inventory, even on new regular stock items! All during July and August there will constantly be new items put on sale, additional mark-downs, and bargains being snapped up, so we really can't give any sale information by mail or phone. Just rush in, see them for yourself, and be agreeably surprised! We promise it will be well worth your while. You can easily save enough to pay for a good part of your trip! So come on in, even if it isn't your vacation.

TRADE IN's? You bet! Bring along your old equipment, for our tip-top money saving allowance. We will gladly match or beat any dea!!

#### HARRISON HAS THE GLOBE KING!

WRL's newest Model 500A complete 500 Watt phone and CW transmitter. Provision for SSB input. Full band-switching, 10 thru 160.

Come to Harrison and see the Globe King.

#### HARRISON HAS THE GLOBE SCOUT!

The new and improved WRL Model 65B. 65 watt CW, 50 watt, (full 100% modulation) phone power. A complete transmitter, all in an attractive 8" x 16" x 8" cabinet, ready to operate! Also in "easyto-wire-it-yourself-and-save" kits.

Come to Harrison and see the Globe Scout.

#### HARRISON HAS THE WRL VFO!

A stable, self-powered VFO for use with the Globe Scout, Globe King, or any other transmitter. Factory wired, and kits.

#### ALL ON DISPLAY ALL IN STOCK

#### HARRISON HAS THE EASIEST TERMS!

HARRISON GIVES THE BIGGEST ALLOWANCES!

> Come to Harrison and see the WRL Equipment



#### ADEL HAND NIBBLER

Here's the sensational new hand nibbling tool they're all raving about! Quickly and easily cuts almost any shape hole or edge in up to 18 ga steel (other metals and plastics up to 1/16" thick) without bending or distortion! Ideal for chassis, cabinets, shields, tubing, etc.



Only \$3.85 and well worth it. (Include 25c for packing and postage.) Money back if not delighted. Model NT-1.

HARRISON "HAPPY BOX"

Here's a dandy little piece of military surplus which will bring joy to any "gadgeteer." A compact, lightweight unit to receive and re-transmit 675 to 730 MC radar signals, it is ideal to use to make up all kinds of devices and gadgets for the shack, etc. Aluminum case 41/4" x 91/2" x 31/2", with wing-nutge cover, chassis, 5 tubes (2C35 UHF triode, 6C4, three 114), switch, control, resistors, capacitors, etc.

trol, resistors, capacitors, etc. . . . worth over \$15.00 net! Brand new, original cartons. A Harrison Super-Value at only \$1.98. (Include postage on 3 lbs.)

Your gadget might -

WIN \$50.00 CASH

First Prize in the "Harrison Happy Box" Contest. Every entry accepted wins \$5.00. Ask for details, or get a head start by ordering one right

You've reached the peak of Shopping Convenience when you can say

can pay for itself on the first project!

Not a gadget. A real, sturdy tool, patented and

made in USA of high quality material. After

trying them out, Labs and industrial shops are

ordering from us by the dozens, because it

#### "CHARGE IT"

At no extra cost, you can pay for your purchases when you receive your Monthly Statement the following month. OR, IF YOU WISH, you can budget-spread it over many months by paying as little as one-tenth of each Statement balance.

It's easy to open your Charge Account! Write or phone us for our simple CA Form, TO-DAY. Tell us if you want all mail sent to your home or place of business.

#### **B & W RECEIVER ADAPTER**

The easiest way to get the finest SSB, AM, and CW reception with your present receiver! A complete unit, with its own selective filter, audio system, power supply, and speaker. Simple to connect to receiver. Model 370. In stock. \$131.50

#### JERSEY HAMS!

Harrison makes it even easier for you to shop by phone! Just call our Hoboken number--

#### DELAWARE 3-8780

for prompt delivery of any equipment or parts, right to your home or office. Prompt, reliable service. Saves you time, travel, and Sales Tax. (It's still easier when you have a Harrison Charge Account!)



now.


## MMM GOING **MOBILE?**

## Then add the cost...

- Mobile Receiver Power Supply
- Mobile Transmitter Power Supply
- Dropping Resistor for Transmitter Low Voltage
- Mobile Power Relay
- Send/Receive Control Relay
- Fixed station Power Supply
- ... and you will buy the new

## **JAMES C-1450**

fixed mobile power supply. The complete power and control package for \$**69**95



JAMES Model C-1450 Power Supply complete for 6 or 12 volt D.C. operation or 117 volts A.C. With adapter plugs, vibrator, fuses, wired and tested.....\$6995

Or the companion supply for mobile only JAMES Model C-1050, power supply complete for 6 or 12 volt D.C. operation. With fuses, vibrators, wired and tested. \$1095

JAMES Model C-1051, same as C-1050 except in kit form.....\$3995

See your Radio Parts Distributor or write directly for specification catalog.



4036 N. Rockwell St. • Chicago 18, Ill.

one who has done much for Canadian amateur radio was evidenced by the large turnout at club meetings in Hamil-

one who has done much for Canadian amateur radio was evidenced by the large turnout at club meetings in Hamil-ton and Torono, the latter under the auspices of the Nor-town Club. The occasion was the official visit of Alex Reid VE2BE, our Canadian Division Director, who outlined many of the problems confronting amateur radio today. He explained simply and precisely what was being done to assist and protect our interesting hobby. Members of both clubs have voiced their appreciation of Mr. Reid's kindness in making changes in a very crowded schedule. Thanks, Alex, and may you long represent the Canadian amateur. Traffic: (Apr.) VE3VZ 78, GI 75, NG 61, KM 47, DPO 45, BUR 37. BIA 32, NO 24, AUU 17, CJM 14, BZB 9, PH 9, APL 7, DH 6, SG 2. (Mar.) VE3VZ 52, SG 10. OUEBEC — SCM, Gordon A. Lyun, VE2GL — PQN will meet at the same time, 7:15 P.M. Daylight Saving Time Mon., Wed., and Fri. for the summer. The first XYL to be licensed in Valdor is VE2AWJ (Joan). AMY and AJQ are en route to Florida and hope to meet hams en route. FL reports the Northland Nct attendance is greatly improved since meetings are held six nights per week; con-ditions were better during the early part of the month but there was complete "blackout" on 80 and 40 meters on April 27th and 28th. TVI has reared its ugly head at the QTII of YU. Sol!! VA and AVZ are skedding regularly on 3.7 Mc. AOL, UB, AIG, ADU, and AAE operated mobile at the Vianney "cabane" picnic. VI has a lice controlled-carrier phone on 75 meters. DR was active in the CD C.W. Party but reports conditions impossible during the CD Phone Party. ATQ has left for the Maritimes and already is working theoren his mobile and reports into PQN with home traffic. Traffic: VE2DR 68, EC 37, ATQ 18, GL 11, FL 7. BRTISH COLUMBIA — SCM. Peter M. McIntyre, VE7JT — SEC: DH. Sorry there was no column for the last two months because of lack of time and scarrity of reports. DH wanted me to type an "R.L.P." box in me-noriam to the ECs as he hadn't heard from them at all and figured somebody had buried

This can and Q if it are D3 at Devon Mission La Fax. Sorry to see you leave, RC. Lots of luck on the new job and VE3 call. HT has moved to Alexander and hopes to get back on soon. SNK is back from the north and is going to settle in Lynn Lake. Hope you can get on 75 meters. We could use a con-tact up in that country. AN is trying out a new 20-meter antenna. Hope it helps some of the BCI. George. Looks like we might get some new Dauphin contacts. WW has a group of college boys just about ready for their exams. The fellows around Winnipeg are going on s.s.b. en masse, looking for more interested victims. Those at present known to be on s.s.b. are TE, XZ, MK, BT, MO, JS, QI, ER, NI, LO, RL, GC, and CJ, Trathie: VE4EF 21, KL 16, AY 10, RB 10, FF 8, HL 8, KN 8, AN 4, MN 3. SASKATCHIEWAN — SCM, Harold R. Horn, VE5HR — IG has his ticket endorsed for A3 and also is a new member on the phone net. Ex4YR now is 5YR and also is a new net member. GQ and RO are new calls heard. HJ, who took a General Civil Defense course at Fort QU'Appelle, also did a good job at the communication center there.

is a new net member. GQ and RO are new calls heard. HJ, who took a General Civil Defense course at Fort Qi'Appelle, also did a good job at the communication center there. We are sorry to record the passing of LY's father and offer our sympathy. HJ now is 5LJ at La Ronge. QL now is mo-bile and also advises RE will be assisting as PAM. 7ZF is now editor of the Assinibia Times and will be a VE5 soon. CW had a big month of traffic and made BPL. CF has accepted the call from St. James Church, Saskatoon, and will be heard from a new QTH soon. NN has left for Winni-peg and a promotion with the D.O.T. LM reports that 7-Mc.-phone is hot and he is keeping regular skeds with 7IW and other VE5s. RU is taking his mobile trailer to Fort Qi'Appelle for the summer to try and prove ti is not a poor reception and transmission area. BZ has discontinued swap and shop for the summer. DZ sends in an FB report and advises she was winner in the YLRL. W/VE, SS, and YL-OM Contests. Her OM, GW, is going over plans for mobile. NO has had his activities curtailed because of TV servicing. Traffic: (Apr.) VE5CW 201, BZ 27, LM 21, DS 17. HR 15, HN 12, LU 12, CB 10, BI 6, CX 4, PJ 4, TM 4, PQ 2, RE 2, (Mar.) VE5HN 48, CW 47, LM 36, BZ 26, EX 23, RE 16, DS 14, VL 12, CT 10, CB 7, BF 6, QL 5, CI 4, GO 4, GX 4, SL 4, PJ 2, TM 2.

DU MONT

------

#### ALLEN B. DUMONT LABORATORIES, INC.

TECHNICAL PRODUCTE DIVISION 760 BLOOMFIELD AVENUE, CLIFTON, NEW JERSEY TELEPHONE: MULBERRY 4.7400

Maybe we can get together ---

We are expanding our activities in the two-way mobile radio field. Frankly, we are being forced to do so because of the growing demand for Du Mont equipment. We are receiving sales leads and invitations to bid on two-way systems in areas where we have no representation at the present time.

As a result, we need aggressive, financially responsible, full-time sales representatives to develop a sound mobile radio business of their own. If you are the right man, you can work at your hobby - radio - and make a very good living while doing so. Furthermore, you will be running your own independent business with no top on the potential. You will find the work very interesting - meeting people and presenting the Du Mont story on two-way radio.

Interested? If you are, drop us a note giving a brief resume of your experience and qualifications. It will be held in strict confidence. If we feel you can do the right job for us, and for yourself, we will get together to discuss all the details. In any event, all inquiries will be acknowledged immediately.

#### Cordially,

ALLEN B. DU MONT LABORATORIES, INC.

ream. Si

Fred M. Link, Director of Operations Mobile Communications Department

FML:jg

First with the Finest in Television



we're sure that we have the job for you

. . .

Whether you are \_\_an engineering trainee, a field engineer, a design specialist, an experienced analyst of equipment or systems \_\_

Whether your field is mechanical or electronic —

Whether your prime interest is in research, field work or as a technical representative in communications-electronics

# THERE'S A PLACE FOR YOU AS:

- **★ ENGINEERING AIDE**
- **\*** JUNIOR ENGINEER
- **\* PROJECT ENGINEER**
- **\* SENIOR ENGINEER**

#### Starting at:

**\$4000-\$9000**, based on your experience and training.

#### With the Opportunity

- -FOR further training at our expense.
- FOR varied and interesting work in Washington and/or overseas (housing or housing allowance provided in overseas positions).
- -FOR building a rewarding career.

#### If You Are Interested—

Tell us something about yourself: age, education, marital status, military service, business experience, state of health, interest in U. S./ overseas positions, in a letter to:

> Mr. Jerome E. Tramble P. O. Box 1644 Central Station Arlington, Va.

#### (Continued from page 14)

150 miles into the upper atmosphere, and the Earth Satellite Vchicle, flying around the Earth every 90 minutes at altitudes of 200-1400 miles above 99.9 per cent of the atmosphere to keep aloft instruments needed to observe the Earth and the Sun, perhaps for weeks at a time.

The introduction of the artificial Earth satellite as a tool for geophysical research will probably be the most important step that man has yet taken toward the comprehension of his environment. It is becoming increasingly apparent that in its travels along its orbit, the Earth is not moving in a vacuum, but in a kind of "plasma" that fills the space surrounding it. Within this space are the infrared heat, light, ultraviolet, X-radiation, and radio emanations principally from our Sun, but also from other celestial regions as well. The space is traversed by cosmic rays together with slower particle streams, some of which originate in huge eruptions on the Sun. We suspect from measurements of ionospheric temperature and zodiacal light that the orbit traverses the outer fringes of the solar corona with particle densities that may sometimes exceed 1000 per cc. Many tens of tons of meteorites and meteoric dust are intercepted by the Earth each day. Not only does this mixture of "crud" bombard the Earth directly, but the outer fringes of its atmosphere and its magnetic field must be influenced profoundly as they rotate within this "plasma" and are coupled to it. For example, there is evidence that the outer regions of the field are dragged back by as much as 45°, and some studies suggest that the irregular fall of meteoric dust may profoundly affect rainfall. The satellite will permit direct observation in the very region where the Earth's rotating atmosphere and magnetic field couple into the surrounding "plasma."

The effectiveness of the immense job of planning, the universal enthusiasm with which the program has been supported, and the willingness of nations to cooperate sincerely toward common scientific objectives during especially troubled times is reminiscent of the spirit of the message of Benjamin Franklin to our Naval commanders during the American Revolution:

"Gentlemen, a ship was fitted out from England before the commencement of this war to make discoveries in unknown seas under the conduct of that most celebrated Navigator and Discoverer, Captain Cook. This is an undertaking truly laudable in itself, because the increase of geographical knowledge facilitates the communications between distant nations and the exchange of useful products and manufactures, extends the arts, and science of other kinds is increased to the benefit of mankind in general. This, then, is to recommend to you that should said ship fall into your hands, you would not consider her as an enemy, nor suffer any plunder to be made of the effects contained in her, nor obstruct her immediate return to England."

Lafayette Brings You Super Values!



++4000101



## SPEED PRECISION PUNCHING

WAISCO

PIONEER CHASSIS PUNCH

Save time and labor with the "TAPER-WEDGE" design ... a permanent, precision cutting edge that bites into metal and plastic. WALSCO Pioneer Chassis Punches make hole punching faster, easier, more accurate. Complete size range available at Parts Jobbers everywhere.

## HAM-R-PRESS

No drilling ... chassis punching is done quickly, economically with a hammer Change dies in less than 20 seconds. WALSCO Ham-R-Press cuts exact, clean mounting holes in all chassis, metal panels, plastic sheets, etc. Many sizes of WALSCO "TAPER-WEDGE" punches and dies available. See your Parts Jobber.

PORTABLE OR BENCH MOUNTED

#### WALSCO ELECTRONICS CORP.

A SUBSIDIARY OF Tollatograph CORPORATION 3602 Crenshaw Blvd., Los Angeles 16, Calif.

#### BOX CHASSIS LMB OFFERS FREE inside L M B boxes

10 tested kit diagram projects for the builder. Each one of these kit diagrams built by a recognized expert. Kit projects are complete in every detail. Circuit diagram, photo of project both front and rear photo. Rear photo shows wiring and parts. Detailed instructions for building, complete parts list and approximate cost. Complete to build, except parts and your distributor can supply the parts. Ask your distributor for the list of LMB kit Diagram Projects. If he does not have, write to

LMB 1011 Venice Blvd., Los Angeles 15, Calif.  Happenings

(Continued from page 73)

80) On motion of Mr. Reid, unanimously VOTED that the General Manager is hereby authorized to pay, during the period between January 1, 1957 and the 1957 meeting of the Board, expenses against usual authorizations for administrative and committee operations in no greater amounts than 1956 authorized amounts.

81) On motion of Mr. Rand, unanimously VOTED that the General Manager is hereby authorized to pay expenses for the operation of the Awards Committee during the year 1956, but not to exceed \$500.

82) Mr. Roberts reported for the Finance Committee; whereupon, on his motion, unanimously VOTED that the report be accepted and the same placed on file. Mr. Maer reported for the Membership & Publications Committee; whereupon, on his motion, unanimously VOTED that the report be accepted and the same placed on file.

83) On motion of Mr. Canfield, unanimously VOTED that, pursuant to the terms of the Trust Agreement under the Pension Plan, the following persons are appointed to serve as a Pension Committee from June 2, 1956, to June 2, 1957: Arthur L. Budlong, George Grammer, and David H. Houghton.

84) Moved, by Mr. Cowan, that, pursuant to Article 7 of the Articles of Association. R. Rex Roberts, F. E. Handy. and David H. Houghton are hereby appointed members of the Executive Committee, to serve as such for the period ending May 15, 1957; but, a division of the question being called for, on motion of Mr. Crossley, VOTED that the motion be laid on the table. On further motion of Mr. Crossley, unanimously VOTED to open nominations for the election of one member to the Executive Committee. Mr. Born nominated Mr. Cooke; Mr. Noble nominated Mr. Roberts; Mr. Joos nominated Mr. Brabb, but Mr. Brabb withdrew his name. Whereupon, on motion of Mr. Crorsley, unanimously VOTED to proceed with the election. The Chair appointed Messrs. Houghton and Grammer as tellers. The tellers announced the result of the ballot as follows: for Mr. Cooke, 9 votes; for Mr. Roberts, 7 votes. On motion of Mr. Roberts, unanimously VOTED that the election for Mr. Cooke be made unanimous. Whereupon, the Chair declared Mr. Cooke elected as a member of the Executive Committee for the period ending May 15, 1957.

85) On motion of Mr. Cowan, unanimously VOTED that, pursuant to Article 7 of the Articles of Association, F. E. Handy is hereby designated and appointed a member of the Executive Committee to serve for the period ending May 15, 1957.

86) On motion of Mr. Cowan, unanimously VOTED that, pursuant to Article 7 of the Articles of Association, David H. Houghton is hereby designated and appointed a member of the Executive Committee to serve as such for the period ending May 15, 1957.

The Board was in recess from 10:31 A.M. to 10:59 A.M. 88) On motion of Mr. Maer, the Board at this point voted to take from the table the discussion of a public relations program. Without formal action, the Board then discussed the subject.

89) Without objection, the Board took from the table Mr. Crossley's motion to amend the Articles of Association to require the Executive Committee to poll the Board on certain questions. Moved, by Mr. Crossley, to add a new By-Law 23A to read as follows: "The Executive Committee shall submit to the directors for advance approval or disapproval any proposed participation in any official legislative or rule-making proceeding affecting amateur radio." But, after discussion, the yeas and nays being ordered, the question was decided in the negative. Whole number of votes cast, 16; necessary for adoption, 11; yeas, 9; nays, 7. Those who voted in the affirmative were Messrs. Born, Brabb, Cooke, Crossley, Denniston, Engwicht, Joos, Matthews, and Rand; those who voted opposed were Messrs. Anderson, Canfield, Cowan, Gowan, Maer, Reid, and Roberts. So, the motion to amend the By-Laws was rejected.

90) Moved, by Mr. Rand, that the Board now discuss the matter of Headquarters salaries; on motion of Mr. Brabb, VOTED, 11 votes in favor to 4 opposed, that the motion be amended to read that the Board now resolve itself into a Committee of the Whole for the subject of further discussion of salary matters. The question then being on the motion as amended, the same was unanimously ADOPTED. (Continued on page 130)



## ... headquarters for the complete Johnson line!

VIKING "PACEMAKER"



Brand new ... 90 watts P.E.P. input SSB ... 90 watts CW ... 35 watts AMI\* Built-in VFO. Single-knob bandswitching 80, 40, 20, 15 and 10 meters. "Foolproof" voice controlled operation. TVI sup-pressed – completely self-contained. Output circuit will load virtually any antenna system – plenty of power to drive conventional or grounded grid kilo-watt amplifiers. Metering provided for final ampli-er grid and plate currents – balancing and monitoring modulation level. Wired and tested with tubes and crystals, less key and microphone: Available now Available now.

\$49.50 down...\$22.27 per month for 24 months \*With auxiliary amplifier.





New for VHFI 150 watts CW input ... 100 watts AM phonel Instant bandswitching coverage both 6 and 2 meters. Designed for use with Viking "Rang-er," Viking I, Viking II or similar power supply — modulater combinations, capable of at least 6.3 VAC at 3.5 amp., 300 VDC at 70 ma., 300 to 750 VDC at 200 ma. and 30 or more watts audio. Op-erates by external VFO (with 8.9 mc output) or built-in crystal control. Final amplifier uses a type 5894 duel tetrade in a push-pull circuit All tuning 5894 dual tetrode in a push-pull circuit. All tuning controls located on front panel . . . all circuits metered. Scheduled for August delivery. Prices subiect to revision.

Complete kit with tubes, less crystals, key and mike

\$9.95 down ... \$7.91 per month for 12 months Wired and tested with tubes, less crystals, key and mik

\$12.95 down . . . \$10.29 per month for 12 months

OTHER JOHNSON EQUIPMENT ON EASY TERMS

VIKING "RANGER" – Kit: \$21.45 down . . . \$11.69 per month for 18 months. Wired and Tested: \$29.30 down . . . \$15.96 per month for 18 months. VIKING "KILOWATT" - \$159.50 down . . . \$66.99 per month for 24 months. . VIKING "ADVENTURER" – \$5.50 down . . . \$4.46 per month for 12 months.

VIKING "VALIANT"



This compact transmitter is designed for outstand-ing flexibility and performance. Built-in VFO or crystal controlled . . . bandswitching all amateur bands 160 through 10 meters...... 275 watts input on CW and SSB (P.E.P. input with auxiliary SSB exciter) . . . 200 watts AMI Pi-network an-tenna tank circuit matches antenna loads from 50 to 600 ohms — final tank coil is silver plated. Timed sequence keying. TVI suppressed. High gain push-to-tolk audio system. Low level audio clip-ping. Built-in low pass audio filter. Self-contained power supplies. As an exciter, will drive any of the popular kilowatt level tubes. August delivery. Camplete kit with tubes. less crystals, key and Complete kit with tubes, less crystals, key and

mike: \$34.95 down . . . \$19,04 per month for 18 months Wired and tested with tubes, less crystals, key and mike \$43.95 down . . . \$23.95 per month for 18 months

VIKING "FIVE HUNDRED"



500 watts phone and SSB (P.E.P. input with aux 500 watts phone and SSB (P.E.P. input with aux-iliary SSB exciter) . . . 600 watts CW! Covers 80 through 10 meters . . . all exciter stages are ganged to VFO tuning. Two compact units: RF unit is small enough to place on your operating desk beside your receiver . . . power supply/modulator unit is compact enough to be placed in any convenient location. Built-in VFO or crystal control . . . instant bandswitching . . . effectively TVI suppressed. High gain push-to-talk audio . . . timed sequence keying . . . low level audio clipping. Scheduled for September delivery. Prices subject to revision. Complete kit with tubes, less crystals, key and mike: \$64.95 down . . . \$27.28 per month for 24 months Wired and tested with tubes, less crystals, key and

mike: \$79.95 down . . . \$35.97 per month for 24 months

JOHNSON AUDIO AMPLIFIER - Kit: \$7.35 down . . \$5.84 per month for 12 months. Wired and Tested: \$9.95 down . . . \$7.91 per month for 12 months.

VIKING "MATCHBOXES" - 250 watt: \$49.85 complete. Kilowatt: \$12.45 down . . . \$9.89 per month for 12 months.

TOP TRADE-INS - We have hundreds of standard brand pieces of equipment in our trade-in department and prices are realistic! Write for current bulletin. **NEW CATALOG** — The most up to date presentation of amateur equipment available. Chock full of gear and accessories. Write for your free copy today!



RADIO SUPPLY



P. O. Box 746, Watertown, So. Dakota • Phone 5749

Satisfaction Guaranteed or your money refunded after 10 day trial. Terrific Trade-Ini

10% Down-Easy Terms Speedy Delivery-Personal Attention




Fig. 5-49 - Front view of the antenna tuner.

This variable-coupling antenna tuning unit may be just what you need to improve reception on your receiver.

It's just one of the many devices you can construct from directions in the big 1956 Radio Amateur's Handbook: 760 pages, over 1350 illustrations, charts and tables.

### **RADIO AMATEUR'S HANDBOOK** \$3.00

\$3,50 U.S. Possessions and Canada, \$4 elsewhere

THE AMERICAN RADIO RELAY LEAGUE, INC.

#### West Hartford 7, Connecticut

#### EASY TO LEARN CODE

It is easy and pleasant to learn or increase speed the modern way — with an Instructo-graph Code Teacher, Excellent for the beginner or advanced student. A quick, practical and dependable method. Available practical and dependance method. Available tapes from beginner's alphabet to typical messages en all subjects. Speed range 5 to 40 WPM. Always ready, no QRM, beats having someone send to you.



#### ENDORSED BY THOUSANDS!

The Instructograph Code Teacher liter-ally takes the place of an operator-instructor and enables anyone to learn and master code without i urther assistance. Thousands of successful operators have "acquired the code" with the Instructograph System. Write today for full particulars and convenient rental plans.

130

INSTRUCTOGRAPH COMPANY

4709 SHERIDAN ROAD, CHICAGO 40, ILLINOIS

91) Whereupon, at 11:47 A.M., the Chairman appointed himself Chairman of the Committee of the Whole and Mr. Quayle B. Smith its secretary. At this point, the Headquarters staff members present retired from the meeting. The Board, sitting as a Committee of the Whole, was in recess for luncheon from 12:20 P.M. until 1:46 P.M. The Committee arose at 1:47 P.M.; Mr. Dosland, as Chairman of the Committee of the Whole, reported to the Board that the Committee arose without recommendations

92) On motion of Mr. Roberts, VOTED that the matter of the continuance of the QST article awards be assigned to the Merit & Awards Committee for study.

93) On motion of Mr. Engwicht, unanimously VOTED that the Communications Department be instructed to make a study of the desirability of re-instituting the trunkline type of net operation into the National Traffic System.

91) On motion of Mr. Joos, unanimously VOTED that the Board now take from the table the motion to pay expenses of directors to attend the National Convention. After discussion, the yeas and nays being ordered upon request, the question was decided in the negative; whole number of votes cast, 16; necessary for adoption, 9; yeas, 3; nays, 13. All the directors voted in the negative except Messrs. Cantield, Joos. and Matthews, who voted in the affirmative. So the motion was rejected.

95) On motion of Mr. Joos, unanimously VOTED to remove from the table his proposal to add a new Article 8.5 to the Articles of Association. Moved, by Mr. Joos, to amend the motion, by striking therefrom the words, upon five days' notice to the Secretary." But, after discussion, on motion of Mr. Cowan, unanimously VOTED that the entire matter be again placed on the table

96) On motion of Mr. Gowan, unanimously VOTED that the President appoint a Membership & Publications Committee for the purpose of reporting to the Board at its next meeting recommendations for increasing membership and interest in ARRL among Novice and beginning amateurs. On further motion of Mr. Gowan, unanimously VOTED that the General Manager is authorized to pay the expenses of the Membership & Publications Committee for the year 1956 in an amount not to exceed \$1,000.

97) On motion of Mr. Born, unanimously VOTED that the Board hereby expresses its sincere thanks and deep appreciation for the untiring work and devotion of the Vice-Directors, director assistants, SCMs, SECs, and QSL Managers of the League.

98) On motion of Mr. Born, unanimously VOTED that the BPL medallions be engraved with the call of the station which qualifies for the medallion.

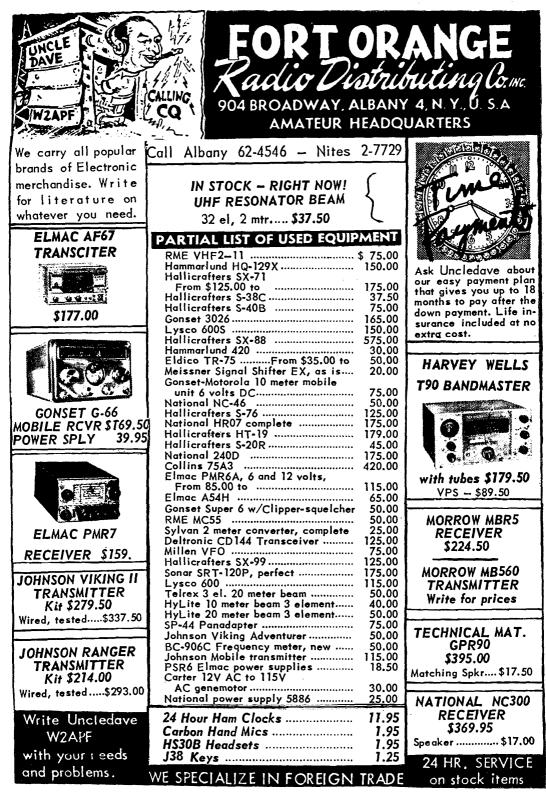
99) On motion of Mr. Anderson, the following resolution was unanimously ADOPTED.

WHEREAS, Phil Simmons, W1ZDP, and one of our Headquarters Staff members, has done exemplary work in contest reporting.

BE IT RESOLVED that the Board of Directors meeting in Hartford, Connecticut, on May 12, 1956, expresses its recognition and appreciation for the good will he has engendered among contest enthusiasts.

100) Moved, by Mr. Crossley, that it is the sense of this Board that the name shall be established as assistant director. The assistant director has no official standing in the League, except for assistance he can render for and as requested by the director concerned. On motion of Mr. Maer. after discussion, unanimously VOTED that the motion be amended to provide that the question of status of assistants to directors be referred to the Planning Committee for recommendations to the Board at its next meeting. On further motion of Mr. Maer, VOTED to further amend the motion to provide that the matter of the wording of the certificates to be issued assistant directors also be referred to the Planning Committee for study and recommendation. The question then being on the motion as amended, the same was rejected, 6 votes in favor to 10 opposed.

101) Moved, by Mr. Crossley, that the Board establish "student grade" of ARRL membership much like the a similar grade established by Engineering Societies, This membership to be available for high school students and others who at the time of application for membership shall not have reached their nineteenth birthday. This membership shall be limited to not longer than three years and the applicant must be a licensed operator of Novice grade or higher. This grade of membership shall be at the rate of \$2.00 per year, and cannot be used in connection with the family or affiliated club rates. Eligibility to the full member-(Continued on page 132)



## BARGAINS in QUALITY CRYSTALS BY MANUFACTURER

#### AMATEUR BAND CRYSTALS

All in standard FT. 243 holders

1500 KC to	2000 KC\$2.00 each	
2001 KC to	8800 KC	
8801 KC to	9005 KC\$1.50 each	
9006 KC to	11000 KC\$2.00 each	

#### Choose Any Kilocycle from the Above

We specialize in novice, club and net frequency crystals to your EXACT specified frequency.

#### None of the Above are Surplus Crystals-But May Be in Surplus Holders

We Pay Postage on the Above Crystals

#### SSB FILTER CRYSTALS

New Surplus **Plated Type** 

54th and 72nd harmonic types in FT 241A holders All Channels 370 KC to 534 KC (except 500 KC) **50 cents each** 

500 KC..... ....\$1.25 Add 5¢ per crystal postage

#### FREQUENCY STANDARD CRYSTALS

Glass enclosed types with octal bases. No Surplus Excellent Temp. Coeff.

100 KC or 1000 KC \$4.50 each or 5 for \$20.00

Add 5c per crystal postage

MINIMUM ORDER \$2.00 NO C.O.D.'s SAME DAY SERVICE!

Satisfaction Guaranteed or Your Money Back! Above Prices Effective After July 1st, 1956

## CRYSTALS INCORPORATED ODELL, ILLINOIS



ship, of course, is not to be denied, if eligible, but while a Student Grade the member shall have no voting rights in ARRL or affiliated clubs. But, after discussion, RULED by the Chair that the proposed motion is out of order because of inadequate notice.

102) Moved, by Mr. Cooke, that paragraph 30 of the By-Laws of the American Radio Relay League be amended by striking the entire text thereof and substituting the following: "30. The following standing committees are established: Finance Committee, Planning Committee, Membership & Publications Committee," and that the following paragraph be inserted between paragraphs 33 and 34 under the heading, "Standing Committees": "The Membership & Publications Committee shall act as a reference body to which the Board may from time to time by resolution refer problems requiring special study and recommendations as to membership and publications problems." The question being on the amendment of the By-Laws, and the yeas and nays being ordered, the question was decided in the affirmative: whole number of votes cast, 16; necessary for adoption, 12; ayes, 16; nays, 0. All directors

voted in the affirmative. So the By-Laws were amended. 103) On motion of Mr. Cooke, unanimously VOTED that the Membership & Publications Committee conduct a study of all League educational material, and progress in license grades and evaluate numerical results of present licensing and examination methods - to aim at increase in progression, through licensing grades.

104) On motion of Mr. Brabb, unanimously VOTED that the Board go on record as commending the Field Engineering & Monitoring Bureau of the Federal Communications Commission for its assistance and co-operation rendered amateurs over the past year.

105) Moved, by Mr. Rand, that his earlier proposal to authorize reimbursements to vice-directors and director assistants for certain travel expenses within the division be now taken from the table; but the motion to take from the table was lost, 3 votes in favor to 10 opposed.

106) On motion of Mr. Denniston, the following resolution was unanimously ADOPTED.

WHEREAS, the International Amateur Radio Union is devoted to the continuance and improvement of amateur radio, to the co-operative study of technical developments, and to the founding and strengthening of international companionship and fraternalism among amateurs, and

WHEREAS, in furtherance of these ideals the societies of Region I are meeting in unity of purpose at Stresa. Italy, in June, Now, therefore, BE IT RESOLVED that the Board of Directors and Staff of the American Radio Relay League, on behalf of amateurs in the United States, its possessions and Canada, extend their hand in friendly greeting to amateurs everywhere and do express their particular appreciation and support of the delegates, observers and guests assembled at the Region I Congress at Stresa, 1956.

107) The next order of business being the election of officers, the Chair announced the opening of nominations for President. Mr. Reid nominated Mr. Dosland. On motion of Mr. Brabb, unanimously VOTED that the nominations are closed, and that the Secretary cast one ballot for Mr. Dosland, The Chair thereupon declared Mr. Dosland elected as President for the new term.


108) The Chair announced the opening of nominations for First Vice-President. Mr. Engwicht nominated Mr. Groves: Mr. Matthews nominated Mr. Brabb; Mr. Reid nominated Mr. Maer, but Mr. Maer withdrew his name from the nominations. On motion of Mr. Canfield, unanimously VOTED that the nominations are closed. The Chair appointed Messrs. Grammer and Houghton as tellers. The tellers announced the result of the first ballot as follows: Mr. Groves, 12; Mr. Brabb, 4. On motion of Mr. Brabb, unanimously VOTED that the election of Mr. Groves as First Vice-President for the new term be made unanimous.

109) The Chair announced the opening of nominations for an additional Vice-President. Mr. Rand nominated Mr. Noble. On motion of Mr. Brabb, unanimously VOTED that the nominations are closed and that the Secretary cast one ballot for Mr. Noble. The Chair thereupon declared Mr. Noble elected as Vice-President for the new term.

110) The Chair announced the opening of nominations for an additional Vice-President. Mr. Born nominated Mr. Handy. On motion of Mr. Reid, unanimously VOTED that the nominations are closed and that the Secretary cast one (Continued on page 134)

# If You Have RADAR In Mind As A CAREER

Here's a marvelous opportunity for you with the fast growing CROSLEY Division, AVCO Manufacturing Corporation. New projects are being started and you will be



able to get in on the "ground floor" with this young and aggressive organization. We will pay your expenses to Cincinnati if you are accepted. We urge you to contact us without delay.

## **CALIBRATION ENGINEERS**

You will perform production tests on RADAR Systems and other complex electronic equipments. You will interpret data obtained by observation of wave-shapes, frequency-measurements and mathematical calculations to indicate acceptability of units to specified requirements. Diagnose the causes of equipment failure and direct the making of necessary repairs. Two years of technical or service school or the equivalent is required with two to three years' experience in radar maintenance and repair.

## **ELECTRONIC TECHNICIANS**

Here you will be interested in quality control and production problems. Two to three years of specialized training in service radar schools or the equivalent. Also, practical experience in radar is important.

Please send a resume to Mr. Bruce Bunten, Employment Manager





ballot or Mr. Handy. The Chair thereupon declared Mr. Handy elected as Vice-President for the new term.

111) The Chair announced the opening of nominations for Secretary. Mr. Canfield nominated Mr. Budlong. On motion of Mr. Matthews, unanimously VOTED that the nominations are closed and that the Secretary cast one ballot for Mr. Budlong. The Chair thereupon declared Mr. Budlong elected as Secretary.

112) The Chair announced the opening of nominations for Treasurer. Mr. Anderson nominated Mr. Houghton. On motion of Mr. Crossley, unanimously VOTED that nominations are closed and that the Secretary cast one ballot for Mr. Houghton. The Chair thereupon declared Mr. Houghton elected as Treasurer.

113) At this point, the Chair announced the following committee appointments for the coming year:

Finance Committee: Mr. Roberts, Chairman

Mr. Anderson

Mr. Cowan

Planning Committee:

Mr. Brabb, Chairman

Mr. Born Mr. Gowan

Merit & Awards Committee:

Mr. Cooke, Chairman

Mr. Denniston

Mr. Budlong

Membership & Publications Committee:

Mr. Maer, Chairman

Mr. Matthews

Mr. Joos

National TVI Committee:

Mr. Rand, Chairman Mr. Canfield

Mr. Grammer

114) Whereupon, on motion of Mr. Roberts, the Board adjourned sine die, at 3:35 P.M.

115) (Time in session as a Board, 12 hours, 11 minutes; as a Committee of the Whole, 34 minutes; total time in session, 12 hours, 45 minutes; total authorizations, \$31,-345.69).

> A. L. BUDLONG Q. B. SMITH Secretaries

#### Earth Satellite

(Continued from page 41)

#### **Acknowledgements**

The simplified Minitrack electronic tracking system is the result of work by a large number of engineers. Some of those working on the system are Edward Bissell, C. B. Cunningham, Dr. J. J. Freeman, Edmund J. Habib, John B. Martin, John T. Mengel, Victor R. Simas, and Martin J. Votaw, all of the Naval Research Laboratory.

#### How's DX?

#### (Continued from page 136)

blown 6146 final valve didn't cramp ZDIDR's 21-Mc. style substantially. Dave resorted to a 61.6 replacement which will hold out till a new '46 arrives ..... In an effort to lick Portuguese Guinea's strict currency regulations and lack of replacement radio gear. CR5AC is marketing photo albums of CR5 flora, fauna and native life. We can't photo albums of CR5 flora, fauña and native life. We can't vouch for an unseen product but this pitch is a far cry above the scrimy sale of DX confirmations. Check with SWL S. Terry, 625 Library PI., Evanston, III., for details ..... W4FJW journeys to Eritzer for a three-year hitch and trusts to be signing an ET2 call by July or August..... K5AQD, business-tripping abroad, sat in on the activation of an elaborate Liberian ham installation where FL4s A, B and C hold forth on 15 and 20 meters .... According to W4TFB, OQØBL studies solar and seismological phe-nomena in Ruanda-Urundi when not busy on 10 phone. W4TFB was ZD4BR's final QSO hefore the latter closed down for U.K. holiday .... The sudden shuffling of (Continued on page 136)



## OFFICIAL REGISTRIES OF U. S. COMMUNICATION SYSTEMS

In the Industrial, Transportation, Public Safety, and Common Carrier Services

Published by Milton B. Sleeper since 1945 with authority of the FCC, these Registries provide the only listings of licensees, addresses, call letters, frequencies, and other data on all U. S. communication systems operating on VHF, UHF, Citizens, and microwave bands.

Each Registry is revised annually from FCC license files at Washington, assuring accuracy and complete-

1956 Industrial Systems \$3.00. Power Utility—Petroleum & Gas—Low-Power Industrial— Relay Press—Special Industrial— VHF Maritime—Forest Products.

1956 Transportation Systems \$3.00. Taxis—Railroads—Urban Transit—Auto Emergency—Intercity Buses—Highway Trucks—Motor Carrier—Citizens Radio Service. 1956 Public Safety Systems \$2.00. Municipal & County Police - Fire--State Police---Zone Police - Special Emergency-- Forestry -- Highway\_Maintenance.

1956 Common Carrier Systems \$1.00. Common Carriers (Telephone Cos.)—Miscellaneous Common Carriers—Radio Paging —Broadcast Relays.

ness. These Registries are used by communication engineers, consultants, Government officials, Civil Defense and Red Cross organizations, radio supervisors, and amateur operators as the standard reference source of information on 2-way radio telephone systems. The titles below show the services listed in the individual Registries. Prices are postpaid. All four Registries may be ordered for \$8.00.

 Communication Engineering Book Co.

 Monterey, Mass.
 Att.: Milton B. Sleeper

 Enclosed is my remittance for:

 \$3,00 1956 Industrial Registry

 \$3,00 1956 Industrial Registry

 \$2,00 1956 Transportation Registry

 \$1,00 1956 Com. Carrier Registry

 \$1,00 1956 Com. Carrier Registry

 Name.

 Address.




Liberian call signs was brought about by officia rezoning of EL call areas. For example, EL2s G and K are now EL4s A and B

Oceania -From VR2BC: "The bands are beginning to 

performance by FUBAA on 15 meters and FUBAC on 20 and 40 phone. Europe — Penmanship by ZB2R: "There will be a few more ZB2s on the 20- and 40-meter bands fairly regularly now. ZB2Q, ZB2T and myself are hoping to work more W-land boys. Our gear is nearly all RCA. . . . Regarding activity from the U. S. A., you fellows put good strong sig-nals in here almost any time of the day or night — plenty of action!". . . . . Via W1s VG and ZDP we learn that the first Yank winner of the EDR (Denmark) OZ-CCA award (note p. 63, August '55 QST') is OT DX specialist W2BXA .... \_ Crete's SVØWN (W1TYW), interviewed by W2GVZ, states: "Would appreciate less cuthroatism by overzealous DX fanatics. I don't get a chance to operate here regularly, for 1 m using borrowed equipment. I'm attempting to assemble a separate station and, if successful. attempting to assemble a separate station and, if successful, will be on the air at more predictable intervals using lowwill be on the air at more predictable intervals using low-powered c.w., or higher power if I can get all the junk. Will be here till November. . . . There will be other calls on Crete shortly - one is on the air now." . . . . . W9EVZ reports DL4CX (W9YWL) banging through on 20 s.s.b., looking for old pals around Granite City, III. . . . . Across the pond at APO 107, W1RAN licked the Deutsch Poste ham exam and should be signing a DL4 call at any time.

#### When:

Ten Years Ago in "How's DX "-Some six months after the lifting of wartime ham prohibition, DX is till (Continued on page 138)



## MATCHED ACCESSORY EQUIPMENT

**RVP-250 POWER SUPPLY.** Mobile vibrator pack for MBR-5 and exciter of MB-560.....\$39.50

 SH-7 SPEAKER. 5" x 7" in a sturdy hammertone case

 Case

 MLV-50 INDUCTOR. Motor-driven remote tuning of whip

 Strength

 FS-1 FIELD STRENGTH METER. Measures field intensity

 All a base

All prices amateur net

# MOBILE Companions

Perfectly matched in appearance and performance, Morrow's MBR-5 and MB-560 make a terrific combination for mobile operation!

**MBR-5 RECEIVER.** Exceptionally stable, extremely sensitive. 13 tubes with 20-tube performance. 100 kc crystal calibration; dual conversion; noise-balanced squelch; SSB, CW and AM reception. 80, 40, 20, 15, 10 meters. Amateur net, **\$224.50**, less power supply.

**MB-560 TRANSMITTER.** "More talk power for its size". Crystal or VFO on 80-75, 40, 20, 15 and 10 meters. 65 watts to a 6146, gang tuning, shielded exciter, zero-beat control, full metering, built-in relay, pi-network output. Amateur net, **\$214.50**, less power supply.



# TREMENDOUS CRYSTAL CLEARANCE SALE!

#### Low Frequency — FT-241A for SSB, Lattice Filter etc., 093'' Pins, 486''SPC, marked in Channel Nos. 0 to 79, 54th Harmonic and 270 to 389, 72nd Harmonic, Listed below by Fundamental Frequencies, fractions omitted. Save Money—Order in 49¢ each-10 for \$4.00 5706 6306 7473 7750 5740 6325 7475 7750 5740 6325 7475 7750 5773 6340 7500 7773 5773 6370 7500 7773 5773 6375 7500 7500 5773 6375 7500 7500 750 5800 6400 7500 7820 5800 6400 7500 7820 5815 6673 75137 7841 5873 6673 75183 7273 5880 6700 7600 7873 5892 6705 7606 7900 5906 6725 7621 7940 5955 6800 6753 7640 7925 5940 6775 7641 7940 5955 6800 7673 8250 6225 6875 7673 8273 6226 6875 7673 8273 **Package Quantities!** 8630 8690 4035 79¢ each 4080 4165 49¢ each-10 for \$4.00 9f each 10 for \$4.00 393 415 485 508 531 394 416 487 509 533 395 418 480 511 534 395 419 490 512 534 395 419 490 512 534 396 409 409 512 534 396 409 409 512 534 396 402 493 515 540 403 422 495 518 404 493 515 540 405 413 447 495 515 540 405 413 497 520 406 433 497 520 406 533 523 408 435 502 525 408 435 502 526 411 483 505 529 414 484 507 530 530 530 10 for \$6.50 462 463 464 465 370 372 374 All crystals tested and guaranteed to oscillate. Please include 20¢ postage and handling charge for every 10 crystals or less. Minimum order \$2.50. No. C.O.D's. 4190 4280 4340 375 376 377 377 4340 4397 4445 4490 4495 4840 466 469 470 472 473 474 475 476 477 479 480 FT-243 RANGE **PACKAGE DEAL No. 1** 380 381 383 384 385 385 386 387 3655 KC 8733 KC 4852 4930 25 Assorted FT-243 45 Assorted FT-241A 15 Assorted FT-171B 15 Assorted CR-1A 4950 5030 5327 5360 5385 5397 5437 100 Crystals Choice \$8.95 387 388 390 391 392 FT-241A RANGE 370 KC - 538 KC 5435 6226 6900 7700 8300 5485 6240 6900 7700 8300 5500 6250 6925 7706 8306 5660 6273 6950 7710 8310 5675 6275 6975 7725 8316 5700 6300 7450 7740 8320 **PACKAGE DEAL No. 2** 79¢ each-10 for only \$6.50 FT-241 A Crystals for Single Sideband 370 KC-538 KC CR-1A SCR 522-34 Pin, 3/2"SP FT-171B - BC-610 FT-171B - BC-61 Banan Plugs, 4:3'' SPC 2030 2220 2360 3202 2045 2258 2390 3215 2065 2250 2415 3237 2082 2282 2435 3250 2105 2290 2442 3325 2105 2290 2542 3350 2145 2305 2545 3345 2155 2320 2557 3955 35 Crystals Choice \$3.49 3995 5910 7380 6370 7480 79c each-10 for \$6.50 6370 6450 6497 6522 6547 6610 7580 7580 7810 7930 FT-171B RANGE 2030 KC 3995 KC Assorted ...... Regular Value \$14.00 3655 6173 6600 7440 8400 8733 3735 6175 6606 8000 8425 3990 6185 6625 8050 8450 6025 6200 6440 8125 8475 6040 6450 650 8173 8500 6425 6470 8125 8475 800 6425 6470 7008 8175 8500 6073 6400 7008 8175 8500 6075 6500 7105 8255 8575 6106 6505 7150 8200 8625 6126 6505 7150 8250 8625 6126 6550 7368 8350 8650 6140 6573 7425 8383 8700 PACKAGE DEAL No. 3 7350 HAM BAND CRYSTALS -- FT-243 For operating on 80, 40, 20, 15, 10, 6 and 2 meters—on either fundamentals or harmonics. CR-1A RANGE 5910 KC - 7930 KC 25 Crystals Court \$6.95 PARTS DISTRIBUTORS, LTD. 514 TENTH ST. N.W., Wash., D. C. Dept. Q. Assorted......Regular Value \$20.00

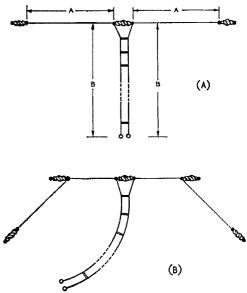


strictly a 3.5- and 28-Mc. proposition, with 10 meters bearing the brunt ..., On ten the Pacific (Hs show strongly, lead by such as W6MBA/Tinian, W8WSY/KP6, W8RWW/J9 and W1HUX/J9 of the Marshalls, and W3CZT/J5 on Okinawa. Also mighty sought-after are EPIs A and C, HS2F, LZ1ID, W2OAA/J8 of Korea, VS5JH, Y16JS and ZC2CU..... The vagaries of 28-Mc. operation inspire W1EH to term ten the "Wonder Band" — one forever wonders what will happen next!.... The return of 20- and 40-meter frequencies to FCC-licensed amateurs is expected at any time. Nobody looks forward to this event more anxiously than the DX gang!

#### 25 Watts

#### (Continued from page 21)

specific type that is quite tolerant as to dimensions. This antenna consists of a single horizontal wire fed at the center with an open-wire line. Ideally, the wire should run in a straight line, and the feedline should be brought off at right angles to the antenna, as shown in Fig. 4A. How-




- Fig. 4 — Sketch of a recommended antenna for the transmitter. In restricted space, the ends of the antenna may be hent as shown at B. The antenna may also be shortened, as discussed in the text, provided that A + B totals 130 ft. Glass or porcelain antenna insulators should be used as shown.

ever, where space is restricted, the ends of the antenna may be bent out to one side, or downward, as indicated in B. Also, if the transmitter must be located at one end of the antenna, the feedline may be draped back under the antenna as indicated. Normal dimensions are 65 feet for each of the A sections, and 65 feet for each of the B sections. However, where room is not available, sections A may be made shorter or longer if sections B are made longer or shorter to keep the total length of wire in each side of the system at 130 feet.

A grounded quarter-wave antenna would require less space, but experience has shown that its use can give rise to had cases of TVI under certain circumstances.

(Continued on page 140)




# SINGLE **SIDEBAND**

 ${\cal H}_{{\sf ERE}}$ 's one of the latest additions to the ARRL library of publications tailored especially to the needs of amateur radio. Whether or not you're already using SSB, you'll find much useful information on both transmitting and receiving techniques in Single Sideband for the Radio Amateur. The work of more than twenty-five authors is collected between two covers for convenient reference. Keep up with the game, get your copy now!

\$1.50 Postpaid

U.S.A. Proper \$1.75 Elsewhere



CONTAINS MORE THAN 300 ILLUSTRATIONS, OVER 200 PAGES

The AMERICAN RADIO RELAY LEAGUE, Inc. WEST HARTFORD 7, CONN.

\*



Five easy-working models, standard or deluze, priced from \$15.95 to \$29.95. Left-hand models \$2.50 additional. Carrying cuse, \$6.75. FREE folder.

ORDER

YOURS

TODAY

THE VIBROPLEX CO., Inc. 833 Broadway New York, 3, N. Y. After the antenna has been erected, connect its feedline to the antenna terminals of the transmitter. The tuning adjustments for both the oscillator and the antenna coupler are then carried through step by step. The tuning procedure when working into the antenna is identical to that employed when working into the dummy load. It is advisable to start with loose coupling between  $L_2$  and  $L_3$  (separate the coils by  $\frac{3}{4}$  inch or more) so that the current dip at resonance can be readily identified. In all probability, the coupling at full load (approximately 100 ma, cathode current with a 325-volt plate supply) will be optimum with  $L_2$  and  $L_3$  separated about  $\frac{1}{2}$ inch.

Don't forget to tune the oscillator  $(C_1)$  to the high-frequency side of resonance for the best keying characteristics.

In the final assembly of the complete station, the transmitter should be grounded by connecting a ground lead to the third terminal on the antenna strip as a safety measure.

#### Saving a Life

(Continued from page 65)

#### Additional Related Directions

It is all-important that artificial respiration, when needed, be started quickly. There should be a slight inclination of the body in such a way that fluid drains better from the respiratory passage. The head of the subject should be extended, not flexed forward, and the chin should not sag lest obstruction of the respiratory passages occur. A check should be made to ascertain that the tongue or foreign objects are not obstructing the passages. These aspects can be cared for when placing the subject into position or shortly thereafter, bleween cycles. A smooth rhythm in performing artifical respiration is desirable, but split-second timing is not essential. Shock should receive adequate attention, and the subject should remain recumbent after resuscitation until seen by a physician or until full recovery seems assured.

#### In Conclusion

The most important thing to remember is that if breathing stops because of electrical shock or some other cause, it is imperative that artificial respiration be started *immediately*. Do not delay — seconds count. As soon thereafter as possible, send someone for a physician.

The new method is particularly ideal because it may be easily administered in cases where there is a weight difference between the subject and the operator.

It is suggested that group instruction in this method be made a subject for club meetings, so that knowledge of its use can be disseminated widely for application and use as emergencies may arise.

A film entitled "Artificial Respiration," (F-23) (Continued on page 148)

140

## Looking for something REALLY SHARP?

Get that "just honed" performance with the RA-1 SSB Receiving Adaptor connected to your receiver. Connects to any receiver I.F. from 450 to 500 kc. No other connections, necessary. Superb performance on SSB, AM, CW, with exalted carrier operation.

COMPLETE KIT FEATURES

- Pre-tuned precision 25 kc. toroidal filter and oscillator
- Ring modulator
- Self-contained power supply
- 2-watt audio output stage
- Passband 2500 cycles
- Unwanted sideband rejected 50-60 DB
- Pre-punched chassis
- All electronic parts and hardware
- Pictorial diagrams and assembly instructions
- Attractive gray housing

Write our Engineering Department for further technical information

402 EAST GUTIERREZ STREET .

ADAPTOR KIT Amateur Net \$69.50 Shipping Weight 10 Ibs.

MODEL RA-1

SSB RECEIVING

ELECTRONICS TECHNICIANS • SR. LAB TECHNICIANS

Excellent opportunities and employee benefits at



a company with an enviable record of 44 years' growth and expansion.

**ELECTRONICS TECHNICIANS** Minimum 5 years' experience on construction of complex electronic equipment. Knowledge of pulse, radio, electronic and audio frequency circuits: ability to use common electronic test equipment required. Minimum 2 years' engineering school or equivalent training.

SR LAB TECHNICIAN 10 to 15 years exp. in the design, construction and maintenance of complicated electronic equipment.

#### LIBERAL COMPANY BENEFITS

Over 1,500 employees have been with Sperry more than 15 years ... ample evidence of opportunity, excellent benefits and fine working conditions.

• <u>+</u>----

PLEASE SUBMIT RESUME

SANTA BARBARA, CALIFORNIA

Mr. E. Williams Interviews may be arranged locally or at plant at company expense.



DIVISION OF SPERRY RAND CORP. Marcus Ave. & Lakeville Rd. Great Neck, L. I., N. Y.







#### Designed Expressly for Amateur Operation on the 7 HF bands

The Collins 75A-4 receiver retains time-proved features of earlier 75A series, plus AVC on SSB and CW, separate detectors for AM and SSB. Pass band tuning, rejection tuning, superior selectivity. Many other outstanding features,

Send for complete details in Bulletin 056-0298-00

#### SELECTRONIC SUPPLIES, INC.

Radio and Electronic Supplies 1320 Madison Ave., Toledo 2, Ohio, W8GDE, Mgr. 803 South Adams St., Peoria 2, Ill., W9YYM, Mgr.



• Q-MAX provides a practically loss-free insulating coating for VHF and UHF components of every variety. Q-MAX penetrates deeply to seal out moisture, imparts rigidity to coil windings and promotes stability of electrical circuits. It scarcely alters the "Q" of R-F windings.

• Q-MAX is easy to apply, dries quickly, adheres to practically all materials and has a wide temperature range.





TELEPLEX CO. 415 G. St., MODESTO, CALIFORNIA

K6GKX, Long Beach, says that there are about 14 stations on 420 regularly in that area. Contacts are made easily with W6MVV in San Diego, and W6SDM, Oxnard. Activity peak is 2000 to 2200 Pacific time.

#### V.H.F. Picnics

V.h.f. enthusiasts are a gregarious sort. They'll trave dozens, even hundreds, of miles to meet their brethren. This urge to get together personally is probably at the bottom of that wonderful summer institution, the v.h.f. picnic. Two famous ones come up in the next few weeks. The Turkey Run affair, almost a national convention of v.h.f. men, is scheduled for July 29th, at the Turkey Run State Park, near Terre Haute, Ind. There is a large shelter, in case of bad weather, and lots of space and facilities outside for all the family, if the weather is fair. Your conductor can recommend the Turkey Run V.H.F. Picnic, from personal experience. V.h.f. enthusiasts show up there from the most amazing distances, every year.

Equally well known and widely attended is the picnic held each summer by the Two Meter and Down Radio Club of Southern California. This will feature transmitter hunts. and games and prizes for all the family. The place is Ladera Park, on Slauson Ave., near La Brea, Los Angeles. Date: Aug. 12th. Time: 10:00 A.M

#### **OES** Notes

WIAHE, Stowe, Mass. --- Despite prevailing opinion to the contrary, low-powered c.w. on 144 Mc. can be heard via aurora, when conditions are really good. The 10-watters can't compete in Kilowatt Alley, however. There's plenty of room above 144.1, and if the fellows who work aurora regularly would tune higher in frequency, and make an effort to work the weaker signals, they'd be doing a tremendous amount of good for 2-meter interest generally. Would like to hear from anyone who has tried 417As on 220 and 420, as to whether they are superior to 6AN4s or 6AJ48.

K2ITN, Ilion, N. V. - Primary interest is 10.000 Mc. and up. Two sets of gear for 10,000 Mc. ready for use. Working on equipment for still higher frequencies.

W2RXG, Chenango Bridge, N. Y. - Operating on 144 Mc. with 1-kw. c.w. to 4-125As, 500 watts phone, 28-element array. Interested in low-noise receivers. 50-Mc. gear in works; now receiving only.

W3GKP, Spencerville, Md. --- Hot pilot-light noise generator (April QST, page 45) was described in W9NFK's VHF News for August, 1949, by W6WWP, who said it was old then. Still good stunt, however. Relatively low noise output, due to burn-out limit of bulbs, depends on filament temperature, not wattage, so anything works. Have tried No. 47 pilot lamp, 32-candlepower auto lamp, and 100-watt home-type lamp. Some trouble in matching to 100-watt lamp, but same noise output. With tungsten filaments, the noise increase limit is about 13 db., so you need a fairly good receiver to start with. Suggested improvement over QST diagram: Select lamp having operating resistance much higher than receiver input imedance, then match to receiver input with resistive L pad, with the two arms equalling the receiver input impedance, the shunting portion being as low as possible.

W3UQJ, York, Pa. - 50-Mc. halo 12 inches above car roof gives much stronger signals and lower noise than vertica lwhip. There are now about 19 6-meter stations in York County.

W4HHK, Collierville, Tenn. - Built "secret weapon" for use at hidden transmitter hunt on 420 Mc. at Dayton Hamvention. Used dipole with screen reflector and diode detector with transistor audio. Didn't find hidden station,

(Continued on page 146)



144



Change bands with your transmitter in 20 seconds. Coils eigh 7 oz. each, are weatherproof, and tested for 400 lb. weigh 7 tensile strength.

Specify phone or CW.

No. 5BC-F Coils for phone No. 5BC-C Coils for CW

\$12.50 postpaid \$12.50 postpaid

Complete autennas with 88 ft. of KW twinlead, 12 inch insulators, and high strength wire.

No. 5BA-F Antenna for phone No. 5BA-C Antenna for CW

\$27.50 postpaid \$27.50 postpaid

All prices postpaid in U.S.A. MONEY BACK GUARANTEE

If not available at your jobber, write Don Larimer, W9IYP

#### GENERAL CRYSTAL CO., INC.

Antenna Division

434 Wilmot Avenue **Burlington**, Wisconsin Manufacturers of quartz crystals for all applications

Causes negligible change in SWR up to 100 Mc.

1000 WATTS Length 41/2'', width 3''

> DKF rigid adapter for external chassis mounting, \$1.85

DC types (All Volt.) Amateur net..... 9.50

See your distributor. If he has not yet stocked Dow Co-axial relays, order from factory. Send check or money order or will ship COD. Prices net FOB Warren, Minn. Shipping Weight 9 oz. Dealers' inquiries invited. Literature on request.

#### Add \$1 for external switch (Optional)

Add \$1 for special receiver protecting connector (Optional)

Magnets and all parts of current DKC relays are interchangeable and available in kit form—see your dealer or write for prices.

# THE DOW-KEY CO., INC.

WARREN, MINNESOTA

Distributed in Canada by Canadian Electrical Supply Co., Ltd. 275 Craig St., W. Montreal, Quebec



Fiberglass Whip Antenna Try one with your present equip-ment. —You'll notice first the shorter length for best impedence match.

Pat.

tor.

Applied

Ħ

-Use it and see how it silences road noises and vibrations. Your Wonderod stands up almost straight at any car speed. Light weight reduces sway as car slows or accelerates.

A surface of full length glass fibers surrounds the conductor metal in Shakespeare's exclusive Howald Process to give greater strength to slim diameter. Wonderod withstands snarp impacts, is extremely flexible. Never takes a set . . . cannot rust or corrode.

Prices (---omoteur net) for standard whips 54"-60", 5.75; 61"-90", 6.95. For base extensions 18" ---.350 dia, 3.95; .500 dia, 4.80;---36" ---.350 dia, 4.70; .500 dia, 5.82. Fittings are 3/8" - 24 thd, chrome plated brass. Inquire about custom antennas and industrial applications.

Look for the spiral markings, trademark of Shakespeare Howald Process Wonderods.

COLUMBIA PRODUCTS CO. Subsidiary of Shakespeare Co. P. O. Box 5207, Columbia, S. C.



tion

Cable address: "VESTO"

Inc.

Vesto Towers are available in a wide range of sizes to meet requirements of amateurs and commercial users alike Note the low prices for these quality lifetime towers: 22'-\$104, 28'-\$127, 33'-\$149, 39'-\$182, 44'-\$208, \$0'-\$239, 61'-\$339, 100'-\$895.



but gadget turned out fine for checking up on XYL's activities with the 10-meter mobile, while walking around Hamvention. Also found two 2-meter stations in hotel!

A hidden transmitter at home serves a more useful purpose, 12AT7 oscillator-tripler with 48-Mc, crystal, operated at low input, is run continuously in a building several hundred feet from antenna. It provides a constant reliable check on receiver and antenna performance.

W41KK, Rome, Ga. — Example of ionospheric scatter copy on 50 Mc.: "W2FBZ W2FBZ please send signal report to W2FBZ 207 lorraine ave upper montclair nj this station is (not?) monitoring the band." And a long burst from W1HDQ: "- v v v de W1HDQ 0830 test test 50 are made ea - saturday and sunday at 0830 0840 0850 and 1130 est on this freq bt each test is 5 minutes duration bt roots at distant points are invited to monitor these tests and report any DX - - cq cq cq de W1HDQ''Other scatter signals heard frequently while listening to north; many would be readable on c.w. Signals much better in April and May than during December to February.

W9GAB, Beloit, Wis. -- Completed 416B preamplifier for 144 Mc. Noise figure checks at 1.5 db. Second stage is 6BS8 cascode. Now work W81FX, Cincinnati, regularly, and hear W8KAY, Akron, on his skeds with W9WOK. Distances are more than 300 and 400 miles respectively.

W9HPO, Marion, Ind. - Worked W5GMA, Dallas, Texas, May 18th, for best 50-Mc. mobile DX. Used vertical whip.

WØQMF, Perryville, Mo. - Long feedlines can work, even on 144 Mc. WØLMK had very poor location, so he put 2-meter antenna up on a bluff. This required about 500 feet of feedline, but he gained 200 feet of height and his signal is much stronger.

WOWEQ, Normandy, Mo. - 50-Mc. operators interested in developing a relay system for groundwave traffic handling and possible east and west-coast circuits are asked to write Midwest V.H.F. Association, 4204 Marlin, Normandy, Mo. Give information on reliable contacts you have at distances of 50 miles or so. Would like to conduct first test about Aug. 1st.

#### Hints and Kinks

(Continued from page 58)

#### INEXPENSIVE CIRCUIT BREAKER

MODEL railroad item which may have some A utility for builders of ham gear is a 3-amp. thermal-type circuit breaker, also called a "grasshopper." It resembles a small fuse, and consists of a cartridge about one inch long which mounts on fuse clips which are supplied with the device. A bimetallic strip on top heats up on overload, springing up and breaking the circuit; the strip is pushed back into place to reset.

The circuit breaker's strong points are its small size, low cost (about 50 cents complete with clips and mounting screws) and simplicity of mounting. It also does away with the need for replacing fuses which blow on week ends when the radio stores are closed. Chief disadvantage is its slow action; the strip must heat up before it (Continued on page 148)

WHY NOT Do It Yourself? We have what you need: • Aluminum Tubing Castings • Stampings—everything necessary for making beam antennas. 2-meter 6-el., comp., **\$ 6.95**, prepaid 6-meter 5-el., comp., **14.95**, prepaid WHOLESALE SUPPLY CO., Lunenburg, Mass. OST for

# -RADIO OPERATOR-TECHNICIANS-

he U. S. Government has a continuing requirement for single and married men with radio operator-technician experience. Individuals with less than minimum required experience can qualify for training. Persons with past applicable experience, who for some time have been out of touch with this type of activity, will be refreshed. Assignments are overseas at interesting foreign posts. Starting annual salaries, which will be determined by the applicant's experience and ability, range from \$3670 (GS-5) for trainces to \$4970 (GS-8) for fully qualified men. Normal promotional progress within this salary range may be expected when quality of performance dictates. Beyond this latter level, advancement possibilities exist on a selective and competitive basis. Standard government allowances are paid in addition to the salary.

A variety of foreign posts are available. Rotation of the employee and his family from post to post is accomplished in accordance with standard government regulations and usually involves tours of 24 months duration at each post followed by Stateside leave between assignments. Work is challenging and varies from post to post. If you are in good health, will not be subject to military draft under selective service regulations for at least one year, and are interested in the above openings, please write --

DAVID R. RINGLAND U. S. Government Personnel Post Office Box 6478 "T" Street Station, Washington, D. C.

When writing please give us the following information: 1. Name, address, telephone number, and hours when you<sup>a</sup> can be reached; 2. Date of birth; 3. Military history including dates, schools, experience, grade or rank, and MOS (primary and others); 4. Civilian training and experience; 5. FCC license if any; 6. CW speed; 7. Typing speed; 8 Marital status and dependents. If your letter indicates that you have the required qualifications, a local interview will be arranged in the near future.



#### CARRY | YOUR HOBBY WITH YOU!!



ELECTRO-COMM CO., Inc. 2001 BIG BEND BLVD. • ST. LOUIS 17, MO.

GET INTO ELECTRONICS

You can enter this uncrowded, interesting field. Defense expansion, new developments demand trained specialists. Study all phases radio or electronics theory and practice: TV; FN; broadcasting; servicing; aviation, marine, police radio. 18-month course, Graduates in demand by major companies. H.S. or equivalent required. Begin Jan., March, June, Sept. Campus life. Write for Catalog.

VALPARAISO TECHNICAL INSTITUTE Dept. TN Valparaiso, Ind.

WANTED! ARC-1, ART-13, ARN-7, APR-4, ARC-3, BC-610, BC-614, BC-939, TDQ, BC-221, BC-342, BC-312, BC-348, 32V, 75A, TS-173, Test Eqpt, Teletype, Tech Manuals, Boehme, All types transmitters, receivers. Cash, or trade for NEW National NC-300, Hallicrafters SX-100, Hammarlund HQ-140, Pro-310, B&W #5100B, Johnson Viking, Ranger, Gonset, Elmac, Morrow, Telrex, Kuehne, Fisher Hi-Fi, Pentron, Etc.

Stores: 44 Canal St., Boston, Mass. 60 Spring St., Newport, R. I. Write or phone: Tom, W1AFN, Richmond 2-0048, 2-0916

ALLTRONICS, BOX 19, BOSTON 1, MASS.



opens, and it must cool off before it can be reset. Also, the voltage appears across the exposed ends, so if the circuit breaker is mounted on a panel, for which it was apparently designed, it should be provided with an insulated cover. It also places some resistance in the circuit.

It is available in most hobby shops as the Mantua Metal Products Co. Kit No. 708.

--- Julian N. Jablin, W2QPQ

#### FEEDBACK CURE

 $\mathbf{I}^{\mathbf{F}}$  you are plagued by feedback — acoustical or r.f. — here is one way to get rid of it for good without fiddling around with ground leads or microphone cords.

The circuit is shown in Fig. 6. The only parts needed are a 115-volt a.c. s.p.s.t. relay and a

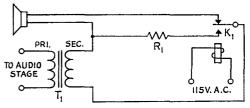


Fig. 6 — W5AXI/MM uses this simple circuit for curing feedback.

2-watt resistor,  $R_1$ . The resistance of  $R_1$  should be approximately equal to output impedance of the audio transformer and the relay may be actuated by the same power source used for the antenna relay.

When the transmitter is on, and the relay closed, the speaker is disconnected from the receiver and the resistor,  $R_1$ , is connected across the secondary of the receiver output transformer,  $T_1$ . The relay disconnects the resistor and restores the speaker to operation whenever the transmitter is turned off.

- Arthur E. Hutchins, W5AX1

## VARIABLE-FREQUENCY CRYSTAL HOLDER

A RECENT ARTICLE, "A Variable-Frequency Crystal Holder," QST, February, 1956, suggested the use of a flexible brass electrode as one means of varying the frequency of a crystal. Unfortunately, none of my surplus rocks would oscillate when the holders were modified in this manner. However, by using the original electrodes, and by removing the pressure springs from the holders, I find that frequency deviation can be obtained by exerting pressure on the crystal by means of screw compression.

(Continued on page 152)



QST for





In addition to matching a low power transmitter to an end-fed long wire antenna, this antenna coupler incorporates a 3-section low-pass filter, to attenuate output above 36 mc and reduce TVI. Handles up to 75 watts, 10 through 80 meters. 52 ohm coaxial input—tapped inductor and variable capacitor—neon RF indicator. Ideal for use with the Heathkit AT-1 Transmitter.



The Heathkit Model DX-100 Transmitter is rapidly becoming the "standard" ham rig in its power class. The high quality and outstanding performance it offers can be matched only in equipment costing many dollars more. It features a built-in VFO, modulator, and power supplies, and is bandswitching for phone or CW operation on 160, 80, 40, 20, 15, 11, and 10 meters. The kit includes a detailed construction manual, the cabinet, all tubes, prewound coils, and all other parts necessary for construction.

Push-pull 1625 tubes are used to modulate parallel 6164 tubes for RF output in excess of 100 watts on phone, and 120 watts on CW. May be excited from the built-in VFO or from crystals. Features pi network output circuit, illuminated VFO dial and meter face, and 5-point TVI suppression. High grade, well-rated parts supplied. Schematic diagram and technical specifications on request.



MODEL DX-100

Shpg. Wt. 107 Lbs.

Shipped Motor Freight unless otherwise specified, \$50,00 deposit required on all C.O.D, orders,

# grid dip meter кит

The Model GD-1B is a time-proven instrument. It will enable you to accomplish literally hundreds of jobs on all types of equipment. Frequency range is from 2 mc to 250 mc. A 500 ua meter is employed for indication, and a sensitivity control and headphone jack are provided. Includes pre-wound coils and rack. Indispensable for the ham, serviceman, and engineer. Extra coils available to extend frequency down to 350 kc.



HEATHKIT



MODEL AM-1

Shpg. Wt. 2 Lbs.

# antenna impedance meter kit

Used with an RF signal source, the AM-1 will enable you to match your antennareceiver-transmitter system for optimum operation. Will double as a phone monitor or relative field strength meter. Uses 100 ua meter, and covers 0 to 600 ohms. Frequency to 150 mc.

# HEATHKIT communications-type all band receiver KIT

Slide-rule dial — electrical bandspread—ham bands marked. Slug-tuned coils and efficient IF trans-

efficient IF transformers for good sensitivity and selectivity. Transformeroperated power supply for safety and high efficiency.

The Model AR-3 receiver features new high-Q slug-tuned coils, new layout, and new-type IF transformers. The result is high sensitivity and selectivity and better image rejection on all bands.

Transformer-type power supply, electrical bandspread, RF and AF gain controls, an-

tenna trimmer, AGC, BFO, headphone jacks, socket for Q multiplier, 5½" PM speaker and illuminated dial.

#### SPECIFICATIONS:

Frequency Range—550 kc to 30 mc on four bands. Tube Complement—1—12BE6 oscillator and mixer • 1—12BA6 IF amplifier • 1—12A6 second detector, AVC, first audio amplifier and reflex BFO • 1—12A6 beam power output • 1—5Y3 full wave rectifier



Shpg. Wf. 12 Lbs. CABINET: Fabric-covered cabinet available. Includes aluminum panel, speaker grille, and protective rubber feet. Measures 121% W. x 64% H. x 73% D. No. 91-15. Shpg. Wt. 5 Lbs. \$4.50.

## HEATHKIT CW amateur transmitter KIT.

Single-knob bandswitching for 80, 40, 20, 15, 11, and 10 meters.

Plate power input 25-30 watts.

Panel meter monitors final grid or plate current. 25-30 watts. Best dollar-perwatt buy on the market.



The AT-1 is complete with its own power supply, and covers 80, 40, 20, 15, 11, and 10 meters with single-knob bandswitching. Designed for crystal or external VFO excitation. Incorporates key-click filter, line filter, copper plated chassis. pre-wound coils, 52-ohm coaxial output, panel meter, and high quality components throughout. Easy to build, even for the beginner. Employs 6AG7 oscillator and 6L6 final. Up to 30 watts power input.



S.P	ECIFICATI	ONSI
Band Covero		80, 40, 20, 5, 11, 10 Meters
5U4G	e a la contraction de	Rectifier
		tor—Multiplier lifier—Doubler

....

OA2 voltage regulator tube for stability.

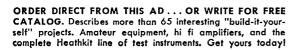
Covers 160-80-40-20-15-11-10 meters. Smooth-acting,

illuminated and precalibrated dial. 6AU6 electroncoupled Clapp oscillator. Copper plated

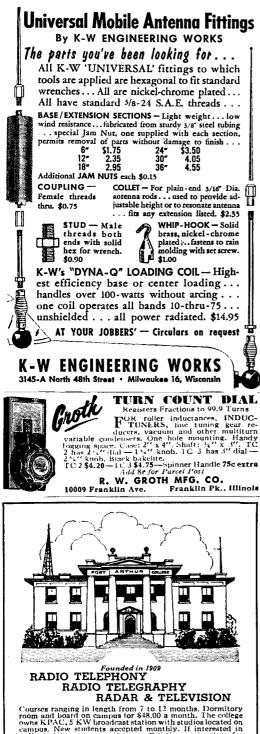
chassis—aluminum case—profuse shielding—ceramic coil forms, switch wafers, and tuning condenser insulation.



The Model VF-1 features illuminated and pre-calibrated dial scale. Cable and plug provided to fit the crystal socket of any modern transmitter. Covers 160-80-40-20-15-11 and 10 meters with 3 basic oscillator frequencies. Better than 10 volt average RF output on fundamentals. Derives operating power from transmitter power supply. Has VR tube for stability. Go VFO for more operating enjoyment.







Courses ranging in length from 7 to 12 months. Dormitory room and board on campus for \$48,00 a month. The college owns KPAC, 5 KW broadcast station with studios located on campus. New students accepted monthly. If interested in radio training necessary to pass F.C.C. examinations for hrst-class telephone and second-class telegraph licenses, write for details. New: Advanced TV Engineering Course, PORT ARTHUR PORT ARTHUR COLLEGE TEXAS

Approved for G. I. training

#### (Continued from page 148)

Small ceramic compression-type trimmer capacitors have a fine-thread adjustment screw and a threaded bushing which may be used as a vernier control for exerting pressure on the crystal. After the bushing has been broken loose from the capacitor, crimp it into a hole drilled in the center of the cover for the crystal holder.

If the adjustment screw bears directly on the crystal electrode, it seems to introduce quite a bit of drift. The drift may be reduced by separating the screw and the electrode with the insulating plate to be found in many types of holders.

A large supply of crystals is not on hand for making extensive checks on this particular modification. But I can report that the method provided a frequency deviation of approximately 11 kc. when applied to a 4190-kc. rock and that some 75-meter phone crystals "moved" at least 6 kc. merely by increasing pressure from the spot where the crystals began to oscillate.

- Steven L. Gabil, W9UBW/W8QHA

#### **V.F.O. CALIBRATION FOR HAM BANDS**

FTENTIMES hams are perplexed with the prob-O<sup>FTENTIMES hands are perpission</sup> a v.f.o. when no secondary frequency standard is available.

Zero beating harmonics of your v.f.o. with WWV will give very accurate spotting of certain frequencies. Accuracies of within a few cycles can be obtained in this manner. The following are a few fundamental frequencies whose harmonics can be heterodyned against WWV:

Frequency	Harmonic	WWV Frequency
2000 kc.	5th	10 Mc.
3.75 Mc.	4th	15 Mc.
4.0 Mc.	5th	20 Mc.
	— Lowell E. I	Robertson, WØUUP

#### THE HEATHKIT GRID-DIP OSCILLATOR AS A 144-MC. TRANSMITTER

F YOU are interested in having a lot of fun with flea power and f.m. at 144 Mc., try getting out with a Heathkit Model GD-1B grid-dip meter. Plug a crystal mike into the phone jack of the unit, couple an antenna to the tuned circuit -and you are ready to go.

After the initial thrill of playing around with flea power, I constructed a 4-element 2-meter beam for use with the dipper. With this antenna in use, I have enjoyed some very fine contacts with K2EHI. In fact, I'm having so much fun with the g.d.o. transmitter that my low-frequency gear is starting to gather dust!

-A. J. Castellano, jr., W1ZMB



434 Patterson Road

Dayton 9, Ohio OST for

# HEATHKIT DX-35 phone and cw transmitter KIT



HEATH

COMPANY

#### Built-in modulator for phone operation.

- Bandswitching on 80, 40, 20, 15, 11 and 10 meters. Pi network output coupling.
- Switch selection of three crystals—provision for external VFO excitation.
- Attractive and functional physical design.

This brand new transmitter model provides phone and CW operation on 80, 40, 20, 15, 11, and 10 meters. Plate power input to 65 watts on CW and controlled carrier modulation peaks to 50 watts on phone. Completely bandswitching.

Employs two-stage 12AX7 speech amplifier, 12AU7 modulator, 12BY7 oscillator, 12BY7 buffer, and 6146 final. The buffer stage assures plenty of drive to the final on all bands. Pi network output coupling employed for easy antenna loading. Switch selection of crystals. Crystals changed without removing transmitter cabinet. Husky power transformer and choke are potted, and the circuit is well shielded. Meter indicates final grid or plate current.

Truly a remarkable transmitter package for the price. Ideal both for the novice and for the more experienced operator.

#### multiplier KIT HEATHKIT

Provides extra selectivity for separating signals, or will reject one signal to eliminate heterodyne. Effective Q of 4,000 for sharp "peak" or "null." Tunes any signal within receiver IF. Operates with 450 to 460 kc IF. Will not function with AC-DC type receivers. Requires 6.3 VAC at 300 ma, and 150-250 VDC at 2 ma.





**BENTON HARBOR 9, MICHIGAN** 

scribing more than 65 interesting "build-it-yourself" projects.

A Subsidiary of Daystrom, Inc.



Be a Rulio fram of Commercial Operator. Pass FCC code test in few weeks. Fascinating holby: Good pay, interesting work in Commercial held. Same system used by radiotelegraph specialists. FREE book explains how Amateurs and Operators

FKEL book explains how Amateurs and Operators learn code and develop annazing skill and speed. Candler System Co., Dept. 4-H, Box 928, Denver I, Colo., U.S.A. and 52b, Abingdon Rd., Kensington High St., London W. 8, England



## HAM-ADS

(1) Advertising shall pertain to radio and shall be of nature of interest to radio amateurs or experimenters in

Advertising shall pertain to radio and shall be of nature of interest to radio amateurs or experimenters in their pursuit of the art.
 No display of any character will be accepted, nor can any special typographical arrangement, such as all or part capital letters be used which would tend to make one adver-tisement stand out from the others. No Box Reply Service can be maintained in these columns nor may commercial type copy be signed solely with amateur call letters.
 The Ham-Ad rate is 30¢ per word, except as noted in paragraph (6) below.
 Hemittance in full must accompany copy, since Ham-Ads are not carried on our books. No cash or con-tract discount or agency commission will be allowed.
 Closing date for Ham-Ads is the 20th of the second month preceding publication date.
 A special rate of 7¢ per word will apply to adver-tising which, in our judgment, is obviously non-commercial in nature. Thus, advertising inquiring for special equipment, takes the 7 et al. A nattempt to deal in apparatus offered for exchange or advertising inquiring for special equipment, takes the 7 et at ch an tetter to deal in apparatus offered for exchange or advertising inquiring for special and ladvertising so classified take the 30¢ rate. Provisions of paragraphs (1), (2) and (5), apply to all advertising in this column regardless of which rate may apply.

advertising in this column regardless or which rate may apply. (7) Because error is more easily avoided, it is re-queated signature and address be printed plainly. Typewritten copy preferred but handwritten signa-ture must accompany all authorized insertions. (8) No advertiser may use more than 100 words in any one issue nor more than one ad in one issue.

Having made no investigation of the advertisers in the classified columns, the publishers of QST are unable to rouch for their integrity or for the grade or character of the products or services advertised.

QUARTZ — Direct importers from Brazil of best quality pure quartz suitable for making piezo-electric crystals, Diamond Drill Carbon Co., 248 Madison Ave., New York City 16.

MOTOROLA used FM communication equipment bought and sold. W5BCO, Ralph Hicks, 204 E. Fairview, Tulsa, Okla.

WANTED: Cash or trade, fixed frequency receivers 28/42 Mc. W9YIV, Troy, Ill. CODE slow? Try new method. Free particulars. Donald H. Rogers,

Ivyland, Penna

Ivyland, Penna. MICHIGAN Hams! Amateur supplies, standard brands. Store hours 0800 to 1730 Monday through Saturday. Roy J. Purchase, W8RP, Purchase Radio Supply, 605 Church St., Ann Arbor, Michi-gan. Tel. Normandy 8-8098. NOrmandy 8-8262. WANTED: Early wireless gear, books, magazines, catalogs before 1922. Send description and prices. W6GH, 1010 Monte Dr., Santa Barbara, Calif.

WANTED: All types aircraft & ground transmitters, receivers, ART-13, RT18/AKC1, R5/ARN7, BC610E, BC221 mounts and parts wanted. Highest prices possible paid. Dames, W2KUW, 308 Hickory St., Arlington, N. J.

PANORAMIC Adapter AN/APA-10 Tech. Manuals \$2.75 post-paid in U. S. A. Electronicraft, 27 Milburn St., Bronzville 8, N. Y. DX-O-GRAPH. The DX man's guide for band conditions. Know when, where, and what band. Foremost DXers use it. \$2.50. Request flyer. Box 4596, Winston-Salem, N. C.

Nyer, Box 4390, Winston-Salem, N. C. RECEIVERS repaired and aligned by competent engineers, using factory standard instruments. Hallicratters, Hammarlund, National, Collins authorized service station, Our twentieth year. Douglas Instrument Laboratory, 176 Norfolk Ave., Boston 19, Mass. MULTI-BAND Antenna, 80-40-20-10, \$18,95. Patented. Send stamp for information, Lattin Radio Laboratories. Owensboro, Ky. UFO Patrol data, WSCA.

ATTENTION Mobileersi Lecce-Neville 6 bolt 100 amp. system alternator, regulator & rectifier, \$45.00. Also Lecce-Neville 12-volt 100 amp. system, alternator, regulator & rectifier, \$85.00. Good condition. H. A. Zimmermann Jr., K2PAT, 570 Jamaica Ave., Brooklyn 8, N. Y. Ulster 2-3472.

CASH for your gear. We buy as well as sell. Write for cash offer or trade, We stock Elmac, Gonset, Hallicrafters, Hammarlund, John-son, Lysco Master Mobile, Morrow, National and other ham gear. H & H Electronic Supply, Inc., 500 Kishwaukee St., Rockford, III. MIAMI and vicinity: Communications receivers repaired. Byrant Electronics, 13341 N.W. 7th Ave. Phone 84-4001.

URGENTLY need AN/APR-4 items particularly tuning units for important defense contracts. New high prices. Engineering Asso-ciates, 434 Patterson Rd., Dayton 9, Ohio.

FLORIDA Bound's Stop at Tamishaw Motel, a Ham's Haven. North Trail, Ft. Myers, Fla. "Eb" Long, K4GEW.

DELUXE Chart "Amateur Bands at a Glance." All the amateur bands illustrated. Band limits. Privileges, emissions, etc. Send 50¢ to Amband Co., P. O. Box 6.32, Boston 2, Mass.

to Amoand Co., P. O. Box 032, Boxton 2, Mass. RUBBER Stamp: Cali, name and address, \$1.00, includes inking pad. Richard's, 2029T Bradley, Chicago 18, III. VAN SUCKLE stocks Hallicratters, National, Gonset, Johnson and other popular gar. Big trades tool W9KJF, Gene, Van Sickle Radio Supply, 1320 Calhoun, Ft. Wayne, Ind. HAM Guest Register Books, \$2.00 in U. S. A.; \$2.25 in Canada postpaid. Gratton George, W4PJU, Clewiston, Fla.

VACATIONSI Ham with my equipment. American plan. Modern cabins. Nice for children. Lighthouse Lodge, Big McKenzie Lake, Spooner, Wis. A. Martorano, W9HZC.

WRITE for list of bargains to Box 575, Church St. Station, New York City.

QSLS? SWLS? State-map? Rainbow? Photographic? Cartoon? Sam-ples 25¢ (refunded). "Rus" Sakkers, W8DED, P.O. Box 218, Holland, ples 25 Mich.

QSLS-SWLS. Meade WØKXL, 1507 Central Avenue, Kansas City, Rans.

QSLS — Colorful new designs. Samples free. Rogers, KØAAB, 737 Lincoln Ave., Saint Paul 5, Minn.

OSL-SWLS, 100, \$2.85 up. Samples 10¢. Griffeth, W3FSW, 1042 Pine Heights Ave., Baltimore, Md. OSLS-SWLS, 1¢ each. R-U-S Printing, Box 7507, No. Kansas City 16, Mo.

OSLS: Mobiles, Novices, YLS, DX, YL-OM, Gil Cartoons, Samples dime. Robinson, W9AYH, 12811 Sacramento, Blue Island, I'l. QSLS-SWLS. Samples dime. Backus, 5318 Walker Ave., Richmond,

QSLS. Samples, dime. Printer, Corwith, Iowa.

OSLS: Cartoons, Colors, others. Reasonable, S. W9PPA, 365 Terra Cotta, Crystal Lake, Illinois. Samples 15¢. Chris,

QSL'S Samples Free. W3EHA, Jones, 840 Terrace North, Hagerstown, Md.

QSLS beautiful brand new designs in 3 and 4 colors on glossy stock, special low price \$3,00 per 100 or \$5,00 for 200, 48 hour service. Satisfaction guaranteed or your money refunded. Constantine I'ress, Bladensburg, Md.

QSLS, Nice designs, Samples, Besesparis, W3QCC, 207 S. Balliet St., Frackville, Pa.

QSL Samples. Dime, refundable. Roy Gale, W1BD, Box 154, Water-ford, Conn.

DELUXE QSLS - Petty, W2HAZ, Box 27, Trenton, N. J. Samples 10¢.

OSLS-SWLS. Samples free. Bartinoski, W2CVE Press, Williams-town, N. J.

QSLS of distinction! Three colors and up. 10¢ brings you samples of distinction. Uncle Fred, Box 86, Lynn, Penna. OSLS "Brownie," W3CJI, 3110 Lehigh, Allentown, Penna, Samples 10¢; with catalogue, 25¢.

OSLS-SWLS, Samples 10¢. Malgo Press, 1937 Glendale Ave., Toledo 14, Ohio.

WOODY'S QSLS. Box 164, Asher Sta., Little Rock, Ark.

QSLS. Western states only. Fast delivery. Samples 10¢. Dauphinee, K6JCN, Box 66009, Mar Vista 66, Calif. QSLS, Taprint, Union, Miss.

OSLS. Postcard brings samples. Fred Leyden, W1NZJ, 454 Proctor Ave., Revere 51, Mass.

QSLS, SWLS. High quality. Reasonable prices. Samples. Bob Teachout, W1FSV, 204 Adams St., Rutland, Vt.

OSLS Multicolor, all kinds, all prices. Samples dime. Fast service. DX Cards, Kulik St., Clifton, N. J. OSLS: Comic, rural, Doctors!! Samples 10¢. C. Fritz, 1213 Briar-gate, Joliet, Ill.

OSLS. Printed Book Matches and memo pads. Free samples. Freismuth, W2SUN, Bayville, N. J.

QSLS, sharp. 200 one color, three bucks. Multi-color samples dime refunded. Edward Green & Sons, 4422 Marquette Drive, Ft. Wayne, Ind.

OSLS samples 10¢. Bob Morris, W21HM, 230 Rose St., Metuchen, N. J.

OSI.S-SWLS, rubber stamps letterheads, bargain prices. Craigprint, Newark, Arkansas.

QSLS, SWLS, 2-colors. 100 for \$2.00. Bob Garra, W3UQL, Lehighton, Penna.

SELSYNS: Bendix, .115V 60 cy., \$7.95 pair. Wt. 12 lbs. Add postage. Fvery pair guaranteed. No CODS! Rogers Radio Co., 1745 Ara-pahoe St., Denver 2, Colo.

FOR Sale: Collins KW-1, perfect condx, like new; 110 fi heavy duty Aermotor tower. All offers considered. K2HLB 0 ft. special

SWAP or sell: M5 generating unit. One and three phase, 125 volts 60 cycles, 3KVA gasoline operated, complete with panel board, skid-mounted, Hardly used, Asking \$500, Fo.b. White Plains, N, Y, or accept countervalue in receivers or xmitters of standard brand, Write W2BIE, P. O. Box 244, Grand Central Annex, N, Y, C. 17. WYOMING DX QSOS: W7HYW, W7PSO, W7UFB monitoring 14050, 21050 daily 1400 and 1915 GMT.

AMATEUR Paradise Vacation Spot1 Livingstone Lodge and Log Cabins, Mascoma Lake, Enfield, N. H., swim, fish, boats, sports – 100 acres, 11 buildings, churches, recreation building, main dining lodge, 75 and 40 meter rig in lobby, family groups, 27th year, low rates, booklet. Al Livingstone, W2QPN, 12-01 Ellis Ave., Fair Lawn, rates. N. J.

MEDICAL Hams! Swap Burdick EK-2 for Globe King, 500-A, C. R. Faulkner, M.D., K4AXE, 106 No. Main, Somerset, Ky.

FOR Sale: BC 221 frequency meter. Built-in 400 cycle modulation. Complete with calibration book: \$65.00. Lewis G. McCoy, 38 Lasalle RA., West Hartford, Conn.

WANTED: AWT-13 transmitters, ARC-3 equipment, test sets, BC-788 transceivers. Other military and aeronautical surplus. Ad-vise price condition. We pay freight and C.o.d. James S. Spivey, Inc., 3908 Hamden Lane, Bethesda, Md.

Joins Franden Lane, Betnesua, Md. OUTSTANDING ham list revised monthly. Our prices are realistic and attractive. Standout values in used Barker & Williamson, Collins, Central Electronics. Elmac, Gonset, Hallicrafters, Ham-marlund, Harvey-Wells, Johnson, Morrow, and National units. We deal easy and offer time payments tailored for you. All leading brands of new enupment always in stock. Write immediately for this month's Bulletin and our new exclusively amateur catalog just out. Stan Burghardt, WØBJV, Burghardt Radio Supply, Inc., Box 746, Watertown, S. Dak.

WANTED: Two-way FM equipment. Ronald Phillips, Communi-cations, 1312 McGee, Kansas City, Mo.

VIKING I, TVI-supposed transmitter and Viking VFOIin excellent condx for sale: \$180. John M. Pincomb, W2SIM, 2 Great Oaks Road, Roslyn Heights, N. Y. New York City hams please call RO 1-0574.

U. S. A. DX QSL Co-op. We are now saving more than 50% of mail-ing costs for hundreds of DX QSL'ers, We are clearing cards to every known QTH in the world. Only 2¢ a card after membership. Send name, call sign, and address along with membership fee. \$1.00 for two years; \$2.00 for five years, U. S. A. DX QSL Co-op, P. O. Box \$938, Kansas City 11, Mo.

DXCC Directory. \$1.00 postpaid anywhere, W8YHO, Norm Thompson.

Inompson.
FOR Sale: Leece-Neville 6 volt system 100 amp, alternator, rectifier, voltage regulator with mounting brackets, schematic in exc. condx; \$49.50. Samuel Lieberman, K2IFL, 130-29 228 St., Laurelton, Queens 13, N. Y. Tel. LAurelton 7-1642.
WAN'T, May 1916 OST. Sell 1932 to date and COs 25¢ ea. four or more. W@MCK. Art Jabionsky, 1022N Rockhill, Rock Hill 19, Mo. ROTARY converter, 110VDC input, 110 VAC 60 cyc. 2.3A, filtered output, in gud condx; \$20; signal generator, 100 Kc. to 150 Mc., in exc. condx; \$10.00. Dick Day, K9CWP, Ligonier, Ind.

1 APE Recorded code courses, Novice course: 3 tanes, \$11.00. Other practice tapes various speeds. None other comparable. Send for information. Tapecode, Box 31, Langhorne, Penna.

SWAP high quality chinchilla breeding stock for good quality ham gear. What do you have? WØUSE, H. S. Clements, Rte. \$3, Box 645 gear. What do Golden, Colo.

WANTED: ART13, ARC3, BC788, BC348, BC312, BC342, BC610, ARC-1, BC-221 and other military surplus. W4VHG, Box S878, Bethesda, Md.

FILE for QSLS with States and DX index. Size 11" by 61/2" by 5". Will initial your call letters. Send \$5.50. We pay shipping. Gerold Kaminski, W8OQR. Stl4 Albion St., Toledo o, Ohio.

ATLANTIC City vacation! Commodore Hotel, Kilowatt accommo-dations at low power prices, Luxury rooms with bath and radio. Budget special rooms with running water. Write for information and reservations. Ben Robin, W2BIG, Manager, Commodore Hotel. 715 Pacific Ave., Atlantic City, N. J.

715 Facinc Ave., Atlantic City, N. J. WANTEDI ARC-1, ART-13, ARN-7, APR-4, ARC-3, BC-610, BC-614, BC-939, TDQ, BC-221, BC-342, BC-312, BC-348, 32V, 75A, TS-173, Test Eqpt, Teletype, Tech Manuals, Boehme, All types transmitters, receivers. Cash, or trade for NEW National NC-300, Hallicrafters SX-100, Hammarlund HQ-140, Pro-310, B&W #J5100B, Johnson Viking, Ranger, Gonset, Elmac, Morrow, Telrex, Kuehne, Fisher Hi-Fi, Pentron, Etc. Stores: 44 CanalSt., Boston, Mass. 60 Spring St., Newport, R. J. Write or phone: Tom, WIAFN, Richmond 2-0048, 2-0916. Alltronics, Box 19, Boston 1 Mass. Mass.

FOR Sale: AR-3 receiver w/o cabinet, \$30. Carl E. Wonser, 600 E. Jefferson, Grand Ledge, Mich.

GLOBE-KING 400-B like new. Includes D-104 mike, HT-18 VFO, antenna tuner, and coils for all hands but fifteen meters, control circuit for one switch operation. Extra new V-70-D and modulator rectifiers. Package deal, all for \$375. W. E. Magie, W4BOE, Box 872, Marianna, Fla.

QST, 1924 to 1952. Few copies to 1921. Won't break. \$28 F.o.b. Postwar 250TH, \$12, unused, guaranteed. Three new 814s, \$5.00 or \$2.00 each. Hal Justice, Box 552, Canton, N. C.

FOR Sale: Johnson Matchbox, \$35; Johnson SWR bridge \$4. H. Kennedy, 8th Fl., 500 Peshtigo Ct., Chicago 11, Ill.

WANTED: BC010E transmitters and BC342 or BC312 receiver, Advise price and condx. R. Anderson, 4908 Hampden Lane, Wash-ington 14, D. C.

FOR Sale: 120-watt transmitter; complete with 813 final, pp 807 modulator, 750-volt dual power supply, 10 and 20 meter coils, all in 4 ft. Bud metal cabinet and Meissner F.X exciter: \$150. F o.b. Punta Gorda, Fla. Edward L. Gerson, W40EG, Punta Gorda, Fla.

MAKE your radio a "communications type" crystal-controlled set for less than \$5.00. Details for \$1.00. Atlantic Electronics, Asbury Fark, N. J.

SELL: Complete mobile station: James Vibrapowr, Stancor xmittr; Master Mobile Mount, 2 whips  $90^{\prime\prime} - 60^{\prime\prime}$  Whip Flex-r, all-band coil, Super-6 Convt., coax cable. For info, write Ross Frazier, W9AON, 636 Rose St., W. LaFayette, Ind.

MIJST Sell TBS 50D, Harvey-Wells Bandmaster Deluxe and APS-50 power supply. The combination goes for \$90. Ian Underwood, 265 Grace Charch St., Rye, N. Y.

WANTED: B&W Model 1850 inductor; meters. Sell or trade: @ \$10 each; pair 810s @ \$25; miscellaneous gear new or like new condx. W8LSA, 474 Overlook Rd., Mansfield, Ohio.

WANT: Viking mobile xmittr. Dave Smith, K2CHS, 54 Butler Rd., Scarsdale, N. Y.

WILL trade a citizen radio control transmitter/receiver for AT-1 or any good Novice transmitter. Harris Zuelke, 1435 Kurtz Ave., Green Bay, Wis.

FOR Sale: Heath AT-1 transmitter, built-in antenna coupler. First reasonable offer over \$25 accepted. WIGIV, 464 Main St., Wareham, Mass.

SELL: 20A with QTI; 458 VFO 80 to 15: Transitron "500" amplifier. All A-1 condx, \$450. George Fenning, W2ZDQ, 3 Tessen St., Tea-neck, N. J.

FABRICATED chassis and panels described in this magazine and the ARRI, *Handbook* are available. Send for prices. Chicago Elec-tronic Laboratories, 1214 W. Madison St., Chicago 7, Ill.

WANTED: Lampkin Laboratories FM modulation monitor and also micrometer frequency meter type 105-B. Could use Measure-ments Inc. signal generator, Mod. 80 or equal. Give condition and lowest cash price in first letter. W4NEY, P.O. Box 1031, Jack-sonville, N. C.

FOR Sale: Eldico TR-1TV 300 watt phone and c.w. xmitter; 4E27A final pi-network output. All lines filtered and built-in low pass filter, Extra 811A modulators and extra 4E27A final. HT-18 Hallicrafters VFO exciter. Eldico 300 watt antenna tuner with 80, 40, 20 and 10 meter coils. Power relay and Advance coax antenna relay, Instruction books for all included. Gear two years old. Will sell above for \$325 cash and carry, \$15,00 extra to crate and pack. Paul M. Brom, WØLUX, 3741 6th St., Winona, Minn.

FOR Sale: Gonset Commander, matching VFO, 6 volt 100 amp. Leece-Neville alternator, rectifier, regular, Super-Six converter, 6 volt coar relay, Webster all-band antenna, PE103 dyna, heavy duty spring and mount, all above for \$225.00. Webster 160-meter mobile ant., \$15. Van Wuyckhuyse, W2CR, 412 Humbold St., Rochester, N. Y.

N. Y. BC-342 or 348 wanted. Will give cash. Write to Walter Koziara, 2137 Cortelyou Rd., Brooklyn, N. Y.

SELL for reasonable cash offer only: Barker & Williamson 5100B AM transmitter and 51SBB single sideband generator, practically new, 75A4. R. R. Lamb, 1219 Yardley Road, Morrisville, Penna. New; 75A

RACK-Mounted Collins 70E-8 VFO, brand new, \$90; Meissner DX Signal Shifter, \$40; mahogany 15" Karlson speaker enclosure, \$85; Presto K-10A disc-recorder, \$150. All in new condx. KSBON, 1825 S.W. 18th, Oklahoma City, Okla.

1825 S.W. 18th, Oklahoma City, Okla. T-90 Harvey-Wella, §150; Custom power supply, \$25; 12 v. mobile Mark 11, \$40; SX-62, \$250. W8FGH, M. C. Mathias, Cleveland KE 1-, 8246, 18408 St. Clair Ave. T-17 microphones, \$3,95; 4-wire Koiled Korda, \$1.19; Johnson 122-101 socker, 709; Radiosonde transmitter with 36, \$1,20; Johnson supply for 1BS-50 (new) \$19,95; R4/ARR 2 (220 Mc) Superhat with cleven tubes, \$3,95; Johnson Speed-X key, \$2,75; 1N22, 1N34-A, N99; 6AH6, 6AKS, 9002, 801-A, A5, HY-85, (0A3, JFP7, 95te each. All plus postage. Electronic Outlet, 5-A Wolcott Ave., Lawrence, Mass. All pl Mass.

Mass. NATIONAL HRO507 speaker, 4 coils, recently aligned, \$200; Model A Slicer, \$35; Elmac transmitter A54H and power supply PSA500, like new, \$100; Gonset converter 10/M, \$15; Gonset Clioper, \$5; HT18, \$35. All in excellent operating condition Will consider offer and sell separately. W9JKC, 600 Sheridan kd., Glencoe, III, HAMFESTERS Radio Club's 22nd Annual Pienic, the liveliest and friendliest gathering in the midwest, August 12, 1956, at Santa Fe Park, near Chicago. See July Hamfest Calendar or write W91WR tor information.

for information.

SALE: Heath AT-1; VF-1; AC-1; in excellent condx: \$55.00. W1BYT 35 Maple St., Mechanic Falls, Me.

ALL Makes kits assembled, tested reasonably, W.C. Wilson, W40JF, Rte. 1. Athens. Ga.

Rie, I., Athena, Ga. WANTED: Collins VFO with schematic. Please write to Nicholas Laktonen, KU7APH, Larsen Bay, A.T.

Laktonen, KL/APH, Larsen Hay, A.1. FOR Sale: Collins 30K-1, complete, new condition: \$800 F.o.b. Pittshield, N. H. A. J. Brizzolari, K.F.D. 1. SALE or Trade: 6 Inerteen filled 2-0-2 (4 µfd) condensers, 10,000 volt D.C. working, \$40, each F.o.b. or trade factory-wired Central 20A S.S.B. exciter. W8NFD. VIKING 1 for sale; VFO, TVI-suppressed. Many accessories, Chris Lane, North Street, Harrison, N. V.

SELL: Gardiner automatic sender Type S, 12 practice tapes, ICA Signatone, 40-80 mtr. home brew rcvr, \$40. Ed Wietnik, 714 S. Jefferson, Hastings, Mich.

HiGH Power modulation transformer one kilowatt power. Oil-filled impelance ratio 9500 CT to 5000, 6000, 7000, 8000, 9000 and 10,000 ohme, Secondary 1.0 ampere D.C. Price \$85. Other types also available. R. R. Hitchens, Airdesign, Incorporated, Upper Darby, Pa.

SELL: Viking I, factory TVI-suppressed with Viking VFO. Excel-lent condition. Also spare 4D32; \$200.00 takes all. 1. Werlin, 39 Coulidge Rd., Medford, Mass.

Coonage Kd., Mediord, Mass. GONSET 6-meter Communicator 6/115v with mike, antenna and stal, in excellent condx, \$199; T32 push to talk desk mike with coil cord, \$9.50; T17 mike with coil cord, \$5.50. W3FKJ, Box 50, Factoryville, Pa. FOR Sale: New, used and surplus test equipment, tubes, trans-factory of the state of the state of the state of the state state of the state of the state of the state of the state state of the state of the state of the state of the state \$43, Milton, Pa. \$43, Milton, Pa. \$43, Milton, Pa. \$44, Milton, Pa. \$45, Milton, Pa.

WANTED: Transmitter, 80 thru 10, ione, 100 to 300 watts, TVI suppression. Thomas Tountas, 4237 Rainier Ave., Seattle, Wash, FOR Sale: Viking II, perfect condx. Homebrew VFO, Baluns, DFF; NC240D wspkr, fair. Best offer. WIWYN, Pete, 95 Edward Ave., Pittsheld, Mass.

Pittsheld, Mass. W7VMP must sell out if the "World's Only Triplet Hams" are to complete college. 75A4, as new, \$495; latest model Viking Ranger with push-to-talk, \$210; heavy-duty (windmill) tower, 52 ft., 11 ft. square base, platform, 800 lb., fo.b. Phoenix, Ariz., \$100; Premax 10-meter beam, \$15.00; MB-150, \$10; T33/ARC5, \$10 with tubes; ARC4, \$15 with tubes; 10 hy 400 Ma. 60000 choke; \$7: Advance Elec. coax relay, 110v., external contacts, \$7: NC500, \$7: 50 µµtd vacuum condenser, \$5: 2400v. 14 k va power transformer, like new, no center tap, \$10, 3127 No. 17th Drive. Phoenix, Ariz.

us center tan, \$10.3127 No. 17th Drive, Phoenix, Ariz. PLASTIKASE rubber stamp, your call name and ardress. Economy with pad \$1.00. Top quality with handle, \$1.50, pad 35¢. El-Kay Stamps, Box 5-WT, Toledo 12, Obio. FOR Sale: S-38 receiver, \$20; complete instructograph code machine, 10 tapes, \$35. George Chambers, KØBEJ, R.F.D. \$1, Coffeyville, Kans

Kana. BARGAINS: With New Guarantee: S-38D \$35.00; S-77 \$69.00; S-47 \$49.00; Lysco 600 \$69.00; S-27 \$79.00; SX-28A \$149.00; S-76 \$109.00; SX-71 \$139.00; HRO-60 \$319.00; HQ-129X \$149.00; HQ-140X \$189.00; NC-173 \$139.00; HC-183 \$169.00; NC-183 \$199.50; Collins 75A2 \$299.00; SOJ \$9.95; National NRO50T TR75TV \$35.00; HT-17 \$24.50; EX Shifter \$35.00; Globe Scout 40A \$69.50; Globe Trotter \$49.50; HT-18 \$49.00; Harvey-Wells Sr. \$69.00; Elmac PMR6 recr. \$89.00; PSA-500 \$19.95; Johnson Match-hor \$19.50; Globe Ling 400A \$299.00; J2V1 \$275.00; 12V2 \$349.00; and many others. Free trial. Terms innanced by Leo, W0GFO. and many others. Free trial. Terms innanced by Leo, W0GFO. Write for catalog and best deals to World Radio Laboratories, 3415 West Broadway, Council Bluffs, Iowa. SELL: New 65 watt Deluxe mobile station complete: 0 volt Vibra-

West Broadway, Council Blurs, 1092. SELL: New 65 watt Deluxe mobile station complete; 0 volt Vibra-packs, recyr, Morrow 5BRF and FTR, speaker, xmitter Elmac AF67, mike, coax ant. relay, all band antenna and mounting, \$325. Sell in like-new contax complete 1 Kw SSB xmitrr, Cenco 20A, 458 all band VFO. Adams #1010 KW linear with spare 4.400A, B&W TR switch and xtal mike, \$295. No trades. Need cash. F.o.b, Lynchburg, Va. W4IWA, 1602 Morrison Drive, Lynchburg, Va.

GONSET Converter, with whip. Best offer over \$40 takes it. James Baremore, 4105 Shrewsbury, Shrewsbury 19, Mo. Tel. St. 1-8785. WANTED: Premier stal-controlled oscillator Mod. 117. Must be clean, with all stals and manuals. A. H. Glines, 46 Winter St., Quincy 69, Mass. Tel. MAyflower 9-5152.

CANADIANS: have two new Heathkit DX35 65-watt fone/c.w. wiitters. Will sell one fully assembled and tested, beautiful job. \$00. Walker, VE5BN, Shellbrook, Sask., Can.

VIKING II, like new, VFO, LP filter, Matchbox, SWR bridge, SX-42, spkr, recently aligned, beautiful condx. The whole works \$400 F.o.b. Sacramento, Calif. John Brownston, WOLPN, 1116 Volz Dr

ANTENNAS and materials. 2 meter 6 element, \$0.95; 6 meter 5-element, \$14.95. "Do it yourself" castings, stampings, tubings, etc. to make your own. Wholesale Supply Co., Lunenberg, Mass. CULLINS 32V3 "like new" transmitter, \$475; Elenco 400-wait PA400SSB amplifier, \$150; factory-wired 20A with Q1-1, \$175. Want: Leica M-J. Oser, WIRMS, 198 Euclid Ave., Waterbury 10, Conn.

`onn.

Sight, "Bandbox" transmitter (1954 Handbook, pp 188-199), So5; 40 watt modulator, \$18; BC946B receiver, converted 0V, \$16; R(455B, \$6; (JS7s, 1942-1952, fifteen cents each, Rube Chernikoff, W3HVM, 3704 Southern Ave., S.E., Wash., D. C. FOR Sale: Filmac A-54-H transmitter, 110V AC supply and 6v. gynamotor. Filmac PMR6A receiver and power supply. Jackson signal generator model 640. W8HPB, Box 205, Canal, Winchester, O. "Bandbox"

Signal generator model 040, Worlp'B, Box 205, Canal, winchester, O. WRL 15-meter 3-element beam, brand new: \$16.00. Fred Norton, 1450 Winchester, Muskegon, Mich. NC-1837D, \$269; HQ129X, \$159; Hickok 600A, \$110; Jackson CRO-2, \$149; TVG-2, \$129. All in like new condx. Electronic Labs Station A-21, Lincoln, Nebr.

BIG Bottles: RCA 833A's, used 20 hours, \$37.50 pair; new tubes 81G Bottles: RCA 833A's, used 20 hours, \$37.50 pair; new tubes 813's, \$0.50, 807W/5933, \$2.50; 0BA0's, 85¢; 5R4's, 90¢; 5U4's, 90¢; 12AT's, \$1.25; 12AX7's, \$1.25; 12AU's, \$1.25; 0AK5's, \$2.20; 0AL5's, 75¢; 0K's, \$1.50; 0SA7's, \$1.10; wite types, SCR-522 transmitter-receiver, \$35; S-20R receiver, \$35; new Bendix TA-12D transmitter, \$25; new K.W. modulation transformer, \$35; T-14D/TRC-1, FM transmitter \$75; new T-17 carbon mike, \$3.75; new Rion xtal mikes, \$5; Brooks, C-3 HiFT pre-amp, and amplifer, cost \$450. Trade or sell. Need transmitter or receiver. W4FHY, Box 178, Ellenton, Fla. SETLING: Station: Wite for left of receiver, tassmitters' cover

SELLING Station: Write for list of receivers, transmitters, power supplies, parts, 10 K.W. power plant. R. Enemark, WINLL, West Acton, Mass.

Acton, Mass. SAVE, with safetyl Come see the World's Greatest Array of good, slightly used Ham equipment! Tremendous assortment, every piece bargain-price tagged. Money-back guarantee. Easy terms, Bring along your old equipment, for our liberal trade-in allowance. Harrison ("Since 1925''), 225 Greenwich St., New York City. (Big Jamaica Store -- Hillside Avenue at 145th St.)

NATIONAL 240-D receiver with Central Electronics SSB slicer, \$80; Stromberg-Carlson (Model 37) 10 watt record amplifier, \$15; Webster automatic record changer 78 and 33½ speeds, \$10; 20 meter 50 watt radio telegraph transmitter with VFO and power supply, \$50. Write Louis M. Gregory, WSFLZ, 3025 Old Mooringsport Rd., Shreveport, La.

SELLING Out! Going sideband. Viking II, push-to-talk D104 mike, VFO, SX-71, TR-4 rotator, 15-mtr. 3-el. beam. Excellent condx, \$095 value. Take \$495. Terms. Deliver within 250 miles. W5TGT, 915 Classen, San Angelo, Texas.

COMPLETE Station: Kebuilding for higher power. Come work station before buying. Viking Kanger with low pass filter, change-over rolay, NC-98 receiver with speaker. All instruction books. Best offer over \$100. K2HKM, Vic Damora, 56-21 200th St., Bayside 64, N. Y. Phone BAyside 4-2281.

WANTED: Used laboratory type parts and equipment. Write to Clarence Bigelow, 105 North Main St., Bluffton, Ohio.

MOBILE Transmitters, receivers for sale. Good trade-in commercial Two-Way equipment easily converted to ham band. Also Vibrapacks, \$5.00 each, Leccr-Neville alternators, etc. Commercial Electronic Service Corp., 4850 Lancaster Ave., Phila., Pa.

HAMMARLUND HQ-120X, looks like new. F.B. condx, with spkr: \$110. John Tate, 205 Simpson Rd., Ardmore, Pa.

VACATIONSI Ham with my equipment, American plan, modern cabins, nice for children. Lighthouse Lodge, Big McKenzie Lake, Spooner, Wis. A. Martorano, W91/2C.

SELL or Trade: Radio magazines. Bob Farmer, Plainview, Texas. SONAR VFX-680, \$15; Meissner EX Sig Shifter, \$30; BC-348.R Son KR, VFX-680, \$15; Meissner EX Sig Shifter, \$30; BC-348.R S50; LW-50 xmitter & P.S. with converter LW-61, \$65; 2 Leece-Neville 6-volt 100 amp alternators complete, \$45 each or both for \$75; all equipment in first class condx. C. G. Smith, W8FDE, 183 McLaughlin Ave., Muskegon, Mich.

SELLING Out all ham gear and parts, SX-28 rcvr, \$60; 522 xmittr & pwr supply, \$28; new factory-built Tecraft 2-mtr converter, \$30; PP 4-125A inal, \$45. Send card for list of parts for sale or for trade for hi-fi gear. Frank R. Leins, W4UCF, 2500 Marilynn St., El Dorado, Ark.

WANTED: Receiver R5/ARN-7, MN-62A transceivers, RT18/ ARC-1, AN/ARC-3, BC-788C, 1-152C, Collins, Bendix equipment, test sets, dynamotors, inverters. We pay highest prices. Advise quantity, condition, price in first letter. Aircraft Radio Industries, Inc., 15 East 40th St., New York City, Tel. LExington 2-0254.

SALE: Complete mobile rig Motorola FMT30 transmitter 10 or 15 meters. Motorola receiver, Gonset S-band converter; mike, dyna-motor, all cables, Master Mobile ant, and 75-mtr. coil. R. T. Bell W4T2E, 76 Georgia Ave., Oak Ridge, Tenn.

TUBES: RK65, new in original cartons JAN, \$5.00 each. F.o.b. Washington, D. C. Ades, 1924 Tulip St., N.W. Wash. 12, D. C. Washington, D.C. Ades, 1924 Thinp S., N.W. Wash, 12, D.C. RÅRE Bargains: Used, but in perf. condx: Babocck MT-5A, \$50; Gonset Super 6 converter, \$20; Heathkit V.F.O. \$12; Hallicraters S-53A, only 1 yr, old, \$05; 6V dynamotor, fitter, reiay 425V, .375 amp., \$25; Mallory Vibrapack VP55AH, \$12. Cash with order. Will ship express or parcel post prepaid. N. F. Fogg, W1CFY, Box 895, Rockland, Me.

SELL: Mohawk Midgetape pocket recorder, like new. Best offer takes it. W9PQY, Lloyd Lindell, 1829 E. 7th St., Superior, Wis.

CANADIANS: Complete 300 watt station NC44 with speaker and various pieces of equipment for sale. Wish to sell as unit. Station of late VE2SL. Address all inquiries to Dr. Fraser Farlinger, VE3BUH, New Liskeard, Ont. P., Can.

FREE List! Of reconditioned equipment and Bargains. Write to 'Terry'', W9DIA, Harris Radio Corp., Fond du Lac, Wis. SALE: Viking Adventurer, \$40; S-38C, \$32; 25-watt modulation strmr with pair 61.6's, \$5; 500-volt 200 Ma.sply, \$10. Want: DX-100, Viking II. Hardy, K4HAV, Tenth St., Tifton, Ga.

Viking 11, Haidy, Arthevy, Tehni St., Hilder, Oa. SELL: New 4D32 tubes, 814; postpaid; Miller 2, 6, 10-meter xmitter, all coil & tubes, \$75; Millen 90281 power supply, \$45; new Tecrait CCS-50 and CCS-144 converters, \$28 each; 40-wait modulator with power supply, \$25. Wanted: Communicators, (2 & 6 meters, 6 v.). Roy Sawdey, \$255 Harper, Solon, Ohio. SELL: Factory-wired Globe Scout 65A with Heathkit VFO, \$85; also Harvey-Wells TBS-50C, \$50. Len Morgan, K5BGG, 327 South Tenth. Baton Rouze 2, La.

Tenth, Baton Rouge 2, La.

BARGAINS Galorel Cleaning shack. 100THs, \$3.00 each; 250THS, \$5 each; tubes unused. Meissner Signal Shilter, \$30; hundreds of other bargains. Send for list. W9 EQ, 124 No. E St., Monmouth, Ill. HALLICRAFTERS SX-71 with R-46 speaker; brand new con-dition; practically unused; \$275 value. Will sell for \$200. E. B. Garrett, W4ACA, Morningside Drive, Brevard N. C.

WANTED: The following QSTs in good condition: March, April, August, December 1923; February, 1924; June, July, August 1925; anything 1922 and before. Also want following tubes in good con-dition: UV-200, UV-201, UV-201-A, UV-202, UV-216, WE-216-A and VT-2. In reply, please give prices and condition. R. Thorn, Bellis Parkway, Oradell, N. J.

PITTSBURGH, for sale: Collins 75A2, \$250. John Leeson, 195 Dell Ave., Pittsburgh 16, Penna. Phone LO 3-3677.

AVLATOR's wrist-watch, Hamilton, 22-jewell, 24-hour dial, sweep-second hand, perfect running order; \$20. Trade BC-946 for a BC-453. W4YN/5, Box 5322, Sta. B, New Orleans 15, La.

W41 N/5, Box 3322, Sta. B, New Orieand 15, La. FOR Sale: Eldico MT 2 mtr. trans, \$25; Heath WPA-1 preampli-fier, \$9; Meissner VFO, \$20; 100W booster amplifier E100, \$40; Hrowning Preselector, \$12; Meissner 150B, \$150; Viking Ranger, factory-wired, \$200; tubes 861, \$5.00; 860, \$15, T-55; \$1.50; TMA 150A, \$6; several size of mod. transformers, ART-13 \$5.00, etc. 522 revr, \$15; couple 3200V plate transf. BC-610 tuning units, \$1.50; Meissner sig. booster, \$25; Elmac A54H, \$100; coil from BC375, \$2.00; National 7" TV, \$15; ARC-5 2mtr. trans, \$12, other items. W2071, Box 4, Pomona, N. J.

FOR Sale: 2m. Gonset Communicator, 6 v/lc, \$150; Viking Adven-turer, \$39; Heathkit ant. coupler, \$5; 522 2m xmittr, less pwr supp, \$8. D. Wilson, K6LRN, 1259 15th Ave., San Francisco 22, Calif.

ART-13 with complete AC power supply, excellent, \$300 or best offer. Viking II and Viking VFO with factory new block grid keying, \$250; Subraco 10M mobile xmitter and dynamotor, complete, \$50. \$250; Sub W8YMG.

SELL: SX-71, matching speaker. \$150; factory-wired Viking II, VFO, low-pass hiter, relav \$250 premax adjustable ground plane 20-40 Mc, \$15, Will not ship. K2CQG, koy Norby, 75 Ganung Dr., Ossining, N. Y.

DUAL Quad beam antenna 10/15 meters, \$49.50; Fiberglass and auminum construction. Send stamp for specifications. Magagna, W8RWW, 2010 Miller Road, Film 3, Mich.

FOR Sale: OSTs and COs, 1949-1954 inclusive. Like new condition. No issues missing, complete run. A. Martinka, 3723 Magnolia Ave., Chicago 13, Ill.

MARINE Crystals, transmitting \$2,95; Receiving \$2.50, Aircraft 3023,5 Kc, \$2.25, Specify holder pin requirements, New manufacture, Airmailed, C-W Crystals, Box 2005, El Monte, Calif.

REAL Bargains in new and used gear. AM, SSB, CW, RTTY. High trades. Bonus for cash, Easy budget terms, Lowest finance rates anywhere. Get the whole story from the Yellow Flyer. Free. Write: Marshall Electronics, 855 Burlington, Frankfort, Ind.

Write: Marshall Electronics, 855 Burlington, Frankfort, Ind. CENTRAL-Electronics "A", "Silicer \$49,95, 10-B \$13,905; Collins W2 Mc2h.Electronics "A", "Silicer \$49,95, 10-B \$13,905; Collins W2 Mc2h.Electronics", A", "Silicer \$45,95, 50, 10-B \$13,905; collinse, \$545,00; Electron \$5,75 \$175,100, PA:400 \$199,95 we w1; Gonset 10-11 \$19,95; Trihand \$24,95; Supersix \$14,95; Super-ceiver \$79,95; Communicator Deluxe \$179,95; Hallicrafters \$X-62 \$250,00; S,76 \$139, 95; SX:88 \$429, 95; SX:90 \$199,95; HT-9 \$89,95; VFO \$29,95; To-90 \$149,95, APS-90 \$59,95; Ib5-50D \$79,95; VFO \$29,95; To-90 \$149,95, APS-90 \$59,95; Ib5-50D \$79,95; VFO \$11\$ \$199,95; II \$249,95, VFO \$49,95; Lakeshore PM-Jr W&TVI (new) \$60,95; II \$249,96, VFO \$49,95; Lakeshore PM-Jr WC-183 \$179,95; IB\$ \$275,00; NHC0-60 \$399,95; other used items available. Write for latest list, Evans Radio, Concord, N. H. SWAP Sumer D. Gradter & x Scamera Suid diaphrame \$8'' Ontar

SWAP Super D Graflex 4 x 5 camera, auto diaphram, 8" Optar, Grafilte 7" Reflector, 1 film pack adapter, 3 holders; Jenshood, 3 filters, all in like new condx. Want: clean transmitter, Viklog I, 11 or Ranger type, W4AKR, Box 179, Wilkesboro, No. Carolina.

of kanger type, wwk.kk, bor 175, which of the calorina. BUV Heathkit, Johnson Viking, Tecraft and other equipment wired and tested. New Heath DX-35 wired and tested, immediate de-livery, \$81.95; Novices, Technicians write us your needs, get our package deals. Custom 6 meter 100 wait transmitters available. New LE-CO 6 meter VFO now available. Free list new and re-conditioned equipment. J. Lynch, Electronic Co., P.O. Box 54, Glen Oaks Br., Floral Park, N. Y.

FOR Sale: Johnson Viking KW, \$1250. Write W9DIA, "Terry", 168 — 7th St., Fond du Lac, Wis.

PERFORATED aluminum sheet .051, 5/64", OD holes, ¼" centers, \$1.20 sq. ft. cut to size. Send for listing on beams, aluminum tubing, etc. Radellfs, 1720 No. Countyline, Fostoria, Ohio.

WANTED: Premier xtal controlled oscillator, Mod. 117. Must be clean with all xtals and manual. A. H. Glines, 46 Winter St., Quincy 69, Mass. Tel. MAyflower 9-5152.

SELL: Hallicrafters S-40-B, in excellent condx, \$60; Heath AT-1, \$20. Robert Lay, W8BXC, 3100 Indianwood Rd., Lake Orion, Mich.

BC 342-N receiver (with 115 VAC power supply), realigned, in tiptop condx thruout; \$75; 832 new surplus, \$4.00; two 0-1 Ma. 2" round DeJour, new, \$2.75 ea. Will trade spotless Leica 135 mm. telephoto lens for comparable BC-221 freq. meter. Simpson, 76 Longfellow Dr Longmeadow, Mass

BARGAIN Sale: All units guaranteed: Collins 75A3 \$395,00, 75A2 \$425,00; B&W 5100 Like New \$495,00; Eklico SSB-100 Like New \$505,00; SSB-100 Used \$496,500; Central Fleetonoics 10A \$99,50, 20A and VFO \$199,50; "A " Slicer \$49,50; Elenco FA-400 \$185,00; Hallicratters IIT-18 \$75,00; SX-96 \$225,00; SX-76 \$137,50; S-53 \$75,00; National NC-98 \$120,00; NC-125 \$130,00; NC-143D \$215,00; VHF 2-11 RME \$60,00; and many others. Easy terms, write for details; Radio Equipment Company, Inc., 819-823 West 21st Street, Nortolk 10; Virginia.

PHOTO-HAMS: Swap: Rolleicord V, Rolleikin J5, 2 lite strohe, 5 x 7, complete accessories and darkroom. Want: DX-100, 20A. etc. Also: SW-54, §25; AT-1, §20, AC-1, §7: S-40, \$60; ATD 100 w fone rig with 3 pwr supp., TVI suppressed, \$90. W9TGH, 320 Greenwood, Greencastle, Ind.

GONSET G66 mobile receiver and Gonset power supply, 115 AC, 6-12 DC, used month: \$170. W1BGW.

MUST SPIL: Collins 75A4, latest run used but few hours; 32V.3, like new, Eldico SSB 100A, brand new; Panadapter and many other items. Savings at least 20% or more. Send for list. Louis Fischman, 505 Fifth Ave. NYC, N. Y.

ATE Model DB22A, like new, HT-9 in gud condx, with all coils, EX Shf, model DB22A, like new, HT-9 in gud condx, with all coils, EX Shf, model Meissner, HQ-129X and matching speaker, Super Pro with LS3 spkr, NC2YOD and match spkr, Hammarlund Comet Pro and coils/spkr, miscellaneous Command and other equipment. Will send list. W8MF, 123 Winter St., Battle Creek, Mich.

HIGH Power rotary inductors, Rugged commercial type. Use in pi-network of all-band final. No arcing under load. \$19.00. F.o.b. Clifton, N. J. Send for photo, further details. Paulson Electronics. 138-f. oth St., Clifton, N. J.

WHAT am 1 offered for an NC-88 in perf. condx? Will consider swaps. W1FGF, c/o ARRL.

WANTED: Collins 75A1; Central California replies only. W6RLP, 32 Willow Road, Menio Park, Calif.

32 Willow Road, Menio Park, Calif. CLOSE-out on new ICA deluxe cabinet racks; Model 3806, 61 in-panel space. Regular net \$53,95 for only \$55,95. Check or money order. "Electronics", 805 S. Staples, Corpus Christi, Texas. FOR Sale: Collins 75A1, in top working condx. Orr conversions, \$235, Also, Hy-Lite beam, Plumbers Delight, with "T" match close spaced, hrand new, in original unopened carton. Cust: \$24,95. Would like \$20. Make offer. W2PDH, A. Clark, 44 Lewis Lane, syneset, L. I., N. Y.

FOR Sale: Hammarlund HQ-140-X, w/matching spkr, and in orig. carton, \$200. F.o.b. Hamilton, Mass. Albert Lebel, Box 604.

"S" Meters for Communicators. No cutting, soldering, or disassem-bling. Also new and used Gonset Communicators, Linear Amplifiers, VFO's, G-60's, transmitters, etc. Graham Co. R. Graham, W1KTJ, Stoneham, Mass. Tel. ST. 6-1966.

SWAP: Complete 10-mtr. mobile installation for receiver having RF, s-mtr. 550 Mcs to 30 Mc with bandspread. WORET, 861 Elm St., Chula Vista, Calif.

SELL: Collins 800-cycle mechanical filter for 75A4, \$25, or swap with \$10 for forthcoming 2.1 Kc filter. W2MZF.

with \$10 for forfucoming 2.1 KC lift(a), W240.25. TREFMENDOUS bargains: New and reconditioned Collins, Halli-craiters, National Johnson, Elmac, ull others, Complete, y recondi-tioned with new guarantee. Hallicraiters \$38 \$29.00; \$40A \$69.00; \$40B \$79.00; \$55 \$99.00; \$76 \$119.00; SX 71 \$149.00; SX42 \$149.00; SX 96; SX 100; National \$W54 \$29.00; NC88 \$79.00; NC98 \$109.00; SX 96; SX 100; National \$W54 \$29.00; NC88 \$79.00; NC98 \$109.00; SX 96; SX 100; National \$W54 \$29.00; NC88 \$79.00; NC98 \$109.00; SX 96; SX 100; National \$W54 \$29.00; NC88 \$79.00; NC98 \$109.00; mobile receivers, transmitters, converters, many other items. Easy terms. Shipped on approval. Write for list. Henry Radio, Butler, Missouri. Missouri.

20-A, factory-wired, \$149.50; BC348, 115 VAC, \$49.50; Millen Grid Dipper, \$29.50; Jackson 640 sig, generator, \$19.50; BC 223AX Multiband VFO xtal transmitter, \$19.50; ACC-5 2-meter trans-mitter, \$15; ARC-5 marine band, \$9.50; Par-Metal deluxe 6 ft, rack and dolly uncrated, \$19.50; Supreme 563 audio vscillator, \$19.50, All work okay. Jonathan Eddy, W3JM, Tilghman, Md. audio oscillator, \$19.50.

FUR Sale: WRL 500A xmitter, VFO and ant, tuner. Also 75A4 revr and 5-band ant, Used 2 months, Will sacrifice for \$1125.00, los. Sheck, W8W1K, 99 Franklin Rivd., Pontiac, Mich. Tel. FE 8-2748.

COLLINS KWS-1 with 4X250<sup>E</sup> tubes. Wouldn't sell if I had antenna space. consider 81.795. Will not ship. Bring your car. H. M. Riddle. 3106 Sherbrocke, Toledo 6, Ohio.

PASS Amateur theory exams. Check yourself with sample FCC-type questions & Novice & General Class examinations. All for only 50e. Ameco Electronics. 1203 Bryant Ave., New York 59, N. Y.

CONVERTER: Gonset Super Six, \$35: Model B noise clipper, \$5: Heathkit RF signal generator, \$15. William Pfaff, R5, Huntington, N. Y.

MUST Sell! Going into Army! 813 final. Ideal foundation for huilder of SSB or AM Kw, or can be used as it is. Coils 10-80. Offer or more info. W9GHJ, 520 Stanley, Stevens Point, Wis.

or more into, wyGHJ, 520 Stanley, Stevens Point, Wis. 100 Kc Hammarlund freq. standard, Billey xtal, \$6,50, xirmr, 100 Kc Hammarlund freq. standard; Billey xtal, \$65,50; xfrmr, 1465-(-1465, 500 Ma., CCS, \$20; 2µid @u 4 KV (2) \$4,75 ea; 10 ft. alumi-num tower, square section, ready for prop pitch, \$15: Thordarson mod. xfrmr 200 watts, \$8; Bi-Net, new, \$7; Weston 697 multimeter with case, \$10. List F.o.b., Jaray, 36 Flower Lane, Roslyn Heights, N. Y. Tel.; RO 3-5167.

WANTED Immediately: S-32 Skyrider recyr gear train. An SX-28 gear train will work. Ship C.o.d. Ernest Singer, 1401 K St., S.E., gear train will work. Cedar Rapids, Iowa.


FOR Sale: Hardly used 20A SSB exciter. Make an offer. W2ZWA, 231 Snowden Lane, Princeton, N. J.

FOR Sale: RME-45 receiver, \$75; RME-DB22A preselector, \$40, in gud condx. Want Raytheon pulse inversion xirmrs No. UX-9013. W4MDQ.


SELL: Johnson Viking Adventurer, 50 watts. In perf. condx. Used 4 inonthe: \$50, Frank Walker, Wheeler, Texas.

FOR Sale: Gonset Communicator 11, 6 volt plus Telrex 3-el. 2-meter quick beam plue 8035 Kc. xtal plus carbon mike. All for \$100 WIDBS, John Savonis, 11 Dwight CL., New Britain, Conn.

# from 50 milliwatts .




### ... to a full "gallon"



QST covers the field. CK761s or 4-250As, 1-tube regens to superselective IF strips; end-fed long wires through long, LONG Yagis-all have appeared in QST. Whatever your interests in this fascinating hobby, you'll find the articles you want in QST.

And remember --- League members have QST delivered to their doors each month for only \$4 a year (\$4.25 in Canada; \$5 elsewhere).

THE AMERICAN **RADIO RELAY LEAGUE** WEST HARTFORD 7, CONNECTICUT



# Adirondack Radio Supply. 116 Alltronics. 160 Alltronics. 148 American Radio Relay League. Inc. 148 American Radio Relay League. Inc. 148 American Radio Relay League. Inc. 122 Handbook. 130 Litcense Manual. 134 Sinete Sitchband. 130 OXT 157 Ashe Radio Co., Walter. 119 Barker & Williamson. Inc. 495 Centralab. 100 C & G Radio Supply Co. 140. 147 Collins Radio Co. 2 Columbia Products Co. 140 Communication Engineering Book Co. 133 Crostey Div., Avco Mig. Corp. 133 Crystals Incorporated. 132 Cuire Radio Supply. 142 Dow-Key Co., Inc., The. 142 Dwerkey Co., Inc., Allen B. 25 Deserama. 142 $\frac{116}{100}$ Currie Radio Supply. 14 Dow Key Co., Inc., The. 12 D & R Ltd.. 15 Dutton Labs., Inc., Allen B. 14 Dutton Labs., Inc., Allen B. 14 Determine 14 Determine 14 Determine 14 Determine 14 Electro-Comm (o., Inc.) 14 Electro-Volce, Inc. 14 Fouring Associates 152 Fouring Associates 152 General Crystal Co. 144 Gonset Co. 142 Gonset Co. 98,90 Gotham Inc. 97 Groth Mfg. Co., R. W. 152 Hallicrafters Co. 7,81 Hammarlund Mfg. Co., Inc. 91 Hammarlund Mfg. Co., Inc. 91 Harrison Radio Corp. 122 7,81 123 115 135 1,153 107 105 130 Hallicratters Co. 7,81 Harminund Mig. Co., Inc. 91 Harrison Radio Corp. 123 Harvey Radio Co., Inc. 115 Harvey Wells Floctronics, Inc. 135 Henty Radio Stores. 150, 151, 153 Henty Radio Stores. 107 Hughes Research & Development Labs. 105 Illumitronic Engineering. 130 Instructograph Co. 124 Johnson Co., E. F. 83,84 Kaar Engineering Corp. 134 Knights Co., James. 105 Lakeshort Industries. 124 Johnson Co., E. F. 83,84 Kaar Engineering Works. 152 Lakeshort Industries. 140 Letting Radio Mig. Co. 128 L M. B. 150 Malle Elevronic Laboratory. 120 Malle Elevronic Laboratory. 120 Mallen Mig. Co., Inc., James. 130 Millen Mig. Co., Inc., James. 130 Mallen Mig. Co., Inc., James. 130 Mallen Mig. Co., Inc., James. 130 Mallen Mig. Co., Inc., James. 130 <t Millen Mfg. Co., Inc., James. 14 Morrow Radio Mfg. Co. 100, 14 Magiey Electronics, Inc. 100, 16 Page Communications Engineers, Inc. 100, 16 Page Communications Engineers, Inc. 100, 16 Page Communications Engineers, Inc. 100, 16 Palco Engineering, Inc. 14 Petrasen Radio Co., Inc. 14 Petrasen Radio Co., Inc. 14 Port Arthur College 17 Petrasen Radio Corp. of America. 101, Cov. Radio Shark Corp. 17 Radio Shark Corp. 18 Radio Shark Corp. 17 Radio Shark Corp. 16 Remington Rand, Inc. 16 Selectronic Supplies, Inc. 136, 13 Selectronic Supplies, Inc. 16 Sun Parts Distributors, Ltd. 16 Tele-Vue Towers, Inc. 17 Televue Towers, Inc. 14 Televue Towers, Inc. 14 Triplett Electrical Instrument Co. 17 Truat Products Co. 14 Truat Products Co. 14 Vibroplez Co., Inc. 14 152 149 IV 117 148 138 143 103 137 5.87 118 38 11 11 48 140 128 114 146 136 112 144

Index of Advertisers



# Transistorized Square Wave Generator Can Run Two Years

#### CK722 on 16K Mallory :026 LOMEG .5 MEG. .25 U54 22K Mercury 1148 OUTPUT **Batteries** 1HHF MALLORY RM4R ALL CAPACITANCE GIVEN IN MED. MERCURY CELLS

To find out how long Mallory Mercury Batteries would operate in a typical transistor circuit, we put together a breadboard model of an audio oscillator-clipper. It consisted of two junction transistors, five Mallory RM4R batteries and a handful of other parts that you'll find around any ham shack.

The circuit shown here is the final result. A few checks with a 'scope proved it could put out a reasonably good square wave. Then, based on a measurement of load current, we worked out an estimate of how long the

#### Your ideas may win money...

Have you ever used Mallory components in interesting or unusual ways in your equipment? Send us the details—you may win \$25.00 and see your story published in a Mallory "Ham Bulletin." Mail your entry to the address below. Good luck!

> P. R. MALLORY & CO. Inc. P. O. Box 1558 INDIANAPOLIS 6 INDIANA

Mallory Mercury Batteries would last in this rig.

The figure—believe it or not—turned out to be almost two years! And that's on the basis of 24-hour duty every day!

Long life expectation is one good reason why experienced transistor engineers have been specifying Mallory Mercury Batteries to power their circuits. It is not unusual to learn that satisfactory performance has been obtained from these batteries after more than two years on the shelf. Equally important to transistor performance is the constant-current, constant-voltage discharge characteristic of Mallory Mercury Batteries ... a quality ideally suited for working with transistors.

For your own transistor experiments, be sure to select Mallory Mercury Batteries the power source that gives you long life and custom-fitted operating qualities. You'll find other Mallory components valuable in your circuits, too. See your Mallory distributor for prompt service on all your requirements.





Compact and versatile-the perfect low-power rig for the Novice. Features: 50 watts input to 807 final; 6AG7 modified-Pierce oscillator takes crystal or VFO without circuit changes; band-switching coverage of Without circuit changes; band-switching coverage of 80, 40, 20, 15, 11-10 meters; pi-section antenna output to permit use with any type of antenna; crisp cathode keying of oscillator and final; power take-off plug sup-plies filament and B-plus voltages for other equip-ment; excellent TVI suppression; meter reads either plate or grid current of final; jacks for VFO, crystal and key. Size,  $8\% \times 11\% \times 8\%''$ . Supplied with all parts these and step-by-step instructions (loss crysparts, tubes and step-by-step instructions (less crystal and key). Shpg. wt., 18 lbs.

83 SX 255. 50-Watt Transmitter Kit. Only... 42.50



Save on This only knight-kit Self-Powered 50 VFO KIT

Complete with built-in power supply! Careful design and voltage regulation assure high stability. Excellent oscillator keying characteristic for fast break-in with clicks or chirps negligible. Full TVI sup-

pression. Has plenty of bandspread: separate cali-brated scales for 80, 40, 20, 15, 11 and 10 meters; vernier drive mechanism. 2-chassis construction keeps heat from frequency determining circuits. Output cable plugs into crystal socket of above Knight-Kit-or any other transmitter. Output on 80 and 40 meters. With Spot-Off-Transmit switch. Extra switch contacts for operating other equipment. Complete kit with tubes, all parts and instructions for easy assembly. Shpg. wt., 8 lbs.

83 \$ 725. Self-Powered VFO Kit. Net...... 27.50



knight-kit CODE PRACTICE OSCILLATOR KIT Transistorizedonly Powered by Flashlight Battery

An ideal new code practice oscillator. Uses transistor circuit. Extremely

low current consumption—powered by single penlight battery. Provides crisp, clear tone (400 to 600 cps). Has input jack for earphone; screw-type terminal strip for key. In compact bakelite case  $(2\frac{3}{8} \times 3\frac{3}{4} \times 1\frac{3}{2})$  with anodized aluminum panel. Complete with all parts, battery and easy-to-follow instructions. Shpg. wt., 1 lb.

83 S 239. Code Practice Oscillator Kit...... 3.95



Everything for the Ham



YOU GET MORE TRADE-INS

try us!

We're trading HIGHEST! Try usget top-dollar value on your trade-ins. Tell us what you want and what you've got to trade-and we'll give you the best deal you can make anywhere-you'll get MORE on every trade...

#### YOU GET MORE IN RECONDITIONED GEAR

# write for lists

Everyone's trading HIGH with ALLIED these days and we have on hand outstanding buys in exceptionally fine reconditioned Ham Gear. Ask for our lists of top-condition equipmentget MORE for your money...

#### YOU GET EASIEST PAY TERMS

Only 10% down on orders as low as 45-12 full months to pay (no carrying charges if you pay in 60 days)-no red tapeno finance companies...

#### SEE YOUR 324-PAGE ALLIED CATALOG

It's packed with top values and the largest selections of highest quality station equipment—it's your complete buying guide to everything in Electronics. If you haven't a copy, write for it today.

## ALLIED RADIO

100 N. Western Ave., Chicago 80, Ill.



**RAZOR**-sharp selectivity, reliable frequency stability, and sensitivity of better than 1.5 microvolts are yours in the fabulous NC-300 "dream receiver". If you already own this superb instrument acclaimed by amateurs everywhere as the very finest in its class — you can complete the dream by assembling a rig especially designed for the NC-300. Or if you're considering a new receiver, consider the exceptional flexibility you'll get when you buy the NC-300 with the full set of accessories.

NC-300TS

Start making your "dream rig" come true

NC-300 Receiver

**VERSATILITY** is combined with attractive appearance and convenience in the NC 300's matching accessories. The plug-in crystal calibrator enables you to check exact frequency at 100 kc intervals for perfect signal reception. With the complete set of crystal converters, you can cover the three extra bandwidths easily — merely by flipping a selector switch, when these units are mounted in the converter cabinet.

**START** putting your "dream rig" together now, and see how easily and economically you can achieve the ultimate in receiver performance and flexibility.

Write now for your copy of the complete NC-300 book and descriptive literature on the line of accessories. Schematic, test procedure, operating instructions and detailed performance specifications . . , all for 25¢ (for handling and postage). Write to Dept. QST-7, The National Company.



61 SHERMAN STREET . MALDEN 48 . MASSACHUSETTS


tuned to tomorrow

with these accessories... NC-300TS SPEAKER. Perfectly matched to the receiver in a two-tone grey enamel case with black and silver grille cloth. 8" dia. cone.

-itt.

NC-300CC

NC-300CC CONVERTER CABINET. Attractive matching cabinet for housing the three accessory converters for the 6, 2, and 11/4 meter bands. Eliminates unplugging of converters. Switches all power and IF output leads.



XCU-300 PLUG-IN CRYSTAL CALIBRATOR, Plugs into NC-300 receiver where its operating power is derived. Provides calibrating signal every 100 kc up to 29.7 mc. Is factory pre-set at exactly 100 kc.



**CRYSTAL CONVERTERS.** When fitted into converter cabinet (above), these converters need not be unplugged or shut off to change bands. Can be used with 3 separate antennas, thus eliminating the need for changing antennas when switching bands. Tube complement: 6BZ7, 6AK5, 6AK5, 6U8. Output frequency: 30–35 mc. Input impedance: 50–70 ohms. Output impedance: 50 ohms. Power required: 6.3 volts at 1.2 amps, 150 volts at 25 ma derived from NC-300 receiver. Shipping weight: 2 lbs.

NC-300 C1 Coverage: 220-225 mc. Noise figure: 5-7 db. NC-300 C2 Coverage: 143.5-148.5 mc. Noise figure: 4-5 db. NC-300 C6 Coverage: 49.5-54.5 mc. Noise figure: 3-4 db.

# Leading Amateur Designs

1000

You are looking in on the "business end" of the DX-35-Heathkit's new bandswitching transmitter for cw and 'phone. A single beam-power RCA-6146 does the job-and what a potent signal this tube delivers!

Here are a few practical reasons why RCA high-perveance power tubes like the RCA-6146 are preferred by amateur and commercial designers; (1) RCA tubes give you the power you want at reasonable plate voltages. (2) They have a great reserve of emission. (3) RCA power tube designs are time-proved; RCA tubes are conservatively rated to give economical, dependable performance.

Whether you are planning new gear-or "re-tubing" your present rig for improved overall performance-use RCA tubes for maximum satisfaction. Your RCA Tube Distributor handles the complete line. For a technical bulletin on the 6146, write RCA, Commercial Engineering, Section G37M, Harrison, N.J.

