8961 redmerged

etneD 0a



t vlanitna batovab Cilolici Colore

# Compromise... but not with quality!



The SX-122 is subjected to exactly the same exhaustive Quality Control Procedures applied to the most costly of Hallicrafters amateur-band equipment.







general coverage receiver \$29500

If you operate **exclusively** on the amateur bands, we hardly need point out that an amateur-band-only receiver will give you more sophisticated features and performance for your money than **any** general coverage unit.

But if your personal interests require the versatility of a general coverage receiver, the wisest compromise you can make is the new SX-122 receiver.

For maximum flexibility consistent with the high standards of basic performance you demand, nothing even close to its price can touch the SX-122.

In addition to the solid value specifications listed alongside, the SX-122 brings you a major advance in stability through additional temperature compensation of the h.f. oscillator circuits and use of crystal-controlled 2nd conversion oscillator.

The SX-122 is in stock, at your distributor's today.

Export: Hallicrafters International Div. Canada: Gould Sales Co., Montreal, P.Q.


FEATURES: Deluxe general coverage receiver. Broadcast (538 1580 kc.) plus three S/W bands (1720 kc.—34 Mc.). Dual corversion, superheterodyne over the entire frequency range. SSB CW/AM reception. Product detector for SSB/CW. Envelope detector for AM. Series noise limiter. Heavy-duty tuning capacito with copper plates in oscillator section for maximum electromechanical stability. Audio output: 1.0 watts with less than 16% distortion. Three steps of selectivity: 0.5, 2.5, 5.0 kc. at 6.0 dt down. Antenna trimmer, amplified AVC. 2nd conversion oscillator crystal-controlled. Size: 18¾" wide, 8" high, 9¾" deep Provision for 100 kc. crystal calibrator accessory (HA-7). U approved.

The new ideas in communications are born at ...



# hallicrafters

5th & Kostner Aves., Chicago, III, 6062



# Efficient filters and selected injection frequencies make the NEW SR-46 and SR-42 VHF transceivers virtually immune to FM and TV interference.

Interference-free reception is only one of many advantages in the new SR-46. Complete six meter band coverage is another. Or full two meter coverage, if you prefer, in the companion SR-42 unit. Both give you double the usual bandspread, through use of dual tuning ranges. A neutralized nuvistor front end boosts sensitivity, and eleven tuned circuits increase selectivity while suppressing interference. Push to talk, of course.

Thorough field testing, before production, by hundreds of operators, assures you of years of trouble-free performance. It all adds up to your top VHF value. See the SR-46, or the SR-42, at your distributor today.



SIX METER VHF TRANSCEIVER and SR-42 for two meters

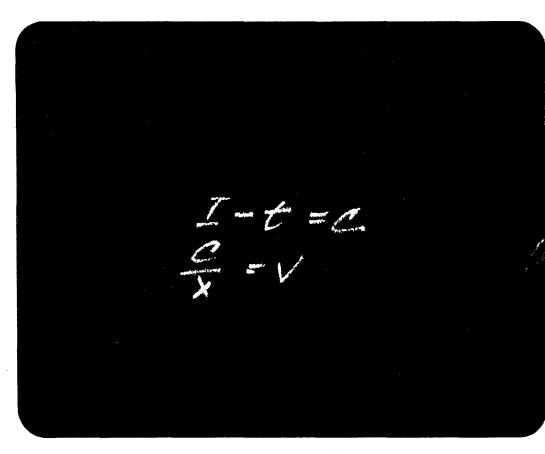
Export: International Div., Hallicrafters.
Canada: Gould Sales Company, Montreal, P. Q.

# FEATURES

Frequency Coverage: 50 to 52 Mc and 52 to 54 Mc (144 to 146 Mc and 146 to 148 Mc in the SR-42). Power Input: 10-12 watts. Power Supply: 115 VAC and 12 VDC (vibrator and line cord optional extra). Transmitter Crystals: high frequency type; provision for four (one furnished), plus external VFO, switch-selected from front panel. Tubes: 10, plus zener diode oscillator control and four diodes (11 tubes, 2 zeners and four diodes in the SR-42). "S" Meter automatically switches to RFO. Cabinet: "snap-off" type for easy access. Size: 5½" high, 12½" wide, 8¼" deep. Shipping Weight: 17 lbs. Amateur Net Price: \$189.95.



5th & Kostner Aves., Chicago, III, 60624



# SIMPLE ARITHMETIC

No other equipment on the market holds its value like Collins' S/Line gear. That's one reason Collins is such a good investment. A little simple arithmetic brings home the point. Your initial investment minus trade-in value equals your cost for Collins' S/Line. Divide your cost by the number of years you keep your S/Line gear and you'll have the true value of how little it costs to own the finest Collins offers you complete station compare prices. Then check and compare equipment features Collins offers you complete station compatibility; frequency stability; frequency calibration; more QSO's per kilocycle; mechanical filters; dual or single PTO control; automatic load control; negative RF feedback; light weight; distinctive simplicity and styling. 

Once, these features were all Collins "exclusives." Even today, Collins offers you all ten—Collins is still unexcelled. 

Visit you Collins distributor and see the S/Line. Then do your own simple arithmetic. Find out for yoursel that it costs less to own the finest.

















# SEPTEMBER 1965

**VOLUME XLIX NUMBER** 9

PUBLISHED MONTHLY, AS ITS OFFICIAL ORGAN, BY THE AMERICAN RADIO RELAY LEAGUE, INC. NEWINGTON, CONN., U. S. A.: OFFICIAL ORGAN OF THE INTERNATIONAL AMATEUR RADIO UNION

JOHN	HUNTOON,	WILVQ
	Editor	

E. LAIRD CAMPBELL, WICUT Managing Editor

GEORGE GRAMMER, WIDF Technical Editor

DONALD H. MIX, WITS BYRON GOODMAN, WIDX DOUG DEMAW, WICER Assistant Technical Editors

EDWARD P. TILTON, WIHDQ V.H.F. Editor

LEWIS G. McCOY, WIICP **Beginner** and **Novice** 

DOUGLAS A. BLAKESLEE, WIKLK Technical Departments

> ROD NEWKIRK, W9BRD SAM HARRIS, W1FZJ HELEN HARRIS, W1HOY IEAN PEACOR, KILIV IOHN TROSTER, WEISQ Contributing Editors

MARIORIE B. FORAN Editorial Assistant

LORENTZ A. MORROW, WIVG Advertising Manager

> EDGAR D. COLLINS Advertising Assistant

DAVID H. HOUGHTON Circulation Manager

👫 A. MOSKEY, WIJMY Ass tant Circulation Manager

## OFFICES

225 Main Street

Newington, Connecticut 06111 TEL.: 666-1541 Area Code 203

Subscription rate in United States and Possessions, 86,00 per year, postpaid; 56,50 in Canada, \$7,00 in all other countries, Single copies, 60 cents. Foreign remutances should be by international postal or express money order or bank draft negotiable in the U.S. and for an equivalent amount in U.S. funds. Subscription rate in United States and

second-class postage paid at Hartford, Conn. and at additional mailing offices.

Copyright 1965 by the American Radio Relay League, Inc. Title registered at U.S. Patent Office. International copyright secured. All rights reserved, Quedan reservados los derechos Printed in U.S.A.

INDEXED BY Applied Science and Technology index Library of Congress Catalog Card No.: 21-9421

# -CONTENTS-

TECHN	ICAL —
-------	--------

A Pulsed Two-Tone Test Oscillator	
Walter Lange, WIYDS	11
Testing A Sideband Transmitter	
Douglas A. Blakeslee, WIKLK	14
Pulsed Signals Through S.S.B. Transmitters	18
Quadwrangle	20
Frequency Measurement with the LM/BC-221	_`
Kenneth N. Sapp, W4AWY	28
An A.M./C.W. Exciter for 144 Mc.	20
	00
Dong DeMaw, WICER	39
New Apparatus:	
Trav-Electric Power Pack	50
Carter Drill-Tap Holder	50
Inexpensive NCEF Monitoring Jack Gjovaag, W7UKI/0	5.
Recent Equipment:	
The Swan 350 Transceiver	6:
Simple Adjustable Voltage Regulator	
Jesse L. Meredith, Jr., K6KWX/7	65
Technical Correspondence	82
Save That Bug!	88
BEGINNER AND NOVICE —	
An 80- and 40-Meter Transistorized Converter	
Lewis G. McCov. WIICP	4.0
Lewis G. McCoy, WIICP	40
OPERATING	
	_
June V.H.F. QSO Party Results Ellen White, WIYYM	53
The Anatomy of Public Service George Hart, WINJM	72
Down the Flagpole	78
September V.H.F. QSO Party	98
1965 VE/W Contest Announcement	104
·	
GENERAL —	
The Story of El RadarDoug DeMaw, WICER	24
Ho, Hum!	38
Crisis in the Caribbean-I. Fred Laun, W9SZR/HISXAL	43
Crisis in the Caribbean-II. The Lauti, WSSLITHIOXAL  Crisis in the Caribbean-II Jose E. Saldaña, KP4JM	44
The Fatal CurrentCharles O. Brainard, WA0JBU	58
The International Telecommunication Union	
Gerald C. Gross, W3GG/HB9IA	66
Key Kwivers — and — Pencil Pulses	
John G. Troster, W6ISQ	76
Notes from FCC Reports	85
ARPSC	105
Coming Conventions 10 Operator of the Month	109
Correspondence From Members 70 Our Cover	10
Happenings of the Month 32	94
Hints & Kinks	111 91
How's DX?	95
Index to Advertisers	90


# EIMAC

# 3-400Z triodes power new Henry Radio 2 K linear amplifier

Henry Radio Co.'s new 2 K linear amplifier is sure to become a classic in its field. With an ultimate simplicity of design, it covers the 80, 40, 20, 15 and 10 meter bands for SSB, AM, CW, FM or RTTY. It provides Pi-L plate tank output circuit for maximum attenuation of unwanted harmonic output and resonant cathode input circuit for finest linearity and minimum drive requirement. The best possible performance was demanded of this new linear amplifier. That's why Henry Radio chose two rugged, original design Eimac 3-400Z grounded grid triodes. Designed especially for zero-bias operation, these two Eimac 3-400Z's provide 800 watts of plate dissipation and make possible simplicity of equipment design with no screen or bias power

supplies required. For complete information on Eimac zero-bias triodes write Power Grid Manager or contact your local EIMAC distributor. Eitel-McCullough, Inc., 301 Industrial Way, San Carlos, California. In Europe, contact Eitel-McCullough, S.A., 15 rue du Jeu-de-l'Arc, Geneva, Switzerland.





# Be "winter ready" to work 10, 15 and 20 M

with a new # Au-gain
THUNDERBIRD



4 MODELS TO CHOOSE FROM-ALL FEATURING...

- · Individually Tuned Hy-Q Traps for each band
- Exclusive Hy-Gain Beta Match
- Rugged All-Weather Construction

# NEW / . { 6-ELEMENT DX THUNDERBIRD MODEL TH6DX

Takes Maximum Legal Power

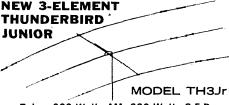
The Model TH6DX offers the ultimate in tribander performance and mechanical reliability for 10, 15 and 20 meters...is superb on DX and other long haul contacts. Individually tuned Hy-Q traps for each band insure peaked performance working phone or CW. Feeds with 52 ohm coax. Beta matched for optimum gain and maximum F/B ratio without compromise. SWR less than 1.5:1 on all bands. 24' boom; longest element, 32'; 47 lbs. net. Survives winds up to 100 MPH.

# NEW 3-ELEMENT THUNDERBIRD

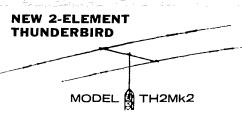
MODEL TH3Mk2

Takes Maximum Legal Power

The Model TH3Mk2 is an outstanding performer on 10, 15 and 20 meters. Individually tuned, large diameter Hy-Q traps provide peaked full-size performance on each band. Feeds with 52 ohm coax. Is beta matched for optimum gain, maximum F/B ratio without compromise. SWR less than 2:1 at resonance on all bands. 14' boom. Longest element, 28'. 36 lbs. net. Heavy gauge seamless construction—survives winds up to 100 MPH.



Takes 300 Watts AM; 600 Watts P.E.P.



# Takes Maximum Legal Power

A ruggedly constructed compact tribander for 10, 15 and 20 meters that installs most anywhere...delivers excellent performance. Individually tuned Hy-Q traps for each band. Beta matched for maximum gain and F/B ratio without compromise. Roates with standard TV rotator. SWR less than 2:1 at resonance on all bands. Heavy gauge seamless aluminum construction...withstands winds up to 100 MPH. 6 ft. boom. Longest element, 28 ft. 23 lbs. net. MODEL TH2Mk2.....\$69.95 Net

# Available now from your Hy-Gain Distributor

Install yours now before the snow flies!

# **HY-GAIN ELECTRONICS CORPORATION**

8415 N.E. Highway 6 - Lincoln, Nebraska

# FREE 16-page CATALOG No. 200

48 different models of highest performance antennas for HF bands. Write for your copy today.



# Section Communications Managers of the ARRL Communications Department

Reports Invited. All amateurs, especially League members, are invited to report station activities on the first of each month (for preceding month) direct to the SCM, the administrative ARRL official elected by members in each Section. Radio club reports are also desired by SCMs for inclusion in OST, ARRL Field Organization station appointments are available in areas shown to qualified League members. General or Conditional Class licensees or higher may be appointed ORS, OES, OPS, OO and OBS. Technicians may be appointed OES or V.H.F. PAM. Novices may be appointed OES, SCMs desire application leadership posts of SEC, EC, RM and PAM where vacancies exist.


\_ATLANTIC DIVISION

Lastern Pennsylvania W Maryland D. C. Southern New Jersey W Western New York K Western Pennsylvania W Illinois Indiana W Wisconsin K Minnesota W South Dakota W South Dakota K South Dakota W South Dakota W Harsasas W Louislana W Mississippi W Mississippi W Tennessee W	V9PRN V9YYX 19GSC FOTCK FODMI	CENTRAL DIV	1520 South 4th St. RFD 7 822 Wauona Trail TSION	Wilmington 19809 Tamaqua 18252 Battimore, Mid. 21229 Northfield 08225 Buffalo 26 Conway  Springneld 62703 Hoomington 47403 Portage 53901
Western New York Western Pennsylvania  Illinois Undiana Wisconsin  Minesota North Dakota South Dakota Wouth Dakota Wisconsin  Arkansas Louislana Wississippi Western	V9PRN V9YYX 19GSC FOTCK FODMI	CENTRAL DIV	VISION 1520 South 4th St. RFD 7 822 Wauona Trail ISION	Springheld 62703 Bloomington 47403
Western New York Western Pennsylvania  Illinois Undiana Wisconsin  Minnesota North Dakota South Dakota Wouth Dakota Wolfinois Wisconsin  Mississippi Wisconsin  Wisco	V9PRN V9YYX 19GSC FOTCK FODMI	CENTRAL DIV	VISION 1520 South 4th St. RFD 7 822 Wauona Trail ISION	Springheld 62703 Bloomington 47403
Illinois W Indiana W Wisconsin K Minnesota W North Dukota W South Dukota K Markansas W Jaulsiana W Mississippi W Tennessee W	V9PRN V9YYX 19GSC FOTCK FODMI	CENTRAL DIV	VISION 1520 South 4th St. RFD 7 822 Wauona Trail ISION	Springheld 62703 Bloomington 47403
Illinois W Indiana W India	V9PRN V9YYX 19GSC FOTCK FODMI	CENTRAL DIV	VISION 1520 South 4th St. RFD 7 822 Wauona Trail ISION	Springfield 62703 Bloomington 47403
Indlana W Wisconsin K  Minnesota W North Dakota W South Dukota K  Arkansas W Juulstana W Mississippi W Tennessee W	OGSC OTCK ODM	Edmond A. Metzger Ernest L. Nichols I Kenneth A. Ebneter DAKOTA DIV	1520 South 4th St. RFD 7 822 Wauona Trail TSION	Bloomington 47403
Indlana W Wisconsin K  Minnesota W North Dakota W South Dukota K  Arkansas W Juulstana W Mississippi W Tennessee W	OGSC OTCK ODM	Kenneth A. Ebueter S  DAKOTA DIV  Herman R. Koulschke, Jr., J	RFD 7 822 Wauona Trail TSION_	Bloomington 47403
Minnesota W North Dakota W South Dukota K  Arkansas W Louistana W Mississippi W Tennessee W	OGSC OTCK ODM	Kenneth A. Ebueter S  DAKOTA DIV  Herman R. Koulschke, Jr., J	822 Wauona Trail	Portage 53901
Minnesota W North Dakota W South Dukota K  Arkansas W Louistana W Mississippi W Tennessee W	OTCK ODM	DAKOTA DIV	ISION_	
North Dakota W South Dukota K( Arkansas W Louislana W Misalssippi W Tennessee W	WDM I	Herman R. Koulschke, Jr., I	261) 9	
North Dakota W South Dakota K( Arkansas W Louislana W Mississippi W Tennessee W	WDM I	farold L. Sheets	AE 17 6	Janesville 56048
Arkansas W Louistana W Mississippi W Tennessee W	øTXW 8		21 Euclid Ave.	Grand Forks
Tennessee W		seward P. Holt i	Box 58	Clear Lake
Tennessee W		DELTA DIVI Curtis R. Williams J. Alien Swanson, Jr. I S. H. Hairston	SION	
Tennessee W	V5DTR (V5PM V5EMM	Jurtis R. Williams	SION ————————————————————————————————————	Little Rock 72205
Tennessee W	VSICNINI	s i Huirston	NFD 1, DOX 354-F,	Covington Meridian
	VAUVP	William Scott	115 East Holston Ave.	Johnson City 37601
Kentucky W	A4KFO	Lawrence F. Jeffrey Ralph P. Thetreau Wilson E. Weckel	1605 Antier Ave. 27209 W. Six Mile Road 1317 Logan Ave., N.W.	Owensboro 42301
Kentucky W Michigan W	V8FX V8AL	Ralph P. Thetreau	27209 W. Six Mile Road	Detroit 48240 Canton 44703
Ohio	ISAL	Wilson E. Weckel	1317 Logan Ave., N.W.	Canton 44703
	111111111	HUDSON DIV	ISION	1.1.
Eastern New York W. N. Y. C. & Long Island W.	2EFU C 2IDB 2CVW	George W. Tracy 1 Blaine S. Johnson 2 Edward F. Erickson 1	138 North Country Club Drive 266 Cypress St.	Massapequa Park, L. I.
Northern New Jersey W	2CVW	Edward F. Erickson	13 Robert Circle	South Amboy 08879
		MIDWEST DIV		
Iowa W	WNTB	Dennis Burke 1	1418 Douglas Ave.	Ames 50010
hansas * K	WBXF	Robert M. Summers	1418 Douglas Ave. 1125 N. 50th Pl.	Kansas City
Aliasouri W	WTPK .	Alfred E. Schwaneke I Frank Allen	Edgar Star Rte Box 272	Rolla 65401
Nebraska W	VØGGP .			Gering 69341
	77.77.7	NEW ENGLAND	DIVISION	13.1-0-11.00.00
Connecticut K Flastern Massachusetts W	IGGG IALP	Fred Tamm Frank L. Baker, Jr. 8	485 Romanock Rd. 35 Solar Ave.	Fairfield 06432 Braintree 02185
Maine K	IDYG	Herbert A Univig 1	Lakes La	Ellsworth Falls 04634
New Hampshire WISWX/K	IDSA	Herbert A. Davis Robert Mitchell	Box 137-A, RFD	Chester
Rhode Island K	CIAAV .	John E. Johnson	Box 137-A, RFD 30 Fruit St. 3 Hillcrest Drive	Pawtucket 02860
Vermout K Western Massachusetts W	CIMPN VIBVR	E. Reginald Murray Percy C. Noble	8 St. Dennis St.	Montpeller 05601 Westfield 01085
TO CONCERN MELANDACHUNCOLO W	~			., concid O Maj
Alacka #	L7ENT	NORTHWESTERN	3206 Wyoming Drive	Spengry Alogha (upon
Alaska * K Idaho K	7HLR	Raymond V. Isvans	Route 3	Spenard, Alaska 99503 Twin Falls 83301
Montana W	THLR VTLYN V7AJN V7HNQ	Joseph A. D'Arcy	1916 Haggin Ave.	Auaconga
Oregon	7AJN	Everett H. France	3335 S.E. 116th Ave 2217 Fifth St., S.E.	Portland 97266
Washingon	VIHMQ	Everett E. Young	3217 Fifth St., S.E.	Puyallup
		PACIFIC DIV	ISION	
East Bay K	(6LRN	Richard Wilson	107 Cordova Way	Concord
Hawaii K Nevada W	H6BZF	Lee R. Wicai	45-601 LUIUKU Rd. 859 Iltah St	Routder City Sugar
Sacramento Valley W	V7PBV VA6JDT	John F. Minke, 111	107 Cordova Way 45-601 Luluku Rd. 652 Utah St. 4613 Rustle Rd.	Rancohe 96744 Boulder City 89005 Carmichael 95608
San Francisco W	VA6AUD V6JPU	Humb Cassids	27 Colomuu Drive	5an 16atael 94901
San Francisco W San Joaquin Valley W Santa Clara Valley W	7 OJ 1 'U	Ralph Saroyan Jean A. Gmelin	6204 E. Townsend Ave. 10835 Willowbrook Way	Eresno Cupertino
Danta Ciara valley W	10210			· apermo
North ( molin-	VALONIET	ROANOKE DI	VISION	Sullehum 2014
North Carolina W South Carolina W	V4BNU V4PED	Barnett S. Dodd Charles N. Wright H. J. Hopkins	420 West Franklin St. 711 Merriwether Dr.	Salisbury 28144 North Augusta 20841
Virginia * W	V4PED V48H <b>J</b>	H. J. Hopkins	8600 Hammett Ave.	North Augusta 29841 Norfolk 23503
West Virginia W	V8JM	Donald B. Morris	1136 Morningstar Lane	Fairmout 26554
		ROCKY MOUNTAI	N DIVISION	
Colorado	V5UBW	ROCKY MOUNTAL Donald Ray Crumpton	P.O. Box 223 1518 Lincoln Ave.	Alamosa
New Mexico * W	Vaubw	Lowell Richardson	1518 Lincoln Ave.	Alamogordo
Utah W7MWR/W Wyoming W	V7OAD V7CQL	Marvin C. Zitting Wayne M. Moore	P.O. Box 1813 142 South Montana Ave.	Salt Lake City 84110 Casper 82601
++ Journal ++				Carper Gaudi
A la barra	· 415 715	SOUTHEASTERN	15	Athono 25511
Alabama K Canal Zone K	AKJD Z5TD	William S. Crafts Thomas B. DeMeis	Route 3, Box 233 P.O. Box 1111	Athens 35611 Bulboa
Eastern Florida K	. 14111	A. L. Hamel	Route 3, Box 233 P.O. Box 1111 220 N.E. 25th 8t. P.O. Box 1902 Box 223	Pompano Beach 33064
Georgia W	V4RZL	Howard L. Schonher Jose E. Saldaña	P.O. Box 1902	Columbus 31902
West Indies (P.RV.L.) b	KP4JM V4RKH	Jose E. Saldana Frank M. Ruttor fr	Box 223 494 Elliott Rd.	Hato Rey, P.R. Fort Walton Beach 32548
Western Florida W	DAME	•		FOR Walton Deach 32548
	V211/1	SOUTHWESTERN	DIVISION	Uhuanta VEIII2
Arizona W	V7FKK V6BHG	Floyd C. Colyar H. G. Garman Roy R. Maxson Don Stansifer	3411 West Pierson St. 3732 Chatwin Ave.	Phoenix 85017 Long Beach 90808
Orange	V6DEA	Rov R. Maxson	1434 South Olive St.	Santa Ana 92707
Sau Diego W	VELRU	Don Stansifer	4427 Pescadero	San Diego 92107
Santa Barbara W	VASOKN	Cecil D. Hinson	1933 Coventry Court	Thousand Oaks
		WEST GULF D	IVISION	
Northern Texas W	V5BNG	L. L. Harbin Bill F. Lund G. D. Jerry Sears	4515 Calmont 1220 S. Owasso	Fort Worth 76107 Tulsa 74120
i Oklahoma K	SKTW	BIII F. Lund	1220 S. Owasso 5634 Eskridge St.	Tuisa 74120 Houston
Classicher (Davide	V5AIR			1,000000
Oklahoma K Southern Texas W		CANADIAN DI	VISION	. Abt at least the
		77		
Alberta	ESTG	Harry Harrold	1834-510 Ave. N. 4553 West 12th Ave	Vancouver 8, B. C.
Alberta V British Columbia V	E6TG E7FB E4JT	Harry Harrold H. E. Savage John Thomas Stacey	1834-510 Ave. N. 4553 West 12th Ave. 19 Cottonwood Cres.	Lethbridge, Alta. Vancouver 8, B. C. Brandon
Alberta V British Columbia V	ÆTG ÆFFB ÆJT ÆIWB	Harry Harrold H. E. Savage John Thomas Stacey	1834-5th Ave. N. 4553 West 12th Ave. 19 Cottonwood Cres.	Brandon
Alberta V British Columbia V Manitoba V Maritime V Ontario V	/EIWB	Harry Harrold H. E. Savage John Thomas Stacey D. E. Weeks Richard W. Roberts	170 Norton Ave.	Brandon Harvey Station, N. B. Willowdale, Toronto, Ont.
Alberta V British Columbia V Manitoba V Maritime V Ontario V Quebec V	ELWB E3NG E2DR	Harry Harrold H. E. Savage John Thomas Stacey D. E. Weeks Richard W. Roberts		Brandon Harvey Station, N. B. Willowdale, Toronto, Ont. Pointe Claire, Montreal 33. P. O.
Alberta V British Columbia V Manitoba V Maritime V Ontario V Quebec V	ELWB E3NG E2DR	Harry Harrold H. E. Savage John Thomas Stacey D. E. Weeks Richard W. Roberts C. W. Skarstedt	170 Norton Ave.	Brandon
Alberta V British Columbia V Manitoba V Maritime V Ontario V Quebec V	EIWB E3NG E2DR	Hurry Harrold H. E. Savage John Thomas Stacey D. E. Weeks Richard W. Roberts C. W. Skarstedt	170 Norton Ave. 62 St. Johns Rd.	Brandon Harvey Station, N. B. Willowdale, Toronto, Ont. Pointe Claire, Montreal 33. P. O.

# FROM INTERNATIONAL

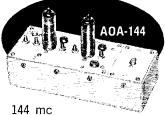
# VHF/UHF UNITIZED TRANSMITTERS 50 mc - 420 mc

International's new unitized VHF/UHF transmitters make it extremely easy to get on the air in the 50-420 mc range with a solid signal. Start with the basic 50 or 70 mc driver. For higher frequencies add a multiplier-amplifier. All units are completely wired. Plug-in cables are used to interconnect the driver and amplifier.



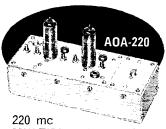
# 50 or 70 mc DRIVER/TRANSMITTER

The AOD-57 completely wired with one 6360 tube, two 12BY7 tubes and crystal (specify frequency). Heater power: 6.3 volts @ 1.2 amps. Plate power: 250 vdc @ 50 ma. AOD-57 complete.....\$69.50



# MULTIPLIER/AMPLIFIER

The AOA-144 uses two 6360 tubes providing 6 to 10 watts output. Requires AOD-57 for driver. Heater power: 6.3 volts @ 1.64 amps. Plate power: 250 vdc @ 180 ma. AOA-144 complete \$39.50



# MULTIPLIER/AMPLIFIER

The AOA-220 uses two 6360 tubes providing 6 to 8 watts output on 220 mc. Requires AOD-57 for driver. Heater power: 6.3 volts @ 1.64 amps. Plate: 250 vdc @ 150 ma. AOA-220 complete.....\$39.50



# 420 mc MULTIPLIER/AMPLIFIER

The AOA-420 uses two 6939 tubes providing 4 to 8 watts output on 420 mc. Requires AOA-57 plus AOA-144 for drive. Heater: 6.3 volts @ 1.2 amps. Plate: 220 vdc @ 130

AOA-420 complete\_\_\_\_\$69.50



Four circuit double throw. Includes coil rectifier for 6.3 vac operation.

ARY-4 Relay Box complete \_\_\_\_\_\$12.50



# **FILAMENT** SUPPLY

The APD-610 provides 6.3 vac @ 10 amperes. APD-610 complete.....\$9.50





# MODULATOR

The AMD-10 is designed as a companion unit to the AOA series of transmitters. Uses 6AN8 speech amplifier and driver, 1635 modulator. Output: 10 watts. Input: crystal mic. (High Imped.) Requires 300 vdc 20 ma, no signal, 70 ma peak: 6.3 vac @ 1.05 amps.

AMD-10 complete \_\_\_\_\_\$24.50

### COMPLETE TRANSMITTER **6 METERS** 50 mc AOD-57

2 METERS 144 mc AOD-57 PLUS AOA-144 AOD-57 PLUS AOA-220 220 mc 420 mc AOD-57 PLUS AOA-144 PLUS AOA-420



Order Direct from International

# THE AMERICAN RADIO RELAY LEAGUE, INC.,

is a noncommercial association of radio amateurs, bonded for the promotion of interest in amateur radio communication and experimentation, for the relaying of messages by radio, for the advancement of the radio art and of the public welfare, for the representation of the radio amateur in legislative matters, and for the maintenance of fraternalism and a high standard of conduct.

It is an incorporated association without capital stock, chartered under the laws of Connecticut. Its affairs are governed by a Board of Directors, elected every two years by the general membership. The officers are elected or appointed by the Directors. The League is noncommercial and no one commercially engaged in the manufacture, sale or rental of radio apparatus is eligible to membership

"Of, by and for the amateur," it numbers within its ranks practically every worth-while amateur in the nation and has a history of alorious achievement as the standard-bearer in amateur affairs.

Inquiries regarding membership are solicited. A bond fide interest in amateur radio is the only essential qualification; ownership of a transmitting station and knowledge of the code are not prerequisite, although full voting membership is granted only to licensed amateurs.

All general correspondence should be addressed to the administrative headquarters at Newington, Connecticut.



### Past Presidents

HIRAM PERCY MAXIM, WIAW, 1914-1936 EUGENE C. WOODRUFF, W8CMP, 1936-1940 GEORGE W. BAILEY, W2KH, 1940-1952 GOODWIN L. DOSLAND, W#TSN, 1952-1962 (President Emeritus)

. . . . . HERBERT HOOVER, JR., W6ZH

# Officers

	900 W	/ilshire	Blvd.,	Los Ang	eles, Co	liforn	ia 900	17	.77
First 1	Vice-Pres								44
74.	140	ó West	12th 5	Street, (	Odessa,	Texas	7976		****
Vice-	President				FRANC	IS E.	HAND	Y, W1	BC
	225	Main	St., Ne	wingtor	, Conne	cticut	06111		
Vice-	President								2B
	240	Logan	Ave.,	St. Lam	bert, P.	Q., C	anada		100
Secre	fary				. JOHN	HUN	TOON	, WIL	۷
Treas	urer				DA	VID	н. нс	UGHT	O۱
	225	Main	St., Ne	wington	, Conne	cticut	06111		
:	34. F	"			•		3		

Secretary & General Manager Emeritus, A. L. BUDLONG, WIBUD

	Gen											17.7					100				_
	••••	<b></b>	,,,,	.,,,	<u>u</u>		•							• •			~~.	٠, ،		- , ,	ak.
																	144.27				
				42	- 44	4						20 /		~10		. 17. 7	LID	v	<b>\4/</b>	1 D F	<b>`</b>
	Сол	,,,,,,,,,,,,,,,,,,,,,,,,,,,,,,,,,,,,,,,	"	1101	15 JY	เนกเ	100	г .				r K /	4141	_13	-	пи	ND		· y y	IDL	"
٠.									**********									٠,	1115		
				111						3.0					*******				44		
	<b>*</b>			• -					· · · · · · · · · · · · · · · · · · ·		_		*	-				-	• 4		-
	Tecl	ınıcı	7) I.	urne	~100		111					P( )	M ( -				ME	×	w		
				., -,		•	•			• • •		· ·		100			,,,,,,,,,,,,,,,,,,,,,,,,,,,,,,,,,,,,,,,		7,7		
						F-2		,	,,,,,,,,,,,,			277.00	10		_		201 .27				
	Acet					**				- 01	~~	AD	n .			חו	<b>\4/Ib</b>		147	1111	_
	Assi			31161		MU	ıua	er.			Cn	МΚ	_	L.		LL	Wil	ч.	**	111	
٠									2.50												_
				5.,,		in .					16 1				200 000				111	45.000	
	2 . 7			7.7		re.	*****		******					-	4 1 FE	* * * .				1 .	•
	Assi	etan:			TOP	ac .	2000			***		• א א	Y	₽-	wi	F I 14	<b>LMS</b>		w 1	13-	
-		-,						• • • • • • • • • • • • • • • • • • • •	8			*****					mire		******	~	-
									*****												
	RAY										2 2000				_		-				4 -
	υΔν	AAC 1	NII	HI	tat.	•	K 1 I		-	91			2 V 1	,	191			,	wi	-	-
- 2																					
				375	44	-•- I	C.	K1.			-	~				^ Z					
			4	LLJ	Mc	nn.	3T	Ne	: W1	101	n.	L.O	nne	CTI	CUT	uo					
							,														
				200	Section						- 60										

General Counsel . . . . . ROBERT M. BOOTH, JR., W3PS 1100 Vermont Avenue, N. W., Washington, D. C. 20005 Associate Counsel . . . . . . ARTHUR K. MEEN, VE3RX Suite 2212, 44 King St. West, Toronto 1, Ont.

# DIRECTORS

### Canada

NOEL B. EATON......VE3CJ R.R. 3 Burlington, Ontario e-Director: Colin C. Dumbrille......VE2

### Atlantic Division

Vice-Director: Edwin 8. Van Deusen . . . . . W3ECP 3711 McKinley St., N.W., Washington, D.C. 20015

### Central Division

Vice-Director: Edmond A. Metzger......W9PRN 1520 South Fourth St., Springfield, Illinois 62703

# Dakota Division

CHARLES G. COMPTON.............WØBUO 1011 Fairmount Ave., st. Paul, Minn, 55105 

### Delta Division

PHILIP P. SPENCER......W5LDH/W5LXX 29 Snipe St., Lake Vista, New Orleans, La. 70124 Vice-Director: Franklin Cassen....... W4WBF 925 North Trezevant St., Memphis, Tenn. 38108

### Great Lakes Division

DANA E. CARTWRIGHT ... W8UPB 2979 Observatory Ave., Clucinnati, Oilo 45208 Vice-Director: Charles C. Miller ... W8JSU 4872 Calvin Drive, Columbus, Ohlo 43227

### Hudson Division

# Midwest Division

# New England Division

# Northwestern Division

ROBERT B. THURSTON.........W7PGY 7700 31st Ave., N.E., Seattle, Wash, 98115 

### Pacific Division

HARRY M. ENGWICHT.....W6HC Vice-Director: Ronald G. Martin . . . . . . W6ZF 1573 Baywood Lane, Napa, Calif. 94558

# Roanoke Division

P. LANIER ANDERSON, JR......W4MWH 428 Maple Lane, Danville, Va. 24541 Vice-Director: Joseph F. Abernethy . . . . . W44 KC 764 Colonial Drive, Rock Hill, S.C. 29730

# Rocky Mountain Division

ce-Director: John H. Sampson, Jr. . . . . W7OCX 3618 Mount Ogden Drive, Ogden, Utah 84403

# Southeastern Division

# Southwestern Division

HOWARD F. SHEPHERD, JR...... W6QJW 127 South Citrus Avenue, Los Angeles, Calif. 90036 

# West Gulf Division



# 100 YEARS FOR ITU

In May, 1865, representatives of twenty European nations met in Paris to form the International Telegraph Union and come to agreement on rates, message form and procedures, technical standards and similar matters to facilitate the inter-country exchange

of communications by landwire.

The meeting was particularly significant as a milestone in international cooperation, for most previous councils of nations had been to settle disputes over boundaries or to end wars. Here the states met voluntarily, simply to expand the intercourse between their peoples. This, indeed, has been the theme as the original organization has grown to where it supervises the regulatory aspects of telephone, radio, and now space communications and radioastronomy. Under its more fitting name, the International Telecommunications Union this year commemorates the 100th anniversary of its founding.

Now with nearly 130 nations of the world as members, and a permanent staff of some hundreds at the Geneva headquarters, ITU tackles regulatory and technical problems in the rapidly expanding science of telecommunications. Major conferences are held every several years, to resolve the conflicting needs and desires of individual nations. A landlocked country, for example, has little or no need for marine channels, yet recognizes and agrees to their assignment to meet the requirements of others. A small nation, hardly equipped now to set up its own satellite communications system, still accepts allocation of substantial portions of the spectrum for such service, knowing it will eventually benefit all mankind. A new and developing country accedes (however begrudgingly) to wider amateur bands than its few amateurs can possibly fill, here again recognizing the importance of providing for the needs of others. After weeks and perhaps months of discussion, negotiation and compromise, the delegates sign agreements which regulate the world's telecommunication activities for the years immediately ensuing. Between major conferences, regional and specialized meetings are held which produce regulatory or technical agreements to keep pace with what is perhaps the globe's most dynamic science.

ITU exists because it is needed. Radio does not recognize geographical boundaries, and agreement on usage of most portions of the spectrum is essential to prevent chaos. ITU also exists because it works, because the desire of nations to promote international exchange of communications surpasses any chauvinistic feelings. And, ITU exists because it is progressive; indeed, a major point on the agenda for the Plenipotentiary Conference opening this month in Switzerland is a series of proposals for revamping its structure to fit more adequately the world's current needs for telecommunications regulatory implementation.

We salute the International Telecommunications Union on its one-hundredth anniversary. The span of its electrical communications regulatory activity is well indicated by the title of a centenary publication From Semaphore to Satellite. What commenced in Paris in 1865 now covers the globe; with mankind exploring the planets and planning even more distant journeys where communication is vital, who knows but that ITU may soon change its name again to reflect further expansion of its responsibilities in the universe?

# "4-TRACK" CALL SIGNS

In the thousands of comments received by ARRL directors and Hq. concerning Docket 15928, a common complaint has been over the FCC-proposed call sign changes. While incentives are provided in the way of frequency privileges, our members say, the proposed call sign setup acts to negate any desire to advance to a higher class. E.g., under the FCC proposal General Class W1LVQ would keep his call; but if he took and passed a First Class exam, he would become, depending on the date of original license, perhaps K1LQ or KA1VQ. And, for advancement to Extra, perhaps W1PK or WA1QT. For most amateurs the glamour of a two-letter call fades with the compulsory change which, as much as changing a name, causes a loss of all the identification built up in years of operating. As many put it, "If I have to change my call each time, I'll stay General and won't even try for a higher grade.'

The ARRL Board felt that the proper answer was a system which holds out current calls as the incentive for the highest grade license. Identifying prefixes, rather than wholly new calls as required in many cases under the FCC proposal, would be assigned to

indicate the class of license.

There are currently four prefixes in use on the U.S. mainland — W. K. WA, WB. These the Board proposes be used only for the Amateur Extra Class. The League also asks that an amateur's call sign suffix should not be arbitrarily changed. Putting these two principles together requires a "four track" system, one for each prefix now used.

One "track" of prefixes, from the lowest to the highest grade, for example might be WN (Novice), WT (Technician), WC (Conditional), WG (General, WF (First) and plain W (Extra). The suffix would remain the same during the licensee's progression. But three other tracks must also be provided in order to protect the WA, WB and K calls at the end of the incentive line. For the K series it might simply be, in the same order shown above, KN, KT, KC, KG, KF and K. For

W.1 and WB, other identifying prefixes for each class of license would have to be chosen. We deal here of course only with principles rather than specifics, and our examples are simply illustrative of what might be adopted.

Whether a new call sign arrangement is necessary at all, to assist monitoring activities, can be decided only by the Commission. If such a change is adjudged essential, the League offers the alternative system in lieu of the Commission's proposal, at least parts of which so many of us have found objectionable. The system is not as complex as it seems at first glance. More important, it protects the sanctity of suffix identification and avoids the wholesale changing of entire calls which the FCC proposal would inflict upon most amateurs progressing through the various license classes.

# COMING A.R.R.L. CONVENTIONS

September 4-5 — Maritime Province, Digby, Nova Scotia

October 1-3 — Ontario Province, Sudbury January 22-23, 1966 — Southeastern Di-

vision, Miami, Florida March 19-20, 1966 — Michigan State,

March 19-20, 1966 — Michigan State. Saginaw

April 22–24, 1966 — ARRL National, Boston, Massachusetts

May 28–29, 1966 — Roanoke Division, Natural Bridge, Virginia

May 27-29, 1966 — Southwestern Division, Anaheim, California

# ONTARIO PROVINCE CONVENTION

# Sudbury October 1-3

The 1965 Ontario Province ARRL Convention will be held Friday, Saturday and Sunday, October 1-3, at Cassio's Motor Hotel, Copper Cliff Road, Sudbury, Ontario. VE3SRS will be active to guide in mobiles on 3.765 Mc. Advance registration and a dance will take place Friday evening, followed by the Royal Order of the Wouff Hong initiation ceremony at 11:30 P.M.

Saturday activities get underway at 9 A.M. After the lunch break, the official "Welcome to Sudbury" ceremony will be held, followed by the ARRL Forum. Several technical sessions, meetings, exhibits and displays are planned. A tour of the big nickel mine and other activities have been planned especially for the ladies. The convention banquet Saturday evening will include entertainment and an address by ARRL Vice-President Alex Reid, VE2BE. A concluding "send-off" breakfast is scheduled for Sunday.

Registration will be \$6 per person, including the banquet. For advance registration or additional information, write the Sudbury and Distriet ARC, Box 1054, Sudbury, Ontario.

# OUR COVER

The impressive structure shown on the cover is Cornell University's radioastronomy antenna, the full story on page 24.

# Strays 3

The Headquarters is undertaking a survey of repeater station activity in the amateur radio service. From this will flow a listing in QNT of all such information compiled. We ask the licensee, trustee of each active repeater operation to send us full information on call sign, frequency channels used, mode of emission, power, and also as much additional information as possible on control systems, logging procedures, etc.

From this study may possibly come recommendations to the FCC for amendment of the amateur rules. Please also, therefore, submit your comment—either with the original basic data or soon thereafter—as to the adequacy of current regulations and how they might be expanded and improved to facilitate more extensive use of repeater service.

The first three articles in this issue deal with a subject that no sideband operator can afford to ignore — testing and adjusting the s.s.b. transmitter for the cleanest possible output. For filter-type transmitters, a two-tone oscillator is indispensable, and the pulsed-output feature of the one described here by W1YDS lets you check your transmitter at maximum peakenvelope power without exceeding its d.c. rating. The immediately-following contributions by W1KLK and W1DX tell you how to interpret the oscilloscope patterns that the pulsed oscillator gives you.

Read, build—and keep your signal sharp!

To has been pointed out that the pulsed twotone testing of a linear amplifier allows any amplifier to "loaf" along at low average input while being driven to maximum p.e.p. input. The two-tone test pattern is most easily obtained as the double-sideband output from a balanced modulator and a single audio tone. However, nowadays most sideband rigs use a filter to generate the single-sideband signal, and so two similar-amplitude audio tones must be fed to the s.s.b. generator if a two-tone test pattern is to be obtained.

Used with an oscilloscope and a dummy load, the generator described here can be used to make most of the necessary checks on a sideband transmitter or amplifier. With a single audio tone the sideband and carrier suppression can be checked, while the two-tone test, steady or

pulse arriving at the base of  $Q_8$ , the gate transistor conducts heavily and effectively short-circuits  $R_7$ . A positive pulse from the multivibrator cuts off  $Q_8$  and the two-tone signal appears in the output.

### Construction

The two-tone generator is housed in a  $5 \times 6 \times 9$ -inch utilitycabinet. Battery holders and the two inductors,  $L_1$  and  $L_2$ , are mounted on the base of the cabinet, and the jacks and mode switch  $S_2$  are mounted on the top. The frequency selector switch and the four potentiometers are mounted on the front panel. All of the remaining components are mounted on a  $7.34 \times 41.36$ -inch sheet of prepunched terminal board (Vector 850.24EP) with push-in terminals (Vector T-28). Six 1-inch 6-32 threaded spacers

# A Pulsed Two-Tone Test Oscillator

# Transistors in a Test Generator for Linear Amplifiers

BY WALTER LANGE,\* WIYDS

pulsed, gives a visual check on the flat-topping level and the linearity of an amplifier.

To be useful, a two-tone test generator must produce signals of low harmonic content. If it doesn't, the harmonics make a 3-, 4- or 5-tone generator out of it, depending upon the number of harmonics that fall within the pass band of the filter. A number of different transistor-oscillator circuits were tried, but we ended up with Colpitts LC oscillators as giving the best waveforms.

The final circuit is shown in Fig. 1. Each audio oscillator is followed by an emitter follower, to minimize reaction. Control  $R_1$  is included to permit adjusting the 1800-cycle amplitude to match that of the 800-cycle signal. The matched signals are fed to  $Q_5$ , where the setting of an output-level control,  $R_2$ , determines the signal that reaches the output-jack or, when pulsing is used, the gate transistor,  $Q_8$ .

An astable (free-running) multivibrator circuit furnishes the gating pulse. The output approximates a square wave, and the repetition rate can be varied between about 50 and 170 p.p.s. The duty cycle or on-off ratio can be controlled by the setting of  $R_3$ ; this also has an effect on the pulse rate, and  $R_4$  is included as a vernier control of the pulse rate and duty cycle, as explained later.

 $Q_8$  is a forward-biased shunt gate. The twotone signal is developed across  $R_7$  and  $R_8$  in series, and the fraction across  $R_7$  is coupled to the output jacks. However, with no multivibrator

\* ARRL Technical Department.

hold the terminal board behind the front panel. The parts arrangement on the board is not critical, but for simplicity in this version the parts layout more or less resembles the circuit diagram.

# Testing

When the unit has been constructed and the wiring checked, install the four flashlight batteries in their holders. Connect a length of shielded cable between either  $J_2$  or  $J_3$  and the vertical input terminals of an oscilloscope. With  $S_2$  in the unpulsed position, turn  $S_1$  to the "800" point. Adjust  $R_2$  for maximum output (at least 0.15 volt peak-to-peak). Switch  $S_1$  to "1800" and advance  $R_1$  for maximum gain (about 0.3 volt peak-to-peak). In both cases the scope should show good quality sine waves of negligible distortion.


Adjust the 1800-cycle signal level to the same amplitude as that of the 800-cycle signal. Switching  $S_1$  to "2 tone" should produce a complex waveform of about 0.3 volt peak-to-peak. Turn  $S_2$  to the pulsed position.  $R_3$  and  $R_4$  will vary the "on" time of the pulse from about 40 to 60 per cent.

### Using the Test Generator

Connect a length of shielded cable between the test oscillator and a sideband exciter. Attach a "T" connector to the transmitter and run a coaxial cable between the dummy load or the Telematch<sup>2</sup>. Connect a suitable tuned circuit to the vertical deflection plates of the scope, and

 $<sup>^{1}</sup>$  Goodman, "Linear Amplitiers and Power Ratings",  $QST, \, {\rm August}, \, 1957.$ 

<sup>&</sup>lt;sup>2</sup> Goodman and Lange, "The Telematch," QST, February, 1965.



Front view of the two-tone test oscillator. The generator is completely self-contained. Battery drain is only 4 ma.

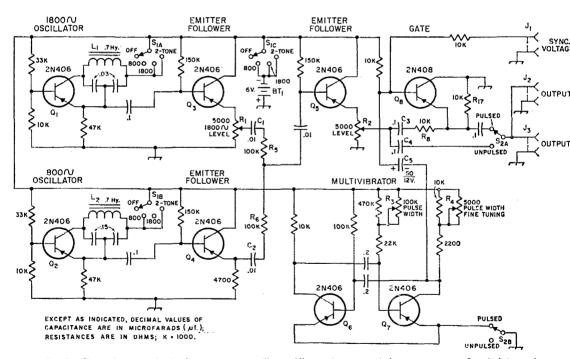


Fig. 1—Circuit diagram of pulsed two-tone test oscillator. All capacitors are tubular paper except C₅, which is a subminiature electrolytic, Resistors are ½ watt, ± 10 per cent.

BT<sub>1</sub>—Four 1.5-volt flashlight batteries (size D) in series.

J<sub>1</sub>, J<sub>2</sub>, J<sub>3</sub>—Phono jacks.


L<sub>1</sub>, J<sub>2</sub>, D<sub>3</sub>—Phono jacks.

L<sub>1</sub>, L<sub>2</sub>—0.7-henry 290-ma, filter choke (Knight 64 G 703). R<sub>1</sub>, R<sub>2</sub>, R<sub>4</sub>—5000-ohm control, linear taper.

Ra-100,000-ohm control, linear taper.

S<sub>1</sub>—Rotary switch, 3-pole 4-position, shorting type (Mallory 3134J).

S2-D.p.d.t. toggle switch.



Interior view of the test oscillator. Parts are arranged on the terminal board in a manner similar to the schematic diagram. The oscillator circuitry is on the right with the three emitter followers towards the center. Multivibrator components are located on the lower left corner of the board with the gate parts just above them.

The two double battery holders are Keystone type 176.

link couple this circuit to the open connection on the "T" connector.

Switch the test generator to the 800-cycle unpulsed position. Adjust  $R_2$  and/or the exciter audio gain control for a good size scope pattern, being careful not to overdrive the amplifiers or exceed their ratings. Peak the scope tuned circuit. The desired pattern is a simple rectangle, whose top and bottom edges are as straight as possible (without saturation in an amplifier). Any ripple on the top or bottom indicates insufficient carrier and/or sideband suppression and should be minimized before proceeding. (If the 800-cycle signal has too high second- and third-harmonic components, or if distortion is taking place in the audio section of the sideband exciter, ripple will also appear on the pattern.)

Turn  $S_1$  to "1800" and recheck for ripple. The top and bottom edges of the pattern should be straight lines.

Once the suppression has been checked, a twotone pattern may be used for checking the linearity of the system. Adjust the 1800-cycle signal level with  $R_1$  to the same amplitude as the 800cycle tone. If the amplifier is being run conservatively, it can be operated with the steady twotone test signal right up to the flat-topping level. As explained in the Radio Amateur's Handbook and Single Sideband for the Radio Amateur, the things to avoid are flat-topping and non-linear crossovers. Another pattern that is somewhat common but not discussed in the publications mentioned above is something that, at relatively slow sweep speeds, gives the appearance of low-frequency ripple riding across the top and bottom of the two-tone pattern. The several possible causes include 60- or 120-cycle hum modulation, non linearity in the audio stages, insufficient carrier suppression and insufficient sideband suppression. In other words, the spectrum of the signal includes more than the two frequency components that it should have.

Amplifiers that would be crowded a bit by the steady two-tone test should be checked by the pulse method. Switch the oscilloscope to external sync and connect a length of shielded cable between  $J_1$  and the external sync terminal of the scope. Synchronize the scope sweep to the pulse repetition frequency so that one or two pulses are displayed. The pulse envelopes will stand still, but in all likelihood the two-tone pattern will be "walking through" the pulses. Careful adjustment of  $R_4$  will halt or greatly slow down this

(Continued on page 160)

# Testing A Sideband Transmitter

# A Primer of Simple Tests and Adjustments

BY DOUGLAS A. BLAKESLEE\*, WIKLK

TANY amateurs are still afraid to "lift the lid" on their sideband transmitters. - Granted, a sideband rig is the most complex piece of equipment in most ham shacks, but that is no reason why a hands-off attitude should be so dominant. A large number of amateurs just do not take the time to become familiar with sideband techniques. With a small investment in test equipment and a little practice, any amateur can keep his transmitter in top condition.

Even if your transmitter never blows up, component aging, tube changes and the difference in temperature in your shack between Winter and Summer will affect the performance of balanced modulators and phase-shift networks. These circuits will require readjustment from time to time. And, too, even a perfect transmitter can be operated in such a way that it sounds horrible. The damage has been done if you wait until others on the band (or the FCC) inform you that something is wrong with your transmitter.

# Test Equipment

To observe the rapidly-changing levels in a sideband transmitter an oscilloscope is absolutely necessary. No meter can keep up with the dynamic variations encountered with the human voice. There are monitor scopes sold that will fill the bill completely, or any shop-type scope which has an internal horizontal sweep generator and external vertical deflection-plate connections may be used with the tuning unit to be described.

\* Editor, Technical Departments.

Several inexpensive scope kits are also available. An audio generator is the other piece of test equipment required. The standard sort of audio generator will do; one often can be borrowed from local RTTYers or high-fi buffs, or a simple audio generator may be constructed to give a selection of frequencies. The generator should have good sine-wave output and low distortion. A two-tone

generator makes testing even easier. The unit described by W1YDS<sup>2</sup> is perfect for any of the tests to be described.

For the service-type oscilloscope an r.f. pick up unit is used to sample the output of the transmitter, and a tuned circuit builds up the r.f. voltage to provide adequate vertical deflection for the scope. See Figs. 1 and 2. The pick up unit is constructed in a  $4 \times 2\frac{1}{2} \times 2\frac{1}{2}$ -inch Minibox. The tuning unit has link-coupled input; each link is made by winding two turns of hook up wire around the center of the coil and cementing it down. Solder lugs are used on the ends of the leads from the Miniductor coil and link to facilitate coil changing. The shaft of the variable capacitor must be insulated from ground. In the unit in the photograph, the capacitor is mounted on a 34-inch stand-off insulator, as is the terminal strip. The chassis of the tuning unit is made from a 4 × 8-inch piece of aluminum sheet stock, although a wooden block would do just as well, as you would not need to use the stand off insulators.

2 See the article by Walter Lange elsewhere in this issue.

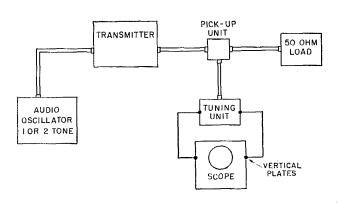


Fig. 1-A typical test setup for a sideband transmitter.

Baxter, "A Transistor Audio Oscillator," OST, February, 1965.

Only a small amount of energy is used by the tuning unit, so the pickup unit may be left in the transmitter output line for on-the-air monitoring.


A typical test setup is shown in Fig. 1. All testing should be done with a dummy load, for two-tone tests can make a horrible noise on the air. The audio or two-tone generator is connected to the microphone jack of the transmitter, except when a mike is used for speech patterns. The generator should be adjusted so that its output is about at the level of the microphone you normally use. Gain adjustments should be done at the transmitter with the mike gain control. The pickup unit is inserted between the transmitter and dummy load, and the tuning unit should be placed so short connections can be made to the scope. Don't forget to ground the scope to the tuning unit. A length of RC-58/U or RC-59/U is used to connect the tuning unit to the pick-up unit.

The transmitter to be tested should be tuned up in the c.w. position, or in the sideband position with a single audio tone injected, for normal input. Then adjust the tuning unit to give about half-scale deflection on the scope face, and turn on the horizontal sweep generator in the oscilloscope. Then you are ready to start testing!

# Speech Patterns

Speech patterns offer rather a poor way of telling what is going on in the sideband transmitter because they come and go so fast. Yet with a little experience one can learn to recognize signs of transmitted carrier and flattening. These are useful later in monitoring on-the-air operation with a scope.

Connect a microphone to the transmitter, set the oscilloscope sweep for about 30 c.p.s. and say a few words. The number "five" will produce a "Christmas tree" pattern similar to Fig. 3A. Each different word will produce a different pattern, which is one of the reasons why speech patterns are so hard to interpret. The important thing here is to observe the peaks to see if they are sharp, as in Fig. 3A. Fig. 3B is the number "five" again but this time the mike gain is set way too high; the final stage is being overdriven resulting in clipping of the voice peaks as the final tube reaches plate-current saturation. Underloading the final stage will produce the same result. Operating a transmitter this way will produce a lot of splatter, making you unpopular with your neighbors on the band. Usually, reducing the gain control a little will remove all signs of flattening. Try different settings of the gain



The variable capacitor is used to adjust the vertical deflection on the scope. The tuning unit should be mounted near the oscilloscope so short leads to the deflection plates may be used. An extra lead is provided to ground the tuning unit to the scope.

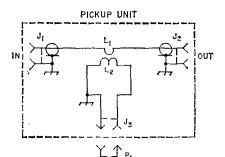
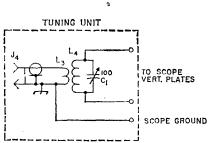


Fig. 2 — R.f. sampling and tuning units to provide deflection voltage for the vertical plates of an oscilloscope.



C<sub>1</sub>—100-pf. variable (Hammarlund HF-100). J<sub>1</sub>, J<sub>2</sub>—Coaxial receptacle, chassis-mounting. J<sub>3</sub>, J<sub>4</sub>—Phono connector

L<sub>1</sub>—1 turn No. 14, 1-inch diameter, supported by soldering its leads to the coax receptacles.

 $L_2$ —2 turns insulated hook up wire, placed with one turn either side of  $L_1$ .

£3—2 turns of insulated hook up wire wound around the

control until you can tell a correct pattern from one showing clipping.

If, when the mike gain is reduced to zero, the scope pattern shows you still have some output, you may be transmitting carrier. Adjustment of the balanced modulator, which is covered later, will be necessary.

### Two-Tone Tests

A sideband transmitter should be a linear device from mike jack to output connector — for each audio frequency put in you should get out an r.f. frequency, with no distortion of the waveform. The basis of a two-tone test is that you inject two audio signals, from which you should get out only two r.f. signals. No tube is ever perfectly linear, so some mixing of the two tones will occur, but all of the new signals produced should be so weak in comparison with the main output of the transmitter that you cannot detect their presence in a scope pattern. What you will see is the pattern of two sine-wave signals as they add and subtract, forming peaks and valleys.

A two-tone test's main advantage is that it will produce a stationary pattern that may be examined for defects. It is not easy to tell with your eye exactly what is a pure sine wave on a scope. Complex patterns are even more difficult, so it is a good idea to draw the correct pattern carefully on a piece of tracing paper, which then may be placed over the actual pattern on the scope face for comparison. Remember that this test will show major defects in the transmitter only.

center of  $L_4$  and cemented in place.

L4-3.5 Mc.: 45 turns No. 24, 11/4-inch diam., 32 turns/inch (B&W Miniductor 3020).

7 Mc.: 22 turns No. 20, 1-inch diam., 16 turns/inch (B&W Miniductor 3015).

14-21 Mc.: 9 turns No. 20, 1-inch diam., 16 turns/inch (B&W Miniductor 3015).

P1, P2-Phono plug.

To make the test, apply the output of the two-tone generator to the mike jack, set the 'scope sweep for about 200 c.p.s., and check the pattern to see that both tones are of equal level. If they are not equal level, the valleys of the waveform will not meet at a single point on the zero line. Fig. 4A shows the correct pattern; note that the crossover is in the form of an X. Another way to obtain a two-tone test signal is to use a single audio tone and unbalance the carrier to the point where it forms the pattern shown in Fig. 4A.

Examine closely Fig. 4A—this is the correct pattern. Note the clean rounded peaks and straight sides of the envelopes, and again how an X is formed at the crossover. Fig. 2B shows mild flattening of the peaks, and 4C severe flattening. The cause is the same: an amplifier stage being overdriven or underloaded. Cutting the drive level or increasing the loading should result in the Fig. 4A pattern.

Incorrect bias adjustment can also cause a stage to be nonlinear. This defect will show up as rounding of the crossover points as in Fig. 4D. The manufacturer's instruction manual should be consulted for the proper bias value and the location of the bias control. This control should be adjusted for the proper operating bias. Incorrect bias will also show up as high or low values of resting plate current. If a correct resting current and pattern cannot be obtained the tube may be bad and should be replaced.

Fig. 4E indicates what happens when an external two-tone generator is used and carrier

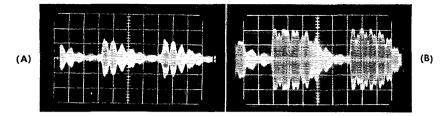


Fig. 3—(A) Speech pattern of a correctly adjusted sideband transmitter. (B) The same transmitter with excessive drive causing peak clipping in the final amplifier.

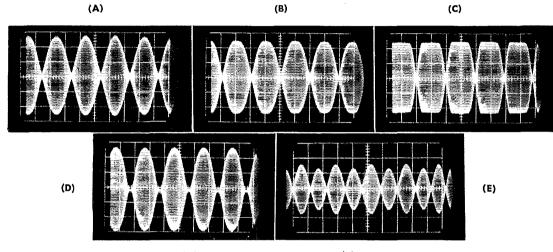


Fig. 4—Sideband two-tone test patterns: (A) a correctly adjusted transmitter, (B) mild peak clipping and (C) severe peak clipping caused by excessive drive or underloading of the amplifier, (D) incorrect amplifier bias causing rounding of the crossover points, (E) pattern with modulation caused by carrier leak-through.

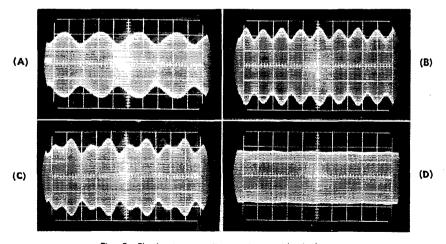


Fig. 5—Phasing-type exciter patterns with single-tone input and constant oscilloscope sweep frequency: (A) carrier leak-through, (B) insufficient unwanted-sideband suppression, (C) both carrier leak-through and unwanted sideband, (D) correct pattern for single-tone input.

leak-through is also present. The carrier causes the peaks of the two-tone pattern to have different heights. If this happens, you should first null out the carrier, then go back to the two-tone testing.

### Carrier Balance

For carrier balance adjustments only one tone is used. The pesky carrier shows up as a sine-wave modulation, similar to what you may have seen in a.m. The carrier-balance control(s) should be adjusted until the sine-wave modulation disappears. Fig. 5A shows the single-tone test with sine-wave modulation caused by a partially suppressed carrier, and Fig. 5D shows the pattern after the carrier has been balanced but.

The location of the carrier-balance controls may be found in the instruction manual if they are not located on the front panel. Phasing rigs usually have two controls, while the filter types have one control and a variable capacitor. In either case the action of these adjustments is somewhat interlocking. The first should be adjusted, then the second, repeating in turn until the carrier is nulled out.

Carrier balance may also be adjusted with the aid of a communications receiver if it has an S meter. The receiver should be coupled to the transmitter so you have a strong, S9 signal. Then adjust the balanced modulator as Before for the least amount of indicated signal on the S meter. During this test the mike gain should be reduced to zero, so no modulation appears on the carrier.

# The Phasing Exciter

With a single-tone input, the phasing-type exciter owner may find he has a pattern resembling Fig. 5C. This pattern is formed when you have carrier leak-through and also the unwanted sideband is only partially suppressed. The unwanted sideband, like the carrier, shows up as sine-wave modulation, but at twice the frequency. For a scope sweep of about 400 c.p.s. Fig. 5A

shows carrier unbalance, Fig. 5B insufficient unwanted-sideband suppression, and Fig. 5C is a combination of the two.

If you need to realign a phasing-type exciter, read carefully the manufacturer's instructions. Different models will require different procedures, so we shall only go over the high points.

Use a single-tone test, and null out the carrier. Carrier balance should be checked again during the alignment of the phasing generator, for it will upset your pattern if any carrier creeps in.

The phasing generator will have audio balance and r.f. phasing adjustments, which may number two, three or four. Injecting a single tone, these controls are manipulated until the unwanted sideband is suppressed, as indicated by the disappearance of ripple from the scope pattern. You should achieve a pattern like Fig. 5D. Then the transmitter should be switched to the other sideband and checked again for suppression of the unwanted. No doubt you will see some sign that in this position you do not have complete suppression of the unwanted sideband. This is probably due to the stray effects in the sideband switching. Thus you must reach a compromise in the setting of the audio balance and r.f. phase that gives good suppression of the unwanted when the transmitter is operated on either sideband. If you have achieved a pattern like Fig. 5D you have carrier and unwanted-sideband suppression of 35 to 40 db. This is about the limit of suppression you can see on an oscilloscope.

If your transmitter has passed all the above tests, you can be sure it is working well. Further tests that will show the small distortion that you cannot see on a scope will require much more advanced techniques, and are beyond the scope of this article.<sup>3</sup> In most cases, anything that does not show up in these tests will never be noticed on the air.

<sup>3</sup> For more information see Single Sideband Principles and Circuits, Pappenfus, Bruene, and Schoenike, McGraw-Hill, Inc., 1964.

# Pulsed Signals Through S.S.B. Transmitters

Anyone who builds Walt Lange's pulsed two-tone test generator <sup>1</sup> is going to see some unusual pictures on his scope, and they can stand a little explaining. For example, sending bursts of 800- and 1800-cycle audio through a phasing-type s.s.b. exciter results in patterns as shown in Fig. 1. Here the sweep has been synchronized with the pulse rate, so that the pulses "stand still." It will be found that the two-tone test pattern "walks through" these pulses, since the pulse rate is not usually an exact sub-multiple

of 1000 cycles (the difference between 800 and 1800). The speed of the pattern's walk through the pulse can be controlled by changing the pulse rate and, while the pattern may stand still momentarily, it is not likely to be motionless for more than a few seconds. When testing a linear amplifier, it is the center of the pattern in the burst that is observed, as in the steady two-tone test pattern. However, it is the beginning and ending of the bursts that we found interesting.

Note that the left-hand edge (start of pulse) of Fig. 1 shows a large, sharp spike, of amplitude almost double that of the normal pattern. As the

Lange, "A Pulsed Two-Tone Test Oscillator," eisewhere in this issue.

1000-cycle pattern walks through the pulse, this spike grows larger and smaller. A similar but smaller spike is generated when the pulse is turned off, and some tailing off or "ringing" can be observed. (If the pulse envelope were a perfect rectangle, the spikes would theoretically be of infinite amplitude. The audio phasing network in the exciter was protected by a low-pass filter that "softened" the pulse.) The spikes are the result of trying to transmit too many different frequency components by s.s.b.; at the instant when all of the components are in phase, the instantaneous amplitude must equal their absolute sum. If such an r.f. signal were to be amplified in a subsequent *linear* amplifier (no clipping allowed), the presence of the spike would place a severe restriction on the amplification of the main body of the signal. There is little energy in the spike, but to clip it, to bring up the level of the main body, would be a distortion of the signal.

Feeding the pulsed two-tone test signal to a filter-type s.s.b. generator gave the envelope of Fig. 2. Here the restricted bandwidth of the filter prevents the spike components from passing through, and as a consequence the start and finish of the pulse are different than they were when the phasing exciter was used.

Readers with long memories may recall that the first article on pulse testing of linear amplifiers 2 showed sketches of envelope pictures, and the pulsed signals showed no spikes or distortion at the beginning and end of the pulses. There was a very good reason. In the earlier venture the two-tone test signal was obtained directly from the output of a balanced modulator with a single audio tone applied. The resultant r.f. signal, a pulsed two-tone test signal as far as the amplifier was concerned, was a double-sideband signal when it was generated. Double-sideband signals, with or without carrier, can be pulsed in the audio circuits before the modulation process, and there will be no spikes on the resultant r.f. signal.

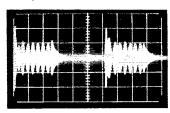


Fig. 1—Pulsed two-tone test pattern obtained with a phasing-type s.s.b. exciter. Note the large spike on the leading edge of the pulse and the lesser one on the trailing edge.

This is easy to see in the case of an a.m. signal (d.s.b. with carrier), because the r.f. envelope of an a.m. signal is identical to the audio signal used for modulation.

(C.w. or A1 transmission is a double-sideband modulation process. When the r.f. is turned on or off too fast, key clicks are produced equally above and below the carrier frequency. An oscilloscope picture of such a signal never shows an instantaneous value greater than the key-down value, except when the power-supply regulation is poor, and this has nothing to do with the subject under discussion.)

In the case of the d.s.b. suppressed-carrier signal there is no obvious direct relationship between the envelope and the modulating signal, but the amplitude of the r.f. envelope is always proportional to the amplitude of the modulating signal.

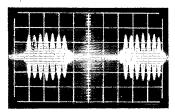


Fig. 2—Pulsed two-tone test pattern obtained with a filter-type s.s.b. exciter.

An s.s.b. signal insists on being different. And this is why only a small amount of audio clipping can be done in an s.s.b. rig before any advantage is lost. As clipping becomes appreciable and the audio acquires additional higher frequencies, one of two things must happen. In a phasing rig spikes will appear if the additional higher audio frequencies can generate an s.s.b. signal. (The case where they can't is where they are much too high for the audio phase-shift network or where they are completely rejected by a protecting audio filter.) The spikes restrict the power output of a linear amplifier. In a filter rig the same thing happens if the bandwidth is great enough to pass the high-frequency components. If the bandwidth is less (ours was 2.1 kc.) the filter rejects the high-frequency components, the effect of clipping is lost, and one ends up back where he started.

With narrow-band filters, advantageous clipping can be accomplished at r.f. after the generation of the s.s.b. signal, but the signal must then be reprocessed by passing it through a second filter.<sup>3</sup> — W1DX.

# Strays


Lee Head, W9TTK, sent us a story he clipped from the Trans-Communicator. The article is about Private Roger G. Morse who is the 21-year old great-great-grandnephew of the famous Samuel Morse. Private Morse, a National Guardsman from Sacramento, California, is serving his six-month active duty stint with the Army and is attending the radio operator's course at For Ord, California. Quite a change in the state of the art since the elder Morse demonstrated his invention back in 1844!

W3ACE, who has been U.S. Ambassador to Lebanon and has operated as OD5AX, is now Ambassador to Iran, and has already received the call EP8AM.

 $<sup>^{2}</sup>$  Goodman, "Linear Amplifiers and Power Ratings,"  $QST, \, {\rm August}, \, 1957.$ 

<sup>&</sup>lt;sup>3</sup> Squires and Clegg, "Speech Clipping for Single Sideband," QST, July, 1964.

# Weather-Resistant Construction for a Popular Antenna



This photo shows how well KØJTP's mechanical design bears up under a half-inch coating of ice!

# Quadwrangle

BY HAROLD W. MORGAN, M.D.,\* KØJTP

The cubical quad is a fine antenna. The electrical design is simple and has become more or less standardized: therefore, it will not be reviewed here. A satisfactory mechanical system is something else, however, and many articles have been written describing constructional designs aimed at improving the weathering ability of the structure.

The quad in present use at KOJTP is the latest in a series of four built by the author. It is 45 feet in the air, mounted on a TV-type tower guyed at the 38-foot level with wires broken by insulators at 5-foot intervals. The wind has a two-mile sweep across a lake to the north and west, and about a half-mile sweep to the east and south. This quad has withstood winds up to an official 92 m.p.h., a near miss by a tornado, and four winters of ice storms. Therefore other home-brew constructors may be interested in some of the details.

<sup>\* 104</sup> Medical Arts Center, Mason City, Iowa.

<sup>1</sup> The A.R.R.L. Antenna Book.

Orr, All About Cubical Quads, Radio Publications, Wilton, Conn.

If you've been having trouble keeping your quad antenna up in stormy weather, some of the constructional features described here may be your solution.

# Spreaders

I used bamboo spreaders for my first quad. These lasted only one winter, in spite of a Fiberglas coating. In the second model, alternate 5-foot sections of electrical conduit and Fiberglas-coated wood were used. This technique fared little better. In the last two quads to be constructed, I have used 10-foot lengths of 1-inch steel electrical conduit, tipped with Fiberglas-coated wood-dowel extenders.

# Spreader Mounting

The boom is an 8½-foot length of standard 1½-inch steel pipe, threaded at both ends. (This pipe has an o.d. of 1.9 inches.) The spreaders are mounted at the ends of the boom by means of 5-way rail fittings. Referring to the sketch of Fig. 1, these fittings have a threaded center hole, and four threaded radial holes, all for standard 1½-inch pipe. These fittings are items used in the assembly of pipe fences and scaffolding, and are usually obtainable in various sizes from plumbing establishments.

Since the radial holes are, of course, too large for the 1-inch conduit spreaders, the holes are fitted with 1½-to-¾-inch reducing nipples into which 6-inch lengths of standard ¾-inch steel pipe are threaded. This pipe has an o.d. of 1.05 inches, while the i.d. of 1-inch conduit is 1.049 inches. Depending on tolerances, it may be necessary to turn, or emery, the pipe down slightly so that the conduit will slide easily over the pipe stubs. Bolts or cotter pins should be used to fasten the conduit, close to the end of the dowel, to allow condensed moisture to

Each spreader is braced against the boom with a 5-foot length of I-inch conduit. The ends of the conduit braces are flattened. One end is drilled for a 14-inch bolt for attachment to the boom. The other end is terminated with a hose clamp which passes around the spreader. This end can then be slipped back and forth along the spreader, after the other end has been bolted to the boom, until the spreader is securely braced. I adjusted mine to produce a slightly "dished" effect toward the outside.

drain from the lower spreaders and thus

discourage rotting of the dowel.

Fig. 1—This sketch shows details of the spreader mounting assembly.

# Element Mounting

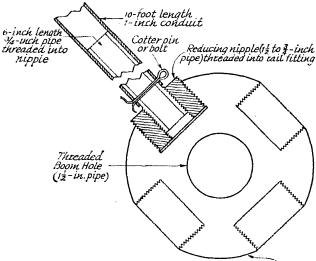
Adjustable standoff insulators for the wire elements were made from 1-inch Plexiglas sheet, as shown in Fig. 2. These insulators are held in place by hose clamps on the spreaders. The element wires can be easily positioned and brought to proper tension by sliding the clamps along the spreaders.

# Rotating System

The rotator motor is mounted at the base of the tower, and the antenna is driven through a shaft made of sections of standard 114-inch steel pipe. This pipe has an o.d. of 1.66 inches, and an i.d. of 1.38 inches. In joining the sections of pipe, the ends of the sections are threaded for standard 14-inch pipe couplings. After the coupling has been threaded onto the end of one section and tightened securely with pipe wrenches, a 136-foot length of 1-inch pipe is inserted half-way into the section, and two bolt holes at right angles are drilled through both pipes. After these bolts have been fastened in place, the second drive-shaft section is threaded into the coupling, and similar bolt holes drilled in the second section.

Fig. 3 shows the details of the drive-shaft bearing at the top of the tower. A  $4 \times 5 \times 10$ -inch block of oak is bolted to the tower mounting plate. A ball or roller thrust bearing that will pass the  $1\frac{1}{4}$ -inch pipe with a reasonably close fit is countersunk in the block. I used a main-shaft bearing from an automobile transmission.

The 1½-inch drive shaft passes through the bearing, and then threads into an inverted floor flange for 1½-inch pipe. The flange, which rests on the rotor of the bearing, bears the weight of the drive shaft and the antenna, thus relieving the driving mechanism of any weight. As a protection against the weather, the top of the block



RAIL FITTING WITH FIVE THREADED HOLES FOR 12-INCH PIPE

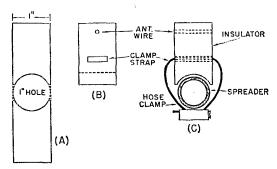


Fig. 2—Sketch showing details of the adjustable element insulators. Two insulators are made by drilling a 1-inch hole in a sheet of 1-inch Plexiglas, and then slicing out a strip 1 inch wide, as shown at A. B indicates the holes for the antenna wire and pipe-clamp strap. C shows how the insulator is attached to the spreader.

is covered with a sheet of lead having a clearance hole at the center for the flange.

### Boom Support

The boom is supported by the yoke shown in one of the photographs. This yoke consists of a vertical stem of standard 1-inch steel pipe (o.d. 1.315 inches) topped with a horizontal 20-inch length of 2-inch angle iron. The boom rests in the V of this angle stock, where it is secured by hose clamps and U radiator clamps. The boom support is braced against the stem by two diagonal lengths of 2-inch angle iron. The members of the yoke are welded together.

The 1-inch pipe stem slides inside the 1¼-inch driving shaft, where it is fastened with two bolts at right angles, as shown. A hole for the coax line is drilled near the top end of the 1-inch pipe, and another is drilled in the boom just beyond the end of the supporting angle on the side which will support the driven elements. As the photo shows, I did all of the foregoing operations, (including attachment of the top section of the drive shaft) before mounting the top section of the tower in place.

When the rotating mechanism was first tried out, it was found that some "whip" developed in the long length of driving pipe. This was corrected by the use of one or two intermediate "bearings" made by looping heavy wire around the pipe and fastening the ends of the loops to the legs of the tower to keep the pipe central in the tower.


The antenna can be rotated by any standard heavy-duty rotator. I use a ½-h.p. reversible motor with a gear box that reduces the shaft speed to 25 r.p.m. This drives a right-angle gear box having a reduction ratio of 25 to 1. This gearing-down eliminates the need for a braking system. My right-angle drive was a junkyard item, but gears from the bottom of an old washing machine will work.

## Feeding the Driven Elements

The three driven elements are fed with a single line of RG-8/U, but through separate gamma

matching sections. One end of the line is fed from the hole in the stem of the yoke down through the driving-shaft pipe. It emerges from another hole near the bottom end of the drive shaft where a generous loop is formed (to allow for 360-degree rotation of the pipe) before continuing on into the station. Limit switches should be used, of course, to limit rotation to 360 degrees.

The other end of the coax is fed into the hole in the boom. After emerging from the end of the boom, the line drops down to the feed point of the 15-meter driven element. In the past, the feed-line connections to the antenna elements have been the weakest point in the construction, and every effort was made in this model to avoid broken connections from vibration in the wind. A length of nylon rope, and a strip of 15-inch wood were dropped from the end of the boom, in



This view shows the wood strip to which the feed line, feed points of the driven elements, and the flowerpots containing the gamma capacitors are bonded.

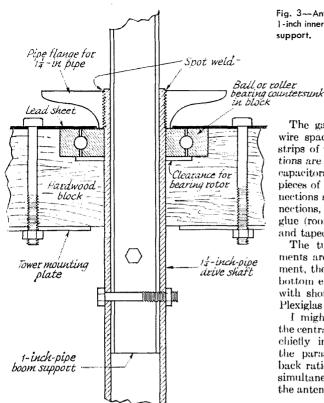


Fig. 3—Antenna drive-shaft and bearing assembly. The 1-inch inner pipe is the lower end of the stem of the boom support.


The gamma sections are lengths of antenna wire spaced from the driven-element wires by strips of Plexiglas. The inner ends of these sections are connected to the stators of the gamma capacitors. I bridged all connections with short pieces of flexible wire, in case the solid-wire connections should break. After completing all connections, the flowerpots were sealed with epoxy glue (roofing compound might also be suitable), and taped securely to the wood strip and rope.

The tuning-stub wires of the parasitic elements are spaced by plastic rods. After adjustment, they were folded back into loops, and the bottom ends were tied to the element insulators with short lengths of nylon rope treated with Plexiglas compound.

I might mention that, since I am located in the central part of the country, and am interested chiefly in coast-to-coast rag-chewing, I tuned the parasitic elements for minimum front-to-back ratio. Thus I am able to work both coasts simultaneously in a three-way without turning the antenna.

parallel with the coax line, to the 20-meter feed point, and all three were bonded securely together with waterproof plastic tape and a coating of liquid Fiberglas.

The center points of the lower strands of the three driven elements were connected together with a vertical piece of antenna wire. The outer conductor of the coax line was soldered to this wire at the point where it is connected to the 15-meter element. The gamma capacitors were mounted on disks of 14-inch Plexiglas turned down to fit the open ends of small plastic flower-pots. Another vertical piece of antenna wire connects the rotors of these capacitors together, and the inner conductor of the coax line is soldered to this wire.




Top section of the tower before mounting, with the bearing, antenna yoke and top section of the drive shaft in place.

# Strays 🐒

WB2GXL sent in this item he found in the catalog of an electronics concern: "Heath-Day-strom 117V AC Model 5 Watt Kit CB Transceiver. Uses 100 cps. mechanical crossover coaxial horn."

The Scarborough ARC (Canada) will be operating from the Canadian National Exhibition this year from August 20 to September 6 on 80 c.w., 75 phone, 40 c.w. and 2 meters. The call used will be VE3WE/3 and special QSL cards will be sent to those contacting the station.

The Amateur Radio Club of Florida has published a Florida Ham Directory. It contains 743 pages and includes listings arranged alphabetically by call with the city and county also given, and alphabetically by name. There is also an awards section, listing of Flora nets, phonetics, s.w.r. chart and a GMT conversion chart. Price of the directory is \$3.00. It may be obtained from the Amateur Radio Club of Florida, Box 7326 Euclid Station, St. Petersburg, Fla., 33704.



# The Moon and Back on 432 Mc.

BY DOUG DE MAW, \* WICER

THE natives in Puerto Rico call it "El Rahdahr", but the proper name for the planetary radar installation hidden in the tropical foliage and mountains of Arecibo is: Cornell's Arecibo Ionospheric Observatory. Staffed by a group of dedicated scientists and engineers, El Radar is beyond a doubt the electronic stepping-off place to outer space. Although this author has visited a number of scientific installations throughout the Americas, the site at Arecibo ranks as the most awe-inspiring of them all. In the writer's opinion, Cornell's Arecibo observatory is the electronic parallel to California's Mount Palomar Observatory. Needless to say, the latter is a masterful example of optical and mechanical engineering. The Arccibo site is a tribute to radio astronomy and to the men who conceived the mechanics behind this way-station to scientific progress.

# About the Site


The giant 1000-foot diameter reflector, the antenna superstructure, and the laboratory, are nestled between a group of mountains that appear to be about 2000 feet high. A distance of 12 miles separates Arecibo from the observatory site and it is necessary to travel over a narrow, winding, mountain road which is fringed by native dwellings and dense tropical vegetation to reach the installation.

The reflector is situated somewhat below the level of the laboratory and toward the front of building. As one looks down into the reflector,

\* Assistant Technical Editor.

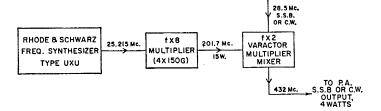
trees, small roads and buildings can be seen through the mesh of the big dish. The effect of looking through a curtain is possible because the reflector is approximately 18 feet off the ground at its lowest point, and is fabricated from cable and other metal hardware which has one-half inch wide gaps in the surface.

The antenna system and its superstructure are suspended some 500 feet above the dish and are held in place by a series of cables which are



The antenna superstructure (upper right), a supporting pylon (upper left) and the 1000-foot diameter reflector (lower). The needle-like structure, pointing down from the convex track, is the 432-Mc. antenna. A 40-Mc. antenna encircles the base of the needle.

Fig. 1—Block diagram of the exciter system used during the moonbounce tests.



attached to three pylons — located outward from the perimeter of the big reflector. The superstructure, which controls the orientation of the antenna, is accessible by cable car. A catwalk is also available, if one is energetic enough to walk out to the superstructure.

One interesting program which is being carried out at the observatory is the mapping of the surface of the moon and other planets. This is accomplished by securing information from the echos which are bounced back off these celestial bodies. Other advanced forms of radio astronomy are being practiced at Arecibo at the present time.

# A Technical Look at El Radar


The transmitted and received signals that pass through the antenna system at the observatory are carried to and from the laboratory by transmission lines which are approximately 1800 feet in length. The received signal (at 432 Mc.) is passed through a parametric amplifier, then through a transistorized preamplifier, and into a converter which modifies the signal to 28 Mc. These pieces of equipment are located at the feed point of the antenna—aiding in the reduction of losses at the u.h.f. level. At the 28-Mc. i.f., an 18-decibel loss results from carrying the signal

to the lab through the 1800-foot length of coaxial cable: The loss at this frequency is inconsequental however. The noise figure at 432 Mc. is less than 1 decibel, owing to careful design and adjustment of the parametric amplifier.


COLLINS 32SI TRANSMITTER

The transmitted signal is carried to the antenna through 1800 feet of waveguide that exhibits a loss of less than 0.5 decibel. The final amplifier, consisting of a pair of klystrons, and able to operate at 150 kilowatts input for ionospheric observation work, stands well over one story high. The tuning of the amplifier, and its outboard buffer amplifier, is accomplished from a remote point which is situated in the main laboratory. The control console used for this purpose can be seen in the accompanying photographs.

The antenna can be moved along the convex track on which it is mounted, the track being rotatable through full 360 degrees. This flexibility permits the antenna to be aimed at any portion of the dish that is required for a particular experiment. The movement of the antenna during a radioastronomy test is programmed in advance of the test and is controlled by motors. Mathematical calculations are first made, information from them is put on a tape, the tape controls a



A close-up view of the axis of the antenna superstructure. The 432-Mc. waveguide is visible in the lower right fore-ground.



A view of the bottom of the convex track upon which the antenna moves. The mountains in the background are about 2000 feet high.



W1FZJ and W1CER appraising the exciter lash-up the night before the scheduled test.

computer in the laboratory and the computer controls the motors.

The beam-width of the transmitted signal at 432 Mc. is 10 minutes of arc, or one-sixth degree. The sharpness of this pattern permits the signal to illuminate only one third of the exposed surface of the moon, minimizing the signal loss that would result from the diffusion of energy common to greater beam-width patterns.

### The July 3rd Tests


The 432-Mc. moonbounce exercise, carried out on July 3rd from the Arecibo site, was rated



A last minute conference before zero hour. Left to right: Walt Zandi, K2KWL; Andres Sanchez, KP4BEU; and Sam Harris, W1FZJ. The transmitter control console is in the background.

100 per cent successful by the participating staff. The moonbounce station, KP4BPZ, was operated by Dr. Rolf Dyce, KP4CMO (Planetary Radar Specialist.); Sam Harris, W1FZJ (Staff Receiver Engineer); Andres Sanchez, KP4BEU (Planetary Radio Program scientist); Walt Zandi, K2KWL (Planetary Radar Program staff); Ray Jurgens, W8MSL (temporary staff member), and Doug DeMaw, W1CER/W8HHS (ARRL Technical Staff). Dr. Gordon Pettengill was in Massachusettes at the time and took part in the tests while operating as W1OUN/1.

The historical significance connected with this experiment is related not only to the fact that it was carried out on 432 Mc., but also because s.s.b. signals were successfully exchanged across the earth-moon-earth path. Nearly twice as many stations were worked on this 432-Mc. test than were contacted on the previous trial on 144 Mc. A vast number of stations were heard, but



KP4BEU, K2KWL and W1FZJ during the height of the excitement. Sam is energetically tuning in a signal on the Collins R-390A receiver.

not worked, simply because time was a limiting factor. Then, too, QRM became a problem at, and near, 432.0 Mc. because of the pile-up caused by calling-stations. A few minor technical difficulties contributed to the general slowness of the exchange of transmissions. Most of these problems will be resolved before the next tests.

The c.w. and s.s.b. signals were well above the noise level of the receiver at both ends of the path during a number of contacts. HB9RG copied KP4BPZ at Q5 and 20 decibels above S9 (s.s.b. mode). The c.w. signals received at Arecibo varied from RST 249C to RST 579. The s.s.b. signals ranged from Q4 and S4 to Q5 and S5.

The man at the key and microphone was Sam Harris, W1FZJ, (editor of *QST*'s "World Above 50 Mc." column). He uttered a few uncomplimentary words at the keying monitor which was practically unuscable because the stray r.f. energy from the transmitter was disrupting its

مر	7	-3-6	5 43	e-Mo.	MA	ONBO	MAN	C Æ	À.	884 BP#
657 M.	Cataly a	10 1 4 4 1 1 1 1 1 1 1 1 1 1 1 1 1 1 1 1	CONTROL 1979	4	A11223	. Com.	2000 2000 2000	, i.e., i.	33 33 1000 1000 1000 1000	ATTE NAMES
, ,	3:43	TEST				432	AI	1000	- À	KF48FZ 73"65"
	3.43	CO	WIBLL	579	579	**	11	17		Tragamitter + kog
		~~ ~	**	5.85	515	ه در س	ASA	"	3.52	Doug De Mant
	3:5%		WIHIV	579	579	se	AL	20	3:54	WIEER/W8HHS
	3:55		W35DZ	567	579		4/	**	3:58	
	4:0Z		HB9 RG	14 4 74	544	. "	A3A	**	1406	4:07
	4:08		WYGAB	559		/+		*	1:10	
	4:13		DLBYBA	559		- 4	177	"	4:15	
	4:17		KIIGY	4X4			٠		1.19	
	4:20		GBLTF.	549				11	4:22	
	4:24		WASBYR	4X4			. **	**		Englawood, 71a. (And. HB9)
	4:29		WTORG	559			. *	"	4:31	,
	4:31		WAHGE	569					. / **** /	No Go.
	4235		WETYY	559	wy voy	· y		.e÷.	438	Columbia ohio
	4:39		CZSEME	1 59		- 74			4:42	
	4:43		WSCCA	359				,,	4:45	
	4.50		WHHHK	559					4:52	
									V:56	
	4:52		WIOUN/1	247C			,		5:00	PART TO THE PROPERTY OF THE PARTY OF THE PAR
				569	373		٠.,	**	2.00	
	5:05	a /s' "	GBLTF "	369			:			No Go
	5:07	CQ		w mm.	بالانتراق		A)		5:12	
	5:09		DV4ALL	559					5/1	
	5:13		HIHGT	559			·	· .		
	5:21		WZROP	559					5:23	
	5:23		NZC34	569					5.78	
	5:30		K3GYF/3	444			7 1		5:34	
	5.34		KGMIO.	357	5.57	7 3			5:37	
	5:38		WANGE	569		: <i>11</i>			5.90	
	5.40	,	KZMWA/Z						5.43	
:	5.45		KISOX	J67			49	F1	5:47	
	5.51		K3 5DR3	35%	17		3 1		5.54	form form the second of the se
	5.59	CQ		1		J "	11			المراجة التابينينيان
	6.01		WIDOP	539			4		6.05	
	6:07		4.7181	7.58	55%				6:10	i
	6:13		DLIAR				1 35		1	No 60
	6.15		KZMWA/2			**	ASA	. H	:	No Go.

A copy of the July 3 moonbounce log.

function, but it did a marvelous job despite the problem. Three receivers were used (two Collins R-390As, and a Collins 75S-3) and were operated by KP4BEU, K2KWL and W8MSL. The transmitter operation and logging was handled by KP4CMO and W1CER. Helen Harris, W1HOY, assisted in the operation by supplying the staff with cold soft drinks as they were needed.



A satisfied moonbounce crew following the conclusion of the 432-Mc. test. Left to right: Ray Jurgens, W8MSL; Dr. Rolf Dyce, KP4CMO; Sam Harris, W1FZJ; Andres Sanchez, KP4BEU; and Doug De Maw, W1CER/W8HHS.

The KP4BPZ signal was transmitted with right-hand circular polarization (in space) and the receiving mode was accomplished in the left-hand circular fashion. Because of the complexity of the system at Arecibo, it is not convenient to switch the transmitter or receiver polarization sense. The present polarization scheme at KP4BPZ makes use of a waveguide hybrid to maximize the echo strength from the moon, and also gives about 30 decibels of t.r. action, without switching.

# Some Final Remarks

Since the conclusion of the tests letters have been coming in to ARRL Headquarters from such amateur operators as DL9AR, SM7AED, FSTD and others. These letters report that readable signals from KP4BPZ were heard in many European locations which were not actually worked. Most of these fellows were using non-polarized antennas — further proof that complicated equipment is not always necessary to participate in advanced-technique experiments. One station that was worked during the test was reported to be using nothing more than a 16-element collinear array.

It is hoped that the story of 'El Radar' will serve to inspire many would-be moonbounce operators to putting together their own equipment and participating in future tests.

The ARRL expresses its sincere thanks for the invitation to have a staff member take active part in the program of July 3rd. Without this courtesy the story told on these pages would would not have been possible.

# Frequency Measurement with

Ways To Improve Accuracy

THE LM frequency meter, and its Signal-Corps counterpart, the BC-221, are very ruggedly constructed and, when properly used, are quite accurate instruments. However, they do have certain limitations, and an understanding of these limitations is necessary if errors are to be minimized.

## General Construction

These meters have three tubes, sometimes varying in type from model to model, but not in function. One of these tubes is in a calibrated v.f.o. circuit covering the dual fundamental frequency ranges of 125 to 250 kc. (195 to 400 kc. in models prior to LM-10), and 2000 to 4000 kc., as determined by the position of a band switch. By using harmonics of the fundamental ranges, continuous coverage from 125 to 20,000 kc. or higher is available. (The calibration book supplied with the frequency meter stops at 20 Mc., but higher harmonics produce signals of usable strength up to as high as 144 Mc.) There are individual screwdriver-adjusted trimmer capacitors for each of the two fundamental ranges. and a third trimmer common to both ranges. The latter has a panel control marked CORRECTOR.

The second tube performs the functions of detector and a 1000-kc. crystal oscillator, the latter used primarily as a reference for the v.f.o. calibration. Most models have a trimmer across the crystal for accurate setting against WWV.

Both oscillators are coupled to a common output terminal (in some models through an attenuator), and both are also coupled to the detector. The output terminal is also the input terminal for external signals whose frequencies are to be measured. In most models, the v.f.o. and crystal oscillators may be switched on or off independently.

Audio output from the detector (as a result of an audio beat between two signals fed to the detector) is amplified in the third tube which feeds a headphone (low-impedance) output jack. In some models, this audio stage may be switched to function as an audio oscillator for modulation purposes.

\*Box 3034, Charleston, South Carolina.

# Dial Mechanism

The v.f.o. dial mechanism includes a drum numbered from 0 to 50, and a worm-driven dial numbered from 0 to 100 through 360 degrees. One complete revolution of the dial causes the drum to advance one division. This combination results in an equivalent of  $50 \times 100 = 5000$  dial divisions for each of the two v.f.o. tuning ranges (plus a small overlap at each end). However, the dial has a vernier readout that gives direct readings in tenths of a dial division, making the total virtually 50,000 dial divisions. Each of these 0.1 divisions is equivalent to about 3 cycles over the low-frequency fundamental range, and about 50 cycles over the high-frequency range.

### General Operation

These instruments may be used to transmit a signal on some selected frequency, or to measure the frequency of an external signal. The process involved in setting up the frequency meter to emit a signal at some desired frequency is a simple one. First, tune in one of the WWV standard-frequency signals on a communications receiver. The higher this frequency is, the greater the accuracy will be. Couple the frequency meter to the receiver and turn on the crystal oscillator. The crystal signal should be found at zero beat with WWV, or very close to it. If necessary, adjust the crystal trimmer for exact zero beat.

By referring to the calibration book, determine the v.f.o. dial setting for the desired frequency and, on the same page, find the nearest crystal check point. Set the dial accurately to the reading specified for this check point. With headphones, plugged into the frequency-meter jack, turn on the v.f.o., and the v.f.o. signal should be found at or close to, zero beat with the 1000-kc. crystal fundamental signal, or one of its harmonics. If necessary adjust the v.f.o. corrector control for an exact zero beat. Turn off the crystal oscillator, set the v.f.o. dial to the desired frequency, and the emitted signal will be on that frequency (subject to possible errors discussed later).

Measurement of the frequency of an external signal is simply a matter of matching the v.f.o.

# the LM/BC-221

BY KENNETH N. SAPP, \* W4AWY

frequency to that of the external signal, and reading the v.f.o. dial to determine the frequency. If the external signal is sufficiently strong, such as from a local oscillator, or the station transmitter, measurement may be made by feeding the external signal into the input terminal, and listening on the frequency meter itself.

Determine the approximate frequency of the external signal from the receiver calibration or other source. Set up the frequency meter for this approximate frequency, following the same procedure as before. Then adjust the v.f.o. very carefully until the v.f.o. and the external signal are at zero beat. Read the v.f.o. dial, and determine the frequency from the calibration book.

If the external signal is too weak to be heard reliably on the frequency meter, both the signal and the frequency meter should be coupled into a receiver. With the signal tuned in on the receiver, (receiver b.f.o. off) measurement is made in the same manner by adjusting the v.f.o. signal to zero beat. Coupling between the receiver and the frequency meter should be the smallest that will produce satisfactory beat-note strength. Receiver gain and/or the frequency meter attenuator should be adjusted to avoid any possibility of receiver overload. The strongest beat note will be obtained when the external signal and the frequency-meter signal are of the same strength.

# Check Points

A "crystal check point" occurs whenever the v.f.o. fundamental, or a harmonic, coincides with the fundamental, or a harmonic, of the crystal oscillator. As examples, the 4th harmonic of 250 kc. (v.f.o.) coincides with the fundamental of the crystal oscillator (1000 kc.); the fundamental at 2000 kc. (v.f.o.) coincides with the 2nd harmonic of 1000 kc. (crystal); the 4th harmonic of 2750 kc. (v.f.o.) coincides with the 11th harmonic of 1000 kc. (crystal). If the v.f.o. dial is set to the reading corresponding to one of these v.f.o. frequencies, and the reading is accurate, then the crystal and v.f.o. signals should be at zero beat when listening on the frequency meter. If they are not, the v.f.o. corrector knob should be adjusted until they are at zero beat.

Then, we know that the calibration is accurate at this point on the v.f.o. dial. However, the tuning rate on the v.f.o. may not be exactly linear between one check point and the next, so measurements made in between check points may not be as accurate as those made close to the check points. The calibration book lists only a few of the many possible check points. Additional check points may be determined following the procedure described by W4HH in an earlier issue.1

# Scale Readability

When using harmonics of the v.f.o., the scalereading accuracy diminishes in inverse proportion to the order of the harmonic. The figure of 3 cycles per 0.1 dial division over the 125-250-kc. range becomes 6 cycles over the 250-500-kc. range of the second harmonic, 9 cycles over the 375-750-kc, range of the third harmonic, and so on. A similar decrease in accuracy prevails when using harmonics of the 2000-4000-kc. range, so that in the 12,000-24,000-kc. range of the sixth harmonic, for example, each 0.1 dial division represents  $6 \times 50 = 300$  cycles.

# Frequency Conversion

However, there is a method of measuring frequencies higher than the v.f.o. fundamental ranges that can often be used without resorting to harmonics, or at least harmonics higher than the fourth harmonic of the low-frequency v.f.o. range, thus reducing the dial-reading error at the higher frequencies. The method was described by WIJJY several years ago,2 and touched upon more recently by W6PM3.

The principle of the method is as follows: when the crystal oscillator and the v.f.o. are fed into the frequency-meter detector simultaneously, the detector will act as a mixer, and frequencies equal to both the sum of, and the difference between, the two input frequencies will be generated in the mixer, as with any heterodyne system. (The principle is the same as that used in a superhet receiver, where the incoming signal and the signal from a local oscillator combine to produce the i.f. frequency in the output of the mixer.) As an example, the fundamental signals

QST, April, 1965

<sup>2</sup> Riley, 'Interpolation Frequency Measurements with the BC-221," QST, January, 1956.

<sup>3</sup> Robinson, "Extending the Range of the BC-221

If you own, or contemplate the acquisition of, an LM or BC-221 surplus frequency meter, this article should be of more than ordinary interest. It covers the various possible sources of error and suggestions for minimizing inaccuracies. Included is a discussion of circuitry and operation of these versatile instruments.

<sup>1</sup> Countryman, "Calibrating the LM Frequency Meter,"

Frequency Meter," QST, December, 1964.

in the low-frequency range of the v.f.o. (125 to 250 kc.) will beat (heterodyne) with the 6th harmonic of the crystal (6000 kc.) to produce signals in the output of the mixer over the sum range of 6125 to 6250 kc., and over the difference range of 5875 to 5750 kc. If the unknown frequency lies within either of these segments, it can be measured by feeding the unknown frequency and the heterodyne signal from the frequency meter into a receiver, and adjusting the v.f.o. tuning to zero-beat the heterodyne signal with the unknown. (Or, the signal of unknown frequency may be fed into the frequency meter.) The frequency indicated by the frequency meter dial will then be the difference between the unknown frequency and the crystal-harmonic frequency used as a reference. The unknown frequency may then be found by adding the v.f.o. frequency to, or subtracting it from, the crystal-harmonic frequency. If the unknown lies in the range above the crystal-harmonic frequency, the v.f.o. frequency will be added to the crystal frequency: if the unknown lies in the range below the crystal frequency, the v.f.o. frequency will be subtracted. When the unknown frequency lies within the ranges of 125 to 250 kc, above or below any crystal-harmonic frequency, the frequency can be measured in this manner, and the dial-reading accuracy in cycles will be the same as that of the v.f.o. in its fundamental low-frequency range (approximately 3 cycles per 0.1 dial division).

As an example, the receiver indicates that the unknown frequency is approximately 5850 kc. The nearest crystal harmonic is at 6000 kc., and the unknown is obviously on the low-frequency side of this crystal frequency. Also, since it is approximately 150 kc. removed from the crystal harmonic, it should come within the band covered by the 125-to-250 kc. range of the v.f.o.

Both the signal of the unknown frequency, and the frequency meter are fed into the receiver. Both crystal oscillator and v.f.o. are turned on. The v.f.o. is adjusted to approximately

150 kc. (the approximate difference between the unknown and the crystal-harmonic reference), and then tuned carefully to zero beat with the unknown. The dial reading is taken, and the corresponding frequency taken from the calibration book.

Suppose that the frequency read is 150.187 kc. Since we know that the unknown is on the low-frequency side of 6000 kc., we subtract 150.187 from 6000, and the remainder, 5849.813 kc., is the frequency of the unknown.

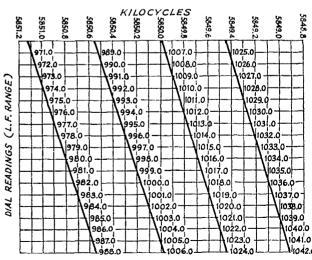
It will be noticed from the foregoing that the process described does not give continuous frequency coverage. Using the second harmonic of the v.f.o. low-frequency range will increase the coverage to

Fig. 1—Sample section of heterodyne calibration covering the range of 5848.8 to 5851.2 kc.
Original size is about 91/4 by 7 inches.

250–500-kc. either side of the crystal fundamental, or one of its harmonics, with twice the dialreading error; using the third v.f.o. harmonic, these ranges become 375 to 750 kc. either side, with three times the dialreading error at the fundamental. Using the fourth v.f.o. harmonic, the ranges are 500 to 1000 kc. either side, with four times the fundamental dialreading error. It will be seen that the fourth harmonic gives continuous coverage between adjacent 1000-kc. crystal harmonics, so it should never be necessary to go beyond the fourth v.f.o. harmonic for any measurement.

The fact that the output of both oscillators in the frequency meter are rich in harmonics gives rise to the production of many frequencies other than those of immediate interest in making a given measurement, and distinguishing the wanted beats from the unwanted may require close attention under certain circumstances. Crystal check points resulting from the lowerorder harmonics will radiate quite a strong signal on the conversion frequency, and may make it difficult to find the zero point on the signal being measured if it happens to be within a few cycles of the conversion frequency. An example of this is 150 kc. If the meter is coupled fairly closely to the receiver, you can listen on the receiver at 5850 ke, (or any other frequency 150 ke, above or below one of the lower-order crystal harmonics) while you adjust the corrector for zero beat at the 150-kc, crystal check point, and hear the signal as it is zeroed in. If the signal to be measured is only a few cycles removed from the crystal-check conversion frequency, it may be difficult to tell which signal you are measuring. However, with a little practice, you will learn how to separate them. Note that this occurs only at the conversion frequency of a strong crystal check point.

If desired, a separate set of calibration charts can be made up for the heterodyne mode of operation, plotting dial readings against the frequencies that result when the v.f.o. funda-



mental (or a harmonic) beats against a selected crystal harmonic. The example shown in Fig. 1 is a portion of such a chart, showing the difference frequencies resulting from the combination of the v.f.o. fundamental and the 6th harmonic of the crystal oscillator. To provide good readability, this chart covers only 5851.2 to 5848.8 kc. The actual size of the chart is 9½ by 7 inches, divided into 1/16-inch squares (standard graph paper). Each square represents 1/5 dial division, or approximately 20 cycles. The chart can easily be read to 1/10 dial division, or 10 cycles, or better.

### Circuit Modification

In some models of the LM (but not the BC-221), one section of the crystal-oscillator switch disconnects and grounds the output terminal when the switch is in the "crystal-on" position. If such is the case, this section of the switch must be disconnected and the circuit rewired so as to leave the output terminal connected and ungrounded.

If your model does not have an output attenuator, one can be added, as shown in Fig. 2. This circuit also shows a three-position switch that I have added. In the first position of the switch, the output connection is normal, direct from the attenuator. In the second position, a small series capacitor is inserted to further attenuate the output signal if found desirable. If the third position, a short antenna is added for external-signal pickup.

### Sources of Error

No matter which system of measurement is used, there are certain factors which must be given attention if errors are to be minimized. Most of these sources of error will influence the measurement to a smaller degree if the heterodyne system is used.

Thermal Drift: While more pronounced in the v.f.o. section of the meter, there is also thermal drift in the crystal-oscillator section as the meter warms up. The best way to minimize this drift is to leave the meter turned on continuously, if it is to be used frequently, and make frequency readings as quickly as possible after the crystal-check-point correction has been made.

Voltage Changes: Changes in either plate or heater voltage will also affect the frequency. If an a.c. supply is used, it should be as stable as possible with line-voltage variations, and the plate voltage should be regulated. Some meters

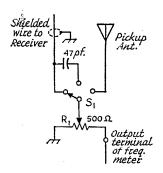


Fig. 2—Added output attenuator and switching system described in the text.  $S_1$  is a 3-position rotary switch.  $R_1$  is a linear control.

have a plate-voltage regulator built in. Be sure that the VR tubes are working. If the line-voltage regulation at your location is poor, increasing the load on the line by turning on the transmitter, for instance, may cause a reduction in heater voltage, resulting in an error in measurement. A small line-voltage regulator (Sola, or similar) may be desirable in such instances.

Dial Backlash: The dial turns a worm gear which engages a spring-loaded gear to turn the v.f.o. variable capacitor. The capacitor shaft should turn freely, with no trace of binding. The worm and gear should be lubricated with a good grade of light oil which will not gum. Be sure that there is lubrication between the two halves of the spring-loaded gear so the two will not stick together. Access may be had by removing the cover from the capacitor compartment.

Nonlinearity: When a meter is new and first calibrated, every crystal check point will fall exactly on the dial reading shown in the calibration book without changing the v.f.o. corrector. But with age, the inductance of the coils, and/or the spacing of the capacitor plates may change, resulting in scale errors. If it is necessary to adjust the corrector knob when moving from one check point to another, there is an error in the calibration between these two points by the amount of correction needed, and a proportionate error at all points in between. For this reason, it is desirable to have a check point as close as possible to the frequency to be measured. QST-

# Strays 3

Practically every amateur uses the standard-frequency services from WWV, but only those who go in for frequency measurement in a serious way are likely to realize just how varied those services are. The National Bureau of Standards has just recently issued a new edition of its pamphlet "Standard Frequency and Time Services," describing in detail the transmissions available from WWV, WWVH, WWVB and WWVL, and including a discussion of the accuracy of the various frequen-

cies. The price is 15 cents per copy from the Superintendent of Documents, U. S. Government Printing Office, Washington, D.C. 20402. Ask for Miscellaneous Publication 236.

The Post Office Department promises faster mail service with the new Zip codes. Use yours when you write League Headquarters. Use ours, too. It's 06111.

# Happenings of the Month

### **ELECTION NOTICE**

To All Full Members of The American Radio Relay League Residing in the Atlantic, Canadian, Dakota, Delta, Great Lakes, Midwest, Pacific and Southeastern Divisions:

An election is about to be held in each of the above-mentioned divisions to choose both a director and a vice-director for the 1966-1967 term. These elections constitute an important part of the machinery of self-government of ARRI. They provide the constitutional apportunity for members to put the direction of their association in the hands of representatives of their own choosing. The election procedures are specified in the By-Laws. A copy of the Articles of Association and By-Laws will be mailed to any member upon request.

Nomination is by petition, which must reach the Headquarters by noon of September 20. Nominating petitions are hereby solicited. Ten or more Full Members of the League residing in any one of the above-named divisions may join in nominating any eligible Full Member residing in that division as a candidate for director therefrom, or as a candidate for vice-director therefrom. No person may simultaneously be a candidate for both offices; if petitions are received naming the same candidate for both offices, his nomination will be deemed for director only and his nomination for vice-director will be void. Inasmuch as all the powers of the director are transferred to the vice-director in the event of the director's resignation or death or inability to perform his duties, it is of as great importance to name a candidate for vice-director as it is for director. The following form for nomination is suggested:

Executive Committee
The American Radio Relay League
Newington, Conn. 06111

(Name Call City Date)
The signers must be Full Members in good standing. The nominee must be a Full Member and the holder of at least a General Class amateur license, or a Canadian Advanced Amateur Certificate and must have been a member of the League for a continuous term of at least four years at the time of his election. No person is eligible who is commercially engaged in the manufacture, sale or rental of radio apparatus capable of being used in radio communications, or is commercially engaged in the publication of radio literature intended in whole or in part for consumption by radio amateurs.

All such petitions must be filed at the headquarters office of the League in Newington, Conn. 06111 by noon EDST of the 20th day of September, 1965. There is no limit to the number of petitions that may be filed on behalf of a given candidate but no member shall append his signature to more than one petition for the office of director and one petition for the office of vice-director. To be valid, a petition must have the signature of at least ten Full Members in

good standing; that is to say, ten or more Full Members must join in executing a single document; a candidate is not nominated by one petition bearing six valid signatures and another bearing four. Petitioners are urged to have an ample number of signatures, since nominators are occasionally found not to be Full Members in good standing. It is not necessary that a petition name candidates both for director and for vice-director but members are urged to interest themselves equally in the two offices.

League members are classified as Full Members and Associate Members. Only those possessing Full Membership may nominate candidates or stand as candidates; members holding Associate Memberships are not eligible to either function.

Voting by ballots mailed to each Full Member will take place between mid-October and November 20, except that if on September 20 only one eligible candidate has been nominated, he will be declared elected.

Present directors and vice-directors for these divisions are: Allantic: Gilbert L. Crossley, W3YA and Edwin S. Van Deusen, W3ECP. Canadian: Noel B. Eaton, VE3CJ and Colin C. Dumbrille, VE2BK. Dakota: Charles G. Compton, W6BUO and Charles Al. Bove, W6MXC. Delta: Philip P. Spencer, W5LDH/W5LXX and Franklin Cassen, W4WBK. Great Lakes: Dana E. Cartwright, W3UPB and Charles C. Miller, W8JSU. Midwest: Robert W. Denniston, W6NWX and Sumner H. Foster, W6GQ. Pacific: Harry Al. Engwicht, W6HC and Ronald G. Martin, W6ZF. Southeastern: Thomas M. Moss, W4HYW and Charles J. Bolvin, W4LVV.

Full Members are urged to take the initiative and to file nominating petitions immediately.

For the Board of Directors: July 1, 1965

John Huntoon Secretary

# DOCKET 15928 . . .

ARRL Files Comments. Pursuant to instructions of the Board of Directors formulated at its May meeting, General Counsel Booth filed the comments of ARRL with FCC in Docket 15928, incentive licensing, on July 15. The meeting was extensively discussed in this department last month, and the full text of the Board Meeting minutes were presented at that time. The text of the League's formal comments on the docket appear at the end of this department.

Filing Time Extended. Responsive to requests from several interested parties, FCC has extended the time for filing original comments in Docket 15928 from July 15 to September 1, 1965, and the time for filing reply comments from July 30 to October 1, 1965. The League opposed the extension of time for the filing of original comments, on the grounds that the text of the docket appeared in the May issues of QST and CQ, many hundreds of amateurs had found the time to comment in the 105 days allowed, and an early settlement of the docket was needed to end uncertainty and allow all concerned to plan on future activities. The League supported a 30-day extension of time for the filing of reply comments, however, feeling that the time could well be justified because of the large numbers of comments to be read by interested parties who might wish to make rebuttal of some points. On the other hand, the requests for extension were mainly for 90-day or longer periods.

QST for

# FCC DENIES HOBBY LICENSE

In a Memorandum Opinion and Order dated July 7, 1965, the Federal Communications Commission denied the request of International Crystal Mfg. Co., Inc., RM-406, for an additional class of amateur license to be known as the "Hobby License." The proposed license was to have been for channelized operation in the 29-Mc. band with no examination required and 10 watts permitted.

Three paragraphs of the FCC order are of special interest:

"We agree with the petitioner that a large number of licensees in the Citizens Radio Service has indicated an interest in the use of twoway radio as a hobby. It is appropriate, and it has been consistently urged by the Commission, that these licensees secure authorizations for operation in the Amateur Radio Service since



Last month we ran a picture of W3GD presenting a plaque to W1BB. Now it's Ivan's turn: the plaque is tendered by W3RE (left), president of the Foundation for Amateur Radio, in recognition of W3GD's extensive contributions to amateur radio, particularly during his lengthy tenure with FCC.

that service among other things, permits the use of radio as a hobby. To this extent, therefore, we are in accord with the petitioner. However, petitioner's concept of an examination-free license in the Amateur Radio Service for operation in the 29 Mc/s frequency band is quite a different matter.

"Basically, this proposal contravenes Article 41 of the International Radio Regulations (Geneva, 1959). This Article provides that amateur applicants must demonstrate both their ability to send and receive Morse Code and their technical qualifications. In accordance with these regulations, the Commission has established procedures for the administration of code tests and written examinations to amateur applicants. It should be noted that even if examination were not required by International regulations, the Commission would, as a matter of policy, impose such a requirement as being consistent with, and necessary to, the purposes for

which the Amateur Radio Service was established. (See Section 97.1 of the Commission's rules governing the Amateur Radio Service.) In fact, we are unable to reconcile petitioner's proposal for an examination-free license with the contention that the "Hobby License" will increase the number of competent career electronic technicians. Such technicians should logically be expected to develop from those individuals who are willing to demonstrate and advance their proficiency and technical knowledge rather than from those who would obtain licenses primarily to engage in two-way conversation.

"The Commission takes this opportunity to again encourage those Citizens Radio Service licensees who desire to operate radio as an activity in and of itself to obtain a license in the Amateur Radio Service. Beginners should consider obtaining the Novice Class Amateur license which is available by a very minimal examination requirement and which will afford an opportunity to acquire the experience necessary for advancement to higher class licenses."

# CANADIAN TARIFF MATTER

The Canadian Division of ARRL has filed a brief with the Tariff Board under Tariff Reference No. 134, seeking to exempt amateur band radio equipment from customs duty and Federal sales tax on such articles being imported into Canada. Background information in the brief makes reference to many specific emergencies in which Canadian amateurs took part, to continuing preparation for emergency work, to communications on behalf of the isolated communities of the North, to scientific achievements as embodied by Project Oscar and to the pool of persons skilled in electronics created by amateur radio.

Other points are that there is no local industry requiring protection in the field of amateur radio; no significant loss of tax revenue would be involved; amateur radio is well justified in the public interest and the exemption would stimulate the growth of amateur radio.

## AMATEUR EXAMS AT GETTYSBURG

The Federal Communications Commission has established its offices at 334 York Street, Gettysburg, Pennsylvania, 17325 as an additional point where amateur examinations will be given frequently, by appointment. Amateurs in western Maryland and central Pennsylvania, in particular, may find Gettysburg more convenient than other exam points.

# REPEATERS IN CANADA

The Telecommunications and Electronics Branch of the Department of Transport will now permit its Regional Superintendents of Radio to authorize the operation of automatic repeater and radio remote-controlled amateur radio stations on a case-by-case basis if certain conditions are met. Amateurs interested in this work may secure further details from the Regional Office having jurisdiction over them.

### Minutes of Executive Committee Meeting No. 305 July 2, 1965

Pursuant to due notice, the Executive Committee of The American Radio Relay League, Inc, met at the Saint Claire Hotel, San Jose, California, at 10:10 a.m. July 2, 1965. Present: President Herbert Hoover, Jr., in the Chair; First Vice President W. M. Groves; General Manager John Huntoon; and Directors P. Lanier Anderson, Jr., Charles G. Compton, Robert W. Denniston and Noel B. Eaton. Also present were Vice President F. E. Handy, General Counsel Robert M. Booth, Jr. and Directors Harry M. Engwicht, Howard F. Shepherd and Robert B. Thurston.

After a discussion of amateur space communications activities, on motion of Mr. Denniston, unanimously VOTED that, furthering the Board's action in eiting Project Oscar for its many accomplishments, the League extends its hearty commendation to Donald E. Norgaard, W6VMH, Edgar A. Hilton, W6VKP, and Lance D. Ginner, K6GSJ, in recognition of their special contributions to the program, particularly in the design and construction of Oscar III.

The General Manager, fulfilling a Board directive, reported on the costs of extending accident insurance coverage to additional League officials and appointees. On motion of Mr. Compton, unanimously VOTED that Section Communications Managers, Section Emergency Coordinators, and officials of the National Traffic System authorized certain travel at League expense, be included in the League's accident insurance coverage.

On motion of Mr. Groves, unanimously VOTED to approve the holding of a Southwestern Division Convention for May 27-30, 1966, in Anaheim, California.

On the request of the San Antonio Radio Club for approval of the specific dates of June 7-9 for a 1968 National Convention, on motion of Mr. Groves unanimously VOTED that the Sceretary is instructed to institute a mail vote of directors on this question pursuant to the provisions of Article 7 of the Articles of Association.

On motion of Mr. Anderson, affiliation was unanimously GRANTED to the Catoctin Radio Club, Leesburg, Virginia.

The Committee officially adjourned at 1:05 p.m., but subsequently visited Foothill College in Los Altos, California, for an inspection of the Project Oscar headquarters and briefings by Oscar officials and technical staff, whereupon the Committee informally re-affirmed its wholehearted support of

Informality of dress but seriousness of purpose mark the annual West Virginia State Conventions at Jackson's Mill, boyhood home of Stonewall Jackson and now the State 4-H Camp. Net sessions, technical talks, a code contest and the League Forum all are well attended. These three photos capture the spirit of the convention very well indeed. Don Morris, W8JM, Section Communications Manager of West Virginia, acting on behalf of Director P. Lanier Anderson who was attending the ARRL Executive Committee meeting in San Jose, presents the QST Cover Plaque award for April to Francis M. Yancey, W8DRU, for his article, "100 Watts on 6 Meters." In the center, W8JM reads the citation for Harold B. Godwin, K8TPF, chosen as "Outstanding Amateur of the Year" by the State Radio Council. At right, James R. Meeks, WA8AIN, as president, accepts for the Kanawha Radio Club the Field Day Trophy from Carl Nelson,

K8BIT on behalf of the State Radio Council. Charleston Gazette photos by WA8LFZ the Oscar program including continuing financial contributions.

During the course of its meeting the Committee discussed, without formal action, public relations, RACES, closer lisison with other IARU societies, Docket 15928, and club filings with the Internal Revenue Service.

John Huntoon Secretary

# CANADIAN LICENSE FIGURES

Below we present, through the courtesy of Director Eaton, amateur station license figures by Department of Transport regional offices, as of March 31, 1965, with comparison for earlier years:

Region	1965	1964	1963	1962
Vancouver	1549	1398	1415	1150
Edmonton	1091	1073	986	939
Winnipeg	1283	1201	1193	1118
Toronto	4149	3907	3742	3417
Montreal	1935	1890	1773	1692
Moncton	1273	1161	1073	1016
Shipboard VEØ	8	10	26	15
TOTALS	11,280	10,640	10,208	9347

# AMATEUR RADIO WEEK

The states of Arkansas, Hawaii and Louisiana proclaimed the week ending in Field Day as Amateur Radio Week. The governors of all three mentioned international good will as one of the benefits of amateur radio, and the emergency capability of the amateur as another. Governor John A. Burns of Hawaii, in designating June 20-26 as Amateur Radio Service Week, pointed out his state's need for the "most detailed news of the natural phenomena" and in fulfilling this function when disaster threatens, amateurs "occupy an especially important place." Louisiana Governor John J. McKeithen especially mentioned amateur work in connection with Hurricane Hilda in 1964. Amateur work following tornadoes at Conway, Arkansas, was singled out for special mention by Governor Orval E. Faubus as he named June 21-27 as Amateur Radio Week in Arkansas. Delta Division Director Philip P. Spencer reports that, in



addition to New Orleans, several Louisiana cities announced amateur radio week: Baton Rouge, Shreveport, Houma, Thibodaux, Slidell, Lafayette and New Iberia. Up north, the City of Englewood, N. J. once again proclaimed amateur radio week as is now customary there.

#### REPORT OF THE FINANCE COMMITTEE

To The Board of Directors

AMERICAN RADIO RELAY LEAGUE

During the first quarter of 1965 one change was made in the League's portfolio. In order to increase our income, the Treasurer was instructed to sell \$87,000 U.S. Treasury Bonds, 3% due 8-16-66 and purchase a like amount of F.N.M.A. 41/4% bonds due 6-15-73. These transactions were completed.

In reviewing the remaining holdings in our portfolio, it was decided that prudence dictated maintaining our present commitments while awaiting a more obvious trend in the course of equity values. At present there still is not sufficient evidence of a definite trend so that no alternate investment policy is recommended. A continuing study of policy recommendation is being made.

Generally our investments continue to appre-

ciate in value.

Respectfully submitted: P. L. Anderson, Chairman, Gilbert L. Crossley, Roemer O. Best.

#### REPORT OF THE PUBLIC RELATIONS COMMITTEE

To The Board of Directors


AMERICAN RADIO RELAY LEAGUE

The committee had contact with four firms and individuals active in the field. They prepared oral and written proposals. The proposals covered two general areas of operation.

The first approach was to survey amateurs and non-amateurs and use survey results to determine a course of action. General courses of action would be placing news of amateur radio in various news media for material distribution periodically.

The second approach was to produce a motion picture film or video tape for release and free distribution to theatre and to commercial and educational television stations.

The cost of either of the above programs would be from \$50,000 to \$100,000. It is the committees' opinion that this expenditure within the next year or so would not be warranted in view of present commitments.



The public relations of our station operators is improving, particularly in the interference problems. However, TVI, as a result principally from six-meter operation, presents the major public relations problem area currently. It is recommended that the Technical Department make particular emphasis on interference remedies in forthcoming articles.

There is much praise by recipients for the assistance given by the Technical Department. However, there were several adverse comments on service given from other departments. It is apparent that one of the League's prime public relations problems is the general image the membership has for the headquarters and representative operation.

It is recommended that the Executive Committee and the successor members of this committee take immediate steps to engage professional assistance to staff at headquarters in relations with the membership and others that the League may contact

The relationship with the government agencies both in Canada and the United States is very excellent. The working relationship, especially in preparation for an international frequency allocations conference, should greatly assist the League in enhancing the amateur position.

Respectfully submitted: Charles G. Compton, Chairman, Philip Haller Dana Caetwright.

#### REPORT OF THE MEMBERSHIP & PUBLICATIONS COMMITTEE

TO THE BOARD OF DIRECTORS

AMERICAN RADIO RELAY LEAGUE

Having had no specific assignment by the Board, nor requests for action by the Membership and Publications Committee, it is a pleasure to report that none of the funds allocated for expenditures by the Committee has been used during the past year.

A final report as to increase or decrease in membership for the year being unavailable at the time of this correspondence, we are not in a position to comment on this subject.

Without question, the publicity in conjunction with efforts of the amateur fraternity during the Alaskan earthquake, East Coast hurricanes, the 50th anniversary of the League, the commemorative stamp, etc., has certainly clevated the image of the amateur, and the League.

Your attention is invited to the fact that the Board, having authorized the publication of a v.h.f. handbook some years ago, is encouraged by the



action taken to insure this publication appears during the ensuing year.

This Committee recommends that every effort be made through affiliated clubs and League members to increase membership in the League.

We are encouraged also by developing plans to

produce an operating handbook.

The Chairman, who left the Board at the end of the year, has asked Director Best to submit this report to the May meeting, and suggest to the President that while it is advisable to assign each Director to some committee authorized by the By-Laws, it might be worth considering to name chairmen who are not scheduled to run for reelection prior to the following Board meeting. This will ensure continuity and permit the chairman appointed to carry on should an assignment be made on any of the various committees.

Respectfully submitted, RAY MEYERS, Chairman R. O. BEST PHILIP SPENCER

#### REPORT OF THE PLANNING COMMITTEE

The consensus is that in the case of any convention, the convention committee should submit its plans, financial status and program first to the Director who would then submit them to the Executive Committee.

Specific time limits for the submittal of this information to the Executive Committee would be set up so that the Executive Committee and Hq. would be kept fully informed as to the development of the program for the convention.

It is recommended that the last line in Section 4 of the Rules and Regulations concerning ARRL conventions (see Article of Association and By-Laws) be made to read "The management program and financial plans for every such convention shall be subject to the joint approval of the Director concerned and the Executive Committee."

Respectfully submitted:
GILBERT L. CROSSLEY, Chairman
ROBERT W. DENNISTON
NOEL B. EATON
HARRY M. ENOWICHT

#### LEAGUE FILING DOCKET 15928

Before the FEDERAL COMMUNICATIONS COMMISSION Washington, D.C. 20584

In the Matter of

Amendment of the Amateur Radio Service Rules to provide for Incentive Licensing and Distinctive Call Signs

DOCKET NO. 15928

#### COMMENTS OF THE AMERICAN RADIO RELAY LEAGUE, INCORPORATED

The American Radio Relay League, Incorporated, a non-profit organization with some 80,000 amateur radio operators licensed by the Federal Communications Commission as voting members, respectfully submits the following comments in general support of the Notice of Proposed Rule Making released April 1, 1965 (FCC 65-252).

#### Preliminary Statement

'The League shares and endorses the Commission's views that a strengthening of the amateur radio license structure is not only desirable but also essen-

tial for the continued justification and orderly growth of the amateur radio service. In the weeks following release of the Commission's notice, the League's Directors and Headquarters received many thousand comments from its members and other amateurs. An overwhelming majority of the comments supported the Commission's objective of strengthening the amateur radio service by updating the existing incentive licensing structure. After a thorough study of the comments, the League's Board of Directors, at its annual meeting on May 21st and 22nd, 1965, without a dissenting vote, adopted the following resolution:

"... that the League expresses its appreciation to the Federal Communications Commission for its careful and thorough consideration of the League's incentive licensing proposal, RM-499, and endorses the principles of incentive licensing included in the Notice of Proposed Rule Making in Docket 15928."

This resolution should not be considered, however, as complete support of each facet of the Commission's proposal. A high percentage of those commenting, in excess of eighty percent, took issue with either or both the Commission's proposals with respect to call signs or new examinations for present Advanced Class licensees. The following recommendations are based upon careful analysis of the comments received.

#### Call Signs

Most amateur radio operators regard their call signs as next in importance to their names. The suffix, in particular, has assumed the character of a person's last name. For many amateurs, years of effort and operating proficiency have earned awards recognized by other amateurs and amateur organizations throughout the world.

The Commission, in its Notice of Proposed Rule Making, has stated that distinctive call signs indicating the class of license held by each licensee are required to aid the Commission in its monitoring activities. This is a determination which only the Commission can make. However, if distinctive call signs are essential, the League respectfully opposes the methods suggested in the Commission's proposals and recommends that the objective be achieved (1) by the use of distinctive prefixes before the distinct number to indicate the class of license, and (2) the retention of present suffixes.

For example, a General Class licensee with the present call W2ABC might become WG2ABC when the proposal becomes effective. Upon qualifying for First Class, the call might be changed to WF2ABC or some equivalent designator to indicate the class of license. As an incentive to progress to a higher grade of license, namely an Amateur Extra Class, the original prefix would again be made available, and the call W2ABC assigned. The licensee, then, would be assured that the suffix 2ABC would continue throughout his amateur career, with appropriate prefixes to designate the class of license and corresponding operating privileges. Upon qualifying for the Amateur Extra Class at any time in the future, the licensee would regain his original call, both prefix and suffix.

In some districts, the four prefixes W, K, WA and WB are already in use for other than Novice Class licensees. The League's proposal, then, is a "four track" system. Although an amateur now holding the call W2ABC, K2ABC, WA2ABC or WB2ABC may be assigned other combinations of prefixes, he may regain his present prefix by qualifying for the highest class of license. But in any event, the suffix remains unchanged. Such a procedure appears feasible by judicious use of the Commission's

data processing equipment. The League's Board of Directors, therefore, recommended the following principles:

"a) An amateur should retain the same suffix throughout his amateur career, if he so desires, by use of prefixes to denote the class of license. "b) Amateur Extra Class licenses should bear one

of the following prefixes: K, W, WA and WB.
"c) Single-letter suffix calls should be assigned only to special event stations."

#### Classes of Licenses

The present grades or classes are the Amateur Extra, Advanced, General, Conditional, Technician and Novice. The Commission's proposal is to create a new First Class, to abolish the present Advanced Class, and to "downgrade" all present Advanced Class licensees to General Class unless, by additional examination, they qualify for the Amateur Extra or First Class.

The League's Board of Directors, without a dissent, recommended that the Amateur Extra Class license be retained and continued, and that the League support the proposal to establish the First Class license.

A high percentage of the comments received by the League's Directors and Headquarters strongly opposed elimination of the Advanced Class unless each Advanced Class licensee is issued a First Class license without additional examination. Almost without exception, these amateurs called attention to the fact that they had successfully passed an examination involving advanced theory and amateur practice so as to obtain certain operating privileges only to have those privileges negated by the Commission in 1953 as a result of its Report and Order in Docket 10173 drastically revising the amateur license structure. With no new Advanced Class licenses issued since 1952, it is readily apparent that the 40,000 Advanced Class licensees constitute the largest group of "old timers" which has contributed so significantly to the amateur radio service and the communications field generally. Almost without exception, the Advanced Class licensees sincerely believe that the Commission will "break faith" with them if their licenses are "downgraded" once again to the General Class. Surely, the Commission does not intend that those who have contributed so significantly to the amateur radio service should be penalized. For these reasons, the League's Board of Directors, without a dissent, adopted the following resolution:

"WHEREAS, every present Advanced Class licensee operated for at least one year with a lower class of license and with restricted frequency privileges before becoming eligible for the Advanced Class license, with a limited number of exceptions, every present Advanced Class licensee upgraded his license from General (Class B) to Advanced (Class A) by passing a written examination involving elements more difficult than those of lower classes, and holders of Advanced Class (who formerly held Class A) licenses reached the highest grade license attainable under the incentive licensing system then in effect.

"NOW THEREFORE, BE IT RESOLVED, that the American Radio Relay League, by its Board of Directors assembled, recommends to and requests the Federal Communications Commission to issue First Class licenses to any Advanced Class licensee at his request or at his next application for modification or renewal, and that until such issuance, the Advanced Class should have all privileges of the First Class licensees."

In the 1920s and early 1930s the Commission's predecessor, the Federal Radio Commission, issued a class of license, the Amateur Extra First Class, which corresponded to the present Amateur Extra

Class. The League's Board of Directors, without a dissent, adopted the following resolution:

"That, WHEREAS, in 1933 the Federal Radio Commission downgraded Amateur Extra First Class licensees, who had passed a 20-word-per-minute code test and a written examination corresponding to the written examination of the present Amateur Extra Class examination to Class A and later Advanced Class,

"NOW, THEREFORE, BE IT RESOLVED, that the American Radio Relay League, by its Board of Directors assembled, recommends to and requests the Federal Communications Commission to issue Amateur Extra Class licensees to former Amateur Extra First Class licensees who have had continuous amateur service (licensed) since the Amateur Extra First Class license was discontinued, upon appropriate application and payment of a reasonable fee without further examination."

#### Frequency Privileges

The League's Board of Directors reviewed the sub-allocations in the high frequency (HF) amateur bands proposed by the Commission and noted that some comments received by the League's Directors and Headquarters had suggested radio-telephone privileges for only Amateur Extra Class licensees as an added incentive to acquire that class. Under the Commission's proposal, there would be no incentive, other than call signs, for an amateur interested primarily in radiotelephony to advance from the First Class to the Amateur Extra Class. Accordingly, the League's Board of Directors, without a dissenting vote, adopted the following recommendation:

"That the Federal Communications Commission be requested to modify its proposals concerning operating privileges in the 21-Mc. band to provide that only the Amateur Extra Class be permitted to operate radiotelephony in the band from 21,250 to 21,300 kc. beginning one year after adoption of the new rule, and from 21,250 to 21,350 kc. in addition, beginning two years after adoption of the new rule."

With respect to sub-allocations in the 50 and 144 megacycle (VHF) amateur bands proposed by the Commission, the League's Board noted the recent and anticipated developments in amateur space communications and the fact that Technician Class licensees may operate in those bands but not in lower frequency bands, and unanimously agreed that further study of sub-allocations in those bands is most desirable. Accordingly, the following resolution was adopted:

"That the Federal Communications Commission be requested to postpone the adoption of restrictions on operation in the 50- and 144-Mc. bands, pending further study and recommendations of the League."

The League's Board of Directors also recommended that the Commission's proposal be adopted to increase the term of the Novice Class from one to two years and to eliminate radiotelephony privileges, which now are limited to the 144 megacycle amateur band.

#### Conclusions

It is apparent from the foregoing comments that the American Radio Relay League generally supports the Commission's proposals and urges that they be adopted with the modifications recommended herein.

Respectfully submitted,

AMERICAN RADIO RELAY LEAGUE, INC. 225 Main Street Newington, Conn., 06111

ROBERT M. BOOTH, JR. Its General Counsel

1100 Vermont Avenue, N.W. Washington, D.C., 20005 July 15, 1965

DST-

#### Ho. Hum!

#### So What Else Is New?

BY W. B. VARNUM,\* W2SDZ

Therefive years ago QST carried an editorial which, except for the issues involved, could be reprinted in this month's QST. In 1930 the Federal Radio Commission was proposing new rules and regulations covering amateur radio. The ARRL went on record in QST as favoring the proposed changes. The ether was suddenly filled with pro and con comments, rumors, and untrue assumptions much like we hear on the amateur bands today. Many amateurs were certain that their hobby was headed for extinction all because certain ARRL officials were letting them down. The editorial in October 1930 QST makes interesting reading. Here are the first three paragraphs:

THERE'S some dirt in the air these days, fellows. Perhaps we shouldn't lend it the dignity that comes from mentioning it in QST's pages. We've thought that over, though, and it seems to us that discussion of these problems in one of the prime functions of our magazine. Another reason is that the dust seems to have risen entirely over earlier statements in QST.

You've probably heard some of the talk yourself. Possibly you've already been informed that the policies of ARRL and its officers are killing amateur radio by leaps and bounds; that the new regulations are a serious blow; that the requirement of d.c. supply is forcing hundreds of stations out of the game; that ARRL accepts the dictation of the Federal Radio Commission, commercial corporations, and wealthy amateurs, as against the interests of the amateur generally; that the compulsory log consumes all an amateur's time in posting; that the League sponsored it either in order to be able to sell a new kind of log-sheet or as one more step in its plans to trap hams, for which its officers doubtless get a rake-off of so much a head from RCA; that ARRL is trying to run 'phone off the air; that the first thing the fellows know their officers will have shoved down their throats a new regulation prohibiting everything except crystalcontrol; that Headquarters is trying to get the Government to cancel the temporary operator's certificate and confine licenses to those who can travel to the Supervisor's office for examination; that the League used to protect amateur radio but now only howls it down; that things would be better if QST would publish some information which would help amateurs instead of trying to kick them off the air. And more to the same general effect.

This, it seems, is what comes of efforts on our part to write "constructive" editorials. There is, of course, the small consolation that is to be derived from the thought that an inactive organization wouldn't get any letters. We could, we suppose, arrange to fill this monthly page with some variety

\*700 Everett Ave., Collingswood, N. J. 08107

of innocuous pap that would escape comment. We like to think that intelligent comment on League policies is a sign of vitality, of good health in the old organization. But amateur radio would be in for a hard time of it if any considerable percentage of its adherents had the view that their officials were unfaithful to them and, consciously or unconsciously, were selling them out. We must conclude that somehow we have been failing in recent months, to put across our thoughts in an understandable way. Criticism of our operating practices, inside our family pages, takes on the complexion of persecution; suggestions for station improvement, intended to be helpful, are taken as high-handed attempts to dictate an impossible standard; explanations of why the Board considered something wise are considered an endeavor to sell our personal views.

Now let's kick around the issues confronting amateur radio in the 1930 proposal. The increasing number of amateurs was causing severe congestion in our bands. QRM was fierce and, certainly by today's standards, most of the signals were frightful. Although economical and efficient rectifiers were just coming on the scene, all-too-many amateurs used raw a.c. as the plate supply. Few amateurs were able to measure their frequency with sufficient accuracy even to insure that they were operating within the assigned bands. Some didn't care! Most transmitter were self-excited, single-tube, high-power oscillators and were wobbling all over the bands. Frequency stability often was a direct function of the wind velocity on the antenna system!

Something had to be done. The 1930 proposal, if and when adopted, would require that (1) amateur transmitters have adequately filtered d.c. plate supplies, (4) each station have means to assure that operation was within the amateur bands, (3) transmitters have good frequency stability, and (4) to compound the crime, amateurs would be required to keep logs!

Many old timers will recall how the opponents of the 1930 proposal bent their wrath on the ARRL. The editorial above reminds us that it was much like the situation today. League memberships were not renewed; some were cancelled, so as to keep QST away from their shacks. Anti-ARRL clubs and associations were formed and other publications kept the pot boiling by sympathizing with those who were against progress. It is interesting to note, however, that practically all amateurs heartily endorsed the new regulations after they became law. The opponents who dropped out of our ranks "because of the way the ARRL ruined ham radio" haven't been missed by anyone. Even RCA hasn't taken over any of the amateur frequencies as was rumored in 1930.

One cannot help but conjecture on how the present-day proposals will be viewed at the turn of the century. That will be another 35 years from now. If the 1930 proposal had not gone into effect would we have any amateur radio today? Will there be any amateur radio in the year 2000 if action isn't taken now to improve present-day conditions?

with regard to proper operation of linear amplifiers, but some radio amateurs are not aware of the importance of the signal quality required from the exciter unit. Unfortunately, the defects present in the output signal of the exciter are magnified by the linear amplifier. Because of this, a number of somewhat horrendous signals are heard on the various amateur radio bands. For a.m. linear operation, the r.f. output from the exciter must be free from hum, spurious energy and improper modulation characteristics. The c.w. signal, which is used to excite the linear amplifier, must be similarly clean, and without key clicks and thumps.

This article describes a low-power a.m./c.w. exciter, tailored to use with Class AB<sub>1</sub> linear amplifiers, and capable of producing a clean excitation source for this mode of operation. A description of an attenuator box is included in the text. It will permit swamping out of excessive driving power to the amplifier used, and is suitable for a.m. or c.w. operation. It will work well with the equipment described in this article, but can also be used with other exciter/linear-amplifier combinations.

#### The Circuit

Two 6CX8 tubes are employed in the r.f. section of the exciter (Fig. 2). Sufficient power output is developed to fully excite a 4CX250 tube, operating in the AB<sub>1</sub> mode. A regulated screen voltage is supplied to the oscillator stage (V<sub>1A</sub>) to prevent chirp, caused by changes in \*Assistant Technical Editor, OST.


The exciter described in this article will provide a chirp-free, shaped e.w. note and will produce a well-modulated a.m. signal. Used either as a low-power transmitter, or as a driver for an a.m. linear amplifier, this unit can satisfy a host of needs in the v.h.f. station. R.f. isolation protects the speech and modulator stages from the feedback ills that are common to many v.h.f. phone rigs.

power-supply voltage, during c.w. operation. This same feature contributes to better stability of the a.m. signal. The crystal-v.f.o. switch,  $S_1$ , converts  $V_{1A}$  from an oscillator to an amplifier when the switch is placed in the v.f.o. position. An external v.f.o. can then be attached at  $J_1$ , supplying an 8- or 24-Mc. signal to the exciter. With  $S_1$  in the crystal position (open), standard 8-Mc. crystals can be used for frequency control. The tuned circuits,  $L_1$ ,  $L_2$ , and  $L_3$ , have sufficiently broad response to permit output frequency excursions of 1 Mc. without need for retuning the stages. A gimmick capacitor is used to neutralize the p.a. stage  $(V_{20})$  and is necessary if stable operation is to be secured. The screen-grid capacitor, C1, is series-resonant at 144 Mc. and aids in stabilization of the output stage. For c.w. operation, the cathodes of  $V_{2A}$  and  $V_{2B}$  are connected in parallel and keyed at  $J_2$ . A shaping network, consisting of a 0.47-μf. capacitor and a 1000-ohm resistor, is connected between the keyed cathodes and the key jack. This network

## An A.M./C.W. Exciter for 144 Mc.

A Clean Signal for the AB<sub>1</sub> Linear

BY DOUG DeMAW,\* WICER



A top-chassis view of the low-power exciter. Shown at the right—a 5-watt step attenuator for reducing the output of the exciter when used with a linear amplifier.

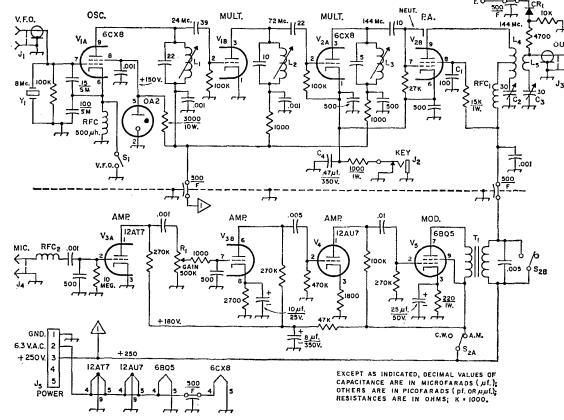


Fig. 2—Schematic diagram of the 2-meter assembly. Resistors are ½-watt composition type unless otherwise noted Capacitors are disk ceramic except those bearing polarity markings, which are electrolytic.

F indicates feedthrough type. SM is silver mica.

C1-100-pf. disk ceramic with pigtails cut to 1/4-inch length.

C2, C3-30 pf. variable (Hammarlund MAC-30).

C<sub>4</sub>—.47-u. mylar or molded paper capacitor.

CR1-1N34A.

E-One terminal of feedthrough capacitor.

J<sub>1</sub>—BNC chassis receptacle (UG-290/U).

J<sub>2</sub>—Closed-circuit key jack.

J<sub>3</sub>—Coax chassis connector (SO-239).

J<sub>4</sub>—Microphone connector.

J<sub>6</sub>—5-pin male chassis connector (Amphenol 86-CP5).

L<sub>1</sub>—11 turns No. 24 enam. close-wound on 3/6-inch diam. iron-slug form.

L<sub>2</sub>—5 turns No. 24 enam. close-wound on ¼-inch diam. iron-slug form.

eliminates make-and-break clicks, resulting in a well-shaped keying characteristic. An r.f.-sampling test point (E) is available for tuneup of the exciter.

Special attention was given to the audio section of the exciter in an effort to reduce distortion to a minimum, while making certain that 100 per cent modulation was possible. The modulator is capable of producing far more audio than is necessary, which permits the 6BQ5 tube to operate below the point where distortion becomes a significant consideration. R.f. filtering is used at  $J_4$ , and at the grid of  $V_{3B}$ , to prevent the

L<sub>3</sub>—2 turns No. 20 bus wire, spaced to occupy ¼-inch area on ¼-inch dia. iron-slug form.

L4—6 turns No. 20 bus, ½-inch dia. x 1 inch long, center tapped.

L<sub>5</sub>—2 turns No. 22 insulated hook-up wire, ¾-inch dia. inserted into center of L<sub>4</sub>.

R<sub>1</sub>-0.5 megohm control, audio taper.

RFC<sub>1</sub>, RFC<sub>2</sub>—1.8- $\mu$ h. r.f. choke (Ohmite Z-144).

S<sub>1</sub>—S.p.s.t. slide switch.

S<sub>2</sub>—D.p.d.t. toggle switch.

T<sub>1</sub>—5-watt modulation transformer (Stancor A-3812 using one half of center-tapped winding as primary).

Y<sub>1</sub>—8-Mc. fundamental crystal.

squealing and howling common to many v.h.f. transmitters. Additional r.f. isolation is offered by the shield partition which divides the two halves of the chassis. The intercircuit wiring, which passes through this shield, is routed through FT (feedthrough) capacitors to aid further in decoupling. Three stages of speech amplification are used, to avoid having marginal speech gain—a shortcoming of many v.h.f. transmitters. The values chosen for the coupling capacitors, grid resistors and plate resistors in the modulator will provide optimum response in the 400- to 3000-cycle range. This system

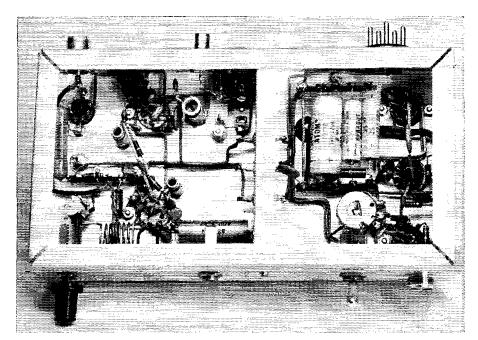


Fig. 3—Under-chassis view of the exciter, showing the r.f. circuitry in the left-hand compartment. The modulator is contained in the boxed-in area on the right.

helps to eliminate the hum component in the signal, while passing the most effective portion of the voice range. Switch  $S_2$  disables the modulator during e.w. operation and shorts out the secondary winding of  $T_1$ .

The power supply requirements for the exciter are 250 volts at 150 ma. and 6.3 volts at 3 amperes. A measured r.f. power output of 2.1 watts

was secured, using a Thruline watt-meter terminated by a 50-ohm non-inductive dummy load.

#### Construction

The 2-meter exciter is built on a  $9\frac{1}{2} \times 5 \times 2$ -inch aluminum chassis. The circuit wiring in the r.f. section of the chassis should be carried out in the manner shown in Fig. 3. All leads carrying




Fig. 4—Close-up view of the r.f. attenuator assembly. The pilot lamps are mounted in %-inch rubber grommets.

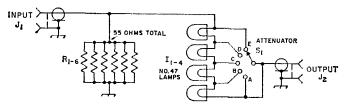


Fig. 5—Schematic diagram of the r.f. attenuator.

11-14, inc.—No. 47 pilot lamps. J<sub>1</sub>, J<sub>2</sub>—Coax chassis connectors (SO-239). R<sub>1</sub>-R<sub>6</sub>, inc.-330-ohm, 1-watt carbon resistors. S<sub>1</sub>-Single pole, 5-position ceramic wafer switch, nonshorting.

r.f. should be kept as short and direct as possible, to minimize the possibility of stray inductance. Similar treatment should be given to the leads on the various bypass capacitors and resistors used in the r.f. circuitry.

Two crystal sockets are mounted on the chassis to facilitate using both the popular F'T-243 units and the less-common pin size of another war-surplus type crystal. Since the latter was added as a convenience for the author, it is not necessary for the constructor to include the extra socket.

The v.f.o. input jack,  $J_1$ , and the crystal/v.f.o. switch are located on the rear apron of the chassis near  $V_1$ . Ceramic tube sockets are used at  $V_1$  and  $V_2$ , reducing r.f. losses in that part of the circuit. The key jack and its related shaping network are near the front edge of the chassis. The plate-tank inductor and capacitors  $C_2$  and  $C_8$  are to the left of this area (Fig. 3). The r.f. output jack,  $J_3$ , is located on the rear of the chassis and is connected to L<sub>5</sub> through a short length of 50-ohm subminax coax cable.

Turning next to the audio portion of the assembly, the microphone connector and phone/ c.w. switch are on the front wall of the chassis. The modulation-level control is mounted on the top surface of the chassis and is adjacent to  $V_3$  and  $S_2$ . The power-supply connector,  $J_5$ , is located on the rear wall of the chassis, near the 6BQ5 modulator tube. Test point E is between  $C_3$  and the 0A2 voltage-regulator tube. An aluminum plate, with four rubber feet attached, is used to enclose the bottom of the chassis after the final testing is completed.

#### Tune-up and Operation

Prior to applying the B-plus and filament voltages to the completed exciter, place the tubes in their sockets and adjust coils  $L_1$ ,  $L_2$  and  $L_3$ to resonance with a grid-dip meter. The correct frequency for each of these inductors is shown in Fig. 2. Next, attach a dummy load at  $J_3$  and apply power to the unit, using either crystal or v.f.o. control. The power swamper described later in this article will serve as a dummy load during tuneup and testing. A v.t.v.m., adjusted to read 0-15 volts d.c., can be attached between test point E and ground. Observing the reading on the v.t.v.m. meter, adjust  $L_1$  through  $L_5$  for maximum indication, which should be in the region of 5 volts after all stages are peaked. The spacing between  $L_4$  and  $L_5$  can be adjusted until

optimum power output is secured.

The next step will be to neutralize the p.a. stage. Temporarily disconnect the plate and screen voltage from  $V_{2B}$  and attach a sensitive r.f. sampling device at  $J_3$ . The detector can be a 2-meter field-strength meter connected to the exciter by a short length of coax cable, with a 50- or 100-microampere meter for an indicating device. Instruments of this type are described in the ARRL Handbook, under Measurements. Then the neutralizing stub (black wire to the immediate right of  $L_4$  in Fig. 3) is moved back and forth near  $L_4$ , with the exciter operating in the c.w. position, until a minimum reading is noted on the neutralizing indicator's meter. The spacing shown between the stub and  $L_4$ , in Fig. 3. is typical.

In checking the modulator portion of the circuit, a No. 47 pilot lamp can be substituted for the dummy load at  $J_3$ . Tune the transmitter for maximum bulb brilliancy by adjusting  $C_2$  and C<sub>3</sub>. With a crystal or ceramic microphone connected to  $J_4$ , and with the switch  $S_2$  in the voice position, adjust  $R_1$  while speaking into the microphone. When the bulb shows an increase in brilliancy (about 25 per cent), a suitable setting for  $R_1$  will have been reached. Further adjustment of the audio level can be carried out with the help of other stations after the transmitter is placed in actual on-the-air operation. If an oscilloscope is available, a more satisfactory setting for  $R_1$  can be established and will permit thorough evaluation of the exciter's waveform. This method is recommended if 100 per cent modulation is desired.

Operating conditions for the transmitter are as follows: Oscillator plate current, 18 ma.; tripler plate current, 10 ma.; doubler plate current, 8 ma.; final grid current, 1.5 ma.; amplifier plate and screen current (combined value) 34 ma.; modulator plate current, 50 ma.

#### The Swamping Device

In some instances it will be desirable to include provision for attenuating the output signal from the exciter before applying it to a linear amplifier. It is better to "swamp out" a portion of the excess r.f. drive than to detune the last stage of the exciter, or grid circuit of the linear, in an effort to reduce the level of signal input to the amplifier. The modulator portion of the exciter should at all times have a proper load to look

(Continued on page 162)

#### Crisis in the Caribbean-I

Amateur Radio Supplies Communications During the Dominican Republic Upheaval

BY FRED LAUN, W9SZR/HI8XAL\*

Here is another inspiring story of amateur emergency communications—this time during civil upheaval rather than natural disaster. These summaries are by men closely involved in communications with the Dominican Republic—a U.S. Information Service officer, the SCM of the nearest island supplying relief, and a military unit commander.

SHORTLY after noon on Saturday, April 4, I was on the air with my Hallicrafters SR-150 from my home in Santo Domingo talking to a good friend—Herman Greve, W9EWC—back in my home state of Wisconsin. Suddenly it seemed that all the auto horns in Santo Domingo were honking in unison. The Dominican revolution had begun.

The following day, Sunday, with the first word of Dominican events having reached news media in the U.S., Herman and 1 set up an emergency channel and proceeded to handle messages and direct communications to relatives and friends of people here in Santo Domingo, just to let everyone know that everything was all right. On Monday, we continued handling messages in this fashion, though the great bulk of message traffic at this time was being handled at this end by Howard Shoemake, HISXHS, a Baptist missionary here.

On Monday evening, the Embassy asked me to try contact with the Naval fleet steaming toward Santo Domingo. The frequency was some kc. away from the coverage of my SR-150, but fortunately in range of the padder on the v.f.o. Contact was established first from my house on April 26, the day before the evacuation, and again all during the day of the evacuation, on April 27. During this time, I was the only direct link between the carrier Bexer and the embassy, and all operations were coordinated in this way.


During the day, the National Palace, about six blocks away, was under heavy attack by planes and was also being shelled by Dominican ships, but the electric power somehow stayed on. Local staffer Juan Isidro Jimenez R. was extremely helpful during this time in relaying incoming messages by telephone to the embassy. Finally the necessity for telephone communications was alleviated when I was brought a walkietalkie, with which I could communicate to the embassy.

Around nightfall, a machine gun opened up only two doors away from my house, and I decided it was time to move. I packed a suitcase and all my radio equipment and headed for Public Affairs Officer Malcolm McLean's house near the U.S. Embassy, to spend the night.

The next day — Wednesday — Peace Corps Director Bob Satin urgently needed to find out if the fleet had drugs available which were required by the Dominican Red Cross. There were still no direct communications with the fleet other than my radio, so he and I set the rig up in my car on the embassy grounds and contact was immediately established.

This went on for four days straight, during which time I went through one battery and was pretty well about to expend another, and during which time my engine ran constantly — including the five minutes each day when we floor-boarded the accelerator and watched the columns of black snoke come out of the exhaust! (The car runs fine today, however — apparently we managed to keep too much carbon from getting deposited on the valves.)

During this time, San Isidro AFB, where all the MATS planes were putting down, and the San Juan Naval Base both entered the net, and this enabled the Embassy to have direct communications with them as well. Everybody from the Ambassador on down was in my car at one time or another conversing with various officials on shipboard, and I was quick to emphasize to all



The author operating from the Dominican Republic.

<sup>\*</sup>Assistant Information Officer, American Embassy, Santo Domingo, Dominican Republic

that were it not for ham radio they would not have been able to depend on the availability of this equipment in times of emergencies—for it would not have been here.

When the Marines arrived on the Embassy grounds with their equipment—about 300 watts p.e.p. and a 30-foot vertical whip—to their great amazement, and mine, the Boxer could barely copy them. So, instead of having my rig taken out of service as I had hoped, I was provided with three Marine operators who continued using my rig for most communications. At this point I was rather proud of my home-brew all-band mobile whip. Sniper fire was a normal occurrence each night but fortunately the car was in a fairly well-protected spot.

The station kept on going without a whimper all through the operation, despite the fact that the car was in the sun for most of each day causing the temperature inside the car to soar. And with the car doors open to provide a cooling breeze for the operators, every helicopter touching down on the Embassy grounds inevitably blew all manner of dust and dirt into the car, much of which filtered its way into the SR-150 itself. In light of all of this, performance was fantastic.

I was finally able to shut down on May 2, but by May 7 I again set up the SR-150 in Mr. Mc-Lean's house using a hastily-erected antenna when it became evident that if Voice of America correspondent Harry Caicedo was going to file his copy with regularity, a backup circuit was needed. Contact was established with a friend of mine in Washington, Jack Colson, W3TMZ, and regular schedules were initiated. Despite the fact that we have three teletype circuits and the telephone available, on three separate occasions all of those circuits were out and we had to resort to 14-Mc. c.w. to get our press and official traffic through. The Embassy, of course, has a full-time RTTY circuit to Washington, but that circuit, which was overloaded with traffic, was not available to us except for messages of extreme importance. On the Washington end of the circuit, Karl Medrow, W3MCG, Paul Rockwell, W3AFM, and Dick Young, W3PZW, in addition to Jack, were most helpful. I was not putting a very good signal up Washington way with the temporary antenna, but Karl and Dick sat there by the typewriters and did a beautiful job of copying traffic, proving that the contest men can still come through in other situations when the necessity presents itself. (Of course Karl is still very active in NTS work.) To this day, under the direction of Vic Clark, W4KFC, Potomac Valley Radio Club members are taking turns monitoring on sked in case our communications happen to fail. Incidentally, PVRC member Ray Aylor, W3DVO, was on this end helping push traffic with me when his duties as temporary engineer for about eight radio stations down here would permit.

U.S. contacts which provided the greatest service for the Dominican net on 14347 were K. G. Bozo, K4PYV, at W4NTR; W4TDT; W4ESJ; W4SHA; K4WCC with K5JEH operating;

K4FFB; K4CG; K4CGC (another PVRC man); W4YPI and W3ZKH (also PVRC). On the minus side, my efforts to use a particular phone net on 14.3 Mc. were met with almost complete frustration in the early part of the crisis — these ops are more interested in checking in stations than they are in handling traffic. And when it came right down to it, c.w. was far more useful than s.s.b. in handling press traffic. We tried pushing a 400-word story to VOA with HI8NSF's kw. of s.s.b., and it took 30 minutes vs. about 10 minutes average on c.w. for same from my 150-watter. Short personal remarks are a different thing, of course.

Many hams have fared poorly here. About half in the city of Santo Domingo have lost their equipment to one or the other of the contending factions, who sorely needed it for communications between different units of their respective forces. I lost a Viking Ranger which HISWSR was using in his home at the time the thing broke out. As I have impressed upon Embassy officials here, my SR-150 would also have been at HISWSR's house had I not obtained my own call as a result of the reciprocal operating agreement signed here.

One unfortunate incident resulted when an over-eager lieutenant ordered three Dominican radio amateurs to close down. American hams here went off the air at the same time in protest, and notified the Embassy that no longer would any traffic be handled by amateur radio. The Ambassador immediately ordered the military authorities to rescind any such actions that their personnel had taken.

The actions of American hams here—especially HI8XRM, who handled health & welfare messages with the Dominican Republic Embassy in Washington, and HI8XHS—have served to insure that no matter how this event ends up, American applications for operating permits here in the future will be given the most sympathetic consideration.

# Crisis in the Caribbean-II

BY JOSE E. SALDAÑA, KP4JM\*

Rom the very first day, communications were interrupted and a steady stream of refugees began arriving in KP4-land. The needs for communication of a group like this could have been normally handled via commercial means. However, the situation in the Dominican Republic, one of the two nations sharing the island of Hispaniola. was different. Within the country everything came to a standstill. Services, communications, government controls, etc. ceased to

\*SCM West Indies, Section, ARRL.



The Stateside anchor for much of the Dominican Republic relief traffic was W4NTR at the Marine Corps head-quarters in Arlington, Virginia. One of its operators, shown above, is K4PYV who has furnished us with the calls of additional stations assisting in the crisis: H18CLU, H13XRD, YV5BAW, K4AED, W4VBQ, KZ5VR, K4UCF, K4BNY, K4CRU, K4JGU, KP4AXM, KP4BMG, K4DKU, K5DZV and W2CPI.

operate overnight. Telephones were out of order, cable lines loaded with official traffic and press information, radio broadcast stations off the air: in very few words, "king size commo. chaos." What little communications plant was left in operation was used for official purposes only and the Dominican population was depending on amateurs to communicate within the country and with the outside world. By the end of the first week KP4-land was invaded by 5000 refugees all trying at the same time to communicate either with their families back in the Dominican Republic or with friends and relatives elsewhere. Red Cross and other government agencies took over from where the U.S. Navy had left off by providing transportation for these people. A call went out for KP4s to help and immediately amateurs throughout Puerto Rico answered the appeal for assistance and aid in the communication problem. The total mobilization of KP4 amateurs took a matter of hours. From here on the show was on the road and hams all over Puerto Rico and the Dominican Republic started to show what amateur radio can do to serve humanity. Traffic of all kinds poured into KP4-land by the thousands — Red Cross welfare messages, family and personal traffic of all sorts, requests for medical supplies, plasma, blood, surgical teams and field hospitals. With the further deterioration of the situation and the increased military activity urgent Red Cross requests for medical supplies took top priority. Traffic has been handled on an around-the-clock basis on 7240, 3830 and 14,347 through the Dominican Emergency Net. A good deal of the Dominican Red Cross traffic to O.A.S. Washington, D.C., went via amateur radio through KP4-land. So far more than 5,000 messages have been handled by amateurs in Puerto Rico. To KP4 TL, BL, BBN, JM, WR, WT, VH, ZC, DP, AWX, AVB, AXC, AXS, AW, BKP, BKY, ACQ, AST, ANH, CKV, AXM, CV, HM, ES, BY, ARW, KE, ASN, CLC, CKW, RE, AQT, APB, MS, GN and CO; HIS LGN, JSM, PP, RO, NSF, JBA, RNM, MI, MV, JTG, WPC, XFB, XHS, JDA, AAD, NEP, TEP, CLU, RBG, ELS; HI3 LJP, XDA, FM, NCL, ABB, JR, DAC, XEG, BNL, JBR, AB, PC, XRM; HI4 ARM; HI7 EJM, JR and EJE—a hearty "well done!"

# COMPANY A {ABN} 313TH ARMY SECURITY AGENCY BATTALION

APO, New York, New York, 09478

25 June 1965

To the Editor, QST:

On behalf of the officers and men of this unit, I would like to commend Mr. Dick Ely, WA4VHM, and Mr. Larry Gresham, WA4HCL, of Memphis, Tennessee for meritorious service.

On 29 April 1965, we were deployed to the Dominican Republic with very little advance notice. Personal affairs of the men were not properly settled and morale was extremely low for many of the men due to the sudden departure and separation from their families. Mail was very slow in arriving during the early days here, adding to the morale problems. Naturally, every member of this unit desired to talk with his family in the states, and this is where WA4VHM and WA4HCL assisted us so ably.

One of our amateur operators sent a CQ. Dick answered the call and said he would be happy to handle our traffic; he also called Larry on the landline, who checked into the net and stood by in case his assistance was requested. Since that time, these two men have alternated to handle over a hundred messages for this unit. It has taken four hours a day for the past month of both Dick's and Larry's time to do this. Each time an operator or myself would try to thank them they would reply "no thanks required, give me another." Their efforts have been one of the most significant factors in the high morale of this unit and oftentimes a significant stabilizing factor to the families of personnel in this unit.

Any recognition your organization can give them will be greatly appreciated by myself, our amateurs—WA2UTX, K3EHZ, WA4QHZ, and WA0CTZ—and the entire unit.

Sincerely,

HAROLD G. MCCOY, WA4YKM 1/LT. AIS
Commanding

# • Beginner and Novice

# An 80- and 40-Meter Transistorized Converter

Low-Cost Reception for Portable Operation

BY LEWIS G. McCOY,\* WIICP

A common request received here at Headquarters is for a simple, battery-powered, receiving setup to be used when hams are away from home on camping trips and so forth. This article describes such a setup for the 80- and 40-meter bands, for listening to a.m., s.s.b., or c.w. It uses a transistorized converter working into an automobile radio, preferably also transistorized for minimum power drain.

For the last year or so, several mail order houses have been selling completely transistorized automobile radios for about \$20. Another source of such radios is the automobile junk yard; completely transistorized automobile radios have been in existence for several years now and they can be found in cars hitting the junk yards these days. Such a radio makes a good tunable i.f. for a crystal-controlled converter.

The prices on transistors that can be used in a converter for 80 and 40 have dropped appreciably in the last few years. The SK-3006 used in the converter shown in Fig. 1 is now selling for slightly more than one dollar, and makes an excellent oscillator or mixer. The big advantage


\* Beginner and Novice Editor.

in this case is that the converter is powered by a 9-volt battery and the total drain is so low—only a few milliamperes—that the battery should last almost as long as its normal shelf life.

The average transistor type auto radio draws about 300 ma. and can be powered from a 12-volt car battery. If you are not afraid to dig into the auto radio the audio power transistor can be disconnected and headphones used with a total drain from the set of only a few milliamperes. In this case, the radio could be powered from battery pack made up of eight 1½-volt flashlight cells connected in series to provide 12 volts. Such a receiving setup will provide a fairly good communications receiver for 80 and 40, and will be truly portable.

#### Converter Circuit Description

The converter circuit, Fig. 1, consists of a mixer and crystal-controlled oscillator arrangement. The incoming signal is coupled to the base of  $Q_1$  via a link from the  $L_2C_1$  circuit. A signal from the crystal-controlled oscillator  $Q_2$  is also fed to the mixer and the resulting output is peaked with the  $C_2L_4$  combination and then fed



This is what the completed converter looks like. The cover of the Minibox has been cut out at the top to provide access to the top of the coil form for quick changing. At the upper right is the Off-On-B.F.O, switch. Just below the crystals is the power switch.

In answer to many requests, here is a low-cost 80- and 40-meter receiving setup that lends itself to portable or mobile operation - and makes a good home receiver, too.

into the b.c. receiver, which can be tuned from 550 to 1050 kc. for 80-meter coverage and from 550 to 850 kc. for 40 meters. Q<sub>3</sub> is the beatfrequency-oscillator transistor which oscillates in the 262 kc. region, the intermediate frequency used in the majority of automobile radios. The output from the b.f.o. can be coupled directly to the input of the b.c. set or, for better b.f.o. action, directly into the i.f. or detector circuit of the b.c. set. Band selection is accomplished by plug-in coils for the input circuit,  $L_1L_2L_3$ , and by  $S_1$  for switching the oscillator crystals and plate circuit.  $S_2$  is a 2-pole 3-position switch; first position, converter off, next, converter on, and third, b.f.o. on.


#### Construction Information

As pointed out in previous articles, it is getting more and more difficult to get ordinary parts for building your own gear so we like to include a little information on "where." The Miller slug-tuned coils used for  $L_4$ ,  $L_6$  and  $L_8$  are available from most of the mail-order houses, as are also the two variable capacitors. Incidentally, any of the small variables having a maximum capacitance of 140-pf. can be used, and these are quite common in junk boxes. While a specific type of switch is mentioned for  $S_2$ , any 2-pole 3-position switch can be used.

The converter is built into a  $4 \times 5 \times 6$ -inch Minibox, with most of the components mounted on a shelf made from a piece of aluminum, 4 × 6 inches, fitted into the box. The shelf is mounted three inches from the bottom of the box so that the plug-in coil form projects far enough above the top of the box to be readily

accessible for changing.

The layout shown in the photographs should



Mounted on the front wall at the upper left are C1 and C2. The battery is held in place on the right side by a small piece of aluminum. In the upper right corner are the oscillator crystal and tank circuit switch.

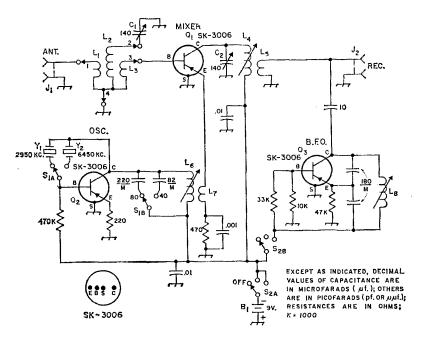


Fig. 1—Circuit diagram of the transistor converter. Fixed capacitors of decimal value are disk ceramic, M = mica. All resistors are ½-watt composition.

 $C_1$ ,  $C_2$ —140-pf. variable (Hammarlund APC-140-B).  $B_1$ —9-volt transistor battery.

 $J_1$ ,  $J_2$ —Phono jacks.

L<sub>1</sub>, L<sub>2</sub>, L<sub>3</sub>—3.5 Mc.: L<sub>1</sub>, 9 turns No. 24, 32 turns per inch, 1-inch diam. L<sub>2</sub>, 32 turns No. 24, 32 turns per inch, 1-inch diam. (L<sub>1</sub>, L<sub>2</sub> made from a single length of B&W Miniductor type 3016; see text). L<sub>3</sub>, 10 turns No. 28 or 30 enamel-covered wire, wound on cold end of L<sub>2</sub>. 7 Mc.: L<sub>1</sub>, 7 turns No. 24, 32 turns per inch, ¾-inch diam. L<sub>2</sub>, 20 turns No. 24, 32 turns per inch, ¾-inch diam. (L<sub>1</sub>, L<sub>2</sub> made from single length of B&W Miniductor type 3012; see text).

be followed, particularly in mounting the plug-in coil socket and  $C_1$ . Transistor sockets were used in this unit, since the danger of burning out a transistor when soldering its leads is eliminated by the use of sockets.

If you want to solder the transistor leads directly, certain precautions should be observed. Always use extreme care when soldering transistor or other semiconductor leads or terminals where the leads are attached. Make all solder connections as far from the body of transistor as possible. Always use a heat sink, such as a metal clip, attached to the lead being soldered between the body of the transistor and the solder point. The metal clip will conduct heat away from the body of transistor. In other words, always treat a transistor as a delicate device. By the same token, be sure before applying power that the circuit is wired correctly. Check and double-check your wiring, otherwise you may have an error - and it only takes an instant for a transistor to be ruined.

You'll note in Fig. 1 that we have included a diagram of the leads for an SK-3006 and have  $L_3$ , 7 turns No. 28 or 30 enamel-covered wire, wound on cold end of  $L_2$ .

L4—Slug-tuned coil, 190 to 330  $\mu$ h. (Miller 4513).

L<sub>5</sub>—30 turns of No. 30 enamel, wound on cold end of L<sub>4</sub>, see text.

L<sub>6</sub>—Slug-tuned coil, 6.7 to 15  $\mu$ h. (Miller 4406).

L7-Four turns No. 28 enamel wound over Ln.

L<sub>8</sub>—Slug-tuned coil, 3.3 to 4.1 mh. (Miller 21A333RBI).  $Q_1$ ,  $Q_2$ ,  $Q_3$ —RCA type SK-3006.

S<sub>1</sub>—Double-pole, double-throw toggle.

S<sub>2</sub>—Double-pole, three position wafer (Mallory 3222J).

Y1, Y2-3.5-Mc. band, 2950 kc.; 7-Mc. band, 6450 kc.

also labeled each of the transistor leads in the circuit; B= base, E= emitter, C= collector, and S= internal shield.

Coupling links  $L_5$  and  $L_7$  are made from enameled wire.  $L_5$  consists of 30 turns of wire scramble wound around the cold end (the end bypassed by 0.01  $\mu$ f.) of  $L_4$ . A small piece of electrical tape is wound around over the two coils to hold  $L_5$  in place. When scraping away the enamel be careful that the ends of  $L_5$  don't short to the terminal of  $L_4$ . The  $L_6$  winding is first covered with a piece of tape and then  $L_7$  is wound directly over  $L_6$  and positioned near the cold end of  $L_6$ .

The  $L_1L_2L_3$  combination is made up and then mounted inside a  $1\frac{1}{4}$ -inch-diameter coil form.  $L_1$  and  $L_2$  are made from single lengths of coil stock, the coils being separated by the space of a single turn. Unwind about one turn from the end of the coil stock to provide enough lead length to reach through the plug-in coil pin. Next, count off the correct number of turns for  $L_1$  and then cut the wire at the next turn. Unwind the two ends at this point and solder

enough additional lead to each wire to reach through the coil-form pins. Count off the number of turns for  $L_2$ , unwind enough lead length, and then trim off the excess.  $L_3$  consists of enamel-covered wire wound between the turns of  $L_2$  at the cold end (ground end in this case), leaving enough lead length to fit down into the pins. The coil assembly is then mounted in the form with the leads fed down through the pins. The leads should be shortened up as much as possible and then soldered.

#### Tune Up and Adjustments

Use a short lead of shielded cable — about 10 inches of RG-58/U, for example )— to connect the converter to the receiver. Turn on both units and check to make sure that crystal-oscillator is operating. You can tune your regular station receiver to the crystal frequency and you'll hear the oscillator signal. Or a wavemeter or grid dip meter can be coupled to  $L_6$  and tuned to the crystal frequency. If you find that there is no oscillation, adjust the slug in  $L_6$ , trying it farther in or out of the form until the stage oscillates. We found that the slug was slightly disengaged (up into the coil form) from the winding when the stage oscillated.

Once you have the stage working on one band, switch  $S_1$  and try the other band. You may have to readjust the slug in  $L_6$  to find the setting that works for both bands. However, we built two versions of the unit and didn't find this particular adjustment critical. As a matter of fact, you may find that with an antenna connected to  $J_1$  you hear signals in the ham bands immediately. If so, tune both  $C_1$  and  $C_2$  for a peak.

You'll have to experiment with the adjustment of the slug in  $L_4$ . Tune in a signal on the low end of 80, near 3500 kc., and see if the

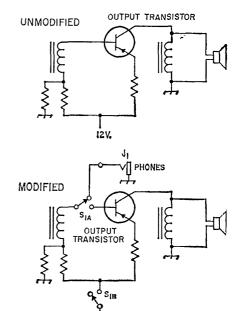



Fig. 2—Circuit of the automobile broadcast-set audio section before and after modification.

J<sub>1</sub>-Headphone jack.

S1-Double-pole, double-throw toggle.

tuning of  $C_2$  peaks the signal. If it doesn't, adjust the slug so that  $C_2$  does peak at this point. A few minutes experimenting will find the slug setting that permits  $C_2$  to peak any signal across the 80-meter band.

Next, switch  $S_2$  to the b.f.o. position. Tune in a c.w. signal (you may hear just thumps at



This top view of the inside of the converter shows the parts arrangement. The coil-slug adjustment and transistor near the switch are for the oscillator circuit. At the left rear are the coil and transistor for the b.f.o. The phono jack at the right is J<sub>1</sub> and J<sub>2</sub> to the left. Two holes are drilled in the back of the Minibox cover to clear the two jacks.

first), and adjust the slug in  $L_8$  until you hear the beat note come in. To keep the cost down and the circuit as simple as possible, we didn't put in a b.f.o. pitch control. You set the slug in  $L_8$  once and forget it. However, after you have become familiar with the converter operation the ideal setup is to adjust the slug so that you can copy an s.s.b. signal. Tune in an s.s.b. signal and by adjusting the slug and the tuning dial of the b.c. set you'll find a setting that provides s.s.b. copy. Once you've found the slug setting you can forget it.

Earlier we said that the b.f.o. output could be connected directly to the b.c. set input. However, this doesn't always provide good b.f.o. signal injection. The best place to put the signal is into the first i.f. stage or detector stage of the b.c. set. Instead of coupling the 10-pf. capacitor directly to the top of  $L_5$ , run an insulated lead (ordinary hookup wire is suitable) out of the converter and into the b.c. set. Make a small loop at the end of the hookup wire and place it near any of the transistors that are connected to the set's i.f. transformers, or near the leads going into one of the transformers. A little experimenting will show you the best spot. Once you find a location that provides a good beat note for copying s.s.b. or c.w., tape the lead to that spot. If you plan to use the b.c. set for broadcast listening, as you may do if it is mounted in an automobile, you can mount a phono jack on both the converter and radio for disconnecting the b.f.o. lead.

The power drain on the battery can be reduced for headphone listening. How to do it will of course depend on the circuit in your set. lf you don't have a circuit diagram you can locate the audio transistor by tracing back from the speaker leads. They should go from the speaker to an output transformer. The input leads of the transformer will be connected to the audio transistor, which in our case was a large job mounted on a heat sink on the back of the receiver. We rigged up a double-pole switch that opened the leads to the transistor and installed a headphone jack connected to the side of the driver transformer that normally fed the base of the audio transistor. Fig. 2 shows the circuit as modified. The audio level for headsets wasn't overpowering but it was sufficient for pleasant listening.

In conclusion, we found it was a lot of fun building up the converter and getting it working. However, the precautions about wiring transistors was not just idle talk—we burned out two of them by being careless!!

# • New Apparatus

#### Trav-Electric Power Pack



This little package is a field source of 120-volta.c. power in a lunch-box-sized package. The 29-pound unit will supply up to 175 watts of power. The uses of such a device are about unlimited for Field Day, running an electric drill at the top of a tower, or v.h.f. mountain-topping where the car won't go.


The heart of the Trav-Electric is a 25-amp. 12-volt storage battery, the size used on motorcycles. An inverter transforms the 12 volts d.c. from the battery to 120-volt a.c. power. The frequency of the 60 c.p.s. output is maintained within ½ c.p.s. with loads up to the rated output. After the unit has been in service, an internal charger is used to recharge the battery. This charger may be operated from a 12-volt automobile electrical system by a cord that plugs into the eigarette-lighter receptacle, or from 120-volt a.c.

A meter located on the top of the unit indicates the hours of anticipated output left and the charge rate of the internal battery. The power pack is constructed on a steel classis and has a copper-clad steel case. The battery is located in a separate compartment to protect the electronics from battery spillage. The Trav-Electric and other inverters are manufactured by the Terado Corporation, 1062½ Raymond Ave., St. Paul, Minnesota 55108. — WIKLK

#### Carter Drill-Tap Holder

The model DH-21 drill and tap holder shown in the photograph is a neat and useful item for the ham workshop. The top panel of the assembly is engraved with white letters on glossy black. The unit will hold 7 taps. 7 body drills, and 7 tap drills—for 2-56, 4-40, 6-32, 8-32, 10-32, 12-24, and ½-20 screws. It comes in kit form and can be assembled with a screwdriver in about 5 minutes. The unit is manufactured by the Carter Electronics Lab., 737 S. DeQuincy Street. Indianapolis. Indiana 46203. It measures 1½-inches high, 5-inches wide and 2-inches deep.

- W1CUT



QST for

# I NCEE Manitagina

# Inexpensive NCEF Monitoring

#### BY JACK GJOVAAG,\* W7UKI/Ø

The proposals set forth in the March 1965 issue of QST, for use of the National Calling and Emergency Frequencies (NCEF), can become a worthwhile program. Our public-service endeavors can readily be furthered if all amateur operators will cooperate in the program. The success of such an effort depends on two important things: Voluntarily reserving the full-time NCEFs for calling and emergency work only and monitoring these frequencies so that anyone requiring their use can get results.

Since many amateurs do not have a second receiver, monitoring of these channels may present certain problems. Amateur operators having two receivers may find it necessary to have them both tied up, on a full-time basis, as was the case with the author. What is obviously needed is an inexpensive receiver that can be set on the NCEF and turned on whenever we are in the shack. This article describes a simple, low-cost approach to this problem.

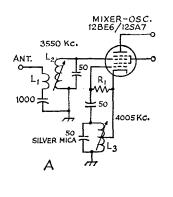
#### Selection and Modification

The monitor discussed in this article was built from an a.c.-d.c. broadcast-band receiver. There may be one of these units gathering dust in your attic, or perhaps you have an old Conelrad \*7019 Dartmouth, University City, Missouri 63136.

receiver that could be modified. On the other hand, radios of this variety can often be purchased from the local Goodwill Store (or similar) for a couple of dollars. The older models may have octal-type tubes, or even the local species, while the newer models will have the miniature variety of tubes. Both types are electrically similar and the following discussion applies to either kind.

The 3550-kc. channel was chosen for NCEF monitoring so that stability and image rejection would be less difficult to achieve. Reception of c.w. was made possible by causing the i.f. amplifier to oscillate, thus providing a beat-frequency oscillator.

The first step in modification is to remove the loop antenna, oscillator coil and tuning capacitor from the receiver. Generally, the oscillator coil will be found below the chassis, with the grid-leak network connected to it. The grid-leak resistor should be removed and placed between the cathode and grid No. 1 of the mixer-oscillator tube as shown in Fig. 1. Generally, this stage will contain a 12SA7, 14B8 or 12BE6 tube. Coils  $L_1$  and  $L_3$  are mounted in the space made vacant by the removal of the tuning capacitor. These coils can be wound on  $\frac{1}{2}$ -inch diameter iron-slug forms, taken from an old TV



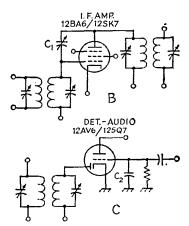


Fig. 1—Schematic diagrams showing the changes made in the circuitry of the a.c.-d.c. receiver. The modification to the mixer-oscillator stage is shown at A; modification to the i.f. stage at B, and changes to the audio amplifier are shown at C. Capacitor values are pf. Do not use chassis for ground return.

C1-Gimmick capacitor (see text).

C<sub>2</sub>-350 pf.

 $L_1$ —10 turns No. 28 enam. scramble-wound and spaced  $y_8$  inch from cold end of  $L_2$  on same form.

L<sub>2</sub>-65 turns No. 28 enam., scramble-wound on 1/4-inch

diam. iron-slug form.

L<sub>3</sub>—50 turns No. 28 enam., scramble-wound on ¼-inch diam. iron-slug form. Tap at 15 turns from cold end.

R1-Original grid-leak resistor (see text).

set. Other form diameters can be used, with appropriate modification to the number of scramble-wound turns used. This would have to be determined experimentally.

The connections to the oscillator coil  $(L_3)$ should be made with stiff wire, for best stability. The cold ends of coils  $L_2$  and  $L_3$  are returned to the negative terminal of the B supply, which can be located by tracing back to the negative lead on the filter capacitor. Most well-engineered a.c.-d.c. radios use a "floating" ground buss for reasons of electrical safety, thus preventing the use of the chassis as a return circuit. Next, the feedback capacitor  $(C_1)$  can be added to the i.f. stage. A one-inch length of stiff insulated wire is soldered to the grid pin of the i.f.-amplifier tube socket (12SK7 or 12BA6). Bend this gimmick-capacitor wire so that it is near the plate pin on the same tube socket. A 350-pf. capacitor is now added to the first audio-amplifier stage by soldering it between the grid pin of the tube socket (12SQ7 or 12AV6) and the negative return of the B supply. This will be necessary to prevent the r.f. voltage, caused by the oscillating i.f. stage, from biasing the audio amplifier stage to a reduced output level.

#### Final Adjustment

Final adjustment of the circuit can most easily be accomplished with the aid of a griddip meter. First, adjust  $L_2$  to 3500 kc. The oscillator coil,  $L_3$ , can be set to resonance at about 4000 kc. Turn the receiver on and adjust the gimmick capacitor  $(C_1)$  toward the plate pin of the i.f. amplifier until a slight thump is heard in the receiver's audio output. Bend this lead slightly beyond the point where the thump is heard. Connect the antenna to the receiver and adjust  $L_3$  until the 80-meter c.w. band is located. A calibrated signal generator, such as the BC-221, can be used to set the receiver on 3550 kc. If such a frequency meter is not available, a grid-dip meter can be used by tuning in its signal on the main station receiver at 3550 kc. and then adjusting the NCEF receiver to the same signal. Coil  $L_2$  can now be peaked for maximum signal response.

My monitor is fairly sensitive and has a wide passband which is an advantage in this case. Although the author has yet to hear a station using the NCEF, I am hopeful that the program will catch on and the monitor will receive regular workouts.

# 🔀 Strays 🐒



This is Glenn F. Van Blaricum, Jr., K9RCT, who was named co-Valedictorian of the June graduating class at the University of Illinois. Glen plans to return to the University in the Fall to study for a Master's Degree in Electrical Engineering on a Hughes Aircraft Fellowship.

WN4TTY sent in a clipping from the Nashville Tennessean which reported about a ham who placed a classified newspaper ad offering "home-brew equipment." Response to the ad came from folks wanting apparatus for making moonshine and a typical telephone call went like this: "I'm interested in your home-brew equipment." "Ok, what kind of license do you have." "License? Can you get a license? I've always made it on the sly."

W2JPX notes that commercial radiotelephone links the United States with only 88 other countries. Hams aren't doing too badly if the "commercials" can't make DXCC!

Sorry, but templates are not always available for equipment described in QST articles. If templates have been made up, we will mention that fact in the article. If the article doesn't mention templates, we haven't got 'em.

Charles Boegel, WØCVU, sent a letter of inquiry to a musical record company and signed his name and amateur call to the letter. The company replied: "I note your signature appears to be a radio station. There is no outlet so designated listed in the government books on broadcasting. Are you a new station?"



K4NAA was operated from the lobby of the Sheraton Park Hotel, Washington, D.C. as the official Armed Forces Communications and Electronics Association amateur radio station during the AFCEA convention in May. Two operating positions were used in conjunction with a display of antique Navy communications equipment. The station was manned by Marine Corps personnel from the Quantico Amateur Station, as well as Navy personnel from K4AA. Shown in the photograph are left to right: Frank Gunther, W2ALS, Col. W. J. Baird, AFCEA General Manager, and Staff Sargent R. E. Connelly. (Official U. S. Navy Photograph by D. S. Peterson, PH1, USN)

# June V.H.F. QSO Party Results

COMPILED BY ELLEN WHITE,\* WIYYM

Contest: Earnest struggle for superiority, victory, defense, etc. — Webster's.

The struggle for superiority is evident in a contest. But what is this superiority? Can a fine operator with poor equipment achieve superior results. Sure, if the competition is inferior or non-existent. The reverse is also true. The elements of a good competition are evident wherever you look in an ARRL V.H.F. QSO Party. In hotly contested big sections it's a really rough race because of the competition; in the scarcely populated remote sections it's tough because of propagation difficulties. The thrill of it all is to match your station and your operating abilities against others in your geographic area and then separate the men from the boys.

THE time was the weekend of June 12-13, 1965. The place was "The World Above 50 Mc." and conditions were . . . well, except for some sketchy sporadic-E, they were terrible. What was achieved during this period, is nevertheless. impressive. Without really good openings, hundreds of hams throughout the United States and Canada reported results ranging from a few to hundreds of exchanges on many bands. Those reporting numbered 451 in 61 sections of the ARRL field organization. Whether east or west, the big efforts show the results of intensive planning, organization and very often intense club interest. The really big scores come from versatile operation. Even a few contacts on a new band meant a larger overall multiplier and added appreciably to the score. The chart accompanying this report shows this very elo-

Although the chart herein does not permit the break-down of results above 420 Mc., numerous entries did make contacts there, as indicated in the section tabulation.

A surprisingly large number of section leaders from various parts of the country have earned section awards for single-band operation. For example, W3HC, W6ZRR and VE2ZX led their respective sections operating solely on two meters. Section toppers, with solo performances on six only, include: W1HIL W4CAH WA4JZT WA4LTS WA4VLD/6 WA4YFL/4 W5UQR WA7AKI K7QFW/7 K9YGR WA6CQG KØUDZ VE4HI and VE6OH. All section leaders are reminded that certificate awards are scheduled for September 15 mailing.

How many bands are you planning to operate in the September ARRL V.H.F. QSO Party?

#### Soapbox

"Two-meter activity was good with close to 100 contacts in all 9 sections of the state. The new Orange Section added zest in that the southern area of California isn't always contacted. Never before in 5 years of contesting from this area have we seen such activity from Southern California." — K6TJL/6. . . "Equipment problems:

Someone turned off the two-meter preamp, and it wasn't noticed for 10 hours; a 4CX25OB and socket burned up (sob); the Gonset II driver for 432 quit two minutes before a sked." - WA2JOQ. . . . "Conditions were about the poorest I've seen in the last 3 VHF affairs, even the common W2s were a rarity." - VE3DSE. . . . "Two opened up for a few hours Saturday night, excellent signals from Southern Virginia, Western N. Y. and Western Penna., but didn't even hear N. C., Ohio or VE3."—K30NW/3. ... "The best part of this contest was the food, band conditions were miserable. — VE3SAU. . . . "Never take an air-vane governed generator to high altitudes. All regulation ceases." - K60KC/6. . . . "Most satisfying contact was a new record for me on 432 Mc. to K60KC/6, Mt. Pinos, Southern California (300 miles). This was not prearranged." -- W6GDO. . . . "The only time we were really worried was when we were stopped by the police on Saturday morning and asked for a wide load permit for transporting the six-meter beam!" — WB2FXB.... "The first effort of our Bergen Amateur Radio Association and we couldn't blame a thing on Murphy; just us and the wind."—WB2ERM/2..."Noticed more c.w. activity than ever before."—W5PZ...."In general, conditions appeared poorer than a year ago, no hand openings of any sort."—VE2ZX...."One WØ answered me saying 'guess you have some sort of a contest going on up there so I won't keep you." - VEGOH. . . . "Conditions on 6 were typical of the June parties with sporadic openings. - K7BJV. . . . "Best 220 Mc. activity ever, even QRM!" - W2SEU. . . . "A good workout for Field Day for us what with mosquitoes, poison oak and run-down batteries."— IFB6KSI/6.... "Contrary to much advice, my stacked halos get out really well on two."— VE3DAW.



A little of what goes into a successful group effort is demonstrated by the crew of WA2PZE/2, the Long Island V.H.F. Society putting in a good show on four bands for over 15,600 points.


<sup>\*</sup> Assistant Communications Manager, ARRL.

#### **SCORES**

In the following tabulation, scores are listed by ARRL Divisions and Sections. Unless otherwise noted, the top scorer in each section receives a certificate award. Columns indicate the final score, the number of contacts, the section multiplier, and the bands used. A represents 50 Me.; B, 144 Me.; C, 220 Mc.; D, 420 Mc.; and E, 1215 Mc. or higher. Multiple-operator stations are shown at the end of each section tabulation. An asterisk denotes a Novice Award Winner.

ATLANTIC DIVISION	K2YNT/2 (11 oprs.)	W9AXT 84- 21- 4-B	GREAT LAKES
Delaware	16,769-380-41-ABCE	WN9OTN 60- 20- 3-B	DIVISION
	WB2TBQ/2 (5 oprs.) 1003-112- 9-AB	WA9KQD 48- 16- 3-B K9YZO 4- 4- 1-A	
W3HC 333- 37- 9-B K3NYG 68- 17- 4-A	WB2LZW (WB28 GUN LZW	K9JAM (7 oprs.)	Kentucky
W3KOI (12 oprs.)	RVE) 183- 69- 7-AB	3624-302-12-AB	WA48IQ 1200- 70-16-ABC
7878-303-26-AB	Western New York	K9MFE (4 oprs.)	WA48KP 000-101- 0 A
Eastern Pennsylvania		2951-227-13-AB	WA4ERT 700- 50-14-A W4SCC 154- 22- 7-A
	WA2VAI 2125-120-17-ABCD K2YCO 2100-129-15-ABCD	WA9MDX (5 oprs.) 2535-195-13-AB	K4QPJ/4 (K4QPJ,
K3IPM 17,388-382-42-ABCD K3FUL 5236-238-22-AB	WA2TH8/2	W9AML/9 (4 oprs.)	WAYQVQ
W3ETB 2145-143-15-A	1272-106-12-A	W9AML/9 (4 oprs.) 1708-122-14-AB	6048-224-27-AB
W3KGI 686- 49-14-AB	WA2KND 602- 86- 7-AB	K91HB (5 ODIN.)	15/16/12
K3LWY 90- 30- 3-A	WA2TEY 413- 59- 7-AB W2DJL 252- 63- 4-A	696- 87- 8-AB K9T8X (4 oprs.)	Michigan
WA3CIJ/3 84- 21- 4-AB WN3BKE 60- 20- 3-B	WA2EJS 219- 73- 3-A	357- 51- 7-AB	W8WOG/8 (4 oprs.)
K3ZXG 56- 14- 4-B	K2RFO 150- 50- 3-AB	K9HGX (8 oprs.)	4680-260-18-AB W8PLP/8 (5 oprs.)
WA3BGN 20- 10- 2-A	WB2PVS 70- 35- 2-A	252- 42- 6-AB	1560-130-12-AB
W3CCX/3 (19 oprs.)	K2BBJ 56- 28- 2-AB	Indiana	1000 100 12-AB
35,568-622-52-ABCD K3ONW/3 (4 oprs.)	WA2QKT 32- 16- 2-AB W2AGG 14- 7- 2-B	K9QCB 6750-245-27-	Ohio
13,547-437-31-AB	W2RHQ 10- 5- 1-D	ABCDE	W8JRN 1507-137-11-AB
K3JFL/3 (K3s FRN 1PW	WA2EHS 7- 7-1-A	K9QXS 4144-257-16-ABDE	WA8PAM 819- 91- 9-A
JFL) 12.540-407-30-ABC	WA2WEB/2 (10 oprs.)	K9KFR 605- 55-11-AB W9HVY 497- 71- 7-AB	WASLOW 638- 58-11-AB WASCXV 568- 71- 8-A
K3YFD (WA3ABZ,	19,228-407-44-ABCD	W9HVY 497- 71- 7-AB K9APH (K98 APH YIE,	WASKRE 510- 85- 6-AD
W3LUW, WA8WCW) 8613-319-27-AB	12.138-273-42-ABCD	WA9ASZ)	WASKRE 510- 85- 6-AB WNSNJR 345- 69- 5-B
W3ARW (W3s ARW, PMG,	K2CEH/2 (6 oprs.) 12.138-273-42-ABCD K2OVB/2 (5 oprs.)	2784-174-16-AB	M MOOOD 300- 60- 5-B
K3SQO)	10.476-283-36-ABC		W8JIN 145- 29- 5-A W8MVD 20- 10- 2-A
5436-135-36-ABCD	WA2JOQ (10 oprs.) 3674-163-22-ABC	Wisconsin	WA8MVD 20- 10- 2-A W8FAZ 2- 2- 1-B
K3YGH (4 oprs.) 5208-158-31-ABC	W2OW (19 oprs.)	K9YGR 7965-295-27-A WA9CBP	WASLEO 9, 1-1-X
W3VPJ (K38 ARR KBB	3400-200-17-AB	5035-265-19-AB	WASBOA/8 (14 oprs.) 13,225-529-25-AB
VTK) 594- 54-11-AB	W2MAU/2 (8 oprs.)	WA1BWF/92	13,225-529-25-AB
Maria	2010-121-15-ABCD K2ERQ (9 oprs.)	1027- 79-13-AB	W8CCI (6 oprs.) 9604-343-28-AB
MdD.C.	1180-118-10-AB	W9DHQ 406- 58- 7-B	K8CJY (5 oprs.)
K3OSZ 2044-146-14-AB W3LKU 2006-118-17-AB	WA2SHE (4 oprs.)	WA9JFM 357- 51- 7-B W9TQ 28- 7- 4-B	4180-207-20-ABD
W3DUL 1770-118-15-A	1128- 94-12-AB	W9TQ 28- 7- 4-B W9CIZ/9 (11 oprs.)	WASPUY (9 oprs.)
WA3CBC 1666- 98-17-AB K3YYP 1356-113-12-AB	K3UIU/2 (4 oprs.)	2025-135-15-AB	2314-178-13-AB W8VND (4 oprs.) 1197-133-9-BC
K3YYP 1356-113-12-AB	1128- 94-12-A W2RTG/2 (7 oprs.)		1197-133-9-BC
WA3AER 1161-129- 9-A K3MWQ 1160-116-10-AB	1092- 91-12-AB	DAKOTA DIVISION	WASNEL (WASS GRA NEL)
K3FPE 1044-116- 9-AB	WB2NUQ/2 (WB2NUQ,	Minnesota	340- 65- 5-AB
K3Z8X 1008-126- 8-A	W3CSG, K3LIA) 648- 72- 9-A	WAØCQG 112- 28- 4-A	W8UMD (WA8s MGD MGS MHC) 252- 36- 7-AB
K3YSI 960-120- 8-A	040- 12- 3-A	WADDWM (WAOS DWM	
K3WVJ 860- 86-10-B K3URE 832-104- 8-A	Western Pennsylvania	HRM JCX)	
K3PEJ 702-78-9-AB	W3BWU 2010-134-15-AB	808-101- 8-AB	HUDSON DIVISION
K3YVC 606-101- 6-A	W3DJM 216- 36- 6-A	South Dakota	
W3LUL 583-53-11-B	WA3CIA 159- 53- 3-A K3ZAP 60- 20- 3-A	KØUDZ 5292-189-28-A	Eastern New York
K3VIR 540- 60- 9-AB K3Y8Q 532- 76- 7-A	WN3CSH 32- 8- 4-B	KOCER 1332- 74-18-AB	K2GXJ 1840- 82-20-ABC
K3RWY 420- 70- 6-A	K3HKK/3 (7 oprs.)	KØFKJ 1173- 69-17-AB	WB2MYY 500- 50-10-AB
K8KEQ/3 384- 48- 8-B	5640-187-30-ABC	DUITE DUITE	W21P 248- 31- 8-B WB2LQF 30- 6- 5-B
W3PIH 371- 53- 7-B	K31WK/3 (5 oprs.) 4824-268-18-AB	DELTA DIVISION	WB2FKJ/2 (13 oprs.)
K3VGX1 336- 56- 6-AB WA3AJR 244- 61- 4-AB	W3QZF/3 (Multi-opr.)	Louistana	WB2FKJ/2 (13 oprs.) 22,990-366-55-ABCDE
K2UOP/3 215- 43- 5-A	301- 43- 7-A	W5UQR 1632- 68-24-A	WA2HRE/2 (6 oprs.)
K3NCQ 70- 35- 2-A		WA5DXA	9472-281-32-ABC WB2FXB (5 oprs.)
WA3AJ8 60- 30- 2-B WN3CFK 30- 10- 3-B	CONTROL OF PRINCIPAL	1368- 76-18-A K51FJ 1088- 68-16-A	9375-375-25-AB WA2USG/2 (WA28 USG
K3JUK/3 (K38 VGX VJY,	CENTRAL DIVISION	WA5IBT 215- 43- 5-A	WA2USG/2 (WA28 USG
W3HDZ)	Illinois		ZPD) 1000-100-10-B
8425-337-25-AB	WA9KAW	Tennessee	N.Y.CL. 1.
K3NXU (K3s NXU WLK) 1397-127-11-AB	(340-134-10-AB	WA4YFL/4	
K3VRS (K38 VAE VRS)	WA91PJ 1331-121-11-AB WA9KYE	2144-134-16-A	W2SEU 6501-168-33-ABC
1000-100-10-AB	1161-129- 9-AB	WA4CGA 2128-112-19-AB K4EJQ 650- 50-13-AB	WA2RTR/2 2880-160-18-AB
K3WVJ (K3s VFT WVJ)	KL7EBB/9	WA4HGO 477- 53- 9-A	WA2OTN
860- 86-10-B	1157- 89-13-AB	WA4UKM 216- 27- 8-AB	2496-156-16-AB
Southern New Jersen	WA9FIH 819-117- 7-AB WA9EEG 584- 73- 8-AB	K4FKO (K48 FKO FSH, W4TZG)	K2MUB 2200-100-22-A
WA2VBN	K9RVG 560-112- 5-B	4715-202-23-ABD	WB2QJA 1200-100-12-AB WB2KHO
1665-100-15-ART	W9EET 460- 46-10-AB WA9KAY 198- 33- 6-AB	W4SKH/4 (8 oprs.)	1134- ×1-14-AB
WB2NOK 650- 65-10-AB WA2MGV 238- 34- 7-AB	WA9KAY 198- 33- 6-AB	4640-232-20-AB	WB2GQZ 876- 73-12-AB
WA2MGV 238- 34- 7-AB W2MQF/2 198- 22- 9-B	WA9OOU 156- 39- 4-A K9FBL 120- 24- 5-AB	WA4VSU/4 (WA4s VAW VSU) 140- 28- 5-A	W2KXÖ \$10- 81-10-B WA2DRK 780- 65-12-B
44 7141 PL \ 7 130- 77- 3-12	MUFDH 12U- 24- 3-AB	VOU) 140- 25- 0-A	M WTDRF 180- 09-15-B

1. At a 1600-foot elevation in Goshen, Conn., WILUA/1, the Canaan Amateur Radio Society operated by K1s ORF SVI STM BEN EUQ and WA1BAM amassed 250 contacts on 3 bands. This photo shows three of the crew putting up the array for 220 Mc. 2. KITPK tops for R.I. and a leading scorer from New England uses 4 over 4 on six meters, 11 elements on two—all QSOs the hard way, crystal controlled! 3. The Oak Ridge Amateur Radio Operators Club W4SKH/4, worked two bands for 4640 points. This is the 6 meter crew in front of the Mt. Le Conte Lodge, Tennessee, 4. VEZASM/7 operated by VETASI shown with the equipment for 10 Kmc. This included a 723AB klystron and polaplexer to 12-inch electric heater parabola, 30 Mc, radar i.f. strip, and v.r. stabilized repeller and cavity power supplies. 5. Those VW sunroofs are a natural when operating portable! This was well proved out S.C.V. way by WB6KSI/6 operating six and two on top of Black Mountain, about 10 miles west of San José. 6. Six bands were operated by W2BVU manning the K1 JIX station. This shot shows (top to bottom) a 5-L for 50 Mc., 13-L for 220 Mc., a 30-inch dish for 1296 and a four-foot dish for 2415. This much hardware makes that wind instrument a necessity. 7. WB2FXB was manned by five of the gang out in E.N.Y. in a 6-and 2-meter effort netting 9375 points. 8. Though not actively participating, VE3AGU mobiled aircraft fashion in an attempt to encourage some extra local activity in the eastern section of Ontario, Participating were (left) VE3CUA the radio operator, VE3AGU logger and navigator and VE3CAU the pilot. 9. An overall view of the type setup used by popular W6NLO/6 out in San Diego. This time around the group worked four bands for 305 exchanges and an f.b. multiplier of 21. 10. WASWAX shown at the neat 50-Mc. position of the multi-op. group doing a great job in Oklahoma.



September 1965

WN28QO 765- 85- 9-B WN2QLP 588- 65- 9-B WN2QLP 588- 65- 9-B WN2PAU 532- 76- 7-B WA2ZCK 424- 47- 9-B W82PCY 320- 40- 8-A WB2PCY 320- 40- 8-A WB2QWZ 80- 20- 4-B WB2QWZ 80- 20- 4-B W2HAE 60- 12- 5-A K2HTX 55- 11- 5-AB WB2QCJ 7- 7- 1-B WA2PZE/2 (4 oprs.) 16.51-4.539-46-ABCD K2RIW (10 oprs.) 12.046-279-38-ABCD WA2SLY (WA28 RAT SLY) 2011-157-13-B WZZOA/2 (WN2ROZ, WB2RQN)
1215-135- 9-AB
Northern New Jersey
WA2WIL 4669-203-23-AB WB2GCD
4275-152-25-ABC W2GKR 3648-192-19-AB WB2CIN 2329-137-17-AB WA20OD 1716-132-13-B WR2JVE 658- 94- 7-A WA2PRM 531- 59- 9-AB WB2RNO 483- 69- 7-A WA2PRE 336- 28-12-AB WPUA/2 288- 18- 8-D WA2PRE 216- 36- 6-A W2QJY 120- 30- 4-B WY2ZRY 2-1-2-AB WA2PSQ (6 oprs.) 31,920-665-48-ABCE K2VAC/2 (8 oprs.) 62,918-593-43-ABCE K2WAC/2 (14 oprs.) W2MFF/2 (7 oprs.) W2MFF/2 (7 oprs.) WB2ERM/2 (14 oprs.) 3248-203-16-AB W2DEL (7 oprs.) W2MFP/2 (7 oprs.)
MIDWEST DIVISION
In:pa
WØPFP 2673- 99-27-AB KØKPQ 902- 82-11-AB
KOGIC 645- 43-15-AB
KAPEV 333- 37- 0-A

Kansas					
KOGIC	645- 43-15-AB				
KØPFV WAØDZI	333- 37- 9-A 30- 10- 3-AB				
WAØGOA					
Missouri					
	4619-149-31-AB				
KOTLM WOEKM	2268-108-21-AB 1248-104-12-A				

WØEKM 1248-104-12-A
WAØITU 18- 9- 2-B
WAØHGK/Ø (4 opts.)
1920- 96-20-AB
WAØBED (WAØBED JR.J)
1856-116-16-A
WAØHKP (WAØS HKP LSF)
120- 24- 5-A

#### NEW ENGLAND DIVISION

Connecticut

WB2DST/1 9048-377-24-AB

# KIKKK 6050-110-55-AB WIWHL 3013-131-23-AB KIYON 1026- 52-19-ABC WIBGD 930- 62-15-AB WIHNF 702- 38-18-AB KIZAT 500- 50-10-AB WIANF 192- 32- 6-A KIPKQ/1 168- 24- 7-B WIUSF 80- 10- 4-D WNICWN 40- 20- 2-B WIHDQ/1 36- 9- 4-A WILUA/1 (6 oprs.) 6528-198-32-ABC KIMYG/1 6 oprs.) 6528-198-32-ABC KIMUJ/1 (2 oprs.) 6528-198-32-AB WIBAA/1 (8 oprs.) WIBAA/1 (8 oprs.) WILCYU (WAICYM, WNICYU) 9- 5-B

Eastern Massachusetts					
WIHIL	539- 49-11-A				
WIBWS	511- 73- 7-A				
	504- 56- 9-AB				
	496- 62- 8-B				
KIZGH	315- 35- 9-A				
KIVHR	290- 58- 5-A				
WAIDBE	95- 19- 5-B				
	68- 17- 4-A				
	66- 22- 3-A 51- 17- 3-B				
	24- 8- 3-A				
	ςioor. webш				
TET 00.55 T	riedall many				

K9VCK) 3700-185-20-AB 3700-185-20-AB WA1CBG (5 oprs.) 1339-103-13-AB WA1DPX (WA1s DPW DPX) 1008-126-8-A WA1EQE (6 oprs.) 801-89-9-AB

Maine 658- 47-14-AB 400- 39-10-ABC 324- 36- 9-A

New Hampshire W1ALE 2700- 98-25-ABCD W1F7/1 2052-101-19-ABCD K3LNM/1 9- 3- 3-A W1MHL/1 (11 oprs.) 56,875-793-65-ABCDE

Rhode Island 6096-254-24-AB 4061-107-31-ABCD

Vermont W1AIM 675-45-15-AB KIGYT 522-58-9-AB W1IPJ/1 (12 oprs.) 7770-204-35-ABCD W1UDT/1 (5 oprs.) W2FCL/1 (6 oprs.) 5796-207-28-AB

Western Massachusetts Western Massachusetts
KIJIX\* 8496-203-38-ABCDE
KIULZ 1166-106-11-AB
KIVPD 748-68-11-B
WIUCB 300- 28-10-ABC
WNICOR 24- 8- 3-B
KIOOR/I (Multi-opt.)
55.327-828-61-ABCDE
WIUWX (WIS EZD UWX)
2140-107-20-AB

#### NORTHWESTERN DIVISION

Montana W7CIN 480- 48-10-AB

Oregon

K7GWE/7 K7GWE/7 2130-161-15-ABD W7TYR 1012- 81-11-ABCD W7JRI/7 12- 12- 1-B K7QXF/7 (W7AEL, K7QXF 1200- 95-12-ABC

Washington.

K7QFW/7 744- 62-12-A K7BJV 448- 64- 7-A WA7BTG 96- 24- 4-A WA7BSN 65- 13- 5-A W7VGQ (K78 DTH JZP, W7VGQ) W7VGQ) 4536-214-21-ABE W7EK/7 (multi-opr.) 612- 68- 9-AB

#### PACIFIC DIVISION

East Bay K6KLY 1598- 94-17-ABD WB6FGM/6

WB6FGM/6 505-101- 5-B WA6NEL 413- 59- 7-AB WB6GUG/6 (5 oprs.) 5472-296-18-ABC

Nevada K7ICW 1848- 77-24-AB

Sacramento Valley W6CDO 4650-136-31-ABCD WB6LRE 159-53-3-B WA6JDT 39-13-3-B W6HBU/6 (5 oprs) %25-73-11-ABC K6CFF/6 (4 oprs) 756-126-6-B

San Francisco K6VXI 504- 56- 9-AB WA6STS/6 (6 oprs.) 1472- 91-16-ABC

San Joaquin Valley K6UJG 507- 39-13-AB Santa Clara Valley

W86DUB/6
W86KSI/6
W86KSI/6
W86KSI/6
W86HFR 732- 60-12-ABC
W60ST 560- 70- 8-A
K6TJL/6 (4 oprs.)
1704-154-28ABCDE

K6BJ/6 (multi-opr.) 2656-166-16-AB

#### ROANOKE DIVISION

North Carolina North Carolina
WA4BVW/4
1368- 71-19-ABC
W4HJZ 660- 55-12-AB
WA4NED/4
WA4FJM 203- 29- 7-AB
WA4UJI 123- 41- 3-B
WA4SHA/4 (6 oprs.)
1935-129-15-AB
WA4VCC/4 (WA48 BNX
VCC) 1092- 78-14-AB

South Carolina WA4LTS 812- 58-14-A WA4ZLQ 300- 30-10-A

Virginia VIrania
W4UBY 1344- 78-16-ABCD
W4LTU 923- 71-13-B
WB4ABJ 801- 89- 9-A
WA4ZGW/4 (9 oprs.)
3171-151-21-AB
WA4TNN (4 oprs.)
K4AJA, W4DOE)
K4FJW/4 (K4FJW,
WA4WYP)
WA4TYZ (K4AXF,
WA4TYZ) (K4AXF,
WA4TYZ)
657- 73- 9-AB

WA4TYZ) 657- 73- 9-AB W4GG/4 (11 oprs.) 360- 60- 6-AB

West Virginia K8WVP 240- 24-10-AB WA8FSE/8 (13 oprs.) 6448-248-26-AB K8WWW (WA8DAU, K8WMQ) 910- 70-13-A

#### ROCKY MOUNTAIN DIVISION

Colorado KØJSD 3354-129-26-AB WAØIQN 1311- 57-23-A WØJJR 1197- 63-19-A WAØBBP 1023- 93-11-AB WØICG 936- 52-18-A WA2LQA/Ø 128- 32- 4-AB 88- 44- 2-B WANKIN WNBPT

65- 8- 5-ABCDE

45- 5- 5MOWYX 34- 17- 2-B
WOWYX 14- 17- 2-B
WOØKIU 20- 20- 1-B
WAØKOQ 1- 1- 1-A
WØDKØ (KØS DNW ETN,
WØTR)
2889-107-27-AB
W5NWG/Ø (W5NWG,
KØYUM)
96- 40

Nein Mexico W5CK 3692-142-26-AB WA5ETF 17- 17- 1-B K5HMN (K58 EVH HMN PGI) 1729- 91-19-AB K5HRI) (K2ODL K5HRI)

K5HR1) 1054- 62-17-AB K5WYY/5 (K5s WYY YRQ) 20- 20- 1-B

Utah WA7AKI 12- 6- 2-A

#### SOUTHEASTERN DIVISION

Alahama

K4WHW 1148- 82-14-AB WA4DBQ 513- 57- 9-A WA4KMA 333- 37- 9-AB K3WQI/4 168- 28- 6-A







This is how most of WA2WEB/2 looked in Western New York accumulating 407 with a multiplier of 44. On the left is the 6-meter position, antennas for 50-220-432 Mc., and an effective two-meter post. The fellows report a fine time by all members of the East Coast V.H.F. Society.

K4TUT 125- 25- 5-A WA4WGF 10- 10- 1-A	K60KC/6 (K6s ANZ OKC, WA6YJZ)
Eastern Florida	7176-312-23-ABD
WA4JZT	West Gulf Division
11,026-298-37-A K4Y8N 10,440-290-36-A	Northern Texas K4RLX/5
W4GJO 6970-166-41-ABD WA4STJ 3348-108-31-A	514×-132-30-4B
WA4STJ 3348-108-31-A WA4TZC 1748- 76-23-A WA4IDK 1680- 70-24-A	K5IVB 4500-180-25-A WA5LPA 1022- 73-14-A WA2PYU/5
W4JTA 864- 54-16-A K4VJI 663- 39-17-AB WA4QVW 624- 52-12-A WA4WCV 126- 14- 9-AB	200- 20-10-A
WA4QVW 624- 52-12-A WA4WCV 126- 14- 9-AB K3KEL/4 21- 6- 4-A	Oklahoma
K3KEL/4 21- 6- 4-A	W5LOW 750- 50-15-AB WA5BXX 450- 45-10-AB W5PZ 130- 26- 5-B
Georgia	W5PZ 130- 26- 5-B W5WAX (WA5DQA, W58
W4CAH 198- 33- 6-A K4YZE 144- 47- 3-BC K4TXK/4 15- 15- 1-B	W5WAX (WA5DQA, W58 VTM WAX) 2139- 93-23-AB
K4YZE 144- 47- 3-BC K4TXK/4 15- 15- 1-B W4FWH/4 (W48 FWH	K5VQZ/5 (4 oprs.)
V HTH) 5330-205-26-A B	814- 74-11-AB Southern Texas
WA4QPL/4 (8 oprs.) 3519-207-17-AB WA4VMV (WA4s VMF	KØZZM/5
VMV WQC)	5250-172-30-ABCE WA5AUA 3634-158-23-A
2178-121-18-AB	W5ZNM 1740- 87-20-A
SOUTHWESTERN	W5BRR 816-51-16-A WA5JPZ 540-45-12-A K5HUT 448-32-14-A
DIVISION	R.
Arizona	CANADIAN DIVISION
K7YSE 1152- 72-16-AB W7AYY 456- 57- 8-AB	Alberta VE60H 288- 36- 8-A
W7GNP/7 (4 oprs.) 682- 62-11-AB	VE6AJY 30- 15- 2-A VE6MC 12- 6- 2-A
WA7BBM (4 oprs.) 190-38-5-AB	British Columbia
Los Angeles	VE7A8M/76
	1290- 82-15-ABE
W6NLZ 648- 26-18-ABCD WN6PKA 376- 94- 4-B WB6CGZ 248- 62- 4-A	Manitoba VE4HI 12- 12- 1-A
WB6KGK 93- 31- 3-B	Ontarto
K&EAP/6 36- 12- 3-A K6UMV 5- 5- 1-B K6BPC/6 (19 oprs.)	VE3BPR 1332- 70-18-ABCD
15.678-571-26-ABCDE	VE3AIB 721-100- 7-ABCD VE3AQG 420-105- 4-B
W6SD/6 (4 oprs.) 1377-153- 9-AB	VE3DSE 309-103- 3-B VE3CUA 204- 34- 6-AB
Orange	VE3TO 88- 44- 2-B VE3FXN 84- 21- 4-A
W6HPH 585- 40- 9-BDE WB6ERG 308- 77- 4-B	VE3DSE 309-103-3-B VE3TO 204-34-6-AB VE3TO 8K-44-2-B VE3FXN 84-21-4-A VE3AGU 75-25-3-AB VE3DAW 74-37-2-B
WB6ERG 308- 77- 4-B WB6PHO 102- 17- 6-A WA6TAG 687- 29- 3-B WB6CGM 50- 10- 5-AB W6ULL/6 (8 oprs.)	VE3DTV 48- 24- 2-B
WB6CGM 50- 10- 5-AB	
W6ULI/6 (8 oprs.) 13,275-468-25-ABCDE WB6CDF/6 (8 oprs.)	VE3CIT 24-12-2-AB VE3BNH 4- 4-1-A VE3ZZZ (VE38 AGW BQN)
WB6CDF/6 (8 oprs.) 1815-165-11-AB	1760-104-16-ABCD VE3SAU (10 oprs.)
San Diego	1700-100-17-AB
WA4VLD/6	VE3UHF/3 (6 oprs.) 780-130- 6-AB VE3DFB/3 (VE3s DFB FNV (ICF) 528- 88- 6-AB VE3FSQ/3 (VE3s FSQ GAG)
336- 48- 7-A WB6JCC/6 (5 oprs.) 2286-127-18-AB	(ICF) 528-88-6-AB
2286-127-18-AB W6NLO/6 (7 oprs.)	41- 41- 1-B

Santa Barbara	VE2AUD 42- 21- 2-B
W6ZRR 60- 20- 3-B	VE2UN/2 (VE28 APN AQA
WA6CPK 34- 17- 2-B	BBW) 75- 25- 3-B
	Opr. 8 Headquarters staff, not
	Opr. W2BVU, Opr & VE7ASI,
Opr. Check logs: WA4IRX	, W4ISS, WA5KYO, WA5KYP.

Quebec

#### HIGH SPEED CODE TEST

The Connecticut Wireless Assn. recorded 44 copies of the March High Speed Code Test received, of which 27 qualified at one of the speeds from 40 through 60 w.p.m.

The following received certificates at 40 w.p.m.: W1BGD, WA4CTD, WA4BAW, W6VNQ, K7LUV, WA8GYT, WA8KPO, WAØENI.

At 45 w.p.m.: K1DZG, K2KD, W4CCC, W4CQI, W4KR, WA7AFQ.

At 50 w.p.m.: W2CVW, W3GJY, W3RMI, K5QVH, W7LQH.

At 55 w.p.m.: W2SEI.

W6NLO/6 (7 oprs.) 6783-305-21-ABCD WA6UUO/6 (WA6TAD, WB6CAZ) 5- 5- 1-B

WA6GYD, WA7CVQ, VE3AGU/3.

At 60 w.p.m. (get this list!): K1RYT, W3CXX, K4ASU, K4TUA, W6OZ, W7FKK, WØZJO.

Transmission was made by four stations on six frequencies: W1EIA on 3637 and 7120 kc.; E6DYX on 3690 kc.; W6EOT on 3640 and 7005 kc.; W6FA on 3541 kc. W9IQW, who was scheduled to participate as a transmitting station, was unable to be with us.

	·	Shown are number of contacts and sections per band			
Division Highs		50 Mc.	144 Mc.	820 Mc.	420 Mc.
	КЗІРМ	246-19	104-14	23-5	9-4
TLANTIC	W3CCX/3*	309-17	251-16	41-12	21-7
GENERO LE	K9QCB	218-20	23-4	2-1	1-1
CENTRAL	K9JAM*	140-6	162-6		
D I WOM I	KøUDZ	189-28			
DAKOTA	WAØDWM*	89-6	12-2		6
	WA4YFL/4	134-16			
DELTA	K4FK0/4*	183-16	16-6		3-1
	W8JRN	115-8	22-3		
GR. LAKES	WA8BCA/8*	432-19	97-6		
******	W2SEU	70-11	69-11	29-11	
HUDSON	WA2FSQ*	301-20	302-15	50-9	
	KøIJJ	133-27	16-4		
MIDWEST	WAØHGK/Ø*	91-19	5-1		
	WB2DST/1	186-15	191-9		
NEW ENG.	W1MHL/1*	472-22	251-15	38-16	20-7
	K7GWE/7	98-12	62-2		
N.W.	W7VGQ*	139-17	74-3		
	W6GDO	54-14	68-8	8-4	6-5
PACIFIC	WB6GUG/6*	127-9	161-5	8-4	
DOLLYONG.	WA4BVW/4	53-12	17-6	1-1	
ROANOKE	WASFSE/8*	145-16	103-10		
DOCUMENT AND	W5CK	133-25	9-1		
ROCKY MT.	WøDK/ø*	105-26	2-1		
. ~	WA4JZT	298-37			
S.E.	W4FWH/4*	159-16	46-10		
	K7YSE	68-15	1-1		
s.w.	K6BPC*	362-13	180-4	8-3	18-4
	KØZZM/5	169-27	1-1	1-1	
WEST GULF	W5WAX*	66-18	27 <b>-5</b>		
	VE3BPR	22- 8	44-7	1-1	3-2
CANADIAN	VE3ZZZ*	42-7	56-5	3 <b>-2</b>	3-2

The next High Speed Test is scheduled for Sept. 20, call up starting at 0115 GMT. We hope to have the same four transmitting stations, plus perhaps one additional to complete the coverage. Frequencies and station calls will be announced at the heginning of CWA code practice starting at 0130 GMT each Monday commencing August 16, on 3637 and 7120 kc., or one of these two frequencies. At this point it is safe to say that W1EIA will be on 3637 and 7120, as usual, and probably K6DYX will be on 3690, W6EOT on 3640 and some 7 Mc. band frequency (not 7005 this time); WØFA will be on 3541 kc. W5QMJ will put his rock crusher on the air, too. But plans have not been completed at this writing, so watch for announcements from W1EIA and all the above stations.

The above times and dates are all according to GMT. For those still slugging along on local times, note that both practice and test are on Sunday evening, not Monday. Get a copy of Operating Aid No. 10 if you don't know how to convert. — WINJM.

#### BY CHARLES O. BRAINARD, \* WAGJBU

STRANGE as it may seem, most fatal electric shocks happen to people who should know better. Here are some electro-medical facts that should make you think twice before taking that last chance.

#### It's the CURRENT that kills

Offhand, it would seem that a shock of 10,000 volts would be more deadly than 100 volts. But this is not so. Individuals have been electrocuted by appliances using ordinary house currents of 110 volts and by electrical apparatus in industry using as little as 42 volts direct current. The real measure of a shock's intensity lies in the amount of current forced through the body, and not the voltage. Any electrical device used on house wiring can, under certain conditions, transmit a fatal current.

While any amount of current over 10 ma, is capable of producing painful to severe shock, currents between 100 and 200 ma, are absolutely lethal. There is no known medical procedure that will revive the victim.

Currents above 200 ma., while producing severe burns and unconsciousness, do not usually cause death if the victim is given immediate attention. Resuscitation, consisting of artificial respiration, will usually revive the victim.

From a practical viewpoint, after a person is knocked out by an electric shock, it is impossible to tell how much current has passed through the vital organs of his body. Artificial respiration must be applied immediately if breathing has stopped.

#### The Physiological Effects of Electric Shock

Voltage is not a consideration in the physiological effects of various current densities. Although it takes a voltage to make the current flow, the amount of shock-current will vary, depending on the body resistance between the points of contact.

Shock is relatively more severe as the current rises. At values as low as 30 ma., breathing becomes labored, finally ceasing completely even at values below 75 ma.

As the current approaches 100 ma., ventricular fibrillation of the heart occurs (an uncoordinated twitching of the walls of the heart's ventricles). There's no worldly help for the victim.

Above 200 ma., muscular contractions are so severe that the heart is forcibly clamped during the shock. This clamping protects the heart from going into ventricular fibrillation, and the victim's chances for survival are good.

#### Danger - LOW VOLTAGE

It is common knowledge that the victims of high-voltage shock usually respond to artificial respiration more readily than the victims of

\*32C, 1800 Watrous Ave., Des Moines, Iowa 50315

low-voltage shock. The reason may be the merciful clamping of the heart, due to the high current densities associated with high voltages. However, lest these details be misinterpreted, the only reasonable conclusion that can be drawn is that 75 volts are just as lethal as 750 volts.

The actual resistance of the body varies, depending upon the points of contact and the skin condition (moist or dry). Between the ears, for example, the internal resistance (less than skin resistance) is only 100 ohms, while from hand to foot it's closer to 500 ohms. The skin resistance may vary from 1000 ohms for wet skin to more than 500,000 ohms for dry skin.

#### General Safety Precautions For You

When working around electrical equipment, move slowly. Make sure your feet are firmly placed for good balance. Don't lunge after falling tools. Kill all power and ground all high voltage points before touching wiring. Make sure that power cannot be accidentally restored. Do not work on ungrounded equipment.

Don't examine live equipment when physically or mentally fatigued. Keep one hand in your pocket while investigating live electrical equipment. Above all, do not touch electrical equipment while standing on metal floors, damp concrete, or other well grounded surfaces. Do not handle electrical equipment while wearing damp clothing (particularly wet shoes) or while skin surfaces are damp.

Remember, the more you know about electrical equipment, the more heedless you're apt to become. Don't take unnecessary risk.

#### What To Do For Victims

Cut voltage and/or remove victim from contact as quickly as possible, but without endangering your own safety. Use a length of dry wood, rope, blanket, etc., to pry or pull the victim loose. Don't waste valuable time looking for the power switch. The resistance of the victim's contact decreases with time. The fatal 100 to 200 ma. level may be reached if action is delayed.

If the victim is unconscious and has stopped breathing, start artificial respiration at once. Do not stop resuscitation until medical authority pronounces the victim beyond help. It may take as long as eight hours to revive the patient. There may be no pulse, and a condition similar to rigor mortis may be present; however, these are the manifestations of shock and are not an indication that the victim has died.

SWITCH TO SAFETY

# I.A.R.U. News

#### JAPANESE AMATEUR LICENSING

In Japan the licensing authority for amateur radio is the Ministry of Posts and Telecommunications; amateur licenses are issued in cooperation with the Japan Amateur Radio League, the national society. Four distinct five-year renewable amateur licenses are available to Japanese citizens, or to radio clubs composed of Japanese citizens, who satisfy the requirements.

All of the applicants for any JA amateur license must pass a written examination covering the amateur radio regulations and radio-engineering theory. The theory for the Telephone and Telegraph licenses is rather elementary and becomes progressively more difficult for the Second Class and the First Class licenses. The Telephone license requires no code test but limits the licensee to 10 watts output, phone only, on all bands except 20 and 160 meters. The Telegraph licensee must pass a 5 w.p.m. code test and is limited to 10 watts output, c.w. only, on all bands except 20 and 160 meters. The Second Class licensee has to pass a 9 w.p.m. c.w. test and may use up to 100 watts output, any mode, on all bands except 160 meters. The top license, the First Class, may have a maximum output of 500 watts on all bands when permitted.

The amateur examinations are usually given only twice each year; usually in April and October, at examination points designated by the Minister of Posts and Telecommunications. The graduated fees range from \$.60 for the Telephone and the Telegraph licenses to \$1.10 for the First Class license. The Radio Operator certificate is an additional \$.60.

The Japanese draw their frequency assignments from the International Telecommunications Union, Region III, allocations and the result is the following: 200 watts c.w. between 1.8–2.0; 500 watts c.w., a.m., s.s.b. on 3.5–3.575, 7.0–7.1, 14.0–14.35 and 21.0–21.45; 50 watts c.w., a.m., s.s.b., and f.m. on 28.0–29.7, 50.0–54.0, and 144–146; 50 watts a.m., t.v., and f.m. on 430.0–440.0; 1 watt c.w., a.m., t.v., f.m., and pulse on 1215–1300, 2300–2450, 5650–5850, 10,000–10,500, and, 21,000–22,000 Mc. In addition; in the event of an emergency, 500 watts may be used on c.w. on 4.63 Mc.

Call signs are issued systematically by prefectures with JA1 going to Tokyo, Kanagawa, Chiba, Ibaragi, Saitama, Gunma, Tochigi, and Yamanashi; JA2 to Aich, Mie, Shizuoka, and Gifu; JA3 to Osaka, Kyoto, Hyogo, Nara, Shiga and Wakayama; JA4 to Hiroshima, Tottori, Okayama, Yamaguchi, and Shimane: JA5 to Tokushima, Kagawa, Ehime, and Koochi; JA6 to

Kumamoto, Nagasaki, Fukuoka, Ooita, Saga, Miyazaki, and Kogoshima: JA7 to Miyagi, Fukushima, Iwate, Aomori, Yamagata, and Akita; JA8 to Hokkaido: JA9 to Ishikawa, Fukui, and Toyama: and JAØ to Nagano and Nigata. Club stations are generally assigned a suffix from the YAA to ZZZ block preceded by the appropriate prefix.

Mobile operation is permitted but the output may not exceed 50 watts; and, 160 meters and the 430-440 Mc. band may not be used. Amateur. t.v. is permitted above 430 Mc. but only to First or Second Class license holders.

Japanese citizens wishing to obtain the amateur license must first make an application to the Ministry of Posts and Telecommunications. If this is acceptable, the applicant may sit at one of the examination points. If successful, the applicant may secure the radio operator certificate. The licensee may then operate at one of the club stations. If the individual wants his own station, he must make out an application for a construction permit specifying the location, the equipment, the frequencies to be used; the mode of emission to be used along with the power output, the operating hours, and the time needed for completion of the station. Extensions of time may be secured if necessary. Upon completion the station must be inspected by the PT and approved for operation. Call signs are then issued and operation may proceed. The PT requires that an accurate time piece be available, and a radio inspection book and radio log must be kept at all times. If a change of equipment or location is desired, it must receive the prior approval of the Telecommunications Ministry.

At present there are 13,200 licensed radio amateurs among the 16,100 members of the Japan Amateur Radio League with a total of around 38,000 licensed radio amateurs in all of Japan.

Negotiations are currently under way between the Japanese government and the JARL for reciprocal operating agreements with foreign nations but none have been signed to date. Inquiries for information may be sent to Mr. Takeo Kuwahara, Overseas Communications Officer, Japan Amateur Radio League, Inc. P. O. Box 377, Tokyo, Japan.

#### NETHERLANDS

The delay in and even failure of delivery of incorrectly addressed QSL cards, intended for Dutch amateurs, has given VERON some concern and is the reason for asking your cooperation, in order to improve the situation.

Attention is first drawn to the fact that VERON QSL Service via the General QSL manager, P.O. Box 400, Rotterdam, is more than complying with Article 3 of the Miscellaneous Rules, adopted by the IARU; further, its functioning can be summarized as follows.

VERON-members (numbering ¾ of the total of all Dutch licensed amateurs) receive their QSL cards automatically, without any request, action or envelopes, from the district QSL managers or from the General QSL manager (when they do not live in a district).

Non-members receive their cards direct from our General QSL manager; frequently, when they send in addressed envelopes provided with stamps, twice a year when they do not take action. In the latter case expenses and efforts are for VERON.

Every foreign amateur, addressing QSL cards for Dutch amateurs to P.O. Box 400, Rotterdam, can therefore be assured that these cards reach their destination, irrespective of membership.

Cards for members, not addressed to P.O. Box 400 or to the home address fail to arrive, because they are not automatically delivered and are not claimed either.

It is hoped that you will give VERON your assistance in further promotion of QSL delivery. Except for personal arrangements made during QSOs, all cards for Dutch amateurs should be sent to P.O. Box 400, Rotterdam.

#### CANADA

In order to help study meteor backscatter and other ionospheric phenomena VE2AQX, a Canadian beacon station, is now operating 24 hours each day on 52.273 Mc. The station is located on Sept Iles, Province of Quebec, with 60 watts of c.w. input. It has a solid carrier for nine minutes with identification in the tenth minute. All reports will be acknowledged and should be sent to Curt Grey, VE2AQX, 95 Blouin, Sept Iles, P.Q., Canada. The station will be operating until December 31, 1966.

#### PERU

In many areas amateur radio licensing barriers are rapidly dissolving. Peru reports that a resolution passed by the "Junta Permanente Nacional de Telecommunicaciones" now authorizes operating privileges for citizens of Bolivia, Uruguay,

Chile, Canada, West Germany, Switzerland and Spain. An agreement with the U.S. is hoped for soon.

#### DX OPERATING NOTES

United States Reciprocal Operating Agreements currently exist only with: Australia, Belgium; Bolivia, Canada, Costa Rica, Dominican Republic, Ecuador and Portugal. Several other foreign countries grant FCC licensees amateur radio operating privileges on a courtesy basis; write headquarters for details.

#### Third-Party Restrictions

Messages and other communications and then only if not important enough to justify use of the regular international communications facilities - may be handled by U.S. radio amateurs on behalf of third parties only with amateurs in the following countries: Bolivia, Brazil, Canada, Chile, Colombia, Costa Rica, Cuba, Dominican Republic, Ecuador, El Salvador, Haiti, Honduras, Israel, Liberia, Mexico, Nicaragua, Panama, Paraguay, Peru, and Venezuela. Canadian radio amateurs may handle these relatively unimportant third-party messages with amateurs in Bolivia, Chile, Costa Rica, El Salvador, Honduras, Mexico, Peru, U.S., and Venezuela.

#### DX Restrictions

United States amateur licensees are warned that international communications are limited by the following notifications of foreign countries made to the International Telecommunications Union under the provisions in Article 41 of the Geneva (1959) conference.

Cambodia, Indonesia (including West New Guinea), Thailand and Vict Nam forbid radio communication between their amateur stations and amateur stations in other countries. Canadian amateurs may not communicate with Cambodia, Indonesia, Laos, Thailand, Viet Nam and Jordan.

# Strays 🐒

An International Ham Convention will be held September 17 to September 19 in Knokke, Belgium which is located just a few miles from the port of Ostend, on the North Sea on the Belgian-Holland border. The convention should be of special interest to those in the north-west portion of Europe. There will be simultaneous translations in English for all lectures and the meetings will be conducted in French. Tours will be taken around the area and to Brugge, one of the most beautiful and historic

cities in Belgium. Price for three days including room with bath and transportation to and from Ostend and Brugge is \$20.00. For full information write L. Vervarcke, ON4LV, Lippenslaam 284, Knokke 1, W.V., Belgium.


The Post Office Department promises faster mail service with the new Zip codes. Use yours when you write League Headquarters, Use ours, too. 1t's 06111.

# • Recent Equipment -


#### The Swan 350 Transceiver

The majority of s.s.b. transceivers are all brothers as far as circuitry is concerned, so it is refreshing when a manufacturer uses a different design approach. The Swan 350 is a five-band rig for fixed-station or mobile use. The difference between the 350 and others on the market is that only one frequency conversion is used, transmit or receive, on any band.

In designing an s.s.b. transmitter or transceiver, there are several mixing schemes one can follow. The popular approach is to use a single-range v.f.o. which is mixed with the output of an s.s.b. generator, and then mixed again with a crystal oscillator's output to arrive at the desired output frequency. This system easily provides the stability required for sideband because the v.f.o. is at medium frequency - v.f.o. drift can be considered a function of frequency - and all the high-frequency oscillators are crystal controlled. You never get something for nothing, for with two, or sometimes three, frequency conversions mixer products pop up like an army of ants. Careful choice of frequencies will put most of these products away from the operating frequency, and any troublesome beats left can be attenuated with traps and filters, or so it says in the books.



The sideband generator is located at the bottom center, with the final amplifier at the right. The v.f.o. is braced to the chassis for extra rigidity. The large chrome knob on the front is the fast tuning control, and the plastic knob beyond it the slow-rate tuning. The small chrome knob is the calibration re-set control mentioned in the text.



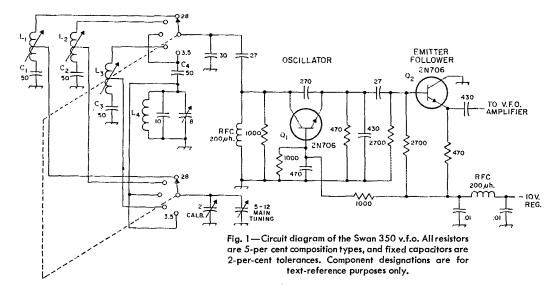
The engineers at Swan have taken a different approach. The v.f.o.'s frequency range is changed for each band so only one frequency conversion is required. The s.s.b. generator in the 350 is 5 Mc., and its output is mixed with the output of the v.f.o. to produce the operating frequency. Sounds simple, but severe requirements are placed on the v.f.o. It must be stable on rather high frequencies, have a series of frequency ranges (each of which must be temperature compensated) and cover 500-kc. increments on each range so the calibration remains the same regardless of band selected. However, the difficulties in building a v.f.o. for the job are more than offset by the simplicity and reduction in cost that can be obtained with single conversion.

The advantages (and problems) of single conversion are the same in a receiver. The virtues of single conversion receivers have been pointed out recently by W1DX, so we won't repeat them here.<sup>1</sup>

The 350's v.f.o. is shown in Fig. 1. A 2N706,  $Q_1$ , functions as a grounded-base Colpitts oscillator. The oscillator is tapped down on the tuned circuit by means of a capacitive divider for high stability. Heating in the v.f.o. is compensated for by  $C_1$  through  $C_4$ , the temperature compensating capacitors. Each one has the same capacitance value, but a different temperature coefficient. For maximum stability, the oscillator is run at very low level and a 6EW6 voltage amplifier used to build up sufficient injection levels for the mixers. To insure the stability of this v.f.o. amplifier an 82-ohm grid return resistor is used. An emitter follower,  $Q_2$ , is used to match the high impedance of the oscillator output to the low-impedance input of the v.f.o. amplifier.

The basic v.f.o. frequency is 8673–9173 kc., and this range is used for both 80 and 20 meters. Other tank coils are switched in to provide proper injection frequencies for 40, 15, and 10 meters — 12, 16, and 23 Mc. respectively. In the model tested, 500-kc. coverage was provided on each band. Coils  $L_1$  through  $L_3$  are tapped windings with an adjustment slug at either end to provide trimming of the high and low ends of the tuning range.

 $<sup>^1\,\</sup>mathrm{Goodman}$  , "Some Thoughts on Home Receiver Design,"  $QST,\,\mathrm{May},\,1965$ 



The v.f.o. drift during warm-up is about 1 kc. on 80, 40, and 20 meters, and about 2 kc. on 15 and 10. After warm-up, the drift rate is very slow. These drift figures are not as good as some of the multi-conversion rigs, but are certainly acceptable for normal operating. The v.f.o. is quite insensitive to line-voltage changes, no doubt because the transistor's supply voltage is Zener regulated.

Swan has made two changes in the v.f.o. in current production models. A trimmer capacitor has been installed close to the main dial to allow calibration of the v.f.o. with a crystal calibrator which is sold as an accessory. This calibration capacitor was in the unit we tested, but owners of earlier models may wish to obtain a modification kit from Swan, or return the 350 to the factory to have the change made. We would recommend the latter course, as it is quite a job to dismantle the v.f.o., mount the capacitor, and re-align the v.f.o. The other change provides full 10-meter coverage rather than just 500 kc. The v.f.o. coil for 10 and the dial are replaced. Again, a modification kit is available from Swan.

#### Receiving

For clarity, the block diagram, Fig. 2, shows the receiving and transmitting functions of the 350 separately, except for the v.f.o. The pinetwork output circuit of the transmitter section is also used as the input tuned circuit for the receiver r.f. amplifier. This system simplifies switching and construction, but the pi network must be resonated before you hear anything. This may not be a draw-back as the transmitter final will be close to the proper adjustment before drive is applied to the final amplifier. A 12BZ6 is used as the r.f. amplifier. R.f. gain is controlled by changing the cathode resistance in the r.f. and two i.f. amplifier circuits. Oscillator injection for the mixer, a 12BE6, is obtained from the v.f.o.

amplifier. The mixer is followed directly by the high-selectivity section, a crystal filter with a center frequency of 5174.5 kc. A trap is included in the input of the receiver to provide extra attenuation of 5-Mc. signals so they will not get in and bother the i.f. Two i.f. amplifiers are used, a 6EW6 and a 12BA6. The i.f. signal and b.f.o. provided by the carrier oscillator are gridleak detected by one-half of a 12AX7, and the second half is used as an audio amplifier. A 6GK6 audio power amplifier drives a 3 × 5inch speaker located in the power supply. With the mixing scheme used, lower sideband is received and transmitted on 80 and 40, and upper on 20, 15 and 10. There is no provision for sideband switching.

The triode section of a 6BNS amplifies some of the audio signal, which is in turn rectified by the diode sections of the same tube, providing an audio-derived a.g.c. voltage. A.g.c. control voltage is applied to the grids of the r.f. stage, mixer, and second i.f. amplifier. The a.g.c. system in the Swan is quite good, as it has none of the thumps and pops on strong signals often heard with simple gain control systems. In fact, the strong-signal handling capability of the 350 is very good—something one needs in this day of big signals.

#### Transmitting

The filter in the Swan is a two-section crystal type, with an extra shunt crystal to give the filter a steep-sided response on the carrier side, and a sloping response on the other side. With the carrier positioned well down on the filter response extra attenuation of the carrier is obtained, while the audio response is more pleasing to the ear than can be obtained with symmetrical filters. The 350's filter has a nominal response of 3 kc. at -6 db., and 5.7 kc. at -60 db.

The transmitter section begins with a 12AX7

62

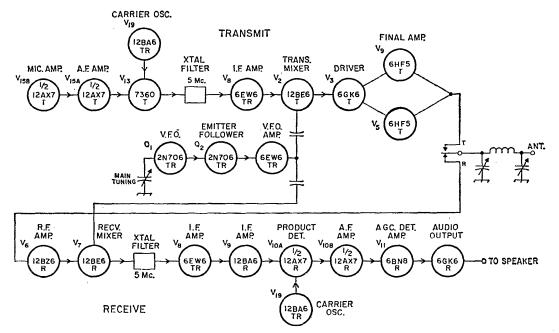


Fig. 2—Block diagram of the transceiver. Transmit and receive functions are shown separately except for the v.f.o.

Stages that function on both transmit and receive are marked TR, those functioning
only on transmit T, and those only on receive R.

speech amplifier, with the audio capacitivelycoupled to one deflection plate of the 7360 balanced modulator. Output of the carrier generator, a 12BA6, is applied to the 7360 grid, and the carrier is balanced out in the push-pull output circuit. On s.s.b. equal voltages are applied to the deflection electrodes; a front-panel control permits balance of these two voltages for best carrier suppression. On c.w. one deflection electrode is grounded to upset the balance, permitting full-carrier transmission. On s.s.b. the carrier oscillator is positioned 300 c.p.s. outside the crystal filter's nominal passband, but on e.w. the oscillator is shifted 500 c.p.s. to place it inside the filter passband so no attenuation of the carrier takes place in the filter.


The filter attenuates the unwanted sideband at least 40 db. The wanted sideband is amplified by a 6EW6 after its passage through the filter, and then mixed with the v.f.o. output in a 12BE6, heterodyning it to the band selected. A 6GK6 driver amplifies the signal to sufficient level to drive two 6HF5s to 400 watts p.e.p. on s.s.b., and 320 watts on c.w. An audio-derived a.l.c. system provides a negative voltage to the i.f. amplifier on transmit, reducing the level of drive when the 6HF5s are driven into grid current. As the instruction book points out, this is a protection system, and does not remove the responsibility from the operator to set the microphone level correctly — a good point to remember about any s.s.b. transmitter.

Some eyebrows were raised over the 400-watt p.e.p. input figure for the 350. The 6HF5s are color television sweep tubes, so no ratings are published for AB<sub>1</sub>-s.s.b. service. The limitation of this type of tube in sideband service is bulb temperature, which in the case of the 6HF5s is 225 degrees C. Obviously, a high-peak, low-average power type of emission like s.s.b. is not going to heat the tubes very much. Thus the real question was whether the tubes could reach the required peak current before saturation. A two-tone test showed that the p.e.p. capability of the 350 was well beyond 400 watts.

These sweep tubes will draw current, make no mistake about that. It is the operator's responsibility to see that the tubes are not overheated by long tune-up periods. Having the plate circuit out of resonance results in plate currents of 600-700 ma., so real care is necessary when adjusting the transmitter. If your final tube's life is short, you may not have appreciated the limitations of these sweep tubes, and taken necessary precautions.

The pi-network output circuit will match resistive loads between 50-300 ohms. Fixed capacitors are switched in parallel with a variable to provide a wide range of loading adjustments. Operators will find this adds to the versatility of the rig as compared with the fixed 50-ohm output transceivers.

C.w. has not been forgotten either. Grid-block keying is used with a shaping network to eliminate clicks, resulting in an excellent c.w. note. With a 23-Mc. v.f.o., one might expect some chirp on 10 meters, but there was none when running the transmitter at full c.w. input.



The bottom view reveals no crowding or stacking of parts that make some compact rigs so hard to service. The small printed board at the center is the v.f.o. circuitry. The octal socket at the bottom end of the rear apron is the receptacle for the auxiliary VOX unit.

#### Other Details

The Swan cabinet assembly is interesting because both the top and bottom covers can be easily removed to work on the unit. The front and rear panels are permanently attached to the chassis. The bottom plate is attached to the chassis with sheet-metal screws. The three-sided top cover is fastened with three screws on either side to Tinnerman fasteners on the sides of the chassis.

An accessory VOX unit is available for plugging into a classis receptacle on the rear apron. This little transistorized unit has VOX sensitivity, anti-VOX, and delay controls that may be adjusted from the side of the 350. This mounting arrangement of the VOX is fine in fixed-station use, but would be about impossible to

reach in an under-the-dash mobile mount. A front-panel switch selects either VOX or push-to-talk operation.

The power supply uses a bridge rectifier for the high voltage, and medium voltage is obtained from a center tap on the high-voltage winding. A half-wave rectifier is used to obtain hias voltage, and another half-wave rectifier on the filament line provides —12 volts for the transistor stages.

The regular readers of this column may have gotten the idea in the past that we throw a lot of rocks at manufacturer's instruction books. The fact is that many of these manuals do not give enough information to enable the owner to familiarize himself with his new piece of equipment. Proper operating instructions are sometimes lacking, and no information on circuitry or maintenance is given. This is definitely not the case with Swan! The instruction book for the 350 gives very complete operating and alignment instructions, in addition to a run-down on the circuits used. The parts list has a description of the part, rather than just a manufacturer's number. With an instruction book like this a ham has a chance to understand his rig, and has the information on hand for servicing it. It is good to know someone still feels the amateur is capable of understanding and repairing his own equipment. — W1KLK

#### Swan 350 Transceiver

Height: 5½ inches. Width: 13 inches Depth: 11 inches Weight: 17 pounds

Power Requirements: 12.6 volts, 5.5 amps., a.c. or d.c.; 12 volts d.c., 250 ma.; - 110 volts d.c., 100 ma.; 275 volts d.c., 150 ma.;

500 ma.
Price Class: 350 transceiver, \$100; a.c.
power supply \$85.

and 800 volts d.c.,

# Strays 🐒

Cleveland has a popular hero — with the public and with amateur radio operators alike. He's Edward J. Antoniak, KSPYT, chairman of Cleveland's TVI Committee. Ed has inaugurated a weekly sixmeter net called "The TVI Clinic" where TVI problems are discussed, and questions and answer sessions held. Ed also trains volunteers to serve on the TVI committee. Congratulations to this busy and dedicated Cleveland amateur.

For all who have a copy of "CQ YL", supplement pages are now available upon request to Louisa Sandro, W5RZJ, 4417 Eleventh St., N.W.,

Albuquerque, N. Mex. Please include a five cent stamp to cover the cost of mailing. This supplement brings the book up to date with YLRL officers through 1965. "CQ YL" is the only book about the YLs and can also be purchased through Louisa.

The K. F. Triggs Amateur Radio Station was recently dedicated in the J. L. Brenn Hall of Science at Huntington College, Indiana. In memory of her late husband, W9UJK, Mrs. Triggs presented her husband's station and valuable back issues of amateur radio magazines to the radio club which bears his name.

## Simple Adjustable Voltage Regulator

Compact Unit for Screen-Supply and Other Low-Current Applications

BY JESSE L. MEREDITH, JR.,\* K6KWX/7

In connection with the construction of an AB<sub>I</sub> linear amplifier recently, a simple screen-voltage regulator was designed which I believe will be of interest to others.

The requirements in my case were 310 volts with a screen-current swing of 2 to 40 ma., and a minimum of chassis space. A diligent search of the tube manuals revealed a compactron designated as 6G11, a beam tube and sharp-cutoff pentode encased in an envelope 1¾ inches high by 1½ inches in diameter. The usual circuit doodling on paper and bench fiddling produced this regulator circuit of rather surprising characteristics, shown in Fig. 1.

A 400-volt input supply, which should be filtered, produced a regulated voltage variable over an 80-volt range from 250 volts to 330 volts. The ripple content was less than 30 millivolts and noise content consisted of a few 10-millivolt spikes which seemed to vary with several different reference tubes tried. Varying the current from 0 to 40 ma. instantaneously, as with an s.s.b. signal, caused about 0.1-volt change for a few milliseconds. The output voltage was observed

<sup>\* 180</sup> East 21st St., Idaho Falls, Idaho.

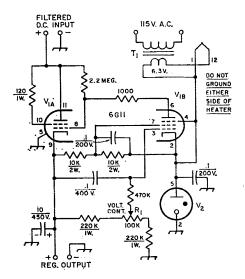



Fig. 1—Circuit of the compact voltage regulator. Capacitances are in  $\mu f$ ., resistances are in ohms (K = 1000). Except where polarity indicates electrolytic, capacitors are paper. Resistors are  $\frac{1}{2}$ -watt unless indicated otherwise. R<sub>1</sub> is a linear control. T<sub>1</sub> is a 6.3-volt filament transformer, 1.2 amperes minimum. Neither side of the secondary may be grounded. V<sub>2</sub> is a VR tube, the type to be selected as described in the text.



From left to right across the end of the amplifier chassis are the VR tube, voltage control (screwdriver-adjusted), the 6G11, and the 10-µf. electrolytic capacitor.

on a Tektronix scope for all measurements.

Swinging the current up to 60 ma. as an experiment, showed substantially no change from the 40-ma. load. It must be pointed out that with this increase in load current, the current and dissipation ratings for continuous operation of the beam section are exceeded. However, it is interesting to note that it might be possible to use this circuit for some rather high current control in applications where the average current is going to be relatively low, as in single-sideband operation. The rated plate dissipation for the beam section is 6.5 watts.

Some further bench fiddling yielded very interesting data. Utilizing the 0A2 reference-voltage tube and a 400-volt filtered supply gave the original design requirements very nicely. Inserting an OB2 in place of the OA2, and reducing the input voltage to 300 allowed the regulated voltage to be varied from 180 to 260 volts. Again, the ripple content and current control were as for the 0A2. Going still further and replacing the 0A2 with an 0C2, and using a supply of 250 volts, the regulated output could be varied from 125 volts to 175 volts, again with the same ripple and current figures. The 0C2 is also a miniature VR tube, but not very well known. It regulates at 75 volts with the same current ratings as the 0A2 or 0B2.

Note that neither side of the heater supply may be grounded but must be floating at the potential of the VR reference tube above ground. If this precaution is not observed, the cathodeto-heater insulation may break down because of the potential difference.

This control circuit is now firmly embedded in the AB<sub>1</sub> linear here and doing a very nice job.

### The International

#### **Telecommunication**

Portions of an address to the 1965 ARRL National Convention Union

BY GERALD C. GROSS,\* W3GG/HB9IA

TAY I first say how pleased I am to be with you today. I take particular pleasure in greeting you on behalf of the International Telecommunication Union, the United Nations' Specialized Agency for Telecommunications, a group of 127 nations of the world, which is this year celebrating its centennial. One hundred years of successful uninterrupted international cooperation. While one hundred years is not long compared with the time span of civilization, the remarkable advance over the last hundred years lies in the speed and variety of our communications. It is a happy coincidence that the centenary falls in 1965 — a year which has been designated as International Cooperation Year by the United Nations. A year in which the United Nations itself, here in California, has just celebrated its 20th Anniversary. In San Francisco, I was deeply moved by the atmosphere of international understanding and the hope for world improvement. We here today all know that communication is essential for the economic, social and political betterment of mankind.

I underline the efforts, the friendship and the world-wide understanding that the amateurradio fraternity has now achieved, of which we can all feel proud. But may I encourage you to further these efforts in the spirit of communication cooperation? As many of you may know,

\* Secretary-General International Telecommunication Union, Geneva, Switzerland.



W3GG/HB9IA

the Radio-Amateur Service is defined in the ITU Radio Regulations, and are prepared and agreed upon by ITU conferences. These radio conferences also draw up the Radio Frequency Allocation Table, which sets forth the band limits for the frequencies to be used by all the radio services. The first of these conferences after World War II was held at Atlantic City in 1947. The radio regulations then adopted were modified in 1959 at the Geneva Radio Conference. The new regulations, band allocations and other provisions of the Amateur Radio Service are setout in the Radio Regulations which were printed after the 1959 conference. These regulations, including the particular way in which the band allocations are to be used by amateurs, are prepared by the delegates of the National Administrations. However, between radio conferences, specialized meetings of different committees of the ITU are convened. The CCIR and the ITU panel of experts, have dealt with the question of better utilizations of the frequency spectrums to be achieved by the use of single sideband (s.s.b.), directive antennas and other modern techniques. These new techniques make it possible to realize considerably better frequency sharing and improved reception. However, still further and well coordinated efforts must be made to bring about full and proper use of all frequencies available.

With relation to this point, you all know most of the men who first discovered new radio techniques, successfully explored ways of harnessing natural phenomena and contributed to the enormous communications industry which we have today, were amateurs. Amateurs have continued to contribute new ideas and techniques in the radio field. It is for this reason that I want to put in a challenge before you. How can we find ways to increase the usefulness of our frequency spectrum? Today, amateurs are using and experimenting not only with high frequencies but with frequencies throughout the whole spectrum, including u.h.f. which is used for space communications.

In order that amateur-radio operators who come to Geneva could have a home away from home, the International Amateur Radio Club was established in 1962. The IARC, which has its stations 4UHTU in the headquarters of the ITU building, manages this home and encourages world-wide amateur radio activity. The

1ARC has many visitors and all are welcome —. any licensed amateur from any part of the world may operate from this station. IARC promotes its ideas and international amateur radio through the media of its monthly and special meetings, and its annual convention. A quarterly newsletter and an annual magazine, 4U11TU Calling, are published. The special ITU centenary edition, which is the third issue of this international radio journal, will soon be available. If you are interested in becoming a member, obtaining the magazine, attending the convention, coming to Geneva via IARC charter airplane or in any other way participating, I urge you to write IARC, Geneva, promptly. The amateur convention will be held on September 17, 18 and 19. The International Amateur Radio Club has

asked me to make the point that IARC is not a national or a supranational organization. It does not compete with any national society, nor with International Amateur Radio Union. We would welcome an IARU liason officer in Geneva. What it wants to do is to align its activities and programmes with those of other amateur organizations and to help in the development of amateur radio as an instrument of understanding, friendship and education.

May I close by again emphasizing how pleased I am, as a radio amateur, and as Secretary-General of The International Telecommunication Union, to be with you on this occasion. If there is any way in which we, at ITU Headquarters, Geneva, can be of personal service as a fellow amateur, please let me know.

# Strays 🖏

The Jamaica (New York) Amateur UHF Club bulletin, Grid Leaks, for May 1964, reprinted the following tabulation which they got from the Bulletin of the Lockheed Employees' Radio Club. The list gives the explanations for the abbreviations given to military electronic equipment. Example: ARC-5 is Airborn Radio Communications; APX-6 is Airborne Radur Identification/Recognition. The number gives the stage of development. The list is a comparatively recent scheme and doesn't apply to the older gear such as SCR (Signal Corps Radio).

First Letter (Installation)

A — Airborne

B — Mobile-Submarine
C — Air Transportable

D — Pilotless Carrier

F - Fixed

G — Ground

K - Amphibious

M — Ground-Mobile P — Pack or Portable

8 - Surface Craft

T - Ground-Transportable

U - General Utility

V — Ground-Vehicle

W — Water (Surface and Subsurface)

Second Letter (Equipment)

A -- Infrared

B - Pigeon

C — Carrier

D — Radiae

E — Nupac

F -- Photographic

G — Telegraph/Teletype

1 - Interphone

K - Telemetry

L — Countermeasure

M — Meterological

N - Ground-To-Air

P - Radar

Q - Sonar

R - Radio

S — Special types

T - Telephone, Wire

V - Visible Light

X - Facsimile (Wirephoto or TV)

Y - Data Processing

Third Letter (Purpose)

A -- Auxiliary Assembly

B - Bombing

C — Communications

D - Direction Finding/Recon.

E - Ejection/Release

G - Fire Control

H — Recording/Reproducing

K — Computing
 M — Maintenance/Test

N - Navigation Aids

Q — Special Purpose

R — Receiving/Detecting
S — Detecting/Ranging/Bearing

T - Transmitting

W -- Control

X - Identification/Recognition



W4ZXV, station of the Lexington (Ky.) Veterans Administration Hospital ARC, recently received an ARRL Public Service Award for its work during Hurricane Cleo in August of 1964. In the photo above, Dr. C. I. Schwartz, Hospital Chief of Staff, presents the award to W4SHN(r.), station trustee. At the left is WA4GHQ, who, during the ceremonies, received a commission as a Kentucky Admiral for his work with the club.

#### C.W. AUDIO SELECTIVITY

Many of the selective audio circuits for the c.w. man require special choke coils and additional tubes. Yet, a simple but effective audio filter may be constructed from a TV-flyback transformer and a 0.01- or 0.02- $\mu$ f. capacitor, and the modification won't require much digging around in your receiver.

Secure a flyback transformer and place the capacitor in parallel with the transformer. This resonant circuit is connected between the grid of the first audio amplifier stage in your receiver and ground. Then, while listening to incoming signals, try different taps on the transformer with one capacitor lead until the filter is resonant at about your favorate beat-note for c.w. reception.

The Q of the flyback transformer is high enough to give a good peak in audio response at the beat-note you wish, while noise and other audio-frequency notes are attenuated.—Bill Medler, W1+RT

#### THE TELEMATCH REVISITED

The end result of my construction of the Telematch from *QST* for February 1965 seems to be a logical development of the original, and may be of interest to others. The two photographs show almost everything but the work involved. An extra switch was added to connect the meter to either the Telematch circuit, or, through an appropriate series resistor, to the diode circuit of a Heath Cantenna.

Although my unit is not complex, some care is required in assembly. One of the problems is in mounting the Cantenna: the mounting bolts go through the bottom of the can and should be carefully soldered after assembly. This soldering inside the Cantenna pail is a bit hard to do but worth some care because of the mess you will have if the job isn't successful. The other problem is the sheet-metal and four-bearings-in-line structure of the big r.f. switch. This can be worked out with some careful marks scratched in the back of the panel and in the chassis. The switch assembly is mounted by four 8-32 bolts threaded into the aluminum, put down through holes in the chassis, and fastened on the bottom with nuts and lockwashers.

By installing them in proper order, the bearings can be placed well enough to avoid trouble with binding. The order is this: The panel bearing is installed, and the switch assembly without end plates. With the switch bolted in place the shaft is put in. The rear end plate is slipped over it and screwed down tight, located by the shaft. Then

the switch assembly is removed and the front plate installed, again fitting it over the shaft. Finally, the whole thing is put together again. Don't forget to grease the bearings!




Fig. 1—Front view of the completed Telematch for mounting in a standard 19-inch rack. The switch below the meter selects either the s.w.r. reading from the Telematch bridge or relative power at the Cantenna.

It may be desirable to put some good epoxy at the base of each of the coax connectors. The ones I used—new, and good quality—were not stable enough to guarantee the location of the clips soldered on them. The epoxy cured that and now they stay put whether or not there's a connector on them. They will stay where they are put for sure when the epoxy hardens!

If you have trouble finding the clips, try Arrow Electronics or Harrison Radio, as they both carry Grayhill. — James Ashe, W2DXH




Fig. 2—The Cantenna is mounted by bolting a piece of plywood across the bottom of the chassis, and then bolting the Cantenna to the board. The mounting bolts are soldered to the inside of the can to prevent oil leaks.

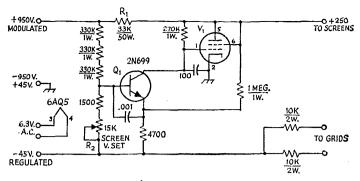


Fig. 3—Circuit diagram of the screen regulator/modulator. Resistances are in ohms and fixed resistors are ½-watt composition unless otherwise noted. Capacitors are disk ceramics; decimal values of capacitance are in microfarads (μf.); others are in picofarads (pf.). K = 1000.

Q<sub>1</sub>—N.p.n. transistor, 2N699 or 2N2108. R<sub>1</sub>—33,000-ohm 50-watt wire-wound resistor (see text).  $R_2$ —15,000-ohm 2-watt linear taper control.  $V_1$ —6AQ5, 6BQ5, or 6CL6.

#### 4 X 150 SCREEN MODULATOR/ REGULATOR

The circuit shown in Fig. 3 is what I use for the screen supply of an amplifier using a pair of 4X150As on a.m., s.s.b., and c.w. The plus B for the screen is taken from the modulated plate supply, and on a.m. this circuit provides modulated screen voltage. On s.s.b. and c.w. the circuit is a regulator which will absorb reverse screen current so the tubes do not "run away."

In other amplifier configurations,  $R_1$  could be made lower, and two 6AQ5s used, or a separate regulator used on each screen. A 6CL6 or 6BQ5 may be substituted for the 6AQ5. —  $H.\ H.\ Cross,\ WIQOP$ 

#### A NEW RUBBER CEMENT

GENERAL ELECTRIC is marketing a new silicone rubber cement, called Clear Seal, that will find many applications in the ham shack. It is sold in 3-ounce tubes and will seal anything but vinyl and polyethylene. I have sealed the ends of coax and beam connections with it. Also, when I wound a transformer, I coated each layer of wire before wrapping the insulating paper, making a completely sealed unit. The wire ends were practically impossible to pull out, and the cement will stand 500 degrees F.

For r.f. applications, I tried the cement on the plate tank coil for an amplifier with a pair of 813s. This coil shows no sign of deterioration after six months of use. — Ross F. Fox, W8PZX




Fig. 4—W8PZX's tank coil. The turns are cemented in place so the coil will hold its shape.

#### TWO-CIRCUIT CONNECTORS

Handy two-circuit connectors can be obtained for nothing but a little labor. Collect a number of dead 9-volt transistor radio batteries—the teenagers in the neighborhood are the best source. Hacksawing off the top of the batteries will provide excellent connectors when used back-to-back.—Thomas M. Casey, WAODFS

#### REGULATOR-TUBE PROTECTION

ELECTRONIC-regulated power supplies usually use low-mu triodes or triode-connected pentodes as control tubes. Dial lamps may be used as self-adjusting resistances placed in the cathodes of these tubes to prevent damage from heavy currents. The brilliance of each lamp will

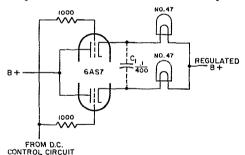


Fig. 5—A protection circuit for regulator tubes by placing a pilot lamp in each cathode. If oscillation occurs, it may be cured with C<sub>1</sub>, typically a 0.1-μf, paper capacitor of sufficient voltage rating for the power supply used.

give an idea of the relative current through each section or tube. If an overload becomes extreme, the lamps are a good fuse. The lamp type is determined by the resistance desired in the cathode and the normal current drawn. Type Nos. 47 and 44 are useful with the 6AS7 or 6L6 tubes.

Since the thermal change in the bulbs is sluggish, motorboating will sometimes occur. This trouble can be cured with a capacitor connected as shown by the dotted lines in Fig. 5.—Liz Deck, K6MTQ



# Correspondence From Members-

The publishers of QST assume no responsibility for statements made herein by correspondents.

#### VHF MANUAL KUDOS

■ I received my copy of the League's new V.H.F. Manual and am so enthusiastic about it that I had to write. It may have been a long time in coming, but was well worth the wait. This manual is perfect for the newcomer to the v.h.f. bands as well as a wonderful reference for the oldtimers. The manual was extremely well written and very up to date in all respects.

It is in the typical Tilton tradition of highest quality v.h.f. articles. Thank you for another superbamateur radio manual. — K4EJQ

¶ Mr. Tilton has done it again!

I don't know when I have enjoyed a publication as much. Congratulations to Ed are in order for editing what I believe will be the "King James" edition of all v.h.f. handbooks. — W2QOC.

€ Congratulations . . . a long standing void has been filled. Although I have by no means read it completely, I have already seen enough to know that it is well worth the \$2.00.

I was particularly pleased at finding a preponderance of new articles in contrast to many handbooks which are often a retread of old articles that have been previously published. The early portions which told of the development and highlight accomplishments of v.h.f. pioneers was most interesting and informative.

I am looking forward to many evenings of enjoyment spent digesting this excellent publication...

— KSAOE

¶ In my opinion, it is the most complete text on this subject in the field. I have found it to be of inestimable value. Keep up the good work.—
W.12SUY

#### EDITORIAL COMMENT

¶ Your editorial by WB2JQC in the July issue of QST, reminds me of a fellow who had so much education that he felt that no one else was intelligent enough to carry on a conversation with him, so he sat in the corner at socials and talked to himself. Let the Novice QSL es cul DX es 73. Sounds as tho you're trying to take all the pleasure out of growing up. — K5PMC

■ I too have found embarrassing the question,
"What do you hams talk about?"

I have had many an interesting QSO with the help of a simple device that taps the conversational wells. I ask, "What's your occupation?" If it's the same as mine, advertising copywriting, we can talk 'till the skip goes out. If it isn't the same as my occupation, the conversation is equally, if not more interesting. — W9PXA

¶ Far be it from me to claim that I rag-chew 100% of my QSOs — far from it. In one area, however, I do find a very good way to keep the QSO alive, and I thought I'd pass it on for what it might be worth!

The JAs generally roll into Hawaii on 40 c.w. 5-7/9-9 in the evenings here. I have a National Geographic Map of Japan and Korea (N.G.S. Atlas Plate 51), and when a JA comes back and says"... QTH is Shizuoka," I start the bit off by remarking, "... OK on QTH being on Suruga Wan":—this generally gets the JA's curiosity up, and we begin yakking about Japanese geography. Or I end up working another JA in Kushiro... so with the map handy, I begin a conversation by remarking that I see where he is on the island of Hokkaido, and ask if there is snow on the mountains north of his QTH.

So not only do I find myself learning more about geography, but — by marking the map with a yellow felt marking pen — I can very easily keep track of the Q'THs of the numerous JAs I've worked. You'd be surprised at how a rag-chew can get off the ground if you begin talking about the other guy's neighborhood!

From other QTHs, perhaps Europe rolls in consistently—or perhaps the VKs and ZLs—or this works equally well even for areas of the U.S.! Have a few maps handy of the areas in which you expect to make contacts—and then begin commenting on the guy's QTH!—KIIGFMF

¶ Tell WB2JQC he should try 2 meters. My log shows the last 4 contacts on the band totaled 2 hr. 30 min. Those fellows are real helpful (for the most part). Last contact, 1 hr., K1UZA, checked out a m.e.w. set up for me (even taped it, and played it back), a real scream, hi, and checked out a higher freq xtal. Seems he recently got wiped out by lightning; I now disconnect the AC power cord beside grounding antennas. What's more, no crowding up there plenty of room. — WNIEBD.

#### H-A-M

¶ In connection with your editorial comments in the latest issue of QST magazine with respect to the origin of the word "ham," I thought you would be interested to know that I read your comments to Mr. H. C. Gawler, who was the radio inspector "up Boston way" in 1912.

Harry tells me that he is completely unaware of three young operators who manned the joint station at that time, whose initials would coin the word "ham," and further confirmed that in those days a ham operator usually referred to a railroad telegrapher whose code speed was approximately 10 words per minute and no more.

It would seem that these comments add further strength to your comment that the New York physician story is indeed a myth. — W2PXR

¶ It has piqued me through the long years that, widely, we are "Hams." To the Morse expert, the theatrical-minded—and, I fear, the public at large—the term is derogatory. Even so, we seem to be stuck with it (See Webster). Too bad! Constructively, there's so very much more to the activity than Morse, alone; and I don't mean phone.

Along about the summer of 1907 "Cock-eye" Guard and I were manning Western Union's Indianapolis-Chicago duplex "bonus" circuit. On the receiving side at the time, "Cock-eye" had referred to his transmitting counterpart as a "ham," and, then, called in the Wire Chief for a circuit "balance." As, momentarily, we relaxed, I asked the old-timer the derivation of the appellation. "He's got a ham for a 'fist'!", he said. And there you have it — Time magazine, and all others, to the contrary notwithstanding. — Paul Godley, Ex-2ZE.

#### CHAOS?

¶ There is something bad wrong around here. With Docket No. 15928 still only a proposal or a threat, as you wish, I detect much unrest among the troops. I have seen a holder of the Ph. D. degree in Electrical Engineering at the code machine! I have seen a "thirty year" c.w. man at the books! I have seen a forty year old man, with shaking hands, taking his first code test since age fifteen! If there is a God in Heaven, he will put an end to this nonsense before the entire Amateur Radio Service is upgraded. — ₩ΦΟΛΨ.

#### HARD NEWS

I wonder how many readers of the July issue of QST took the time to read carefully and completely the minutes of the Meeting of the Board of Directors on pages 40 through 47? It is my firm belief that if more amateurs would read QST entries such as this and other articles pertaining directly to League affairs, there would be in the amateur community a much more thorough and complete understanding of what the League is trying to do for amateur radio. Every League member should, in particular, however, read and re-read the minutes of the Meeting of the Board of Directors, not only to learn the "hard news" of what has actually transpired, but to gain a real and revealing insight into the workings of the amateur's organization - an insight that, if fully comprehended, should somewhat stem the flow of foul-mouthed vituperation across League desks. — WB2JOK.

#### FD, COMMUNITY SUCCESS

• Our club won't know the point score of Field Day for several days (while checking logs, etc.), but we already know what a great success we had!

Many thanks to ARRL advance publicity material, of which we made much use. Our Field Day exercise was witnessed by nearly 200 visitors from the general public! This public relations endeavor was highly successful, and also accomplished one of the goals of our radio club in that we interested many newcomers to find out more about the service.

We located our FD site on the Diablo Valley College campus, which was easily accessible by the public. We served coffee to all, and asked that visitors.sign a guest book. We had sufficient operators available to take visitors on "guided tours," and answer questions for them. (We're pretty sure, too, that we will make as high a score from this FD site as we have from any mountain!)

The ARRL advance publicity material was used by every newspaper we sent it to (five) and also by the local radio station KWUN, Concord. On Sunday morning, a representative from KCRA-TV (Channel 3, Sacramento) came to our area and took pictures of the FD activities for one of the station's news broadcasts (KCRA is an affiliate of NBC).

You will receive the official FD report through the proper channels of our club, but I couldn't resist adding this two cents in appreciation for the assistance from ARRL in making up the news releases, which contributed significantly to the overall success of public participation in Field Day for us this year. Thank you. — W6P1R

#### KNOWING THE RULES

Maybe I'm wrong and 95% of the Field Day phone operators are right, or maybe I am right and they are wrong. But how could that be?

Paragraph 97.87 requires that stations operating portable—shall give their approximate location. The word "shall" can be considered mandatory. The meaning of "approximate location" is also defined.

Typical of the majority of phone operators were:

a) K4JVA slant 4

b) W4EM Tennessee Section

c) W9BFO Southern Illinois

d) W2NSD Portable, New Hampshire

. . . and most of the 95% never took the trouble to say "this is" or "from," which is also required.

Three stations which I contacted during Field Day were quite indignant when I tactfully raised the question. Needless to say, I switched to c.w. where "78" is perfectly legal.

My hat is off to the Field Day operators who know enough of the regulations to identify themselves properly. Unfortunately, and to the slight discredit of ham radio, there were not enough.—W4WBK

#### INVENTORS FEEDBACK

¶ There have been some changes in the handling of submitted inventions that will be of interest to inventors. I found out about these changes when I wrote to the National Inventors Council about some aeronautical systems I have with patent pending.

The National Inventors Council has ceased to evaluate inventions. The change is described in the booklet How to Submit Ideas and Inventions to the United States Government.

"For many years a government staff associated with the National Inventors Council evaluated inventions for government use. However this evaluation function has been discontinued. In its place an invention referral service has been instituted as an activity of the Office of Invention and Innovation in the National Bureau of Standards. No attempt is made to evaluate the inventions. They are simply referred to an appropriate agency for evaluation there."

Also, the publication of the booklets Inventions Wanted by the Armed Services and Facts About the National Inventors Council has been discontinued. Apparently "Inventions Wanted" was cancelled for security reasons. It showed rather clearly the weak spots in our defense system. — Nickolous E. Leggett.

#### WAIT YOUR TURN

¶ It is the first time in my 38 years of hamming that I am requesting the publication in our magazine QST of the following energetic protest against the procedure of great many U. S. hams.

I devote my operating entirely to DX-c.w. in the 20- and 40-meter bands. I am not interested at all in communicating with hams in our continent. Whenever I am lucky to raise any good DX station

(Continued on page 166)

## The Anatomy of Public Service Communication

Part 4: Putting the TCC to Work

BY GEORGE HART\*, WINJM

Emergencies aren't usually nationwide, but a communications emergency situation might easily develop affecting the entire nation. John Hamm finds himself plunged from a local to a nationwide perspective in his dual capacity as EC and TCC director.

TAST month we left our hero, John Hamm, WAØXIIII, struggling to get his Southport group in the swing of things. Despite the careful pre-organization that had taken place, there were still problems. Some of the gang were unavailable because of business or family commitments. There were equipment failures. Some agencies who had previously turned down John's offer of cooperation now wanted to avail themselves of the AREC's services. Amateurs who had taken no part in preparedness activities importuned John with offers to assist. The CB'ers were making a lot of noise and wanted to coordinate. In the midst of all this, with tornadoes wreaking havoc all over the midwest in one of the most widespread tornadic conditions in history, the NTS Central Area Net manager officially requested John to activate his Central Area TCC to help handle the large volume of health and welfare traffic being generated.

#### Precedences

Central Area Net was meeting continuously. Net control changed every two hours and the call up of Regions and TCC representatives occurred every hour on the hour, just to keep check on what traffic they held and who was in the net.

Once in a while someone appeared on the frequency with a message classified EMERGENCY. When that happened, NCS stopped all activity, assigned someone to clear the message and take it immediately to its destination, or as close to its destination as possible. For the most part, he had to play it by ear; he didn't know when such a message was going to show up, or what its destination would be. All he knew was that when one did show up it had to be handled pronto.

Precedences can throw a large monkey wrench into the well-oiled NTS machinery, if they are not properly handled. Let's review them briefly:

EMERGENCY — Essentially, messages concerned only with life-or-death matters of the

\* National Emergency Coordinator, ARRL.

utmost urgency. They can concern many people or only one person. Examples: Request for a doctor to perform an emergency appendectomy; information on situation of refugees and requirements for their survival; requirements for equipment, food or facilities to insure the survival of groups of people in the emergency area. Such traffic is not handled by amateur radio if regular commercial facilities are available. If more than one EMERGENCY message is on a net at once, no further traffic is dispatched until they are all cleared.

EMERGENCY precedence traffic receives handling by the swiftest and most direct route, regardless of NTS channels, if possible by stations specifically designated for this purpose. There is no abbreviation for this precedence.

Priority — Generally speaking, this is traffic that does not qualify as EMERGENCY but is still emergency-connected. No further definition is really necessary: if it is not EMERGENCY traffic but has to do with the emergency situation, then it is Priority traffic and rates second handling. However, in order to distinguish between messages coming out of the disaster area and personal welfare messages going into the disaster area, the latter are classified "Priority Two (P2)" and are handled after priority messages are cleared.

In "normal" times, a message might be classified P if it contains important matter with a time deadline, but usually this classification, like EMERGENCY, will appear only during emergency operations.

Priority traffic is cleared via normal channels but before Routine traffic. The NCS uses his judgment as to whether to interrupt the transmission of a Routine message in progress in order to clear Priority traffic. This is not usually done.



A standard set of precedences rather than a number of different standards avoids confusion.



EMERGENCY precedence concerns matters of life and death.

Routine — All traffic not connected with an emergency operation and having no emergency connotation. Nearly all traffic on the amateur bands in normal times will be of this nature. During emergencies, traffic with this precedence is not always banned; nets can be kept busy handling it when or if no traffic of a higher precedence is present.

#### Activating the TCC

The National Traffic System operates one cycle daily. This includes every day, weekends, holidays, Sundays and all. In an emergency, depending on its severity, its extent and the emergency communications requirement, the number of cycles can be doubled, tripled, or operation can be made continuous, as was the case with the example emergency with which we are now dealing.

This was a severe emergency indeed. Inquiry traffic from other areas started coming into CAN on a free-lance basis, and the TCC was needed both to bring it in and to handle the replies going back. John Hamm was forced to turn his local Southport troubles over to assistants and get his TCC crew going.

You might at this point ask the following question: If commercial communication was out, how could the CAN manager, located perhaps in Illinois, request John to activate his TCC group? The fact is that in between times, whenever he got a chance, John was monitoring the Central Area Net on 3670 kc. and the National Calling and Emergency Frequency of 3550 kc. The need for TCC became evident, so John made his presence known to the CAN manager and was immediately requested to activate the TCC to handle the overload of inquiry and notification traffic.

How did the need become evident? Just from the fact that there was much traffic coming from the Eastern and Pacific Areas for storm-devastated points inside the Central Area. True, most of them were inquiry messages, rating only P2 precedence; but this made no difference. This traffic had to be handled too. John started rounding up his boys. How? By amateur radio, how else? Most of them were already part of CAN, others were expecting to be called and

were on the alert. Wherever telephones were still operating, they could be used, but TCC personnel are supposed to be standing by for call up if needed.

John's TCC staff numbered 21 amateurs. Not all of these, of course, could make themselves immediately available on a 24-hour basis. Let's say that 16 of them reported for duty; the rest were tied up. (This is a pretty optimistic estimate, considering that most of these operators signed up for just one night a week normally, and many of them had other NTS commitments as well.) Only two functions (C and E) were needed on a continuous basis, because the other one (F) was for bringing traffic in to the Central Area. With 16 operators, including himself, John could have both outgoing functions represented in CAN 24 hours per day if each operator worked a three hour shift once each day. This was quite a chore, considering that normally they work a one-hour shift once per week. But an emergency is an emergency, and they all agreed to do their stuff.

John staggered the shifts so that a new TCC station reported in every hour-and-a-half. That is, let's say that Station C reported in at 1100 GMT to clear traffic for the Eastern Area. At 1230, station E reported in to clear traffic for the Pacific Area. At 1400, a new Station C relieved the one who came on at 1100, who then took his load of traffic to his TCC counterpart on the East Coast. At 1530, a new Station E relieved the one who reported at 1230, who then went off for his schedule with his west coast counterpart.

This took care of all outgoing traffic, which is more important because it consists of health and welfare reports, not inquiries. The inquiries came through without any particular channeling. On his daily mission, TCC station A brought a big load of them, but often they piled up because CAN was busy handling P traffic (as distinguished from the P2 inquiries). A lot more filtered into the lower echelons in the Central Area, and more still were brought to CAN by free lancers in the east and midwest. Then, of course, station F was also loaded every night, having picked up a big bunch from his west coast counterpart.

Within and without the system, there was no dearth of personal inquiry traffic. There never is. This can build up to tremendous proportions, but it is emergency traffic and must be handled. The boys in CAN did the best they could, but the buildup of P2 traffic continued, and much of it had to be deferred. Great quantities of it were handled and answers obtained by the Red Cross from within the disaster areas. In many cases, inquiries could be answered without search, simply by stating that the area in question was not affected. People panic very easily. But answering the messages was the job of the Red Cross or other agency, not of the amateurs. All the amateurs did was handle the traffic generated, keeping their own originations to a minimum.

One thing we should point out is that when any TCC Area is activated, it becomes necessary for the other two TCC Areas also to activate to a certain extent. Thus, when John put his TCC gang to work on a continuous basis, the other two TCC directors (Eastern and Pacific) also had to man certain of their functions in order to give John's boys counterpart stations to whom to send their traffic. Otherwise, P traffic would pile up and be dumped on the regular schedule once daily.

Nearly all incoming traffic was P2, so TCC functions bringing traffic in from other Areas or handling traffic only between Eastern and Pacific Areas remained on a daily cycle; this included stations A, B, D, F, H, I and J. All other functions had to operate continuously, because there was a continuous flow of P traffic out of the Central Area which had to be distributed as quickly as possible to destination; this included stations on both ends of such circuits, specifically C, E, G and K.

Keep in mind that this is merely how it would work out in our example situation. Should extra receiving stations be available in the Central Area, the number of cycles per day could be stepped up in other functions as well, in order to handle some of the P2 traffic.

This all sounds tremendously complicated, we know, but a nationwide communications emergency is a complicated concept. NTS could not hope to carry the full load. Only a few long telephone lines were disrupted, and some of these were successfully bypassed by standard telephone company procedures. There were some towns and cities in the affected areas in which the amateurs supplied the only contact with the "outside" for a couple days. Other lines were hopelessly overloaded, so NTS circuits received some use from this condition.

Our job is to back up and supplement, not to replace. No one expects us to be able to carry normal commercial circuit loads, even in an emergency. Normal facilities do an adequate job, but all systems are subject to breakdown and overload, and that's what we are here for — to maintain essential communications until regular service can be restored.

#### Long Distance Hot Lines

Long distance "hot lines" are seldom necessary, but let's for the sake of example assume that the Red Cross urgently needed a circuit for EMERGENCY and Priority traffic between Washington, its national headquarters, and St. Loo, its regional office supplying the affected emergency area, and that no TWX was available because they were all overloaded. The RC invoked its agreement with ARRL, and League headquarters notified the respective Eastern and Central NTS TCC directors of the need. It was up to these two officials to produce, because the points involved were in different NTS Areas.

The Eastern Area director quickly alerted a station near Washington who set up the necessary arrangements with the RC national office.

In fact, the RC installed a TWX machine temporarily in his shack, and volunteer operators were summoned to man both the amateur station and the TWX machine around the clock.

In the Central Area, John Hamm had a little trouble, because none of his TCC crew happened to be located near St. Loo. So John appealed to the TEN manager, who came up with a qualified station in Kirkwood. The same sort of arrangement was set up — TWX from Kirkwood to the RC regional office in St. Loo, volunteers to man both the amateur station and the TWX machine so that traffic flowing over the line could immediately be relayed in either direction.

The set up operated for two days, then was closed down when traffic diminished and commercial circuits again became available. Some 1500 Priority and a couple of EMERGENCY messages were handled. Some of the operators worked long hours, because volunteers to man a station continuously for 48 hours aren't always easy to come by. Occasionally changing conditions necessitated a change of bands. Despite the fact that c.w. was used exclusively, on two occasions contact was lost completely for over an hour. If RTTY equipment had been available it would not have enhanced the continuity of contact, but it would have enabled a greater volume of traffic flow when conditions were good.

#### Precedence Troubles

One of the biggest troubles John experienced was with the message precedences. Being NCS of a high-echelon NTS net itself is a tough job; when you have to pay attention to precedences, it's just plain murder. But in an emergency operation, precedences are most important. Trouble was, John found, that dyed-in-the-wool traffic men have a tendency to handle the traffic as it comes, without paying much attention to the precedences. On two occasions, John found one of his functionaries sending P and P2 traffic intermixed, and once an EMERGENCY message appeared in the middle of a batch of P's. When questioned about it, the operator said it didn't sound like much of an emergency to him.

The precedence of a message is set by the



Official dispatches are one kind of "priority" (P) precedence.

operator of the originating station. He is the one who has contact with the originating person and first hand knowledge of the message's actual importance. Once that precedence is set and transmitted, operators along its route handle it accordingly, regardless of their personal evaluation of its importance. They can argue with the originator later if they disagree (originating operators can be wrong), but a message of high precedence should be handled first, argued about afterward.

Each handling station should keep traffic sorted both as to precedence and destination in accordance with the rules of the net in which he is operating, and when sending traffic he should be very careful to send it in order of precedence—Priority first, then Priority Two, then Routine (if any). EMERGENCY traffic, of course, stops all other activity until it is cleared.

#### Comes an Emergency Message

Let's assume a situation for the handling of an EMERGENCY message. The Central Area Net is rolling along smoothly, handling P and P2 traffic in stride, with now and then a Routine whenever higher procedence temporarily runs out. Into the net suddenly pops KØXBA with an EMERGENCY message for Houston. The NCS immediately sends QNE (entire net stand by).

Houston is in the Fifth NTS Region, the representative for which is at the moment on a side frequency copying some P traffic from the Tenth Region representative. NCS calmly instructs KØXBA to go to that frequency, break in and send the message to the RN5 man. This he attempts to do but cannot find them and comes back to the net, again breaking in. NCS then, without further ado, picks one of the stations standing by in the net and instructs him to copy the message and get it to its destination immediately. Let's say this is WØXFA, an old hand at the game who knows his way around. WØXFA QSLs the message, and KØXBA goes back to his emergency group. WØXFA then leaves the net also, and CAN returns to handling its P and P2 traffic.

Now what does WØXFA do with this vital message? Remember, it's a matter of life and death; seconds may make the difference. One must assume that landline circuits to Houston from KØXBA are out, otherwise the message would have been delivered by him. Nevertheless, the first thing to do is find out if this is still the case, from WØXFA's location. He finds that it is. Depending on a number of circumstances, WØXFA might adopt any one of the following procedures, in this order of preference:

(1) Report directly into the Texas NTS Section Net and stop its operation. Its NCS will find someone close to Houston who can make prompt delivery.

(2) Go directly to RN5 and stop its operation, giving the message to the Texas representative, who will carry the ball from there.

(3) Get on the National Calling and Emer-



This kind of traffic rates "priority two" (P2) precedence.

gency Frequency (3550 kc. is probably best, although if no answer there 3875 might be tried) and raise someone who can contact Houston by landline.

Maybe TEX is not operating at that particular time; after all, Texas is not in the disaster area. So he goes to RN5; chances are the Texas representative can telephone Houston. Should there temporarily be no Texas representative on RN5, he shouldn't waste time waiting around, but go immediately to the NCEF and start yelling for help. This is a hot message and can brook no delay. An hour is too long. He should get rid of it within minutes of receiving it—not just to anyone, but to someone who can make prompt delivery.

#### The Aftermath

An emergency situation lingers for some time after the actual cause of it has ceased to exist. In this case, the tornadic condition passed on in a couple of days, but a couple more days were required before things returned to normal, communications-wise. Hot lines gradually ceased operation. Activated NTS nets reduced the number of cycles from bi-hourly (continuous, in effect) to six-hourly, twice daily and finally to normal. AREC nets secured. ECs, SECs, NTS net managers in the affected areas sighed and hit the sack.

One thing more was left to do. No particular rush, but it ought to be done before Father Time sweeps his scythe to cut off the links to memory. The public memory is a short one, and while they may sing your praises temporarily, they will soon forget all about what you did. Therefore, it is most important to reduce all possible to paper and work it into some kind of narrative report to be sent to headquarters so a lucid account of what happened can be written up in QST for posterity. Local newspapers will also be interested in a public relations version of who did what locally; put your "assistant EC for publicity" to work on this.

#### Whither John Hamm?


For John Hamm, this is only the beginning of an illustrious amateur radio career. True, he is a fictitious character, but he is the epitome of the

Continued on page 166)

## and

## -- Pencil Pulses

#### BY JOHN G. TROSTER,\* W6ISQ



MARGE . . . Marge . . . I did it . . . I did

"You caught the mouse in the garage?"

"Noooooo . . . no . . . I talked to a fella with my radio . . . my first QSO . . . that means 'talk'. Oh boyohboyohboy, still kinda shaky. Hope they're all not like this."

"Who was it? What did he say?"

"Just a minute. Lemme get all the papers I wrote it down on."

"Easy now . . . easy. I'll get you a cup of coffee."

"Well, I went out and started practicin' my CQs like always. But *this* morning, I put on the aerial instead of the light bulb. It's legal now, see? Absolutely legal since I got my license. Understand?"

"Here's your coffee."

"So I call CQ maybe half an hour or so . . . and practice sending my new call . . . WN6ISQ. So finally I got tired sending, so I started tuning the receiver around a bit and . . . and here comes my call, real, real weak . . . like as if my little whistle is comin' back from outer space 'er something'. Real weird . . . I got all clammy."

"Then what?"

"Well, finally the code changed from my call to something else. So theccenn I realize, by George, here is a fella calling my call and signing his call. Omagosh! . . . get all excited again just thinkin' about it."

"What was his call?"

"Ahhhh . . . well . . . I wrote it all down right here . . . just like it came . . . over . . . the . . . airwaves . . . wheew . . . well. Let's see . . 'ditdahdah . . 'W' . . 'dahdit . . 'N' . . . dahditditditdit . . '6' . . ditdit . . '1' . . . dahdahditdit . . . 'D', no that's 'Z' . . . dit-

#45 Laurel Ave., Atherton, Calif.

ditdahdit' . . . 'L' or 'F' . . . can't keep them two straight. Guess it's 'F'. Anyway, his call was WN6IZ and I guess 'F' . . . 'er somethin'."

"What did you do?"

"Well, I just kinda sat there. I was . . . well . . . I got the Key Kwivers a bit. I guess. Believe I kinda froze there. I had hold of the key but it wouldn't move. Then here he comes on callin' my call again. So this time I guessed it was me he was callin' OK and not some other station with the same identical call letters. So I call him WN6IZ . . . F . . . I think that's the call I called . . and then I signed my call, WN6ISQ about 25 times just to make sure it was me he was callin'."

"And what did you tell him?"

"Well . . . I . . . ahh . . . I didn't have anything written down on paper to send him—you know. I mostly practice out of books and things. But I remembered some of the examples they gave. So I said, "TU . . . RST 599x . . . ' . . . . that means. 'thank you, you are very loud'."

"I thought you said you could barely hear him."

"Sure, I know, but I haven't learned them other numbers yet. Besides this is my first call and I don't want to make him think I can't hear him any better than real loud! So then I said, 'I live in Atherton'... and, well... I got all clammy again, so I just sent 'K' which means somethin' like, 'I Kwit, you send a while'. Any cream?"

"What did he send you?"

"Yececeeaaaahh . . . what did he send? Ahhh . . . well, I wrote it all down right here. Every letter just like he sent it. At least all the letters I could get . . . "TUOMR—T35—INBING-NITYMY NAMEED". Wheew . . . wow. Now let's see . . . "TU" . . . that's "Thank you" . . . hams is always real polite to each other. "OM" . . . that's me . . . calls me OM because I forgot to send him my name, I guess. Then 'R something T 35 something" . . . that's my report, but I guess I copied it wrong 'cause it should of been '599x' like I gave him."

"Where was he?"

"Well, next he says 'IN' . . . and then his place . . . I guess that should be next just like in the examples. I'll just divide up these letters here . . . 'BINGNITY' . . . ever heard of Bignity, California?"

"I'll get the map."

"Then . . . lessee . . . 'MYNA' . . . that's a . . . a . . . talking bird? Hmmmmm. Maybe my signals sound like a bird call. Wonder if

that's good? Guess I'm still a little excited. Can't hardly hold this pencil to divvy up the words. Any more coffee?"

"I don't find any Bingnity in California. Are you sure you have all the right letters?"

"Sure, I got 'em all down right here! I mean . . . after all . . . I copied 'em down . . . see, right here! Then he goes on . . . 'MEED'. Dunno . . . think maybe he put in a extra 'E' . . . maybe. Yeah . . . that's it. He's saying he's a 'Med' . . . a medic . . . a doctor! I should of called him 'Doc' . . . haw. See how ya can deduct these things? Oh yeah, Marge, ya get so's ya can figure these things out pretty good after a while . . I guess."

"I don't see how he could say all that in just those few letters."

"Ohhhh Marge, us hams use abbreviations and 'Q' signals and all kinds of short cuts. Think I'll just lie down a minute. I don't see how anybody ever works more than one QSO a day . . ."

"Let me see those letters you wrote down. Hmmmmm."

"Hope he sends me his QSL so's I can find out his call."

"I think you divided the letters wrong in all this business you copied. Look at the last part. Nothing here about a myna bird or a doctor. He says 'MY NAME ED'."

"Well . . . ahh . . . he was sendin' pretty fast and I didn't have a chance to divvy up the

words too good."

"And you put down here that he's 'IN BING-NITY'. That can't be right . . . no such town in California."

"I dunno Marge. With all them new houses going in around here all the time, they make new little cities all the . . ."

"That's it . . . the last part is city . . . Bing City . . . Bing City . . . that's King City . . . not Bingnity?"

"Ohmagosh... where's the map:...hold the cup... that's all the way down... you realize how far that is? Must be 25 miles to San Jose... another 75 to Salinas... and at least 50 miles more to Bingnit... errrr... King City... Why, it's way over a hunnert miles! Omagosh, a hunnert miles with this poor little one tube... gotta lie down again. Ohmyomyomyomyon... gets me kinda clammy and excited just thinkin' about it again."

"I can tell you're still excited."

"How?"

"You're drinking the cream."

"Ahhhh . . . oooooo . . . thought it was a new brand of instant . . heeeuuuwweeee . . . just hope all QSO's aren't as tough as the first one."

"Give me the cream pitcher."

"I dunno Marge . . . that other fella could be a doctor! Ya know, they do have 'em a way down there in Bingnity."

## Strays



This group, assembled during the Dayton Hamvention this year, represents a total of 209 years of amateur radio! Shown are W8DG, W8JOV, K8UZ and W8TE—all members of the ARRL, QCWA OOTC and AWA,


#### Stolen Equipment

On June 30, the following equipment was stolen from the New York University Radio Club: Collins 75A-1 receiver (serial No. 1400), Viking Valiant transmitter (serial No. 31694), Tecraft Criterion 6-meter converter (serial No. 17458), Anyone with information should write W2DSC, NYU ARC, University Heights, Bronx 53, New York.

The Amateur Radio First-Day Covers are still available. They are all singles, unaddressed but carrying the amateur radio stamp and the official first-day cancellation, and they will be mailed to you in an envelope. Prices are 35¢ each, three for a dollar. Send your orders to ARRL Headquarters, 225 Main Street, Newington, Conn., 06111.

W3ELI, who is ARRL's SEC for Eastern Pennsylvania, has, together with a group of other hams, set up a training class for Novices at the Shriners Crippled Childrens Hospital in Philadelphia. Hams shown I. to r. in the photo above are K3KTY, K3WEU, W3ELI, K3EOD, K3NSN, K3TKA,

WA3BIS, K3FYS, and W3GPO.



# AMATEUR RADIO PUBLIC SERVICE CORPS

#### CONDUCTED BY GEORGE HART,\* WINJM

#### Down The Flagpole

In May and June QST, this column, we ran a number of flags up the flagpole and asked if anybody wanted to salute them. Not a single flag got by without both a salute and being shot at. Some were completely shot down. In this month's column, we want not only to "count the votes," but also, which is more important, to review the comments received.

We approach the latter with some trepidation. It would have been easy if we had instructed everybody to vote yes, no, or no opinion. But you all know by this time that we never do things the easy way. We wanted discussion and opinions, and brother, we got 'em! Often, if was impossible to determine, from the discussion generated, whether the particular correspondent was "fer" or "agin" a particular question. Sometimes, of course, he didn't know himself, because he was partly in favor and partly against or totally undecided. Some commented in general, without answering specific questions.

For example, one correspondent said it was all a lot of hot air, and that ARPSC should be changed to ATNAC (All Talk and No Action). Another expressed astonishment that at last we were proposing some improvement instead of "belabored, puerile, affectatious complications." Others tried to answer the questions by asking questions, but we were too dense to get definitive answers this way. A couple gave us "Yes, but . . ." answers in which the "but" clause completely negated the initial affirmative.

But this is the sort of thing you have to contend with when you ask for comments and discussion, and we were prepared for it. Let's take each of the eleven questions from June QST(see p. 84). (Hardly anyone commented on the May QST items.) We'll give the count as in favor, opposed, and indeterminate, then follow with discussion, without identification. Those counted as "indeterminate" are the ones who expressed opinions we were not able to classify, who indicated they were undecided, or who misunderstood the question, complicated it so much with "ifs" and "buts" or made incorrect assumptions that it was impossible to classify the answer any other way. "No comments" were not counted at all. Here goes:

(1) Reduce EC reporting to quarterly. In favor: six. Opposed; three. Indeterminate: one.

Comments: "I would settle for a card every other month." "Yes, and cancel appointments of any EC or SEC who misses more than one report a year." "Better let the ECs decide." "Hooray! Those reports seem to come around more often than fund-drive collecters." "Most ECs would then forget reports entirely." "Will result in the

\* National Emergency Coordinator.

decay of much AREC activity." "I have serious doubts that this would improve percentages." "It sounds more convenient that way." "Excellent, but require written report for every emergency." "EC and SEC reporting should parallel ORS and RM reporting."

(2) Reduce SEC reports to card size and require them quarterly. This was really two proposals, and results were accordingly hard to tabulate. However, in favor: six. Opposed: four.

Comments: "Any SEC worth his salt can find time to make a monthly report." "Let the SECs decide this one." "Get 'em down to realistic size and frequency." "Agree on card, but we need monthly reports."

(3) Abolish OPS and PAM, make phone operators eligible for ORS and RM. In favor: nine. Opposed: six.

Comments: "They cover identical services even though by different modes." "I would not like to see strictly-phone trailie men get ORS appointments." "I kinda like the distinction, myself." "A relay is a relay, whether by c.w., phone or RTTY." "Any idiot can hold OPS (I do); make 'em more trailie conscious." "Why require an appointee to be both a phone and c.w. man?" "I don't really think it would help break down phone-c.w. barriers." "Who wants to break down the barrier?" "We need unity between phone and c.w. operators now as we never needed it before." "There's a lot of difference between c.w. and phone traffic handling." "The suggested change would weld us together as one group." "ORS could certainly include OPS and RM could include PAM."

(4) Change RM and PAM appointments to NM (net manager). In favor: tweive, Opposed: two. Indeterminate: two. Some said this depended on the previous question. We intended each matter to be on its own merits. Separate mail inquiry to 74 SCMs found a majority opposed to this one.



On July 13, members of the Schenectady and Poughkeepsie, N.Y. AREC provided communications for the third annual Albany to New York City Motorboat Marathon. Pictured here are (I. to r.) W2EWY, WA2UBO, WB2ICP and W2MEK, operating from the Castleton, N.Y.set up.

Comments: "We need some kind of a change." "A nicer and more descriptive title." "How about making TCC operators CD appointees?" "The substitution of NM would do away with a lot of petty phone-c.w. harping." "A NM appointee is indicated for each ARPSC net in the Section." "NM sounds better." "What's the eventual effect intended?" "RMs and PAMs have functions other than net managing." "The term is too general." "It might weed out some of the 'prestige' RMs." "They both do about the same jobs." "The term 'route manager' is rather meaningless anyway."

(5) Point system for ARPSC Honor Roll, replacing BPL. Those who were in favor of the idea but didn't like the number of points assigned to various functions were counted as being "in favor." Thus, in favor: eight. Opposed: eight. Indeterminate: three.

Comments: "This will encourage operators to take a more active part in NTS." "This would downgrade the confirmed traffic handler." "There is too much difference between the time, energy and/or work in compiling the points." "Very complex." "I like BPL the way it is." "I'm a snob: I want more points than the guy that runs the 'lower' nets." "Amen! More recognition of the hams who really make NTS what it is." "You're right, it's a dilly. Will the League hire me a full time secretary?" "Anything as extensive as this would be a real burden to handle." "Would the casual guy bother with it?" "This is obviously a step in eliminating the identity of the NTS and AREC in favor of this ARPSC thing." "BPL is a traffic award; let's not replace or change it," "Replace BPL? Waaah!" "It won't work." "I'm not sure what you propose is the answer, but the idea is good." "It would serve to unite AREC and NTS, but the values might be changed." "It would be difficult to administer."

We had hoped that we could adequately cover this subject this month, but we are going to have to cover the rest of the proposals in the next issue. Of the above, we can see that no question received an overwhelmingly favorable response. What this means is that more careful consideration will have to be given prior to any implementation. More next month. — W1NJM.

#### Diary of the ARPSC

On Apr. 10, a tornado struck Conway, Ark., causing extensive damage. The RACES net was activated to handle local communication, excluding health and welfare traflic, and WA5JKO, a club station, operated by W5DTR, Ark. SCM, K5WMS and WA5CAI, was used to handle the welfare traffic, so the RACES net wouldn't be bothered with the lower precedence traffic. The 11&W net operated for over lifteen hours and handled better than 150 messages. WA5GPO and W5NTV/5 assisted with relays when necessary and keeping the net frequency clear of stations who were unaware of the emergency operation. W5AUU and WA5JZV handled the phone calls.— W5VFW.

Speaking of tornadoes, we want to point out that the series of tornadoes that hit III.-Ind.-Mich.-Ohio areas on Palm Sunday provoked so nuch amateur activity that they are still in the throes of being written up. We had hoped to have the information ready for this issue, but it was not to be. Please bear with us.

On May 6 through 8, the Minneapolis, Minn., area was hit by several tornadoes that brought amateurs and Red Cross into action. WA $\beta$ CQG acted as NCS for the emergency net, receiving damage reports from the disaster area and telephoning them to Red Cross headquarters. Bad weather and darkness precluded the setting up of a station at R.C. headquarters until the following day. At first, a mobile unit was stationed at the Red Cross, but when effective communications couldn't be realized a permanent antenna was set up.  $K \hat{g}s$  RHM DRN DUM, WAbs CCD EKA and FDH operated from surrounding towns, police headquarters and emergency shelters, relaying information to Red Cross in Minneapolis. In addition to the emergency traffic, numerous health and welfare messages were handled.



The Villa Park, Ill., RACES gang posed for this shot after their successfully assisting the police with the July Fourth parade. Left to right we have K9MYD. WA9FZE, K9YKU, WA9BCW, K9IUO, WA9MYS, K9VGN and WA9JST.

and a total of 32 amateurs participated in the operation. — WANCQG. PAM Minn.

A severe wind and rain storm on May 17 disrupted power and communications facilities in East Central Alberta. VE6YN, operating mobile in Provost, was handling traffic for the Calgary Power district crews to the Calgary office, relayed by VE6TE and VE6AGT to VE6ADQ at Calgary. When VE6ADQ had to QRT, VE6DY broke in and offered to handle traffic. The operation lasted two hours.— VE6SB.

During a contact between VESMD and VE6HM on May 6, the former advised that VESCS was urgently requesting advice from a doctor because one of his party, some 100 miles away doing research work in the Arctic, was ill. VE6ML advised VE6HM that VE6KF was a doctor. VE6KF was called on the telephone and told of the situation. He joined the group on the air, and after being given the sick man's symptoms, it was deemed advisable that he should be flown to the nearest hospital, some 100 miles from the party. for observation.— VE6HM.

On the afternoon of June 19, WØDAU/5 was notified by Kitt Carson Council of the Boy Scouts of America that amateur communication could be of help in contacting the Philmont, N. Mex., Scout Ranch, since flooding the previous night had destroyed the wire communications to the camp. Scout groups from all over the country were heading for the camp site, and these groups would have to be notified of the impassable roads in the Red River area. WØDAU contacted K5CXN, Bernallilo Co. EC, and after discussion with the scout group, W5DGW and K5ORQ, both mobile, were dispatched to the scout camp. Joined by K5DQI, the group set up a station at Philmont and handled traffic until telephone communication was restored. At first, traffic was being handled directly on 75-meters between Philmont and Albuquerque, with a 2-meter link, provided by W5LQM, to the Kitt Carson Council. When conditions on 75 became less reliable, W5PDO and W5OHX were used as relays. Once it became known that the amateurs were providing communications to the isolated area, other agencies, including the Corps of Engineers and police, channeled their communications through the net. The group received praise from the National BSA Council and the Kitt Carson Council, and was presented the "Extra Service" award for their efforts. - K5CXN, EC Bernallilo Co., N. Mex.

W6DHK, on a trip with some Eagle Scouts in the High Sierra Mountains on June 27, was operating "mule back" portable when one of the scouts suddenly collapsed from over-exertion. The call was answered by W6JLL, W6DG and W6ZKP, who called a doctor to get medical advice. While emergency first aid was being administered, W6VBN took over as net control. W6DG drove to the park service headquarters to report the problem. One of their vehicles with radio was dispatched to W6DG's cabin, and a



KØWZN was the first station on from Palmer Lake, Colo. after a tornado hit. No, that's not a new style beam, the driven element was bent by the winds. (See Diary of the AREC for details). (Photo by WØGCH).

helicopter to where the hikers were. After making a very difficult landing, the helicopter crew had to be left behind so the hoy could be flown to the hospital. Despite the efforts of the entire group, the hoy died en route to the hospital. As a result of this unfortunate happening, daily schedules were maintained with W6DHK, so he could report on the progress of the hikers.——W6TDW.

While driving near Bakersfield, Calif., W6KYG's trailer developed engine trouble. He checked into the West Coast Amateur Radio Service Net, and after relays by WB6LIS and W6VX, WA6MOV (NCS) finally got the location and nature of the problem, and called the Highway Patrol who dispatched a car to the scene. — W6VX.

"It couldn't happen in Colorado... but it did!" Floods, hail, wind and tornadoes kept AREC members all over the state hopping for five full days. They weren't totally unprepared, but even though they all functioned to the Best of their abilities, it wasn't surprising to find that they had no operators experienced in this sort of operation. The last flood out there occurred 30 years ago.

On June 14, the water was three feet deep and two inch hail was hitting the Stratton Meadows area, AREC memhers were alerted, but since Red Cross was able to maintain communications via telephone, the amateurs weren't needed. On June 16, W@GCH, EC, held a hurried telephone conference with the Red Cross director, discussing food possibilities and procedures. Two hours after the conversation, a tornado ripped through Palmer Lake and headed for Denver, leaving the former town almost helpless. Minutes after alerting his assistants, WOGCH went to Palmer Lake where he helped KØWZN get on the air with emergency power, and despite the lightning, she established contact with other Colorado stations and began to handle the torrent of emergency and health and welfare messages. in Colorado Springs, the two-meter net, under KOJXQ. was in full swing, and the Colorado Emergency Phone Net, under KØWMD, was handling the traffic coming from the disaster areas.

By June 17, amateur activity increased to a peak as town after town was hit by the downpour. AREC members stood watch, mobiles roamed streets, looking for trouble spots, reporting river levels and checking for downed power lines, and reporting the information to their respective headquarters.

The little town of Deer Trail was completely isolated and

was without electricity, water (except for the flood), gas and had two open roads. W $\theta$ GVT was flown in by the CAP, and after setting up an emergency station, provided communication to the outside world until regular telephone service could be re-established.

As one EC summed up the operation, everything went quite well, despite the lack of emergency operating experience on the part of most of the participants, and what a baptism for the new ECs!

Forty SEC reports were received for May, representing 18,574 AREC members. This is one more SEC report and about 600 more AREC members than last year. How's about some more reports, fellows? Those sections heard from this month are: N.N.J., N.C., Ind., Iowa, Nebr., N.Y.C.-L.I., Los A., Miss., Alta., Sask., E. Pa., Man., La., W.N.Y., Del., Ga., N. Dak., Hawaii, E. Mass., Ariz., W. Fla., Kans., Wyo., Maine, Mich., Ala., E. Fla., Wash., Nev., Ohio., Utah, Mo., Ont., N. Mex., Ark., S. Tex., Va., Colo., S. Dak., Okla.

#### Sanderson Flood

On the morning of June 11 an unexpected flash flood hit the town of Sanderson, in West Texas. Normally dry Sanderson Creek spilled a 15-foot wall of water through the southern edge of the town, destroying homes, businesses, even a cemetery. The first word of the disaster came from Midland, where a number of amateurs reported K5HCQ was transmitting on 3885 kc. reporting the flood and asking for help, but that he could not receive. However, rain and high water prevented help from arriving in Sanderson for several hours. When it did arrive, W5GVQ arrived with it, with his portable s.s.b. rig, to handle both operational and welfare traffice.

K5CDV of Alpine was cleared into the area to assist in operating W5GVQ. WA5FDL was also cleared into the Sanderson area. W5GVQ set up in a school building and handled traffic until 1630 Sunday, June 13. He was assisted by K5CDV and his wife. The three of them were supported by hundreds of other Texas amateurs. Principal among those serving were 11.5x BQZ REM, K5JLM and WA5GEZ, but this does not begin to tell the story of others who monitored quietly until called by the NCS. Operation was on the state RACES frequency, and there was no QRM to speak of. State C.D. Communications Officer K5TRY speaks in high praise of the entire operation.

As it turned out, the first call for help from K5HCQ was made by an unlicensed operator in the absence of the licensee. Power was furnished by an emergency generator with insufficient power to operate both the transmitter and receiver. This call was heard by many amateurs who



W4UJX is the main operator at WA6MOV, the NCS for the West Coast Amateur Radio Service net which meets on 7225 kc., daily. This net provides a continuous monitoring Service of the net frequency, and its members have been involved in several emergency operations, some of which have been reported in the Diary of the AREC.

## NATIONAL CALLING AND EMERGENCY FREQUENCIES (kc.)

 $FULL\ TIME\\ 3550 & 7100 & 50,550\\ 3875 & 29,640 & 145,350\\ \hline PART\ TIME\\ 7250 & 14,225 & 21,400\\ 14,050 & 21,050 & 28,100 \\ \end{array}$ 

Full time frequencies are for use 24 hours per day but only for emergency and traffic calling purposes. No transmissions for any purpose (except calling for emergency help) the first five minutes of each hour.

Part time frequencies are for traffic calling and general amateur use except in an FCC-requested or FCC-declared emergency, at which times they become full time frequencies.

This is a voluntary amateur program, designed to show what we can do without FCC regulation. Its success will require us all to work together. Any amateur wishing to assist is invited to use ARRL notification cards to be sent to stations not observing the rules.

Full details on this program are included in an article in the March 1965 issue of QST, page 60.

alerted many relief agencies and assistance was forthcoming from all directions at once.

One of the groups to receive the emergency call was the 7290 Traffic Net. NCS WA5BHF reports that W5BCD was sent to Sanderson, arriving there about 1715 and giving a complete report of conditions.

We also have W5CVQ's report, which is of some interest. He left for Sanderson at 1400, arriving there at 1515. The emergency generator and transceiver were set up at the elementary school, using the tailgate of the pickup as an operating table. K5CDV, W5BCD and W5AUM assisted. W5BCD, however, was the first to establish two-way communication out of Sanderson with his mobile, handling welfare messages to San Angelo. Later, frequency was moved to the RACES channel of 3987.5 kc. and W5GVQ took over, assisted by K5CDV, for 23 hours, until 1500 Sunday. W5V0H set up at 3900 kc. at Red Cross headquarters and WA5FDL handled traffic at the county court-house. On June 12 and 13 W5IKT, W5BSM and WA5IFT operated from their emergency vehicle.

Altogether, W5GVQ handled 70 messages, plus a large number of informal inquiries about equipment and supplies and over 100 inquiries concerning people. The operation, he says, turned out to be somewhat of a joint one between STEN, NTEN, RACES and other nets. He mentions the following additional amateurs as having assisted: K5s ODH MVC UCT MIF TRY HZR JYF, W5s KGS JXA FIR FJU RSV.

#### National Traffic System

The recent national convention in San Jose, Calif., was rich in both NTS people and NTS meetings. Many of the latter were combined with general ARPSC meetings. We dare say that this convention gave more emphasis to the public service aspects of amateur radio than any previous convention has done.

Among those present were TCC Director W7DZX, PAN Manager WB6JUH, KN6 Manager WB6BBO, RN7 Manager K7JHA, TWN Manager K7NHL and PAS Chairman W6HC. Also active in the group were former RN6 Manager W6ZRJ (who ramrodded the entire program as a member of the convention committee), former NTS-actives W6VZT, W6UTY, W6CMN and many others.

This was a four-day convention, although the Friday and Monday programs were not extensive. The ARPSC people started trickling in on Friday and more arrived Saturday, until by the time of the first ARPSC meeting at 1:00 P.M. (cops — 2000 GMT, but let's go "local" for the purpose of this discussion) most of the NTS "brass" was present. Room 207 of the Hotel St. Claire was then occupied almost

continuously for the next two days. During the nights, the ARRL Hospitality Room bulged with NTSers and other ARPSCers engaged in earnest, sometimes heated, discussion. On Saturday night, PAN was NCSed from the sixth floor of the hotel, once the NTS gang had figured out how to get the convention rig on e.w.

The LO meeting at 1300 was followed by a general traffic panel at 1400, an NTS managers meeting at 1500 and a general emergency session at 1600. On Sunday, WB6BBO threw a traffic breakfast. Sunday at 1300 there was a general ARPSC meeting. Finally, Monday morning, there was a general wind-up breakfast at which W1LVQ, W1NJM and W4MLE spoke on ARPSC subjects, which ended up in a pretty spirited question-and-answer session.

Every one of these meetings was well attended. At times the small room in which most of them were held consisted partially of standees. Questions asked and answered were cogent ones, indicating that for the most part the questioners knew what they were talking about.

Some conventioners were heard to grumble that there was too much emphasis on public service organizations in the convention program. Not the ARPSC element, though. They didn't get enough of it! Their complaint was that there wasn't enough time in the meetings for full discussion.

We are sure that this convention introduced the National Traffic System to many people, that many who never before heard of it were now mildly surprised to know that such a thing exists, that it is tightly and efficiently organized, that it operates daily right under their noses. Some of them asked questions that indicated they did not understand, others asked questions indicating they disagreed, and still others were just curious and anxious to know.

We have often said that those who come to traffic and emergency meetings at conventions are those to whom we need the least to sell the idea of public service. What we really need is to get a crack at general convention attendance, make our pitch and pass out literature, then wait for net attendance to pick up. The number and variety of ARPSC events at the national convention is the closest thing we have seen to this yet.

Is there a convention being planned in your area in the near future? If so, we suggest you offer your services to the committee in setting up the public service part of the program. Everybody is in favor of public service — or says he is, anyway. Find an experienced speaker who can be convincing and entertaining and try to get a spot in the program to sell the idea to all and sundry in attendance. It's worth a try, can do no harm.

And you traffic men, stop sitting at home all the time. Get out and circulate with the rest of hamdom and interest them in what you are doing as something solid and worthwhile and progressive in amateur radio. — WINJM.

June reports:

	Ses- ions	Traffic	Rate	Aver- age	Representa- tion (%)
1RN	. 57	434	.324	7.4	81.5
2RN	.60	564	.793	9.4	99.6
3RN	.60	476	.432	7.9	98.3
4RN	. 56	619	.241	11.1	94.6
RN5	.60	942	.378	15.7	96.0
RN6	.60	749	.626	10.8	99.2
RN7	. 30	566	.585	18.9	66.2
8RN	. 60	417	.343	6.9	87.3
9RN	.30	406	.558	13.5	89.2
TEN	. 59	802	.717	13.5	69.9
ECN	. 28	97	.187	3.5	78.5
EAN	.30	1268	.984	42.3	99.4
CAN	. 30	1141	.759	38.0	100
PAN	.30	1480	.819	40.4	97.8
Sections11	188	5318			
TCC Eastern.	120	573			
TCC Central	.90	1026			
TCC Pacific 1	20	936			
Totals18	338	17,814	EAN	8.3	CAN
Records18	365	19,944	.991	15.9	100

<sup>1</sup> Representation based on one or less sessions per day.

Section nets reporting (43): MTN (Man.); MDDS (Md.-D.C.-Del): OQN (Ont.-Que.); NLS, NLI, NLIVF (N.Y.C.-L.I.); QMN, Wolverine (Mich.); SCN, NCN, SCVN (Calif.); TSN, TSSBN, ETPN, TN, TPN (Tenn.); CN (Conn.); WSBN (Wisc.); NCCW, NCNL (N.C.); (Continued on page 162)

## • Technical Correspondence

#### MORE ON THE "BUGLESS BUG"

Technical Editor, QST:

I am writing with reference to the article by G. L. Boelke, W2EUP, "The Bugless Bug," (QST, September, 1963). The problems encountered by Hedgecock, K4KXK, ("Bugless Bug Modifications," QST, January, 1965) would not have been caused by an inability to enable the dash flip-flop quickly enough, as was suggested in his article.

As you are no doubt aware, any bistable multivibrator, when in the idle state, will always have the same transistor "off" and the other "on." This is because of the inherently different parameters in each side of the flip-flop.

The OR gate  $(Q_5)$ , in the article by W2EUP) requires positive-going energy from the dot flip-flop at the proper time. In other words, the connection from the OR gate and the first d.e. amplifier  $(Q_8)$  must be made to the collector of the normally "off" transistor in the dot flip-flop. The correct connection can only be determined after the construction of the dot flip-flop is complete, and then it must be done empirically.

In the event that the *OR* gate is coupled to the normally "on" side of the flip-flop, each string of dashes will be preceded by one dot, the dashes will be too short in relation to the dots, and they will be only partially self-completing.

An additional point on the W2EUP article is that the polarity of connections to the blocking oscillator transformer must be determined experimentally. If the connections are reversed on the primary, the oscillator will not produce any pulses.

I feel that these points should be brought out as an addenda to the article by Hedgecock so that prospective builders of W2EUP's fine design will not be needlessly worried by the problems encountered by K6KXK. If the two points mentioned above are followed, the construction of W2EUP's keyer will indeed produce a "bugless" bug. — M. V. Patriarche, VE4EP, Box 90, Rivers Camp, Maniloba. Canada

#### MICROWAVE PULSE COMMUNICATION

Technical Editor, QST:

The series of articles describing easily constructed but effective pulse-communication equipment for the 2300 Mc. band, which appeared in QST in early 1963, revealed a considerable amount of interest. As a result of further experience with the equipment and correspondence with numerous amateurs of varied experience who have constructed the gear, additional information on the operation of the equipment is available which should be of interest.

The receiver sensitivity is appreciably better than was thought. The receiver noise figure was rated as no worse than 15 db. in lieu of an actual measurement. This was because (a) as the receiver article was being written, the "pot"-type mixer described was put together in a few hours to replace a commercial coaxial mixer which had been in use, and (b) a microwave design engineer assured the authors that any reasonable crystal mixer should have a noise figure as low as 15 db. As it turned out, the homemade mixer outperformed the original one handily, as determined by radar-style operation. Subsequently, careful noise-figure measurements showed the noise figure to be less than

10 db. with a type 1N21C crystal in the mixer. A further check was made by using a calibrated pulsed signal generator to determine the minimum detectable signal level at the receiver input. The lowest level which gave a readable output from the receiver threshold circuit was found to be 134 db. below one watt (this is the pulse power; the average power corresponding to this is 164 db. below a watt). This level is about equal to the receiver input noise level. Since the transmitter peak output power is 30 db. above one watt and four-footdiameter parabolic dishes will provide over 25 db. of antenna gain at each end of a path, this means that a total path loss of over 214 db. is permissible. Even at 2300 Me., this means DX, being equivalent to about a 180-mile over-the-horizon tropospheric scatter path.

Little trouble has been encountered with the r.f. assemblies by those constructing the equipment from scratch. All in all, the contention that this microwave equipment is no more difficult to construct than 432-Mc. equipment seems to have been proven out. The only "bug" which has turned up in the design concerns the modulator; there is a tendency for some thyratrons to remain in the fired state after a trigger pulse, thus conducting continuously and over heating if the high voltage is not turned off. This condition is usually due to a mismatched load on the modulator output or by improper component values in the pulse-forming network, but it can be caused by the thyratron itself, also. In such a case, it has been found helpful to substitute a 1- to 3-mh, inductance for the 47K resistor  $(R_{12})$  on the grid of the thyratron.

Although this microwave equipment works quite well, it should be realized that it is a modest system, being roughly equivalent in complexity and range capability to a Gonset Communicator on two meters with a 13-db. gain antenna. There are many opportunities for enterprising hams to do much more with pulse, such as to use magnetrons having peak powers of several hundred kilowatts. With several hundred watts of average power, and antennas having apertures comparable to those used at lower frequencies, some 30 to 40 db. could be added to the permissible path loss. This would make possible over-the-horizon scatter ranges of over 400 miles - without a band opening! It has been suggested that amateurs should consider establishing a microwave relay system in the tradition of the original ARRL; pulse is ideally suited for this since it is very readily adaptable to radioteletype keying. The hardest part of such a project would probably be to get together in one group a microwave enthusiast, a traffic handler and an RTTY man!

All in all, the surface of amateur-microwavepulse possibilities has been hardly scratched.

— John T. Zimmer, W2BVU, 22 Ridgeview Road, Poughkeepsie, New York.

#### CONTACTING THE POWER COMPANY

Technical Editor, QST:

....

I am forced to comment on the letter on powerline noise, by G. L. Countryman, in March 1965 QST. Perhaps I can prevent some hard feelings and promote a bit of cooperation as well as adding a bit of technical advice.

Suggestion (1) is true, but it needs amplification.

A pre-investigation by the ham is of great importance for he is in a position to determine many factors having a bearing on the problem. Careful use of the rotatable direction antenna can often pinpoint the trouble area. Noise often tends to peak at certain frequencies, so all bands should be tried. At times, a 50-Mc. beam will definitely point to the spot where 21 Mc. or 14 Mc. will not, yet at other times the lower frequencies are most directive. The actual cause of the noise seems to be involved in these frequency characteristics, but we have not yet been able to establish direct relationship.

Contrary to popular belief, the transformer almost never is the cause of radio interference. However, a transformer installation involves much more hardware than a simple tangent structure, so there is always a possibility of trouble at that spot. Lightning arresters are often the cause of a continuous discharge with relatively constant level and tone. Whether the noise is prevalent in wet or dry weather is also of great importance.

Now let me discuss suggestion (2). I do not recommend writing to the president of the power company. The president will not understand your problem and will merely pass the letter on, through channels, taking more time and stirring up more feelings. I do recommend that your letter be sent to the division operating superintendent. He is close to the problem, receives such complaints regularly, and is equipped to do something about them. It is not necessary to list everything you have found in your letter, since if you really desire to cooperate in elimination of the interference you will make an appointment to meet the company representatives at your home or other designated location. The personnel who meet with you will have the knowledge to speak in your terms. Just as in cases of TVI, cooperation and good will are imperative if a satisfactory solution is to be obtained, and starting out on the right foot without ruffling any feathers is the best approach. Incidentally, the amount of money you have invested is of no consequence. We are just as anxious to satisfy a Novice with a \$50 investment as a ham with \$10,000 in fancy gear. A television set in trouble is enough to start an investigation.

Suggestion (3) also can be amplified a bit. Friends are wonderful to have, anywhere and any time, and if you can cultivate them within the power company, you should certainly do so. You will probably find them of great value in many other ways, some known only to hams. But having a personal friend is certainly not a requirement for obtaining immediate action on interference.

It is often very expensive to eliminate a source of radio interference, but more than that, it often requires many man hours of work time which usually is harder to obtain than money. Hence, more reason for making the personal contact with the group who will actually have to do the work. It is not unusual to tie up a whole line crew for a week clearing a single case of trouble. Also, it isn't necessary, and probably would do little good, to bring the Federal Communications Commission into the picture. They and the power company both prefer it to be kept on a local and cooperative level.

I cannot speak for every power company, but I know that the majority will echo my statements. The art, and I believe it can be so named, of isolating the cause of radio and television interference is really a quite new and developing business. I will be most happy to correspond with anyone interested in the problem, be he ham or power-company representative, and will gladly share my experience and knowledge with him. Also, I welcome any

suggestions and experiences you may have had and are willing to share for the common good. Just remember, the better way to approach any problem is without a chip on the shoulder.—G. T. Dela-Matyr, W5BRR, Operating Supervisor, Beaumont Division, Gulf States Utilities Company, Beaumont, Texas.

Technical Editor, QST:

I read with interest G. L. Countryman's letter on power-line noise in March 1965 QST. Part of my work with the Northern States Power Company, before retiring, was checking radio and TV interference. I found that most of the complaints were caused by customers' equipment, some of which were blamed on the power company.

This brings up a point mentioned by Mr. Countryman under (3), the statement that one should write to the FCC if no cooperation is given by the public utility. When this is done one should he sure that it is power-line interference and not some customer's equipment. I know that most of the private and public utilities are interested in preventing interference. Their trade magazines have articles every so often on this subject.

There is a fine idea in (1) of his letter — "Thoroughly investigate your problem." One party was so certain that our substation was the cause of his TVI that he said he could find it if the company would hire him. It turned out that the trouble was caused by his neighbor's gas-fired room heater. The thermostat on the blower motor was defective. When I went back to him to explain what we found he said, "I suppose you would like to 'razz' me." Being an employee of a utility I couldn't, much as I would have liked to! — C. A. Nampson, W@GBF, 317 N. 9th St., Montevideo, Minnesola 36365.

#### NOTE ON CROSS MODULATION

Technical Editor, OST:

The measurement techniques involved when checking for cross modulation are fairly well defined basically, but it is up to the individual designer as to the method he prefers when it comes to the refinements. For example, one source calls for a method of testing where the desired signal is modulated at 1 per cent, 400 cycles, and the undesired signal is modulated at 30 per cent, 400 cycles. Another source calls for 30 per cent modulation of the desired signal and 80 per cent for the undesired. Still a third specifies 30 per cent modulation of both the desired and undesired signals.

Again, the amplitudes of the two signals usually vary depending upon the designer. For instance, an input of  $100~\mu v$ , for the desired signal and  $100,000~\mu v$ , for the undesired would approximate a rural field condition. Conversely, an input of  $5000~\mu v$ , for the desired and 1.0-volt input for the undesired signal is used to approximate an urban field condition.

Any combination of inputs and modulation percentages could be used when evaluating cross modulation. Each designer, whether by experience or direction, chooses his own method for making the cross-modulation check.

The IEEE in 1948 published a standard on methods of testing a.m. receivers, but the standard does not specify the interfering-signal modulation percentage in the section devoted to cross modulation.

Tests for cross modulation may be taken at frequencies on both sides of the carrier as far away as 100 kc., and as close as 10 kc. Little is gained by taking measurements closer than 10 kc. as beat-note interference may occur that is more severe than cross

modulation. — S. Davis, W2WPN, Lansdale Div., Phileo Corporation, Lansdale, Penna.

#### POLAR MOUNTS FOR MOON TRACKING

Technical Editor, QST:

"How High the Moon?" in July 1965 QST was an excellent article on el-az antenna aiming, but there is one statement that gives me concern: "Az-el is the simplest type of mounting for an amateur to build and align. Also, because of the moon's rapid motion in declination, other types of mountings do not offer the advantage for the moon. . . ."

In my article (January 1965 QST), a discussion of designing and building a polar mount for moon tracking was discussed. While certainly condensed, it was complete enough for the serious amateur to get started on design work.

So let's compare mount methods. First of all, two movements are required for either type of mount, and they are made essentially the same way. The only real difference in a polar mount is that its axis is inclined to point at the North Star (northern latitudes). So there is practically no difference in the construction materials or work required to construct a polar mount.

The mention of alignment, I assume, means calibration of the mount. Here is where you can begin to appreciate the polar mount. Large high-gain antennas with sharp patterns don't always point electrically where you think they do by bore-sighting methods. Nature has provided us with the sun to find out where the antenna is pointing electrically. (If you can't hear sun noise, you don't have enough gain to work moonbounce, except possibly KP4BPZ.)

The Nautical Almanac (which is cheaper than the Ephemeris & Nautical Almanac mentioned in "How High the Moon?") has a simple hourly table which tells you in astronomical coordinates exactly where the antenna is pointing, once you have found the sun with the antenna. You simply calibrate your readouts to these figures. Now any time you want to find the moon, a check of the table will give you the exact settings for your mount.

If automatic tracking is desired, a simple clock-controlled drive on the hour-angle axis will keep your antenna on the moon from horizon to horizon. A change in the declination is required once a day,

as the moon only moves about 2 degrees per day in declination.

In contrast, an el-az mount requires that two corrections, for both elevation and azimuth, must be constantly fed to the antenna. The corrections must be made manually, as no simple way is available to make an el-az mount auto-track, short of an IBM computer. — Victor A. Michael, W3SDZ, Box 345, Milton, Penna.

#### POWER INPUT

Technical Editor, QST:

It is my contention that many amateurs who believe they are operating at the maximum legal power input are actually exceeding this limit.

First, the amateur running a kilowatt on c.w. calculates his power input by multiplying his final plate voltage by plate current with the key down. This is the steady-state power input. If the power supply to his final amplifier has better dynamic than static regulation (and most of the power supplies in present-day commercial kilowatt linear amplifiers have this characteristic) the power input during the dots and dashes will actually be greater than a kilowatt. This is because the voltage from such a power supply during keying is higher than it is during continuous key-down conditions: If the final uses a triode, the plate current will also be higher and input is further increased.

Secondly, a typical comment I have frequently heard is: "My kilowatt grounded-grid linear is only 60 per cent efficient, but about 100 watts of exciter power feeds through so my output power is 600 + 100, or 700 watts." The operator evidently is not aware that the total power input to a grounded-grid linear and its exciter may not exceed one kilowatt. If it takes 200 watts input to an exciter to drive a grounded-grid linear, the linear power input may not exceed 800 watts. The instruction manuals often tell the operator to operate the linear at one kilowatt input without mentioning the exciter input power at all.

Any ham who operates a kilowatt should be familiar with the regulations and his rig. He should not blindly follow the "appliance" manual.—
James II. Okubo, WAGTKQ, 1018-6 Minnie St., Santa Ana, California 92701.

## Strays

The following was taken from the Hamilton (Ontario) Amateur Radio Club Bulletin: Some everyday tubes used in receivers and transmitters contain radioactive materials. The more common of these are regulator tubes such as the 0A2, 0B2, etc. Caution in handling them cannot be overemphasized.

The danger is similar to that experienced with early fluorescent lamps. When intact, the bulb unbroken, there is no real hazard, as the amount of radioactivity is below the level that is considered dangerous. But should the bulb be broken, the radioactive material (cobalt 60 and nickel 63) may get into the body through breathing, eating, drinking, or through wounds in the skin. These radioactive isotopes emit alpha, geta, and gamma particles which can cause injury or destroy organs and tissue. Internal radiation of this type may

show an effect in a few weeks or it may take years, since the material fixes itself in the tissue and its removal from the body is very slow. If you should break one of these tubes remember—

Don't let any part of the tube touch the body, use rubber gloves.

Don't bring any food into the contaminated area. Always wash the contaminated area thoroughly.

Don't let children play with old unbroken tubes.

History of Communications — Electronics in the United States Navy is a government publication that might be of interest to radio amateurs. There are numerous references in its 600 pages to the efforts of radio amateurs and it contains pictures and schematics of early Navy-radio facilities. Price is \$4.75 from the Superintendent of Documents, U.S. Government Printing Office, Washington, D.C. 20402.

#### Radioastronomers Chafe Under Chaff

The Philadelphia FCC monitoring unit, in investigating interference to sensitive radiotelescope receivers at Ohio State University, found that the annoying signals were arriving from a source well above the horizon. This led to determination that sideband frequencies generated by radar operation were being reflected back to earth by chaff dropped by Air Force bombers to disrupt radar tracking during training missions. This resulted in ink-line recordings of the radioastronomical observations being driven completely off the chart. As a result, the Air Force is endeavoring to protect the University's observations in future chaff-dropping exercises.

#### FCC Monitoring Aids In Marine Emergency

The U. S. Coast Guard asked the FCC monitoring network to help decipher an emergency radiotelegraph message from a then unidentified vessel. By expertly straining their ears and reflexes to sift bits of the repeatedly transmitted message amid other transmissions, the listeners puzzled out that it was a call for medical aid for a crewman with acute appendicitis. It enabled help to be sent an occunography ship operated by the University of Rhode Island.

#### Silent Movies, Anyone?

The Pasadena police and the FCC Los Angeles office cooperated in identifying and apprehending an unlicensed radio operation. They found that a



young man repairing a radio transmitter at a drive-in theater had added an unlicensed 10-watt transmitter of his own so that, by parking outside the theater where he could see the screen, he hoped to tune in the audio portion of the movie on his auto radio. However, he admitted that it didn't work. He received 6 months' probation on conviction of trespassing.

#### Chicago Police Get Quick Service

It took less than an hour for the FCC Allegan, Mich., monitoring station to clear up a case of interference to the Chicago police radio system. Frequency measurements and direction-finding techniques traced it to a radio printer at a U.S. Government installation.

#### Shorter-Term Interference

Only 13 minutes elapsed between complaint to the FCC and removal of an interference to a Civil Air Patrol station at Raleigh, N. C. The CAP control station's hurricane emergency communications were being interfered with by a steady noise. Bearings placed the origin near Indiantown Gap, Pa.,

and the culprit proved to be a transmitter operated by an Army Reserve facility.

#### Concrete Interference to Air Safety

It took longer to trace interference to an aviation instrument landing system at Oakland, Calif. An engineer from the FCC San Francisco office was unable to hear the offending signal at the airport. Joint flights confirmed that severe interference did exist and indicated it came from a nearby concrete supply company plant. Mobile equipment and further checks led to auxiliary gasoline engines used to rotate mixing drums on trucks transporting concrete. The cooperative firm eliminated the difficulty by changing ignition cables.

### NOTES


## **FROM**

## FCC REPORTS

• From time to time we print as Strays bits and pieces of the General Information reports of the FCC. This time, however, we'll print the whole thing. As you read it, you'll probably get a few chuckles; and you'll get an idea of the multifaceted life of FCC field engineering and monitoring stations.

#### Horns Aplenty

In another case, radio interference in a Pacific coast locality was determined by an FCC marine office engineer to come from 30 horns, mounted on 17 power poles, used to signal key employees working in a nearby oil field. A switchboard operator could transmit a series of blasts in coded sequence to in-



dicate the particular employee wanted. Radio frequency interference resulted from arcing of the relay contacts vibrating in unison with the sounding horns. The manufacturer of the horns promptly installed filters which eliminated the trouble.

#### Protracted TV Trouble Shooting

Engineers from the FCC San Francisco office spent considerable time in resolving interference involving a TV viewer and his neighbor. When the case first came to light, the neighbor was operating a citizens radio station with an antenna higher than that authorized. He was served a notice of violation and the complainant was advised of ways to prevent pick up of unwanted signals. This should have concluded the matter, but along came a second complaint. This time it was found that the neighbor was now operating an amateur station. Meanwhile, the complainant had purchased a new TV receiver. But he continued to receive interference from his neighbor. Acting on FCC advice, the TV viewer installed a high-pass filter in his set. No further complaint has been received.

#### Ultimatum To FCC

An amateur in the Detroit area abruptly terminated action on complaint about his operation. Investigation led to his being cited for noncompliance with the rules and imposition of quiet hours. But the interference continued and he was directed to appear for reexamination as to his qualifications to hold a ham license. In a tart letter to the FCC Detroit office, he issued an ultimatum that all charges be dropped or his license cancelled. One guess as to what the FCC did!

#### Citizens Stations Interfere With Aircraft (Model)

Class-C citizens radio stations are authorized for the remote control of objects or devices, generally model aircraft. A model aircraft club in the Midwest, which used radio for model flight control, complained that a thousand dollars worth of its planes were lost in crashes caused by interfering signals from Class-D citizens stations. The club claimed that the jamming was deliberate. The FCC Chicago office was investigating, at last report.



#### Not So Low Power

A Hastings, Nebr., amateur complained to the FCC Grand Island monitoring station about strong harmonies from an unknown radio station. The intrusions were too weak for the monitoring station to pick up so FCC engineers took mobile equipment


to Hastings. There the signals were found to come from within a local college area. Friendly entry was made into the suspect's room where a transmitter was found on the air. The engineering student avowed his intent was to operate under the low-power communications devices provisions and expressed surprise when told of the extent of his radiation. He was warned verbally and by letter.

#### Complaints Boomerang

A complainant, irate because of interference to her radio and TV reception, telephoned the FCC New Orleans office that her entire neighborhood was affected and threatened to originate a petition for action. An investigative engineer quickly traced the trouble to the complainant's own refrigerator. He made a minor adjustment and the trouble ceased. The embarrassed woman, devoid of petition-filing intent, expressed her gratitude.

#### Blanket Interference

Complaint to the FCC San Francisco office that radio and TV reception was blacked out in Oakland prompted like on-the-scene action. A faulty electric blanket was discovered — in the apartment building



occupied by the complainant. A defective control caused it to transmit radiation over the block. The complainant agreed to sleep under an extra blanket (non-electric).

#### Interference Knows No Geographic Borders

The FCC Seattle office received an urgent request from the U. S. Border Patrol for assistance in tracing interference to the latter's radio communication link across northern Montana. The errant signal was being picked up by the patrol's repeater station atop a 7000-foot mountain. It was of sufficient strength to open squelch circuits and activate the transmitter, completely disrupting communication between the patrol's mobile units and base stations.

Although the investigative trip required approximately five days' travel time, and winter conditions made access to the repeater station difficult, the undertaking was essential because of the nature of the communication service affected. After many bearings and observations, the source was found to be across the border in Canada, and a fix indicated the transmitter responsible. The investigative engineer obtained the name of the licensee and arranged with the Border Patrol to cooperate with the Canadian authorities in whatever efforts might be necessary to remedy the matter. A letter of appreciation was subsequently received from the Border Patrol.

#### FCC Aids Russia Eliminate Interference

A troublesome signal in an amateur radio band was found to occur whenever two particular Russian short-wave broadcast stations transmitted the same program simultaneously on channels close to one another. This caused a phantom signal that plagued U.S. "hams." Russia was notified and a radiogram was later received from Moscow stating that steps had been taken to prevent a recurrence.

#### Rock-'n-Roll Unacceptable to German Station

Another case with a foreign aspect resulted from interference to military transatlantic radio circuits between Washington and Germany. Complaint was that rock-'n-roll music from a U.S. broadcast station was invading the traffic destined for Germany. The FCC Laurel, Md., monitoring station detected no such signal. But at the receiving end, the operators reported hearing the music and, to prove it, piped it back to Washington. In the face of such evidence, the signal was identified definitely as originating from a broadcast station in the Washington area. Shortly afterward, however, FCC monitoring control received an apologetic call from the German complainant, who explained that a switchboard operator on the landline feeding the Washington terminal was listening to the program on a broadcast receiver and had somehow plugged an audio line into the multiplexing circuits. The line was unplugged and so was the "interference."

#### German Hazard To U.S. Air Safety

The tables were turned when the FCC monitoring network, when called upon to intervene in a case involving interference to aircraft communication at New York, identified the spurious emission as comNOW IS THIS THE
GERMAN CIRCUIT OR
THE MONKEY MOBLEY
SHOW?

ing from a German broadcast station where a transmitter had developed a split personality.

#### Cooperation At The Grass-Skirts Level

The FCC monitoring station at Waipahu, Hawaii, received a message of appreciation from a local Air Force unit which said in part:

#### A.R.R.L. QSL BUREAU

The function of the ARRL QSL Bureau system is to facilitate delivery to amateurs in the United States, its possessions, and Canada of those QSL cards which arrive from amateur stations in other parts of the world. All you have to do is send your QSL manager (see list below) a stamped self-addressed envelope about  $4\frac{1}{4}$  by  $9\frac{1}{2}$  inches in size, with your name and address in the usual place on the front of the envelope and your call printed in capital letters in the upper left-hand corner. Changes are shown in heavy type.

WI, KI, WAI — G. L. DeGrenier, WIGKK, 109 Gallup St., North Adams, Mass. 01247.

W2, K2, WA2, WB2 -- North Jersey DX Ass'n, P.O. Box 303, Bradley Beach, N. J. 07720.

W3, K3, WA3 — Jesse Bieberman, W3KT, P.O. Box 201, Chalfont, Pa. 18914.

W4, K4, W44 – F.A.R.C. – W4AM, P.O. Box 13, Chattanooga, Tennessee 37401.

Chattanooga, Tennessee 37401. W5, K5, W45—H. L. Parrish Jr., W5PSB, P.O. Box 9915, El Paso, Texas 79989.

W6, K6, WA6, WB6 — San Diego DX Club, Box 6029, San Diego, Calif. 92106.

W7, K7, WA7 — Willamette Valley DX Club, Inc.,

P.O. Box 555, Portland, Oregon 97207. W8, K8, WA8 — Walter E. Musgrave, W8NGW, 1245 E. 187th St., Cleveland, Ohio 44110.

187th St., Cleveland, Onio 44110. W9, K9, WA9 — Ray P. Birren, W9MSG, Box 510, Elmhurst, Illinois 60128.

WØ, KØ, WAØ — Alva A. Smith, WØDMA, 238 East Main St., Caledonia, Minn. 55921.

VE1 -- L. J. Fader, VE1FQ, P.O. Box 663, Halifax, N. S.

VE2 — John Ravenscroft, VE2NV, 135 Thorn Crest Ave., Dorval, Quebec.

VE3 — R. H. Buckley, VE3UW, 20 Almont Road, Downsview, Ont.

 VE4 — D. E. McVittie, VE4OX, 647 Academy Road, Winnipeg 9, Manitoba.
 VE5 — Fred Ward, VE5OP, 899 Connaught Ave., Moose

Jaw, Sask. VE6 — Karel Tettelaar, VE6AAV, Sub. P.O. 55, N. Ed-

monton, Alberta. VE7 — H. R. Hough, VE7HR, 1291 Simon Road, Victoria

B. C. VE8 — George T. Kondo, VE8RX, W Dept. of Transport. P.O. Box 339, Fort Smith, N. W. T.

P.O. Box 339, Fort Smith, N. W. T. VOI — Ernest Ash, VOIAA, P.O. Box 6, St. John's, Newf. VO2 — Douglas B. Ritcey, Dept. of Transport, Goose

Bay, Labrador. KP4 — Joseph Gonzalez, KP4YT, Box 1061, San Juan, Puerto Rico 00902

KH6-John H. Oka, KH6DQ, P.O. Box 101, Aiea, Oahu, Hawaii 96701

KL7 — Alaska QSL Bureau, Box 6226, Airport Annex, Anchorage, Alaska 99502

KZ5 — Ralph E. Harvey, KZ5RV, Box 407, Balboa, C. Z. (Cards for SWLs may be handled via Leroy Waite, 39 Hanum St., Ballston Spa, N. Y. 12020



## Save That Bug!

## Automatic Dash-Maker for Use with Semi-Automatic Keys

BY L. M. TEMPLE.\* WIDI

The hard work in bug sending is making the dashes. The gadget described here represents about the simplest way to get fully automatic dashes: the key itself continues to make the dots.

E ven in this age of sophisticated electronic automatic keyers there is no reason to discard that good old bug key which has served you so well for many years.

There are lots of good fists on the air still using bug keys. There also are some that are not so good. When mistakes are made, they most always occur with the manually-made dashes. With a mechanical key that makes dots so perfectly, it occurred to me that an automatic "dasher," using the bug as is, might make an inexpensive automatic keyer. The bug is used just as always, except that the dashes could be formed electrically by simply holding the dash contact of the bug closed for the required number of dashes.


A review of keyers in QST suggested Montgomery's article on "Corkey" as a starting point. His circuit used two relays, three capacitors, two potentiometers and two semiconductor rectifiers. Adapting his basic circuit to the "dasher" resulted in considerable simplification, as it uses only one relay, one capacitor, and two potentiometers. Most of the features that he lists as desirable have been maintained, such as the grounded paddle bar, self-completing dashes, and independent control of dash speed and dash length.

#### Circuit

Referring to the circuit diagram, Fig. 1, there is nothing too special about the components except that potentiometer  $R_2$  for dash speed control should be one with a log taper, and the relay should be of good quality and the contacts should be adjustable. Adjustment of armature tension would also be a desirable feature. Such relays are hard to come by, as most manufacturers rivet the contacts for cost reasons. However, Sigma, North Electric and Hart Manufacturing Co. do have such relays. Adjustable

contacts are a must feature if you want the best sounding code.

Three s.p.d.t. switches have been included. S<sub>1</sub> turns off the battery when the "Dasher" is not being used. S<sub>2</sub> is for disconnecting the selfcompleting circuit and S<sub>3</sub> permits the operator to return to manually-made dashes if he wishes. When the dash contact on the key is closed, the battery charges the capacitor, and this voltage is applied across the relay coil and potentiometers. The relay then closes for a length of time determined by the combination of capacitance and the effective resistance of the relay coil and the potentiometers, along with the adjustment of the normally-closed timing contact of the relay. The relay continues to close and open as long as the dash contact on the bug is held closed, with the cycle repeating at a speed depending on the settings of  $R_2$  and  $R_1$ .



The "Dasher" chassis mounts on the side of the bug, using mounting straps which also make electrical connections to the bug frame (common or ground), dot contact, and dash contact. The battery is external. The current drain is only a few milliamperes, so the battery life is practically its shelf life.

#### Layout

In the keyer shown in the photograph, the parts are mounted on ½6-inch aluminum right-angle strip so dimensioned that it is a companion part of the bug rather than a separate piece of gear on the operating table. The chassis measures 1½ by 1 by 4 inches long but can be made six inches long if you desire to house the relay. It is fastened to the bug by three metal connecting straps which are mounted underneath

<sup>\*</sup>Stratton Mt. Road, West Wardsboro, Vt.

<sup>&</sup>lt;sup>1</sup> Montgomery, "Corkey"—A Tubeless Automatic Key," QST, November, 1950.

the bug—under the screw holding the damper bracket (for ground), under the screw holding the dot contact post, and under the screw holding the dash contact post—after the wire connecting the dot and dash contact posts has been either cut off or moved to one side. Be sure to tape the bare end of this wire so it will not short against the frame if you do not cut it off. Leave the dot contact post connected to the terminal for your keyed circuit. It's that simple.

#### Operation

Operation with the "Dasher" is much the same as with most automatic keyers. But because you are using your favorite bug key you have several adjustments available to make the code sound as you like it to sound, and thus achieve some individuality. With the dot contact you can have either light or heavy dots, depending on how you adjust the dwell time of the contacts. With the "Dasher" you can control, by means of the potentiometers, both the speed and length of the dashes. Some leeway is also available with the adjustable contacts of the relay; how they are adjusted makes a big difference. This degree of flexibility is not available in other types of automatic keyers, to my knowledge. You handle your bug just as you always have, adjusting the weights on the dot bar for the dot speed you want, then simply turning the dash-speed potentiometer knob to match the speed of the dashes to the dots. The "Dasher" will send dashes at any speed at which you can get good dots from your bug.

As most authors of automatic-keyer articles suggest, start out slowly at first and do not increase speed until you can send for a few minutes with no mistakes. Then step up the speed a notch. After a while you will begin to wonder why you have been beating that dash contact post so long by hand.

Not being used to automatic keyers, my first attempts at operating the "Dasher" were most frustrating until  $S_2$  was installed. Set on contact B, this switch permits the operator to put in a

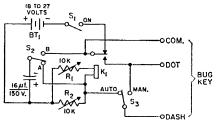


Fig. 1—Circuit of the automatic dash generator.

BT<sub>1</sub>—Two or three 9-volt transistor batteries, or a 22.5volt block for external use.

K<sub>1</sub>—S.p.d.t. relay, coil resistance 5000 ohms or more, with adjustable contacts (North Electric 226).

 $R_1$ —10,000-ohm control, linear or log taper.

 $R_2$ —10,000-ohm control, log taper.

S<sub>1</sub>, S<sub>2</sub>, S<sub>3</sub>—S.p.s.t. toggle.

Note: A less sensitive relay will require greater battery voltage and larger capacitance for equivalent performance. little more space by cutting the length of the last dash in a character. Although right about now the brethren will rise up and yell that you can't go clipping that last dash, the very small interval of time that you gain permits you to start sending some decent-sounding code almost at once. If you are careful, the shortening will be imperceptible. (If the dash is clipped perceptibly, it simply means that you've been doing it with your manually-formed dashes.) Then when you get so that you can handle your bug and the "Dasher" with surety and at a good speed without mistakes, it is time to move  $S_2$  to the other contact (A) for selfcompleting dashes. When you can now maintain your previous speed with no mistakes you have not only arrived - you have graduated cum laude. However, if you should tire of perfectlyformed dashes and want to go back for a change to that old "Lake Erie Swing," pushing S3 to the other contact restores your bug to manual operation.

For a price around the tab for a new paddle key for automatic keyers, you can bring that good old bug up to date and step along with most of them. Good sending!

## Strays 🛎

Mobile operators all over the world are invited to take part in the Amateur Radio Mobile Society Mobile Activity Event on Sunday, September 5. This is your chance to work new countries from your mobile station. Here are the details:

Activity period: 0800 to 2000 GMT

Frequencies: Plus or minus 10 kc. 3740, 3880, 7040, 7230, and 14320 kc., plus or minus 20 kc. 21350 kc., and plus or minus 50 kc. 28550 kc.

Modes: S.s.b. and a.m.

Scoring: 20 points mobile-to-mobile contact outside your own continent. New prefix multiplier  $\times$  10.

10 points mobile-to-mobile contact within your own continent but outside your own country. New prefix multiplier  $\times$  2.

10 points mobile-to-fixed contacts outside your own continent. New prefix multiplier  $\times$  2.

2 points mobile-to-fixed contacts within your own continent but outside your own country. No multiplier.

Maritime mobile or aeronautical mobile count as fixed contacts. W, VE, VK, ZS, and PY call areas count as separate countries. Mobile stations may be stationary, but must be able to move immediately. No portable beams or groundplanes, or external power supplies are allowed.

Logs should be presented as follows: TIME STATION BAND RPT-IN RPT-OUT POINTS-CLAIMED MULTIPLIER. Logs for the even should be sent to the Contest Manager, A.R.M.S., 95 Collinwood Gardens, Clayhall IIford, Essex, England by not later than September 30,



California — The Western Single-Sidehand Association is holding its annual Convention in Fresno, California, September 4, at the Del Webb Towne House.

District of Columbia — The Foundation For Amateur Radio, Inc., with headquarters in Washington, D.C., will hold a Hamfest on September 19 at The Engineer Center, at Ft. Belvoir, Va., about 17 miles south of Washington. Activities for ladies and children, auctions, picnics, contests and many awards are included in the program. For additional details, contact William Russell, W3BOS, 1022 17th Street, N.W., Washington, D.C.

Georgia — The Griffin Ham Picnic will be held September 13,

Illinois — The Egyptian Radio Club will hold its annual Hamboree on Sunday, September 26, at the Club House, one-half mile south of the Chain of Rocks Canal Bridge (Hy. 66 bypass) near Granite City, Ill. Games and contests for the entire family. Ample parking space. Soft drinks, coffee and sandwiches. For details write Cletus Woodard, W9IHE, P.O. Box 402, Granite City, Illinois.

Illinois — The Peoria Area ARC Hamfest will be held Sunday, September 19, at The Exposition Gardens which is located on the Northwest edge of Peoria, Ill. Lunch will be available at the site. There will be a free swap section, parking, contest and cartoons for the kiddies. Free coffee and donuts from 9:00 to 9:30 A.M. CDT. Registration is \$1.00 in advance, \$1.50 at the gate. Write Ferrel Lytle, W9DHE, 419 Stonegate Rd., Peoria, Illinois 61614.

Louisiana — The Slidell Hamfest is scheduled for Labor Day weekend.

Missouri - See the Egyptian Radio Club announcement under "Illinois."

New Jersey — The South Jersey Radio Association will sponsor its Annual Hamfest on September 12 at Molia Farms, Malaga, New Jersey. Rain date will be September 26. Advance registration for non-club members is \$2.00, with the deadline September 6. General admission at the gate is \$3.00. The day's activities will include 2- and 6-meter hidden transmitter hunts, new and larger swap shop, pony rides, games and swimming for the children, Talk-in frequencies on 6 and 2 meters (K2AA). All are invited to bring lunch baskets, swapping gear, and to come and enjoy a day of fun and excitement. Registrations and information from Joe Duffin, W2ORA, 247 King's Highway West, Haddonfield, New Jersey.

New Jersey — The Southern Counties ARA will hold its Second Annual Hamfest on Sunday, August 29, at Lake Lenape Park, Mays Landing, New Jersey. Rain date is September 5. There will be free rides for the children, free use of the picnic and camping areas, swimming beach, games for all ages, food, refreshments, and a watermelon contest for the kiddies. Traffic control station will monitor 2, 6, and 75 meters beginning at 9:00 p.m. Saturday. Registration time is 9:00 a.m. and is \$2.00, with children under 12 ad-

mitted free. Tickets may be purchased at the park entrance or in advance from Charles Bengal, W2TUR, 315 Seaside Avenue, Absecon, New Jersey 08201.

North Carolina — The Annual Shelby Hamfest will be held September 5 at Cedar Park, 14 miles north of Shelby on State Highway 10. Entertainment for the whole family lunch will be served. For details and map write Malcolm E. Spangler, K4KUT, P.O. Box 481, Shelby, N.C.

Ohio — The 27th Annual STAG Hamfest, sponsored by the Greater Cincinnati ARA will be held on Sunday, Septemper 26 at Stricker's Grove, on Compton Road, Mt. Healthy, Cincinnati, Ohio. Coffee and donuts, two picnic meals and all refreshments are provided in the gate fee of \$4.00. Radio-controlled air show, transmitter hunt, equipment and surplus displays. Talk-in on 20- and 40-meter s.s.b. and 6-meter a.m. For further information write Bill Goodrich, W8LNL, 1417 Covedale Avenue, Cincinnati, Ohio 45238.

Ohio — The Findlay ARC Hamfest will be held on Sunday, September 12, at Riverside Park in Findlay, Ohio

Pennsylvania — The Four York County Radio Clubs will hold its annual Hamfest at the Adams County Fair Grounds, September 5, 14 miles west of York, Penna., starting at 9:30 a.m. Λ complete program for the entire family. Tickets \$2.00. Mobile talk-in on 50.6 and 145.6 Mc. For more information, contact LeRoy Frey, K3POR, 170 S. Albemarle St., York, Penna.

Pennsylvania — The Uniontown ARC will hold its 16th Annual Gabfest Saturday afternoon and evening, September 18, on the club grounds on the Old Pittsburgh Road, north of Uniontown and 1½ miles from the Cities Service Station on the corner of Route 51 and the Old Pittsburgh Road. There will be the usual facilities for food and refreshments. Registration is \$2.00. This will be a stag affair. For information, write Joseph M. Sofranko, W3UUZ, 438 Braddock Ave., Uniontown, Pa. 15401.

Pennsylvania — On Sunday, September 19, beginning at 1:00 p.m., the Metropolitan Eric VHF Society will hold its annual Hamfest at the Brookside Fire Hall. There will be an auction, 6-meter transmitter hunt, a number of contests and a smorgasbord, all for \$3.00 in advance before September 10 or \$3.75 at the door. Reservations, tickets and information from Walter B. Woodbridge, WA3ANA, 4300 Cooper Rd., Eric, Pa. 16510.

Washington — The Puget Sound Council of ARCs plan their Annual Banquet for Sunday, September 12, at Waller Rd. Grange.

Washington — The Walla Walla Valley ARC will hold its 19th Annual All-family Picnic and Hamfest September 18 and 19 at Jefferson Park in Walla Walla. Saturday activities include the Northwest Sideband Asso. Banquet in the evening. Sunday program includes W7DP museum display, swap shop, contests, games and awards. The annual meeting of the MINOW gals will be on Sunday. Lunch will be at 12,30 p.m. and will be potluck, coffee, pop and dessert. Live musical entertainment after lunch. Registration 9:00 a.m. to noon is free. Talk-in frequencies: 29.6 and 3,920 Mc. For more information contact Pat Stewart, W7GVC, 1404 Ruth Ave., Walla Walla, Washington.



#### September 1940

- ... The opening article in this issue tells of a visit to the world's largest receiving and transmitting stations at Riverhead and Rocky Point. QST's editorial staff made the trip to Long Island and came back with a seven-page story full of interesting facts on the long-wave, short-wave, and centimeter activities at these famous radio locations.
- ... Technical articles included "A Low-Frequency Converter," by Raymond Woodward, W1EAO, which described a receiving converter that tuned 500 to 3300 meters; "F.M. Limiter Performance,"
- by G. H. Browning; "The T-Matched Antenna," by John Kraus, W8JK, and Stocker Sturgeon, W8MPH, which showed how to feed a radiator with an untuned line; and "Automatic Tuning for the Amateur Transmitter," by W. M. Atkins, W9TJ and C. T. Read, W9AA, which contained a scheme for mechanical alignment for all types of circuit layouts.
- ... N. Smith and S. S. Kirby of the National Bureau of Standards collaborated on "Predictions of Useful Distances for Amateur Communication" which gave predictions of minimum and maximum distances of transmission in some of the amateur bands. This was the first of a series of radio prediction articles to appear in QST.
- ... "On the Ultra Highs" column reported a new DX record for 112 Mc. W6BJI and W6KIN worked 255 miles.

90



#### CONDUCTED BY SAM HARRIS,\* W1FZJ

#### Operation Big Dish

sing the 1000-foot reflector at Cornell's Arecibo Ionospheric Observatory, the amateur group connected with the installation conducted a second set of moonbounce tests on July 3 and July 24, 1965. The first tests on June 13 and 14, 1964, using 144 Mc. and 432 Mc. indicated a surprising amount of interest in amateur moonbounce. A total of 20 contacts was logged on the two bands (August 1964 QST). During the ensuing year, it became obvious that a considerable build-up in the number of stations interested in moonbounce was accruing. The interest peaked on the 432-Mc. band with 144 Mc. running a poor second and 1296 Mc. far behind. As a result this year's tests were planned for 432-Mc. operation only. With slightly more than a month's advance notice for the first test, a flurry of activity was required to get KP4BPZ rebuilt to provide for generating s.s.b. Gordon (W10UN/KP4BPZ) made the arrangements for the July 3 and July 24 dish time and promptly took off for an extended trip which put him in Massachusetts on the 3rd of July. Dr. Rolf Dyce, KP4CMO: Walt Zandi, K2KWL; Andres Sanchez, KP4BEU; Ray Jurgens, W8MSL and W1FZJ set up the equipment on the appointed day and festivities started on time. Official log keeper was Doug De Maw, W1CER, who was on hand from ARRL Hq. to observe and report.


The first listen on the band after our initial "CQ Moon" gave us all a shock. First of all we heard our own echo come back from the moon with a definite buzz on it. It was obvious that we had some 60- and 120-c.p.s. f.m. on our signal but nothing short of scratching the test could be done. Second we were appalled at the number of replies to our CQ. Despite the use of three receivers; two with 100-c.p.s. filter and one with 2.1 kc. for s.s.b., we were hard pressed to pick out calls from the various pile ups. We held contacts to a maximum of two minutes but an average of four minutes between contacts was spent deciding on the next call. We noticed a considerable amount of useless repetition of our call and a minimum of information about the other fellow's call. In any event a total of 28 two-way contacts was accomplished in the two-hour and fifteenminute period when the moon was available to us. We estimated that at least twice that many stations were calling us.

The second test scheduled for July 24 found us (and everyone else) better prepared. The f.m. hum in our exciter was eliminated. The operating position was better planned and Gordon was back

\*P.O. Box 1738, Arecibo, Puerto Rico 00613.

to ride herd on the key. An addition to our setup was a recorder which recorded a 125-kc. section of the band before detection. This device didn't help to work more people but it allowed us to tune and retune the band to find all the identifiable signals that were calling us. (Too late for a contact but great for heard reports.) The band was just as crowded as on the first test and as an added attraction the Stanford Radio Club (WA6LET) was there with a 150-foot dish to provide additional DX possibilities for everyone. At least one contact between WA6LET and K2MWA/2 (the station of the Crawford Hill V.H.F. Club using a 60-foot parabola) was recorded on our tape. WA6LET was heard calling DJØLO and sending an S2 report, K2MWA/2 in addition to working KP4BPZ and WA6LET on both c.w. and n.b.f.m. also identified moonbounce signals from W1BU and W3SDZ.

KP4BPZ racked up 39 two-way contacts and two near misses in the two-hour and fifty-minute time period. Twenty-one of these were stations not previously worked. Two-way s.s.b. con-



That's Vic, W3SDZ, aiming at Puerto Rico via a 20-foot dish and the moon.


tacts were recorded with W1BU, HB9RG and WA4BYR on July 3. Many more were made on the 24th. The box score on page 93 lists stations worked, the mode, the antenna and the power output. The separate listing of stations heard was compiled from the recording after the fact. Although no contact was established the stations listed all had readability 3 or better signals and would have been worked had time permitted.

Heard reports have been received from G6XM, DLØRR, W5KGO, W9VPU, W5SLL, W1FRR, K1BRO, WØDHP, W1CER and K9UIF.

Tape recordings for the July 3 test are being handled by W3SDZ. Vic kindly volunteered to make excerpts available to participants who request them. The July 24 tapes are still in process and no arrangements have been made. Schedules between K2MWA/2, W1BU and W3SDZ are in progress. Information by writing to W3SDZ, 65 Bound Ave., Milton, Pennsylvania.


#### 144 Mc. and Up

luteresting things have been happening up in Nashua, New Hampshire according to Rolly, W1QKA. On May 14 Rolly and Jim, W1DUB had



The Winnah! That's Hank, W100P, with a satisfied smirk proving that the 64 elements are ready to go on 432-Mc. Moonbounce.


the following contacts: Both stations on a.m. on 432 Mc.; W1QKA on 1296-Mc. a.m. and W1DUB on 432-Mc. a.m.; W1QKA on 1296-Mc. a.m. and W1DUB on 2415-Mc. pulse-c.w.; W1QKA on 2415-Mc. pulse-c.w. and W1DUB on 2415-Mc. pulse-e.w. for the first in Nashua. On the 29th of May Rolly and Jim set up equipment at the QTH of WIOMZ (350 feet above sea level) and established their first two-way QSO on 2415-Mc. pulsedc.w. between Nashua, New Hampshire and Harvard, Massachusetts with KIJIX. Signals were bounced against Pack Monadnock rather than a direct path because of heavy foliage and intervening hills. However a direct path try will be made soon. "Signals in both directions were steady and running about 30 db. above the noise via the 48-mile long path. Pulsing a 1 kc. rep. rate, 1 microsecond pulse width, and keyed, modified APG-5 cavities were used at both ends running a measured 1.5 kw peak power output to 4-foot dishes at each end of the path. Superhet, receivers at each end consisted of a crystal-mixer cavity, 30-Mc. cascode preamp., APG-5 LO cavity, 4-stage main i.f.-threshold de-



The 20-foot dish at W8TYY's QTH is homebrew and 300 pounds of welded minwall steel conduit and chicken wire. Combination el-az and polar mount. K8URO is tuning, W8DAU aiming. W8TYY is taking photo.

tector. Following the 2415-Mc. QSO, the gear was rearranged as a radar system at the Nashua end with two separate dishes, and echoes or targets were observed out to 50 miles on a range scope." Congratulations, fellows! Nice to see more pioneering done on the v.h.f. and u.h.f. bands.

Los Angeles seems to be high up in 1296-Mc. activity these days. WB6IOM tells us that there are approximately ten stations active with most of them running a.m. or n.b.f.m. However Pete (WB6IOM) and Del (W6UID) have had frequent-s.s.b. contacts with signals 40 db. above the noise over a seven-mile path. W6UID is using a 2C43-Mixer with 28-Mc. s.b. injection and input is 200 watts into a 2C39. WB6IOM uses a varactor mixer also with 28-Mc. injection. Antenna at Del's is a 29-inch dish and at Pete's a 5-foot helix. Pete sez he just got his 7650 for a high-power 1296-Mc. amplifier and wonders whether somebody might have information for a



So you put the dish above the surrounding shrubbery, etc.! This is the 18-foot dish installed at W1TQZ's QTH in West Bridgewater, Mass.

s	tations worke	ed from KP4BP2	Z
Call	Mode	.1 ntenna	Power
WIBU	c.w/s.s.b.	30-foot parabola	800 w.
WIHIV	c.w./s.s.b.	28-foot parabola	600 w.
WIOOP	C. W.	64-el, colinear	200 ₩.
WITOZ	c.w.	18-foot parabola	200 w.
K2CBA	c.w./a.m.	10-1000 Patabola	i kw.
K2MWA/2	c.w./n.b.f.m.	60-foot parabola	500 w.
W2CCY	C.W.	113-el. Yagis	lkw.
W7PUA/2	c.w.	10-foot parabola	500 w.
W2AOP	C. W.	10-1001 parabola	000 m.
W3SDZ	c. w.	28-foot parabela	500 w.
КЗНОС	c.w.	32-el, expanded	600 w.
WA4BYR	s.s.b.	32-el. Yagi	500 w.
W4HHK	6. W.	18-foot parabola	200 w.
W5LUU	0.W.	10000 parabota	200 W.
K6MIQ	C. W.	8-foot parabola	500 w.
WA6LET	c.w./s.s.b.	150-foot parabola	100 w.
WB6FSC	6. W.	64-el, expanded	1 kw.
W6YK	0.W.	07-cr. expanded	150 w.
K6TSK	c.w.	10-foot parabola	135 w.
K6RIL	C.W.	64-el. expanded	1 kw.
WeDOJ	G.W.	04-ci. expanded	I AW.
K6JLZ	C.W.		
W7JRG	6.₩.	80-el, colinear	900 w.
W7UAB	c.w.	16 el. w/screen	900 ₩.
W7UDM	c.w.	16 el. w/screen	300 w.
K7ZIR		10 el. W/screen	300 ₩.
K7ZIK K7MMT	c.w.	90 -1 1.3	rim <b>o</b>
W8TYY	c.w.	32-el. expanded	800 w.
	c.w.	20-foot parabola	600 ₩.
W9GAB	C. W.	18-foct parabola	500 w.
W9HGE	e.₩.	23-foot parabela	500 ₩.
KøDOK	C.₩.	413-el, Yagis	i kw.
DL9AR	c.₩.	2 x 22 Yagi	250 w.
DJ4AU	s.s.b.	80-el.colinear	100-w.out
DJØLO DL3YBA	s.s.b.	10-foot parabola	400-w. out
DLISTBA	c.w./s.s.b.	88-cl.colinear	300-w.out
	c.₩.	04 -1 1/2	
DL6IQ	a.s.b.	84-el. Yagi	i kw.
G3LTF	c.w.	10-foot parabola	150 w.
G3CCH	c.w.	00 foot !	can
HB9RG	s.s.b:	20-foot parabola	600 ₩.
LXISI	0.₩.	2 x 20 Yagi	400 wout
OZ8EME	c.w./s.s.b.		
PIIPL	c.w.	4 - 18 V	F00
SM7OSC	c.w.	4 x 15 Yagi	500-w.out
SM6CSO	c.₩.	25-foot parabola	500-w. out
VE2LI	c.w.	96-el. colinear	600 w.

1296-Mc. cavity. He'd appreciate receiving same. Well, our 1296ers seem to be fairly well scattered this month WA9FUH writes from Milwaukee that his APX-6 is in operation on the bench and that it works OK. Now all that needs doing is installation of the corner reflector which works well in the basement but needs must go UP.

432 Mc. has been getting a real workout for the past several months and we hear from W3RUE that he has upped his states worked on the band to 9. Way last September Ted worked W9ZIH for #8 and what was probably the first Pennsylvania-to-Illinois contact on 432 Mc. On May 22, VE3AIB was worked for the first Pittsburgh/Canada twoway on 432 Mc. and on the 24th VE3AIB and VE3BQN were worked plus K2ACQ at Lockport, New York who made state #9 for Ted. W5RCI reports that June 20 brought him state #16 when he worked WØIDY in Iowa whose signal was peaking S4 and fading almost into the noise on 432 Mc., while on 144 Mc. he was peaking only S5 and fading about the same. 432-Mc. gear at Marks, Mississippi (W5RCI) consists of 300 watts input to 4C250B in a coax cavity, 64-element colinear at 75 feet fed with 1/2-inch gas filled coax. The converter uses a grounded grid 8058 in the front end. Glad to see Mississippi still in that fightin', Rex! The first

communications in Nevada on 432 Mc. were made on June 28 between W7RKH and K7ICW. You might know it would be those two who would do it too! We hear from K8UHC in West Virginia that he now has closed-circuit TV using a closed-circuit TV camera with a 7038 Vidicon and a.m. in progress. Larry is converting an APQ-2 for 440-Mc. TV work. July 5 was a good opening on 432 Mc. into Elmhurst, Illinois when WA9HUV worked VE3AIB, VE3EMT and VE3DSU on phone. Norm sez that K8TJP and K8AIY in Detroit were like locals along with W8YIO in Manchester and W8FWF in Garden City. All phone contacts. WA9HUV is looking for skeds on 432 Mc. for Tuesday nights between 2000-2300 EST. Frequency is 432.044 Mc. and he's running about 500-watt s.s.b. on upper side band. Thanks to Jay, W5JWL, Bill Lewis, WØIDY, nabbed state #8 on 432 Mc. on June 19. No, it wasn't Jay that got the contact for himself but he alerted Rex, W5RCI that conditions were good and Rex and Bill (WØIDY) were able to make a QSO. Out in Galion, Ohio, Sid, K8ZES sez that all Ohio and surrounding states are welcome on 220 Mc. each evening between 7:30 and 8:30 EST when nightly skeds with W9HLY, W8DQU and W8CSW are being held. K8RSC and W8MKF frequently call in also. All stations are between 220.03 and 220.09 Mc, K1POP in Stratford, Connecticut is new on 220 Mc. and is looking for contacts. Fred, W2SEU, sez that during the June contest 220 Mc.-activity was the highest he's ever seen. Now he's hoping that some of the boys will stay on the band and keep it active. 220-Mc. activity is also the aim of K2SVB/7 in Washington. Joe is hoping that anyone in the Seattle/Tacoma/Olympia region who has gear for this band will get in touch with him at 4620 E. 143rd St., Tacoma, Washington 98446.

A number of the 432-Mc. boys have been building bigger and better antennas, some with Moonbounce in mind. W3BDP, K6JYO and K7NII are all putting up 32 elements on this band. WA6STS sez he has repaired and tuned up his two eleven element beams for 432 Mc., W9VPU is constructing a antenna system" for the Moonbounce Project and we understand that W9ZIH is now running a kw. on 432.007 to an 80-element colinear. K4QIF reports working W4HJZ (105 miles) on 432 Mc. with S5 signals and Carl's antenna 4 feet off the ground. (Now just think what the signal would be if it were 20 feet off the ground, fellas!) Construction note from W4HHK: "Recently I installed a Varicap diode across the 42.5 Mc.-oscillator in the 432 Mc.converter. A shielded cable carries voltage from the

		at KP4BPZ
Call	Mode	Frequency
G3EGV	c.w.	.059
WICTW	c.w.	.0289
SM6PU	c.w.	.0356
GM3FYB	c.w.	.032
VE3BPR/1	c.₩.	.045
G3DMZ	c.₩.	.017
PAØKJ	s.s.b.	.0123
W4UWH	c.w.	.0243
VE5??	c.₩.	.0289
K2LZF	c.w.	.028
W3VSB/1	c.₩.	.0123
K6IMZ/6	C.W.	.027
WØIDY	c.w.	.0138
K3BHY	c.w.	.002
WINZP	c.w.	.0672
W6FZA	C.W.	.0229

operating position to the varieup circuit. A ten turn Helipot dial at the operating position varies the voltage applied to the capacitance diode. A 9 volt battery is the voltage source. With the circuit values employed, ten turns of the Helipot dial produces approxmately 3-kc. of tuning. This provides very slow tuning that is necessary when using extreme selectivity in e.w. work and in s.s.b." W4WQZ writes that he is thinking of going along with others in his area who will soon be on 432 Me. with varactor triplers. From Garden City, Michigan, W8FWF sez that 432 Mc. has been good to him in his first seven months on the band with four states plus Canada to his credit. George sez that w.b.f.m. is still going strong on 432.9 with sixteen stations from Detroit and suburban areas checking in. They'd like to hear from others in near-by areas. WA9HUV has been bringing up his totals on 432 Mc. and at present count has seven states and 450 miles. Norm tells us that all of his contacts have been made by listening and calling, no prearranged skeds. Jesse, W4MVB sez to keep an eye out for him on 432 Mc. He is presently constructing a transmitter for this band using a 6CL6 osc/tripler, 6CL6 doubler, 6360 tripler, 5894 tripler and 5894 amplifier. Out in Watervliet, Michigan, W8PT writes that during the tropo conditions of June 9 he worked WØIDY, W8FWF, W8YIO, and K8TJP. At Marshall, Michigan, WASDXW sez that he and Randy, WASNTO have been working on antennas for 440-Mc. ATV. Their QTHs are located about a mile apart so the boys are hoping for good communication via TV. John Chambers, W6NLZ sez that although he admittedly has somewhat neglected v.h.f. the past few years he has kept in contact via 221.6-Mc. local ragchews; 8:00 A.M. 50-Me. Saturday scatter skeds and 9:30 p.m. Friday 144-Me. skeds to San Francisco, You admit it's been fun, John. Write more often and let us in on the fun too. John does say that he has a 15-foot dish up and working and it yields roughly 6 db. more than his old 32-element extended and expanded antenna.

We understand that a group of Jacksonville (Florida) amateurs have been planning a v.h.f. u.h.f. DX-pedition to Mt. Mitchell, North Caro ina for August 14 and 15. Regrettably we did not receive the notice in time to include it in last month's column but we surely hope the boys had lots of luck and that they will let us know the results. Operation was to be on 432 and 145.200 Mc. K6UMV is also planning an expedition out of state to try for some new v.h.f. u.h.f. records. Operation will be on 50 Mc., 144 Mc., 220 Mc., 432 Me. and 1296 Me. and members of the San Fernando Valley Radio Club will be the participants. The boys expect to go in January of 1966 but there is a possibility that it will be earlier. They'd like to set up skeds, and addressee for same should be W6SD, Box 3151, Vay Nuys, California 91407.

144-Mc. f.m. scems to be gathering new customers around the country. In Connecticut W1LUL, K1VGF and K1HG are operating on 146,940 in the New London area and are looking for others interested in the same mode and for skeds. WA2FGK and K2LNS have been building, erecting, comparing and tearing down antennas for 144 Mc. for the past several months. Results follow: "We had 4 8-element beams up but could not get the s.w.r. down. We compared a 15-element beam with the 32 and it was down 3 db. over a 400-mile path to W8KAY. Now we have a 20-element Yagi up on a 22 foot boom. This has the exact gain of the 15 elements on a 28 foot boom. Conclusion, we will have 4 20-element beams (80 el.) up 70 feet and perhaps tiltable.

Power will be 1 kw. We will be looking for anyone interested in meteor shower skeds." Sounds like you fellows have been working. Greg. WA2001D mentions that he occasionally gets the urge to work on one of two unfinished s.s.b. rigs and that the time is now.

#### Silent Keys

I' is with deep regret that we record the passing of these amateurs:

W1FC, Rulof H. Fowler, Bridgeport, Conn. W1GSQ, Harold W. Alford, Danvers, Mass. W1HFJ, Francis W. Mc Eachern, Winthrop, Mass. K2AEQ, Oliver Penny, Greenlawn, L. I., N. Y. W2BZMI, Joseph Koenig, East Paterson, N. J. W2CKO, Edward D. Gray, East Islip, N. Y. K2DD, Benjamin A. Mayhew, Pennington, N. J. W2MNY, Richard L. Walker, Peekskill, N. Y. WB2MRM, Jan L. Marcus, Westbury, N. Y. W2NZC, Frederick Kienzlen, Ocean Grove, N. J. W2ON, Edward F. Bona, Bayonne, N. J. W2OW, Fred B. Porterfield, Vestal, N. Y. K2RIHH, Robert A. McNichols, Jr., Bergenfield, N. J.

W3BCK, Allan Avery, Pittsburgh, Pa. W3LNZ, Harry P. Pierce, State College, Pa. K3VLA, William F. Lehn, York, Pa. W4IO, James S. Morris, Atlanta, Ga. W4IW, R. Lynn Kalmbach, Hopkins, S. C. K4KJQ, Dix E. Newton, Lexington, Ky. W4NLX, Verlan E. Lloyd, Cocoa, Florida K5BIB, John T. Clinesmith, New Orleans, La. K5GJI, Ronald Smallwood, Karnes City, Tex. WA5JQO, Peter C. Hedlund, Ardmore, Okla. K50PQ, Byron E. Hybarger, Groves, Tex. W5PJA, William O. Griffin, Madisonville, Tex. W5PZS, Samuel D. Salt, Midland, Tex. W6BZW, Clarence H. Pugh, Adelanto, Calif. W6CLV, Lloyd V. Broderson, Sacramento, Calif. K6DUF, Ronald G. Clarke, Los Gatos, Calif. WA6DWH, Charles D. Apon, San Diego, Calif. W6FGJ, Edmond Nies, Manteca, Calif. W6FZD, Richard L. Mockbee, Los Angeles, Calif. K6IRE, Stephen P. Temby, Oakland, Calif. W6IVL, Mario Maury, Montelair, Calif. K6LEO, Mervyn C. Dixon, Davis, Calif. W6QBH, Russell B. Nelson, Ojai, Calif. ex-W7CVA, Andrew B. Fuller, Bainbridge Island, Wash.

W7PLM, George F. Hood, Tucson, Ariz. WASBLF, Ralph E. Reed, Newcomerstown, Ohio W8CAC, Alfred M. Weniger, Grafton, Ohio W8GFI, Roland Callahan, Franklin, Ohio WASJAI, William J. Ronaldson, Canton, Ohio W8JYJ, Cyrus C. Jenks, Ypsilanti, Mich. W8LIZ, Louis G. Ward, Kent, Ohio WN8PEG, Wade M. Willey, Bay Village, Ohio W8VT, William T. Nelson, Royal Oak, Mich. WA9EOU, Thor E. Olsen, Roselle, Ill. KØDME, Alvin L. Ness, Wayzata, Minn. WØDXD, Merl R. Jones, Anthon, Iowa WØLB, Frank N. Reichenecker, Kansas City, Kan. E14B, J. P. Campbell, Dublin, Ireland VE3APF, William B. Blackhall, Caledon, Ont. VE3DCZ, Joseph Fowler, Chapleau, Ont. VE3RP, Reginald O. Popham, St. Thomas, Ont. VE4RO, George C. Behrends, Pine Ridge, Man. VE5JK, John M. Kyle, Regina, Sask. VE6YM, Frederick Burwell, Edmouton, Alta. VK3AGK, A. G. Kirmsse, Heathmont, Victoria VK5JE, E. J. Cawthorn, Somerton Park, South Australia VOIBU, J. J. Ezechiel, St. John's, Newfoundland

Because of the need for accuracy in our "Silent Keys" listing, please send all notices to the ARRL and include both name and call of the deceased.

#### CONDUCTED BY JEAN PEACOR,\* KIIJV

#### So Far — Yet So Near


The tremendous potential of amateur radio may occur to everyone of us at the exact same moment—the minute we first receive our call letters. Bubbling with enthusiasm, which seldom, if ever ceases, you want so very much to have everyone you know share this same thrill. You may particularly want to interest other members of your family. In this, some succeed, some do not.

Perhaps somewhere there are statistics which tell how many children from one family settle down near their original home town in today's society. The family who can point to the house on the corner as being that of their grundfather, across the street to an aunt's, and to their mother's next door, is now rare. Pinpointing the QTHs of your close relatives today takes not a street map, but a map of at least the U.S.A., if not the entire world. No matter what the distance may be, it would never seem quite so great were they to take advantage of amateur radio's opportunities.

From time to time, stories of ham families have been reported on these pages and it's now a pleasure to bring you news of two sisters who can now be included.

Amateur radio is not new to the Nelsons in South Charleston, W. Va. Carl, K8BIT, is the OM of Alice, K8MQB, who has been licensed since 1958 as a Novice, and as a General since

'YL Editor, QST. Please send all news notes to K1IJV'S home address: 139 Cooley St., Springfield, Mass.



Alice Nelson, K8MQB, of South Charleston, W. Va. makes good use of this Collins gear. You will hear her operating on all bands,

April in 1959. An all-around ham, Alice operates on all bands from 80 meters to 10 meters, both s.s.b. and c.w. She holds a 5-year continuous membership certificate for YLRL, is a CHCer, and is very active in civil defense and RACES work.

Through the courtesy of W3LPO in Bradford, Pa., Alice used to talk with her sister, Martha, once a week. It didn't take too many such skeds for Martha to become as enthusiastic about amateur radio as Alice, and as a result, Martha now wo-mans her own station.



The miles between Martha Milks, K3FRQ, of Bradford, Pa. and her sister Alice, K8MQB, no longer seem so great since Martha joined the amateur radio ranks.

It was with great pride that Alice first contacted Martha, K3FRQ, when she became a Novice. Since that time, many family skeds have taken place as Martha has progressed to Technician, and very soon will be heard on all bands. Martha is already an active member of AREC, which she has added to a long list of other activities. She is the mother of two, does bookkeeping for her OM's electrical business, and is a registered nurse.

We often hear of how amateur radio is a wonderful way for making new friends. It should also be noted, as in the case of Alice and Martha, that it's an equally fitting means of keeping families close though distant.

#### 14th ARRL National Convention

YLs attending the National Convention in San Jose, Calif. during the July 4 weekend, will long remember the event as most enjoyable. The beautiful Santa Clara Valley, often referred to as the Valley of Heart's Delight, proved to be just that for the more than 200 YLs in attendance.

Saturday's activities were highlighted by a bus



The well attended ladies' luncheon at the National Convention shows many smiling faces. Seated in the foreground with her two children, is Elaine Carter, K6SZT. Elaine is past president of Baylarc and their present Certificate Custodian.

tour for all YLs which enabled them to see many points of interest, enjoy a fine luncheon, and to visit the University of Santa Clara. YL activities also included the 9th Annual SWOOP party, a ladies' breakfast with prizes for all on Sunday, flower arranging, styrofoam and chenille, and swisstraw demonstrations. The YL Forum conducted by Martha Edwards, W6QYL, President of YLRL, was well attended by more than 50-licensed YLs.

From the convention's start, to its close on July 5, there were no dull moments. Who made this all possible? Congratulations go to Caroline Gmelin K6BGM, who served as Ladies' Chairman for the convention committee.

#### Liz Zandonini, W3CDQ, Honored at Retirement Dinner

Liz Zandonini, or Emzie as she is affectionately known, grew up in Washington, D. C. She is a graduate of McKinley Manual Training and The National Radio School in Wireless Telegraphy and Morse Telegraphy, which she taught for seven months.

Following World War I, via Public Health, under the Treasury Dept., she served as reconstruction aide for the reeducation of disabled soldiers at Camp Meade and Fort McHenry, teaching code in the army hospitals. After separation from the Treasury Dept., and a stint at the Italian Embassy in the Special Office of Emigration as a Clerk and Translator, she became a radio aide at the National Bureau of Standards (NBS).

At the time of her retirement, she functioned as an administration clerk in the Radio Activity Section. Emzie speaks Italian, French, Spanish, and German and has many times been pressed into service as a translator of scientific articles and as an interpreter for visitors from other countries.

During World War II, she was assistant radio aide in the War Emergency Radio Service and taught code at the Women's Defense Truining School. After the war, she taught a Civil Defense Communications course at the NBS Graduate School.

In 1963, she received an outstanding performance rating. At NBS there are only five others with more years of service than Emzie.

Throughout the years, she has also been a most active amateur radio operator as W3CDQ. She has held the post of Assistant Director of the Atlantic Division of ARRL. Her license (obtained in 1922)

entitles her to operate all bands. Hams throughout the world have learned to look for Emzie as soon as she signs her call. She has a multitude of friends, many of whom she has had the opportunity to meet on her many trips throughout the U.S. and Europe. She has also helped many a fledgling operator get his start.

A testimonial dinner was held at the Sheraton Silver Spring Motor Inn on June 29 as some of her many friends paid her honor.

Mr. W. S. Hinman, former Deputy Assistant Secretary of the Army for Research and Development, was toastmaster. John Huntoon, Editor of QST, delivered a telegram from Herbert Hoover Jr., W6ZH, President of ARRL.

Maynard Briggs, Consulting Engineer for Westinghouse Electric Corp. and representative of the Foundation Amateur Radio, presented Emzie with a certificate on behalf of her years of service and cooperation.

Dr. R. W. Hayward, Chief of the Nuclear Spectroscopy Section presented a number of gifts to Emzie and also spoke briefly on her contribution to the Radio Activity Section.

Alan P. Stansbury, formerly project leader at NBS in charge of supplying ionosphere field stations of CRPL, now chief engineer of Quan Tech. Co., reminisced.

At the evening's end, Sam Garfinkel, at the time acting chief of the Radio Activity Section, read a letter to Emzie from President Johnson.

This report of the many outstanding accomplishments of W3CDQ was issued by the National Bureau of Standards. A picture of this YL whose activities certainly have enriched the field of amateur radio can be found in August 1964 QST, page 97. Congratulations and all best wishes, Emzie!

#### Howdy Days for all YLs Sept. 21, 22, 23

With more than 10,000-licensed women radio amateurs in the world today, there should be great activity during Howdy Days. For YLRL members,



At their annual picnic at Lewis and Clark Trail State Park near Dayton, Wash., the Minow YLs planned their annual QSO Party to take place concurrent with Howdy Days — Sept. 21 to 23. Shown I. to r. are: (front row) K7RAM, K7VSG, W7NJS, K7MRX; (second row) K7KSF, K7YDO, W7FDE, W7IXR, K7TWQ; (back row) WN7CCZ,

K7PVG, K7UHF, W7JRB.

here's a fine chance to familiarize non-members with YLRL and its activities. For non-members, you'll find this an excellent opportunity to learn more about YLRL, to ask any questions you may have and to make many new friends. Let's break all records with YL activity this year!

Starts: September 21, 1965, 1700 GMT Ends: September 23, 1965, 1700 GMT

Rules: Score will be based on licensed YL contacts only. All bands and modes of emission may be used. Only one contact with each station will be counted Contacts on nets do not count.

Scoring: Score 2 points for each YLRL member and 1 point for a non-YLRL member. No multipliers. Logs not required. Submit a list stating date, time, call, name, QTH and whether YLRL member or not.

Awards: Top scoring YLRL member will receive a choice of a pin, charm, or YLRL stationery. Top scoring non-member receives 1 year paid membership in YLRL.

Score sheets must be received by October 15, 1965. Submit them to Kayla Bloom, WØHJL, 175 South Jasmine St., Denver, Colorado 80222.

## All YL Contest 26th YLRL Anniversary Party

Contest Period - c.w.

Starts: October 20, 1965, 1700 GMT Ends: October 21, 1965, 2300 GMT phone

Starts: November 3, 1965, 1700 GMT Ends: November 4, 1965, 2300 GMT

Eligibility: All licensed YL and XYL operators throughout the world are invited to participate. YLRL members only are eligible for cup awards. Non-members will receive certificates. Only YLRL members are eligible for the Corcoran Award. Contacts with OMs will not count.

Operation: All bands may be used. Cross-band operation is not permitted. Only one contact with each station will be counted in each contest.

Procedure: Call CQ YL.

Exchange: Station worked, QSO number, RS or RST, ARRL section or country. Entries in log should show the time, band, date, transmitter and power. Scoring: (a) c.w. and phone sections will be scored as separate contests. Submit separate logs for each contest.

(b) 1MPORTANT! NOTE CHANGE IN SCOR-ING FROM PREVIOUS YEARS! All YLs located within an ARRL section, score 1 point for each QSO with another station located within an ARRL section. Score 2 points for each QSO with a station not located in an ARRL section, i.e., DX. DX YLs (by definition, all stations not located within an ARRL section) shall score 2 points for each contact with a station located in an ARRL section. Score 1 point for each contact with another DX station. Note: It is imperative that each YL know her section. Do not use the name of the country if it is an ARRL section. Hawaii, Puerto Rico, KG4 land, Virgin Islands, Alaska, etc. are not DX as they are in ARRL sections. Section lists are available from the Vice President of YLRL. Send s.a.s.e. to receive one.

Multiply number of contact points by total number of ARRL sections or countries worked.

(c) Contestants running no more than 150 watts d.c. input at any time, may multiply this score by 1.25 (low power multiplier).

(d) S.s.b. contestants running 300 watts p.e.p., or less, at all times may use the low power multiplier. Awards:



But we were only fooling! Shown making a clean sweep of all that junk in the hamshack are; (l. to r.) Frieda Baughman, xyl of WA6OKK; Helen Mejdrich, WØOPX/6; and Esther Given, W6BDE. This burst of activity occurred during the SWOOP party at San Jose.

Highest c.w. score — Gold Cup (YLRL member

Highest phone score — Gold Cup (YLRL member only).

Highest phone and highest c.w. score in each district and country will receive a certificate.

Highest combined phone and c.w. score (YLRL member only) in each district and country will receive the Corcoran award.

DX Awards: Given by Arlie Hager, W4HLF for highest combined phone and c.w. scores.

From North and Central America, including Greater and Lesser Antilles — Cup.

DX YL from any other part of the world — Cup. Note: DX YLs please send logs airmail to be sure of qualifying.

Logs: Copies of all logs must show claimed score, be signed by the operator, postmarked no later than November 24, 1965, and received no later than December 10, 1965, or they will be disqualified. Send copies of logs to the Vice President of YLRL, Kayla Bloom, WØHJL, 175 South Jasmine Street, Denver, Colorado 80222. No logs will be returned. Be sure it is a copy of your log that you send. Carbon copies which are smudged in mailing and handling and become unreadable will be disqualified.

#### YL Club and Net News

The San Diego Young Ladies Radio Club announces the following new officers for 1965–1966: Pres., K6AWP, Kathy Kreysler; V. Pres., K6UTO, Betty Kuegeman; Treas., WA6MOC, Rawlings White; Corres. Secy., WA6CQS, Martha Mechan; Rec. Secy., WA6SKT, Karen Decker. Cert. Cust. (Missions to Missies Cert.), K6UTO, Betty Kuegeman, 8802 Glenhave, San Diego, Calif. 92111.

The Chix on Six have elected the following new officers for 1965-1966: Pres., K8VMY, Pat Dennis; V. Pres., K8ZEV, Marge Blose, Secy., WASEBS, Eila Russell; Treas., WASLJW, Dorothy Baumgardner.

The Minow YLs announced the following new officers: Pres., K7RBE, Velda Klein; V. Pres., K7YDO, Gerry Johnson; Secy-Treas., K7KQC, Nancy Wilson; Cert. Cust., K7RBC, Mary Ruckman. Comm. Chairmen are: Hosp., K7TWQ, Jessie Brabb, DX Correspondence, W7JRB, Marie Eden; Bazaar, K7PVG, Frieda Raymond; Pub., K7KSF, Phillis Shanks.

## September V.H.F. QSO Party

### September 11-12

of September 11–12 will mark another popular ARRL V.H.F. QSO Party. This contest which gets under way at 2 p.m. (1400) your local standard (not daylight) time Saturday, September 11, and runs through 10 p.m. Sunday, September 12, is open to all amateurs in the ARRL field organization who can work 50 Mc. or above. For purposes of the contest Yukon-N.W.T. (VES) will count as a separate multiplier. Contacts count only when the contest is in progress at both ends of the QSO.

Just exchange ARRL section (see page 6, this QST) and count one point for completed exchanges on either 50 or 144 Mc.; two points for contacts on 220 or 420 Mc.; and three points for contacts on higher bands. The sum of these points multiplied by the number of different ARRL Sections worked per band gives you your final score. Therefore, it pays to contact the same stations on different bands to increase both contact points and multiplier. Portables are urged to sign properly to avoid possible disqualifications.

Reports must include your call, section, times in GMT, call and section of station worked, postmarked by Oct. 5, 1965.

#### Rules

1) The contest starts at 2:00 P.M. Local Standard Time, Saturday, Sept. 11, and ends at 10:00 P.M. Local Standard

Section

CONN

ENY

N. H.

SUMMARY OF CONTACTS, V.H.F. QSO PARTY

Record of new

Sections for

50 144 220 420 other

Contact

Points

each band

z

STATION. W. 1. A.W. ARRL SECTION. CONN.

Time, Sunday, Sept. 12. All claimed contacts must fall within this period and must be on authorized amateur frequencies above 50 Mc., using permitted modes of operation. Contacts between stations in different time zones can be counted only when the contest period is in progress in both of the time zones concerned.

2) Name-of-section exchanges must be acknowledged by both operators before either may claim contact point(s). A one-way exchange, confirmed, does not count; there is no fractional breakdown of the 1-, 2-, or 3-point units.

3) Fixed-, portable-or mobile-station operation under one call, from one location only, is permitted. A transmitter used to contact one or more stations may not be used subsequently under any other call during the contest period (with the exception of family stations where more than one call is assigned to one location by FCC/DOT).

While no minimum distance is specified for contacts, equipment in use should be capable of real communications (i.e. able to communicate over at least a mile).

Contacts made by retransmitting either or both stations do not count for contest purposes.

3) Scoring: I point for completed two-way section exchanges on 50 or 144 Mc.; 2 points for such exchanges on 220 or 420 Mc.; 3 points for such exchanges on the higher v.h.f. bands. The sum of these points will be multiplied by the number of different ARRL sections worked per band; i.e., those with which at least one point has been earned. Reworking sections on additional bands for extra section credits is permitted. Cross-band work does not count. Contacts with aircraft mobile stations cannot be counted for section multipliers.

4b) Foreign entries: all contacts with foreign countries (such as Mexico and the Bahamas) count for score. All foreign countries are grouped together as one, and a section multiplier of no more than one (per band) may be claimed for contacts with all foreign stations contacted. Foreign stations may only work stations in ARRL sections for contest credit. Foreign stations will give their country name in the

exchange.

5) A contact perband may be counted for each station worked. Example: W2BLV (8.N...) works K1CRQ (Conn.) on 50, 144 and 220 Mc. for complete exchanges. This gives W2BLV 4 points (1-1-2) and also 3 section-multiplier credits. (If W2BLV contacts other Connecticut stations on these bands, they do not add to his section multiplier but they do pay off in additional con-

tact points,)
6) Each section multiplier requires
a complete exchange with at least one
station. The same section can provide
another multiplier point only when contacted on a new v.h.f. band.

7) Awards: A certificate will be awarded to the high-scoring single-operator station in each ARRL section. In addition, the high-scoring multi-operator station will receive a certificate in each section from which three or more valid multiple-operator entries are received. Certificates will also begiven to top Novice in each section where three or more such licensees submit logs. Award Committee decisions will be final.

8) Reports must be postmarked no later than Oct. 5, 1965, to be eligible for awards. Follow the sample log for correct form, or a message to Head-quarters will bring printed blanks for your convenience.

Sample log and summary form giving an example of how to score. You can obtain these log forms free by writing to ARRI. Communications Dept., 225 Main Street, Newington, Conn. 06111.

192	0 6140	S	CONI	v				L		L	/
144 200	O WZGA	ra	NNJ				1				1
200	5 W1 MH.	4/1	NH				à				1
120 220	OWIYD	S	CONA	/					1	L _	2
1215 230	0 WIHI	4	77 .							/	3
								_			<u></u>
~	^	· ·		~			-9-				
				/		· · · · · · · · · · · · · · · · · · ·	~a		_	<u></u>	
(Enter belo	w on last sh	neet use	d)							•	
Band	Contacts	Foin	ts	Mult.	7	Ch	eck g	ne:		Sin	gle operator
50 Me.	4	4		3				_	ī	] Mul	tiple operator
144_Mc.	2	2		2	1	Ca	118	of op	erato	- rs havi	ng a share in
220 Me.					]						WPR, K19N
420 Mc.	/	] 2	.	1	1	Po	wer i	nout			
Other	/	(3		/	]						
TOTALS	8	/	′/	7							
CLATHED SCORE: // X // // // // // // // // // // // /											
to the best	I hereby state that I have abided by the rules specified for this contest and that, to the best of my knowledge, the points and score as set forth in the above summary are correct and true.										
Signature			Call	• •	Addres	35			•••••		••••••

GMT

Band Date

(Mc.

Station

1705 WA 2 BAH/2

1915 WIMHL/1

Time Worked

1901 WIMEA



#### CONDUCTED BY ROD NEWKIRK.\* W9BRD

#### How:

Stew hot and steamy to undertake an involved dissertation this month. Even our DX bands seem to have sagged in the crackly humidity. So, in lieu of the usual sermon, let's dispose of an odd and an end or two.

Here's one via W9HPJ and the APCO Bulletin about a DX man who was a sad and very sorry operator. Finally made DXCC using the morose code. |You're pretty pathetic, too, Boss.—

Jeens!

W8PHZ forwards a gem that should appeal to those mathematically inclined. This is Ralph's formula for making the Century Club (countries per year):

$$DXCC = \frac{PHET}{1.Q. \times 10}$$

where P = watts of power input, H = feet of antenna height, E = number of antenna elements, T = daily hours spent in pile-ups, and I.Q. = I.Q. It can easily be shown that the more intelligent operator is likely to have the least countries worked. [You can sure use that multiplier, Boss. — Jeeres]

Finally, from K8VWN we have an irate DXHPDS-like comment on the monthly work of QNT cartoonist W1CJD:

Phil Gil is a whiz at lampoon.
But I think he's a prejudiced goon,
For alwhys he leaves
The Boss of old Jeeves
Off the edge of the dagnabbed cartoon.

(Jeeves, please — no comment.)

#### What:

Ahth—the threshold of another DX autumn, good readers, and this one will be on the solar-cyclic upbeat. You 28-Mc. men got the cobwebs scraped off those beams? You 21-Mc. buffs well stocked with extra logsheets and QSLs? You 14-Mc. isapers all set for extended night time action? Time's a-wastin', lads, for the game is already afoot. Our widespread "How's" operatives paint us a DX picture on the multiband motif. . . .

Deprivation of the control of the co


15 c.w. is popular with Ws 18DI 1ECH 3HNK 7DJU 8YGR 8ZCQ 9RCJ, Ks iMJC 1QGC 5MHG, WAS 2WIJ 3AZI 3BAE 4HYC 4KXC 4QBX 48QI 4SRS 5EID 5HJK 51IS 6JOT 6TGH 6VAT 6WTD 7BOA 7BOB, WBS 2JGI 2LDX 2LSV 6FRP 6KBN 6KPN and 6NXK, mainly because of CEs 38Q 4CE, CNSRU, CO2FA (125) 18, CRs 4AE 6EI 6HH 6JL 7IZ 8AF, CP5AQ, CTIIT, CXS 8AAW 9PP, EA9EN 65) 18, ELs 2A 2AD 8X (60)14, FG7s XP XX, GCs 2FMV 3KCE 4L1, HC2s RT SB (43) 19, HIS 3AGS 8XAL, HKS 3AVK 3RQ (120), 4ALE 5CR 7UL


\*7862-B West Lawrence Ave., Chicago, Ill. 60656.

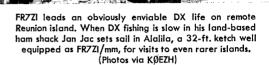
ØAI (69) 22, HP1s AC IE ME (44) 19, HR2GK (105), IT1AI, ISIs FIC VEA ZEI (72) 22, JAs IADN ICBJ ICVV 1HZN 1KSO 1NUU 1VX 8BAB, K3YMP/KM6, KG4AM, KS6BO, KV4s CI CX, KZ5s CU MEN (152), S8 23, TV (105) 1, LUS 1DAW 9DL, LXICF, OAS 4AO (54) 20, 4FM (23) 20, 4FU 4FW/8 6W, OD5AX (33) 16, PJs 2AA 3CB 3CD, PYs IFH 2ARB 2BGL 2BZ 2CSS 3AZ, PZIs BD BH CM, SLICF, UAS 2BZ ØKKB, UB5BC (40) 3, U18LB (88) 19, U05AA, VKs 2GW 3EQ 4TV (111) 1, 5NO 1, 7SM 110) 2, VP9BY, VR6TC, VS9AMD, WA5ECN,5N2 (20) 18, WB2PXZ/VP9, WH6s FOO (151) 3, FMS, WP4CLB, XEIs OE PJ, YNIMAN, YU3AT (50) 22, YVS 1AB 2AH 5BNR, ZB2S A (34) 16, AM (5) 20, ZC4TX (71) 19, ZD5 5M 7H? (9) 15, ZEs 1BO 8JW, ZLs 1HW (125) 1IS 3JO (160), ZS6s BG (33) 7, OS, 4WH1, 4X4MR, 5A3s TT TX (60) 22, 5H3JJ, 5R8s AL CB, 606BW, 6W8BF, 6Y5AK (125), 7O7EQ, 7X2AH, 7Z3AB, 9HIs AD (80) 16, Q (60) 11, W, 9J2s (1) IE WR, 9K2AD (35) 15, 9L1TL (71) 18–19, 9N1MM, 9O5s AR (56) 20, PA(40) 19, PN (88) 18, QR and TJ.

(35) 15, 9LITL (71) 18-19, 9NIMM, 9Q5s AR (56) 20, PA(40)19, PN (88) 18, QR and TJ.

15 phone is a fertile field for Ws 3HNK 8YGR 8ZCQ, Ks 1QGC 3SLP 6GVF, WAs 2WIJ 4KXC 4QBX 4SRS 5HS 6JOT 6VAT 6WTD 9BGK 9GZH 9HST, WBs 2LDX 2MJD 2NHX 6CGL 6CWD 6KPN and 5LCS who reap a succulent crop of CEs 3CT\* (408), 3DM1\* (432) 22, 3GA 3GM\* (440) 18, 3GS\* (410) 23, 3RC 4HL 4HP, COSs CO YC, CP8AM, CRs 4AG (240) 20, 4AS 4BC 5SP (253) 18, 6KX\* 6JT, CT3AQ, CXs 2GM\* (389) 0, 3BH\* (410) 16, 4AAQ\* 4BI 5AF\* (435) 22, SAAW\* (360) 23-0, 9PP\* (410) 18, DUHAIR (400) 1-2, EASCR, ET2AV, ELS 20 (405) 18, 6E\* (400) 17, P9RY/FC\*, FG7s XL\* XW, GCS 2FMV (340) 11, 3KAV (340) 11, HCs 1JJ (440) 21-22, 1JQ ISM IWG 2EH\* (380) 20, 2KG 7DO\*, HB 4ARM 8JXL\* (434) 20, 8XHS\* (447) 20, HK6s AI QA\* (410) 22, HRs 1CP 1RP\* 2ABC (444) 0, 9EB, JAS iLP7\* 1MYR\* 2CBZ\* 2CMQ\* 3COV\* 3EMD\* 4BEX\* 4BF\*\* 5BDZ 6BI\* 6DCE\* 6GT\* 7TT SAZI SPD 9AMW 0BF0, KGs 4AN\* 4CI\* 6APH\* (400) 0, 6IG\*, KR6s MB\* (425) 0, MD\*, KS6s BO\* BQ (400) 23, KV4CX\* (388) 13, KW6EJ\* (400) 23, KX6s BQ\* BH CT NS\* (370) 20, SN, LUs 7DGM\* (396) 23, SISI\*\* (422) 23, QAS 4CS\* (425) 23, 1J\* 4MM\* (392) 21, 6AM\* 7Z\* ST\* (386) 22, PJs 2CE 2CZ 2SD 3CD\* (410) 16, PY2\* CFM\*\* (380) 16, CCFM\*\* (400) 0, GMS\* (413) 16, PZICM, SV9WO (240) 20, TG9DR\*, TI2AWL\*\* (445) 20, TN8BK, TR8AD (360) 17, UBSKJE, VKS 2AVY (240) 1-2, 2BKM\* (390) 0, 8KK\* (390) 0-1, 9TG\* (425) 1, VO1HR, VP3 1HB\* IWY 2AX 2GAC 2SM\* 2SY 3AA\* (422) 22, 3HAG\*\* (380) 16, CCPC\* (380) 16, CCPC\* (388) 22, 1DW\*







1HD\* (370) 21, 2PET 2ZO 3JL 0, YJ8BG (200) 2, YNs IJOE 6HH, YSIs FSE RRD, YVs 1EE\* (362) 16, 2IF 4MV\*, ZDs 7GP\* (410) 16, 7SE\* (411) 17, 8BB\* 8HL\* (430) 17, 8JL\* 8TV\* (410) 17, 8PDR\* (375) 16-17, ZE7JZ\* (394) 16, ZLs 1AGO\* (400) 1, 1AJD\* 1CA (240) 19-20, IRI (340) 19-20, 2UD (245) 19-20, 3FV 3JO\* (225) 1. ZPs 5CN\* (429) 22, 5EE\* (431), 5JV 5KT\* (400) 16, 9AY\* (380) 22, ZSs 3BS\* 4F\* (395) 16, 401\* 6NM\*, 4X4BL\* (412) 19, 5I3JR\* (425)20, 5N2AAF (230) 17, 6Y5LT, 9HIR, 9J2WR\* (410) 19, 9Lis JR\* JW\* MJ\* (400) 18, WN (255), 9M4LX\* (210), 9O5s DL DM\* (385) 18, DQ FB\* (415) 18-19, GG (310) 18, RB, 9U5s IB and KU, the stars going for single-sideband senders.

stars going for single-sideband senders.

Novice news survives the summer slack season well,
WNs 1CGB 2PFD 3BSV 5KYH 7BOA 7BOB 9NSR
and 8KDS coming through with CE3BQ, CX9PP, DJs
6SW 9GU, EL2AP 15, F2RW, HA3MA, HC2s RT SW,
HISLC, HKs 3RQ 7AMJ, HPIAC 23, HBUD, JAS 1KSO
IMCU 3BCC, K5YXO/HIS, KH6FLN, KP4JM, KZ5s
CU MEN, LUs 1AD 2DZ 6DI, OALS NTJ PY, OE1GFW,
OK2KGW, ON4NQ, PJ3CB, PYs 1CGU 1NEW 3AZ
3ROQ 4BO 5ASM 5AUC, SV1BK 15, UB5KIX, VK7SM,
VOIAU, WA6YGU/KG6, WE2PXZ/VP9, WH6FPO,
WP4S CCP CLB CLK COP, XEIs NL S SS (135), YO1IS,
YV2PB ZLIS AMO 1, HW (171) 2, IL, 5A3TT and 9OSPA.
Won't be long now until newer Novice generations have
good shots at DXCC!

Won't be long now until newer Novice generations have good shots at DXCC!

4O c.w. ought to stay in solid for years to come, enabling Ws 18GD 1ECH 1YNE 3HNK 6TYM 7DJU, Ks 1MJC 5JVF 7WQO 8YSO, WAS 2FUL 3AZI 4KXC 40YX 4SQI 5EID 5HJK 5IPM 6JYGH 6WTD 8HJI 98GK, WBS 2CUU 2JGI 2LDX 2MJD 2NLH 6BFR 6ITM 6KPN 6KVA 6MOS and 6NXK to catch more trophies like BV3HFT, CMs 2BD (2D) 2, 2Pf (15) 4, 6AV, COS 2EJ 2PY (1D), CR7CI (50) 5, CT1UT, DMS 2ACC 2AJE 2AQL 2ASJ 2BCJ 2CEL 3PBO 3RXG 3VYO, DUS 1HR (5) 12, 6TY (1D) 12, 9VL (4) 12, EAS 16J 7KE (12) 6, EIS 2AR 9AR, EL2AD, F2MA, FBSs WW XX, FG7XC (10) 11, FKSAT, GC2FMV (2D) 4, HAS 1KSA 1VB (2D) 3, 5DJ, HIS 3PC (1D) 10, SRVD, HKS 3AOW 3ASJ 3AV 4EX 5CR 7AMJ 7PH, HM5s BF CO CP (9) 11, CY (1D) 11, 11AGA, 54 JAIS, JAS 2AHT 2BLG 2BVG 2EPZ 2EPZ 2FHG 2FMO 2PY 3AAL 3BFJ 3DAU 3DHH 3DPW 3EBL 3EMI 3FBG 3FDG 3FID 3GBX 3GER 3HGL 3SL 4BIY 4BRV/3 4DMU 5ADR 5ALA 5AUO 5BEI 5BIN 6AK 6CDI/1 6CLO 6EBY 6EGL 6YB 7AAP 7ACM/mm 7ACP 7AEB/1 7AKQ 7AZL 7BEG 7BEO 7BEQ 7BVA 7BWT 7BYH 7CDY 7CLE 7KP 8AAA 8ADC 8BFT 8BKO 8BTJ 8BUX 8HB 8UX 9AAV 9AQE 9BAP 9ASS 8BHJ 9BWD 9CCE 9DR 9HC 9SI 9VI, KA2KS, KC4USN (18) 11, KGs 4AM (17) 6, 6ALU (10) 11, KL7CYU 7, KM6BI (182) 6, KR6s FG (6) 11, NAG, KV4CX, LUS 1ACP/mm 2DAW 8DLK,

LZs 1KDZ 1KRS 1KSD 2KBA, MP4TBQ, OA9VJ (160)
4, OEs 1GFW 3FS, PJ2AA, PYs 1CIP 4, 1MCY 5, 2CQ 6, 2GFK (20) 1, 2NE 4B1M (20) 3, 50E (25) 3, 7ANQ (21)
3, 7PO 9, 7VKZ 8TK (9) 5, PZ1CM, SPs 3AKR 3KFR 4ATU (10) 3, 64LD 9YP, SVIYY, T12s RK WDV8 (15) 5, UAS 2BZ 23, ØEE (8) 11, ØER ØGF (8) 21, ØIZ (9) 12, ØKCW (10\*) 12, ØKFG ØKZB ØKZD 9LS, UB5S ET KBA KJE KKM QS, UC2KSB, UR2IP 23, UT5DG (11) 0, UY5MU 0, VESS NO (5), RG (15) 5, VKS 1QL 2AGI 2DN 210 2QL 2SA 3AKS 3JF 3MR 3SR 3RW 4ACW 4DP 4NO 4PK 4TE 4YP 5TC 9CJ (40) 10-11, VO1HQ, VPS 1WH (7) 2, 2SC 6BW (3, 20) 10-11, TTA 6, 9BO (5) 9, 9BY 9EU (20) 15, 9FO (20) 6, VR4ED (11) 7, WB20EL/KP4 (40) 3, WP4CNO (160), XE2s JS SS, YOS YUS and YVs in quantity, ZEZJS (18) 5, ZLS 1AQ 1HV 4GA (5) 12, ZS5JM (2) 4, 6Y5FH 11, 9Ms 4MT (20) 13, 6JW and 6LX \_\_\_\_\_ Forty phone slumped this summer, though WAS 4OYX 9BGK and WB6MOS ran across TG9EP, T12QKX, VK3BM, XES 1HE 2WU, YV5BRJ and ZL2WS, mostly single-sideband stuff.

NY5BRJ and ZLZWS, mostly single-sideband stuff.

80 c.w.'s DX days are numbered as sunspot activity increases but there still are hot seasons ahead for 3.5-Mc. DX diggers. W7DJU, Ks 2QBW 5JVF, WAS BIJI and 9IXF scraped up DJTLQ (6) 3, JAs 1CBF ICEU 1BHG 1DSW 1FDF 1JUQ 1KAU 1LCU 2CIR 2DXZ 5TX 7ACM/mm 7XF 8BHK 9AMW 9RC, PYBTX (3, 5) 3, VKs 2BCI 3AKN 3SR 3XY, YN4AB (2) 11, ZDSBC (15) 2, ZLs 1DI 3AY 3ABV 3JD 3TM and 4CA ....... WA7AVI and friends foiled the static on 75 phone for TG9EP, UC2DR, UY5ZA and ZL2Lif (3892 kc.) 2, mostly using s.s.b.

Next month, while we tabulate returns on other bauds, we'll dwell on 20-meter developments with the aid of (c.w.) Ws 1BDI 1BGD 1ECH 1TS 1YNE 3HNK 7DJU 7VRO 8TRN 8YGR 8ZCQ, Ks 3SLP 5MHG 6STZ ØRHK, WAS 2WOR 3BAE 4CZM 4KXC 4QBX 5EID 5HJK 5HS 51PM 5JEY 6JDT 6JOT 6VAT 7BOA 7BOB 8MAT 9AQE 9BGK 9FMQ 9IBT 9HYG, WBs 2LNH 2LSV 2NLH 6CWD 6FPR 6ILH 6ITM 6KPN 6MEQ 6MWY 6NBU 6NXK, VE6AJC; (phone) Ws 3HNK 3YGR 8ZCQ ØPAN/KH6, K3SLP, WAS 2WIJ 2WOR 3BAE 4CZM 4GBX 4SRS 5HS 5FPM 6JDT 6VAT 9BGK 9IBT, WBs 2LSV 6CWD 6ILH, s.w.l.s. W. P. Kilroy and l., Stewart, plus subsequent reporters checking in. Looks like a jine season ahead!

#### Where:

ASIA — KA2QX takes over as QSL manager at FEARL (M), and in that society's News we read, "Since the amateur world in general, and U. S. Forces Japan Fifth Air Force in particular, expect us to operate a QSL bureau for all KA stations, we're expanding our operation to do just that. We'll continue to distribute eards to FEARL members automatically, the usual FEARL service associated with membership. We'll also receive cards for non-members and will forward them if self-addressed stamped envelopes are provided. If not we'll hold them for six months and, if they're still not claimed, we'll have to discard them." . . . . . . MP4TBO confirms, "My W/VE

cuts off demand." . . . . "The normal courtesy of return postage and self-addressed envelope is greatly appreciated," states VE3ACD, new QSL agent for 4X4TP. Mort also confirms VP2KD QSOs . . . W4BPD's contacts from 9N1MM may be verified through Hammarlund DXpedition, Box 7388, GPO, New York, N. Y. 10001, according to W8YGR and others . . . . K3SWW/KG6 remarks, "I rate Japan's hams among the world's best QSLers although their bureau route is slow, some card exchanges taking six months or more."

AFRICA — Family illness curtails K7UCH's DX activ-A ities, so W7TDK takes over QSL obligations for ET3USA, FLSAK, 9E3USA and 9M2EF. \_\_\_\_ ZD5R's XYL encourages the OM's DXing pursuits because it adds to her stamp collection. Not a bad arrangement to keep the peace in a DX man's family. (Quick, Jeeves, the commemoratives!)

Mark outbound,

LUROPE — W4VPD has difficulty keeping the QSL
record straight on his managership in behalf of I1TAIISITAI-9AITAI. Exos does not QSL for ITITAI and
ITIZGY operation from their home stations, only for their
DXpeditionary QSOs, the customary s.a.s.e., or s.a.e. plus
International Reply Coupons, required ...... K7BFY
learns from EA6AM that somebody intermittently pirates
the latter's call. "Antonio is returning QSLs and IRCs for
this spurious operation as fast as possible but it is difficult
for him to explain the situation as he does not use English. Please pass the word along so those whose cards and for him to explain the situation as he does not use English. Please pass the word along so those whose cards and stamps are returned will understand." "Greenwich Mean Time must be used," cautions the West Gulf DX Club's DX Bulletin with reference to QSLs bound for PX1EQ (DJs 5PA 8EQ and DL911). Also s.a.s.e., or s.a.e., plus IRC, of course ... WIYNE, QSL aide to SM6-AMD, schedules that station weekly for QSO data. "I do not understand why 75 per cent of cards received are not accompanied by s.a.e. Mly policy is to send radiograms via ARRL's National Traffic System requesting self-addressed stamped envelopes. If none is received, each QSL is simply forwarded to SM6AMD unanswered." "I'm a solid QSLer who answers every card received," avers OEIFF, one of Europe's outstanding old-time DXers. "But I send out a lot of cards that are not answered, including many to stations who say 'you are my first OE.""

cluding many to stations who say 'you are my first OE.'"
COUTH AMERICA — ARRL Assistant Communications
Manager W1YYM hears from YP3YG: "During the
last few years I've been noting receipt of many QSLs for
unlicensed VP3 stations. I can only presume that quite a
bit of pirating has been taking place. A recent check with
B.G. licensing authorities discloses the following as the
only legitimate amateur stations in VP3-land: VP3s AA
AD BG CZ EFG ER FM GW HAG JB JR TY VN WM
WO and YG."..... K3SLP's results run counter to
those described earlier herein by W1YNE. Bill says, "Out
of about 250 QSLs received last week for YV5BIG/7's
Margarita island June operation only 8 or 10 failed to
supply s.a.s.e. or IRC. This certainly is a credit to the DX
gang, both W/Ks and DX. YV5BIG's operating produces a flood of QSLs for me to handle, and I find clients

bia, respectively .\_.\_\_ VERON's DX press lists August 1st as the target date for clearance of all CEØXA San Felix confirmations.

San Felix confirmations.

HEREABOUTS — Fine crop of "QSLers of the Month"
I this month: CEØs AG; XA, CTIMC, CXs 3:GM
5AF, DU1OR, EA6AM, E19J, EL2AE, ET3USA, GI3JIM,
GM3s CHX JDR, GW3TKG, HBØAFM, HKs 3AVK
3RQ ØQA, HL9KB, HRs 1MD 2ABC, IIs MMG ROK,
JAS 1ADN 1KFU 1MOH 2EFG, KGS 1BX 6AAY 6AIG,
KH6OR, KJ6DA, KP4AXC, KR6s JZ MB, KS6BO,
KZ5TV, LA5BA, LZ2KRS, MP4BCC, OA4KY, OD5BZ,
PAØSNG, PJ2AA, TG9YM, UC2WP, VK9s NT TL,
VOICE, VPS 2LS 2SK 3AA 7NQ, VS6FF, VU2s GW
NRA, WB2PXZ/VP9, XE1s FV YZ, XW8AZ, YAS
3TNC 4A, YN3KM, YS1RSE, YU2NZ, ZC4CZ, ZLIAJW,
Z66BKV, 5A3TX and 5H3JR, plus QSL agents Ws 2CTN
2GHK & Co., 2SNM 3HNK 4ANE 4DQS 8ZCQ, Ks
1IMP 3SLP 4KMX 4WVX 9ECE ØRZJ and WA66ET, all
sponsored by "How's" correspondents Ws 3HNK STRN
WGIL ØPAN/KH6, KS 2MYR 3YYT 4MJT 66PO 6STZ,
8YSO, WAS 2WIJ 3AZI 4CZM 4QBX 5HJK 6VAT 7BOA
7BOB, WBS 2LSV 2MJD 2LNH 61LH 6KPN and J.
Meirose for proumt production of pasteboards. Any candi-Meirose for prompt production of pasteboards. Any candi-CR8AF, Luis M. sa Lopes, Nova Ourique, Portugeso

Timor CX9AAK (via RCU) DUIMR (via VE4OX) ET3USA-FL8AK-9E3USA (via W7TDK) DUIMR (via VEAOX)
ET3USA-FLASK-9E3USA (via W7TDK)
FØAB (to ONSDO)
GB2YC, Hammarlund DXpedition, Box 7388, GPO, New
York, N.Y., 10001
HB0XCV (to DJ6SW)
HR1CGT (via WA5CNP)
HTAI-ISITAI-IUITAI-9AITAI (via W4VPD)
JAIGJF, Y. Itoyama, 86-1 Horinoubi, Suginamiku,
Tokyo, Japan
K6QXF/KH6 (to K6QXF)
KA2EE (via K7KID)
ex-KA3CY, Capt. E. Worrell, jr. (W3MDI), Hq. U.K.
Comm. Region, Box 832, APO, New York, N.Y., 09125
K66BO, (see preceding text)
K56BN, R. York, Bendix Field Eng. Copr., 3131 Nimitz
Hwy., Suite 210, Honolulu, Hawaii, 96819
LXIDO, P.O. Box 26, Esch, Luxembourg
OHØAB, Hammarlund DXpedition, Box 7388, GPO, New
York, N.Y., 10001
PJ4AA, T. van der Hoeven, Maxwell St. 6, Aruba, N.A.
PXIEQ (via DARC)
PY4BIM (via LABRE)
SVIYY, 74 Syngrou Av., Athens 403, Greece
SVØWBB, 138th Ord. Co., APO, New York, N.Y., 09223
T12AWL, c/o U.S, Embassy, San Jose, C.R.
T12DX (via WB6BSI)
T12SLM, Box 4035, San Jose, C.R.
T12WL, & V.E. Easterling, P.O. Box 56, Port Moresby, P.T.
Aus.
VP2GL (via W5QMJ)

VP2GL (via W5QMJ)

VP2CL (via W5QMJ)
VP2MN (VK/ZLs via VK3AUP; others to W6FET)
VP7DL, Box 28, Nassau, Bahamas
ex-VR1B (to VK31B)
VS9OSC (via RSGB)
W6FHM/DU1, B. Brunemeier, New Tribes Mission, Box
2570, Manila, P.1.
2570, Manila, P.1.
W9PAN/KH6, L. Shima, ComServPac Staff, Box 22, FPO,
San Francisco, Calif., 96610
WB2PXZ/VP9, J. Marchitto, Box 3161, 1604th Svc.
Sqdn., APO, New York, N.Y,
VS1FSE (via CRAS)
ex-ZB1H (now 9H1A)
ex-ZB1HKO (now 9H1B)

ex-ZB1RM (now 9H1R) ZB2AM-VRIM-YJIMA (via W1HGT) ZB2AO (via RSGB) ZD9BC (via ZS1VD)

ZP5CN, U.S. Army Mission to Paraguay, State Dept., ashington, D.C Washington, D.C., Washington, D.C., Washington, D.C., AM5A-4M7A, Hammarlund DXpedition, Box 7388, GPO, New York, N.Y., 10001
4X1DK, Hammarlund DXpedition, Box 7388, GPO, New York, N.Y., 10001
4X4TP (via VE3ACD)
5MPCA (via CGPA)

5J4RCA (via LCRA, Colombia)
7G1Q (via W3ZBG)
9M2EF (via W7TDK)
9M4MJ, C. Mitchell, 17 Jalan Malu-Malu; Sembawang, Singapore 9M4MS, D. Mather, 8H-3, St. Thomas Walk (9), Singa-

pore 9M4MT, F/Lt. H. Pain, 5 Eden Grove (19), Singapore 9M4MU, C. Ward, 11 Terang Bulan Av. (16), Singapore

9M4MV, Sgt. B. Aspinwall, 329A Bedok Rd., (16), Singa-9M4MW, Ng Chian Soon, 74 JalanGirang (13), Singapore 9M4MX, W. Tennant, RAF Changi ARC, 84/3 Manston Rd. RAF Changi Singapore 9M4RS, W/O-II J. Francis, RSAC, Keiktila Bks., Dover

9M485, W.O-H. J. Flands, Model, 22 Rd. (5) Singapore 9M6AC (via W7PHO) 9M6BM (via W2CTN) 9N1MM (see preceding text) 9X5CE, P.O. Box 272, Kigale, Ruanda

9X5CE, P.O. Box 272, Kigale, Ruanda
Contributors of the preceding glossary are Ws 1BGD
1ECH 1TS 1UED 1WPO 1YYM 3HNK 3PVZ 4ANY
6AAO 7UVR 8YGR 6PAN/KH6, KS 1AFC 1MJC 6KII
6STZ 8YSO, WAS 3AZI 4KXC 5EID 5HJK 6VAT 7BOA
7BOB 8MAT 6HYG, WBS 2BYF 2LSV 2MJD 2NLH
6HLH, VE6AJC, L. Stewart, Columbus Amateur Radio
Association CARAscope (W8ZCQ), DARC'S DX-MB
(DLS 3RK 9PP), DX Club of Puerto Rice DXer (KP4RK),
Florida DX Club DX Report (W4LVV), International
Short Wave League Monitor (12 Gladwell Rd., London,
N.8, England), Japan DX Radio Club Bulletin (JA1DM),
Long Island DX Association DX Bulletin (W2FGD),
Newark News Radio Club Bulletin L. Waite, 39 Hannum
St., Ballston Spa, N.Y.), North Eastern DX Association
DX Bulletin (K1SHN, W1BPW), Northern California
DX Club DXer (Box 608, Menlo Park, Calif.), Ontario
DX Association (VE3FXR), Puerto Rico Amateur Radio
Club Ground Ware (KP4DV), VERON'S DX press 1PA68
EX LOU VDV WWP) and West Gulf DX Club Bulletin
(W5IGJ), Ship a tip or two, OM.

#### Whence:

that country.

AFRICA—"Following a suggestion by 7Q7PBD, we are organizing a Mobile DX Activity Sunday for the 5th of September," goes notice from G3FPK in behalf of London's Amateur Radio Mobile Society, "Mobile amateur radio operators all over the world are invited to take part. To provide added interest in the event 7Q7PBD has of-this month.

this month.

ASIA — Next "How's" we'll offer participation specs for the 1965 VU2'487 DX Contest jointly sponsored by ARSI (India) and RSC (Ceylon). The phone session comes off October 23rd-24th, the c.w. division on the 30th-31st — According to W1YYM of Hq., ex-OD5AX (W3ACE) lost little time hitting the air as EP3AM upon taking up duties as U.S. ambassador to Iran. He finds the Tehran ham population most friendly and courteous .... MP4TBO of the Trucial Oman Scouts renewed activity last month with his KW-2000 transceiver and dipole on 14,050-14,060-kc. c.w., 14,250-kc. voice, and 7045-kc. sol./c.w. When conditions are favorable Roger 7045-kc. 8s.b./c.w. When conditions are favorable Roger also tries 3798-kc. sideband, listening just above 3800, and he intends c.w. skeds with W6ULS on 7005 kc. "Others active here include MP4s TBA on c.w. and a.m., TBM and TBP on 14-Mc. s.s.b. At present I'm probably the most active Trucial Oman DNer." WITS mentione the W600 CVA Accessed between CTWW WTS QSL will give wolch an 0.3.3.1. PACC conditions confirmed ... WIRAN says WITYQ returns to HZ3TYQ this month. Be alert! ... Oddments from Japan: "On a month's trip to JA-land I found a great deal of ham interest," reports WB6BFR. "Many young students are active as well as old-timers, JA7ACM/mm is on a regular run from VK4 to Osaka and is widely worked," .. Ex-KA3CY (W3MIDI), now stationed in England, helped work 71 countries from RAF's GB3USA during special July 4th activities with an HT-37, SR-150, 51J and TA-33. Event, indicates that a reciprocal licensing arrangement Fiverett indicates that a reciprocal licensing arrangement appears inminent. WB6EPJ enjoyed a recent personal visit by JA10XC. Unfamiliar with each other's lingo, Ray and Yasuji conversed successfully in Spanish. Beats Q-signals! . KA2EE (W4WNY) says, "I've been fanging around 14,025 kc, and I really enjoy those solid c.w. QSOs with the gang back home."

CEANIA -- YJ1DL signs in for some word from Es-DEANIA—1 31015 signs in for some word from Esperior banto: "I've been licensed since 1946 as VK4DL, VK2DE and ZCSAB. My current call dates from 1955. I'm very QRL with work although I have my own power source, rig and NC-303. I like DX tests but for the last three years I've had the misfortune of having to work right through the ARRL affairs, knocking off only a few (Continued on page 164)

Italy was on the amateur radio map 'way back in the 1890s when the immortal Marconi began getting out of his back yard in sensational style. This month we journey to his homeland for photographic visits with (clockwise, beginning top left) IIs FO RIF AGI MAH, ITI AGA, IIs BNU BLF AB FT and TJD. II MAH is Mrs. II PPI. (Photos via Ws 1WPO 1YYM 5RU 7DJU 7QYA,

K2UYG and WA2EFN)



## 1965 VE/W Contest Announcement

#### September 25-27

ME Montreal Amateur Radio Club invites all W and VE amateurs to participate in the 1965 VE/W Contest. This year the contest period will run from 2300 GMT Saturday, September 25 to 0200 GMT Monday, September 27.

The overall winner of the contest receives a handsome trophy, and a certificate goes to the high scorer in each ARRL section.

There are several changes in the rules for this year's contest so please read them carefully. It is felt that these changes will increase activity in and enjoyment of the contest.

In addition to changes in multipliers, Canadian geographical areas will be used instead of call areas. These areas are listed in the rules. The area called "Vancouver and Queen Charlotte Islands" has been arbitrarily created to equalize as nearly as possible the distribution of Canadian areas in order that stations in the western U.S. have a chance to compete with those in the East. VE8 has been broken into Yukon and Northwest Territories for the same reason. VE stations on the island of Vancouver or on the Queen Charlotte Islands sign "VQC." The city of Vancouver is "B.C." Awards to VES will go to the winner in each ARRL section (not area).

How about more phone activity this year? It is suggested that phone stations look for each other near the following frequencies: 3810, 7210, 14,280, 21,400 and 28,600 kc. The highest phone only and c.w. only scores will be listed in the results.

All entrants are requested to follow the log format shown below. MARC regrets that preprinted log forms are not available from the club or ARRL. Come on, VEs and Ws, let's have more activity and more logs this year.

#### Rules

1) Eligibility: The contest is open to all amateurs located in the ARRL sections listed on page 6 of this QNT. Multiple operator stations may enter, however their scores will be listed separately and will not be eligible for awards.

2) Contest period: All contacts must be made during the period from 2300 GMT Sept. 25 to 0200 GMT Sept. 27. Only 20 hours total operating time may be used in this period, however. Times on and off the air must be shown in the log. Time spent listening counts as operating time.

3) Bands: All bands and modes for which the participant is licensed may be used. A station may be worked once on phone and once on c.w. on each frequency band.

4) QSO: W/Ks will work only VE/VO stations and vice-versa. W to W, and VE to VE QSOs do not count. Valid points can be scored by contacting stations not working the contest if complete exchanges are made. The exchange consists of QSO number, RS or RST report, and ARRL section for W/Ks, geographical areas as listed below for VE/VOs.

5) Scoring: Count two points for each completed exchange, Incomplete contacts do not count. For final score: VE/VOs multiply: total points × ARRL sections × power multiplier.

W/Ks multiply; total points  $\times$  Canadian areas  $\times$  power multiplier  $\times$  20 (The factor of 20 has been arrived at by multiplying the ratio of U.S. sections/Canadian areas by the ratio of U.S. logs/VE logs received for the last two contests.

6) Power multiplier: All stations using power inputs of 200 watts or less during the entire contest use 1.5; all others use 1.

7) Canadian Geographical Areas:

Area	Prefix	Abbreviation
Newfoundland and Labrador	VO1, VO2	NFLD, LAI
Prince Edward Island	VE1	PEI
Nova Scotia	VE1	NS
New Brunswick	VE1	NB
Quebec	VE2	$G\Omega E$
Ontario	VE3	ONT
(Continued or	n page 160)	

## VE/W CONTEST LOG 1965

Call....W4SVJ....

C.W. or Phone ... C.W. ...

	Times	Time		Sent (	1 Point)			Received	(1 Point	)	New
Freq. Mc.	On/Off GMT	uf QSO	Nr.	Station	RST	Section	Nr.	Station	RST	Section	Ser. Wkd.
14.050	on 2300	2300 2302	1 2	W4SVJ	579 589	Ga.	1 2	VE2NE VO1CA	579 589	Que Nfld.	1 2
••	off 2313	2308 2312	4		569 559		l.	VE8MA VE7AIC	559 549	NWT VQC	3

Total Operating time: 13 min.

Bands used: 14 Mc.

Sec. 4 Points 8

Claimed score: 4 QSOs  $\times$  2 (points per contact)  $\times$  4 (different sections worked)  $\times$  1.5 (power multiplier)  $\times$  20 (ratio of U.S./Canadian sections by logs received during last two contests) = 960 points.

I hereby state that my station was operated strictly in accordance with the rules of the contest and governmental regulations, and I agree that the decision of the contest committee of the Montreal Amateur Radio Club, Inc. shall be final in all cases of dispute.



## Operating News



F. E. HANDY, WIBDI, Communications Mgr.

LILLIAN M. SALTER, WIZJE, Administrative Aids GEORGE HART, WINJM, National Emergency Coordinator ROBERT L. WHITE, WIWPO, DXCC Awards
GERALD PINARD, Club Training Aids

ELLEN WHITE, WIYYM, Ass't. Communications Mgr.
PETER CHAMALIAN, WIBGD, Communications Asst.

The superior man ranks the effort above the prize, and worthiness to be known above being known. The superior man thinks of his character, the inferior of his position.

The superior man desires justice, the inferior, favor. The superior man makes demands on himself, the inferior, on others.

The superior man is not concerned that he has no place, but rather that he may fit himself for one.

——Analects of Confucius.


THE prizes and certificates in amateur radio range from DXCC to BPL work and include, of course, the whole field of ARRL Appointments. The above precepts are a reminder that ones standing or quality in amateur radio depends on how we play the game, our dedication and sincerity of performance, not merely the certificate that the League or our SCM awards in token of accomplishment.

ARRL Patterns; for Service and Recognition. Station and leadership appointments are available from SCMs to those who qualify. Awards such as those in the Code Proficiency, WAS, and DXCC programs and in the spot activities that are operating highlights, each year, all should be regarded as stepping stones, special objectives to help us fit ourselves to live the most rewarding amateur lives. To give your station status and get recognition get in the swim! Our Public Service Corps has a traffic (NTS) division

and an emergency (AREC) division; whether you work phone, c.w. or RTTY, whether you're Tech. or Extra Class, there's an appointment for you and a place in these dedicated operating groups. To help you find it send a postcard or radiogram for our (gratis) booklet Operating an Amateur Radio Station. Become identified with the appointment, v.h.f. or h.f. that best fits you.

September Activities. All amateurs are invited to follow the Activities Calendar presented in these pages each month during the year to make sure you do not miss any of the spot activities which are given special announcement in QST throughout the year. We give the dates of our activities for some months ahead. This month for example, you will see that there's an ARRL Frequency Measuring Test (Sept. 9th) open to everybody who looks for W1AW and sends in his results. Also the week end of the 11th-12th there will be another V.h.f. QSO Party. There are code-qualifying runs from W60WP Sept. 3rd and W1AW Sept. 17th. Since all time-and-date information is in Greenwich (by Board order) remember, if you will, to look for these Thursday evening Sept. 2nd and Thursday evening Sept. 16th.

New W1AW Features. There has been a marked step up in visiting at W1AW since the first of the year. During June and July the guest register shows we topped the 100-per-month record. A greatly enlarged operating room has light-



One of the features that makes most W1AW visitors bug-eyed is a demonstration of the especially modified 660A teleprinter-to-Morse converter, presented to us by Vic Poor, K3NIO, and Frederick Electronics Corporation. This takes five-level teletype Baudot tape and turns out eloquent code without any intermediate conversion. The input time base is crystal controlled and the unit has two tape readers so there can be, when desired, automatic transfer from one to the other. The equipment permits a "combination key" to fashion almost any special code combinations to be punched. Vic also overcame our reluctance to abandon our long time special character spacing (for 5 and 7½ w.p.m. at a character rate of about 15 w.p.m.) by redesigning some of the modules and circuit boards to properly trigger the character release of the sending device so this is still possible! Someone took some additional time and figured out that the unit has 225 transistors, 171 capacitors, 929 diodes and 1156 resistors! Each of those circuit boards contains over 100 diodes with the largest containing 160. ing and air-conditioning in every way equal to the standards of the new Hq. offices. Entrance is through a new memorial lobby that displays the IAW of the spark days. There are three separate rotary beams and a variety of other antennas, some with remotely controlled transmatches. Any particular antenna may be connected through an antenna switching center to equipment in the two consoles, or to the add-a-racks, or to the TMC SBT-1K transmitter, a gift from the Thorne Donnelley, (W9PZ-K7KYV-K7LJA) estate. Both consoles have occasionally been in use at the same time. As equipment has been reinstalled, we have been able to announce expansion of W1AW services to six bands. More installing of some new final amplifiers will still be in progress during these fall months. We're most proud of the fact, however, that by operating from a basement position during the transition, full service to members both through bulletins and code practice was maintained. Please note elsewhere in these columns the frequencies and times for bulletins for the two daily sessions of tape-sent code practice so as to make full use of these services. As mentioned last month, we have expanded the number of code practice runs in response to requests for this.

OBS Service and RTTY; Radioteletype OB's Start Sept. 6th from W1AW. Each of the 74 ARRL Sections may have ten to fifteen SCM-appointed Official Bulletin Stations. These disseminate the hot news of the amateur world in transmissions addressed "to all amateurs," a way of using our amateur radio to heat the printed word. SCMs (address p. 6 QST) will

welcome more such member-stations to add to the present roster of some 425 stations that agree to send the bulletins three or four times, at least, each week. Bulletins are sent on agreed upon schedules. Service is the criteria for appointment. Especially welcome are more OBS applicants who will cover the v.h.f.'s and RTTY. SCMs favor higher power applicants for h.f. band coverage, of course. There are several OBS already who use RTTY, but stations are desired that night transmit on any RTTY net that does not now have such coverage to reach those who operate most by this mode.

RTTY enthusiasts will be glad to note a new WIAW service starting with this fall season—radioprinter bulletins! WIAW official and special bulletins will be sent at 60 w.p.m., 850 cycle shift. The transmissions will run per the following schedule. Note that this is starting 15 minutes before our mid-evening code practice, and again 15 minutes before our midnight-EDST c.w. bulletins. For the present we'll use "80" and "20" alternately. The OBS messages will follow a call up of about 3½ minutes:

Sun.	(GMT)	3625 kc. 0345 GMT			
Mon.	(GMT)	14095 kc. 0115 GMT			
Tues.	(GMT)	3625 kc. 0115 GMT and 0345 GMT			
Wed.	(GMT)	14095 kc. 0115 GMT and 0345 GMT			
Thurs.	(GMT)	3625 kc. 0115 GMT and 0345 GMT			
Fri.	(GMT)	14095 kc. 0115 GMT			
		3625 kc. 0345 GMT			
Sat.	(GMT)	14095 kc. 0115 GMT			
		$3625~{ m kc.}0345~{ m GMT}$			
N.B.: Sun (Greenwich) is Sat. evening, U.S.A.					

Pre-SET Success in N.J. The SCM (W2-CVW) passes along some useful observations for

#### FREQUENCY MEASURING TEST SEPTEMBER 9

ARRL invites every amateur to try his hand at frequency measuring when W1AW transmits signals for this purpose starting at 0130 GMT, Sept. 9. CAUTION: Note that since the date is given in Greenwich Mean Time the early run of the frequency measuring test actually falls on the evening previous to the date given. Example: In converting, 0130 GMT, Sept. 9 becomes 2130 EDST Sept. 8. The signals will consist of dashes interspersed with station identification. These will follow a general message sent to help listeners to locate the signals before the measurement transmission starts. The approximate frequencies used will be 3505, 7060 and 14,047 kc. About 4 1/4 minutes will be allowed for measuring each frequency, with long dashes for measurement starting about 0136. It is suggested that frequencies be measured in the order listed. Transmission will be found within 5 or 10 kc. of the suggested frequencies.

At 0430 GMT, September 9 W1AW will transmit a second series of signals for the Frequency Measuring Test. Approximate frequencies will be 3512, 7020 and 14,065.

Individual reports on results will be sent to all amateurs who take part and submit entries.

When the average accuracy reported shows error of less than 71.43 parts per million, or falls between 71.43 and 357.15 parts per million, participants will become eligible for appointment by SCMs as Class I or Class II OOs respectively.

This ARRL Frequency Measuring Test will be used to aid qualification of ARRL members as Class I and Class II observers. Present observers not demonstrating the requisite average accuracy will be reclussified appropriately until they demonstrate the above-stated minimum required accuracy. Class I and Class II OOs must participate in at least two FMTs each year to hold appointments. SCMs (see listing page 6) invite applications for Class III and IV observer posts, good receiving equipment being the main requirement. All observers must make use of cooperative notices, reporting activity monthly through SCMs, to warrant continued holding of appointment.

Any amateur may submit measurements on one or all frequencies listed above. No entry consisting of a single measurement will be cligible for *QST* listing of top results. Listing will be based on overall average accuracy, as compared with readings made by a professional lab.

other good organizers who may find an advance Simulated Emergency Test useful ahead of the national exercise in October. He thanks a score of his ECs and ROs and the managers of NJN, NJPN, 2RN, NJ 6 & 2, ESS and NYC-LI Phone Nets for their extra effort and hours of operation in his May test. SECs and SCMs in sections that

might have a pre-SET in September should work out detailed instructions for each group in the exercise to assure starting the fullest volume of meaningful test traffic; ECs with imagination should set the pattern for others and each file a fistful. Each test should establish a full working together of AREC and NTS personnel

#### P - P - R

#### By: James (Doc) W. Thomas, M. D. - K5HRR

NEWSPAPER reports profanity on the air by an amateur; city tells amateurs to remove antenna; indignant citizens demand amateur to stop TV interference, and on and on and on. Fighting back, the amateur proves the TVI is not his responsibility, later it's proved the profanity did not come from an amateur, but the damage is done and away we go on another merry-go-round.

This involvement of amateur radio in the field of press and public relations is like the old saying of the "pot calling the kettle black" or "clean your own house before telling others how to clean theirs." The moral, or point, is quite clear and simple: Amateur radio has reached a crossroads. It can proceed as it is or it can take a long critical look at itself and take stock of its position, which in many areas falls short of amateur ideals and traditions. A definite goal needs to be programmed.

Every amateur must take a share in the over-all responsibility and constantly strive for improvement and efficiency while on the air, as well as displaying a helpful and understanding attitude toward complaints and derogatory remarks directed toward them. A large part of John Q. Public still thinks that anybody with a big antenna or whip on his car is "some kinda nut" and it becomes quite natural for these antiquated opinions to foster new life when an amateur uses bad technique or improper language while transmitting, or to ignore or be unconcerned about a citizen's complaint of interference.

It is a pity that all newspapers are not front pages and all reporters are not mind readers, or that every deed by an amateur is not an Alaskan Earthquake or Hurricane Carla operation, then there would be no press problem. Where have we gone wrong and what can be done about it? Could it be the lackadaisical attitude in the past setting such patterns as the lack of proper reporting or lack of news sense? The majority of newspapers are and will be fair minded when presented with factual and newsworthy material, presented in the right manner. This does not mean that we should expect page-one coverage on club meetings and other events, but it does mean that even a club meeting, when properly written and presented can be newsworthy. Do not expect the newspaper to send reporters and photographers to cover a story with all the trimmings, neither should they be swamped with different accounts from every individual about the same story. The better approach would be to submit well written factual reports with pictures, if available, that would be interesting to the reading public, before the newspaper deadline. Races, field test, meetings, events and any number of other items of interest can be made interesting when written properly. So: we have a good report, but it is not used, and repeated efforts fail, then it is time we took a closer look at our public relations.

Hard work is usually considered a prerequisite to success and if amateurs everywhere were to concentrate on advancing the standards of communication so it will be a greater service, to the general public, all aspects of amateur radio would vastly improve. Take time to explain that amateur radio is a public service, take every opportunity to go before local groups, put on demonstrations at fairs and shows and get into the act by being there, losing no opportunity to tell the amateur story. Work at the problem, forgetting the pronoun "I", using "we" and "our" instead. By using human interest, and proving to the public that our services can be invaluable, that our work is primarily in their interest, that this is not solely a hobby, then and only then will public relations improve and John Q. Public will try to help us with our problems, and be the first to come to our defense when the chips are down. (If any amateur needs proof that his license is for service rather than a hobby, let him read the regulations.)

This acceptance of individual reponsibility will, in time, create a new school of thought surrounding our activity. After all, would it not be a pleasure to overhear two people siring a complaint and one say, "Oh, no, it couldn't be done by an amateur, it had to be one of those untrained, irresponsible . . . . . , those amateurs are like the professional broadcasters." So, no matter if you have been humming 20 years or just bought a new transmitter, let's all shoulder up to our share of the responsibility and clean our own house, then it will be easy to help others to clean theirs. Only then can PRESS and PUBLIC RELATIONS improve and reach an all-time high.

#### C. D. ARTICLE CONTEST

A new Communications Department article contest, a continuation of the very successful QST Article Contest during the 1964 anniversary year, needs your best ideas (in 800-1200 words) relating to League organization, clubs, training exercises, and operating techniques. Periodically, the best articles submitted for the "CD Contest" will be chosen to appear, with the winner electing to receive (a) a bound 1965 Handbook or (b) a QST binder, League emblem and the ARRL DX map. Our September winner, Dr. James W. Thomas, K5HRR, has chosen public relations as his subject, and the article appears above.

For those who might otherwise say that NTS handlings are not always speedy, let us quote W2CVW as to its values. "Any such minor deficiency is outweighed by the National Traffic System's daily dependability which was evidenced in our pre-SET. I thought I would get the jump on NTS (by another routing). Because of poor propagation, noise and general confusion this did not work. EAN cleared me into CAN and Tenn . . . The case shows the beauty of the NTS section-region-area organization, available to meet all circumstances whether due to propagation troubles or traffic load. A direct contact may on occasion give speedier delivery, but NTS is there when things get rough: direct contact is more called for to take NTS overloads if a station is available and under good conditions.

Code Proficiency Certificate Issuances (Jan. '65-June '65) Letters of honest appreciation for the efforts in running a 'proficiency' schedule continue to come to ARRL in surprising numbers. It gives us pleasure again to report the calls of all those achieving the full 30- and 35w.p.m. certifications in this League program Over 46,000 different persons have now been certified! The practice tapes start at five words per minute, certifications on the monthly runs at ten w.p.m.  $71\frac{1}{2}\%$  of the 3,000 submitting copy last year "made it" at 10- and 15-w.p.m. With the impetus of Docket 15928 the number of copies aiming at the higher speeds is picking up! We invite anyone interested to copy a W1AW or W60WP monthly qualifying run. Send in and mark the 'perfect copy' for at least one full minute. There are endorsement stickers, for each progressive step above your 10-15-20-25- or 30w.p.m. initial certified speed. This month we want especially to commend those who have won certificates and endorsements at the 30- and 35-w.p.m. levels.

#### ARRL certified at 35 w.p.m.

K1DZG	WB2JWS*	K6GMA	W8CRM	KØWWL
K1GAX*	WB2MKD*	WB61WS*	W8CWS*	VEIYQ
W1MFJ	W2RF	WB6MGC*	WA8GYT*	VE2ZK*
WIWAJ	K3JEL*	WA6PMW*	K8VFR*	VE3CKU
K2BVS*	W3NWB*	W6QNJ	WN9LNS*	VE6BR*
K2BZX*	K3WWP*	W6VNQ	W9PQO	VE7AC*
WB2CFV*	WAIFNQ*	WA6WTX*	W9QQQ	VE7BAW*
W2CPE*	W4GYP*	W6YHT*	K9ZMS*	HB9XJ*
WB2DRB	K4SCL	W7DNL	WØDAK*	KZ5TD
K2EIU/5*	K4TKM*	W7GYF*	WØMBY	VP9CX
WB2GMN*	W6ECP*	K7TLD	WØVBE	

#### ARRL certified at 50 w.p.m.

K1FQT*	WA2VWI*	WA4SSB	K6KA	WA80HX
KISLJ*	K3BSY	K4TKM*	W6RT*	K8TDJ*
KIVMQ	W3EEK*	K4WOP*	K6TWE*	W8ZJY
W2CPE	K3ILC*	W4YAU*	W7AWH*	W9ETM*
WB2FNX	W3LBC*	W4YOH	WA7BDF	W91ZR*
K2HWI*	K3LCK	W5BUE	W7BKK	WA9MMT*
WB2HYA*	K3NJW*	WA5GHF*	W7QHE*	K9OHI*
WB2JGD*	W3NWB	WA5HNN	W7UXP/1	K9YNG
K2LBB/	W3PLK*	WA5HS*	K7ZPM*	WAGCXI*
W3NT*	K3RIW/3*	W A5IMU	K7ZUP*	KØJAU
WB2LZF*	WA4BRS*	WA5KAJ	WA8BQK*	KøZPZ/
WB2MKD*	W4DR	K6AVR*	K8CPQ*	W0EMA*
WB2NDS	WA4IWO*	K6CB	W8CXM	VE1AJT*
K2RQT	WA4MKG*	W6ECP	WA8HVR*	VE2BRD*
K2SNZ*	WA4NBT*	WA6HA1*	K8INA*	VE3DQB*
WA2TGL*	K4RNH*	WA6JSA*	WA8KUW*	VE3FOV*
WA2THY*	WA4SRS		WA8LKC*	

Joe S. Dickerson, Fort Allen, Ponce, Puerto Rico: Darrell Gagnon, Flagstaff, Arizona; John F. Imsand, Palo Alto, California.

On the Matter of Learning the Code All those who can presently copy but five to seven w.p.m. should listen regularly we think, not only to the slowest code speeds but also to practice definitely faster than their copying ability. We're inclined to believe that many who feel they aren't gaining speed are simply not practicing enough at speeds that initially are well over their heads. Learning code is in part a matter of getting practice in speeding up the mental ability to correlate what is heard with what is written down. Practice, and more practice is the surest road to code success. Use of one's code on the air is the happy way to get results at the same time we gain proficiency.

The same principle should require those who hope to pass a 16 w.p.m. test to be able to take down the 20 w.p.m. runs successfully. Those going for 20 w.p.m. should, we think, assure themselves of their ability to follow the 25 w.p.m. speeds. Only in this way can one be assured of the ability to surmount any slight nervousness when in the presence of the representatives of the FCC or DOT

#### **BRASS POUNDERS LEAGUE** Winners of BPL Certificate for June Traffic:

Call	Oria.	Recd	Rel.	Tiel.	Total
K6BPI	81	1979	1900	79	4039
W3CUL	571	1349	1156	173	2949
W7BA		1459	1350	105	2922
KUONK	103	1020	972	32	2217
WOLGG		1107	983	41	2141
W7DZX	19	844	762	45	1663
WOOH	96	557	540	17	1140
K5TEY		566	532	16	1112
KEEPT		517	365	152	1062
WIPEX	2001	424	346	42	1016
WA2RUE	204	511	443	28	1012
W9JOZ	30	173	+72	- 1	981
WA9CCP		468	419	ģ	929
K7TCY		143	368	69	886
R9IVG		105	359	8	786
WSEML	1.4	407	317	் 6	755
W4KIS		344	329	15	702
		216	350		702
W6VNQ				.9	669
WA4BMC		102	104	14	
KBYVN	8	329	309	21	667
K7TWD		311	241	70	631
W6R8Y	36	288	188	93	605
W4TUB	8	296	286	.7	597
WAØFKD		275	258	11	583
W3VR	64	256	241	- 6	567
K61WV	2	282	268	14	566
WB6BBO	53	278	230	3	564
W1BGD	25	243	202	78	548
WB6JUH	152	189	150	39	530
WA4RQR/9	123	200	195	3	521
Call	Orta.	Recd.	Rel.	Del.	Total
W6WPF		254	223	31	520
K9KZB		214	224	20	506
K2KQC		247	238	ĩĩ	503
W6GYH	iśi	าิธิโ	157	- 12	501
Late Reports:	101	.01	1.01	£.	3071
WANTR (May).	75	280	228	47	630
1. 11. 11 (MILY).	10	200	220	**	330

### More-Than-One-Operator Stations

W6YDK	634	545	87	7520
W6IAB785	1524	1200	414	3923
W4LEV36	864	807	57	1764
K6JCC/61287	0	Ò	O	1287

BPL for 100 or more originations-plus-deliveries W7APS 189 W2OE 128 WA8FIC 123 WB6GMM 118 WA8IMY 118 WA5INZ 116 WA9GJU 115 K3ZYP 114 W1TXL 112 W2EW 108 WA4LHK 104 W9NNZ 104 WA9EBT 103 K4SJH 102 Late Reports: WA9CCO (May WA9CCQ (May) 121 WA4PDS (May) 101

#### More-Than-One-Operator Stations W5QEG/5 201 KR6MH 112 W4NTR 114 KR6DI 271

WANTE 114

BPL medallions (see Aug. 1954, p. 64) have been awarded to the following amateurs since last month's listing: KZKQC K377P, WA4LCH, WA4NEV, WA4OAO, K5DLP, WA6DFT, K8TFE, W9YHZ, K9GSY,

The HPL is open to all amateurs in the United States Canada, and U.8 Possessions who report to their SCU a message total of 500 or a sum of origination and delivery points of 100 or more for any calendar month. All messages must be handled on amateur frequencies within 48 hours of receipt in standard AREL form. within 48 hours of receipt in standard ARRL form.

<sup>\*</sup> Endorsement sticker.

#### CODE PROFICIENCY PROGRAM

Twice each month special transmissions are made to enable you to qualify for the ARRL Code Proficiency Certificate. The next qualifying run from W1AW will be made Sept. 17 at 0130 GMT. Identical tests will be sent simultaneously by transmitters on c.w. listed frequencies. The next qualifying run from W6OWP only will be transmitted Sept. 3 at 0400 Greenwich Mean Time on 3590 and 7129 ke. CAUTION! Note that since the dates are given per Greenwich Mean Time, Code Proficiency Qualifying Runs in the United States and Canada actually fall on the evening previous to the date given. Example: In converting, 0130 GMT Sept. 17 becomes 2130 EDST Sept. 16.

Any person can apply. Neither ARRL membership nor an amateur license is required. Send copies of all qualifying runs to ARRL for grading, stating the call of the station you copied. If you qualify at one of the six speeds transmitted, 10 through 35 w.p.m., you will receive a certificate. If your initial qualification is for a speed below 35 w.p.m. you may try later for endorsement stickers.

Code practice is sent daily by WIAW at 0130 and 2330 GMT, simultaneously on all listed c.w. frequencies. At 0130 GMT Tuesday, Thursday and Saturday, speeds are 15 20 25 30 and 35 w.p.m.; on Monday, Wednesday, Friday and Sunday, speeds are 5 71/2 10 13 20 and 25 w.p.m. For practice purposes, the order of words in each line may be reversed during the 5 through 13 w.p.m. tests. At 2330 GMT daily, speeds are 10 13 and 15 w.p.m. The 0130 -0220 GMT runs are omitted four times each year, on designated nights when Frequency Measuring Tests are made in this period. To permit improving your fist by sending in step with W1AW and to allow checking strict accuracy of your copy on certain tapes note the GMT dates and texts to be sent in the 0130-0220 GMT practice on those dates:

Date Subject of Practice Text July QST.

July 8: It Seems to Us, p. 9

July 14; A Slow-Scan Vidicon Camera, p. 15

July 23: The Anatomy of Public Service Communications,

Date Subject of Practice Text from Understanding Amateur Radio, First Edition

July 27: Plate Efficiency, p. 32

July 29: Making Tubes Work, p. 33

#### WIAW SCHEDULES

#### Operating-Visiting Hours

Monday through Friday: 7 P.M.-1 A.M. EDST. Saturday: 7 P.M.-2.30 A.M. EDST. Sunday: 3 P.M .- 10:30 P.M. EDST.

The ARRI, Maxim Memorial Station welcomes visitors. The station address is 225 Main St., Newington, Conn., about 7 miles south of Hartford. A map showing local street detail will be sent on request. The station will be closed Sept. 6, in observance of Labor Day.

#### Operating Frequencies

RTTY: 3625 14,095

G.W.: 1805 3555 7080 14,100 50.7 145.6 Voice: 1820 3945 7255 14,280 50.7 145.6

Frequencies may vary slightly from round figures given, they are to assist in finding the WIAW signal, not for exact calibrating purposes.

#### Official Bulletins

Bulletins containing latest information on matters of general amateur interest are transmitted on the above frequencies according to the following schedule in GMT:

RTTY: 0115 GMT TTh.; 14,095 MWFSat. 0345 GMT Sun.TThFSat.; 14,095 W.

C.W.: Mon. through Sat., 0000; Tues. through Sun. 0400. Voice Mon. through Sat. 0100; Tues. through Sun. 0330.

Caution: Note that in the U.S. and Canada bulletin hours ually fall on the evening of the previous day by local time.

#### OPERATOR OF THE MONTH

Have you thought back over the past month and picked out your nomination for "operator of the month?" Considerations to bear in mind include a clean signal, good keying, careful enunciation, correct procedure, judgment and courtesy. The League's Operating Aid No. 11 lists further examples. Send your vote for "Operator of the Month" to the ARRL Communications Department, 225 Main St., Newington, Conn. 06111.

During July the following additional amateurs were nominated in recognition of their extra skills

and courtesies:

WIDGK W5BUK KIRYT WN5LFAW1VCE WB6ADY WB2GMU WA6UUS W8FX WB2OTT WN2SLI HZ3TYQ K2VNL KH6EPW WA4AVM VE3CYR. WA4CTT VE3DRF K4KCB CHS



#### A.R.R.L. ACTIVITIES CALENDAR

(Dates shown are in GMT)

Sept. 3: CP Qualifying Run — W6OWP

Sept. 9: Frequency Measuring Test

Sept. 11-12: V.H.F. QSO Party

Sept. 17: CP Qualifying Run — WIAW

Oct. 7: CP Qualifying Run — W6OWP

Oct. 9-10: Simulated Emergency Test

Oct. 16-18: CD Party (phone)

Oct. 16: CP Qualifying Run - W1AW

Oct. 23-25: CD Party (c.w.)

Nov. 5: CP Qualifying Run - W6OWP

Nov. 16: CP Qualifying Run -- WIAW

Nov. 13-15: Sweepstakes Contest (phone)

Nov. 20–22: Sweepstakes Contest (c.w.)

#### OTHER ACTIVITIES

The following lists date, name, sponsor, and page reference of QST issue in which more details appear.

Sept. 11-12: WAE phone, DARC (p. 83. last month).

Sept. 18-20: Eighth Pennsylvania OSO Party, Nittany, ARC (p. 112, this

Sept. 18-19, 25-26; Scandinavian Activity Contest, SSA (p. 102, this issue).

Sept. 20; W1EIA High Speed Code Test, C. W. A. (p. 57, this issue).

Sept. 25-26: W/VE Contest, Montreal

ARC (p. 101, this issue).

Oct. 2-3: WADM (p. 102, this issue).

Oct. 2-3: Massachusetts QSO Party, M.I.T. Radio Society (p. 132, this issue).

Oct. 2-3, 9-10: VK/ZL Oceania DX Contest, NZART and WIA (next month).

Oct 23-24, 30-31: VU2/4S7 Contest, ARSI and RSC (next month).

Oct. 30-31: New Hampshire QSO Party (next month).



## 🚳 DX CENTURY CLUB AWARDS 🥎



#### Honor Roll

The DXCC Honor Roll consists of the top ten numerical totals in the DXCC. Position in the Honor Roll is determined by the first number shown. The first number represents the participant's total countries less any credits given for deleted countries. The second number shown represents the total DXCC credits given, including deleted countries. Positions in cases of ties are determined by date and time of receipt. All totals shown represent submissions received through June 30, 1965.

W1FH,313/339	WIBIH312/336	KV4AA310/334	WOSYK308/326	PAØFX, 306/326
W4DQH313/337	W2ZX312/331	W2DEC310/326	W3RNQ308/326 W2FZY308/321	WA21ZS306/323
GX2CO313/334	W8KIA312/336	W1ME310/333	W2FZY308/321	W9GIL306/323
W2AGW 313/337	G3FKM312/329	OE1ER 310/332	W4PLL308/323	ON4DM 306/325
W3GHD313/337	W0DU 312/334	K2DCA310/327	DJ2BW308/325	VK3KB306/329
W1GKK313/338	W3GAU312/335	W5ABY310/327	K6EVR 308/325	W1MV305/322
4X4DK 313/331	W6AM312/337	WOBFB 310/328	IIAMU308/327	W6WWQ305/322
W8POQ313/330	W00VZ312/333	WOELA 310/333	K6ENX 308/325	DL3RK305/322
G2PL313/336	W4AIT312/335	5Z4AO310/328	W3JTC307/330	W2YTH305/323
W9RBI 313/338	G4CP311/335	VE7ZM 310/334	W2FXN307/321	W3NKM305/322
W2TOC313/332	G3AAM311/335	W4OPM310/325	W81RN307/325	K6EC305/317
W8BRA313/336	W8DMD 311/333	W4LYV 310/330	W4GXB307/328	W5KBU305/323
W8UAS313/334	W3LMA311/333	K2BZT309/326	G3FXB 307/325	W3CGS305/324
	W2SUC311/328	G8KS309/327	W3WGH 307/322	G3AAE305/325
W8JIN313/338	W250G311/340			K5BGB305/318
W6GUQ313/338	W2BOK 311/328	W4TM309/331	K2LWR307/320	
W7GUV313/336	K3UPG 311/335	W2ZGB309/325	K4AIM 307/321	W6BZE 305/325
W8F.WS313/337	DJ1BZ311/329	W0ODF309/326	W5OLG 307/328	W6EPZ305/326
PY2CK313/336	DL3LL311/327	W20KM309/327	W4MR307/327	K2GFQ304/325
W8HGW313/338	GE3AG311/335	W4VPD 309/326	DL6EN 307/322	W5ADŽ304/326
нв9Ј 313/337	W1CLX311/334	W2LAX 309/326	W2SSC307/323	G3YF 304/326
W4GD313/334	W5MMK 311/332	W2WZ309/332	W2HTI 307/322	W2HMJ304/324
W2LV 312/331	W9LNM311/334	K4LNM309/323	W0QGI307/323	K2OEA304/320
W2JT312/331	W8KML 311/332	W2UVE . 309/327	DL7BA 307/324	W9KOK304/328
W2BXA312/336	W8JBI 311/330	W2A YJ 309/328	W4OM 307/329	K4RID 304/318
W2LPE312/333	W4ML311/331	W9AMU309/326	W1HX307/327	W2PCJ 304/321
W8BF312/333	W3JNN 311/335	W2TP309/318	W1ZW306/327	W2SAW304/321
W3KT 312/336	LU6DJX311/335	W6CYV 309/327	W8NGO306/323	K2UVU304/317
W9HUZ312/332	WOA1W. 311/334	W3EGR 309/326	W2GUM306/328	W6OSU304/316
W8MPW 312/330	W5KC311/334	W0NTA 309/329	W8PUD306/323	W6KEV 304/325
WIJYH 312/335	W5CKY311/330	W2TVR 308/326	W0PGI306/321	W5OK 304/315
W6YY 312/332	W8LKH311/331	W8DAW 308/332	W7AC306/330	W4ZRZ304/310
W9NDA312/336	W6ERG311/336	W1HZ308/326	W7WVE306/323	W2DOD304/322
W9YFV 312/336	W6GPB 311/332	W7ENW 308/332	HB9MO306/323	K4TJL304/313
W7PHO312/330	W5AFX,311/336	W5UX308/323	W2NUT306/322	WOAJU304/318
W4OCW312/329	W7GBW 311,335		DL1IN306/322	W9WHM 304/320
CX2CO 313/334	W7PHO 312/330	Radiotelephone	W6AM 307/313	K4AIM304/318
W3RIS313/338	W4DOH 312/334	~ www.	IIAMU 307/326	OL3LL304/320
PY2CK313/336	W2ZX312/331	W2JT310/324	W4QCW306/319	G8KS304/318
W8HGW 313/335	5Z4ERR311/333	W9JJF 310/327	ON4DM306/325	W3KT303/322
W9RB1312/335	W6YY311/331	W3JNN310/331	G3FKM 306/320	K4TJL303/312
W8BF312/333	PY4TK 311/328	WOAIW 310/331	T12HP 305/327	W00VZ303/318
4X4DK312/330	W8KML310/331	W8POO309/322	G2PL305/325	W2HTI303/318
W8GZ312/335	W1FH310/331	W2BXA309/331	W9NDA304/324	W9WHM303/319
W. G. D	***************************************	**************************************		

#### New Members

From June 1, through June 30, 1965, DXCC Certificates and Endorsements based on contacts with 100-or-more countries have been issued by the ARRL Communications Department to the Amateurs listed below.

	issued by the ARRL Communications Department to the Amateurs listed below.								
	W6HOC 310 W2BQM 300 RB9US 198 OHØNC 192 OH5VF 164 DJ27J 161 HA5KFR 152 SP9DH 142	KH6FJL. 124 G3JYP 113 WB2CKO 112 K2QDY 111 K3LJP 111 WB2CDZ 110 K9KKU 110	WA4QBX 107 CN8FW 107 FA2DT 107 W5LJY 106 W5ZWX 106 KZ5KY 105 W1ODI 103	W3KUN102 VE3DBO 102 K60ZL/KP4 102 Z55BA102 K7PFU101 W7QB101 PA9BZH101	5B4JF101 K1CEC100 WA2LGX100 K3AHN100 WA4RAK100 W5AKI100 WA6NON100	W6QXP. 100 K7KBN 100 WA8EZW 100 WA9ATB 100 VE7BEA 100 HM1AP 100 SP8ARY 100 ZS6BL 100			
			Radiote	elephone					
	OHONC186 K6KII153 DJ2ZJ147	KH6FJL122 Z55TC113 HB9U8112	WB6AJH108 K8RDE105	8VØWF105 W8FPM104	5A2TR104 W1BPY103 WA6WWG102	XEINI110 WIFDL100			
			Endors	ements					
	W3EPV321 W6PVQ. 320 W6PVQ. 304 W9JUV. 302 W1BGW. 300 W4HBR. 300 G3HCT. 300 G3HCT. 300 G3HCS. 283 W4RLS. 280 W7CSW. 274	LASY E. 241 DJ38B 229 W9LJU 233 K11GO 231 W1YYM 230 W9CZF 230 K01KL 230 V5AGG 230 W5AGG 230 W5AGL 229 W4VMS 222 WA5CHL 220 K8VIIR 217 OH51IQ 213 K4RZR 210 W9QON 210 WA2NWW 209 K4CLT 204 K9JJR 203 G4FN 203	7.82CV 202 WØWRO 201 VE3DDR 201 K.418V 200 OK1MP 200 OK1MP 200 WØNGF 199 V64YFQ 195 W1BPY 191 W2FT.D 190 K2YMD 190 K2YMD 190 WA6GFF 190 WA6GFF 190 TN8AF 187 K87BY 180 BM7EH 180	W9OW 179 ZL1QW 173 ZL3NS 72 W1QQV 171 UC2AW 170 W2AAU 167 K2LBH 164 V23EUU 164 W7TDK 162 W2CUF 160 W6GSV 160 W6GSV 160 W6RGG 160 W8LZV 160 W4VWW 152 K5GOT 151 W7NNF 150 VE3AVV 150	11TM	WB2AYU 131 K7CAD 131 WA2HJF 130 W2TKG 130 W2TKG 130 W2TKG 130 WA2KKO 130 WA8GUN 130 WANDU 128 DL4G8 127 W3GQF 124 SAI5ARQ 121 K41.RX 120 W86CFO 20 W86FS 120 U9FRS 120 U14.68T 13 K4GSX 110 W4RZN 110 K9DWG 110			
Radiotelephone									
	W2FXN 310 WA2IZ8 290 W1HX 23 W4HIS 271 IUIA 271 (38HDA 260 W4PJG 250 F3DJ 250 LA5YE 241 W4HUE 233 EAIGH 232	W4HKJ 222 W4ESP 221 EA4GZ 221 W2CZF 220 WH2PSW 220 WKEVZ 220 WKQVZ 220 WYQPK 213 K8VUR 211 W6USG 203 W3BSC 201	W4NI 201 W9QUU 200 W9TKD 194 VE3MR 191 W2IWC 190 K2YLM 190 D15AO 190 W4VMS 183 VE3RE 180 F7KE 177	FY3AHJ 175 K4CAH 171 W2MM 170 K9JJR 170 VE3EUU 164 K8VDV 163 W2FXA 160 K8AJK 155 SGIDY 154 W9QQN 152	K5GOT 151 W6TGB 150 W91T 150 W1FJJ 149 W2EVV 148 K8AXG 145 K4CLT 143 K3HHY 141 K9JJS 141	W1BAB 139 K4FA 134 W6ABA 133 W5LGG 130 K8GOP 130 IVT 130 W0PNQ 125 W4UAF/KH6 W2RIR 110 WASKBK 110			

#### ATLANTIC DIVISION

DELAWARE—SCM, Roy A, Belair, W3IYE—SEC: K3NYG, PAM: W3CFA, V.H.F. PAM: K3CBU, RM: W3EEB, DEPN meets Sat. on 3905 kc, at 1800 local time. DSMN meets Tuc. on 50.4 Mc. at 2100 local time. Dover 6 and 2 meets Wed. on 50.4 Mc. at 2000 local time. Kent County Emergency Net meets Sun. on 3905 kc, at 1300 local time, Renewals: K3YZF as ORS; K3-GKF as OBS, W3HKS was in Nicaragua for the month of June, W3TGF is back in Delaware after living in near-by Pennsylvania, Traffic: (June) W3EEB 135, K3-YZF 81, K3YHR/3 14, W3IYE 7. (May) WA3CDV 4.

MARYLAND-DISTRICT OF COLUMBIA—SCM, Bruce Boyd, W3QA—SEC: W3CVE, RMs: K3JYZ, W3-QCW, W3ZNW, PAMs: W3JZY, K3LFD.

Net	Kc.	Time	Days	Sess.	OTC	Are.
MDD	3643	0000Z	Daily	30	205	6.5
MEPN	3820	2200Z	M-W-F	23	24	1
MEPN	3820	1700Z	8-8			
MDDS	28200	01 <b>3</b> 0Z	Daily			
MSTN	50150	0100Z	Daily	30	40	1.3

Congratulations on two new Extra First tickets, K3-GUR and W3QCW. New gear and improvements: K3-IPX/3 has a new Swan 240; K3LLR has a new trap vertical for 40-10; K3GZK is working 400 miles with his 100-milliwatt rig on 80; W3MCG has four new 80-meter sloping dipoles to snare DX and gave his emergency generator a good workout on Field Day; W3EOV cut down a tree to improve his antenna performance; K3LFD is putting up a 40-ft, tower to hold a new 80-meter dipole; WA3BAE has new HX-20 and HR-20 for s.s.b. and c.w. giving good results on his vertical; W3MSR has separate five-element beams on 20 and 15 and a Justin 40-meter rig in his car. Traveling near and far: K3VCG was mobile VE3 in July; K3ZYP had a

• All operating amateurs are invited to report to the SCM on the first of each month, covering station activities for the preceding month. Radio Club news is also desired by SCMs for inclusion in these columns. The addresses of all SCMs will be found on page 6.

week-end in New York and visited K2US; W3AKB and W3BWT vacationed in Florida and watched a couple of "birds" go up: W3AKD/VE8 sent his traffic report via W9NZZ from Capie Christian, N.W.T.; W3HQE spent three weeks on the job in Spain; K3OAE, home again with a new antenna, is working NCS Fri. on MDD this summer; W3ECP reports that ex-K3NHC has been transferred to Washington, W3PQ regrets having to move from his present FB QTH. Best wishes to W3-CDQ on her retirement this month after 45 years at the NBS, K3ZSX worked 2 new states in the V.H.F. QSO Party, W3JZY worked some new states and counties on 6 meters, K3NCM helped the Frederick ARC make a "zo" of Fieled Day, W43CNY wishes her OM (K3ZSX) would give her a turn on MSTN, W3WTW is trying to find time to get emergency facilities organized in Montgomery County, W43AZI learned to run a bug on Field Day and improved his code speed, Yes, Mike, there will be a Maryland QSO Party this year. Traffic: (June) K3ZYP 171, W34KD/VE8 81, W3PQ 77, K3GZK 55, W3QCW 46, W3LBC 36, W3EOV 32, K3LFD 31, K3IPX/328, K3LLR 22, W3MCG 19, K3ZSX 18, W3ECP 17, K3VCG 7, K3OAE 6, K3QDD 5, WA3BAE 2, WA3-CXY 1, W3WTW 1, (May) W3MCG 16, K3ZSX 16, WA3CXY 5.

WA3CXY 5.

SOUTHERN NEW JERSEY—SCM, Herbert C. Brooks, K2BG—SEC: K2ARY. PAM: W2ZI. RM: WA2BLV. The following clubs reported their Field Day activities: Burlington Amateur Radio Society, Gloucester County ARC. Medford Wireless Assn., Southern Counties AR Assn., South Jersey Radio Assn., and W2JVG/2 operating at Florence. DVRA secretary K2-PGB reports the club operated FD near Hopewell. In its recent Novice course 12 received licenses. The club net is on 146.7 at 1 p.m. local time Sun. Trenton's mobile and calling frequency is 145.47 Mc. W2AQM is instructor Fri, nights at the Hardingville Radio Club, N.J. Phone & Traffic Net totals for June: 30 sessions, QNI 527 and traffic 140. No report was received on NJN activities. The SJRA operated Field Day at the Burlington County c.d. site in Marlton. The SJRA is making plans for its 50th anniversary, which will be held during 1966. Club papers are a fine source of information for your SCM. Put him on your mailing list. All appointees are required to report their activities to keep their appointment in effect. Cluck the date on your certificate. A more active AREC is needed in this section. At present an Emergency Coordinator is needed in Canden, Cumberland and Mercer Counties. The Burlington County Radio Club meets the 2nd Mon. in Moorestown, W2-ZVW, Beverly, is the club's president. Traffic: (June) W2RG 112, WA2KIP 76, W2ZI 34, W2GIW 17, W2EEI 4, (May) WA2KIP 100.

WESTERN NEW YORK—SCM, Charles T. Hansen, K2HUK—SEC: W2ZRC, PAM: W2PVI. RMs: W2RUF, W2EZB and W2FEB, NYS C.W. meets on 3670 kc, at 1900, ESS on 3590 kc, at 1800, NYSPTEN on 3925 kc, at 2200 GMT, NYS C.D. on 3510.5 kc, and 3993 (s.s.b.) at 0900 Sun, and 3510.5 kc, at 1930 Wed., TCPN 2nd Call Area on 3970 kc, at 1045 and 2345 GMT, NYS County Net on 3510 kc, Sun, at 1000 and 3670 kc, at 1700 Sat, Congratulations to BPLers R2KQC and W2OE. The Penn-York Hamfest was well attended in Big Flats, NY. W2YIY-K2CPI, EC for Steuben County, assisted by K2UMY, K2EBD, WB2GVF and K2IUT, has plans for a 6-meter f.m. repeater in his area, with a link into Buffalo and Syracuse at a later date. The wide-band 6- and 2-meter nets are growing by leaps and bounds in both New York State and the coast down to Virginia. Five repeaters are in operation in our section alone. Listen on 146.94 and 52.525 Mc, WB2MAC received section net CP for NYSPTEN, K2KBK has been

appointed OO. WB2GAL and WA2TUI were endorsed as OPSs. W2PZI, K2LGJ, K2KTK, W2GOR and W2-BLP participated in the May FMT. Plan now for the Sept. 9 FMT. check Operating News this issue. W2QQ Sept. 9 FMT, check Operating News this issue. W2QQ reports he's back on his feet and operating again. He has a license dated 11/9/15 #7680 call sign "8PU." Can you top this? WB2EDU has an SR-500. WB2NZA has a new NCL-2000. W2EMW reports 135 DX QSOs in May with 90 watts including 30 Asians such as CR9AH, HZ5. UJS, HM5, etc. K2HUK finally is buck in business with a KWM-1 and a new tower and beam. Alany of you make the mistake of notifying the SCM when you will be regarded or mobile while vegetion, but it is the ECC. make the inistake of notifying the SCM when you will be portable or mobile while vacation, but it is the FCC that should be notified. Send your cards to FCC, Post Office Bldg., Buffalo, N.Y. 14203, GRAMS set up a communications system organized by K2IAQ for a sports car rally. Other participants included W2HAI, K2MDS, W2CIV and W2CWB. Navigators of the cars were students of the New York State School for The Blind. students of the New York State School for The Blind. K2IAQ reports that seeing the thrill the kids get out of the event makes it well worth the Sun. afternoon devoted to Public Service. Traffic: K2KQC 503, W2OE 364. WA2UFI 244, W2RUF 232, W2GYH 222, W2HYM 97, W2LYQ 95, WB2GAL 84, WA2TUI 72, WB2FPG 58, WB2HLV 53, K2JBX 51, WA2HHP 49, K2AYQ 40, K2-0FV 39, W2FEB 38, K2KTK 32, WB2NZA 31, W2RQF 28, W2FCG 28, K2MQN 23, WA2FOJ 22, K2IMI 20, W2MTA 17, W2PNW 14, K2MIP 13, WA2RLV 13, K2-BWK 10, K2DNN 9, K2HOH 9, WB2NNA 6, WB2ERK 5, K2RYH 4, W2ANE 3, WB2EDU 2, WA2GLA 1.

WESTERN PENNSYLVANIA—SCM, John F. Wojtkiewicz, W3GJY—Asst. SCM: Robert E. Gawryla, W3-NEM, SEC: K3ZAIH, PAMs: W3TOC, K3YPI (v.h.f.), RMs: W3KUN, W3MFB, W3UHN, K3OOU, Traffic nefs: WPA, 3585 kc. 0000 GMT Mon, through Sun, Well, tall operating activity is on the way. Are you ready? This year's W3PIE Gabfest will be held Sept. 18, WN3—DHH is a new licensee in the Uniontown area. K3AUE enters Pitt this tall. At Connellsville K3PLW runs for school director and K3BTF city council, W3QCP and his XYL have a new "harmonic," K3AML, W3UTT and W3HSY lost antennas in a major windstorm, K3—JCC, in Germany, now signs DL4DN and AT3IE, W3TVW still is convalescing after his accident, Everyone wishes Bert a very speedy recovery. A new Novice JCC, in Germany, now signs D14DN and ATALE. W3TTW still is convalescing after his accident. Everyone wishes Bert a very speedy recovery. A new Novice at MARS is WN3DUF. Former W3RXT is now W3ATS again. Thanks to the following contributors to the W3NUG Memorial Award Fund: W3TOC. W3KWL, W3KWN, W3KWN and the membership of the Etna Radio Club, \$33 has been accumulated to date. The Fort Venango Mike & Key Club took part in the Oil-City 4th of July celebration. W3KQD received his latelass radiotelephone license. The Altoona Radio Club plans to build a new club house. Section stations should turn out en masse in support of the Pennsylvania Q8O Party sponsored by the Nittany ARC Sept. 18. If you don't win an award, you still will have fun. W3AUD is active with RTTY. K3GEO and K3FFJ do fine jobs as Oles, K3CFA is rebuilding an old S-38. K3KAP worked W8CUL on 144 Mc. K3WWP works for awards. W3UQG tries out a new tower and beam. New hams up Eric way are WA3DJT and WA3DLS, former Not ce. W3-SMV did a lot of rebuilding during the summer months. W3UHM and the Friendly Amateur Radio Transmitting Society poured out contacts during the past Field Day. W3IHN and the Friendly Amateur Radio Transmitting Society poured out contacts during the past Field Day, W3GJY is now DXCC 302/296. The Keystone Slow Speed Traffic Net will reactivate Oct. 1 on 3585 kc, at 2330 GMT, If you want traffic-handling know-how, this is the net to start in. Endorsements: W3OEO as ORS, New appointments: WN3DCN as OES, Watch the expiration date on your license. Traffic: (June) W3KUN 77, W3LOS 39, W3UHN 15, K3SMB 10, W3GJY 8, W3-KQD 7, W3OEO 7, K3EDO 5, K3ZMH 5, WA3BNO 4, W3YA 4, W3JHG 2, (May) W3NEM 285, W3MFB 195, W3KUN 134, K3ZMH 14, W3YA 10, K3OOU 5.

#### CENTRAL DIVISION

ILLINOIS—SCM, Edmond A. Metzger, W9PRN—Asst, SCM, George Nesbed, W9LQF, SEC: W9RYU, RM: WA9DXA, PAMs: W9VWJ, WA9CCP and WA9-KLB, Cook County EC: W9HPG.

				June Tfc.
Net	Freq.	Time		Mar.
IEN	3940	1400Z Sun.		W9VWJ
ILN	3515	0100Z Daily		WX3DXY
NCPN	3915	1300Z MonSat.	386	W9VWJ
NCPN	3915	1800Z MonSat.		WA9CCP
ILL PON	3925	2200Z MonSat.	131	ZYW9Z

W9NWK reports that the 75-Meter Interstate Single Sideband Net's traffic for the month was 254 messages. The final reports on Field Day activities have been received and from all indications most of the clubs have scored considerably better than previous years, W9WYB, W9EEP, W9GFF, W9ING, W9JUV, W9NPC,

#### EIGHTH PENNSYLVANIA **QSO PARTY**

Sept. 18-20, 1965

The Eighth Annual Pennsylvania QSO Party, sponsored by the Nittany Amateur Radio Club, offers all out of state stations an opportunity to earn credits for the Pennsylvania Counties Award, Keystone Award, USA-CA Award, and

Rules: (1) Time: The contest begins at 2300 Rules: (1) Time: The contest begins at 2300 GMT Saturday Sept. 18 and ends at 0400 GMT Monday, Sept. 20. (2) Suggested Frequencies: 375 3875 7075 7275 14075 14275 21075 21325. Look for portable stations from the rare counties. (3) Each station may be worked once on each band and mode. (4) General call: CQ PA and Pennsylvania stations sign de PA. (5) Explants: Pennsylvania stations end GSC purples. change: Pennsylvania stations send QSO number. (RS(T), and ARRL Section or country. (6) Awards: Certificates will be awarded to the first place stations in each ARRL Section and country with second and third place certificates where justified. (7) Scoring: Pennsylvania stations 3 points per out of State QSO, I point per Pennsylvania QSO multiplied by the number of ARRL sections and other countries. Out of state sta-tions, I point per QSO multiplied by the number of Pennsylvania counties (8) Entry: A copy of the log, showing QSO number, station, date, time band, mode and station worked should be sub-mitted to the Nittany Amateur Radio Club, P. O. Box 60, State College, Pennsylvania, 16801. En-tries must be postmarked no later than October 18, 1965.

K9RAS, W9REC, K9QLC, W9PNE and W9HPG participated in the League's latest Frequency Measuring Test. A new Novice heard was WN9QQS, WN9MQU is back operating after a two-week stim in the hospital, WA9PCB is the call of the new Worth Township Amateur Radio Club's station, WN9OBT has passed the General Class exam. W9RSV, WA9AHZ K9FZB, WA9MED and W9YVP are building an f.m. 2-meter repeater station for the southwest side of Chicago. The Ninth Regional Net had a traffic count of 406 for the month, W9AZP and W9HJM were appointed Official Experimental Station, W9UBI is working on his Ph.D. in Physics at the University of Michigan and operating phone on club station K8TIG, Members of the Northwest ARC supplied communications for the Evanston Council Boy Scouts during its Annual Camporee at Illinois Beach State Park, W9VBV has a new Hallicratters SX-117, W9WYB has worked his 302nd country on his DXCC venture, WN9PQO is a new call in the Rockford area, W49GUM is working c.w. harder these days with a homebrew electronic keyer, WN9PDN, a hicrasee of two months, is working in DX with an EICO 720 and a Drake R-4, New officers of the Chicago Suburban Radio Association are WA9EXZ, WA9JLQ and Bruce McIntyre, K9RCT is spending his summer vacation near Moose Lake, Minn, WA9GCM has built a new Heath SB-400. The July issue of Q8T lists W49CNL as a BPL recipient; it should have read WA9CNV, WA9CCP, K9KZB and WA9EJBT are BPL certificate recipients for June traffic, Traffic; (June) WA9CCP 929, K9KZB 506, WA9CNV 343, W9EVI 309, WA9EBT 224, WA9GUM 164, K9BTE 50, K9WMP 49, K9BQQ 29, W9DQQ 27, W9XV 26, W9FN 20, W9SKR 20, W9HOT 16, WA9AJF 14, W9HOY 10, K9CYZ 8, W9LNQ 8, WA9FH 4, WA9KKA 4, K9HSK 2, K9RAS 2, K9TVA 2, WA9KLB 1, K9ZPZ 1, (May) WA9CCQ 151, K9WWFT.

INDIANA—SCM, Ernest I. Nichols, W9YYX—Asst. SCM: Donald Holt, W9FWH, SEC: K9WET,

Net	Frea.	Time	June Tfc.	Mgr.
IFN	391Ô	1330Z daily, 2300 M-F	307	K9IVG
ISN	3910	0000Z daily, 2130 M-Sat	. 573	K9CRS
OIN	3656	0000Z daily	121	WA9BWY
ŘEN	3656	1300Z Sun.	69	WA9IZR

K9GLL, PAM of Hoosier v.h.f. nets reports June traffic of 56, W9QLW, RM of 9RN, reports 100% representation by Indiana in June. New appointments: K9TKE as EC for Warrick Co., W9HRB and K9VHY 88 ORSS, WARQR/9 as OPS, BPL winners: W9JOZ, K9IVG, WARQR/9 and W9NZZ, QIN Honor Roll: K9HYV, K9-VHY, WA9FDQ and W9HRB. New officers of the (Continued on page 118)

 $B_{\rm industrial}^{\rm ECAUSE}$  The HRO-500 solid state receiver is in such demand by government and industrial organizations as well as by critical amateurs, we have recently published a reliability prediction for the HRO.

The overall index of equipment reliability is its predicted MTBF — Mean Time Before Failure. There are a number of Mil-approved MTBF prediction techniques, and one of the most conservative is the U.S. Navy Buships method which utilizes failure rate data per NAVSHIPS 93820. This prediction is based upon circuit complexity, the total number of circuit elements in the equipment, and the degree of electrical or thermal stress on each element — down to the last resistor and capacitor.

The Buships-approved technique was used for the HRO-500 MTBF calculation, and it should be noted, incidentally, that an MTBF (per NAVSHIPS 93820) in the area of 1000 hours is very common for highly sophisticated, fully Mil-Spec receivers.

Obviously, with all this build-up, the HRO-500 MTBF is good. In fact, its MTBF is 3820 hours! This is, of course, a remarkable number for a receiver with the degree of performance which the HRO-500 provides its owner. It results from intelligent circuit design to do the job properly without needless and over-critical circuitry, and from the unbeatable advantages of total transistorization—so little internal heat generation that the prime source of BTU's is the pilot lamp string . . . miniscule current flow through components since the 38 transistors and 20 diodes in the HRO pull a grand total of only 200 ma. from a 12 V.D.C. source . . . total absence of 'high voltage'' . . . and the far longer life of transistors as compared with vacuum tubes.


The solid state design of the HRO-500 offers other benefits besides high reliability. For example, there is no gradual performance deterioration resulting from vacuum tube aging or long-term changes in emission. Along the same lines, stability is greater from the very instant of turn-on because the long-term drift characteristic of tube-type oscillators (resulting from expansion of tube element structures with heat) is eliminated. You'll also get a kick out of the fact that the HRO-500 starts playing as soon as the switch is thrown — no warm-up time!

When you spend \$1295 for an HRO-500 you get a couple of extras. One is a sterling silver miniature of the famous HRO dial which is provided as an owner's lapel insignia to every amateur who registers his HRO-500 with us. The other is reliability . . . proven not just by a high MTBF, but by over 50 years of manufacturing experience and an unchallenged reputation for building gear that lasts (and as our Service Manager sighs when confronted with a 1933 AGS in for a check-up . . . "and lasts, and lasts, and lasts . . .").

MIKE FERBER, WIGKX



National Radio Company, Inc. \_\_\_



# Fixed or Mobile ... the most advanced

• Heath SB-Series LMO (Linear Master Oscillator) On 6 Meters—Provides Tuning Linearity And Stability Never Before Found On Six • Full SSB-CW Transceive Operation • 180 Watts PEP SSB—150 Watts CW • Switch Select Upper/Lower Sideband/CW • Mode Switching For Crystal Control Of Transmitter With Variable Tuning On Receiver • Separate Offset CW Carrier Crystal For Clear CW Note • ALC & ANL


• Kit SB-110 23 lbs.....\$320.00

SB-110 SPECIFICATIONS-RECEIVER SECTION: Sensitivity: 0.1 uv for 10 db signal plus noise-to-noise ratio. Selectivity: 2,1 kc @ 6 db down, 5 kc max. @ 60 db down. Image rejection: 50 db or better. IF rejection: 50 db or better. Audio output impedance: Speaker, 8 ohms; Headphones, 600 ohms or higher. AGC characteristics: Audio output level varies less than 12 db for 50 db change of input signal level (0.5 uv to 150 uv). TRANSMITTER SECTION: DC power input: SSB, 180 watts PEP; CW, 150 watts. RF power output: SSB, 100 watts PEP; CW, 90 watts (50 ohm non-reactive load). Output impedance: 50 ohm nominal with not more than 2:1 SWR. Carrier suppression: 55 db down from rated output. Unwanted sideband suppression: 55 db down from rated output at 1000 cps & higher. Distortion products: 30 db down from rated PEP output. Hum & noise: 40 db or better below rated carrier. GENERAL: Frequency coverage: 49.5-54.0 mc in 500 kc segments (50.0-52.0 mc with crystals supplied). Frequency selection: Built-in LMO or crystal control. Frequency stability: Less than 100 cps drift per hour after 20 minutes warmup under normal ambient conditions. Less than 100 cps drift for ±10% supply voltage variations. Dial accuracy: Electrical, within 400 cps on all band segments, after calibration at nearest 100 kc point, Visual, within 200 cps. Dial backlash: No more than 50 cps. Calibration: Every 100 kc. Power requirements: High voltage, +700 v. DC @ 250 ma with 1% max. ripple. Low voltage, +250 v. DC @ 100 ma with .05% max. ripple. Bias voltage, -115 v DC @ 10 ma with .5% max. ripple. Filament voltage, 12.6 v. AC/DC @ 4 355 amps.

Write for complete SB-110 specifications and schematic.



• Sectionalized circuit board layout • Modernized assembly manual techniques • Solid mechanical construction



## FIXED-STATION POWER SUPPLY HP-23....\$39.95

• Excellent dynamic regulation • Long-life silicon rectifiers • Provision for remote switching • Only 9" L x 434" W x 834" H



## VHF transceiver in Amateur Radio

• Heath SB-Series LMO (Linear Master Oscillator) In A Mobile Rig—Provides Stability, Bandspread, And Ability to QSY Never Before Found In A Mobile Rig, Never Before On Six • Plug-In Mobile Installation—All Power & RF Connections Made By Means Of A Plug-In Mounting Bracket—Quick Change To And From Mobile Operation • Built-In 100 kc Crystal Calibrator • PTT & VOX—VOX Operated CW With Built-In Sidetone • Stable Crystal Filter SSB Generator

• Kit SB-110 23 lbs.....\$320.0



#### PLUG-IN MOBILE MOUNTING BRACKET SBA-100-1...\$14.95

- Permits easy installation of SB-110 on transmission hump or under dash
- Allows direct plug-in of entire SB-110



## MOBILE POWER SUPPLY HP-13...\$59.95

 Permits mobile operation of SB-110 • All solid-state circuitry • Circuit breaker protected-remotely controlled • 12 v. negative ground only



# FREE CATALOG!

Describes these and over 250 other Heathkits. Save up to 50% by building them yourself. Use coupon and send for your FREE copy!

In Canada:	PANY, Dept 9-9, Benton Harbor, Michigan 49023 Daystrom, Ltd., Cooksville, Ontario is \$, plus shipping.	
	nd free Heathkit Catalog.	
Name		
	(Please Print)	
Address		
Cīty	StateZip	
	Prices & specifications subject to change without notice.	AM-157

...and now from Amperex for all your intermittent, short-talk Mobile Communications Designs A JOB-RATED TUBE AT A JOB-RATED PRICE



It's the new Amperex 8637, a long-life, radiation-cooled, beampower twin-tetrode. It's the world's first JOB-RATED tube for 60 watt intermittent brief-talk, mobile transmitter service. (It delivers 72 watts from less than 3 watts drive power under PTTS\* conditions.) Its quality is strictly in keeping with Amperex standards of excellence and yet it is only a fraction of the size of conventional tubes and costs only one-third the price.

It can be used as an RF power amplifier, oscillator and frequency-multiplier in communications equipment up to 175 Mc.

In other words, the new 8637 is just plain unbeatable for the economical and compact design of high-quality, push-to-talk gear for delivery trucks, emergency repair vehicles, taxicabs, marine, fire, police and avionics.

For complete data, write: Amperex Electronic Corporation, Tube Division, Hicksville, Long Island, New York 11802.

ALL THIS—and AMPEREX QUALITY, TOO (One 8637 Push-Pull)
Frequency
DC Plate Voltage 600 volts
DC Grid #2 Voltage 200 volts
Grid #1 Voltage75 volts
DC Plate Current 210 ma
DC Grid #1 Current 3 ma
Drive Power 3 watts
Plate Input Power 126 watts
Useful Power Output
*PURH-TO-TALK SERVICE, MAX. DUTY CYCLE 1 MIN. ON. 4 MINS. OFF



(Continued from page 112)
Greenwood ARC: K9VXV, pres.; WA9CQR vicepres.; WA9HLW, seey.-freas. Wedding bells rang for K9ULW and K9INF. W9FJR and WA9IZR were given RFN certificates by the Weather Bureau. WA4RQR/9 and K9IVG have new R-4 receivers. W9HRB is CAN representative for 9RN on Tue, and Fri. WN9PYX became the first YL amateur in Jay Co. WA9KWH and W9VJX have new HW-12 mobiles. WA9CYG uses a Ranger and is active on the nets. As president of the Ranger and is active on the nets. As president of the Indiana School for the Blind Radio Club he reports consistent progress and a fine station, W9JPX, there. The club will be glad to answer questions to help other blind groups form successful clubs. Address the club at 7725 N. College Ave., Indianapolis, Ind. 46240. Amateur 7725 N. College Avc., Indianapolis, Ind. 48240. Amateur radio exists because of the service it renders. Traffic: (June) W9JOZ 981, K9TVG 786, WA4RQR/9 521, W9HRB 327, W9QLW 199. WA9BWY 170, W9NZZ 168. WA9FDQ 138, K9DHN 129, K9HYV 121, WA91ZR 87. W9YYX 79, W9ZYK 68, K9CRS 55, WA9BRD 52, W9FZW 49, W9-RUQ 45, WA9CYG 42, K9GLL 41, K9YFG 36, K9ZLB 32, K9RWQ 26, W9RTH 25, W9SDOK 19, K9UEO 17, W9FWH 15, W9CC 11, WA9BG1 10, W9BDP 9, K9UWJ 9, K9ILK 8, WA9AXF 6, K9BSL 6, W9DGA 5, WA9CFW 4, K9KTL 3, W9SWM 2, WA9-JWL 1, (May) WA9BWT 30, W9BZI 21, W9JSV 4.

WISCONSIN—SCM, Kenneth A. Ebneter, K9GSC—SEC: K9ZPP, PAMs: K9IMR, W9NRP, K9HJS and WA9EZT, RM: Looking for one, New appointments; W9MIWQ as ORS, Welcome back, Wid. Renewed appointments: W9NLJ and W9APB as ORSs, W9NRP as OPS, W9FBC as OES, K9GSC and W9KRP as OOS, W9VHA and W9LQC as ECs, At this time less than half our counties have ECs, If you think you can fill this post, please drop a line to the SCM, Net certificates were sent to WAOJKT for WSBN; K9ZMU and WA9CEQ for WIN; K9YTS, K9LJM, WA9DXG, WA9NJT and WA9CIY for SWRN, Net reports:

Net	Frea.	Time	SPAR.	QNIQTO	Mgr.
BEN AM	3985 kc.	1800Z M - Sat.	24	180 39	W9NRP
BEN N	3985 kc.	1700Z Daily	30	496 162	K9HJS
WSBN	3985 kc.	2215Z Daily	30	982 328	K9IMR
WIN	35 <b>3</b> 5 kc.	2345Z Daily	29	18 <b>2</b> 46	W9KQB
SWRN	50,4 Mc.	0200Z M-Sat.	22	249 6	WA9EZT

Racine mobiles are operating on 29.6-Mc, f.m. W9QJE has completed his 3500 mobile QSO and received several awards including DXCC, WAC, WAS and first MCA (Mobile Century Award) in the U.S.A. 9RN is in bad need of more Wisconsin representation. If you can help you will be welcome on 3600 &c, at 2330Z, WA9GJU made the BPL in June. Traffic: (June) WA9GJU 426, WeDYG 253, K9IMIR 240, W9CBE 69, K9HJS 68, W9-NRP 63, W9KQB 56, W9YT 48, W9HWQ 46, WA9LWJ 41, W9IBM 32, WA9FAB 25, K9GSC 25, K9UTQ 22, K9DBR 14, W9AYK 12, W9HPC 11, K9WIE 10, W9RTP 54, WA9HRG 2, W9OTTL 1, (May) W9NRP 54, W9CBE 41, W9HHX 21, WA9EDZ 15, K9ERD 12, K9ZMU 3,

#### DAKOTA DIVISION

MINNESOTA—SCM. Herman R. Kopischke, Jr., WOTCK—SEC: WAØBZG. RMs: WØISJ. WAØJDG. PAMs: KØFLT, KØVPJ, WØHEN, WAØCQG. MSPN meets M.-Sat. on 3820 kc, at 1895Z and 2400Z. Sun. and Holidays at 1500Z. MSSB meets M.-F on 3805 kc, at 1730Z and on 3812 kc, at 0045Z. MSN meets daily on 3595 kc, at 0030Z. MJN (slow speed c.w.) meets on 3595 kc, at 0030Z. MJN (slow speed c.w.) meets on 3595 kc, at 0030Z. MJN (slow speed c.w.) meets on 3595 kc, at 0010Z. MSTN meets S-F at 0430Z and Sat. at 0200Z cach Tue. During DST all nets meet one hour earlier by GMT. Same local time. Appointments renewed: WAØBZG as SEC: WØZOB as OBS; WØGCR. KØ-LWK. KØVPJ and WAØBZG as OPSs. Congrats to KOUXQ, who received his bachelor's degree in Electrical Engineering at UOM. Ron will start for his Masters in Sept. It appears that the St. Paul Radio Club had a typical Field Day. The tent blew down, a hole was ripped in it and someone typed over the operating table full of equipment. The equipment came through without damage! WAØFCJ says his new HR-10 is working fine. Eighteen amateurs and their bamilies enjoyed the Winona Radio Club Pienic. KØIGY joined Navy MARS. Jim has a new vertical for 40 through 10. WAØDKP tested his improved mobile antenna system while mobiling to Michigan. Chris averaged a 1 part per million error in the Feb. FMT. His largest error was 1 cycle! WOLUX attended the World's Fair. WOZSA has a new beam and is working on a kw. final, WØUWG worked 65 countries on s.s.b. last winter. KØYOF is vacationing in Canada. OES WAØIDB worked Teass. La. Ma.. Arizona and a mobile in Wyo. on 8-meter f.m. in June, Winona Co. AREC has 5 members active on its 6-meter net. Traffic: WAØJKT 129, KØZZR 108. WØISJ 82, WAØEPX 80, WØSYD 74, WØSYD/Ø 69.

WAOIAW 66, WAOFIK 62, WOHEN 48, KOFLT 42, WAOBYO 41, WOTCK 38, WAOEDN 25, KOYPJ 24, WAOFUR 21, WAOIIJ 21, WAOBZG 16, WAODYH 16, WAODKP 11, WAOFCJ 11, WOUMX 11, KOIGZ 9, WAOFQI 8, WOFKC 7, WOPET 6, WAOIUJ 5, KOSRK 4, WAODFT 1.

SOUTH DAKOTA—SCM, Seward P, Holt, KOTXW—SEC: WOSCT, RM: KOGSY, Many thanks go to WORRN, retiring SCM, for a job well done. The Watertown Amateur Radio Club held a state-wide picnic Aug, 22, WODIY is now portable from his summer home at Wall Lake, WAOBWJ is attending summer school at Yankton, WNOMFZ is a new call located at Pierre, KOHIID is operating from his sister's QTH in Denver until fall. A new call in Lake Norden is WNOMIGK, WASYAL was among those who helped with tower-raising for KOTXW, WAOAOY successfully operated portable from Guard Camp at Camp Ripley, Minn, Amateurs from the Mitchell and Yankton areas had Field Day exercises at their respective locations. Annual From the Mitchell and Tankon areas had Field Day exercises at their respective locations. Traffic: KØGSY 333, KØVYY 128, WØSCT 78, WØDIY 36, WAØAOY 34, KØZBJ 18, WØDJO 17, KØYJF 12, KØBSW 10, WØCOE 6, KØFQH 6, WAØJCV 6, WNØ-MFZ 5, KØKOY 4, WAØDJE 3, KØJGM 3, WAØBMG 2, WØZAL 2, WAØDNG 1.

#### DELTA DIVISION

ARKANSAS—SCM. Curtis R. Williams, W5DTR—SEC: W5NPM. RM: K5TYW. PAM: W45GPO. NMs: K5IPS, W45IIS. W45HNN. The following stations are to be commended for their excellent performance on the Arkansas Single Sideband Net during June: W45IIS 24, W45IEQ 22, W5VFW 21, W45GPO 20, Congratulations to K5HYB on his new OPS appointment. The following were awarded Section Net certificates for 50 checkins: On ASBN—W5VFW, W45FHR, W45JZV. On OZK—W5NCT, W45IZR, W45FHR, The following took top honors on OZK: W5NND 26, W5FUD 24, W45BDU 24, W45IIS 22, W45HNN 22 and W45AVO 16, Net reports:

Sess. QTC QNI Ave. Tfc. 29 225 289 7.8 30 100 423 3.3 
 Net
 Freq. Time
 Days

 OZK
 3790
 0100Z
 Daily

 RN
 3815
 0001Z
 Daily

 APN
 3885
 1200Z
 Mon.-Sat.
 (no report)

WA5IIS has assumed the duties of net manager of the S.S.B. Net and WA5HNN takes over the OZK reports. Please help these hams in their public service work by reporting into the nets and sending net reports promptly. W5NND reports that his rig was damaged by lightning just after the OZK. Traffic: WA5HNN 291, WSNPM 216. W5NND 133. WA5IB 128. W5DTR 64. K5VBF 45. W5OBD 44. K5TCK 37, K5HYB 27, WA5GPO 21, WA5IEQ 13, WA5KUD 2.

1.0UISIANA—SCM, J. Allen Swanson, Jr., W5PM—SEC: W5BUK, RM: W5CEZ, PAM: W5TAV, V.H.F. PAMs: WA5KHE and W5UQR, WA5JVL reports that 6 meters was open frequently in June. He also states that the Greater New Orleans Amateur Radio Club has formed a new net on 50.25 Mc. and meets Wed, at 0200 GMT (2000 CST), K5HFI also reports that 2 meters was exceptionally good during June with Texas and North La, stations good copy. W5UQR reports that 2-meter activity from the New Orleans area was very intense, especially during the V.H.F. QSO Party, W5JFB also reports 5—meter activity continues as the summer passes along, WA5DRP reports into the Eye Bank Net daily, K5FYI is striving to come up with an s.s.b., rig. The newly-tormed Chetimachi ARC is going full blast with W5TAO, pres.; W5SWS, vice-pres.; W5TDY, treas.; K5KQG, seey. WA5HGX works the Jefferson Net and Navy MARS, WA5KAJ has a new Warrior and K5MWG a new Galaxy, W5EA reports summer doldrums has him. K5OKR has a nice traffic total. W5CEZ spent two weeks in summer camp with his Scout troop, Comhas him. K50KR has a nice traffic total. W5CEZ spent two weeks in summer camp with his Scout troop. Communications for the Scout camp is provided by the Southwest LA ARC on 2 meters. K5WOD reports participation in FD by the SARC. W5MXQ has been sticking to traffic both phone and c.w. The Lafayette Amateur Radio Club held a successful FD with nice signals on c.w. and s.s.b. W5NQR is proudly showing his first-place 5th district certificate won in the VL-OM Contest and Bill was third in National Competition. Twenty-five of the KRARC gang operated at Forest Park during FD. WA5EID had barrels of tim on FD with an L4AVS working 15, 20 and 40. W5BUK spent most of June on the road. W5CEW reports some good results toward forming a La. Chapter of QCWA. Send bim a line if interested. Yours truly spent two weeks at Glenburnie on Lake George in upper New York State. WA5DES continues to do an FB job with OBS and sent 21 bulletins on 40-meter c.w. W5GHP claims a poor month with bad

# **2000 Watts?**

# Two 3-400Z Triodes? Less than \$500?



# See the NEW SWAN MARK I Linear Ampl

- Two Eimac 3-400Z Triodes in grounded grid circuit.
- 2000 watts PEP input.
- 1000 watts CW and tune.
- Drive requirements: 100 watts.
   Built-in changeover relay.
- Built-in 117/220VAC power supply.
- Wide range pi output.
- Dimensions: 19" x 8½" x 15½" Weight: Approximately 55 lbs.

with the usual SWAN reliability and performance.

Price \$425 less tubes. Tubes \$ 68 Mfgr. suggested price. Total \$493 incl. tubes.

SEE IT AT YOUR SWAN DEALER!



ELECTRONICS CORP. Oceanside, California conditions on 80, WA5BLO has been tied down with a bad work schedule, WA51TW, after many repairs and new installation, is back on LAN, Trathe: W5GHP 270, W5QEG/5 231, W5CEZ 177, K5OKR 68, WA5EID 22, WA5DES 21, W5MXQ 21, W5EA 18, K5KQG 8, WA5BLO 6, K5FYI 6.

MISSISPPI—SCM, S. H. Hairston, W5EMM—SEC: W5JDF. I was glad to hear so many of the Mississippi clubs and individuals participating on Field Day with good scores. To mention a few: Jackson, Aleridian, Old Natchez, WA5INZ made the BPL for the fourth straight month. WA5CAM just built a new antenna coupler. K5VBA is back in Charleston with new antennas, s.w.r. bridge and antenna tuner—all homebrew, W5SHS still is going strong on the Gilf Coast Sideband Net, Sorry to lose W5OSQ's mother—a fine person, K5-PPI is now net manager for the Magnolia Net, K5RGG is back in Madison and very active. New officers of the Columbia ARC are WN5KMF, pres.; WA5ETL, vicepres.; K5TAH, secy.-treas. There are some appointments open, Send in your qualifications, W5DYJ had one of the best FMT reports I've seen in years, Traffic: WA5INZ 302, W5JDF 236, W5WZ 80, K5VBA 46, W5EMM 10, WA5CAM 2.

TENNESSEE—SCM, William Scott, W4UVP-SEC: W4RRV, RM: W4MXF, PAMs: WA4GQM, W4PFP.

Net	Frey.	Time	Days	Sess.	QNI	QTC
TSSB	3980	1830C	M-Sat.	26	1144	118
TPN	3980	0845C	M-Sat.	30	878	159
		0800C	Sun.			
ETPN	3980	0640E	M - F	22		43
TN	3635	1900C	M-Sun.	60	380	79
		20 <b>30</b> C	<b></b>			
TSN	3635	1900 E	M-W-F	13	5 <b>5</b>	32

Sorry to learn of WA4TKI joining the Silent Keys as the result of a June 25th auto accident near Sparta. K4TQO, ex-ETPN member, was missing on a Key West-Miami flight. Olds W4ZBQ and W4WBK had 30 and 21 p.p.m. error in the May FMT. W4HHK reports KP4 moonbounce for another first for Paul for Tennesser. Sorry to report the resignation of WA4AIS as PAM for ETPN because of increased workload. TSN will become a nightly net in the fall if interest continues, Received 12 Field Day messages with 140 operators, Johnson City RC will be reactivated, W4WQZ is looking for 432-Mc, activity. K4SXD has the quad up again and is looking for DX. Traffic: K4SXD 233, WA4IBZ 217. W40GG 201, WA4GQM 189, W4FX 183. W4ZJY 126, W4MXF 86, W4PQP 81, W4WBK 55, K4-IWH 48, W4TZJ 39, W4FFP 33, W4UVF 32, W4TZB 24, WA4KHD 22, K4WWQ 22, W4JVM 19, WA4NUJ 14, K4RCT 11, W4TYY 8, K4UMW 8, K4ZWL 8, W4VTS 7, W4SGI 6, WA4TPG 4, W4VJ 4, K4FZJ 2, WA4YFE 2.

#### GREAT LAKES DIVISION

KENTUCKY—SCM, Mrs. Patricia C. Schafer, K4-QIO—SEC: K4URX, PAMs: W4BEJ, WA4RDE, K4-YZU, V.H.F. PAMs: K4KZH, WA4IUW, Acting RM: W4RHZ, Appointments in June: WA4TNH as ORS, W4ELG as OPS. Endorsements: K4JOP as ORS and OPS. W4JUI as OO, W4ISF as OPS and OES.

Net	Frea.	Days	Time	Sess.	ONI	orc
EMKPN	3960	M-Sat.	0630	26	383	61
MKPN	3960	Daily	0830	30	450	38
KTN (Mav)	3960	Daily	1900	31	511	343
KTN	3960	Daily	1900	27	783	192
723137	2000	Charles	1000			

Owensboro amateurs helped in the search for a lost boy, who unfortunately, was found drowned. WA4LCH has resigned as RM for KYN, also as NCS for various nets because of doctor's orders. We hate to lose him, but he promises to QNI when possible. The Acting RM is W4RHZ, Field Day was fun, tiring, etc.—take your pick. I received eight messages from active groups or clubs, W4BAZ finally took the big step and was married June 24. Sorry to lose K4KJQ to Silent Keys. He was V.H.F. PAM for several years. The Alammouth Cave Hamfest had a good attendance. W4MFI is moving to Bloomington, Ind. The new SCM for Kentucky, WA4KFO, of Owensboro, took office Aug. 20. Traffic: WA4AGH 233, W4RHZ 213, K4YZU 175, WA4LCH 126, WB4ABF 107, K4DZM 89, WA4HJM 85, W4BAZ 82, W4RDE 63, K4-QIO 52, WA4GMA 50, WA4KFO 49, WA4AUZ 42, W4-BTA 39, W4OYI 37, W4AST 29, K4LOA 28, W4KJP 23, WA4CTD 22, W4CDA 20, K4TQZ 17, K4HOE 6, WA4GHQ 2, W4JUI 2.

MICHIGAN—SCM, Ralph P. Thetreau, W8FX—SEC: K8GOU, RMs: W8EGI, K8QLL, W8ELW, K8-

KMQ. PAMs: W8CQU, K8LQA, K8JED, V.H.F. PAM: W8PT. Appointments: K8DCS, K8VPC, W8VKM as ECs; K8NHC, W8WVL as ORSs; WA8MEE as OPS; W8CJP as OBS; K8AQA as OES, Silent Keys: W8NHT, ex-W8PTN, W8JYJ and W8VT, W8JYJ was 8AAF in 1916 in Ann Arbor and 8AEL in 1921 in Detroit. 8VT was issued to W. T. Nelson, 1-6-1923 in Royal Oak, Mich. There are only 321 two-letter calls left in the 8th district, out of a possible 1352-we are truly approaching the end of an era fast! W8ZLK married Mildred Taylor of Traverse City Mlay 29 and they will live in Elk Rapids. WA8MCQ made General, He is in Paw Paw and needs some help. W8HK has sold his photo business in Marquette and now lives in Florida. W8LSZ and K8MJK made General, K8MQO and his XYL are moving to Lower Peninsula. The W8KECS were up at the cottage in Brevott over two "long" week ends, W8FLW has a new NCX-5. W8WUD and W38CVH showed the Soo gang how ham TV works. W8QOE will have an HR prefix in Honduras. W2RIE/8 and W3BEP are going RTTY. Mrs. W2RIE/8 is WN8ODJ working for her General Class license. W8FGB and XYL W8EMS now are in Escanaba. We hope W8HAU's mother is out of the hospital, W8AKR has a new SK-150 and W8HKH has a new 70-ft tilt-over mast, Rohn crank-up, W48DEX—What is a "Swiss Quad"? WA81AQ has a folded-dipole "torroidal" driven antenna. K8PBA better explain this one. K8AIY worked W8UCT on 1296 Mc—9-mile DX for this band, New officers of the Michigan Six-Meter Club are K8AIY worked W8UCT on 1296 Mc—9-mile DX for this band, New officers of the Michigan Six-Meter Club are K8AIY worked W8UCT on 1296 Mc—9-mile DX for this band, New officers of the Michigan Six-Meter Club are K8AIY worked W8UCT on 1296 Mc—9-mile DX for this band, New officers of the Michigan Six-Meter Club are K8AIY worked W8UCT on 1296 Mc—9-mile DX for this band, New officers of the Michigan Six-Meter Club are K8AIY worked W8UCT on 1296 Mc—9-mile DX for this band, New officers of the Michigan Six-Meter Club are K8AIY or 120-120 Mc—9-mile DX for this band, New officers of the Michigan Six-Meter Club are K

OHIO—SCM, Wilson E. Weckel, W8AL—Asst, SCM; J. C. Erickson, W8DAE, SEC; W8HNP, RMs; W8BZX, W8DAE and K8LGB, PAMS; W8VZ, K8BAP and K8LURK, and k8LGB, PAMS; W8VZ, K8BAP and K8LURK, All the club bulletins told about the preparations for Field Day, so there is very little news. Jusco RU's The Beam tells ins that W8EUK has a new Drake R:4, WA8FDL has a new baby boy, WA8CWU and WA8FOL but up K8ANA's three-ciement 20-meter heam and W2GHK gave his presentation of "A Progress Report on the DX-Pedition of the Month", Canton ARC's Feedline says WA8JAI joined the Silent Keys, ex-K5-DNQ, now W8GRP, moved to Canton, Mr. Hickman told and showed slides about the operations of Western Union Co., Mr. Fultz, of Ohio Bell Telephone, spoke on the Amazing Laser, WA8NCK everted a lour-clement tri-bander beam with K8NJH, K8JZN, W8YHU, K8QNT and W8OYL in attendance, W8AL received Cardinal V.H.F. Ohio certificate and a 50-year award from OO'IC. Findlay RC's W8FT News announces that W8GMI has a new baby girl. The United States Information Agency has loaned its model of the Satellite Oscar 2 to Cleveland's Apricot Net. Toledo's Ham Shack Gossay, states that W8PGI joined the Silent Keys, WA8QMS received his General Class license, WA8QNB, WA8QAI and K8DFD are new Technicians, WA8QAI are new hams, Massillon ARC's MARC News are washing the same than the same than the following washing the same than the same than the same than the same that the following washing the same than the same than the sa



# ECO Leader in Compact, Quality Ham Gear

# NEW VFO FOR TX-62 or any other VHF TRANSMITTER



#### NEW AMECO VFO FOR 6. 2 & 11/4 METERS

The new Ameco VFO-621 is a companion unit designed to operate with the Ameco TX-62. It can also be used with any other commercial 6, 2, or 11/4 meter transmitter.

Because it uses the heterodyne principle and transistorized oscillator circuits, it is extremely stable. An amplifier stage provides high output at 24-26 MC. The VFO includes a built-in solid state Zener diode regulated AC power supply.

This new VFO is truly an exceptional performer at Model VFO-621 \$59.95 net. a very low price

# The NEW AMECO TX-62

In response to the demand for an inexpensive compact VHF transmitter, Ameco has brought out its new 2 and 6 meter transmitter. It is easy to tune because all circuits up to the final are broadbanded. There is no other transmitter like it on the market

SPECIFICATIONS AND FEATURES
Power input to final: 75W. CW, 75W. peak

on phone.

Tube lineup: 6GK6—osc., tripler, 6GK6 doubler, 7868 tripler (on 2 meters) 7984-Final, 12AX7 and 6GK6 modulator. Crystal controlled or external VFO. Crystals

used are inexpensive 8 Mc type.
Meter reads final cathode current, final grid current and RF output.

Solid state power supply.


Mike/key jack and crystal socket on front panel. Push-to-talk mike jack.

Potentiometer type drive control. Audio gain control. Additional connections in rear for key and

relay. Model TX-62 Wired and Tested only \$149.95

#### AMECO EQUIPMENT CORP. 178 HERRICKS RD., MINEOLA, L. I., N. Y.

#### NUVISTOR CONVERTERS FOR 50, 144 AND 220 MC. HIGH GAIN, LOW NOISE



Has 3 Nuvistors (2 RF stages & mixer) and 616 osc. Available in any 1F output and do NOT become ob-solete as their IF is easily changed to match any receiver, Average gain — 45 db, Noise figure — 2.5 db, at 50 Mc., 3.0 db, at 144 Mc., 4.0 db, at 220 Mc. Power required 100-150V. at 30 ma., 6.3V. at .84A. See PS-1
Power Supply. Model CN-50W, CN144W or CN-220W wired, (specify IF.)
\$49.95. Model CN-50K, CN-144K or
CN-220K in kit form. (specify IF.) \$34.95

#### ALL BAND NUVISTOR PREAMP 6 THRU 160 METERS



MODEL PCL, Wired, \$24.95 MODEL PCLP, with built-in power-supply, wired, \$32.95

2 Nuvistors in cascode give noise figures of 1.5 to 3.4 db. depending on band. Weak signal performance, image and spurious rejection on all receivers are greatly improved. PCL's overall gain in excess of 20 db. Panel contains bandswitch, tuning capacitor and 3 position switch which puts unit into "OFF," "Standby" or "ON," and transfers antenna directly to receiver or through Preamp. Power required— 120 V. at 7 ma. and 6.3 V. at .27 A.—can be taken from receiver or Ameco PS-1 supply. Size: 3"x5"x3".

#### COMPACT 6 THRU 80 METER TRANSMITTER



Model TX-86

Handles 90 watts phone and CW on 6 thru 80 meters, Final 6146 operates straight thru on all bands. Size — only 5" x 7" 7 7" — ideal mobile of fixed, Can take crystal or VFO. Model TX-86 Kit \$89,95 — Wired Model TX-86 Kit \$89,95 — Wired Model TX-85 Wired \$44.95, Model W612A Mobile Supply wired \$54.95.

# CB-6

CB-6K - 6 meter kit, 6ES8-rf Amp Model PS-1 — Matching Power Sup-ply — plugs directly into CB-6, CE-2 and CN units, PS-1K — Kit ... \$10 50 PS-1W — Wired ......\$11,50

## EASY TO UNDERSTAND AMECO BOOKS

Amateur Radio Theory Course \$3.95 

Radio Electronics Made Simple 1.95

Write for details on code courses and other ham gear.



#### CODE PRACTICE MATERIAL

Ameco has the most complete line Ameco has the most complete line of code records, code practice oscillators and keys. Code courses range from start to 18 W.P.M. and are on 33, 45, or 78 r.p.m. records. Model CPS oscillator has a 4" speaker and can be converted to a CW monitor.

Ameco equipment at all leading ham distributors,



## Dept. QST-9 AMECO EQUIPMENT CORP.

178 HERRICKS RD., MINEOLA, L. I., N. Y.

Affiliated with American Electronics Co. and Ameco Publishing Corp.





# Can you use a gold-plated \$300 capacitor

Scores of American equipment designers tell Hammarlund engineers what they need in variable air capacitors and get it. What they order may be gold-plated, represent months of development, and cost \$300 each.

Or they may order from Hammarlund's 88 stock capacitors costing as little as nincty

cents.

Every capacitor is hand-crafted on the same benches in the same Hammarlund plant,

whether it costs \$300 or 90¢.

This has been the Hammarlund way since Hammarlund created the first midline capacitor in 1925, and began capacitor engineering in 1910. Hammarlund makes nothing but precision capacitors and communications equipment.

WL	RMMAL	RLUND
	UND DR., MARS H	URING COMPANY, 73-88 HILL, NORTH CAROLINA,
Rush the catalog to:		variable air capacitor
TITLE		
COMPANY	*******************************	
ADDRESS		

and is wondering if anyone has an 800 c.p.s. e.w. filter for sale. WN8PEG joined the Silent Keys. K8CVS moved to Lima. K8CEP received his General Class license. Traffic: (June) WA8CCD 231, W8DAE 218, W8RYP 170. WA8CYX 122. W8FSX 121, W8BZX 106, K8LGA 95, W8FSM 80, K8UBK 69, WA8CXY 64, W8SYD/8 64. WA8AJZ 46, WA8CEJ 43, K8RYR 42, W8QCU 39, K8-DHJ 33, K8CKR 30, W8NAL 25, W8LAG 24, WA8FTX 22, W8FGD 22, WA8FKD 17, K8VMI 17, K8PBE 16, W8TV 16, W8MOK 15, K8LGB 11, WA8LBR 8, WA8QES 5, K8BNL 4, W8ERD 4, W8WEG 2, W8IBX 1, (May) W8RYP 127, WA8KKE 99, (Apr.) WA8KKE 150.

#### **HUDSON DIVISION**


HUDSON DIVISION

EASTERN NEW YORK—SCM, George W. Tracy, W2EFU—SEC: W2KGC, RM: WA2VYS, PAM: W2IJG. Section nets: NYS on 3670 kc, nightly at 2400 GMT: NYSPTEN on 3925 kc, nightly at 2400 GMT: ESS on 3590 kc, nightly at 2300 GMT: ESS on 3590 kc, nightly at 2300 GMT: ESS on 146,500 kc, Fri, at 0130 GMT. Emergency Coordinators on 146,500 kc, Fri, at 0130 GMT. Appointments: K2CBA as OES and WB2DXL as ORS, Endorsement: WA2HYA as ORS, WA2JWL was elected mgr. of NYSPTEN and K2MPK is 1st asst, mgr. The Albany to N.Y.C. Boot Races on June 13 were capably handled by K2IOW, WA2BLC, W2EWY, WB2ICP, W2ODC, W2GHR, K2SI)P, K2GCH, W2HES, W2MEK, W42UBO, K2ONF, K2HUX, W2LWX, WB2AJM and K2TYS. Two meters f.m. with repeaters was used with 75-meter s.s.b. as support during the 131-mile race, All AREC groups performed splendidly. The Albany Club held its annual auction. Operating in USSR was described by W8NRB before the Schenectady Club, its "family night" program. At Schenectady K2ONF received the Broughton Award for service to community, club and amateur radio Field Day Messages were received from K2AE/2, WB2DXL/2, W2HCS/2 and K2YCI/2, all club groups, K2LSX and K2UTC participated in the May FMT, W2URP reports emergency ower available at his QTH with push-button start. WB2FXB has a new Drake 2B and 2BQ. A new WAS certificate is displayed by WA2-WGS, WB2HYA reports a new SX-117, Nice to hear from WA2PPD, who is home from college, Vice-Director K2SD gave a slide presentation to the Westchester Club. Traffic: WA2VYS 192, WA2HGB 58, WB2HZY 36, W24NV 27, K2SIN 26, W2URP 22, WA2WGS 22, WB2-FXB 21, WA2JWL 19, W2PKY 16, WB2JYV 15, WB2-FXC 12, WB2HYA 9, W2BXP 8, WB2DXL 8, WB2FVD 1.

NEW YORK CITY AND LONG ISLAND—SCM, Blaine S. Johnson, K2IDB—Asst. SCM: Fred J. Brunjes, K2DGI, SEC: K2OVN, Section nets:

NLI	3630 kc	1915 Nightly	WA2EXP-RM
VHF Net	145.8 Mc.	2000 TWTh	W2EW-PAM
VHF Net	146.25 Mc.	1900 FSSn'M	W2EW-PAM
NYCLIPN	3932 kc.	1600 Daily	WB2HWB-PAM
NLS (Slo)	3630 kc.	1845 Nightly	WA2RUE-RM
NYC-LI AF	REC Nets: See	Dec. 1964 col	umn for schedules

Well, the summer is just about over and I don't believe I've seen a shorter one, I sincerely hope that yours was a most enjoyable one anyway. Now that the fall operating season is upon us and the cobwebs are off the rig, what about that application you were going to make for ORS, OBS, OO, OPS, OES or was it AREC? Now is the time to do it! New appointments: WB2DXM as ORS; WA2ICY, W2ILU, WB2QXF as OBSs; WA2RUE, WB2DXM, WB2MDH as OPSs; WA2RAT, WB2OCF as OESs, A net certificate was awarded to WB2NGZ of the NYSPTEN, BPL certificates were awarded to WA2-RUE and W2EW, W2KTG, of Hempstead, is now K4-DJN, of Merritt Island, Fla. K2DKK, WB2DBW, WA2RUE and W2EW Dayboned by this QTH for an eyeball. Among other things, K2DKK fixed a couple of gassy 807s and proved you can't roller skate with a builfalo lerel! WB2OTT says his Handbook keyer is playing now, WB2EUH toiled in the Uplands for the summer. WB2LUK says the school club, WB2PNP, just launched a 8wan 350 on a beam! WB2DZZ trains for the school swimming team between stints with three traffic nets, Met K2RPW over at K2US and he claims the 5-Towns beat Lake Success in Field Day again, but we'll see, WB2NGZ is building a new house and the plans include a 10/15/20-meter heam, 80-meter inverted "V" and a quad for 6 and 2. Hope the NYL doesn't hear about it. W2PF completed the revision of his book "Basic Carrier Telephony" and is now going back on 8.8.b. WB2BKS was working the boys in England and Italy for most of the summer, WB2EMJ finished autennas for 75 and 40 meters, WA2TKS went to the evening session of Brooklyn College this summer, if you were wondering where he was, WH2NWL has gone and got her General. Isn't that swell! WB2EXI went after his CP-20 and mailed it! WB2HJT switched from the Well, the summer is just about over and I don't believe



This HF Single Sideband Transceiver meets Full Military Requirements and is available off-the-shelf at a commercial price.

It is the RF Communications Model RF-301

### Now nomenclatured AN/URC-58

The Model RF-301, SSB Transceiver was designed by RF Communications as a company product without government support. It was designed to be used by military customers in military applications. Now in production, it can be bought in quantities from one unit up with short delivery (averaging 30 to 90 days) at a very modest price. The RF-301 costs about one-third of that-normally paid for military transceivers with similar characteristics.

### RF-301, SSB TRANSCEIVER

Brief Specifications

Frequency Range: 2 to 15 Mc

Synthesizer: Can be tuned to 1 Kc increments. Provisions for unlocking synthesizer and tuning continuously.

Power Output: 100 watts p.e.p. and average

Stability: 1 part 10<sup>6</sup> standard, 5 parts 10<sup>8</sup> optional

Modes: USB, LSB, AM, CW. Also FSK with adapter.

Power Input: 115/230 volts, 50/60 cycles standard. 12 or

24 voit DC with additional built-in module.

Size: 7% x 17 x 14% inches • Weight: 59 pounds

Please contact us for further details.





Gold Corodized for Protection Against Corrosion

See Your Finco Distributor or write Dept. QS for Catalog 20-226

The FINNEY Company - Bedford, Ohio

G-76 to the HT-40 for the summer, WA2PMW says the National Awards Hunters Net has fired up on 50.4 Mc. on Sun. at 1000R. A Model 15 teletypewriter came WB2LXQ's way so he's aiming it at 2 meters. WA2-RKK spent the summer at KICGZ in Maine and will shortly enter the N.Y. Institute of Technology. WB2-ART reports that the hoys at Calhoun HS got WA2-KCW going and working North Carolina right away. K2DDK built a keyer and a 500-watt c.w. rig, but didn't like the keyer so went back to the faithful old hug. WA2WAO completed the supply for the mobile. K2-UMM, who also is W2AVX, is now on 6 meters with an HX-50, home-brew heterodyne unit, Filter King, 755-3B and four-element beam. The president of the Queens County Astronomy Club is planning a course on Electronics in Astronomy for this fall, the invites lams to get in on this-also is looking for an instructor, More information can be had by contacting John Goldsmith, WB2LSP, 67 Dartmouth St., Forest Hills 75, N.Y. Traffic: (June) WA2RUE 1012, WB2MHT 497, W2EW 169, WB2DBW 154, WA2EXP 22, K2AAS 66, WB2OTT 62, WB2AEK 54, WB2EUH 54, WA2LJS 54, WB2LUK 29, W2DBQ 26, K2UAT 26, WB2DTZ 25, WB2NGZ 24, WB2BKS 3, WB2EGV 2, WA2DTY 1, WB2EMJ 1.

NORTHERN NEW JERSEY—SCM, Edward F. Erickson, W2CVW—Asst. SCM: Louis J. Amoroso, W2-LQP. SEC: K2ZFI. NNJ ARPSC nets:

| NJN | 3695 kc. | 7:00 p.m. | Daily | WA2BLV-RM | NJ Phone | 3900 kc. | 6:00 p.m. | Ex. Sun, | W2PEV-PAM | W2FEV-PAM | W2FEV-PAM | W2FI-PAM |

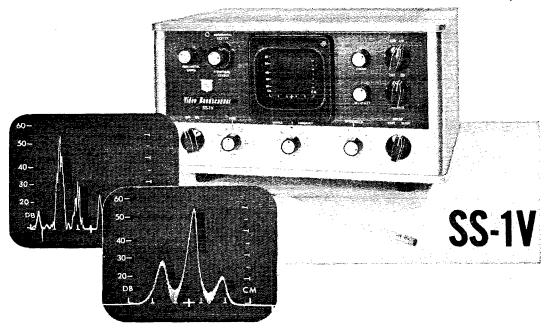
NJNN 3725 kc. 7:20 p.m. MTWTh WB2KXG-RM All times local. AREC skeds are available from K2-ZFI. New appointments: WB2QLF as OPS. WA2NJB replaces KBEV as EC for South Amboy. WB2-BCS has an auto-start working on RTTY. WB2FVO has joined the Air Force and hopes to get on the air from Texas. WB2QGB has been appointed press of the Saddle Brook HSRC and WN2TFH is vice-pres. WA2ZOW has an ARC-3 running 20 watts on 2 meters. WA2WHZ has a new NCX-3. Congratulations to WB2NIN on the receipt of his General Class license. K2RDX has rebuilt his varactor frequency multiplier for the third time. WB2KLD and WA2UDT held a QSO on 5550 Mc. The Central N.J.V.H.F. Society has a 1296-Mc. group; WB2KLD is chairman. WB2GKF worked North Dakota on 50 Mc. WB2MXZ worked VP7NX on 50 Mc. Most OESs report good openings. K2UKQ's DXCC standing is 275/263 and 125/120 on 40 meters. Your SCM received Field Day reports or messages from E2REY, W2NIM, WA2CCF, WB2CIN, K2GE, W2OF, WB2FIT, W2OR, WB2HLH, K2YNT, K2ODP, W2GLQ, W2CSA, K2GQ and K2ZSS. Approximately 100 AREC and/or e.d. members were represented by these reports, WB2-GFY's AREC group is conducting a recruiting drive with a prize offered to the member who gets the most additional members. This group also will conduct a demonstration of home called in Domaidson Park High-GFY's AREC group is conducting a recruiting drive with a prize offered to the member who gets the most additional members. This group also will conduct a demonstration of ham radio in Donaidson Park, Highland Park on Labor Dav. WB2JWB is summer manager of the TCRN New England Net, 7042 kc. 12 noon daily, WB2SYY is a member of MARS, K2KDQ mobiled through the South on FD. WA2KHL sold ice cream over the summer. WB2MAJ has a Gonset I and an SR-42 on 2 and 6 meters. WB2FIT ran a demonstration of ham radio July 4. K2LNS is experimenting with antennas on 2 meters and will be looking for meter scatter schedules. We hope WA2BNF will be fully recovered by the time we read this. We are sorry to report that the new "Schedules of Operating Activities" did not come off the presses because of a mixup, WA2-VMS was rescued by anatour radio and MARS when he became stranded because of car trouble. Your SCM has started another 2-year term in that office. K27FI and W2LQP will continue in their capacities as SEC and Asst. SCAI. ECs. RMs and PAMs will be hearing from us soon on plans for the nation-wide Simulated Emergency Test to be held Oct. 9 and 10. Traffic: (June) K2VNI 346, WB2AEJ 295. WA2TEK 216, K2KDQ 190. WB2GFY 125, WB2JWB 98. WB2ALF 96. WB2RSG 90. WB2ICH 66, W2CVW 43, WB2HLH 41. WA2SRQ 38, WA2MYB 27, WB2BCS 16, K2ZFI 16, WA2SRK 13. WA2DVI 4, WB2PCO 2. WA2KHL 2, W2NIY 2, WB2-QGB 2, W2EWZ 1, WB2IYO 1. (May) WA2UOO 17, WA2ZOW 3, WA2WHZ 2. WA2ZOW 3, WA2WHZ 2.

#### MIDWEST DIVISION

JOWA—SCM, Dennis Burke, WONTB-Asst. SCM: Ronald M. Schweppe, KØEXN. The SEC appointment

# **NEW** Dimension in Amateur Reception from





THE SS-IV Video Bandscanner adds a completely new dimension for enjoyment of amateur reception, while simultaneously providing a capability for operating efficiency and precision that has heretofore been possible only through the use of extensive laboratory equipment.

Used with the SS-1R, the SS-1V shows all signals in the band in use. Alternatively, any portion of the band can be expanded to full screen for detailed examination. Both linear and logarithmic displays are provided. A unique feature is that the signals displayed do not move as the receiver is tuned, but a marker pip constantly shows the exact frequency to which the receiver is tuned. The sharp resolution of this unit permits observation and measurement of two AM sidebands displaced only 2.5 kc. from the carrier (see inset).

A turn of the SS-1R bandswitch allows monitoring of "dead" bands at a glance without de-tuning the receiver. DX chasing can become almost a science — "pile-ups" can be detected visually; with practice it is possible to "work" one DX station while observing the behavior of another (or several) at different frequencies. The motor tuning feature of the SS-1R is a real aid in moving up or down the band quickly to copy signals detected with the SS-1V.

In addition to providing these unique operating advantages, the SS-1V is truly a precise instrument capable of many oscilloscope measurements both with the SS-1R and alone, including complete monitoring of a transmitter (RF envelope, "Christmas tree", trapezoidal patterns, etc.) analysis of received signals (overmodulation and distortion products, carrier shift in both amplitude and frequency, audio harmonic distortion, intermodulation distortion, parasitics, etc.) as well as use of the SS-1V as a general purpose oscilloscope.

In this case, one picture is worth a thousand words! Operators' who have once used the Bandscanner "don't know how they got along without it." See the one picture at your favorite distributor.

#### SPECIFICATIONS

Frequency Coverage: Same as SS-1R, 500 kc segments Dispersion: (display bandwidth) 500 kc max, 4 kc min. Resolution: less than 2 kc; nominally 1 kc in slow

sweep and min. dispersion
Sweep Rates: Nominally 30 and 15 cps.

Sensitivity: With SS-1R, less than 1  $\mu$ v for 1/2 cm.

deflection

Dynamic Range: Log 60 db, Lin 20 db

Input Frequency: 5.0 - 5.5 MC (SS-1R first i.f.)
Acceleration Potential: 2,500 V., dynam.regulated

Auxiliary Inputs and Outputs: (all connectors phono)

a) 6.0 - 6.5 MC (SS-1R VLO) for marker

b) Vertical plates

c) Envelope detected horizontal R.F. input

d) Vertical video amplifier input


e) Video out (for aural monitoring)

Size and Weight: 7½"H x 13½" W x 13"D; 18 lbs.
Power Input: 50 W 115 VAC 50/60 cps
Tubes and Diodes: 14 tubes, 5 silicon diodes, 4
germanium diodes, 1 Zener diode, 2 varactor diodes

AMATEUR NET \$395.00

## Squires - Sanders, Inc.

MARTINSVILLE ROAD, MILLINGTON, N. J. 07946



Great Circle Bearings
 Great Circle Charts
 Prefixes by Countries
 'Q'' and "Z'' Signals
 'World Time Chart
 Int'l. Postal Rates

United States Listings...\$5.00 DX Listings............3.25

See your favorite dealer or order direct (add 25¢ for mailing)

# RADIO AMATEURS REFERENCE LIBRARY OF MAPS — ORDER YOUR SET TODAY!



WORLD PREFIX MAP—Full color, 42" x 29", shows prefixes on each country... DX zones, time zones, cities, cross referenced tables......postpaid \$1.00

RADIO AMATEURS GREAT CIRCLE CHART
OF THE WORLD—from the center of the
United States! Full color, 29" x 25",
listing Great Circle bearings in degrees
for six major U.S. cities; Boston, Washington, D.C., Miami, Seattle, San Francisco & Los Angeles.

postpaid \$1.00

UNITED STATES MAP—All 50 States with call areas, prefixes, DX and time zones, FCC frequency allocation chart. Plus interesting information on all 50 States. full color, 29" x 17".....postpaid 50¢

WORLD ATLAS—Only Atlas compiled for amateurs. Polar projection, six continents, prefixes on each country . . . full color, 16 pages......postpaid \$1.50

Complete reference library of maps—set of 4 as listed above......postpaid \$2.50 See your favorite dealer or order direct.



is pending. PAM: WONGS. The election for SCM will be over by the time this reaches you and the matter of appointments can be resolved torthwith. WONTA entertained the clite of the DXCC Honor Roll at his home in Des Moines recently. WOQVZ. WOBFB and WOQGI, as well as the host, are all on the Honor Roll. WITYQ/HZ3TYQ/8Z4/8Z5 was guest of honor. The Midwest Section of the ARMS met in Ames with kOqKI as the host station. This is a thoroughly dedicated group. Best wishes, boys. Our net pienies have been well attended and the usual good time was had by all. It is reported that the SCARA of Sioux City has accepted the challenge of the SCARE of Ames to a three-year contest of Field Day activities for a handsome gold trophy to the winner. May I live to see the result. The Sioux City ARA has elected KOEXN as pres, and also to the board of directors. This will be a difficult and important task for Ron, Fourteen clubs sent Field Day messages to the SCM; there should have been more. The 160 Meter Net reports QNI 440, QYC 2, sassions 30: 75 Meter Net, QNI 1221, QTC 133, sessions 23; the Tallcorn, 15 sessions, QNI 45; Hamilton County, QNI 186, QTC 3, sessions 31. Traffic: WOLGG 2141, WONTB 99, KOOKD 30, WAODYV 29, WOBLII 20, WOPTL 14, WONGS 12, WOBKR 11, KOTDO 11, WOQVZ 7, WAOJSD 6.

KANSAS—Acting SCM/SEC: Robert M. Summers, KOBXF—PAMs: KØEFL, WØBOR, V.H.F. PAMs: KOVHP, WØHAJ,

 Net
 Freq.
 Time
 Days

 KPN
 3920 kc.
 0645 CST
 Mon.-Wed.-Fri.

 0800 CST
 Sun.

 NCS WORB, KØGH.
 KØCER.
 KØEFL

 QKS
 3610 kc.
 1830 CST
 Mon. through Fri.


 NCS WØRYV.
 WØVBQ, KØBXF
 Mon. through Sat.

 NCS KØEMB.
 WADCCW
 'Mon. through Sat.

KWN—I emergency—flood watch, 203 QNI, Emergency stations: WOKOL, WOOSY, KOATL, KOCKP/M. KOEMB, KOEKN/M. KOHAD, KOJWY, KOPHI, KOTGR/M, KOUAX/M, KOYHI, KOYWT/M, CO WOPPG reported on June activity, DES WAODZI reported Apr., May and June activity, The Jayhawk Amateur Radio Society, Inc., mourns the death of its president, WOLB, WAODZI is working 6-meter DX and making plans for a new linear. The Kansas C.W. Net is perking up. Several new stations now are checking in, Congratulations to WOVBQ on passing the Amateur Extra Class exam. Garden City, Dodge City and Kinsley, Kans, areas were flooded. Hams in the area helped clean up. The water was six feet deep in the park at Dodge City where the humfest are held, Traffic: (June) WOOHJ 1140, KOGII 389, KOLHF 49, KOBXF 42, KOGZP 34, WAOCCW 25, KULPE 23, KÖYQC 15, WOZUX 12, KOEMB 11, KOEFL 10, WOFDJ 9, WO-BAIW 5, (May) KOLHF 14, WOVBQ 7, (Apr.) WOVBQ 9,

MISSOURI—SCM, Alfred E, Schwaneke, WOTPK—SEC: WØBUL, New appointments: WAOKNW as EC of Lafayette County: WOJBK as ORS (KØLGZ at Dixon): WØWGB as ORS and OPS; WAOFKD as OPS: KØAEM as RM, manager of the Show-Me-Net (SMN), Appointments were endorsed for WØYHT as EC: KØYIP as OPS/ØRS; KØAEM as OPS and WØHHG as OES, WAOHSP and WAOIYL are managers of HBN, replacing KØEQY, who has moved to Oklahoma, Over 220 registered at the HBN Pienic at Warsaw, KØRWG's XYL passed the Novice Class test and is now WNØMLG, SEC WØBUL received FD messages from the following portable stations: WAO-ILQ, WØDRC, WØBRN, WØGWX, WAOFYA, KØ-OYM, WAOJBX, WØEAO, WØEBE, WØJLE, WØ-CBL, WØGYU, KØHEB, WØSXY, WAOCTV, WAO-DYK, WAOBHY, The SCM received FD messages from the following portable stations: WØKY, WØRFU, KØLIR, WØZLN, WAOCTV, KØAEM is NCS for TEN (NTS) on Wed, Results of the Mo. QSØ Party show WAOEMS, WOQWS and WØGNX first, second and third in the section, respectively, WØAMO reports working 7 stations in 2: 4-, 5- and 8- Land in 1½ hours on 6 meters, KØONK has a new antenna up, KØJPL placed 1st for Mo. in the Ga, QSØ Contest, WAOEMX will go to Graceland College, Ia., in Sept. WAODJG will attend Carnegic Tech in the tall, Net reports for June:

Net	Freq.	Time	Days	Sess.	QNI	QTC	Mar.
MEN	3885	2345%	M-W-F	13	287	63	WOBUL
MON	3580	0100Z	ToSun.	26	165	211	WOWYI
MNN	3580	1900Z	M-Sat.	25	74	23	WOOUD
smn	3580	2200Z	Sun.	3	8	2	KØAEM



# 1000 watts...neatly tucked in



SB2-LA Linear in trunk.

SB-34 and SB-2LA combo add up to the best KW p.e.p. value on the market!

SB-34 Transceiver ..... 395.00

SB-2LA Linear Amp ..... 249.50

SB-3DCP Inverter .....249.50

The small size of the new SB-34 fourband SSB transceiver really proves its importance when installed in the lively 1965 small cars, In fact, using only standard available SBE equipment, it's no trick at all to tuck in a complete 1000 watt p.e.p. station. Observe in the photo that the SB-34 fits under the dash-and blends with the interior of this well-appointed car like it was specially tailored. The exceptionally compact SB-2LA Linear Amplifier arranges easily in a corner of the rear trunk. Happily too, the SBE Inverter that powers this linear finds a madeto-order-and well ventilated-mounting space in the front section of the engine compartment of this popular car. Need we mention that SB-34 has its own built-in 12V DC and 117V AC universal power supply thereby simplifying greatly the problem of finding mounting space in a compact car? And if you're wondering how to mount an antenna on that really snug, contoured bumper-don't. Band-spanner H-215 contour mount makes it easy. supports the short-column model of the Band-spanner "Topsider" with its KW coil.



SB-3DCP Inverter in engine compartment.



HIGHLIGHTS: 135 watts p.e.p. input. (Slightly lower on 15). Frequency range: 3775-4025 kc.—7050-7300 kc.—14.1-14.35 mc.—21.2-21.45 mc. • 23 transistors, 18 diodes, 1-zener diode, 1-varactor diode, 2-66B5's PA, 1—120Q7 driver. Speaker built in (external speaker provisions). Pre-wired receptacles on rear of set accept VOX and 100 kc. calibrator—both Items being optionally available. Size: 5" high, 111/4" wide, 10" deep. Weight, approx. 20 pounds.




317 ROEBLING ROAD, SOUTH SAN FRANCISCO, CALIFORNIA

Export sales: Raytheon Company,



International Sales & Services, Lexington 73, Mass. U.S.A.



Matched pair --- Top-Sider antenna and H-215 mount!

Top-sider column assembly features precision machined yoke normally locked in vertical position by knurled brass collar but capable of 90° hinging when released. Stainless steel top whip telescopes allowing 10" change in length for exact resonance . . . set-screw lock.

Two column lengths: H-218R, 93" max. and H-218S, 77" max. (less inductors). Low loss coils are sealed in protective white plastic .... can be quickly changed for different bands.

Standard coils rated at 300 watts p.e.p. available 160 to 10 meters. 1KW p.e.p. coils, 80/15 meters.



MoSSB	3810	2400Z	M-Sat.	24	441	81	WOOMM
PON		2100Z	M-F	19	215	161	WOHVJ
TEEN		2315Z	M-W-F	6	20	5	WAOEMX
HBN		1805Z	M-F	22	622	215	WAOHSP
							WYOLLI

Traffic: KØONK 2217. WAØFKD 583, WOWYJ 143. WØOUD 124, KØAEM 118. WOHVJ 71, KØYGR 49, WOTPK 38. KØYIP 34. WAØEMX 28, WØBUL 22, WAØDJG 20, KØHNE 15. KØLGZ 14. WØRTO 14, KØVNB 14. WAØKNW 13, WØKIK 10, KØWOP 10, WAØDGT 6, WØGBJ 6, WØGQR 6, WØBVL 4, WØ-

NEBRASKA—SCM, Frank Allen, WØGGP—SEC: KØJXN. Endorsements: KØJXN as SEC. Monthly net reports: Nebr. Emergency Phone Net. WAØBID, QNI 1020, QTC 118, Nebr. Morning Phone Net. WAØBID, QNI 1020, QTC 118, Nebr. Morning Phone Net, WAØLID, QNI 492, QTC 29. Nebr. AREC Net, WØIRZ, QNI 101, QTC 8. Nebr. AREC C.W. Net, WAØFEI, QNI 111, QTC 2. Nebr. C.W. Net, WAØGHZ, Ist session QNI 134, QTC 76, 2nd sessions QNI 103. West Nbr. Phone Net, WØNIK, QNI 476, QTC 112. Nebr. Storm Net, KØJXN, Ist session QNI 545, QTC 15, 2nd session QNI 389, QTC 4. Nebraska had a very good representation during Field Day activities. Remember, the AREC Emergency Net frequency is 3982.5 kc. WØFQB has adapted a new English "Joystick" vertical for portable operation. WØNYU is working on arrangements for OBS skeds on tape, e.w. snd RTTY. Traffic: WAØGHZ 303, WØLOD 211, WAØBID 110, WAØBYK 102, WØNIK 58, WØVEA 38, WØFQB 32, WAØBOK 25, KØJFN 24, WAØIXD 23, WØGGP 21, WAØBIE 20, KØJFN 26, WØFFV 4, WAØIXD 38, WØFBY 6, KØ-BYK/Ø 5, WØBFV 4, WAØGVJ 4, WAØAES 3, WØ-EGQ 3, WAØJAV 3, WØMIT 2, WØWKP 2, WØYFR 2,

#### NEW ENGLAND DIVISION

CONNECTICUT—SCM. Fred Tamm. K1GGG—SEC: W1EKJ. RM: W1ZFM. PAM: W1YBH. V.H.F. PAM: K1RTS. Net reports:

Net	Freq.	Days	Time	Sess.	QNI	QTC
CN	364Õ	Daily	1845	30	291	259
CPN	3880	M-S	1800	29	317	106
		Q.,,n	1000			

CPN 3880 M-S 1800 29 317 106

Sun. 1000

High attendance: CN-WIZFM, KISTM, KILMS, WI-RFJ, CPN-WIFVU, KIEIC, KISRF, WILUH, WI-YBH, KIYGS, KIEYY, KIOJZ, Reminder to newcomers: CTN still is on 3640 kc. Sun. at 1800 with Net Manager WIRFJ as NCS, Strattord ARC participation in the 1985 Barnum Festival in Bridgeport was a success: WIORS/I handled 196 QTC with KIFQT, KIEIR, KINIC, KIWKK, WAIALZ and yours truly as operators. The exhibit, under the able direction of WIURC and featuring a workable 1921 spark-gap station, detailed as completely as to the wallpaper of that period, various collections of new and historical genr, QSL collections, etc., drew appreciable crowds, The project committee and chairman included WIURC, WIASO, WAICUT, KICD, KIETT, KIFSO, WAI-CNB, WNIEHF and KIGGG as chairman. The center's 40-ft. tower was transported to the site by KILAW. How? On a VW of course, How else? New officers—Shoreline ARC: KIWWU, pres.; KILEG, vice-pres.; KIVIL, seev.; KIVEA, treas.; WIERM, trustee, Tri-City ARC-KIRVU, pres.; KI-SNQ, vice-pres.; WIWAZ, treas.; KIPNS, rec. seev.; WIAIP, corr. seev.; WIWHQ, activities, Recent travelers: WIQV and WIBLI at the National Convention on the West Coast, KIUYZ in Florida, New OO: WIBGD, Appointments endorsed: KIUYZ as ORS, WAIBER as OES, Reports: WIAIP, WAICPU, KIQNF as OFSs, KIQGC as OO, KIBEN, WIFAJ, WIGEA, WIHHR, WIPRT, KIRPQ, KISJG, WIWAZ as ECs. FD messages: KILOM/I, WIFWH/I, KIOGC/I, KIMUJ/I, WI-FHW/I, WAICRX/I, W2AMK/I, The Sub Base ARC in Groton reports a 100% AREC membership as per K9-PXX, manager of WAIDIU, KILAW participated in the FMT, A happy note: KIOQG and KISTM consolidated their stations. Congratulations, Traffic: WIZFM 288, KISTM 170, KIFQT 143, WIEFW 141, KIEIR 121, KI-EIC 102, WIBDI 65, KIGGG 61, WIRFJ 61, KILMS 57, WIYBH 45, WICTI 36, WAIAPY 25, KISRF 20, WIQV 15, WIALP—WIAOG, and SEC. received reports from

EASTERN MASSACHUSETTS—Frank L. Baker Jr., WIALP—WIAOG, our SEC, received reports from WIs STX, JVZ. KIs PNB and ICJ. WIJVZ's group went into action after an explosion in a shopping center in his city, supplying communications to the Red Cross.



Let's start with the transmitter. Almost every quality SSB transmitter, commercial or home-brew, incorporates an automatic level control circuit. And the general practice in transmitter design is to assume that the microphone response will be flat. On this assumption, the audio input circuits are designed to shape your speech characteristics, in conjunction with the ALC control, so that proper transmitter setup gives you maximum PEP.

Anything less than flat microphone response limits your ability to obtain maximum PEP, and your effective radiated power will be reduced. To satisfy this basic requirement, the 664 is unusually free from peaks or dips in response. It allows maximum PEP while retaining your natural voice characteristics.

Another important SSB feature, found in almost every modern transmitter, is voice operation. The 664 flat response, plus the effective Variable-D® cardioid pattern, reduces the possibility of accidentally opening the VOX circuit when speaker level is high. That's because the 664 rejects sound from the back and sides of the microphone. You can operate with higher receiver volume with complete safety. And noise, reverberation and echoes in the ham shack are reduced by the cardioid pattern to give you better intelligibility on the air.

But there's more to the list of 664 advantages: High output level, handsome appearance, and the guaranteed backing of a manufacturer of unquestioned integrity and wide experience in electro-acoustics.

While we manufacture microphones ranging from the communications units in the Gemini space program to professional models that have won an Academy Award for their contribution to motion picture sound, no field is closer to our hearts than amateur communications. And the engineers and hams in our organization are particularily responsive to the needs of the amateur fraternity. They insist on good value for every product, in every price range.

But when price is no object, their choice is the 664 for SSB. Outstanding in performance and value for even the most critical amateur radio operator. We urge you to try the 664 in your own shack soon. We guarantee your satisfaction, or your money back.

#### ELECTRO-VOICE. INC.

Dept. 952Q, 631 Cecil Street Buchanan, Michigan 49107



# Mobile Emergency Portable . .



#### 3rd Edition

In addition to a wealth of mobile material, the Third Edition of The Mobile Manual for Radio Amateurs includes numerous articles on Emergency and Portable gear, thus making it useful not only to mobileers but to all amateurs interested in lightweight, compact gear designed for field and emergency operation.

The Mobile Manual assembles under one cover the most noteworthy articles on mobile and portable operation that have appeared in past issues of QST. It includes articles on construction of receiving converters, transmitters, antennas, power supplies and suppression of noise in vehicles; contains excerpts from FCC regulations governing portable and mobile operation. A valuable "how to do it" manual for all amateurs.

**\$2.50** U.S.A. Proper \$3.00 Elsewhere

American Radio Relay League, Inc.

**NEWINGTON, CONNECTICUT 06111** 

WIS AYG, WAJ. BB, DFS and WJD took part in the May FMT. WIHFJ/WIGSQ is a silent Key. KIUSE moved to Quincy. WIAAI is going to the South Pole. WIOFK has a new QTH in Somerville. WNIDIRO is mobile on 2. KIUCT is on 6 RTTY, WAIDGG is on several bands, Congrats to KIPLP on winning an award for his article in May QST. EMIZNIN had 22 sessions, 206 QNIs, 95 traffic. The 6-Moter Crossband Net had 18 sessions. 243 QNIs, 6 traffic. WIGEK is in the hospital. WNICRT has his General Class license, Ex-K6JWN is working in the Boston Area. New Noves in Sharon: WNIS EPU, EPV. EPW. EPX. EPY. EPZ. Many Field Day messages were resorted one from the WIZST group through KIUCT. WIALP attended a meeting of the Capeway Radio Club at the QTH of WIUOH. New officers of the Bedford Radio Club are WIDTA, pres.; WIJJP, vice-pres.; WEIQ, secy-treas, WIAUQ's son is home after two years in Germany. WICDN put an SB-300 receiver together. WINF worked RAEM on 20, also VK3AXK. WAIDJC says the DX-40 on c.w. works fine. WNIEHY is on 40-80 c.w. The Bedford Club Net meets on Mon, at 2000 on 29.12 Mlc. WIUE had two QSOs with his brother-in-law in France, F3DY, KICCL is busy with several other activities. KIYPJ worked Arizona and Texas on 6. WIOSQ is on 6 some, WIFSN spoke at the Quanapowitt Club on a product detector that he designed for s.s.b., for HRO receivers, WISHV mowed to Vermon. WIBB is in Maine and on 80 for the summer. New officers of the Yankee RC; KIYOM, pres; WNI-DTI, vice-pres; KISMP, treas, KIWXF, secy; KI-DTI, vice-pres; KISMP, treas, KIWXF,

MAINE—SCM, Herbert A, Davis, KIDYG—SEC: KIQIG. PAMs: KIBXI, KIZVN, RM: WA2NPU: V.H.F. PAM: KIOYB, Traflic nets: Sea Gull Net, 3940 kc. 1700 to 1800 and 2000 to 2100 local time Mon. through Sat.; Pine Tree Net C.W. daily on 3596 kc.; Two-Meter Phone and Traflic Net, 145.08 Alc. Thurs, 1930 to 2030 hours, Following is a list of stations that hold one or more appointments as OPS, ORS, OO, OES, OBS; KIGPJ, KIGUP, KIINL, KILHE, KIMDM, KIMTJ, KIMZ, KIZVN, WIDPJ, WIEFR, WIFJP, WIFNI, WIFV, WIGKJ, WIISO, WIOTQ, WIUOT, WAIADK, Any of these appointments are available to qualified stations. There were many portable stations operating during Field Day with good results from all. To correct an error in print of a mouth or so before, KIWQI, is a net control station and has helped out very much in all our nets. Traffic: KITMK 130, KITMJ 62, WA1ADK 27.

NEW HAMPSHIRE—SCM, Robert C, Mitchell, WI-SWX/KIDSA—SEC: WIALE/WITNO, PAM: KIAPQ, RM: WIDYE, The GSPN meets on 3842 kc, Mon. through Fri. at 2300Z and Sun. at 1330Z, 'TNH Net meets on 3685 kc, Mon. through Fri. at 230Z, Endorsements: WIET as GPS; KIMOZ as GPS, KIIK has a new NCX-5 and BS degree and is going to Finland, WI-

# SIX BANDS IN TWO MINUTES!

This is the performance that K4KXR of Gotham can demonstrate, using his Gotham V-80 antenna with 35 foot feed-line connected to the coil at the antenna's base, and his HT-40 transmitter. Neither the antenna nor the coil is touched. Without worrying about the standing wave ratio on various bands, Bob merely switches his rig to the desired band (80-40-20-15-10-6 meters), plugs in the crystal, tunes grid drive, plate tuning and plate loading, and he is on the air. No TVI at any time even with TV receiver in the same room. Contacts vary from local ragchews to DX thousands of miles away.

#### PROVEN! PROVEN! BY THESE **EXCERPTS FROM UNSOLICITED TESTIMONIALS:**

CASE HISTORY #71
"I am very delighted with the first V80 and want another for a different location," A. C., California. CASE HISTORY #159

"I ordered a Gotham V40 Vertical Antenna and found it so successful that several others are wantng them, too. Will you please send me four more," W. A., Alaska.

#### CASE HISTORY #248

CASE MISTORY #248
"I just wonted to let you know how pleased I am with my Gotham V80 ontenna. I have worked a W.A.S. of 46/43, a WAC of 3/3, and DXCC of 14/12 in about 12 months." G. W., Maryland.

#### CASE HISTORY #111

"The V160 did a beautiful job on a VEI for me. Also, I forgot to take it down during the hurricone of last week. It is just as straight as it was when t bought it." D. S., New Jersey.

#### CASE HISTORY #613

"I have never been happier with any antenna than I have been with the V80. I have worked all bands with it and have had tremendous success — i.e., DL4s, ZS3, etc., all solid copy." R. D. S., Penna.

#### CASE HISTORY #483

"My V80 is working wonders. I am able to maintain a 1:1 SWR all across the 40 meter band. After many years on 10, 15, and 20, the XYL and I are getting great kicks out of same of the lower bands." J. A., New Mexico.

#### CASE HISTORY #146

"I have had very good luck with mine (my V80) feeding it with a Johnson Adventurer; works fine on all bands." 8.1., Nebrasko.

#### CASE HISTORY #555

"Being an owner of your V\$0 vertical I would like to jet you know of the excellent results I am getting with it, both working the DX and the local stations on the lower bands, it certainly is an excellent antenna system." F. H. Jr., New York.

CASE HISTORY #84
"A few months ago I purchased your V40 vertical and have achieved outstanding results on the air," K. G. B., North Carolina.

AIREX RADIO CORP, NEW YORK CITY
GRAHAM RADIO, READING, MASS.
EDWARDS RADIO, PROVIDENCE, R. I.
BROSCH ELECTRONICS, WEST GERMANY
VAREDUC-COMIMEX, PARIS, FRANCE
VICTORY ELECTRONICS, ODENSE, DENMARK CAM GARD STORES, CANADA

#### AN ANTENNA THAT

SURVIVES THE COMPETITIVE STRUGGLE CONTINUES TO BE ADVERTISED.

THE GOTHAM VERTI-CAL ANTENNA IS THE BEST ALL-BAND TENNA FOR YOU

- Absolutely no guying needed.
- Radials not required.
- Only a few square inches of space needed.
- Four metal mounting straps furnished.
- Special B & W loading coil furnished.
- Every vertical is complete, ready for use.
- Mount it at any convenient height.
- No relays, traps, or gadgets
- Accepted design—in use for many years.
- Many thousands in use the world over.
- Simple assembly, quick installation.
- Non-corrosive aluminum used exclusively.
- Multi-band, V80 works 80, 40, 20, 15, 10, 6.
- Ideal for novices, but will handle a Kw.
- Will work with any receiver and xmitter.
- Overall height 23 feet.
- Uses one 52 ohm coax line.
- An effective modern antenna. with amazing performance. Your best bet for a lifetime antenna at an economical price. 73 GOTHAM

#### DO YOU KNOW

- ING YOUR GOTHAM VERTICAL ANTENNA IN JUST A FEW MOMENTS, REGARDLESS
  OF YOUR PARTICULAR PROBLEM, SO
  ORDER WITH CONFIDENCE EVEN IF YOU HAVE RESTRICTED SPACE OR A DIFFICULT SITUATION.
- 2. LOADING COIL NOT REQUIRED ON 4, 10, 15 AND 20 METERS, FOR 40, 80, AND 160 METERS, LOADING COIL TAPS ARE CHANGED MANUALLY EXCEPT IF A WIDE-RANGE PI-NETWORK OUTPUT OR AN ANTENNA TUNER IS USED: IN THIS CASE BAND CHANGING CAN BE DONE FROM THE SHACK.
- 3. EVERY GOTHAM ANTENNA IS SOLD ON A TEN DAY TRIAL BASIS. IF YOU ARE N FULLY SATISFIED. YOU MAY RETURN THE ANTENNA PREPAID FOR FULL REFUND OF THE PURCHASE PRICE. THIS IS YOUR GUAR-ANTEE OF PULL SATISFACTION

#### FILL IN AND SEND TODAY!

Airmell Order	Taday We Ship	Temerrew
OTH A M		

1805 PURDY AVE., MIAMI BEACH, FLA.

Enclosed find check or money-order fem

	V40 VERTICAL ANTENNA FOR 40, 20, 15, 10 AND 6 METER BANDS\$14.95
اا	10 AND 6 METER BANDS\$14.95

THE V40 IS ALSO MADE FOR CITI-ZENS BAND OPERATION, WITH SPECIAL INSTRUCTIONS, DESIGNATE CB-11 AN-TENNA, PRICE SAME AS THE V40

ITER BANDS, MOS /ERTICALS, USED B
FRICALS, USED &
VICES, TECHNICIAN

V160 V	ERTICAL	ANTENN	A FOR	160
40, 20.	15, 10	AND 6	METER	BA
SAME .	AS THE	OTHER	VERTIC	AL
TENNAS	. EXCEP	T THAT A	LARGE	R LO
ING CO	IL PERM	LITS OPER	RATION	ON
	TED RAL	ID ALSO.		•

MOW TO ORDER. Send check or money order directly to Gotham, immediate shipment by Railway Express, charges collect, Foreign orders accepted,

Name		•••••		••••••
Address	• • • • • • • • • • • • • • • • • • • •	• • • • • • • • • • • • • • • • • • • •	•••••	•••••
City		Zone	State	<b></b>



#### TWO CATEGORIES TO CHOOSE FROM

Standard Duty Guyed in Heights of 37 - 54 - 88 - 105 and 122 feet

Heavy Duty Self Supporting and Guyed in Heights of 37 - 54 feet (SS) 71 - 88 feet (guyed)

#### ROHN has these 6 IMPORTANT POINTS:

Ease of Operation—roller guides between sections assure easy, safe, friction-free raising and lowering. Strengthwelded tubular steel sections overlap 3 feet at maximum height for extra sturdiness and strength. Unique ROHN raising procedure raises all sections together-uniformly with an equal section overlap at all heights! Versatility-designed to support the largest antennae with complete safety and assurance at any height desired! Simple Installation-install it yourself-use either flat hase or special tilting base (illustrated above) depending on your needs. Rated and Tested-entire line engineered so you can get exactly the right size and properly rated tower for your antenna. The ROHN line of towers is complete. Zinc Galvanized-hot dipped galvanizing a standard-not an extra-with all ROHN towers! Prices start at less than \$100.

#### SEND FOR ROHN TOWER HANDBOOK -\$1.25 Value

-ONLY \$100 postpaid (special to readers of this magazine). Nearest source of supply sent on request. Representatives world-wide to serve you. Write today to:



## **ROHN Manufacturing Co.**

P. O. Box 2000

Peoria, Illinois

"World's Largest EXCLUSIVE Manufacturer of Towers: designers, engineers, and installers of complete communication tower systems."

QGU/K2BH is no more. Keith is now K1AC. Snowville, K1ZRM did FB in the May FMT, GSPN had 432/55 for the month and K1APQ is trying for 500 check-ins, W1-BYS is on 20 meters. New officers at Dartmouth are KOMRS, pres.; WA2MXO, seev.; WB2CAS, treas, Expres. K7APJ is going to the Philippines, W1TFS is on vacation. VTNMN reports 59 check-ins and 21 tratic with a full because of summer activites, W1SWX received his 3.5-Mc, WAC award, Stations active on field Day were W1ASZ/1. WA1CPQ/1, W1EAW/1, W1HPM/1 and W1TA/1. Where was W1OC/1? GSPN certificates were issued to K1JFQ, W1LOO and WA1BKG, W1IKK/1 is on the air from his "ship" on Lake Winnipesaukee. K1DWK reports 30 check-ins and 1 trailic for Merrimack KIDWK reports 30 check-ins and 1 traffic for Merrimack KIDWK reports 30 eneck-ins and 1 traine for Merrimack Valley AREC. Our thanks to the net managers, net controls and all you tolks who check into the N.H. nets for your fine support. Traffic: (June) K1BGI 109, W1DYE 91, K1IK 11, K1APQ 1, W1ET 1, W1SWX 1, (May) KIIIK 8.

#### MASSACHUSETTS OSO PARTY

October 2-4

All Amateurs are invited to participate in the annual Massachusetts QSO Party, sponsored by the M.I.T. Radio Society, WIMX, in order to

the M.I.T. Radio Society, WIMX, in order to promote friendship and operating ability among the radio amateurs of the world.

\*Rules: (1) Party will begin at 2300 GMT on Saturday, October 2, 1965, and will end at 0500 GMT on Monday, October 4. There are no time restrictions, and all or any portion of the 30 hour period may be used. (2) A station may be contacted only once per band. Each phone and c.w. segment shall be considered a separate band. Crossband contacts are not allowed. (3) The general call will be "CQ MASS"; and Massachusetts stations will identify themselves by signing "DE MASS, DE WIMX." (4) Each exchange shall consist of: a QSO number, RSCT report, shall consist of: a QSO number, RSCT report, and county (for Massachusetts stations), state, or province. (5) Logs should show: date and time of contact, station worked, signal report sent and received, QSO numbers sent and received county state or province. ceived, county state or province, frequency and type of emission.

Scoring: (6) Count one point for each report received and one point for each report sent and OSLd, for a total of two points for each completed exchange. Massachusetts Stations multiply the number of QSO points by the number of different states and Canadian provinces worked to determine TOTAL score. Outside stations multiply the number of QSO points by the number of different Massachusetts counties worked (maximum of 14) to determine TOTAL score.

Awards: (7) Certificates will be awarded to

the highest scoring station in each state, province, and Massachusetts county. Additional awards will be issued, if, in the opinion of the Contest Committee, the number of entries from an area warrants them. (8) All logs must be postmarked by Monday, October 25, 1965, and mailed to: M.I.T. Radio Society, WIMX, Box 558, 3 Ames M.1.1. Radio Society, WTMX, Box 558, 3 Ames Street, Cambridge, Mass, 02139. Each entry must include a signed statement that the operator observed all regulations of his country and that the decisions of the Contest Committee will be accepted as final. Logs cannot be returned. Suggested Frequencies: C.w. 3560 7060 14060 21,060, 28,060, A.m.: 3990 7260 14,230 21,310, Ssb: 3960 7220 14,290 14,290 21,410. Novices: 3735 7175 21,110.

RHODE ISLAND—SCM, John E. Johnson, KIAAV—SEC: WIYNE, PAM: WITXL, RM: WIBTV, V.H.F. PAM: KITPK, New appointments: KIUSD as ORS and KIJSG/WIFVY as EC, Endorsements: WIQLT as EC, Field Day messages to the SCM were received from the following clubs: KIWEW/I at Candia, N.H.: WI-The joinowing clubs: RIANEWIA at Candia, N.H.; WI-SYE/I at Kewport, R.I.; WIDDD/I at North Smith-field, R.I.; WIOSE/I at Cranston, R.I.; WIOP/I at Johnston, R.I., and WIAW/I at Lincoln, R.I. The NCRC Club of Newport supplied auxiliary communication. NCRC Club of Newport supplied auxiliary communications for the Police Department during the recent Jazz Festival, W1TXL, W1WLG and WN1CSV set up the system and operators were W1s TXL, JFF, WLG, AWG, WAIs CSO, BLC, AUL, kls AUCT, VPK, WN1s DCJ, CSU, also Roy Smith and Ed Sturtevant with State e.d. licenses, The SEC requests that all hams interested in participating in AREC activities contact the SEC or SCM, The R.I. Emergency Net meets every Mon, at 2000

# for high powered mobiles



# SOON from NEW-TRONICS

High Power #1



Watch for the NEW high Power HUSTLER . . . Another First from New-Tronics.

Specially designed for high power mobiles.

Mobiles who have enjoyed the outstanding performance of New-Tronics Hustler antennas will be happy to know that we have developed a new Super Hustler for high power mobiling. Hams who have seen and tested it say it's great.

Now you can enjoy all the benefits of going Hustler plus the high power capability.

Watch our advertisements for more information.

See the New-Tronics Conveya-6 and Cliff-Dweller fixed station antennas at your distributors...they're the best.

"The Home of Originals"

**NEW-TRONICS Corp.** / 3455 Vega Avenue Cleveland, Ohio 44113

## **NEED ANTENNA SPACE?**

NOW . . . MINIATURIZED QUALITY ANTENNAS FOR . .

APARTMENTS SUBURBAN HOMES

featuring heavy wall aluminum and stainless steel construction throughout



	H
	<b>∱</b>
per. Freq.	6-10-15-20 Meters
ower Rating	600 Watts AM
urn. Radius	77
otal Weight	11 lbs.
ingle Feed Line	52 ohm
WR at Resonance	1.5 to 1.0 max

6 - 10 - 15 - 20 Maters

time proved B-24 4-Band antenna combines maximum efficiency and compact design to provide an excellent antenna where pace is a factor. New end loading for maximum radiation efficiency. No center

Model B-24 Net \$59.95

#### MULTIBAND COAXIAL ANTENNA

For 6 - 10 - 15 - 20 METERS Needs no ground plane radials. Full electrical ½ wave on each band. Excellent quality construction. Mount with inexpensive IV hardware.

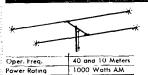
Power Rating	600 Watts AM		
Total Weight	o lbs.		
Height	12'		
Single Feed Line	52 ohm		
SWR at Resonance	1.5 to 1.0 max.		

#### Model C4 Net \$34.95 台灣

52 ohm coax.

22 lbs.

1.5 to 1.0 max.



Power Rating

Total Weight

Single Feed Line

SWR at Resonance

#### 40 plus 10 METERS

New end loading for maximum radiation efficiency. No center loading employed. Element length only 20' ... boom 10'.

Model B 4010 Net \$79.50

#### RUGGED 6 METER BEAM

Rugged construction with no holes in elements or boom to weaken antenna. Heavy wall aluminum and stainless steel throughout.

ì			
1000 Watts AM			
1.4 to 1.0 max.			
52 ohms			
۶٬8*			
12'			



Model B6M5 Net \$24.95 each Two for \$44.50

Write for Mini-Product's Miniaturized Antenna Catalog.

If there is no stocking distributor heor you order direct from factory. Free shipping to your QTH and we will pre-pay the costs in continental U.S.A. DISTRIBUTORS WANTED IN KEY AREAS.
Write for details to ...
Tom Venable, K3121, Sales Manager



1001 West 18th Street, Erie, Pennsylvania

LEADERS IN COMPACT ANTENNAS

hours local time on 51.5 Mc. KIVYC contacted K6ODV hours local time on 51.5 Me. KIVYC conferred Kooby in California with 50 watts on 6 meters, RIN members include W1s BTV, YNE, YKQ, K1s YYI, BRY, PSID. YVN and QZW, KIUSD has received his Extra Class ticket. Trathic: WITXL 351, WIYKQ 65, W1BTV 62, K1-USD 49, K1VYC 47, KITPK 34, KIYEV 34, KIBRJ 27, WIXLSCO. WAICSO 3

VERMONT—SCM, E. Reginaid Murray, KIMPN—SEC: WIVSA, RAI: WIWFZ, Because this report had to be written prior to the end of the month, I regret it impossible to include net and traffic reports for June. However, next month we'll be back on schedule. The Vt. C.D. RACES Net has shifted to 3990.5 kc., the trequency assigned to our state. The net meets at 1400Z, KIOXG got his 50th state recently. Central Vt. ARC will sponsor another Vt. QSO Party next February, in clew of incentive licensing pronosals, it would be prudent for all clubs to consider increased activity this fall in areas of code and theory classes. The Tri-State Club is looking for members. Contact WIFPS in Brattleboro, KIPQN was aeronautical mobile recently with WIAIMN as pilot, Don't forget to QNI the nets: Green Alt. 3855 kc, at 2130Z; Vt. Fone, Sun. at 1300Z; VTNH, Mon.-Fri, 3685 kc, at 2230Z; Vt. C.D. RACES at 3990.5 kc.

WESTERN MASSACHUSETTS—SCM, Percy C. No-ble, W1BVR—C.W. Route Manager: K1IJV, 10 Meter Traffic Net Manager: K1PKZ, With the summer season in full swing, reports are rather scarce this mouth, Route Manager KHIJV and family are at East Orleans for the summer, and WHBVR and his XVL are busy in Lancsboro getting a new summer log cabin in liveable shape. Our thanks to WIZPB especially for keeping WMN con-trolled and for his representation to 1RN, WMN (3560 kc. nightly at 7:00 p.m.) handled 111 messages during the month with the following stations in attendance (histed according to activity): K1JY, K1WZY, W1ZPB, K1-SSH, W1BVR, K1ZBB, W1DWA, K1YPN, W1DVW, K1YMS, WALABW, W1QKX, W1ZPB is very active on 6. M1ZQB received his B.S. Ed. degree from Westfield State College, and K1NGL his B.S.E.E. from the University of Massachusetts, Congrats to you both, W1NY and NYL and W1BVR and XYL were guests at the First Annual Banquet of the Valley Amateur Radio Club, at which time the club received its charter of alkilation with the ARRL, WAICSZ and brother WAICSW me on from Williamstown using a DX-40 and a Collins 75S-1. New members of the Berkshire County Amateur Radio Assn. are K1NWO, K1TLS and K1SGK, Traffic: W1BVR 91, K11JV 75, K1WZY 61, K1SSH 44, W1ZPB 42, K1LBB 19. ke, nightly at 7:00 P.M.) handled 111 messages during the

#### NORTHWESTERN DIVISION

ALASKA-Acting SCM, Daniel R. Wright, KL7ENT-The Anchorage Radio Club is conducting but one meeting per month in the summer, and will resume two meetings per month in the fall. During the cutover of the Anchorage phone system June 19, anatours did an admirable job on 2 meters covering vital nerve centers of the city. As of late June, 14 members were enrolled force in a class working for General Class FCC license. The SCM will welcome reports for this column from Fairbanks, Anchorage and all Alaskan points, as well as applications for ORS-OPS-OES and leadership posts, The Anchorage Radio Club is conducting but one meet-


IDAHO—SCM, Raymond V. Evans, K7HLR—PAM: W7GGV, W7GMC, Lewiston, is the new Asst. Director for the Northwestern section, The Pocatello Amateur Radio Club and the Eagle Rock Radio Club hosted a talk by W1ICP July 14, W7DHD and W7BAR operated Field Day from Ogden, Their original plans for an antenna experiment in the Bonneville Salt Flats were cancelled because the area was too muddy. K7IAR is sporting a new SB-200, Many thanks to all the hams who are at the time of this writing assisting with communications at the Girl Scout Roundup at Farragut, FARM Net; 21 sessions, 151 QNI, 151 traffic, Traffic; W7GMC 31, K7NEY 12. W7GMC 31, K7NEY 12,

MONTANA—SCM, Joseph SEC: W7RZY, PAM: W7YHS. A. D'Arcy, W7TYN-

3910 kc. 1800 MST Montana S.S.B. Net M-F 3895 kc. 3520 kc. Sun. T-Thurs. Missoula AREC Net 0900 MST Montana State Net 3885 kc. 0815 MST Sun. Montana PON

Endorsements: K78VR as OO, We are sorry to report the resignation of W7KUH as Montana SEC, Walt has done a good job, both as your SCM and SEC, and his talents will be missed. Our Asst. SCM, W7RZY of Harlowton, has agreed to take over the job of SEC. All ECs should send their reports to Harry, Let's all give him our support, The Old Faithful Radio Club and the

# DESIGNED FOR THE AMATEUR WHO IS ACTIVE ON SIX



COMPLETE, SELF-CONTAINED STATION FOR FIXED, PORTABLE, OR MOBILE OPERATION.

### LI'L LULU TRANSMITTER FOR 6

Special gang-tuned circuits in Li'l Lulu let you QSY instantly — there's no buffer tuning and final dipping needed when the frequency is changed. And the rig is really TVI proof! By keeping the VFO grid circuit in the 25mc range, TVI is eliminated.

117 vac, 12 vdc integral power supply. Class A high level modulation. Carbon dynamic or crystal mic input. Push-to-talk, or use panel switch • Built-in cw keying filter • VFO spotting switch • VFO control • 12 DQ7 final.

## LI'L LULU RECEIVER FOR 6

Specially developed to complement the famous Li'l Lulu one-knob-controlled transmitter for 6 meters, the new Li'l Lulu receiver is unmatched for performance.

- AM, CW, SSB Product detector for SSB BFO crystal controlled • Delayed AGC operates on AM, CW, SSB • Integral front-end filter • Tunes 50-54 mc, and 10 mc for WWV and converter input • Critical components are temperature compensated
- 10 mc crystal filter ahead of 3 IF amplifiers
   Built-in CW monitor
   ANL operates in all modes
- S meter controlled by non-delayed AVC Front panel control for companion transmitter 80 to 1 drive reduction for precise tuning Matches the Li'l Lulu transmitter.

## WHIPPANY LABORATORIES, INC.

1275 BLOOMFIELD AVENUE, WEST CALDWELL, N. J.

#### •••• BARRY ELECTRONICS •••••

Plate transformer: Pri: VAC @ 60 CPS: Sec: tested @ 4,000 V. CT @ approx. 500 Ma. DC. In full-wave circuit (center-tapped), delivers 2,000 VDC @ approx. 500 Ma. In full-wave bridge circuit (not using centertap), delivers 4,000 VDC @ approx. 250 Ma. Size: 5½" x 4½" x 0½" x 0½". 23 lbs. This is an ideal xfmr for compact hi-power Linear Amplifiers or other modern switrs using silicon rectifiers. Best buy in years. \$12.95. Cat. \$17-73. (Shipment via Railway Express or Truck collect for shipping charges) collect for shipping charges).

•

•

Hammarlund MC-325S Variable Capacitor: 13.5 to 320 Mmf. Steatite. Regular \$4.20. Sale \$1.35.

Johnson 104-251-2 Shaft Coupling: 14" to 14". 8KV breakdown. Ceramic. Flexible. Reg. \$1.55. Sale 75c.

Sale: Silicon Diode: 1N3728, 400 PIV @ 400 Ma. 22¢

RG-8A/U Long-Life Coax Cable: 52 ohms. Finest alty, low-loss, 60 ft. continuous length \$5.95 with two

Johnson 155-2-2: 8 to 54 Mmf. 2 KV Peak. 90¢.

1900 KC Crystal Unit: Fits standard octal base. For BC-22 and/or LM freq. meters. \$4.95.

Adjust-A-Volt #1500B Variable Transformer: Input: 115 VAC. Output: 0 to 135 VAC & 2 KVA (15 Amps.). Orig. cartons. With knob and dial. Reg. \$46.00. Sale \$37.50.

Eimac type HR-6 Heat Radiator Cap: 95¢.

Parasitic type RF choke: 15¢.

Bliley 455 KC Crystal: With pig tail leads. \$1.50.

Collins 500 KC Crystal mounted in CR47/U holder. \$1.90.

Johnson Viking Valiant II (Wired). Reg. net \$495.00. Good used condition \$295.00.

Silicon Rectifiers: 800 to 900 PIV @ 1.5 Amps. @ 50¢ each; 600 PIV @ 1 Amp. @ 32¢ each; 400 PIV @ 750 Ma. @ 27¢ each; 400 PIV @ 400 Ma. @ 22¢ each. (Minimum order of 40 pcs...may be mixed). If you order less than 40 pcs, add 10% to price.

One of a kind specials! Collins KWM-2 with Home built heavy-duty AC pwr supply \$750.00, HRO-500 \$1295.00; RME6900 with Speaker (factory stock) \$250.00 for both.

Galaxy SSB #300 Transceiver, with matching PSA-300 Console Pwr Supply & Speaker with bit-in GMT Clock, with mike and Vox. \$225.00, RME-DB-22A Preselector. \$29.95; Clegg Zeus Xmtr and matching Clegg Interceptor Receiver (factory warranty) \$850.00 for both (or will swap for unused tubes in quantity); Measurements Model 59 GDO Meter \$115.00.

Illumitronics Air Dux #PI-195-1. \$7.35.

REMEMBER, HARRY HAS THE LARCEST DIVERSIPIED UNUSED TURE STOCK IN THE USA, WRITE FOR YOUR TUBE NEEDS, LETTERS ANSWERED SAME DAY AS RECEIVED, OR. . CALL 212 WA 5-7000. WE ALSO BUY UNUSED TUBES — WRITE HISTORY TYPE AND OTY YOU HAVE, BUT MUST HE UNUSED!

#### COME in and BROWSE

Monday to Friday 9 to 6. Saturday (free parking hours 10 a.m. to 2 p.m.) Parking: Monday to Friday, 501 Broadway.

BARRI ELECTRONICS	17E1 1. Q-7
512 BROADWAY, NEW YORK, N. Y. WALKER 5-7000 (Area Gode 212)	10012
Enclosed is money order or check and FOB, NYC. Shipments over 20 lbs. will be shipping charges. Less than 20 lbs. include Any overage will be refunded. Fragile tube way Express, 508 service charge for ord	shipped collect for sufficient postage. s shipped via Rail- lers under \$5.00.
□ Send 15¢ for Spring/Summer "Greens	
□ Send information	
Name	Title
Company	
Address	
CityStat	e

Montana Post Office Net put on a real great picnic July 4. Dr. Weiver, ex-W6VQL, developer of the Quadrature method of s.s.b. generation, is on in Bozeman with his new call, WA7DLW. Other new calls in the Bozeman area are WN7DON and W7GDM, Among Field Day groups on in Montana were W7ED and W7YB, from Bozeman, WA7GAC is on with a new Swan 350. W7-NPV and W7OOY are on 75-meter s.s.b. with a new two-element beam. Word has been received that Herb Bassett, W6SS, will visit the Butte area the middle of Sept. If you are not subscribing to any or all of the five club newspaper publicities you are missing out on some of the events happening in and around the state, As part of the Boy Scout Camporce W7ZOD/7 was put on the air and traffic was handled for the Scouts. Stations active in this Public Service would include: K7PWY, SVR, QLP, TGR, ECF, YPC, BON, UON, QKN, QVD, WNNPV, VHS, OlQ, LPL, TIM, TTC, WA7ARA, VE5FK, K7EFA/M, club station of the Yellowstone ARC also was on, Traffic: K7SVR 74, K7UPH 26, W7NPV 8.

OREGON—SCM, Everett H. France, W7AJN—RM: W7ZFH, New appointment: W7LNG as Official Ob-

Mon. through Fri. 0130 GMT-NTS Daily 0100-0200 GMT 1800-1900 PDT Daily 0200 GMT 1900 PDT OSN 3585 kc. 3840 kc. AREC 3875 kc.

AREC 3875 kc. Daily 0200 GMT 1900 PDT

Field Day reports: WA7ABW/7, near Aloha, Oreg., 2 operators, K7JIY/7, Plum Ridge, Klamath Falls Basin, 20 operators, 16 AREC members, W7PXL/7, Revnolds Hill, s.w. of Eugene, 3 stations, 12 operators, Clackamas Radio Society, near Oregon City, 4 transmitters, 20 operators, W7MYG Field Day chairman, W7DEM reports that K7VMV, electronics graduate, has moved to San Jose, Calif., to work for IBM in the computer section, WA7ADY moved to the Portland area and hopes to go in the Navy, K7YNO is using his Twoer as fixed station and as mobile, K7PMB has missed out on hamming while adding a room on his house, Forty-five hams attended the Southern Oregon Radio Club's Annual Pienic in Grants Pass, total attendance 86 adults, W7GWT reports the Portland Area AREC 2-meter group furnished communications for the Kiwanis Club Speed Boat Races June 27. WYNGW and K7SHD headed the group, Oregon Navy MARS has a repeater station on 2 meters, W7LNG says he enjoyed Field Day, using a Gonset III at 7500 feet on Mount Ashland, K7TWD made the BPL, K7IFG, net manager of OSN, reports sessions 22, attendance 182, traffic 44 high 7, BRAT awards to W7ZFH, K7IFG, K7IWD, Traffic: K7TWD 631, K7IWD 413, K7IFG 383, W7ZFH 36, W7AJN 17, W7DEM 17. W?DEM 17.

WASHINGTON—SCM, Everett E. Young, WTHMQ—SEC: W7HMQ, RM: W7OEB, PAM: W7LFA, PAM V.H.F.: W7PGY. NTS nets:

0200Z Daily 3535 kc. No report WARTS 0230Z X Sunday 3970 kc. No report

WARTS 0200Z Daily 3535 kc. No report WARTS 0230Z X Sundav 3970 kc. No report RN7 now 0330Z—3560 kc. W7DZX. ORS-OPS, joined W7PGY, N.W. Division Director to attend the ARRL Convention. W7IKG and K7ATD are new EC and Asst, EC for Tacoma. K7WTG and K7PZX are the new EC and Asst, EC for Tacoma. K7WTG and K7PZX are the new EC and Asst. CRS W7GYF reports Moses Lake has a new Novice WNTDNN. ORS W7AIB as lodge officer hosted more than 3000 Eagles at State Convention, four days and nights but never missed a session on WSN or RN7. ORS-OBS W7AWC traveled 2080 miles to W6-Land and never met a ham. OPS W7EYW is heard on 3970 kc. and 144.65 Mc. ORS W7JC was out of work with a sore arm. W7LQ now is on duty at Kennedy Airport. QCWA lost a good net member. YLRL EC K7NZO has a new YLRL AHEC Net each Tue, at 10:30 AM. on 3.979 Mc. She also checks into Mason County RACES and is active with the YL INT. S.S.B.ers communications system 1800-0030 Mon. 14.331 Mc. OBS K7CHH repaired the transmitter and now is on sked with Bulletins. K7CHV now is at KC6BY on Yap Island. WAYBDT was appointed Asst. EC for BEARS. W7AXT was hospitalized in Minneapolis because of a car accident. W7NPK is QNO making hay. W7BTB wonders what to do about foreign C.W. and RTTY operation daily on 14.2-14.215 Mc. Anybody with an answer. His congratulatory remarks. re April-July Parasite must be joined by all dedicated Washington section amateurs. How long can Jerry keep it up? WARTS members better get help for W7BUN. It's a big job, but a professional job done by dedicated Washington section amateurs. How long can Jerry keep it up? WARTS members better get help for W7BUN. It's a big job, but a professional job done by an amateur. We need the Parasite—the Parasite needs you. K7LED is active on the Puget Sound Emergency Net and reports "Brown on the Sound" is ready for visitors just north of Gig Harbor. EC K7RAO, Walla Walla County, now is on the air after some transmitter trouble. K7BLW is working for a radio station in



Tenna-Rotor for 10-15-20 Tri-Bander **Ham Installations** 

> Tenna-Rotor stands up under severe conditions. Tests prove it is the strongest, most durable antenna rotator available for amateur use on all antennas up to 25 sq. feet in cross section, including six element 10-15-20 Tri-bander antennas.

This latest Alliance Tenna-Rotor will turn heavy antennas and is designed to withstand wind velocities to 90 m.p.h. in accordance with E. I. A. wind loading standards. The patented rigid offset design distributes the load resulting in superior strength to weight ratio for greater ease of installation. Features anti-windmilling, gearing and brake system to maintain positive positioning and eliminate overtravel. Unit, enclosed in a sturdy, ribbed die-cast zinc housing, is lightweight and simple to set up. If you can lift your antenna and put it on the Tenna-Rotor...it will support it, hold it and turn it.

- New Precision Machined Steel Drive Gear

The new Alliance transistorized automatic C-225 features a patented phase-sensing bridge similar to laboratory test equipment and is now available exclusively from Alliance for HAM users. Affords automatic, stepless, synchronous pinpoint positioning accuracy throughout 360° of rotation that reduces or eliminates interference.





■ No insertion loss. ■ Audio filter with tunable range 300 to 4000 cycles. ■ Fully ■ Ideal for CW-RTTY-SSBtransistorized. AM-SWL. 

Simply connects between receiver or transceiver audio output and P.M. speaker. Apply 12V. ac/dc (1/2A) Size-71/2

x53/8"x 21/2". Opt'l AC Supply-\$6.95.

Please rush	Notch Filter—\$34.95.	)4
Name		Call
Address		
City	State	Zip

Prosser, K7SKP and K7WTA are heard on 20-meter e.w. almost daily. W7YBF and W7NSU are both installing gear in new trailers. W7DP rolled to 729 contacts in FD with 15 operators. W7DK as usual is not talking, but the RC of T will be among the leaders, W7CHI is heard on with an NCX-5. W7GZK has installed Sonar in his T bird for \$9.5 Mc. W7AZI, with XYL W7WLX, is back from an air trip to Hawaii, New calls in W.W.-Land are WA7BSU and W47CBX, EC K7KJB, Grays Harbor, reports not activity is down some for the summer, W7MCH is nearing the charmed DXCC group, W7UWT, Kitsap County EC, lists 28.674 and 50.38 Me, for local frequencies with a direct tie-in to WARTS. The Noon Time, which neets daily on 3970 kc., reports QTC 508, QN1-810, 30 sess, Traffic: (June) W7BA 2922, W7DZN 1663, K7TCY 386 K7JH4 433, W7APS 256, K7CTP 445, W7BTB 113, W7HMQ 47, K7-MGA 31, W7GYF 22, W7AB 16, W7AMC 14, W7EVW 8, W7JC 5, (May) W7EVW 8.

#### PACIFIC DIVISION

PACIFIC DIVISION

FAST BAY—SCM, Richard Wilson, K6LRN—SEC. WA6OLF, Appointees as of June 39 are RM1: WA6WNG/WB6CRC, OESS: WA6VAT, W6DDR, WA6MXI, OPS: K6TFT, OBSS: WA6VAT, W6DDR, WA6MXI, OPS: K6TFT, OBSS: WA6VAT, W6DDR, WA6KNK, OPS: WA6FBS, K6TFT, OBSS: WA6FEY, WA6WNG/WB6CRC, WA6MIE, WA6FBS, WB6LH, W6TPW, OOS: W60JW, W6CBF, WA6KILL, W6TYM, W6MEZ Class I, K6LRN Class II, K6TFT Class III, ECs: WA6FFF, K6TFT, WA6ANE, II you think you should have been included drop the a card or a radiogram. A few people have chieded me for emphasizing public service and traffic in what is supposed to be a station activities column. I wouldn't be stressing it of I ddn't think it was important. I should make one point clear. You don't have to tie up every operating minute with nets, c.d. or whatever. Most traffic nets are in session for approximately ten to twenty minutes. That means if you are ragchewing on 40, for instance, you can Q8Y to 75/80 meters, QNI your local or section net and be back in the conversation before you are even missed. DXing on twenty meybe- in 10 or 15 minutes the pile-up would thin a little, Be versatile; a true another should be acquainted with all types and modes of operation. There may be a time when you might be the vital link. The Livermore Klub operated FD in class 13A and made over 15k points, K6LRN tagged along and enjoyed the hospitality. W86APK moved his ham shack to the third floor and is working swingshift. W6CUS/6, the EBRC, inade 900 QSOs on FD and the MDARC made over 18 W86ILH worked XW8AZ on s.s.b. for No. 50. W6OJW made another trip to Alpine County, New officers of the Livermore Amateur Radio Klub are W46WIY pres.; W6CEY, vice-pres.; W6-TYM, secy.; W46SQV, treas.; W64RSG, act, chinn. Any inquiries about this club may be directed to the secv. at Box 488 in Livermore. W46WNG is on as W86-CRC at Cobb in Lake County. W46RYS worked FD with the Livermore HS Radio Club on Mt. Diablo, WB6HTZ has the new Heath S/Line and W46YNP has the Monitoe Scope, K6TFT, Napa County EC, reminds us to monitor 145.

NCN 0300 Daily 3.635 SCVSN - 0300 Daily 146.7 NCTN 0100 Daily 3.905

The first two are NTS and the last has good coverage of Northern California and just may have NTS ontlet before long. Traffic: K6LRN 139, WA6WNG 129, K6GK 85, WB6APK 7, WB6ETY 6, WA6ZTY 6 6, WB6ILH 5.

HAWAII—SCM, Lee R. Wical, KH6BZF—Asst. SCM/SEC: Ernic J. Kurlansky, KH6CCI., PAM: KH6ATS; RM: KH6EWD. V.H.F. PAM: KH6ECT. Kudos to W6HJT/KH6EPW, on the swell job he did in organizing the Field Day venture for the Honolulu ARC. Congratulations to KH6CMM, our newly-appointed QO and OES. KH6EXI also has applied for an OO appoint-ment. Pat is on Abaid and holks down a steady spot on the 50th State Net. KG6APJ, down Guam way, also was appointed an OES. George has been active with Oscar III attempts, Our thanks to departing OESs KH6BAS who Q8Yed for studying and c.d. activities, and KH6HK who becomes W2UK, KH6FLN got his General Class heense, He reports that he's using an HX-10 on 15 and 40. KG6AIG, QSL Mgr., for KG6Land, still has time to be active on 20 and 75 telephone relaying from the "jemote" islands of the Pacific into Guam and onto the Mainland, WG6APM is a new Novice on Guam, KH6AXZ, of Typhoon Karen fame is running a Henry IIK final to his Telvex TM-30C up 70 feet. KG6AJI, just replaced his rotator, damaged by Typhoon Karen, W6SLF/KA called me on the landline HAWAII-SCM, Lee R. Wical, KH6BZF-Asst, SCM/



Designed and engineered for use with only the best in amateur equipment, the Delta VDX-5 System provides the optimum combination of power, versatility, range and ease of operation. Outstanding features include:

- Power Capacity—up to 2 kw PEP
- Provides excellent impedance match

Consisting of a desk-top control unit and a coupling unit, the attractive, compact VDX-5 covers the 80, 40, 20, 15 and 10 meter bands. The system is designed to match and deliver maximum power into any well-designed vertical radiator of approximately 35 feet in height.

- Low power loss—maximum transmitter power radiated
- Remotely tunable without leaving control unit

The coupler unit includes a five-network turret, remotely operated by motor drive switch, permitting tuning from desk-top control unit. VSWR less than 1.5. Coupler unit is mounted in weather-protected aluminum enclosure. The highly efficient VDX-5 System is designed to perform without an unsightly antenna farm.

The Delta VDX-5 Antenna System, including control unit and coupler, is available beginning at \$380. Complete systems, including vertical whip, ground system and installation, \$500 to \$750.00.

For complete information, write\_

DELTA ELECTRONICS



# THE NEW 550

# TRANSCEIVER featured by EDWARDS ELECTRONICS

whose personnel includes

WASEIY... WASEDE... W5FYX... W5MZR W5KFT.. WASISW... K5MPA



# 5 BANDS 400 WATTS \$395

#### OTHER FEATURES

- 3.5 4.0 mc, 7.0 7.5 mc, 13.85 14.35 mc, 21.0 - 21.5 mc, 28.5 - 29.0 mc (10 meter full coverage kit available).
- Transistorized VFO.
- Crystal lattice filter.
- ALC . . . AGC . . . S-Meter.
- 51/2 in. high, 13 in. wide, 11 in. deep.
- 400 watts SSB input.
- Lower sideband on 80M and 40M. Upper sideband on 20M, 15M, and 10M. (Opposite sideband kit available.)

#### ACCESSORIES:

<ul> <li>AC power supply, matching cabinet with</li> </ul>	
speaker. Model 117-C	\$ 85
• 12 Volt DC Power supply. Model 412	\$130
Plug-in VOX. Model VX-1	\$ 35

ORDER TODAY!



TEXAS-SIZE TRADES AND TIME PAY'T. PLAN. for a Q8O prior to his departure from KH6-Land back to Tachikawa A.B. He's with the 6100 OPS Sq. His wife, Sybil, also is a ham. KH6BB has been knocking off those European DX stations as if they were locals. Traffic: KG6AIG 108, KH6BZF 27, KH6FLN 5.

NEVADA—SCM, Leonard M. Norman, W7PBV—SEC: W7JU/K7JU. W7FBL, EC for Churchill County, las W7BQQ as Asst. EC. W7JOS is running NCX-3 mobile while bis XYL W7PAR is running HW-22 mobile. W7TCK was in Denver but kept dry during the flood. W7KYJ and K7QPK are new amateurs in Boulder City. W7HWL and family, from Sparks, are residents of Las Vegas running an NCX-3. W7CTK has a 75S3C for a hearing aid, 20th anniversary present from the XYL. He also is running Dual-diversity on RTTY with an AN/DRA8A, W7BOG is a new call in Reno. W7NRU held open house on his 25 years of collection of ham gear. K7ZRR has his 2nd-class ticense. W6ASU moved to 6-Land, W47CWM and W7CMV are new amateurs in Las Vegas, W7ANW has a new DX-Ant. K7CMI was issued certificate No. 90 from the Southern Nevada Amateur Radio Club. K7PVF is now pres, of Boulder City Rotary. W7YRY now is EC for Henderson, K7-NYU is EC for North Las Vegas. Traffic: K7RBM 235, W7AAF 165, W7ANW 55, W7JU/K7JU 15, W7PBV 10.

W7AAF 165, W7ANW 55, W7JU/K7JU 15, W7PBV 10.

SACRAMENTO VALLEY—SCM, John F. Minke, III, WA6JDT—ECS: W6JDN, W6LSW, W6SMU, WA6TQJ. RM: W6CMA. PAM: K6RHW, ORSS: W6CMA, W6-OFK, K6URT, K6YZU, OPSS: WA6TQJ, WA6YKR, OBSS: W6AF, W86EFM, K6HHD, WA6SLU, WA6TQJ, W6ZJW, OESS: WA6FWU, W6GDO, K6HEZ, W6PJV, W6ZJW, OESS: WA6FWU, W6GDO, K6HEZ, W6PJV, W6ZJW, OESS: WA6FWU, W6GDO, K6HEZ, W6PJV, WA6YKR, W6ZJW was nominated Operator of the Month for May, Dick is one of our OOs and finds time to participate as an appointer during his limited schedule. During the May Frequency Measuring Test W6-GDO had an average error in parts per million of 0.11 Congratulations, Juy, New OO WA6YQS had 15.9, well within the 71.43 maximum for Class I OO, W6TEE and W86PHQ were married the eye of the National Convention. They would have been married a week earlier but it would have interfered with Field Day. W6MIX (El Dorado Co. ARC) is quite pleased with its FD results, especially with 6 and 2 meter scores of 405 and 513 points, respectively. WA6FWU has been monitoring 6 meters for hand openings and has heard 10 states. W6SMIU has been busy sigming up new AREC members in the Sacramento area. WA6SLU is painting houses to finance a DXpedition this December, For those of you who have i.m. broadcast receivers tune in KPFA 94.1 Mc. on Sun. normings at 10.15 for a program directed to materiar radio. Traffic: (June) W6CMA 35, W6LNZ 18, WA6JDT 13, WB6FOP 4, WB6EAG 3, (May) W6CMA 22.

SAN FRANCISCO—SCM, Hugh Cassidy, WA6AUD—SEC: W6KZF, who is hailing the Form 5s received from the ECs, submitted an SEC report for June. Many members from the section were at the National ARRL Convention in San Jose but only WBIP and K6ANP came home with prizes. The Tamalpais Radio Club provided communication for the testivities and parade in Novato during Western Week End June 17. W6KHH is a new EC for Novato and Northern Marin County. W6GQA scored a fine 1.4 average parts per million in the May FMT. Another active OO, WA6RXM, has been monitoring the e.w. bands and sending notices. The San Francisco Radio Club held its July meeting at Hamm's Brewery. A cool time was enjoyed. There was much activity during Field Day with the Hi-Frequency Mobile Society, the Marin Amateur Radio Club, the Tamalpais Radio Club, the Treasure Island Radio Club the San Francisco Radio Club and the Sonoma Radio Club among those active from Field Day locations, The 2-meter repeater, K6GWE, is operative from the new location in San Rafael with input on 146.6 Mc. and output on 145.1 Mc. WA6IVM and W6UDL made the Mission Trail Round-Up in Bakersfield June 19. WB6GVI has been traveling to VE7-Land during summer vacations. W6CYO has ordered a Waters compressor after seeing one demonstrated at the ARRL Convention. The San Francisco Section Net started operation June 21. The net meets Mon, and Fri. at 1830 local time on 3900 kc. WA6NDZ has his facsimile working and is receiving press and weather reports. WA6STS has been finding a lot of 6-meter openings up and down the West Coast. W6HST has been working the Europeans on 20 around midnight almost every night. WA6STS is looking for 2-meter skeds with the Fresno/ Bakerstield and Santa Barbara areas and figures the new 20-element beam will do some good. W6OPL has gotten his crank-up almost to full height—a foot a week, W6A6LK visited K0PQC, her son, while on a trip to her folks. Traffic: WB6GVI 11, WA6AUD 7, W6CYO 7, K6TZN 7, W6BIP 4, WA6QXV 4, WA6RXM 3, WB6-KHI 2.



## for CB, Ham and other communications

#### Model 531

A top performer at low cost. Response characteristic carefully calculated to give maximum clarity and intelligibility; minizes interference in adjacent channels.

#### Model 539

A high quality true noise cancelling microphone with lip guard positioning at low, low list. Features 360° differential cancellation of background noise for sharp, clear speech. Lip bar maintains uniform close spacing necessary for consistent modulation and maximum cancellation.

Both microphones high output --50 db. Hi-Z ceramic element has wide temperature tolerance and immune to humidity. Completely shielded for minimum hum pickup. DPDT switch gives both signal and relay control. High impact case has rectangular hangup bracket -- will not rattle or scratch mounting surface.




See your distributor or write us for complete information.

## ASTATIC CORPORATION CONNEAUT, OHIO 44030 U.S. A.

In Canada: Canadian Astatic Ltd., Toronto, Ontario Export Sales: Roburn Agencies, Inc., 431 Greenwich Street, New York 13, N. Y., U. S. A.

# **You earn your FCC** First Class License



# or your money back!

#### THERE'S A WORLD OF OPPORTUNITY FOR THE MAN WITH AN FCC LICENSE

All it takes is a few spare hours a week and NRI's FCC License Course to open the way to increased opportunities in Communications. With an FCC License, you're ready to operate, service and install transmitting equipment used in aviation, broadcasting, marine, mobile and Citizens-Band communications.

What does it take? Men with absolutely no training or experience in Electronics complete the course in 10 months. A Technician or man with some background can easily cut that time in half. And because NRI has a greater enrollment than any other school of its type, training costs you less than comparable courses offered by other schools. Further, YOU MUST PASS your FCC exams or NRI refunds your tuition in full.

Get full details today about NRI FCC License Course plus 9 other home-study instruction plans offered by NRI, oldest and largest school of its kind. Mail coupon for free catalog. There's no obligation. No salesman will call. NATIONAL RADIO INSTITUTE, Washington, D.C.

#### MAIL NOW for FREE CATALOG

NATIONAL RADIO INSTIT	UTE
Washington, D. C. 20016	19-095
Please send me complete information on F and other NRI courses, as checked below. (N	CC License Training o salesman will call.
FCC License Radio-T	V Servicing
Complete Communications Industri	lai Electronics
Aviation Communications	nics for Automation
Marine Communications Basic E	lectronics
☐ Mobile Communications ☐ Math fo	r Electronics
Name	Age
PLEASE PAINT	
Address	· · · · · · · · · · · · · · · · · · ·
CityState	Zip
ACCREDITED MEMBER NATIONAL HOME S	STUDY COUNCIL

SAN JOAQUIN VALLEY—SCM, Ralph Saroyan, W64PU—The new officers of the Fresno Amateur Radio Club are WA66BUH, pres.; WB66MZU, vice-pres.; WB6-KUG, seey. The following attended the ARRI, National Convention in San Jose, July 4-5-6, 1995; WA61PW, WA6

SANTA CLARA VALLEY—SCM, Jean A. Gmelin, W6ZRJ—Asst. SCM; Ed Turner, W6NVO, SEC; WA6-HVN, RM; W6QMO, V.H.F. PAM; W46RRH, Eight stations reported active on the ARRL Field Day this year, with a total of 31 transmitters between them. From our own operation, we know that there were many more who did not report to the SCM this year. In general we made a good showing for the section. Major plans for the month other than FD were for the 14th National ARRL Convention held in Sun Jose July 4th week end, W6QMO, RM, took a very active part in preparing the traffic booth, assisted by several of the section appointers. Your SCM and SEC were both committee members, W6RSY made the BPL in June, W6AGR is active on NTS nets and spends some time flying, W6YBV feels that there is too much emphasis on "iron men" in traffic nets and not enough on getting new blood into the system. We feel the same way, W6DEF is working NCN and tried SCYSN but found the net not operating much of the time. Hal worked at W6WWJ/6 during FD, operating on 20 meters, K6-DYX took a long vacation to Ohio during June and July, W66FHH is back in the section and working on emergency traffic work and olanning. W64UC is active July, WB6F1H is back in the section and working NCN, W6FLS is active on several nets and working on emergency traffic work and planning, W6AUC is active as OO and works DX including a sked each week end with KA2GE, WATWE has a Communicator II on v.h.t. and is busy making repairs, W6OII is now working MTN, W6AIT has been busy with school but finds some time for NON, W6SAW is busy with OO work, OBS and Navy MARS, W6RFF renews as ORS, WB6IZF, from King City, reports activity on 2 meters including observations of propagation. Ed works the Weather Net, K6EQE works 2 meters, Traffic; (June) W6RSY 605, W6AGR 176, W6YBV 129, W6DEF 115, K6DIX 90, WB6FHH 77, W6PLS 38, W6QMO 28, W6AIZ 22, W6AUC 10, W6OII 9, WA6TKE 9, W6AIT 6, W6RFF 5, W6SAW 5, WB6IZF 2, (Apr.) W6SAW 8.

#### ROANOKE DIVISION

NORTH CAROLINA—SCM, Barnett S. Dodd, W4-BNU-Asst, SCM; Robert B. Corns, W4FDV, SEC; W4MFK, RMs; K4CDZ, WA4ANH, PAMs; W4AJT, W44LWE, V.H.F. PAM; W4HJZ, The new CHOP at W4LEV, the Camp Ledeune club station, is W8AJZ, who sent in an FB report, W4HJZ says the ITT Kellogg non-club group in Raleigh operated FD as W4-UW8/4 and made approximately 200 QSOs in the 2-transmitter 150-watt class, W4EVN says he operated FD in the E. N.Y. section while on route to Massachusetts mobile 2 meters, and that there is plenty of v.h.f. activity up that way, W4BDU reports that his vertical antenna is overhauled and up again, K4FO says he is putting up a new 80-meter antenna, K4TTN says he operated FD both at home and at the club site, W4ACY says the Greenshoro Club, W4GG, was active on two of the June week ends, the V.H.F. Party and FD, Activity was good and FD was great this year, WA4PDS made the HPL for May, as did W4LEV for June, WA4FJM says the Triangle ARC included 6 and 2 at its FD station, W4LEN/4. says the Triangletion, W4LEN/4.

Net	Freq.	Time	Days	QTC	Mar.
NCN(E)	3573 kc.	2300%	Unily	181	K4CDZ
NCN(L)	3573 kc.	0300%	Daily	123	WA4ANH
THEN	3865 kc.	0030Z	Daily	31	K4WLV

### for the SWL, Newcomer, or Extra-Class Amateur


- Two-Week Trial
   90-Day Guarantee
- Trades Accepted Plenty of Free Parking

Whether you are a shortwave listener, a potential ham, a UHF enthusiast, or possess one of those rare two-letter calls, Trigger Electronics is where you will get the cleanest, most dependable, like-new equipment at sensational savings for such gear. And it performs as brilliantly as it looks!

### SEND FOR FREE PRICE LIST

Whether you want to buy a key, a code practice set, or a top quality receiver or transmitter, Trigger has the gear and is ready to get you started out right. Send stamped self-addressed envelope for free price list.

SPECIALS OF THE MONTH





(A small deposit will hold the unit of your choice on Lay-Away)

### STORE HOURS

**TELEPHONES** 

From Outside Chicago . . . . . PR 1-8616 Chicago Area Only.....TU 9-6429 Business phones with QTH Extensions



Electronics

# You

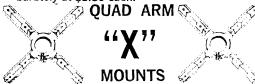
when you install a



### FIBERGLASS QUAD ARMS

First time ever offered at this unbelievable price. More than 2 years in R. & D. These full length mandrel processed reinforced Fiberglass arms are practically indestructible in application. Cross arms are reinforced at base and wire intercept points. Give your Quad a professional look with high reliability.

13 ft. Long. These Quad Arms can be purchased parately at \$5.50 each.



These rigid die cast mounts are poured from a special aluminum alloy bullion with low deterioration and fatigue factor. 2 in. hub diameter. Special "V" angle will handle any diameter quad arm from 1 in. to  $1\frac{3}{8}$  in. O.D. Comes complete with all necessary hardware.

Separately, \$5.95 each

### BOOM TO MAST "T" MOUNT

Die cast to true fit a 2 in. O.D. boom to a 11/2 in. O.D. steel mast such as popular T. V. mast. Complete with hardware.



Separately, \$4.95 each

### COMPLETE KIT PRICE

CONTENTS

\$59.95

8 Fiberglass Arms 2 Quad Arm "X" Mounts 1 Boom to Mast

"T" Mount

FOB Miami, Florida

1 Instruction Manual Designs by W8FYR — W4WSM

UNITED STATES FIBERGLASS CO. 5101 N.W. 36 Avenue Miami, Florida Traffic: (June) W4LEV 1764, WA4ICU 224, W4EVN 205, W4BDU 142, W4IRE 124, WA4PDS 101, W4LWZ 85, K4IEX 80, W4UWS 53, K4CWZ 43, WA4ANH 35, K4EO 24, KTTTN 20, WA4FJM 16, W4OTE 15, W4BNU 12, W4VSJ 7, W4ACY 2, K4CVJ 1, (Mlav) WA4PDS 295, W4UWS 85, K4HZP 70, (Apr.) WA4PDS 141.

SOUTH CAROLINA—SCM, Charles N. Wright, W4-PED—SEC: WA4ECJ. Asst. SEC: W4WQM. RM: WA4FFQ. PAMs: K4WQA (s.s.b.), K4OCU (a.m.).

Net SCN SCEN	Freq. 3795 kc. 3930 kc.	Time Daily 0000Z, 0300Z Daily 0030Z, Sun.	Sess. 57 29	$\begin{array}{c} QTC\\81\\13\end{array}$	$\begin{array}{c} QNI\\ 311\\ 216\end{array}$
SCSB	3915 kc.	1130Z, 2030Z Daily, 0100Z	30	151	1056

South Carolina hams mourned the death of W4IW, in South Carolina hams mourned the death of W4IW, in June, Lynn was general manager of the South Carolina Educational Television network, a national leader in FTIV, and a dedicated ham, K4P1E is recovering from his recent illness and we wish him a speedy return to full activity. Nine club groups, two non-club groups and one individual participated in Field Day activities. Competition will be rough for the State Council trophy! W4NTO, participating in 11 Frequency Aleasuring Tests in the past three years, in 35 measurements has averaged 3.6 parts per million error. Traific K4LNJ 88, W44PFO 52, W4WQM 44, K4CU 42, W4NTO 32, W4PED 26, WA4JHD 25, WA4OAZ 11, WA4ICF 10, K4ZHV 7, WA4HFA 2.


VIRGINIA—Acting SCM, H. J. Hopkins, W4SHJ—PAM: W5VZO/4, RANs: W4QDY, W4SHJ, W4ZM, W44EUI, Phone net managers: W40KN, K4SCL, W44EUXL, Most nets are reporting summer conditions in and attendance down, FD messages received at the SCM's office indicate some handlers need practice in standard message form, OESS W4UIS and W2UZN/4 report some very good U.S. and DX openings on 6 meters during June, W4ZM and W4MWH report attendance at the National Convention, W4EUL has plans to continue issuance of Virginia Ham. Let's hope his plans materialize, PAM Rob continues his visits to chibs and groups in the No. Virginia—D.C. area, K4-SCL has a new hobby which interferes with hamming somewhat—boating, W44AVP has joined the ranks of the many making personal phone calls for tolks in South and Central America, W4ZAU reports passing the Extra Class holders, submitted his comments to FCC on the current issue, Perennial contexter W4IUI took section honors in the Mo. & Ga, QSO Parties, W6-GGR/4 moved to El Salvador and WA4REU to Michigan. Rumor has it that W4TMM also has left the section permanently, Some report they are taking advantage of the standard Tenffer Te gan. Rumor has it that W4THM also has left the section permanently. Some report they are taking advantage of the summer slack to rebuild and remodel. Traffic: (June) W4DVT 298, W4NTR 207, W4ZM 194, W4NLC 188, W4RIA 183, WA4EVI. 162, WA4EDG 156, K4SCL 155, W5VZO 84, WA4PZF 64, WA4DAI 60, K4FSS 42, W34VII 39, W40KN 37, K4QIY 21, K4SDS 28, WA4AYP 37, K4I,MB 23, K4YCH 20, WA4FCS 19, W47AAI 16, K4GRZ II, W44KVR II, W4PTR 9, W44EHIM 7, W4-JUJ 7, K4BAV 6, K4VCY 6, W4LK 4, W4KX 3, K4PIK 3, K4NOV 2, (May) W4NTR 630, WA5JNS 448.

WEST VIRGINIA—SCM, Donald B. Morris, W8JM—SEC: W8SSA, RM: W8LMF, PAM: K8CHW, S.S.B. Net Mgr.: RSSIP, W. Vu, nets meet on 3570, 2800, 2903 and 3905 ke. Congratulations to WIUED on the excellent representation for ARRL at the State Convention, Jackson's Mill, Reelected as Phone Net Mgr.: K8CHW, New C.W. Net Mgr.: W8CKX, Mary, W8ZHIH, reports the 29.6-F-M, Net in the Wheeling area is very effective and growing, K8MYU activity was down because of summer school, WVN Phone reports 22 sessions, 489 stations and 87 messages, the C.W. Net, 20 sessions, 97 stations, traffic 144. First place in the Code Specious, 97 stations, traffic 144. First place in the Code Specious, 97 stations, traffic 144. First place in the Code Specious, 97 stations, www. W8HZA, WASOVT is a new OES, W1OVF and W1RNT visited state amneture and attended the convention, WVPON combined report: 27 sessions, 173 stations, 251 messages, Congratulations to K8TPF, the "Outstanding Amateur of the Year in West Virginia." WASENC, WASAPZ and K8GEP are competition for W8WIQ in the high-powered mobile s.s.b, field, WASCRW, W8RFD and W8RXW have new amplifiers, with "big" signals. The Black Diamond ARC held another successful Ham-Pienic Aug. 29 at Bluefield City Park, Teaffic; WASFIC 221, WASKIY 228, K8-TFF 223, WSCKX 102, WASKIY 97, WASKIY 30, WSMI 14, WASGI 16, KSRWW 48, WASKOX 44, WSHZA 30, WSMI 14, WASGI 16, KSRWF 6, WSCZT 4, WASALI 2, KSMHR 2, WASFIE 1, KSNNF 1, WSVOI 1.

### ROCKY MOUNTAIN DIVISION


COLORADO-SCM, Donald Ray Crumpton, KO-

# The Source For SWAN



### A Tremendous "TALKING MACHINE" The SWAN-350

5 Bands. 400 watts PEP input. Home station or mobile. Built-in transistorized VFO. Optional Crystal Calibrator and Sideband Selector. 10 thru 80 meters. Many extra features for maximum talk power \$395.



### Beautiful matching AC power supply SWAN Model 117-C


Built-in speaker, 800 volt DC for 400 watts PEP input to final amplifier. Silicon rectifiers throut. Complete and ready to connect \$85.

### 500-watt DC power supply. SWAN Model 412



### Spectacular new SSB Transceiver! SWAN-400

Fixed station or mobile, 5 bands, 400 watts PEP input. 10 thru 80 meters. Transmitter ALC with audio compression. Amplified AGC system, 8-meter functions automatically when receiving. HF crystal lattice filter ..., \$395.



For a ham-to-ham talk on all your needs, come to Harvey — midtown New York's leading ham center — and see:

Roy-W2CF Celso-PY4EH Richard-WA2FBH Elliot-WA2HDP Bert-K2IBK Anton-W2KWY Leo-W2LJA Jack-W2LZX Ron-WN2MZI Jerry-WB2NUZ Abe-W2QOA Harold-K2QOP Jerry-K2QPC Joe-W2TBJ

HARVEY RADIO CO., INC. OUR (38TH) YEAR

103 WEST 43rd STREET / NEW YORK, N.Y. 10036 / (212) Judson 2-1500

# NOW!

### TURNER SSB MICROPHONES FOR BASE STATIONS AND MOBILE RIGS

Now you can have single sideband microphones in both your base station and mobile rigs. Get both these fine Turner SSB microphones for just \$28.80, amateur net!

### **TURNER MODEL 454X**

The base station SSB microphone you asked for. Choice of PTT or VOX. Wired for PTT, it features two separate switching arrangements push-to-talk and lever-lock. Response: 300 to 3000 cps. Output: -48 db. Just \$15.90, net.



In Canada: Tri-Tel Associates, Ltd., 55 Brisbane Road Downsview, Ontario

Export: Ad Auriema, Inc., 85 Broad Street, New York 4, N.Y.

Name		 
Address	:	
City		

TTB—SEC: WØSIN. The recent floods and wind storms in Southern Colorado brought out many hams to assist in the emergency. Regular means of communications were at a standstill, but in a matter of minutes several stations were on the air with emergency power in the flood area and many more were standing by in the safe area to assist in vital traffic. Emergency incoming traffic was handled on one trequency while outgoing emergency traffic on another. The same applied to weltane traffic. Top efficiency was accomplished by all stations with ease and the cooperation was great. Stations in various areas stood by on a monitor basis to accome tions with ease and the cooperation was great. Stations in various areas stood by on a monitor basis to accept traffic. None of this could have been accomplished with band segregation. Many amateurs of all grades participated in this emergency and showed that they are the real top class of amateur ranks. Every one was a modern minuteman. Congratulations to the more than 100 participating stations. Net traffic: Columbine Net 184, High Noon Net 164, Traffic: WOYQ 183, KODCW 102, KOJSD 72, KOZSQ 48, WAØJTB 16.

NEW MEXICO—Acting SCM, Lowell E. Richardson, W5UBW—Asst. SCM: Kenneth D. Mills, W5-WZK, SEC: K5QIN. K5VXJ now sports a new Swan 400 from Raton. With the new talk power Owen helped pass some emergency traffic during the recent flash floods in the Raton area. W4WZK has moved from Albuquerque to Lose Cruces to take a new job at White Sands Missile Range. Another mover, W5CMK, has taken to the cool mountain town of High Rolls from Alamogordo. K5ONE now operates a new Corvair with his new SB-34. WA4IVW and K5RQL are dusting the air waves with a new NCX-5. Mac and Ken are a father-son team in Alamogordo. Mac is acting postmaster until a new postmaster can be named. WA5FLG is mobile with an SBE-33. The White Sands ARC held its annual swimming party. A good time was had by all. W5HJ has been spending time traveling between Albut. W5HJ has been spending time traveling between Albuquerque and Nevada, Traffic: WA5FLG 157, WA5DUH 107, W5UBW 63, WA5FFL 34, K5VXJ 34, WA5LZX 3.

UTAH—SCM, Marvin C. Zitting, W7MWR/W7OAD—Asst. SCM: Richard E. Carman. W7APY. SEC: W7—WKF. Section nets: BUN meets daily on 7272 kc. at 1930Z. UARN meets each Sat. and Sun. in 3525.5 kc. at 1930Z. UARN meets each Sat. and Sun. in 3525.5 kc. at 1930Z. Uard on 3987.5 kc. at 1500Z. Utah finally has a Worked All Counties award. It is available to all amateurs who can show proof of having worked an amateur in each of Utah's 29 counties. QSLs and one dollar to cover expenses should be sent to W7ZC. Springdale, Utah. Activity on BUN and UARN ZC. Springdale, Utah. Activity on BUN and UARN has been very good with more than average traffic moving for the summer months. Field Day was a big event in the state this year with at least four groups operating from high mountain-too locations. Almost everyone had a ball (and a snowball, too!). Traffic: W7OCX 253. W7-VTJ 62. W7MWR 33, W7LOE 30, K7COM 25, K7SDF 18, WA7ADK 5, W7BAJ 1, K7RAJ 1.

WYOMING—SCM, Wayne M, Moore, W7CQL—SEC-W7YWE, RAI: K7IAY, PAMS and OBS: W7T7K and K7SLM. Nets: Ponv Express, Sun. at 0800; YO, Mon., Wed., Fri. at 1830 on 3610; Jackalope, Mon. through Sat. at 1230 on 3920. The Cheyenne Club won the Field Day trophy presented by your SCM. So, start getting ready now to attempt to take it away next year. Remember, whoever wins it 3 times gets to keep it. The hamfest is over and was enjoyed by all, W7IDO is in the hospital recovering rapidly and may be home any day now. K7IVK is back on the air again after surgery. It's nice to hear her voice again. K7SLM has a new daughter-in-law. K7AHO has a new son-in-law, W7VB was elected chairman of the 1966 Wyoming Hamfest with W7QPP as assistant, Traffic: K7POX 33, K7QJW 20, K7WRS 11, K7SLM 3, W7VNJ 3, WA7BPO 2, W7-TZK 2. TZK 2.

### SOUTHEASTERN DIVISION

ALABAMA—SCM, William S. Craits, K4KJD—Asst, SCM/SEC: William C. Gann. WANML. RAI: WA4EXA, PAMs: K4NSU and K4WHW. K4WWP has agreed to be NM of the AENP evening session until Sept., when he leaves for Arizona. New officers of the Hirmingham Club are K4HAL, pres.; K4WOP, 1st vice-pres.; W44-HKZ, 2nd vice-pres.; W4MHG, seev.; K4WOQ, treas, Officers of the Huntsville Club are WA4KMA, pres.; W4WLG, vice-pres.; W4DBQ, seev.-treas.; K4VIL, asst, seev.-treas. W4YXW was voted Amateur of the Year by the Huntsville Club. June section reports (times GMT): (times GMT):

Net	Freq.	Time	Days	Sess.	Ave. Tfc.	Ave. QNI
AENB.	3575	0100	Daily	31	2	6.4
AENM	3965	0030	Daily	30	3.4	41.2
AENP	3955	1230	MonSat.	26	1.2	13.8
AENP	3955	2400	Daily	34	1.5	13.7
AENR	50.55	0115	Wed./Fri.	9	, 22	16
AENT	3970	2230	Daily	29	1.06	5.7





# WRL

HAS
37 HAM
and CB Specialists—fo
give you
The Best
Service
Anywhere!



DRAKE Collins
HALLICRAFTERS
and many

more!

# WORLD RADIO LABORATORIES

THE HOUSE THE HAMS BUILT"

WRL'S ALL NEW 1966 CATALOG IS FILLED WITH FANTASTIC VALUES. HUNDREDS OF ITEMS AT THE LOWEST POSSIBLE PRICES — ORDER YOURS NOW! IT'S FREE!



### DON'T GAMBLE!

Trade with the World's Most Recognized Dealer in Amateur and CB Equipment.

You can depend

- THE VERY BEST SERVICE
- HIGHEST TRADE-IN ALLOWANCES
- LOW-BUDGET PAYMENTS WITH WRL'S CHARG-A-PLAN
- OUR CENTRAL LOCATION MAKES SHIPPING CHARGES MUCH LESS
- NO DOWN PAYMENT
- FREE TECHNICAL ADVICE

# A BREAK-THROUGH



### IN THE SSB PRICE

--with DYNALAB'S Sensational New Three-Band Conversion Kit for the HW12, 22, or 32 Transceivers.

A few hours of construction and color coded wiring result in a three-band unit for the "HW" transceiver. A turn of the bandswitch actually produces the same circuitry of all three transceivers.

### Here are the results:

- Coverage: 14.2-14.35, 7.2-7.35, 3.85-4.0 Mc. (Full 75 meter coverage with THW12)
- Operation: LSB on 75 and 40 USB on 20
- Calibration:
   2 Kc on original dial
- Receiver Sensitivity:
   1 μν for 15 db signal plus noise/noise ratio
- Stability:
   200 cps after 20 min. warm-up under normal ambient conditions
- All other specifications: UNCHANGED.

### FEATURES AND HIGHLIGHTS

- ★ Well laid out assembly modeled after the famous Heath manual
- ★ 90-day parts guaranteed and replacement
- ★ Free technical assistance and factory repair service at minimal charge.
- ★ Highest quality components throughout

PRICE \$49.95 Ppd USA proper

ELSEWHERE, ADD \$1.50 FOR SHIPPING

HW12 owners order kit model THW12 HW22 owners order kit model THW22 HW32 owners order kit model THW32

### DYNALAB COMPANY

215-28 Spencer Ave., Queens Village, N.Y. 11427

WA4SBD is in a new QTH, W4HFU has a TR-3. Glad to see all who attended the K4KJD picnic. Everyone will be getting set for the Sweepstakes; remember the trophies for Alabama winners. I have had good response to my request for OO applicants; it vou are qualified and willing to serve let me know. K4FJZ is planning to get together with other OESs to try to coordinate their efforts. Traffic: (June) W4NML 111, W44EXA 77, WA4DYD 51, WA4JWS 39, K4KJD 32, K4-WWP 31, K4NUW 29, K4BSK 26, K4GXS 17, K4WHW 14, K4WOP 14, K4NSU 12. W4YNG 12, W44RES 9, W4YRM 7, K4ANB 6, K4FZQ 5, WA4EBS 2, W4DGH 1, (Alay) WA4TID 70, WA4HKZ 38, WA4AML 6.

EASTERN FLORIDA—SCM, Albert L. Hamel, K4SJH—SEC: W4TYT. RM C.W.; W4LUV. RM RTTY: W4RWM. PAM S.S.B.; W40GX. PAM 40: W4SDR. PAM 80: W4TUB. PAM V.H.F.; W4RMC. At this writing K4SJH is on vacation up Connecticut way with a side trip to ARRL Hq. and W1AW. Your SEC has the honor of writing this column. W4UF and W4VWL were busy logging 00 reports this month. W4UF turned in over 50 and not a one in Florida. W4MVB, in Jucksonville, plus 5 others had a v.h.f./u.h.f. DXpedition to Mt. Mitchell, N.C. Aug. 14 and 15. They used c.w./s.s.h. on 432 and 145.2 Mc. Details later. W44STJ, Hollywood, worked KP4JM with 9 watts on 6 meters with a transistorized rig. Can davone top this? About 18 Florida elubs participated in FD. Traffic is down this month but according to reports participation in our Florida ARPSC nets remain high. The hurricane season is upon us once again. Are you ready? Sign up in AREC with your EC and stand by for action. K4FMA, Miami is off for ET3-Land. Look for him on 20-meter s.s.b. W4DFZ. Vero Beach is hack on GN/QFN after an eve operation. The So. Fla. V.H.F. Tfc. Net is going full blast with improved v.h.f. coverage, it meets at 01002 on 50.200 Mc. Many stations report vacations to the north-land. E. Fla. SEC reports an all-time high AREC-wise with 1640 members. Welcome to new EC8 W4FPC, W4DVR, W4CKB, W44SCK, WA4HUW, W4-KRC and K4KRG, Public Services is here to stay. Are you doing your part? Traffic: (June) W4KIS 702 W44-BAC W44WBT 24, W44BGW 24, W44FWB 24, W44FWB 102, W44-BAC 84, W44FWB 24, W44FWB 27, W44FWB 28, W44FWB 28, W44FWB 28, W44FWB 21, W44FWB 28, W44FWB 21, W44FWB

GEORGIA—SCM. Howard L. Schonher, W4RZL—Asst, SCM: James W. Parker, Sr. W4KGP, SEC: W4-SAZ, RM: W4DDY. PAMS: K4PKK. K4YZE, WA4-HSN, WA4JSU, WA4IQD received a Thomas Jefferson Fellowship in Political Economy at the U. of Va. W4-HOS, now in Miami. is planning a de luxe station at the new location. The Georgia Training Net welcomes new members on 3718 kc. at 1700 EST. Will tune for rockbound stations. W48AZ injured his keving hand, WA4GYO has a new SB-300. See you at the Griffin Ham Picnic Sept. 13. WA4PSA is DXing with an electronic keyer. W4NT has a new HT-37. WA4LMY a new SB-200 linear and WA4PRZ a TR-3. K4AIP had a bad fall from a cliff while exploring a north Georgia cave. The Athens Radio Club is back in its quarters after steam damage, but the club station is not on the nir as yet. K4NFP converted a t.r. switch to a 6-meter receiver, test use I have heard for one yet! WA4TYW is on 432 Mc. with a 6AF4. WNAAIU has a new 60-ft, tower and an eleven-element beam for 2. W4TFL/4 now is onerating all bands with inverted "V8" and quads. WN4-UQW is using a Swiss quad. K4TKM is acting as net manager of GSN for July and August. Many operators are reporting summer yacations rather than traffic, Tealic: W4DDY 141. W48AZ 141. WA4UJN 101, WA4-UYT 95. WA4GAY 81, K4NFP 59, K4TKM 54, W44-UYT 95. WA4GAY 81, K4NFP 59, K4TKM 54, W44-UYT 92, WA4JSU 10, WA4BVD 7, WA4WKZ 4, WA4AJU 3, WA4JJX 1.

WEST INDIES—SCM, Jose E. Saldaña, KP4JM—CD Radio Officer: KP4MC OSL Mgr.: KP4YT, OBS: KP4BRN, KP4BRM is now EC. Tony will organize an AREC net on 80 and is also giving weekly c.w. and technical instruction to a group of local boys, KP4RAN will organize the 6- and 2-Meter Not on 50,150 Mc. Fri, at 0300 GMT, KP4FD, the PRARC station, will be back in business at Red Cross Hq. Bldg, with a complete Hallicrafters line, a Gonset G-50 on 6 meters, Tri-ex 60-ft, tower, emergency power plant and a Telerex Tribander beam, U.S. Airforce MARS is very active on 6 meters with nets on Sat, at 1100 GMT on

Live Better Electronically With

# ELECTRONICS



### Shop At The "World's Hi-Fi & **Electronics Center"** Radio Tubes and Parts • Cameras • Auto Accessories • Musical Instruments • Tools • Books For Widest Selection, **Low Prices**

LAFAYETTE

1966 Catalog 660

# **512** Pages

Featuring Everything in Electronics for HOME • INDUSTRY • LABORATORY from the "World's Hi-Fi & Electronics Center"

### SEE OUR EXCITING SELECTION OF HAM GEAR

10-80 METER DUAL CONVERSION RECEIVER WITH MECHANICAL FILTER MODEL HA-350



PROFESSIONAL-QUALITY 4-TUBE COMMUNICATIONS RECEIVER MODEL HA-225



NEW! DELUXE 50-WATT PEP TRANSISTORIZED MOBILE LINEAR AMPLIFIER MODEL HA-250



Mail the Coupon Today for Your FREE 1966 Lafayette Catalog 660

Use Lafayette's Easy-Pay Budget Plan No Money Down...Up to 24 Months to Pay Satisfaction Guaranteed or Money Refunded

NEW YORK Brooklyn Syosset Manhattan Jamaica Scarsdale Bronx

STORE LOCATIONS **NEW JERSEY** Newark **Paramus** 

Plainfield

MASSACHUSETTS Boston Natick MARYLAND Mt. Rainier (Wash, D. C. Area)

LAFAYETTE Radio ELECTRONICS

Dept. VI-5, P.O. Box 10

Syosset, L.I., N.Y. 11791 Send me the Free 1966 Lafayette Catalog 660

Zip ...... (Please Give Your Zip Code No.)



### 3 ELEMENT FULL SIZE BEAM

A real DXer's beam with full .15 wave element spacing (20' 6") boom for maximum gain and front to back ratio. Full size 1\(\frac{1}{2}\)" elements for broad band coverage. Reddi Matched for direct 52 ohm coaxial feed. This is a built-to-take-it beam of all beavy-duty construction for of all heavy-duty construction for years of trouble-free performance.

Amateur Net \$77.50



### 2 ELEMENT FULL SIZE BEAM

For DX-ing in a limited space this 2 element heavy-duty beam provides full size performance on a 10' boom. It has excellent forward gain, broad band coverage, and direct 52 ohm Reddi Match feed.

Amateur Net \$45.00

### SQUALO OMNIDIRECTIONAL DIPOLE



For apartment dwellers, expeditions, small lots, and limited budgets, the Squalo provides omnidirectional coverage, and full size performance in compact dimensions, only 8' square.

Amateur Net \$29.50

For complete information see your distributor or write Dept. A-1.

621 HAYWARD ST. MANCHESTER, N. H. CUSH CRAFT



and-crafted desk pen: name and/or call letters permanently embedded in deep plastic. Colorful sea scene or abalone pearl background. Base: 2½" x 3¾" x ¾". Felt back

\$8.00 Postpaid including pen

Jewelry: Letters embedded in suitable shapes. Plain, abalone, or glitter on white background. Other colors on request. Post-

naid. Lapel pins Key tags \$1.75

Print name and call letters plainly, Give choices, if any, for back-grounds and tie clip color—gold or silver. Delivery within 4 weeks. Pa. residents add 5% tax.

ANDCRAFTS (ex-LU2DII/CX2CD) P.O. Box 245

DIAZ HANDCRAFTS Pine Grove Mills, Pa. 16868

LEARN CODE

### Code Sound Language!



CSL NR 1 & NR 2 (1 tape) for the prospective Novice, Technician, General or Amateur Extra First. 3 to 25 wpm.

CSL NR 3 & NR 4 (1 tape) for the advanced operator with a sincere desire to copy code sounds at rapid speeds. How to copy behind, etc. 25 to 55 wpm. Both tapes, plenty of copy—plain and scrambled, numerals and punctuation.

Magnetic tape, 7" reel, dual track, 2 hours. Immediate delivery. Send check or money order. (Specify which tape.) \$6.95 each.

Both tapes on one order, only \$13.50.

SOUND HISTORY RECORDING Box 16015, Washington, D. C. 20023

49.980 Mc. KP4s KE, BRI, BRJ, ANG, BPE and JM are always present at roll call. KP4CH is using a GSB-201, HT-32. Drake 2A and a new 3-band quad antenna and is on 21.442 kc, at 2200 th 2300 GMT nightly. KP4-LA is Heath all the way with SB-200, 300 and 400. The four-element quad is being reworked to include two elements for 10 and 15 meters. Also RTTY is being permanently installed. KP4CNU operates 7010-kc,/14,-020-kc, c.w. 500 watts, 14, 275, s.s.b. and intermittently signs KP4CNU/KV4 from VI. ou 7006-kc/14,012-kc, c.w., 750 watts. Traffic from HI-Land still is coming through with KP1s BBN, TL, BL, JM and BEP taking care of traffic for the San Juan area. H78LGN came to S.J. for a visit; she is the only XYL in Santo Domingo handling traffic on a permanent round-the-clock basis, H18JNM, H18KHS, H18RO, H18JDA and H13DAC are the most active hams constantly on the air, KP4BBN recently was visited by H13JR, H13FM, H13ABB and H18ONZ, KP4BAN has a new 6-meter linear, KP4WR is on s.s.b, KP4BJU is off to study engineering at Georgia Tech, and KP4BJD is doing likewise in Ann Arbor, Mich, KP4BJG is inactive at present.

WESTERN FLORIDA—SCM, Frank M. Butler, Jr., W4RKH—SEC: W4MLE, PAM: K4NMZ, RM: W4BVE. Section net report :


Freq.Time Days WFPN 3836 kc. 2300% Daily

WFPN 3836 kc. 2300Z Daily 30 342 95
Club groups from Pensucola, Ft. Walton, Panama City and Tallahassee competed in Field Day. Pensucola: W4FDL has a new RR-3; W4AlUX has a Swam 350. K4HYL moved to a new QTH across town. WN4AJN is a new ham with a DX-20 and HQ-150. W4UL and the V.H.F. Club demonstrated s.s.b. at the USO Hobby Show. The PARC. W4UC, operated in FD from Bayou Grande with S/Line. K4QOJ/BDF operated FD from Santa Rosa Island, aided by K4LAN, K4YND and K4SGR. W.44WKL is interested in 220-Me. skeds. Fort Walton: The July 4th 2-meter transmitter hunt was won by W440FN. New antennas for 10 and 2 meters were installed at City Hall C.D. Hq. W4RKH scaled a 150-ft. water tower to install the 10-meter ground plane! The EARS. W4SRX, put its new Swan 350 to good use during Field Day. K4CUC has a new 758-3B. W4BVE gets latest weather bulletins via RTTY from Miami. Chipley: WN4WUV has moved to Marianna. Panama City: K4MAC passed the Extra Class exam. K4-MZA has a Swan 210. Tallahassee: W4ADCN is mobile with a Twoer. WN4YGO and WN9NEW/4 are two new Novices. W4MLE took in the National ARRL Convention in Galitornia, Traifie: (June) W4BVE 19. K4SOI 5. (May) K4NMZ 92.

### SOUTHWESTERN DIVISION

ARIZONA—SCM. Floyd C. Colyar, W7FKK—SEC: K7NIY. RMs: K7NHL, K7TNW. PAM: W5CAF. Appointments: K7NHL as RM. W7QHE received the ARRL Code Proficiency certificate for 30 w.p.m. K7-UTF has been awarded membership in the SCN. Congratulations to K7NHL on his appointment as manager of the Twelfth Area Traffic Net. Members of the AARC were privileged to hear a very fine talk on v.h.f. presented by W1HDQ, V.H.F. Editor of QST. We wish to thank K7VOR for making arrangements for this fine program. K7RUR reports that 15 QCWA members and their XVLs enjoyed a fine picnic at Prescott. Ariz. K7NII has a new 432-Mc. 32-element colinear antenna completed, along with a 2C39 amplifier for 432 Mc. It is with deep regret that we report that W7PLM. of Tucson, has become a Silent Key. Very fine activity reports were received from Official Experimental Stations W7AYY, K7NII and K7OFL. W7AYY has put up a 144-Mc. three-element vertical beaun. The Scottsdale Amateur Radio Club, Inc., W47APE, has a new 60-ft, tower ready to be erected at its new station site. Also, thanks to the hard work of K7GPS, K7MJC and K7-KAV the club has a new constitution. Traffic: K7NHL 360. W7FKK 36, W7QHE 9, K7RUR 2.

LOS ANGELES—SCM, H. G. Garman, W6BHG—Asst. SCM/SEC: John A. Vaidean, W86JGA, PAM: W60RS, RMs: W86BBO, W6QAE, W6BHG, BPL regulars plus new addition K6HWV were K6EPT, K6YVN, WB6BBO, W6WPF and W6GYH, W86BBO made the BPL even though busy with convention planning. WB6KVA received the W6OZ 22-wp.m. certificate trying for 25 w.p.m. The San Fernando Valley Radio Club reports good coverage on 2, 6 and 10 meters and has the 220-Mc. Net on Sun, at 8 P.M. local time, WA6-NUA reports 5 states confirmed on 50 Alc, with low power, still working on 220-Mc. gear, WA6OWZ has a home-designed and constructed 6- and 2-meter rig, a





send today for your 508-page

\*\*DILLIED\*\*
1966 CATALOG



# the catalog every ham uses biggest selection, biggest savings

It's your one dependable source for everything in station gear, for everything in electronics. You know, too, you can rely on our staff of over 100 licensed hams to give you the kind of ham-to-ham help you want—in every way. Get the 1966 Allied Catalog now—it's invaluable for your shack.

in every way. Get the table for your shack.

FREE send for it!

get every Ham buying advantage—plus top dollar for trade-ins



**EASY TERMS, TOO** 


Use the Allied Credit Fund Plan-over 24 months to pay.

ALLIED RADIO

serving the Amateur for 45 years

100 N. Western Ave., Chicago, III. 60680
☐ Send FREE 1966 Allied Catalog.
Name
Address
CityStateZip





### LOOK! A NEW ELECTRONICS SLIDE RULE WITH COMPLETE INSTRUCTION COURSE

Professional 10" all-metal Electronics Slide Rule. Designed specifically for technicians, engineers, students, hobbyists. Has special scales not found on any other rule. Enables you to solve electronics problems quickly, accurately. Made to our rigid specs by Pickett, Inc. Slide Rule plus four lesson AUTO-PROGRAMMED Instruction Course with grading service, and top-grain leather carrying case . . . a \$50 value to less than \$201 Send coupon for FREE booklet. Cleveland Institute of Electronics, Dept. QT-107. 1776 E. 17th St., Cleveland, Ohio 44114.

SEND COUPON FOR FE	REE BOOKLET
Cleveland Institute o	of Electronics
1//6 E. 17th St., Dept. QT-107, Cleveland, Ohio 44114	ELECTRONICS
Please send FREE Electronics Slide Rule Booklet, SPECIAL BONUS: Mail coupon promptly and get FREE	SLIDE RULE
Pocket Electronics Data Guide, too!	GET THIS FREE!
NAME (Please Print)	
ADDRESS	COUNTY
CITYSTATE	ZIP
A leader in Electronics Train	ing since 1934

rarity these days, K6UMV received his 2nd-class phone license. K6HV reports a good time on Field Day. W6NKR is recovering from a hectic month with the XYL and jr. operator in G-Land, W6HUJ is rebuilding. W6SRE is changing QTH to Belmont Shore. W60Z still is chasing "shadows" from 80-meter harmonics. W6SRE is changing QTH to Belmont Shore. W60Z still is chasing "shadows" from 80-meter harmonics. W6FUZ now has Extra Class. W6HBD is putting up a forls-meter quad. WA6GAG has the repeater in operation on 2- and 6-meter input. Thanks to WA6KYS, WA6VHC, WA6WIZ, K6YUL, W6FNE and, of course. WA6GAG for the help in this project. The Salvation Army Disaster net again will be at the L.A. Fair in Pomona. WA6DTG reports that EARN "SET" results were very successful and covered Central California and Western Nevada and had a good coverage of Southern California. Palisades Amateur Radio Club officers are WA6OKZ, pres.; W66GOX, seey.; K6MVX. treas.; K6HV, editor. Inglewood Amateur Radio Club officers are WA6OKZ, pres.; WA6BNB, vice-pres.; K0ZTI, rec. seev.; W86GHM, corr. seey.; W86ETG, treas.; WB6KY, sigt. at arius. It is gratifying to see more Form Is coming in but in order to give better service to you it is requested that you put your full QTH including Zip code in your return address on the card. Support your AREC group, it is interesting and inspiring work. The Southern California Net (SCN) operates on 3600 kc, at 0300Z daily with W6AQE as net mer. The address of SEC W86\_UGAL is 8271 Dayman Street, Long Heach. Calif. 90815. Traffic; June) k6EPT 1062, k6YVN 667. K6IWV 566, W86BBO 564, W6WPF 520, W6GYH 501, K6MDD 290, W6QAE 209, W86JGA 151, W6FYD 191, W6EWF 191, W6EWG 14, W6EWG 120, W6WF 21, W6EWG 14, W6EWG 15, W6FYD 181, W6EWG 15, W6FYD 181, W6EWG 21, W6EWG 22, W6UVY 18, W6EWG 21, W6EWG 31, W6EWG 21, W6EWG 31, W6EWG 41, W6EWG 21, W6EWG 31, W6EWG 41, W6EWG 22, W6EVG 41, W6EWG 21, W6EWG 41, W6EWG 42, W6EWG 41, W6EWG 42, W6EWG 41, W6EWG 41

ORANGE—SCM. Roy R. Maxson, W6DEY—Nets: SoCal 6, 50.4 Mc., messages 347, check-ins 1174, per K6DLM; 246 Net. 115.08 Mc., messages 101, check-ins 640, per W.46CXB; Orange County Traffic Net. 145.62 Mc., messages 30, check-ins 311; with liaison between 246 and OCTN by WØZUV/6 and W6DNA and WB6ERG, net mgr. AREC forms were received from WN6PDD Redlands, W6RGM Yucca Valley, K4PXY/6 Fountain Valley, K6ZBQ Huntington Beach, WA6GQJ Olancha, WB6HBF, WB6JQF Buena Park, WB6AXT Ansheim, WB6LGO Garden Grove, WB6JFZ Los Alamitos and WA6STC Lakewood, W6FB got a "150" sticker for DXCC and visited W0FQY and W0HN in St. Louis, EC K6LJA reports 31 members and 3 test runs for Orange County AREC. Some National ARRL Convention goers from Orange were W0OPX/6 Eagle Mtn.; WB60JT, WB6JIHL Ansheim: W60HK Tustin; W6-TIN, WA6QWN, W6PJU, W6DEY and Doc Kalin, Santa-Ana; K6YCX Ontario: WA6TYOR IdelWidd: W6JY Laguna Beach: WA6ROF, WA6YWN Orange; K6GMA Garden Grove: W6NGN Buena Park, W6CK now is on from IdelWidd. Traffic: WA6ROF 112, W6-DNA 80, WA6KVA 50, K6IME 39, W6WRJ 37, WA6-CXB 13, W6CK 6.

CXB 13, W6CK 6.

SAN DIEGO—SCM, Don Stansifer, W6LRU—Between June 25 and July 5 members of the San Diego County AREC, ARPSC and RACES manned the c.d. mobile van at the San Diego County Fair and handled nearly 1300 pieces of traffic, Doing veoman duty as outlets were W6VNQ, K6BPI, W6EWU, WB6JUH and W6, BGF, New officers of the V.H.F. Club are W6NLO, pres.; and WA6OSB, vice-pres, WA6ZXJ resigned as pres, because of military orders, W1HDQ, Mr. V.H.F. from ARRL, Spoke at a special v.h.t. meeting in late June. WB6MXA received a Section Net certificate for his work on SCN, Asst, SCM W6EWU and his XYL have left for a tour of the Orient, W6VNM replaces him on the 3825 kc. Sun, morning net, OES W61EX reports many short-skip openings on 6 meters, WB6-GMM earned BPL for the first time in June, WN6MISE graduated from Fallbrook High in June, WA6HUX was home during the summer from his studies at Stanford. This column will appear in QST at about the same time you receive ballots for an SCM election. All ARRI members are reminded it is their duty and privilege to vote for the candidate of their choice, Traffic: W6YDK 7520, K6BPI 4039, W6IAB 3923, K6LCO 6 1287, W6VNQ 702, WB6JUH 530, WB6BMM 210, WA6ZWR 51, W6-BGF 32, WB6KNN 30, K6LKD 17, WA6UUO 15, WA6-TAD 11, W6LRU 8.

SANTA BARBARA—SCM, Cecil D. Hinson, WA6-OKN—RM: W7WST/6. Field Day has passed and the best reports of activity in the section are coming from W6AB, the Vandenberg group, Bands operated were 75, 40, 20 and 2 with the location at Oreutt Hill. In addition, this very active club participated in a hobby

### A WINNING PAIR...



the Swan Mark I

LINEAR AMPLIFIER



the Swan 350

TRANSCEIVER

Answering the need for a good quality linear in the medium price field, Swan has developed the Mark I. 2000 watts PEP input, two 3-400Z Triodes and the usual Swan reliability make the Mark I a perfect partner for the Swan 350.

the Mark I \$425

Less tubes

ress (unes

the Swan 350 \$395

Pair 3-400Z Triodes

\$493 Including tubes





HENRY RADIO and SWAN, two leaders in the field, are dedicated to designing, producing and distributing the finest equipment available. For 38 years the Henry family has been involved in using and selling shortwave apparatus. For personal attention to your communications needs or problems, please call, write, or come in.

TED HENRY W6UOU BOB HENRY WOARA WALT HENRY W6NRV

6% FINANCE CHARGE • 10% DOWN OR TRADE-IN DOWN
• NO FINANCE CHARGE IF PAID IN 90 DAYS GOOD
RECONDITIONED APPARATUS. Nearly all makes and models.
Big savings! 15 day trial — 90 day warranty. 90 day full trade back on new apparatus. Write for bulletin.



Butler 1, Missouri 816 679-3127 11240 W. Olympic, Los Angeles, Calif. 213 477-6701 931 N. Euclid, Anaheim, Calif. 714 772-9200 431 E. Green St., Pasadena, Calif. 213 684-0861 6116 N. 27th Ave., Phoenix, Ariz. 602 AM 4-3895

"Worlds Largest Distributors of Short Wave Receivers"



IN YOUR CAR!!!

WITH A TERADO POWER INVERTER!

Plenty of A.C. Power for your A.C. Transmitter and Receiver is available from your car, hoat or plane battery. Just add a Terado inverter to change the 12 volt direct current to 110 volt, 60 cycle alternating cur-

rent, stable within 1/2 cycle, in spite of changing input or load. Also operates tape recorders, signal generators, grid dippers, tube testers, etc. Models from 15 to 600 watts, both vibrator and transistor types.




See your electronic parts jobber, or write:

CORPORATION

1061 Raymond Avenue, St. Paul, Minn, 55108 In Canada, Atlas Radio Corp., Ltd., Toronto, Ont.

TRANSTENNA 102A

A PRESELECTOR SECOND TO HONE AND A T-R SWITCH BEYOND COMPARISON



Muting circut breaks between dots and dashes. Through operating positions for unity gain on all frequencies.

MODEL 102A \$69.45 (Add \$7 for Sidetone)

15 DAY TRIAL Return For Full Refund If You Burn It Out Or Are Not FULLY PLEASED

- Std. coax coupler Monitored
   (Amtrito feedline) switching
   No TVI or Full Legal

- Suck out

  30 DB Min. Gain

  (10-80 mtrs)

  No Effect on

  CW Sidetone
  - (ontional)

Write or Free Literature

102B \$59.00 (excludes revr muting) 33 Myrtle Avenne, Cedar Grove, N. J. Tel: CEnter 9-6412

FICHTER ELECTRONICS



\$10 net ppd. in U.S.A. **BROAD BAND BALUN** 

Flat in the amateur bands from 3 to 30 Mcs. • Full legal power • Fully weather sealed . Matches coax to antenna or balanced line. . Improves efficiency and radiation pattern.

Two models, 1 to 1 or 4 to 1 impedance ratio Size 114" OD x 4" long. Wt. 4 oz.

FUGLE LABS 1835 Watchung Ave., Plainfield, N.J.

show recently in Santa Maria where amateur radio was show recently in Santa Maria where amateur radio was the highlight except for a brief period of QRM from a 500,000-volt Tesla spark demonstration, K6AAK apparently got the word after buying a new linear and a new tower because he turned up with a new car for the NYL. Your SCM spent the month in Boston attending a special summer session at M.I.T. and as a result has very little news this month. Traffic: WB6result had DPV 30.

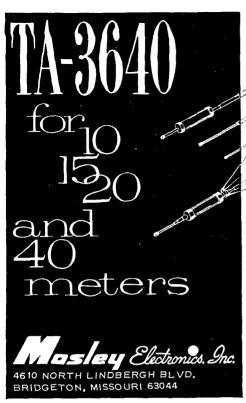
### WEST GULF DIVISION

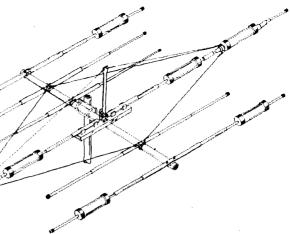
WEST GULF DIVISION

NORTHERN TEXAS—SCAI, L. L. Harbin, W5BNG
—Asst. SCAI: E. C. Pool, W5NFO, SEC: W5PYI, PAM:
W5BOO, RM: W5LIR. W5PYI has accepted the appointment as SEC for Northern Texas effective June 1,
James served as SEC under W5TFP and has been fcC
for Parker County for the past eight years and has
done a fine job in both positions. I had intended to
make this announcement last month but as many of
you know I was hospitalized and unable to make a report, I want to thank each of you for the many cards
and well wishes I received. W5GNE and KA5JIJ relayed
your messages as did the nurse in charge of the eveuing trick, who is the beautiful daughter of W5VLF.
Field Day 65 is history and from reports all went well.
Field Day messages were received from W5ABF, W5AW, WA5CRF, W5EAX, W5FC, W5GZG, W5NCE, W5SJZ, K5SLD, W5TSV and K5WAT, W5QKF, W8st Gulf
Division Director, was guest speaker at the Dallas ARC
Danner Meeting July 8, More than 89 annateurs from the
Dallas area enjoyed the fine dinner and program, I re-Dallas area enjoyed the fine dinner and program, I regret not being able to furnish a report of the activities gret not being able to lurinsh a report of the activities of various amateurs in the recent tornadoes and floods in this section but I understand a fine job was done by all. Traffic: (June) K5DBJ 111, W5VFM 199, WA5EVS 79, W5LR 10. W5BCB 6. (May) W5CVB 132, W5VFM 122, WA5EVS 67, K2EIU/5 30, K5UOR 28, WA5JIJ 10.

OKLAHOMA—SCM, Bill F. Lund, K5KTW—Asst. SCM: Cecil Andrews, W5MFX, SEC: K5DLP, K5-V0Z/5 made over 1000 QSOs during Field Day using 4 transmitters. K5MBK is back from DL-Lund and WN5NAP is a new Novice in Lawton, W5NBI advises a very slow check-in on OLZ and SSZ and would like to see more check-ins. It looks like K5TEY has been carrying the whole load for Oklahoma as she had a traffic total of 1112 for June. This shows that there still are some who believe in and practice what their annature liceuse means to them, WA5MJA has a new Ameco TX-62. W5UYQ, K5VWQ and W5EHC all are eagerly awaiting delivery of new Drake TR-48, W5UZX is rebuilding his 833 final amplifier, K5BBA reports that W45MBL is a new General and WN5MXQ a new Novice in Bartlesville, At the June meeting of the Bartlesville Anateur Radio Club, the tollowing were elected: W5-NML, pres.; W5VKY, vice-pres.; W45JSE, secytress, K3UZL has added a new kw, final to his NCX-3, W8CXXY5, a student at Central Pilgram College, acquired an XYL and his father, W45LET, tied the knot. I would like to take this time to thank K3BBA for his faithful reports each month, Bill has worn out four SCMs, but without his fine reporting, the SCM's job would be much harder. Again thanks, Bill, Traffic K5TEY 1112, W5NBI 38, W5UYQ 28, K5DLP 25, K5-KTW 23, W5MFX 23, W5PML 22, W5EHC 14, KQ-BWN/5 13, K5MTC 7, K5OCX 3.

SOUTHERN TEXAS—SCM, G. D. Jerry Scars, W5-AIR—SEC: K5RDP, PAM: W5ZPD, RM: K5ANS, Again amateur radio came to the front as many stations in West Texas furnished communication during the Sanderson Flood, Congratulations, fellows, on a job well done, K5IIZR, W5GL and W5EZY, all San Antonio, have been working the Eve Bank Net. A worthy cause, WA5MOE is on vacation in Europe with his tamily, K5ANS now has an antenna at his apartment, Frank was doing a mod job with a ware langing out of the WASAUCE is on vicinition in Europe with his tamily. KSANS now has an antenna at his apartment, Frank was doing a good job with a wire hanging out of the window. W5TUU moved to Dallas, K5KSE is the new president for W5AC at College Station. A nice job was done by K5BDC during the last year. W5ABQ is busy with traffic and emergency nets. W5AUM advises you to check your gear and antenna, He was trying to help out during the Sanderson Flood and found his antenna touled up. Good advice for all. Check your gear and emergency power supplies. The hurricane season is here. W460HP/5 and WN5NEP are the proud parents of an 8-lb, girl delivered by Doc K5MSQ. It appears that all hands have recovered from Field Day operations. You amateurs who have not had the tun of operating a Field Day, plan to do so next year. It's great fun. K5RYS is back on his schedules after a trout-fishing vacation, W5CPD has a new KWM-1 putting out a terrific signal. Attendance is off some in the South Texas and West Gulf Emergency Nets because of vacation time but both nets are keeping close watch on weather conditions, Traffic: K5HZR 176, K5ANS 35, W5ABQ 23, K5ZSC 3. K5ZSC 3.





Put your signal where it counts. Use the ultimate in Ham beams - - - the Mosley TA-36 with Kit TA-40KR added to radiating element. Employs 4 operating elements on 10 meters, 3 operating elements on 15 meters, 3 operating elements on 20 meters. SWR is 1.5/1 or better at resonant frequencies over all 4 bands. Constructed of heavy-wall aluminum for maximum strength. Rated for full power.

Write for detailed specifications and performance data on the Mosley TA-3640.



Before you buy or trade, wire, write, call or drop in to see WARD, W2FEU

Be Sure to Write for Our Latest Used List

### ADIRONDACK RADIO SUPPLY

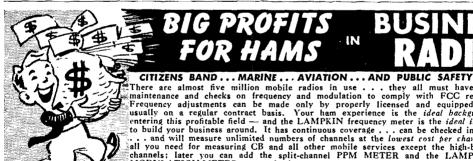
185-191 W. Main St., Amsterdam, N. Y. Phone: Victor 2-8350 Ward J. Hinkle, Owner

### FM EQUIPMENT SCHEMATIC DIGEST

A comprehensive collection of Motorola schematic diagrams covering low band, high band and 450 Mc. equipment, manufactured between 1949 and 1954. Crystal formulas, alignment instructions and a wealth of technical data included

PRICE \$3.95 PPD

TWO-WAY ENGINEERS, INC., 1100 Tremont, Roxbury 20. Mass. **^^^^^^^** 



There are almost five million mobile radios in use . . . they all must have periodic maintenance and checks on frequency and modulation to comply with FCC regulations. Frequency adjustments can be made only by properly licensed and equipped men—usually on a regular contract basis. Your ham experience is the ideal background for entering this profitable field—and the LAMPKIN frequency meter is the ideal instrument to build your business around. It has continuous coverage . . . can be checked in the field . . . and will measure unlimited numbers of channels at the lowest cost per channel? It's all you need for measuring CB and all other mobile services except the high-band split channels; later you can add the split-channel PPM METER and the LAMPKIN FM MODULATION METER as your business grows.



LAMPKIN 105-B FREQUENCY METER 100 KC to 175 MC and up, heterodyne type. Only 8 lbs. \$295.00.(0.0001% with inexpensive accessory PPM Meter.)



LAMPKIN 205-A FM MODULATION METER 25 to 500 MC, continuous coverage. Dual scales., 0-12.5 and 25.0 Peak KC \$290.00. With additional scales of 0-1.25 and 2.5 KC. \$340.00

BRADENTON LAMPKIN LABORATORIES. **FLORIDA** 

To Learn More About This Big Money Opportunity LAMPKIN LABORATORIES, INC.

MAII. COUPON YAGOT!

MFG Division, Bradenton, Fla. At no obligation to me, please send me free booklet "HOW TO MAKE MONEY IN MOBILE-RADIO MAINTENANCE" and data on Lampkin meters. NAME

-					
Α	D	D	R	FS	:5

CITY

STATE



Enjoy the ultimate in proven engineering reliability. HALLICRAFTERS' (maximum flexibility) SR-150 is the most advanced, most outstanding example of HALLICRAFTERS' ability to build the world's best value in professional quality sound equipment.

ALL HALLICRAFTERS in stock for immediate delivery. Complete audio demo dept. Depend on us.



1 Door
East of
Lexington
Ave.

GRAND CENTRAL

Hrs.: 8:30 to 6 Sat. Incl

124 East 44th Street, N.Y.C. . MU 2-3869

**NEW TIE CLASP** •

FOR A.R.R.L.

ENGRAVING P. O. Box 81



MEMBERS Your Ham Call customengraved
With cuff-links

Brooklyn, N.Y. 11204

\$3.25



an give you personal service on helping you select better gear per dollar for your operating pleasure. Over 30 years' experience. Big trades, easy terms. Used bargains VAN SICKLE RADIO SUPPLY CO. Gene Van Sickle, W9KJF, Umer

ene Van Sickle, W9KJF, Own 4131 N. Keystone Ave On the northeast side of Indianapolis 5. Indiana

### LEARN CODE!

SPEED UP Your RECEIVING with G-C Automatic Sender 9

Type S \$32.00 Postpaid in U. S. A.



Housed in Aluminum Case. Black Instrument Finished. Small—Compact—Quiet induction type motor. 110 Volts—60 Cycles A.C.

Adjustable speed control, maintains constant speed at any Setting. Complete with ten rolls of double perforated tape. A wide variety of other practice tapes available at 50c per roll.

### GARDINER & COMPANY

STRATFORD

**NEW JERSEY** 

### CANADIAN DIVISION

ALBERTA—SCM, Harry Harrold, VE6TG—SEC: VE6FK, PAM: VE6PV, Asst. PAM: VE6SS, ECs: VE6SA, VE6SS, VE6AFJ, VE6HB, VE6ALL, ORS: VE6BA, OPSs: VE6CA, VE6FV, VE6HM, VE6SS, VE6BA, VE6ADS, OOS: VE6HM, VE6HM, VE6ACV, OBSS: VE6DB, VE6TY, OBSS: VE6HM, VE6ACV, OESS: VE6DB, VE6TY, OESS: VE6ALM, VE6ALM, VE6ALV, OESS: VE6DB, VE6TY, OESS: VE6ALM, VE6

BRITISH COLUMBIA—SCM, H. E. Savage, VE7-FB—Field Day in B.C. turned out more clubs and much more activity yet the only report I received is that the weather was wonderful with no rain and lots of sunshine. VE7ACJ, with an HQ-123X and an Apache, is making big holes in 20 meters. VE7DH lost his son (leukemia). VE7AKE has moved to Calvert Island and is busy with traffic-handling. VE7AF up and got married in June and he and Margaret have moved into a suite which another amateur vacated and left Brent his antennas. VE7BBB won a soldering iron from the club and a wall ornament for howling. Has she collected all the certificates of the CHC and turned to this? VE7AC is too busy in the orchard to ham, that is why he is missing from the frequencies. This is summer time and no one has time to report any activities. But traffic and AREC are moving full alead, Have you filed a Form 7? Traffic: VE7BJN 12. VE7BHB 31, VE7BHW 11, VE7BCJ 6, VE7BOR 5, VE7DH 5.

MANITOBA—Acting SCM, M. S. Watson, VE4JY—John Thomas Stacey, VE4JT, 19 Cottonwood Cres., Brandon, has been elected as SCM for Manitoba. It is to be hoped that he will receive the full cooperation of the amateurs in Manitoba. Field Day reports were received from WARA, the Winnipeg DX Club and a group at Big Island Lake, WARA was located at Pine Ridge with VE4UC and VE4BBJ4 in charge with 9 operators which included 8 AREC members. The DX Club was located at Falcon Lake and had 7 operators, VE4JC, VE4SA, VE4TJ, VE4XO, VE4BJ, VE4XJ and VE4MP. The group at the south end of Big Island Lake, with 6 operators including 2 AREC members, was in charge of VE4EO and VE4DF/4. Results have not yet been tabulated. VE5HP, mobile, on a visit was active in Winnipeg and vicinity. Traffic: VE4JT 93. VE4QX 45, VE4LG 32, VEANE 12, VE4EI 11, VE4JX 11, VE4JY 11, VE4QJ 6, VE4EW 4, VE4QD 4, VE4EV LX 4, VE4EX 3, VE4SC 3, VE4MK 2, VE4TM 1, VE4-XN 1.

ONTARIO—SCM, Richard W. Roberts, VE3NG—Your SCM visited some of the local FD sites this year and is beginning to wonder why some operators go to Field Day at all. One can party at home a lot easier. However, the majority are serious in their FD efforts, VE3DSG is on vacation in England and Norway. Your SCM is on s.s.b. with an HW12C on 75, VE3BD reported a fine trip to Mexico. The SEC, VE3EUM, reports an excellent AREC display in Hamilton during Safety Week, ECs are urged to report each and every month to the SEC, Failure means you will lose your appointment. The South Waterloo ARC has its own call now, VE3SWA. The club had its first Field Day Test this year. Cooksville held its FD effort near Brampton and worked hard to get a good score in the 3-transmitter class. The DX Assn. of Ontario racked up a fine score on 7-Mc. s.s.b. We mourn the loss of VE3APF, of Caledon Mountain, who became a Silent Key in June. Bill had a small cottage in Caledon and while he was being laid to rest his very high-priced gear was stolen. Police are working on it and I expect to have a description and list of the stolen gear soon. This will be mailed to all clubs in Ontario. VE3FSQ and VE3GAE are looking for contacts on 432-Mc. TV in N.Y.-Mich.-Penn.-Ohio, etc. The Nortown ARC, Toronto, elected VE3CXC, pres.; VE3FC, Mr. Jones of the D.O.T. has been posted to the London area. VE3-GG is in Branson Hospital, Toronto. Cards would be

step up YOUR Communication Efficiency!

### THE NEW C-P BROADBAND

### BASE STATION ANTENNA



Watch for complete details to be announced soon. Communication Products Company, Marlboro, New Jersey-Tel. (201) 462-1880

DIVISION OF PHELPS DODGE ELECTRONIC PRODUCTS CORPORATION

### ≢QCWA:

Quarter Century Wireless Association, Inc.

Aicensed amateurs who held an amateur license 25 or more years ago are eligible for membership.

Entry Fee \$3.00 3 Years' Dues \$5.00

Applications may be obtained from A. J. Gironda, W2JE, Executive Secretary 1417 Stonybrook Avenue, Mamaroneck, N.



### NEW!

THE IMPROVED NIKEY

Now with ball bearing pivots. The only key especially designed for use with all types of Electronic Keyers. Independent Dot-and-Dash Levers make your fist sound "Truly Automatic." Standard Model \$17.95. Deltre Model \$19.95. Check or Money Order.

THE PRODUCTIVE TOOL & MFG. CO., INC. 9 Market Street Stamford, Conn.


### 

### UP TO DATE

THE 54th edition of the Radio Amateur's LICENSE MANUAL is complete, up to date and revised to include latest information on amateur licensing. Contains information on questions included in FCC amateur exams, all the dope on frequency privileges for the various classes of amateur licenses, the full text of RACES regs, details of the U.S.-Canada Reciprocal Operating Agreement, codepractice schedules, and the current FCC examination schedule. A useful manual for all, newcomer and oldtimer alike. Always up to date.

Order YOUR copy today

PRICE **50**¢ POSTPAID



- ALL the dope between two covers...complete and easy to understand.
- NOVICE CONDITIONAL
- TECHNICIAN GENERAL EXTRA-CLASS

## The AMERICAN RADIO RELAY LEAGUE, Inc.

NEWINGTON, CONN. 06111



### TOWERS HAVE NEVER FAILED!

- 4-Post Construction for Greater Strength!
- Galvanized Steel Will Last a Lifetime
- SAFE Ladder to Top Platform
- COMPLETE Ready to Assemble
- ATTRACTIVE NO GUY WIRES!

Width of Base Equal to 1/5 Height

### SMALL DOWN PMT.—EASY TERMS

Vesto Towers are available in a wide range of sizes to meet requirements of amateurs and commercial users alike. the low prices for these quality illetime towers

(itetime towers 22' \$ 174 2 ' \$219 33' \$262 39' \$ 312 44' \$359 50' \$416 55' \$ 472 61' \$539 77' \$850 100' \$1312

Towers are shipped to your home knocked down. FOB Kansas City, Mo. 4th class freight. Prices subject to change...so order nowl

Send check or money order that or write for free information.

WRITE TODAY
FOR COMPLETE
FREE INFORMATION
AND PHOTOGRAPHS

VESTO CO., Inc. North Kansas City, Mo.

### COASTAL STATION RADIO/TELEGRAPH = OPERATORS =

Excellent opportunity for qualified Radio/Telegraph Operators for permanent assignments in various coastal stations in the United States. (Positions available in Long Island, New York area).

**M** inimum requirements:—2d Class FCC Telegraph License mandatory. Touch typist/good 'fist' essential. Rotating Shifts Liberal Benefits **Good Starting Salary** 

> Send full particulars to or call (212) 797-7518 MR. J. L. CAPPELLINI

### ITT WORLD COMMUNICATIONS INC.

An ITT Subsidiary

67 Broad Street, New York, NY

An Equal Opportunity Employer

welcomed by our oldest ham. Albert is home again but his call, VE3DUU, is not heard too much. He monitors a lot on 75. Traffic: VE3CYR 104, VE3NG 82, VE3DPO 62, VE3GEAM 57, VE3DMU 51, VE3BHI 47, VE3HW 44, VE3EUM 28, VE3FGV 28, VE3FGF 25, VE3DRF 25, VE3EHL 20, VE3TT 17, VE3BUR 16, VE3AUU 14, KICLM 13, VE3BWM 10, VE3AWQ 7, VE3ETM 7, VE3EWN 7, VE3AWE 5, VE3DWN 5, VE3BTU 3, VE3VD 3.

QUEBEC—SCM, C. W. Skarstedt, VE2DR—Asst. SCM: Claude DuBerger, VE2ALH, During a large scale Scout Jamboree at Drinnmondville the AREC group organized a station to handle trailic and to acquaint the young scouts with our hobby, VE2BFZ, EC of the district, with the aid of VE2AUU and others operated daily between 1800 and 02002. W2GJR/VE2 and VE2AFM installed a closed circuit amateur TV which showed the station in operation. Any Quebec hams associated with the police, please contact VE3CQC, 335 Stephen St., Byron, Ont. VE3IPA, International Police Assn., is trying to get representation from Quebec, VE2NE soured heavily again with some 1800 contacts during Field Day. VE2AKF and VE2TU operate 100 watts on 432 Alc. VE2BSG keeps 3755 kc, hot from Shawingan, If you want a QSO with VE2BSP listen on 3.7 Mc, from 1 to 5 A.M. VE2ED is active again, VE2ALH is going to the Arctic on Icebreaker D'Ibernille and will report news by radiogram. This month he reports: VE2RB opere un nouveau NCL 2000 qui lui donne de très bons resultats sur 20 m. VE2TJ et VE2AGH font du camping aux Etats-Unis avec un SR-150. VEZYB, ex-VEOML est maintenant de retour dans sout pays Ottawa. VE2RIV sers bientôt en s.s.b. avec un puissant signal, VE2s BLL BVH et BVY sont très actifs sur le nouveau reseau RTQ tons les soirs sur 3881 kc, Vogi L'ours VE2AR? sera de retour à l'Universite Laval en septembre et operera une doublet de 125 pieds de haut. VE2HB a terminé sa cauteau de TV et les Laval en septembre et operera une doublet de 125 pieds Laval en septembre et operera une doublet de 125 pieds de haut. VE2HB a terminé sa camera de TV et les résultats semblent très satisfaisants. Traffic: VE2AGQ/3 84. VE2OJ 83. VE2DR 41. VE2EC 39. VE2TA 37. VE2-AUU 28. VE2ALH 24. VE2CP 18. VE2SD 18. VE2BRT 47. VE2DC 19. VE3 AVE. 17, VE2BG 12, VE2AAW 8, VE2AZQ 7

SASKATCHEWAN—SCM, Mel W. Mills, VE5QC—Hamfest '65 was a success! Technical success was achieved during the hamfest when on Sat. afternoon signals via the moon were received and recorded from KP4BPZ in both c.w. and s.s.b., with the c.w. the clearest. Hats off to VESMG, VESXP and VE5DK and the Saskatoon Club's Technical Dept. VE5HP was reelected pres. of the Sask. Amateur Radio League Inc., with VE5LG elected vice-pres. The Art Driver Proficiency Award went to VE5BO. Congrats to the University Boys at VESUS for winning the "QC" Field Day trophy. VE5LT took the Gus Cox Memorial C.W. trophy again! The CKBI Tech. Contest was won by John VE5 Zyla. VE5EA won the Hammond trophy for a very FB home-brew s.s.b. transmitter as well as the fur-lined buttonholes in the Liar's Contest. The Thunderjug, of course, went to VE5OT. The QSL Contest went to VE5IP. Thanks to the large number of VE4s and VE6s who attended as well as VOIs to VE7s. Traffic: VE5IP 19. VE5LM 63, VE5FA 4. VE5PZ 4. VE5TP 4, VE5YR 3, VE5HQ 2. SASKATCHEWAN-SCM, Mel W. Mills, VE5QC-

### IMPORTANT NOTICE Changes of Address

Important postal changes in handling second-class mail matter are now in effect. Please advise us direct of any change of address. Four weeks notice is required to effect change of address. When notifying, please give old as well as new address. Your promptness will help you, the postal service and us. Thanks.

### HYE-QUE ANTENNA-FEEDLINE CONNECTOR



New 3-in-1 molded plastic-and-metal New 3-in-1 moided plastic-and-metal fitting provides: coax teeder connection, heavy coppor leads to elements, antenna center support. Hye-Que 1 connector fits standard PL259. Reinforced, weather protected, ultra-efficient. At your ham store, or \$2.95 ppd. Companion insulators, 2 for 99pd. Includes complete instructions.

BUDWIG MFG. CO. P.O. Box 97, Ramona, Calif. 92065



-to HIGHER Performance!

**NEW C-P BROADBAND** 

### **BASE STATION ANTENNA**

Complete specifications will be released shortly. Watch for announcement! Communication Products Company, Marlboro, New Jersey-Tel. (201) 462-1880

DIVISION OF PHELPS DODGE ELECTRONIC PRODUCTS CORPORATION

### New from Philco: an up-to-date handbook for SSB Communications

Comprehensive treatment of SSB Systems for the Radio Amateur. Sections of SSB Modulation, Transmitter Theory. Receiver Theory, and much more. Price, only \$4,50

Send orders with remittance to: DEPT LO PHILCO TECHREP DIVISION P. O. BOX 10. FORT WASH., PA. 19034

# The NEW

"Time at a Glance"

**CLOCK** 

#100-24H1/4

Walnut or ebony plastic case. H4", W734", D4". 3 lbs. 110V 60 cy. A.C. Guaranteed 1 year.



TYMETER ELECTRONICS PENNWOOD NUMECHRON CO. 7249 FRANKSTOWN AVE., PITTSBURGH 8, PA.

### CQ de W2KUW

We will pay for every good 833A • 304TL • 4-400 \$10.00

Sent to us before December 31, 1965

Other large transmitting tubes & equipment also needed ARC-GRC-PRC-MN-TS-UR. 51J-V-X-Y-388-390, 17L.

TED DAMES CO. • 308 Hickory St., Arlington, N.J.



ALSO—we can handle your antenna requirements! We stock ANTENNA SPECIALISTS, CUSH-CRAFT, HY-GAIN, MOSLEY, NEW-TRONICS, & WEBSTER—both fixed station & mobile, plus accessories.

"Write for Latest Used Equipment List"

FONE 603-225-3358 P.O. BOX 312 CONCORD, N. H.



### TIME PAYMENTS TRADE-INS

CALL OR WRITE

RONNIE W5ATB **BERT** W5FU

1000 SOUTH MAIN . LUther 7-9124 TULSA, OKLA.



STANDARD SIGNAL GENERATOR MODEL SG-83A \$275.00

50 Kc—54 Mc., 1% dial accuracy, 1 Mc., xtal. Calibrated output 0.6 to 160,000 microvolts. Pure sine AM to 50%—no FM. All transistor. Battery or AC powered, Write for specs.

CLEMENS MANUFACTURING CO. 630 S. Berry Road St. Louis, Mo. 63122

### **CONVERTERS & PREAMPS**

50 thru 432 Mc.

Write for Literature

PARKS ELECTRONICS

RFD 2

Beaverton, Ore.



### CUE

### BERGLAS

Based on the famous CUBEX MK III mechanical design. Kit includes 8 -- 13 ft. Fiberglas Arms, 2 Cubex Quad End Spiders and 1 Cubex Boom-Mast Coupler.

KIT ONLY

COMPLETE

WE INVITE CRITICAL COMPARISON!

The CUBEX MK III and MK III-FG now available in multi-element models. Also single, dual and tri-band models. Write for FREE BROCHURE.

CUBEX COMPANY P.O. Box 732, Altadena, California

### Two-Tone Test Oscillator

(Continued from page 13)

movement, but of course readjustment from time to time may be necessary.

The beginning and end of each pulse of twotone test signal will show some distortion. However, the low pulse repetition rate used in this test generator allows the passage of several clean waveforms between the extremes of each pulse. for amplifier linearity evaluation.

The pulse duty cycle and the number of twotone waveforms within each pulse can be varied by adjusting  $R_3$ . The peak envelope input power can be approximated by the following:

P.E.P. Input 
$$\cong \frac{E_b I_b}{n} \left[ 1.57 - \frac{.57I_o}{I_b} \right]$$

where  $E_{\rm b} = {\rm D.c.}$  plate voltage

 $I_b = D.c.$  plate current (meter reading)

 $I_0$  = Zero-signal d.c. plate current

n = Pulse duty cycle (=1.0 for steady)two-tone test)

In the easiest case to set up, where the pulse is on half the time and off half the time, n = 0.5. It should be apparent that the amplifier will appear to be loafing, insofar as meter readings are concerned, while still hitting some high peaks. Normal tuning can be carried out under these conditions, and the exact point of "flat-topping" can be found, with little or no danger of overheating in the amplifier. Q5T-

3 Goodman, "Pulsed Signals Through S.S.B. Transmitters," elsewhere in this issue.

### VE/W Contest

(Continued from page 104)

Manitoba	VE4	MAN
Saskatchewan	VE5	SASK
Alberta	VE6	ALTA
British Columbia	VE7	BC
Vancouver Island and Queen		
Charlotte Islands	VE7	VQC
Yukon	VE8	YÜ
Northwest Territories	VE8	NWT

8) Reparing: Follow the sample log shown below. Log forms are not available from MARC or ARRL. Single operator stations may not have assistance from any other person during the contest.

9) Awards: The overall contest winner wins a handsome trophy. In addition the winner in each ARRL section receives a certificate. Awards to Canadian winners will be to the section leaders. The top phone only score and top c.w. only score will be listed separately. The section certificate will go to the highest score.

10) Deadline: All logs must be postmarked no later than midnight, November 8th, to be eligible for awards. Please make sure that your call and section is printed on each page and on the top left hand corner of your envelope. Logs cannot be returned. Mail logs to R. A. Eberts, VE2AE, 1535 St. Croix Blvd., St. Laurent 9, Quebec, Canada.

05T-



### DUMMY LOAD

52 ohm, non-reactive film oxide R.F. unit. All band, all power to 1 KW. SWR 1.2 to 1.
Kit \$7.95 postpaid.
Wired, add \$2
HAM KITS

Box 175 Cranford, N. J.

# Now Available...

A brand-new addition to the ARRL family of publications for the radio amateur.

THE RADIO AMATEUR'S V.H.F. MANUAL, by Edward P. Tilton, W1HDQ, is a book about things that work on v.h.f. and the ideas behind them. Starting with the first authentic history of v.h.f. ever written, it progresses through a discussion of the nature of the world above 50 Mc. to receiving and transmitting principles, techniques and construction. Like all ARRL publications, the new V.H.F. Manual is profusely illustrated with numerous photos, charts and diagrams. Emphasis throughout is on tried and tested equipment and practice.

The scope of this informative new manual is revealed in the titles of its thirteen chapters:

- 1. How It All Started
- 2. A Vast Resource
- 3. V.h.f. Reception
- 4. V.h.f. Receivers, Converters and Amplifiers
- 5. Transmitting Above 50 Mc.
- 6. V.h.f. Transmitters and Exciters
- 7. Complete Stations

- 8. V.h.f. Antenna and Feed System Design
- 9. Building, Adjusting and Using V.h.f. Antennas
- 10. U.h.f. and Microwaves
- 11. Test Equipment for the V.h.f. Station
- 12. Interference
- 13. Bits and Pieces

THE RADIO AMATEUR'S V.H.F. MANUAL is an exciting new addition to the radio amateur's library. It deserves a place on the bookshelf of every amateur who prides himself on keeping up with the state of the art.

**52.00** Postpaid
U. S. A. Proper • \$2,25 Elsewhere

# The AMERICAN RADIO RELAY LEAGUE, Inc.

NEWINGTON, CONN. 06111



Emblem Decals

401010101010101010101010101



Attractive black and gold ARRL emblem decals are available to League members from Headquarters. They measure approximately 4 by 2 inches, will adhere to almost any surface, metal, glass, wood, plastic, and come complete with directions for applying. Use them to dress up your car, station equipment and shack. They're supplied at 10 cents each — no stamps, please — to cover costs.

### AMERICAN RADIO RELAY LEAGUE

Newington, Connecticut 06111 



FORT ORANGE RADIO DISTRIBUTING CO. INC.

ALL MAJOR BRANDS

Write for Literature and **Used Equipment List.** 

Foreign Trade Solicited.

904 Broadway, Albany 7, N.Y., U.S.A.



Cable Address: "Uncledave" CALL Albany 518-436-8411; Nights 518-477-589



### 0-15-20M

\*Pre-Cut \* Pre-Tuned

\*Triband 3 & 4 ELEMENT QUADS

FIBERGLASS OR BAMBOO



from \$59.95 \* ROTATE WITH TV ROTOR

- HIGH F/B RATIO VERY LOW SWR
- LOW Q BROADLY TUNED
- ♣ LOW Q. BKO.
  ★ HIGH GAIN
- EASY TO MATCH LOW WIND RESISTANCE ONE FEED LINE FROM XMTR FOR ALL 3 BANDS NO SWITCHING

WRITE DEPT. A 406 Bon Air Dr. Temple Terrace, Florida Phone 988-4213

Skulane PRODUCTS

### Exciter for 144 Mc.

(Continued from page 42)

into, which can only be maintained by permitting the p.a. stage to draw normal plate current. Do not reduce the coupling between  $L_4$  and  $L_5$ in an attempt to lower the output from the exciter unless the level of modulation is similarly altered.

If too much drive is available for your linear amplifier, the unit shown in Fig. 5 can be used. The swamper is housed in a  $214 \times 214 \times 4$ -inch Minibox and has a step-attenuator switch which places as many as four No. 47 bulbs in series with the exciter's output. A 55-ohm dummy load, consisting of six 330-ohm 1-watt resistors, is permanently bridged across the input terminals of the swamper. This provides the exciter with a constant load and further attenuates the output signal. Depending upon the efficiency of the grid circuit in your linear amplifier, this accessory may or may not be required. The circuit for the swamper is given in Fig. 4. A more sophisticated version of this device, suitable for s.s.b. operation as well, can be found in the 1965 edition of the ARRL Single Sideband Manual, page 228.

### Some Final Thoughts

The a.m./c.w. exciter can also be used as a low-power 2-meter transmitter for local operation, portable work, or during field-day activities. As an exciter, it will lend itself nicely to application with the 4CX250 2-meter linear amplifier described on page 11, February 1964 QST. Other tubes, such as the 4X150A, operated Class AB<sub>1</sub> can be driven to full rated input by this little exciter. By making appropriate modifications to the heater wiring, this unit will serve as a mobile transmitter. If you're interested in generating a clean a.m./c.w. signal for amplification by a linear amplifier — try this one. The usual circuit "bugs" have been eliminated.

### ARPSC

(Continued from page 81)


BUN (Utah); GBN (Ont.); PTTN (Pa.); OSSBN (Ohio); SCEN (S.C.); AENB, AENH, AENM, AENP, AENP (late), AENR, AENT (Ala.); VSBN, VSBN (late), ODSSBN, VSN (Va.); RIN, RISPN (R.I.); OZK (Ark.); MSN, MSPN, MSPN (late), (Minn.).

3 TCC functions not counted as net sessions.

No new records this month, although we came mighty close to breaking the old rate record. As usual, traffic has dropped off for the summer, and so has the activity, but don't forget the SET next month. As usual, NTS will be used, and some of the nets will probably handle as much traffic that weekend as they have in one month.

K3MVO remarks that there isn't much new, except a few subs for those boys on vacation. RN5's totals took a large drop, owing to vacations, QRN and the like, reports K5IBZ. We had a nice but short visit from K7JHA in July, W8CHT attended a convention in W. Va., and hopes his trip will result in better W. Va. representation on 8RN. The roof fell in on 9RN, sez W9QLW, representation went to pot, and traffic wasn't so hot either. A 9RN certificate was issued to WA9EBT. WØLGG sez that representation from Kans. and Minn. is poor. K1WJD continues to issue EAN certificates, this time to W3EEB and W4NLC. W9DYG comments that CAN has been having a rough go of it at times, with QRN, long skip, short skip, you name it. One more month to go, and CAN will have one year of

(Continued on page 164)



Kahn Research Laboratories' patented ECHOPLEX, EP-63-JR-1, provides commercial operators and advanced amateurs with one of the major communications system improvements of recent years.

- Signal-to-noise gain of 5-to-1 makes a 1 kw SSB transmitter produce the same signal/noise as a 5 kw SSB transmitter.
- Reduces the effects of fading by transmitting same information three times (time diversity).
- Allows you to identify your signal from non-echoplex signals thus easier to read through QRM.
- Can be used with existing amateur. or commercial SSB or AM transmitters and receivers.

**TERMS THROUGH** 

GENERAL ELECTRIC CREDIT CORP.

For Further Information Write Dept. Q95

81 SO. BERGEN PL., FREEPORT, L.I. (516) FR 9-8800



- Model 1432—VARACTOR TRANSMITTING FREQUENCY MULTIPLIER, 144 to 432 mc, up to 12 watts output, no power supply required, \$54.95 wired and tested, Model 4314—NUVISITOR RECEIVING CONVERTER, 432 to 144 mc, low NF and high sensitivity, \$44.95 wired and tested, matching power supply available.

  Model 4314—432 WR NUVISIOR RF PRE-AMP, two 8CVW's in cascade, built-in power supply, \$19.95 wired and tested.

tested.
lee these and more at your local distributor or send for des-riptire technical bulletins, All units shipped FOB Denver. HF ASSOCIATES, P.O. Box 22135, Denver, Colorado 80222

### TV CAMERA

We have the lowest prices and complete stock of all components for making your own Ham TV or closed circuit TV camera plus exclusive VANGUARD printed circuits and incredibly low prices on F1.9 lens with focusing mounts. Complete ready-to-uperate cameras also available at the lowest prices you'll ever find. For more information, price list, and photos, send the coin rectangle.

VANGUARD ELECTRONIC LABS 190-48-99th Ave.

Dept. S-9 Hollis, N. Y. 11423

### CODE

### THE WAY YOU LIKE IT.

For many years TELEPLEX METH-OD has been used exclusively by schools training professional operators. It is now available to any one wishing to learn Code any one wishing to learn Code or advance his present ability. You will be amazed to see just how easy and simple it is to thoroughly master the Code. This professional type equipment has too many exclusive features to be explained here. Write today for full details and short history of telegraphy. It is free.

It can save you months of frustration and dismal failure.

TELEPLEX CO. 739 Kazmir Court Modesto, Calif.

NO. OF SCALES

4

6

6

6

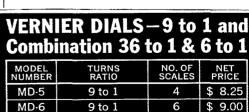
NET PRICE

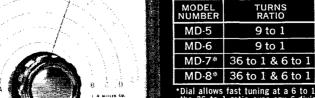
\$ 8.25

\$ 9.00

\$15.00

\$15.00





Dial allows fast tuning at a 6 to 1 ratio with fine tuning at the 36 to 1 ratio over any 6-division portion of the scale.

### J. W. MILLER COMPANY

5917 So. Main Street . Los Angeles, California 90003



# No Magic!

Locating parts for your home brew QST rig ... or anything else you build . . . doesn't take

a magician as you may think. Walter Ashe has complete stocks of parts and equipment from all top manufacturers serving the amateur radio operator. We're as near to you as your mailbox or your phone.

TRADES: Want new gear . . . got a trade? All we can say is let us surprise you! Write for our deal.

FREE CATALOG . . . drop us a line for the catalog that's packed full of ham gear and ham supplies ... ONLY! Mailed in continental U.S. only.

### WALTER ASHE RADIO

Phone CHESTNUT 1-1125 Dept. Q-9-5 e Street St. Louis Missouri 63101 1125 Pine Street



### TURN COUNT DIAL

Registers Fractions to 99.9 Turns FOR roller inductances, INDUC-funcers, vacuum and other multiturn variable condensers. One hole mounting, Handy logging space. Case; 2" x 4" Shaft; ½" x ", TC 2 has 2½" dial — 1½" knob. TC 3 has 3" dial — 2½" knob Black bakelite.

2 nas 235" dtal — 1"5" knob, 1 ( 3 nas 3" dtal — 25" " knob, Black bakelite. TC 2 \$5.50 – TC 3 \$5.75—Spinner Handle 75c extra Add 12¢ for Parcel Post

R. W. GROTH MFG. CO Franklin Pk., Illinois 10009 Franklin Ave.

With the Model CTL, combination twin lever are and straight key, you can make full use of your can electronic keyer. You and your visitors can have a choice of automatic, semi-automatic, or straight key, even a side-swiper if you connect a S.P.D.T. switch in the dot circuit. Price F.O.B. St. Louis.

Free Descriptive Folder BROWN BROS. MACH. CO. MODEL CTL, \$18.95

5370 Southwest Ave., St. Louis, Mo. 63139



### **W2AU 4-PURPOSE BALUN**

Only 61/2 Oz. 2 KW P.E.P.-\$12.95

. . . with built-in lightning arrester -center hang-up hook for inverted —center hang-up hook for inverted vees, doublets, etc., eliminates center insulator—broadband 3 to 32 Mc. rated 2 Kw. P.E.P.—Two models: 1 to 1 Model goes from 50 or 75 ohm UNBALANCED coax, to 50 or 75 ohm BALANCED beam or antenna—1 to 4 model goes from 50 to 75 ohm UNBALANCED coax to 200 or 300 ohm BALANCED load.

Also Designed for Quads!

N.Y.

W2AU Super Fiberglass Quad W2AU Korean Bamboo Quad \$99.95 \$54.95

UNADILLA RADIATION PRODUCTS

Unadilla

100% representation under its belt. Anyone else like to take a crack at that one? WB6JUH is becoming rather concerned about the lack of new faces on PAN in recent months.

Transcontinental Corps: W3EML reports a fair month with traffic up about 10% over last year. Conditions seem to be giving a few of the skeds a rough time, but the boys keep rolling along. W5PPE notes lots of fair traffic being handled, mostly by WØOHJ, W7DZX went to the National

June reports:

Area	Func- tions	% Suc- cessful	Traffic	Out-of-Net Traffic
Eastern	120	86.7	1499	573
Central	90	88.9	2065	1026
Pacific	120	80,9	1860	936
Summary	230	85.2	5424	2535

TCC roster: Eastern Area (W3EML, Dir.) — W18 BGD EMG NJM, W2GVH, K2SIL, WA28 BLV RUE UFI, WB28 AEJ HWB, W38 EML NEM, K38 FHR MVO, W4DVT, K4CDL, WA4PDS, W8CHT, K88 KMQ NJW. Central Area (W5PPE, Dir.) - W48 OGG ZJY, WA4AVM, W5PPE, W98 DYG JOZ VAY ZYK, WA98 AUM BWY, WOOHJ, KUGSY.

Net reports:

Net	Sessions	Check-ins	Traffic
20 Meter SSB	22	408	1223
North American SSB	26	560	445
75 Meter interstate	30	735	254
7290	44	1143	649
Northeast Area Barnyard	26	639	17
			05T

### How's DX?

(Continued from page 103)

juicy spots and extend into autumn.

OUTH AMERICA — K3SLP points out the DX rarity of YV7s, most of whom prefer local 40-meter rag-chews in Spanish, Hence the lively response to YV carly-summer Margarita island DXcursion WB2MJD finds CX5AF signing CX5ZAF a down that way.

HEREABOUTS — W5NGW and others vote for more DXpeditions to Anguilla, Grenada, St. Lucia, the B.V.I. and Martinique, So near and yet so rare...—Brother WN7s BOA and BOB graduated to WA7 status after respectively working 25 and 28 countries on 21 Mc...—W1RAN's note to W1YYM shows how one c.w. man got even, W9SFR asked H23TYQ on s.s.b. to please listen for his c.w., Vic did, too...—VP2GL (WA5KQF)

(Continued on page 166)

BE SMART-BUY AND SAVE ON THE PLAN
THAT FITS YOUR POCKETBOOK
Pan 1—Best terms—no finance charges—no trades!

Plan 1 -no finance charges—no trades!

Plan 2—Best Cash Price—No Trades!
"Don't Delay—Write Today"
Drake-Hallicrafters-Hammarlund-Johnson

National-SBE-Swan, etc.
WILLARD S. WILSON, INC.
405 Delaware Ave., Wilmington, Delaware 19801
Est. 1920 Willard-W3DQ Tel. 302-654-5344

# The Busy Operating Season Ahead . . .



and they are available postpaid from . . .

Record keeping can often be tedious. But not with the ARRL Log Book. Fully ruled with legible headings it helps make compliance with FCC rules a pleasure. Per

Mobile and portable operational needs are met by the pocket-size log book, the Minilog. Designed for ut-

First impressions are important. Whether you handle ten or a hundred messages you want to present the addressee with a neat looking radiogram ... and you can do this by using the official radiogram form. 70 blanks per pad. 354

f If you like to correspond with fellow hams you will find the ARRL membership stationery ideal. Adds that \$1.50 final touch to your letter. Per 100 sheets......

The American Radio Relay League

**NEWINGTON, CONN. 06111** 

### GENTEC DUMMY ANTENNAS

And now, a new model 525L

Model	525	525L
Impedance (ohms)	50	5 <b>0</b>
Power-Steady State	125	125
Power-ICAS	250	250
VSWR-Less than 1.	1/1.0	1.05/1.0
(DC to over 250 MC)		

Price \$11.95 \$19.95

Model 525L Gentec Dummy Antennas permit transmitter adjustments under electrical conditions duplicating actual antenna conditions, but converting and dissipating electrical power as heat, preventing radiation and eliminating TVI, QRM and associated problems. Iransmitters readily peaked for top DX operation.

Terms: C.O.D. plus postage or ppd in U.S.A. when check included with order.

Write for Free Literature

GENTEC INCORPORATED, P.O. Box 233, Raritan, New Jersey

### TO

It is easy and pleasant to learn or increase speed the modern way — with an Instructograph Gode Teacher. Excellent for the beginner or advanced student. A quick, practical and dependable method. Available tapes from beginner's alphabet to typical messages on all subjects. Speed range 5 to 40 WPM. Always ready. No QRM. Beats having someone send to you.

### **ENDORSED BY THOUSANDS!**

The Instructograph Code Teacher literally takes the place of an operator-instructor and enables anyone to learn and master code without further assistance. Thousands of successful operators have "acquired the code" with the Instructograph System. Write today for full particulars and convenient rental plans.

### INSTRUCTOGRAPH COMPANY

4709 SHERIDAN ROAD, CHICAGO 40, ILLINOIS 4700 S. Crenshaw Bivd., Los Angeles 43, Calif.

### NEW!

### **24 HOUR CLOCK**



Dependable, Accurate, Made in U.S. A. Wonderful addition to any "Ham" Shack—provides accurate time reading without confusion. Dependable, self-starting U.L. Approved electric movement. 13½" black case, 12" white dial, black hands and numerals with red sweep second hand. Operates on 115 volts AC, 60 cycles.

### ORDER TODAY Only \$14.95

Enclose check or money order—we prepay shipping and insurance charges!

### COMMUNICATIONS EQPT. CO.

2 - 3 - 3 - 3 - 3 - 3 - 3 - 3 - 3 - 3 -
Please send me24-Hour Clock(s) for which
I have enclosed \$
NAME
ADDRESS
CITY
STATEZIP



### **FULL OF TOP QUALITY ITEMS**

Transmitters, Receivers, Power Supplies, Inverters, Microphones, Filters, Meters, Cable, Keyers, Phones, Antennas, Chokes, Dynamotors, Blowers, Switches, Test Equipment, Headsets, Amplifiers, Converters, Control Boxes, Indicators, Handsets, etc., etc. SEND 25¢ (stamps or coin) for CATALOG and receive 50¢ CREDIT on your order. Address Dept. Q.

FAIR RADIO SALES
P.O. Box 1105 · LIMA, OHIO · 45802



### URGENT, NEED IMMEDIATELY

Very high prices paid. Freight prepaid. AN/GRC; PRC; APR; APN; ARC; ALT; URM; UPM; TS- We also buy all military and commercial test, radar, and communication equipment.

Call collect. It costs you nothing to hear our high offer.

SPACE ELECTRONICS 4178 Park Ave., Bronx, N.Y. (212) CY 9-0300



emphatically broke the Grenada c.w. drouth in June, according to WB2NLH. Ws 1WPO 2GHK and 9JJF were on the star-studed program at the 11th North-west DX Convention, Portland, last month. "DX activity here is at a standstill," broods W4YHD, onetime KCBO staffer. "I'm hoping to locate a good station away from the new house, a set-up for contests only."

### Anatomy of Public Service Comm.

(Continued from page 75)

kind of amateur we need to make our service a valuable one so that our use of precious spectrum space will be fully justified in the eyes of ourselves, the public, our government, and even foreign governments, who after all have much to say about whether or not we amateurs shall continue to occupy spectrum space. John Hamm is the kind of versatile, broadminded, intelligent and farsighted amateur of which top ARRL officials such as SCMs and directors are made.

This series of articles on John Hamm, WAØ-XHH, of which this is the final installment, has been based principally on a slide collection now being put together at ARRL headquarters for distribution as a Training Aid to affiliated clubs and ARPSC officials. Watch for the announcement of its availability in the ARPSC column and in *Operating News*.

### Correspondence From Members

(Continued from page 71)

I am immediately called by dozens of U. S. hams who never have the elementary courtesy of waiting until I get through with my DX contact. Naturally, I never answer their calls since I am already engaged in a QSO, but, nevertheless, they keep on calling me on the frequency and as a last resort to rain my DX contact they start calling CQ DX on top of my frequency.

The above, happens to me every time I try DX QSO's and every day of the year for that matter, and I am tired of such ridiculous and unethical procedure. If they need my card, they can wait until I finish my QSO.—XEITQ

### SASE

¶ Thank you for a copy of your financial report. One thing irks me: your postage expenses for the year. I'm a member of the League. Why not require non-members who write to the League to include at least a stamp for a reply? — K3FIIK

### OSL DILEMMA

¶ Five or six years ago I had several hundred QSL cards printed showing a picture of my shack—with me seated with a mike on the desk and a key in my hand. Background was a six-foot relay rack full of homemade gear. I was proud to send this picture to the hams I contacted.

Now I have a lot of these picture QSL cards left but not a piece of the equipment remains. Some of it has changed several times. Recently, I swept the room clean and traded for a powerful little third of a kilowatt about the size of my hat. Pardon a nostalgic tear or two, but I ask you — what is unique about a picture of my shack today? Maybe I should just send pictures of my bald old head with its bifocal glasses. My XYL says there's not another like it. — WØLJO

### CONVERTER SALE

New series 300 with 3 VHF-UHF transistors, crystal-controlled oscillator, tuned R.F. stage and low noise mixer. One intervolt sensitivity. More than 30 high quality parts carefully assembled and tested. Measures only  $3^{\circ}$  x  $2^{\circ}$  x  $2^{\circ}$ . Operates at 12 volts DC 4-5 ma. Available in the following models:

2M	Model 300-D 300-E 300-F 300-Q	Input mc. 144-148 144-145 144-146 144-148	Output mo 50-54 .6-1.6 28-30 14-18	\$12.95 ppd. \$12.95 ppd. \$12.95 ppd. \$12.95 ppd. \$12.95 ppd.
6M	300-B 300-C 300-J	50-51 50-54 50-52	.6-1.6 14-18 28-30	\$12.95 ppd. \$12.95 ppd. \$12.95 ppd.
20M	300-G	14.0-14.35	1.0-1.35	\$11.95 ppd.
CB	300-A	26.965-27.255	1.0-1.29	\$11.95 ppd.
wwv	300-H	5.0	1.0	\$11.95 ppd.
Int'I.	300-1	9.0-10.0	.6-1.6	\$11.95 ppd.
CHU	300-K 300-L	7.3 3.3 <b>5</b>	1.0 1.0	\$11.95 ppd. \$11.95 ppd.
Marine	300-M	2-3	.6-1.6	\$11.95 ppd.
Aircraft	{300·N4 300·N5	121-122 122-123	.6-1.6 .6-1.6	\$13.95 ppd. \$13.95 ppd.
Fire, Police etc.	300-P	155-156	.6-1.6	\$13.95 ppd.

All above converters are supplied with Motorola type connectors. For two EO-239 connectors instead, add 75¢.

For prompt shipment of stock models include postal money order or cashier's check. Special models shipped within six weeks. Personal checks must clear before shipment. For C.O.D.'s include 20% deposit. New York City Residents add 5% sales tax. New York State residents add 2% sales tax.

VANGUARD ELECTRONIC LABS

Dept. S-9


190-48-99th Ave.

Hollis 23, N. Y.

### **ENJOY EASY, RESTFUL KEYING**

### With

### BROPLE



Sending becomes fun instead of work with the SEMI-AUTO-MATIC Vibroplex. It actually

does all the arm-tiring nerve wrecking work for you. Ad-justable to any desired speed. Standard models have polished Chromium top parts and gray base. DeLuxe models also include Chromium Base and red finger and

thumb pieces. Five models to choose from, priced at to the 24K Gold Plated Base "Presentation" at \$33.95.

### VIBRO-KEYER

Works perfectly with Electronic Transmitting Unit. Weighs 234 lbs., with a base 3 1/2" by 41/2". Has Vibroplex's finely polished parts, red knob and finger, and thumb pieces. Standard model \$17.95; De-Luxe model includes Cl Plated Base at only \$22.45.

Order today at your dealers or direct

THE VIBROPLEX CO., INC. 833 Broadway New York 3, N. Y.



# ARROW ELECTRONICS INC

Presents a Fabulous Buy HAM MODULATION SCOPE



- \* AM, CW or SSB
- Wave envelope or trapezoid patterns •
- No tuning required .
- Up to 60 Mc
- Will handle 5W to 1 KW
- Uses standard connectors
- Internal sweep Size: 9½" deep, x 5½" high, x 3½" wide Weight: approx. 5 lbs.

ORDER NOW, LIMITED QUANTITIES AVAILABLE

## **ELECTRONICS INC**

900 Rte. 110, Farmingdale, N.Y., 516 · MYrtle 4-6822

65 Cortlandt St., N.Y. 7, N.Y. 212 - Digby 9-4730

525 Jericho Tpke., Mineola, N.Y. 516 - Ploneer 2-2290

225 Main St., Norwalk, Conn. 203 - Victor 7-5889

### RADIO TELETYPE EQUIPMENT

Teletype Models 14, 15, 19, 20, FRXD, 28, Kleinschmidt printers. Bochme CW keyers R-390, R-391. Radio Receivers Collins 51J-3, 51J-4, R-390A. Hammarlund SP-600JX. Telewriter Model L Frequency Shift Converter.

ALLTRONICS - HOWARD CO. 1, Mass. 02101 Tel. 617-742-0048 Box 19, Boston, Mass. 02101

### LRL-70 ANTENNA mm

**70'** LONG, 80 & 40 M

Power rating 2 Kw. P.E.P. or over



OPERATES ON 2 BANDS AUTOMATICALLY

Loading coils for 80 & 40M doublet operation
 Adjustable ends to set 80 meter resonance
 SWR 1.5:1 or less at resonant/ requencies

LATTIN RADIO LABORATORIES



3. Center insulator with female coax connector to take PL-259 plug
4. Fittings on insulators to tie on rope
Use RG-8/U feeder

Box 44

Owensboro, Kentucky

### HAM-ADS

(1) Advertising shall pertain to products and services which are related to amateur radio.

(2) No display of any character will be accepted, nor can any special typographical arrangement, such as all or part capital letters be used which would tend to make one advertisement stand out from the others. No Box Reply Service can be maintained in these columns nor may commercial type copy be signed solely with amateur call letters. Ham-Ads signed only with a box number without identifying signature cannot be accepted.

(3) The Ham-Ad rate is 35¢ per word, except as noted in paragraph (6) below.

(4) Remittance in tull must accompany copy, since Ham-Ads are not carried on our books. No cash or contract discount or agency commission will be allowed.

(5) Closing date for Ham-Ads is the 20th of the second month preceding publication date.

(6) A special rate of 10¢ per word will apply to advertising which, in our judgment, is obviously noncommercial in nature. Thus, advertising of bona fide surplus equipment owned, used and for sale by an individual or apparatus offered for exchange or advertising injuniting for special equipment, takes the 10¢ rate. Address and signatures are charged for, An attempt to deal in apparatus in quantity for profit, even if by an individual, is commercial and all advertising so classified takes the 35¢ rate. Provisions of paragraphs (1), (2) and (5), apply to all advertising in this column regardless of which rate may apply.

(7) Because error is more easily avoided, it is requested copy, signature and address be printed plainly on one side of paper only. Typewritten copy preferred but handwritten signature must accompany all authorized insertions. No checking-copies can be supplied.

(8) No advertiser may use more than 100 words in any one issue nor more than one ad in one issue.

Having made no investigation of the advertisers in the classified columns except those obviously commercial in character, the publishers of QST are unable to vouch for their integrity or for the grade or character of the products or services advertised.

SYRACUSE VHF Roundup in its 11th year will be held Saturday, Oct. 2nd, at Three Rivers Inn. Liverpool, N.Y. Speakers, Mfgrs, displays! Dinner for only \$6.00 pre-registration and \$6.50 at door, Tickets; Reine Maavere, 2217 E. Colvin St., Syracuse, N.Y. 13210.

MISSOURI-Illinois, The Egyptian Radio Club will hold its close that the control of the club House, One half mile south of the Chain of Rocks Canal Bridge of the control of the Chain of Rocks Canal Bridge of the control of the Chain of Rocks Canal Bridge of the control of the Chain of Rocks Canal Bridge of the control of the Chain of Rocks Canal Bridge of the control of the Chain of Rocks Canal Bridge of the control of the Chain of Rocks Canal Bridge of the control of the Chain of Rocks Canal Bridge of the Chain of Rocks

PEORIA Hamfest September 19, Exposition Gardens, Peoria Area Amateur Radio Club, Advance registration \$1.00 until Sept. 11, Ferrel Lytle, W9DHE, 419 Stonegate Rd., Peoria, Ill.

GREATER Bay Area Hamfest, Peacock Gap Country Club, San Rafael, Calif. October 16-17. Write to Box 113, Hayward, Calif.

BIGGEST? Nope. Best? Heck, yes! Warren ARA Hamfest Aurust 29th. Newton Falls. Arrows from Rt. 534 and Turnpike Warren Exit 14. Details: WARA Hamfest, Box 809. Warren,

WANTED: Early wireless gear, books, magazines, catalogs be-fore 1922. Send description and prices. W6GH, 1010 Monte Dr., Santa Barbara, Calif.

MOTOROLA used FM communications equipment bought and sold. WSBCQ, Ralph Hicks, Box 6097, Tulsa, Okla.

WANT Callbooks, catalogs, magazines, pre-1920 for historical library, W4AA Wayne Nelson, Concord, N.C.

MICHIGAN Hams! Amateur supplies, standard brands, Store hours 0830 to 1730 Monday through Saturday, Roy J. Purchase, WRRP, Purchase, Radio Supply, 327 E. Hoover St., Ann Arbor Michigan, Tel. NOrmandy 8-8262.

WANTED: All types of aircraft on ground radios. 17L 618F or S388, 390. GRC. PRC, 51 JRVX. Collins linear amplifier. Type 204: Especially any item made by Collins Radio, ham or commercial. Also large type tubes and test equipment in general. For fast cash action contact Ted Dames W2KUW. 308 Hickory, Arlington. N.J.

SELL swap or buy ancient radio set and parts magazines, Laverty, 118 N. Wycombie, Landsdowne, Penna.

WANTED: Military and commercial laboratory test equipment, Electronicraft, Box 17, Binghamton, N.Y. Tel: 724-5785.

SAVE On all makes of new and used ham equipment. Write or call Bob Grimes, 89 Asoen Road. Swampscott, Massachusetts; 617-598-2530 for the gear u want at the price u want to pay. WANTED: 2 to 12 304TL tubes. Callanan, W9AU, 118 S. Clinton, Chicago 6, III.

304TL tubes wanted. Also other xmtg and special purpose tubes. We will buy military or commercial transmitters and receivers with designations ARC, GRC, URR, 51 and MN. Air Ground Electronics Co., 64 Grand Pl., Kearny, N.J.

WANTED: Collins Parts, BC-610, GRC-27, Autodyne, Beth-page, L.I., N.Y.

page, L.I., N.Y.
INTERESTING Offers galore in the new combined "Equipment Exchange-Ham Trader", Next 12 issues \$1.00. Sample free, Brand, Sycamore, III.
NOVICE Crystals 80-40 M. \$1.05 each, Others, 75¢, Free list, Nat Stinnette, W4AYV, Umatilla, Fla. 32784.

OSLS? SWLS? WPES? Personalized made-to-order. Fast serv-ice Largest variety samples, 25¢. Peluxe, 35¢. Religious, 25¢. Sakkers. W81)ED, Box 218. Holland, Mich. QSLS, samples 20¢. QSL Press. Box 281, Oak Park, Illinois

QSLS "Brownie" W3CJI, 3111 Lehigh, Allentown, Penna. Catalog with samples, 25¢. C. FRITZ back on the job! Bringing hams greater QSL returns, over a quarter century! Samples 55¢ deductible. Box 1684, Scottsdale, Arizona (formerly Joliet, Illinois).

OSLS-SMS, Samples 10¢, Malgo Press, Box 375 M.O., Toledo 1, Ohio 43601.

DELUXE QSLS Petty, W2HAZ, P.O. Box 5237, Trenton, N.J. 08638. Samples, 10¢.

OSLS, See our new "Eye-Binder" cards. Extra high visibility. Samples 5¢. Dick. W8VXK. 1994 N. M.-18, Gladwin, Mich. OSLS, SWLs XYL-OMS (sample assortment approximately 9¢) covering designing, planning, printing, arranging, mailing; eye-catching, comic, sedate, fatabulous, DX-attracting, prototypal, snazy, unparagoned cards (Wow!). Rogers KØAAB, 961 Arcade St., St. Paul 6, Minn.

DISCONTINUING OSL Printing. Prices reduced to use up remaining card stocks. Send for samples, prices, Gariepy, 2624 kroemer Road, Fort Wayne, Indiana.

CREATIVE QSL Cards—25¢ for catalog samples, 50¢ coupon. Personal attention given. Wilkins Printing, Box 787-1, Atascadero, Calif. 83422.

OSL, SWL, cards that are different. Quality card stock, Samples 10¢, Home Print, 2416 Elmo Ave., Hamilton, Ohio.

OSLS Distinctive samples dime. Volpress, Box 133, Farmingdale, N.Y

DON'T Buy QSLS until you see my free samples. Bolles, W50WC, Box 9363. Austin, Texas.

QSL, SWLS, WPE, Samples 10¢ in adv. Nicholas & Son Printery. P.O. Box 11184, Phoenix 17, Ariz.

ZIP Code Rubber Stamp, Call, name, address, with ink pad. \$1.00. K4ISA, Perry, Box 8080, Allandale, Fla. SUPERIOR OSLS, samples 10¢. Ham Specialties, Box 73, Hobbs, New Mexico (formerly Bellaire, Texas).

OSLS, Samples 25¢, Rubber stamps; name, call and address \$1.55, Harry Sims, 3227 Missouri Ave., St. Louis, Mo. 63118. OSLS, 300 for \$4.35. Samples 10¢, W9SKR, "George" Vesely, Rte. #1, 100 Wilson Road, Ingleside, Ill. 60041. OSLS, 3-color klossy, 100, \$4.50. Rutgers Vari-Typing Service, Free samples Thomas St., Riegel Ridge, Milford, N.J.

OSLS Knowcote 2 & 3 colors, attractive, distinctive, different. Free ball point pen with order, Samples 15¢. Agent for Call-D-Cal decals K2VOB Press, 31 Argyle Terrace, Irvington, N.J. OSLS \$2.50 per 100. Free samples and catalog. Garth, Box 51Q, Jutland, N.J.

3-D QSL Cards have that prestige look, with glittering colors and metallics in raised space-age designs fused to brilliant plastic finishes. Cost so little more than mere mediocrity! Samples 25¢ (retundable), 3-D QSL Co., Monson 2, Mass.

OSL Specialists. Distinctive Samples, 15¢, DRJ Studios, 2114 N. Lavernne Ave., Chicago, Illinois, 60639.

OSLS-100 3-color glossy \$3.00; silver globe on front, report form on back. Free samples. Rusprint, Box 7575, Kansas City, Mo. 64116.

AT Last! Something new in OSL cardsl All original designs, Send 25¢ for samples to Yarsco, Box 307, Yorktown Heights I, N.Y. CUSTOMIZED OSLS with your autographed photo. Dime brings sample. Pic-Ur-OSLs. Rice Lane, Baltimore, Maryland, 21207.

OSLS New cartoons. Top quality, fast service. Samples 20¢. Ed's Press, 3232 Le Moyne, Chicago, III. 60651.

Ed s Press, 3232 Le Moyne, Chicago, Ill. 60651.

OSLS, Gorgeous rainbows, cartoons, etc. Top quality! Low prices! Samples 10¢ refundable, Joe Harms, WA4FJE, W2JME Edgewater, Fla. 32032.

PICTURE OSL cards of your shack, etc. Made from your photograph, 1000, \$14.50, Also unusual non-picture designs, Samples 20¢, Raum's, 4154 Fifth St., Philadelphia, Penna. 19140.

OSLS. Stamp and call brings samples, Eddie Scott, W3CSX, Fairplay, Md.

OSI, Cards: free samples, catalog 20¢. Knight Printing Co., 1550 Downey, Indianapolis, Ind.
ATTRACTIVE OSLS: Guaranteed largest variety of individual samples (25¢ deductible), Paul Levin, K2MTT, 1033 Utica Ave., Brooklyn, N.Y. 11203.

OSLS. Twenty exclusive designs in 3 colors, Rush \$3.00 for 100 or \$5.00 for 200 and get surprise of your life, 48-hour service. Satisfaction kuaranteed, Constantine Press, Bladensburg, Md. "GOLDEN CALL" QSLS (Only QSL) crafted by Samco for 1965, Samples 10¢. Samco, Box 203, Wynantskill, N.Y. 12198.

OSLS: Quality with service. Samples free, R. A. Larson Press, Box 45, Fairport, N. Y.
PLASTIC Holder frames and displays 20 OSL cards, 3 for \$1.00 or 10 for \$3.00. Prepaid Tepabco, Box 198, Gallatin.

OSLS, WAGOAY Press, Box 17112, San Diego, Calif. 92117. HUNDRED QSLS: \$1.00, Samples, dime. Meininger, Jesup, lowa.

OSLS. 18 samples. 10¢. Filmcrafters, Box 304, Martins Ferry, Ohio.

OSL. 3-color glossy. Samples, 10¢. Gates Print Shop, 317-11th Ave. Juniata, Altoona, Penna, 16601.

OSLS. Samples, dime. Printer, Corwith, Iowa.
OSLS. Free offer with samples, 10¢, "Jack", W3PRIJ, Rice's
Lane, Baltimore, Md. 21207. "GOLDEN Calls" (Only QSL) crafted by Samco for 1965. Sample, 106, "Compare if you care", Samco, Box 203, Wynantskill, N.Y. 12198,

168

OSLS, YLRL specials, OM's. Engraved badges, reasonable, Samples 10/. W2DIH Press, Warrensburg, N.Y. 12885.

RUBBER STAMPS \$1.00. Call and address. Clint's Radio W2UDO. 32 Cumberland Ave., Verona, N.J.
3-LINE Rubber stamp of 1000 address labels. Only \$1.00. Betty Harms. W1JWW, Mystery Hill, No. Salem, N.H.

CANADIANS: Sell Exchange Invader 2000. Valiant, R-390 reevr, TBS50D, BC375E, 696A, APR4, ART-13, Edison cylinder gramaphone, Atwater Kent antique, G4ZU antenna, many others. Parts, etc. VE33VX, 11 Sussex St., N., Lindsay, Ont.

WANTED: Manual Hickok 188X generator, \$5.00. Bob Green, RR #1, Ridgetown, Ont., Canada.

HALLICRAFIERS SR-75, 10-watt transceiver. \$50.00 cash. I to pay shipping. W5KKH, Box 7382, Austin, Texas.

NCX-3 plus A.C. power unit, new, in original boxes. Never sent a word, \$355,00, P.O. Box 267, Croton Falls, N.Y. Baum-

SELL: Ranger II factory-wired w/PTT, \$200; SX-100 w/spkr. \$150,00. Both are in exclut condx. Will sell as a package deal for \$330,00. Both O'Connell, KIJBS, Apt. 24. Washington Gardens, West Haven, Conn.

dens, West Haven, Conn,
HAMMARLUND HW-100, \$125.00: Lafayette Crystal concreter, HE-56, 6-meter 7 Mc.-11 Me. input, \$20.00, Nathan Rosen, 2945 White Plains Road, New York 67, N.Y.
RADIO Antiques, W2FW, DX-40 For sale, \$50,00, Includes extra 6146; Mohican GC-1A also for sale, \$75.00, including AC power supply. K4VDE, Richard Bergen, 710 Lincoln Ave., Bedford, Ind. 47421.
HONEYWELL W612B transistorized mobile power supplies in original cartons, \$20 each, Jim Warren, KOVLC, 4956 Clear Springs Rd., Minnetonka, Minn. 55345.
SELL: Four tubes: 4-125A, RCA, used, exclnt condx, Make offer! P. O'Brien, WA2QDR, 63 Second St., New Rochelle, N.Y. 10801.

SWAN 400. 406-VFO, 117B, AC supply, flawless, w/cartons, manuals, \$400. Davis, 675 Sierra Meadow, Sierra Madre, Calif. ACT Now!! Barry pays cash for tubes (unused) and equipment. Barry Electronics, 512 Broadway, NYC 12. Call 212-WAlker-5-7000.

TURES Wanted. All types, highest prices paid. Write or phone Lou-Trontes, Inc., 74 Willoughby St., Brooklyn I, N.Y. 11021. Tel. UL-2-2615.

WANTED: For personal collection: QST, May 1916, W1CUT, 18 Mohawk Dr., Unionville, Conn.

18 Mohawk Dr., Unionville, Comn.

WANTED: Tubes, all types, write or phone W2ONV, Bill Salerno, 243 Harrison Avenue. Garfield, N.J. Tel. GArfield Area code 201-471-2020.

FOR Sale: Plate Transformers, 3600-0-3600 VAC 67 1000 ma. CCS, with 130/240 VAC primary. Commercial quality units earry one year unconditional guarantee. Price \$35.00. 4-10001 ma. filament transformers 7.5 V.C.T. 67 21 amps., pri 110, 117, 125 VAC 67 cps, fully enclosed unit fits under 47 chassis, net wt. 9#, \$12.00. Write us for free estimates on any of your special transformer needs. Durniny loads, \$2 ohm 1000 watt capacity. SWR below 1.3 to 1 from D.C. to \$4 Mc. \$8.95 plus pp. net wt. 7#, Peter W. Dahl Co., 401 4th St. S.E., Minneapolis, Minn. \$5444

THEORY Test. Refresher for Technician, General exam. Your work corrected by licensed instructor and returned with comments. \$3.00. Schoening, 10040 Brookside, Bloomington, Minn. 55431.

PHILADELPHIA Area: 250-watt 813 AM/CW 80-10 meters, home brew, professionally built, Many extras, Phone W3PUV, 1.Ehigh 2-7137.

SELLING Out: Collins 3283, 516F-2, 7583, CE600L, Eldico 100-E kever and many other items. Stamp for list. 75A4 late ser., W910W, 930 Second St., Port Edwards, Wis.

4-1000A linear shielded, metered, 3600 V, 1A supply, \$375; PP-813 linear I KW DC continuous. \$135; 75A-4, \$400; GCIA, \$80, Perera, K2DCY, 410 Riverside Dr., NYC, N.Y.

COLLINS KWS 1, \$700: 5114, \$500.00, K5ELK, 1630 South Columbia, Tulsa, Oklahoma, (Area code 918) 918-WE-6-2943. HALLICRAFTERS S-108 for sale: barely used. Goes to best offer. Send offer to H. Leuchtman. 338 East 19th St., New York 3. N.Y. Call: 212-GR-5-5994.

NATIONAL 183-D and speaker, in perf. condx, best offer over \$125.00. QSTs, 1953 through 1964, make an offer. Will deliver within 200 miles of QTH J. Herb. W3SHP, 123 S. Market, Selinsgrove, Penna, Tel: 717-374-0362.

HANGING 'Em up. Complete Collins station for sale: 758-3, 328-3, 301-1, 312 B-4, 516F-2. All rack-mounted in Collins rack mounts, on 61 in. Bud Deluxe relay rack with Trans-Aire blower mounted in top. Complete KW station, will roll right in closet. Not just good but the best. A \$2400 value! Best offer over \$1800 f.o.b. Also KWM-2, MP-1, PM-2, CC-2, 351D-2, \$1050, J. B. Holmes, Jr., P.O. Box 36146. Houston, Texas 77036.

FOR Sale: Viking Ranger II, \$195.00, WB2ADW, 17 Fleetwood Ave., Spring Valley, N.Y. 10977, Tel: 914-E16-3489. COLLINS 75A-4 owners! Don't trade up! Investigate our conversion that makes the 75A-4 a dream. Stankus. W2VCZ, 30 Pitcairn Aye., Ho-Ho-Kus, N.J.

FOR Sale cheap OSTs or CQS, any quantity. Send your list for quotation. Cash for Callbooks before 1942. Want early radio near and publications. Erv Rasmussen. Box 612. Redwood City, Calif.

CASH For Your Gear. We buy sell and trade. Send for free bargain list. H & H Electronic Supply, 506 Kishwaukee St., bargain list. H Rockford, III.

WANTED: FR-2409 bandpass filter, State price. Pete Chamalian, WIBGD, 111 Buena Vista Road, West Hartford, Conn. 06107.

CASH, Sony Transistor TVs. etc., swapped for G-R, H-P, L&N, etc., equipment, special tubes, manuals, military electronics. Engineering Associates, 434A Patterson Rd., Dayton, Ohio 45419.

WANT: Two SP-600JX-17 receivers, set up for diversity/master oscillator operation. Shepherdheim, 99 Water, Millinocket, Me. WANTED: Instruction manual for Model 324. Dumont oscilloscope. W6EH.

loscope, W6EH.

DXer Beware: A real bomb, York 5000 transmitter, 1 kw. using 4-1000A, bridge power supply, vacuum tuning condenser. Size 33° wide, 24° deep 6 ft high, Further details, Bill Brown, W85YK, 28 Marine Lane, Hazelwood, Mo. Tel.; HEmpstead 4-5440.

CASH For Callbooks, U.S. Government Amateur Callbooks wanted, W8EF, 801 Lakeshore, Grosse Pointe 36. Mich. HAM Discount House. Latest amateur equipment, Factory-sealed cartons, Send self-addressed stamped envelope for lowest quotation on your needs, HDH Sales Co., 170 Lockwood Ave., Stamford, Conn.

quotation on you Stamford, Conn.

RTTY Gear for sale. Write for list. 88 or 44 mhy toroids, five for \$1.75 ppd. Elliot Buchanan, W6VPC, 1067 Mandana Blvd., Oakland, Callf, 94610.

TUBES, Diodes, transistors wanted, High cash prices paid, Astral Fectronics, Box 636, Elizabeth, N.J. Tel: 354-3141.

WANTED: Commercial or military, airborne or ground, Equipment and test sets, Collins, Bendix, others, We pay freight, RITCO, Box 156, Annandale, Va.

FOR Sale: Gonset Type GSB-201 linear amplifier, 1500 watt P.E.P. input. like new, \$190.00: Model 15 teletype trans/ receive page machine. clean and in excellent condition, with table, \$125.00: Type CV-71 RCA made for Navy, new surplus, radioteletype receiving terminal unit, \$185.00: unused surplus, radioteletype receiving terminal unit, \$185.00: unused surplus, such size prop-pitch rotator motor converted, ready to use. \$35.00: all coulipment guaranteed. Will ship as requested, S.E. Hernandez, WZBSA/1, River Road, RFD #1, Essex, Conn. Tel: 203-50-7-1410.

GONSET G-76, 12 vdc power supply, exclnt condx. \$220 includes all for mobile use, antenna. K1LJJ, Currier, Simsbury, Conn. Tel. 658-6428

TELETYPE Machines, converters, R-388, 51J3 and 51J4, R-390 HQ-180 spkr, \$269.00. R-390A receivers, mechanical filters for R-390A (455 IF). Altronics-Howard Co., Box 19, Boston, Mass. 02101. Tel: 617-742-0048.

HALLICRAFTERS HT-44, SX-117. AC power supply and speaker, ail cables and extra crystals in mint condx. Now on the air. \$525.00 takes the lot. Niedeck, W3MRW, 450 East Goepp St., Bethlehem, Penna.

SELL: 4-El 6M beam, \$10: Alliance Tenna-Rotor, \$10; 6 M Saturn halo and bumper mount, \$10. Will include 2M halo package deal. F.o.b. WAIBGF.

WILL Sell entire 2 year old station now on air or will consider offers for units. HT-32B, SX-115, 30L-1, Ta-33 Jr. 2-band Cliffdweller and misc. smaller units. Art, WA9IQP, 811 Franklin, River Forest, Ill.

lin, River Forest, III.

LICK High cost of going to full KW. Powerhouse KW SSB linear or Class C CW final. Quality construction in enclosed 30° cabinet with casters. Variac controlled HV supply with bias and screen supplies. Fully metered (5). Uses 4-400A in grounded grid. Driven with any popular 75-100 watt exciter, \$125.00 cash and carry. Will arrange sked to let you hear ris on air. Two new 4-400A at \$35.00 for pair. New HV transformer, 3600-0-3600 at 1 amp., 110 or 220 ac primary, \$30. Two 2 mid., 4000 DC working capacitors. \$10.00 for both. F. W. Rockwood, WIJOB, 186 N. Rolling Acres, Cheshire. Conn. Phone 272-8559. Area code 203.

MIJST Sell! Going to college. Collins 32V-2, \$150.00. Spaulding

MUST Scill Goins to college, Collins 32V-2, \$150.00, Spauldins 32 ft, tower, AR-22, TA-33 Jr., \$100, Hal Melville, WA4CPO, 500 Gondoliere Ave., Coral Gables, Fla. Tel: MO-7-3286, FIRST \$500 check buys brand new TR-3 with 110 VAC power supply, Never been used. Lee G. Davy, 1532 Belmeade Drive, Kingsport, Tenn. 37664.

SELL: Heath DX-60 \$55.00. Richard Butler, 403 Metropolitan Ave., Boston, Mass. Tel: 617-361-3764.

OSTS 21-62; CO's 45-63. Sale swap, SASE for list. K31UV, 8582 Benton, Phila., Penna. 19152.

FOR Sale: G-77A with power pack. Want: Seneca 6 & 2. Will consider trade. Beacon Motel 9900 Pine Ave., Niagara Falls. N.Y. Sam Zito.

SP-600 JX-17 receiver. Rack mounting. Professionally aligned. Have gone SSB. Make offer. Will ship freight collect. Don O Hallaron. 13 N. Gore. Webster Groves. Mo. 63119.

O'Hallaron, 13 N. Gore, webset Groves, Mo. 3517.

SOUTHERN California! Complete SSB station for sale, GSB-100, GSB-201, Drake 2B, G tower, TA-33 beam, tower, new Ham-M rotor. All like new and not a scratch! Many extras. First \$750.00 takes it all. K6YOW at 554-6278 after 6:00 PM, or you can see at 18232 Beneta Way, Tustin.

ATTENTION: Bargain Hunters! Brand new factory-scaled Hammarlund SSB xmtrs, HX-500, \$295.00: HX-50, \$275.00: low prices on used gear: SW-240, \$265.00: Sonar 80, \$150.00: Galaxy 300, \$295.00: SR-160, \$319.00: KWM-2, \$825.00: Invader 2000, \$795.00: Aparter 11, \$295.00: Valiants, \$175.00: Apaches, \$100.00: HX-20, \$319.00: Drake 2B, \$189.00: SX-101A, \$199.00. We give big trades on the NCX-5 and NCL-2000. Try us on your next trade, 35 years in the business, Write Tenny Freck, WAWL, and Bill Beck, K4QOK, Freck Radio & Supply Co., 38 Hitmore Ave., Asheville, N.C.

COLLINS 75A3 with vernier knob and Universal Service product detector, \$310: Apache in excellent working condx: \$160.00. W8GQP, 22700 Alexandrine, Dearborn, Mich.

SELLING Out ham-shack, Many tubes and parts. Base station, mobile rig: rare tubes. Send for free list. K9AFU, 1825 So. Muskego Avc., Milwaukee, Wis. 53204.

RUILDING? Fast service from the center of the nation! Bud, LBM, Triplett, Johnson, National and Air Dux components, plus others. Electronics, Inc. 227 North Santa Fe, Salina, Kans.

LOG Books. Log 7.000 stations per book, \$1.00 postpaid, Doyle Owcus, K4MUR. Box 926. Scottsboro. Ala. 35768. FOR Sale: P&H La400C linear amplifier, original carton for shipping. One year old with 12 spare new 837 tubes. \$125.00. Will sell linear and tubes separately. Vernard Rush. Box 187, New Concord, Ohio. W8DMZ.

GOING FM. Sell perfect Twoer, \$40. Roger Moser, KUKGY, Box 532, Hector, Minn. 55342.

WANTED: Back issues of IRE or IEEE professional Group Transactions (Not Proceedings), Most groups wanted, single issues or runs, Please list what you have and price desired. Also need Convention Records and similar Journals. J. O. Ahlgren, W4YHD, 6800 Hampshire Rd., McLean, Virginia Ahigren, 22101.

22101.

RETIRING, For sale: Complete Collins station with KWS-1, 75A-4, both with verafer dials: speaker cabinet with 24-hour clock and running-time meter; LP filter relays, etc. Collins 302C-3 wattmeter; new spare 4X2508! Hallicratters HA-1 1/0 kever with Vibroplex key. 2 KW dummy antenna: Telrex TM30-C Tribander: Astatic mike D-104: TG-34 A Keyer with tapes, Manuals and instructions, All equipment bought new and in exclnt condx. Package price \$1000 F-0.6 Princeton, N.J. E. W. Luginbuhl. W2YFB, P.O. Box 653, Princeton, N.J. SEL L. A.1 mint condx. Hallicrafters SR-46, 6-meter transceiver with MR-40 mobile kit. Fifteen hours of use. Firm \$150.00. K2GUV, 61 Grant St., Auburn, N.Y.

SELL: Collins 75A-4 receiver, exclnt condx. \$380.00. You pay shipping, Joset Schilling. 1409 S.W. 66th St., Oklahoma City, Okla., 73159.

WANTED: OSTS January 1917 and August 1919. Will pay top dollar. W2TAM. 140 Summit Avenue, Trenton. N.J.

HEATH SB-400 exciter, Hy-Gain TH-4 CDR TR-44, Brush BA-200-2, misc, ham station parts. Money-back guarantee. Make offer or send for price list, W9FMW, 1567 Southfield Road, Evansville, Ind. 47715.

INVADER 2000, \$650.00. In excint condx, complete, with cables, Will demonstrate for local pick-up or ship F.o.b. factory cartons, W8FWJ, 225 Hillcrest Drive, Cincinnati, Ohio. Phone bles. Will der cartons. W8F 513-761-8896.

MUST sell: SBE-33 in perfect condx. First reasonable offer takes it. Dan Pierce, KOOCT, 1930 Avenue 8, Kearney, Ne-

SELL PH-565 Ham-TV camera 90 MK raptar lens, converted, airtested, \$60.00. Prepaid. K7VQ1, 5018 East Copper St., Tueson, Ariz. 85711.

VALIANT f/w with blower, \$200.00, Heath HW-12 with ACp/s, \$115.00. Both in exclut condx, K3GNI, 549 Green, Royersford, Penna.

COLLINS VFO's, new, unopened cartons 70E-24 for 75A-4, \$49.00; 70E-23 for KWS-1, \$39.00; 70E-12 for 75A-2 and 75A-3, \$39.00; 70 K-1 for KWM-1, \$29.00; 70J-3 for R.390A BFO, \$39.00; 399B-1 DX adaptor for KWM-1, \$19.00; 399R-3 Novice adaptor, \$9.00, Richard E, Mann, 7205 Center Dr., Des Moines, Iowa.

AMPEX Momorail tape-recorder, \$75.00. Dwight Kalita, Carpenter Road, Defiance, Ohio,

penter Road. Defiance, Ohio.

WANTED: Bendix Ultrasonic cleaning tank, any size or condition. Cash for leads, Also Wheatstone perforator for Bohme keyer. K8TJP, Ray Newsome, 2670 Pinetree, Trenton, Mich. FOR Sale: HQ-110C, \$120.00; "Sixer", \$45. Will ship collect on receipt of certified check or money-order. K4OGV, Holland McPeake, 315 Johnson. Apartment B-2. Cape Canaveral, Fla. BLUE Book Used List free! Check our low prices, Over 1000 items, Includes: KWM-2. Eico 720, AF-68. PMR-8. Galaxy 300, 755A VFO. Communicator 376, SX-42, SX-101A, SX-117, SR-150, SB-400, Invader 2000. Viking 500. CM1, 32V-1, 22 er, 2A, Champ 350. Globe 602. Free 1965 Catalog, World Radio Laboratorics, Box 919, Council Blufts, lowa.

SALE: SB-300, new. \$300. Will wire any kit reasonably, radio, hi-fi, etc. (20 year Navy experience, retired). Will repair any of your gear, Lan Richter, (31 Florence Dr., Harrisburg, Penna. ELECTRONICS Equipment repaired, overhauled, modernized, or special gear made up to order for parts cust plus time, by communications engineer with 26 years commercial experience who can't stand retirement. Also have many surplus parts on hand tor your own projects at much less than regular net prices, Inquiries invited, WSKRU, P.O. Box 88, Keithville, Louisiana, 71047.

VHF Finco 6-2 beam, coax, Ameco CN144 f/w converter, \$60.00. Hugh Williams, 25 Pheasant Lane, Orchard Park, N.Y.

OSTS: 1950 thru 1954 except June, September 1953; 1959 thru 1962 complete, plus other issues of OST and CO from 1928. Is cents copy plus postage or make offer. W2TJZ, 101 Christic St., Tenatly, N.J. 201-568-1267.

FUR Sale: DC-3 mobile power supply for TR-3 transceiver, used approximately 10 hours: \$100.00. H. Hollenbeck, W2CMV, 4873 Creek Rd., Lewiston, N.Y.

COLLINS 328-1/516F-2 power supply. in exclnt condx: \$450.00. WB6FHH, 157 Glenwood, Atherton, Calif.

SELL: HT-37, in exclut condx, \$275.00: Telrex inverted "V" antenna for 40-20-15 meters, complete with traps, balun and 50 ft. of coax, \$25.00. Pick-up deal only, sri. Ed Abbott, 127-04 (199th Ave., South Ozone Park, Queens, N.Y. Tel: MI 1-0502. I Need QST from June 1919 to July 1921 to round out my file. Copies must have both covers. What do you have? What do you wan? Elmore Fitz, Lanesboro. Mass.

you want't Elmore Pitz, Lanesboro, Mass. SELL: New Heath Model HG-10 VFO, \$25.00. Heath AT-1 35-watt c.w. xmtr. \$15.00. Heath AC-1 antenna coupler, \$5.00. WIOER, 135 Barbara Rd., Waltham, Mass. WANTED: Two Gordon Specialties Co. Chicago, Ill. or equal DPDT KW r.t. antenna relays. Your price, W1BB.

SELL RME-6900 receiver, in exclut condx, \$160.00. WA4SBD, 2804 Broadview Dr., Huntsville, Ala. 35810.

2804 Broadview Dr., Huntsville, Ala. 35810.
HO.180C w/spkr. in mint condx. \$250.00. Rev. E. J. Wynne.
903 S. Bevcrwyck Rd. Parsippany, N.J. Tel: 201-887-4657.
CHRISTIAN Ham Fellowship now heing organized among Christian hams for fellowship, tract ministry. missionary efforts among hams. Christian Ham Callbook, \$1.00 donation. Write Christian Ham Fellowship, 5857 Lakeshore Dr., Holland, Mich

WANTED: Collins 312B-5 console. WØFGZ, 5333 Waterman Blyd., St. Louis 12, Mo.

SELL: DX-100, modified to DX-100B with built-in SWR meter, FSK, and antenna relay. In mint condx. W8NRE, 1598 Van chesten Rd., Caro, Mich.

HAVE Too much equipment, all like-new: 7553, \$400.00; 75A-4. 3 Kc 800 cycle filters. \$400: KWS-1, latest. \$650.00; KWM-1 noise blanker 516F-1, 516E-1, Supplies mobile mount, \$500.00. W2BBV. 49 Frum Avc., Yonkers, N.Y.

BANDIT 2000A Linear ser. No. 439, complete with Hunter bias modification in excitat contx. \$375.00. Also New-Tronics 80-40 meter Cliff Dweller, ser. No. 503. gud condx. \$50.00. Both units F.o.b. Milt de Reyna, K4ZJF, 4030 Hallmark Drive, Pensacola. Fla. Phone: 433-6552.

Drive, Pensacola, Fla. Phone: 433-6552.

COLLEGE Bound! Must sell entire station: HT-32 modified to HT-32A, in like-new condition with 2 extra xtals for 10-meter band, \$325.00: SX-101A, latest model, with spinner knob. Cannot be told from new: \$275.00: for the VHFer, two less than year old, home or mobile transceivers. Utica 650A with matching VFO, mobile power cord, mounting brackets, \$155.00: Gonset GC-105 with xtals, mobile cord, a heautiful ris. \$175.00. Will sell two or more riss as package, \$50.00 off. Craig Pitcher, 580 Crooked Lane, Barrington, Ill. Tel: 381-2436.

SELL Or swap for linear Sonar 20 meter transceiver, 180 watts DC SSB and tone e.w. Best cash offer over \$300.00, Dwight McCall, Route 1, Young Harris, Ga.

NEVADA Prices. We pass the savings on to you, Fantastic prices on Swan, Transcom, Galaxy, Hallicrafters, Hammarlund, Iohnson, Drop us a line on what you have to trade, No honest deal refused, Write Sierra Electronics, P.O. Box 212, Sparks,

SALE: 32V-3, \$220.00; NC-300 plus speaker, \$195.00. Cash & carry W2VCX, Taylor, 1128 W. Valleybrook Rd., Cherry Hill, N.J. 808.4, Tcl: HA-9-3280.

NCX-3 and NCX-A, perfect factory condx; \$325.00, Randy, WA2PPE, tel: 914-337-6401, 25 Parkview Ave., Bronxville, N.Y. TRADE: SR-150. AC and DC power supplies, mobile rack, mobile stack, mobi

SUPER-PRO BC-794, with R.F.s., product detector and oscillator modifications, \$65.00: HQ-100-C, \$100.00: RCA AVT-112A transmitter, \$20.00, 2 Link FMTR-6 F.M. mobile units, \$20.00 each, C. D. McCarthy, W1UJF, 128 Forest Ave., Hud-\$20.00 each. C. Son, Mass. 01749.

FOR Sale: Model 26 teletype \$50; W2JAV converter, \$50.00; Martin Bleiweiss, 381 North Forest Ave., Rockville Centre, N.Y. 11570.

NC-303. \$235.00; SuperPro, \$50.00; AF67-PMR7, both for \$115.00; Ranger 1, \$115.00; SB-10, \$60.00 Natl. 6/2VFO, A54H, \$22.00; Bug. \$7.00; J130 Mic., \$6; Communicator IV, 2M, \$210.00; 6M, \$175.00; Norelco, 401 tape-recorder, new, \$190, 1 A. Kakstijs, 18 Hillcrest Ter., Linden, N.J. Tel; HU-6-6917.

HO-5-5917.

POSTTION Wanted: Communications Sales, 15 years' experience—radio ham, radio station engineer, aircraft, marine, two-way, CB radio sales, communications sales manager, distributor and manufacturer levels. First class phone, ship radar, radiotelegraph, CB, pilot's licenses, 28 years old. Seeking better position, Will relocate. Milton Mann. W9PRH, 1613 Central, Evanston, III. 60/2011. III. 60201.

NCX-3, AC and DC power supplies, mike. One year old. In exclnt condx. Firm \$400.00, WA3AGP, 607 Holiday Drive, Pocomoke, Maryland.

Pocomoke, Maryland.

SELL: Eimac 4X250B tubes. Guaranteed gud, \$6.50 each, \$10.00 pr. Prepaid in U.S.A. Send check or m.o. Everett Stidbam, Jr. WSTLQ, 722 South 30th. Muskogee, Okla.

FOR Sale: Hy-Gain HT-18 Hyrower, \$50.00: Hy-Gain model 203, 3-e1, 20-m, beam, \$25.00. Telrex R-el, 2-m, beam, model 2-m, 814, 38.00. W2UGM, 66 Columbus Ave., Closter, N.J. WANTED For my private collection, de Forest audion detector unit, also two and three element de Forest tubes. Interested in early equipment by Duck and E.I. Co, and early OSTS, government amateur call-books and catalogs up to 1922. Quote your best price only. I'm no dealer and won't bargain. Will be liberal, W4MB, John E. Cain, Jr., 1101 Belle Meade Blvd., Nashville, Iton.

SX-115 Hallicrafters receiver, in like new condx. No trades, \$400.00, F.o.b Denver, Colorado, All inquiries will be aaswered, WARCUN, Kaufman, 231 So, Jasmine St., Denver, swered. WARC Colorado, 8022

WINTER Building project? We carry parts by all major manufacturers. Write for iast service from the cutter of the nation! Electronics, inc., 227 North Santa Fe, Salina, Kans.

MUST Save marriage. Sell entire station. Collins 32S-3 and a.c. supply: 312-4. R-390-A receiver (like-new condx): SX-101A, 4-1000A final, in 3 ft. wheeled rack, with V.A.C. var. tuning, 4½ in. meters too junk): DN-HI\*Z mike and stand, Johnson T-R switch, Hy-Gain tape dipole, many extra parts and tubes, No trades or shipping. You pick up all for \$1900. E. Johnson, 100 Austin Place. Ft. Gragg. N.C. WA4KWA.

HOSPITAL Bills require quick sale! Heath HW-32 20M SSR and HP-13 mobile power supply. Gonset G-63 receiver: Eico HF-12 helf amplifier, and HF-92 AM-HM tuner (both in walnut cabinets) and Viking 85 stereo tane recorder. All in sud shape. No reasonable offer will be refused, W4OPB, Box 1392, Atlanta, Georgia 30301.

MUST Scil: HT-32A, SX-101 MK-111, 811A's linear, in vy gud condx, Make an ofter, Also: Eico 723, VFO HG-10, SX-111, K2LAI, 427 E. 69th St., New York City, N.Y. 10021, Tel; 212-1R-9-8087.

COLLINS: A-75S3, 32S-1, 516F-2, 312-B4 or a KWM-2, 516F-2, 312B-2, 312B-5. First check for \$1000 takes choice, 1 keep to ther. Also 30S-1, \$950.00, L. Macomber, 2 Plumtree. Huntinston Station, N.Y.

500 Watt plate modulated transmitter, \$100.00; PMR-6A receiver, \$25.00. Also assorted surplus, WN8QGF, 616 Church, Ann Arbor, Mich.

COLLEGE-Bound, Must sell: NC-300 receiver, in perf. wkg. order, Globe Chief Deluxe, 90W xmttr; Globe 755A VFO; R-55 receiver, WA4MRE, 19431 N.E. 19th. Court, Miami, Fla. 33162.

SWAP Leica M-3 with case and meter, never used, for KWM-2, Will pay difference, E. Erdoss, 831 Ashmore, Schenectady, N.Y. 12309.

POLYCOM Six with mike, brackets, AC/DC cables, Saturn 6 with matching transformer complete, \$223.00, Exclut condx, Stanley Jay, 2456 Bryden Road, Columbus, Ohio.

KEYER: Hammarlund HK-1B, \$30.00. Ranger, (needs work) \$75.00. WA5AXS, 618-18th Ave. North, Texas City, Texas

SWAN SW-175, 75-meters, \$118.00: Drake 2.B. \$170. Both in like-new condx. Priced for quick sale. Robert Pierce, 57 Gifford, West Hartford. Conn.

TR-3, TR-4 power supplies, like new condx DC-3, \$85.00; AC-3, \$55.00, Both \$130.00, Prepaid, Bruce, W7JMS/5, 2844A Quay Loop, Holloman AFB, New Mexico 88330.

COLLINS: 75S-3, in excint condx, \$465.00 or your best offer. Write or call W9+YU, 626A S. Milwaukee Ave., Libertyville, III. 60048, Phone 312-362-7346.

III. 60048. Phone 312-362-7346.

WANTED: SP-600. Condx? Price? PFC Robert E. Hayes. RA
11 435 752; A CO, 8th RRU, APO SF 96308.

APACHE TX-1, \$135.00; SB-10, \$55.00. Both are in xcint condx.

W7BOG, 5447-48th Avc. S.W., Seattle, Wash. 98116.

TRANSFORMERS Scc. 2400 VCT, 400 Ma., 2.5 VCT, 10A, 10V, 5A, Pri, 106, 112, 118, 124, 200 or 220 Vac. 60 cy. Cleaning house. Two for \$10.00. Write for list. W2HUN, William Moentner, 90-51-54 Avc., Elmhurst 73, L.I., N. Y.

JENNINGS UCS, 10-400 pf., 10 kv., vacuum variable, Johnson rotary inductor, 226-1, 13.5 microhenry, Cardwell variable output capacitor, XR-1000PS, counter dials, \$55.00. New 44-90A tube, air socket, chimney, blower; filament transformer; \$32.00, L. Berman, 1020 Lazuna Ave., Burlingame, Calif.

TRI-BAND beam: Hy-Gain TH-4. Guaranteed, Cost \$120.00 new Asking \$55.00. Will deliver New England area. WIVRK, 28 Forest Ave., Swampscott, Mass.

MANUALS for surplus electronics. List, 10¢. S. Consalvo, 4905 Roanne Dr., Washington, D.C., 20021.

ROAINE DT., WASHIRSTON, D.C. 20021.

DRAKE TR-3, AC-3 p/s, 9 months old, perfect, \$465.00; Hallicrafters HT-33A, 2 kw. linear, exclnt condx, \$275.00; Ameco PCL preamp, \$20.00; RME DB-23 preamp., \$22.00; B&W 852 kw. coil, \$25.00; lennings UCL 1000 vacuum variable 10-1000 mmfd, 3000 v., \$20.00; unused Eimae 4-250A, \$10.00; DX-100B cabinet, \$10.00; RCA Fleetfone FM xmtr/rcvr 30 watt, tor 6 meters, \$60.00. D. M. Burns, 1663 Meriline Ave., Dayton, Ohio 45410, tel; 513-256-0345.

Onto 43410, tet: 313-236-0343.

SLIDE Rule nut necds cash, K & E Cooke Radio Rule, \$12.50; Picket Electronic, N-16-ES, \$12.50; Picket Iog log, N-500-ES, \$9.00; Picket six inch pocket log log, N-600-ES, \$6.00; Micronia 531 six inch pocket log log, bamboo, \$3.00; Otis King calculator. Model K, tubular, \$5.50. All rules used less than one hour, with cases and instructions, Milan Leggett, W51.RI, 9531 Riverton Road, Dallas, Texas.

HEATHKIT: Cheyenne, Comanche with AC, DC power supplies, mike, brackets, everything, \$145.00. Joe Hink, 3500 Arroyo Drive, Casper, Wyoming.

KWM-2, PM-2, MM-2, like new condx, in original factory cartons; \$975.00. Write or phone. P.O. Box 84, Hazelwood, Mo, Tel; \$14.HA.9-0510.

SELL: Vibroplex Deluxe "Original" with case and wedge, brand new, \$21,00 postpaid. D-104 with spare cartridge, brand new, \$15,50 postpaid. W3KWO. Box 900. Sharon. Penna. 16147,

new, \$15.50 postnaid. W3KWO. Box 900. Sharon. Penna. 16147.
"HOSS TRADER" Ed Moory offers demonstrater equipment 'factory warranty". Swan 350. \$339.00: SBE-34, \$329.00: SB-21 linear, \$229.00: Galaxy V. \$319.00: TR.4. \$499.00: New TH-6 DX beam and demonstrator Ham-M rotor, \$189.00: one lett at the old price, NCX-5, \$586.00: NCI-2000, \$585.00: SR-500. \$339.00: Reconditioned gear: SB-33, \$219.00: HT-37, \$249.00: 200. V. \$439.00: 2-B. \$195.00: factory reconditioned KWS-1. \$649.00: Drake R.4. \$265.00: Swan 350, \$279.00: KSB-100, \$189.00: HT-32, \$269.00: 20-A. \$109.00: Johnson Ranger II. \$179.00: Viking Valiant, \$159.00: Swan 240, \$229.00: PL-250. Connectors, 196: new TR-44 rotor, \$48.95. Rranch office: Ray Coker Electronics, 724 Lawrence Road, Jackson, Miss. Homoffice: Ed Moory Wholesale Radio, Box 506, DeWitt, Arkansas. Tel: WHitney 6-2820.

RELIABLE DX-100 in original condx, professionally wired by 1st class engineer; \$90 steals it! Thomas Wunsch, Lake Garda, Unionville, Conn.

EXCELLENT Condition: Complete SSB station, DX-100-B and SB-10, \$165.00; HQ-170-C, recently professionally aligned, \$18.00, WIMBX, 2389 Winsted Road, Torrington, Conn.

VALIANT (I/w), SX-101 Mk III, SX-42, SB-10, LP filter, SWR bridge. TR switch, All in mint condx and appearance with cables and manuals. See them on let's sked. First \$000 certified check or m.o., plus shipping, takes all, Will separate, W.R. Percival, W2GCV, 621 Belgrove Dr., Kearny, N.J. Tel: 201 991-8077.

WANTED: SSB filter. McCoy 48B-1 or 32B-1. K3YOF, 2532 Bristol Rd., Holland, Penna. 18966. SBE-34 for salc. Also Johnson Matchbox. R. L. Walden, WANPIR, 222 Sychar Rd., Mt. Vernon, Ohio. Tel: 393-5686.

HQ-160, best offer. Gud condx, new tubes. No shipping, sry, L. G. Frierson, 108 East 86th St., New York, N.Y. 10028.

EXCHANGE Or sell Marine transceiver, Sonar Model 30, never used or mounted. 35W input, 2 to 6 M/c, with three sets of xtals, antenna and accessories for a transceiver. Valiant, Globe Champ in vy zud condx. Harold Topham, Pocono Lake, Penna.

COLLINS 30L1, Under ten hours logged, \$390.00, HA-1 electronic kever with El-Key. \$85.00. Deliver within 300 miles, Jack Paar, Clearview Ave.. Chalfont. Penna. Tel: 215-822-3132. Jack Paar, Clearview Ave., Chalfont, Penna, Tel: 215-822-3132, COLLINS, 758-1, 328-1, like new, Dower, Supply for same; Drake low pass filter, extra 10 meter stals plus c.b, stals included, \$700. Complete station includes above, plus 160 M converter, 25-watt AM smir with stals, Shure 440 SL mike, dynamic mike, J.44 key, Mars SWR bridge, 6 position ant, switch, Hornet model 500B Triband ant., 75 & 40 meter V ant, with 200 ft, coax, \$800. No separate sales, no other bids, Richard Baldwin, 5505 Harschel Dr., Toledo, Ohio 43623. FOR Sale: OSTs dated 1923-1960. Write or call 865-5-5303, Mrs. Walter Wakeman, 22 South St., Walton, N.Y.

HAMMARLUND HO-100C revr. \$110: Johnson Ranger xmtt w/built-in VFO, plus mike, directional coupler, 50 ft. RG/8-U with connectors. \$125.00. All in like new condx. Dave Friedman. 41 Campo Ave., Selden, L.I., N.Y.

TRADE Heavy duty prop pitch motor and/or CDR rotator for Ham-M or Heath Twoer. Will deliver within 100 miles radius. W8DZC, Redding Pharmacy, 7110 Blue Ash. Cincinnati, Ohio 45236.

43.230.

COMPLETE Legal power, all models: Johnson equipment including Johnson KW with RH desk. Johnson Ranger, Johnson Invader for complete all-band all-mode coverage. Easily capable of maximum power all bands, Package: \$1600.00. K8ZVD, 253 S. Wells, Sistersville, W. Va. 26175.

FOR Sale: Collins 75A-2 receiver, in exclnt condx, not a scratch, works like new: \$200.00. George S. Low, 92 Maple St., Dobbs Ferry, N.Y. KZKPP.

RANGER II. In perf. condx. Virtually new, used under 20 hours: \$220.00. Dan Franklin, Rte. 7, Box 401, Tallahassee,

GALAXY III. AC PS, spkr. VOX. calibrator, Shure 444 mic., \$350.00. Health Monitor scope, \$45.00! Allicratters HA-1 kever, Deluxe Vibrokeyer, \$75.00. Numechron 24-hr. clock, \$10.01! for \$450.00. All in like new condx. Will ship, Crass Fastenow, 5 FlS. Box 124. Minot AFB, North Dakota.

FOR Sale: SX-117, \$250; Ranger I, \$125; HQ-129X, \$75; Fico 460K AC DC, scope, \$70; Vibroplex Deluxe Original \$10; Ameco BIU indicator bridge, \$15.00; 2-meter Ameco Nuvistor converter with p/s, \$30. Tecratt 2-meter xmtr, \$40. I will ship within 200 miles, Emil Switzer, K2SCD, 56 Rose St., Metuchen, N.J. Tel; L1-9-3044.

SELL: Apache and HQ-150. Best offer. Allan Stein, 153 Cambridge Ave., Englewood, N.J.

Alyventurer wiscreen mod., VF-1 VFO, \$45.00. Jim King, K8GUN, 3124 Sussex St., Lansing, Mich.

BOOST Reception: 3.4-30 megacycle SK-20 Preselector Kit. \$18.98. Boost modulation: AAA-1 clipper-filter kit, \$10.99. Postpaid! Literature free. Holstrom Associates, Box 8640-T, Sacramento, Calif. 95822.

HEATH Pawnee transceiver professionally wired, \$175.00; clean Clegg 99'er, Johnson 6N2 VFO, p/s, NBFM modulator, \$110.00, Roy Norby, K2COG, 2514 Crompond Road, Yorktown Heights, N.Y. Phone 914-962-7297.

WANTED: BC-794B, HRO (all coils) or comparable general coverage revr. Gud opts. condx and appearance. State final price. (W2HPW), Bob Vierling, 573 Terhune St., Teaneck, N.J. 07666.

ELL: OSTs 1930 to 1950. Make offer, Also old R9, Radio, O, W3CFD, Boye Hagerty, Honesdale, Penna. SELL

G-E Square Wave generator 5 cps to 125 Kc, Hewlett-Packard noise and distortion analyzer. Both in gud condx. Best offer takes one or both. F.o.b. Philadelphia, K3ZPN, Box 6001. noise and distakes one or Philly 14, Pa.

SELL: Johnson Ranger, Hammarlund HO-110 w/spkr, in mint condx: \$15.00 each, New Johnson Matchbox, \$65.00; sry, no shipping. Coltman, 170 Sandy Hollow Road, Northport, N.Y. Tel: 516-AN1-4129.

SELL: Hy-Gain vertical tower antenna with all coax feed line, \$80. Difficult to ship. Prefer pick-up deal. Dr. C. R. Crosby, R.D. I, Chatham, Mass. WIQP.

R.D. 1, Chatham, Mass, W1QF.
FACTORY Wired Viking II, VFO. Signal Sentry, mike. HRO-60, seven coils. Selecto-0-lect. SSB. Hammarlund HC-10, spkr. Telrex 3-el. 20M and 6-el. 10-M beams with 12 ft. and 24 ft. masts. W9FNO, F.o.b. Naperville, III. 852 Tulip Lane. \$230.00. SB-330 receiver, with SSB and CW filters, professionally wired and like-new, \$250,00 or best ofter. Want good 75A-4. W4PRO, 15 Willow Road, Hampton, Va.

CILEGG 99'er, \$99.00: CDR-AR22 rotator/100 ft. cable. \$20.00: Shure 440 mic/stand, \$12.00: 6-el. Telrex 100 ft. RG/8-U, \$25.00. All in exclnt condx. Kellersman, Stoney Brook Road, Darien, Conn.

AMAZING "DX-ER" Swiss global wrist watches feature 24-hour time conversion dial/bezel for time in any world zone, plus 12-hour local dial. \$14.96 each. Free brochure. Nordlund, 7635 West Irving Park. Chicago. Illinois 50634,

PAIR 4-400A. \$20.00 each postpaid. K6SGQ, 1870 Petaluma, Long Beach, Calif. 90815.

FILAMENT Mrmr for that 4-1000 or 3-1000Z G.G. linear. 120 v 60 cyc. pri. 2 sec. 7.6 v. @ 21 amp and 5.1 v @ 13 amp. Herm. sealed. Mtg. studs. Stand-off terms. Unused (new). Wt. 14 lb. \$4.50 plus postage. A.R.C. Sales, P.O. Box 12, Worthington, Ohio.

SCOPE, Knight KG-2000, 10/1 probe, \$250.00; Tube-Transistor Tester, B & K model 650 Dyna-Quik, \$150. Swap for SSB gear, 2911 W. 134 Place, Gardena, Calif.

ESTATE Sale to highest bidders: BC-1004 Super-Pro new BC-433; Hickok 288AX TV sweep generator; RCA signal generator; Collins mech. filters. Send SASE for complete list of equipment and numerous new components. John Alexander, 5525 Paseo de Pablo, Torrance, Calir.

MOHAWK Receiver RX-1 for sale: \$140.00. Bob Radkey, K9RPX, 220 Marquette, Park Forest, III. COLLINS 32V-2 and Mosley CM-1, in gud condx, no longer used. Will accept reasonable offer, M. B. Johnson, 1135 Tamarack Trail, Chattanooga, 1enn.

NCX-3, NCX-A power supply and RST-599 180 cycle audio filter; \$310.00. GSB-101 with Drake lo-pass, \$175.00. All equip in xcInt condx. no scratches. WA6PIC

2KW National NCL-2000 for sale. Used less than 10 hours: \$495.00. W8GMO, 6743 Camaridge Place, Cincinnati, Ohio, 1el: 561-5593.

RANGER: Perf. condx, \$150,00, Bob Tabke, WA2SKY, 100 Vail Rd., Apt. H-22. Parsippany, New Jersey.

APACHE TX-1, \$160,00: SB-10 SSB adapter, \$70. Both: \$220,00, HO-110-C receiver, \$135,00, in A-1 operating condx and in appearance, W. Grove, W2BZJ, P.O. Box 212, Pennington, N.J.

MARAUDER HX-10, xclnt condx, Included sideband microphone, \$250, WA9EWN, 1921 Lincolnway East, Mishawaka, Ind. NCX-3 and NCXA, exclut, \$250.00. Ned Thornton, Rtc. 1, Versailles, Ind.

COLLINS Type 30K Model 1 transmitter, using type 310A-3 exciter available. Like-new condx. Write to John Fischer, Radio Station KFUO, 801 DeMun Avenue, St. Louis. Missouri 63105. CASH Wanted for Ranger w/ptt. \$99: SX-101A, \$225: TA-36 beam, \$75: TR-44 rotor \$50: HA-1 keyer w/Vibroplex key and case, \$75. John Crawford, KIVLN, 108 Park Avenue, Greenwich, Conn.

VIKING II and VFO. HQ-150, Astatic JT-40 mike, 3-cl. Tri-hander, CDR rotator 100 ft. cord and control, Heath GD meter, Heath 5" scope; \$295, You pay to ship, K6(ZK, I501 Spencer, Santa Rosa, Calif. CIRCUITS From Handbook, OST, CQ, etc., constructed, All work guaranteed, Reasonable, Free information, WA61KV, Whitmoc, 3240 Machado Avc., Santa Clara, Calif. 95051, Tel: 248-2637.

248-2637. Cash waiting for FB unit. Reasonable PSE. Sell: complete Heath station HWI2 xevr. wit. Reasonable PSE. Sell: complete Heath station HWI2 xevr. w/xtal calibr. AC/DC supplies. PTT mike, Hustler mast and 75m resonator. Brand new, test time only: \$25,5,00. HA-l kever and Vibroplex. perf., \$65,00. Flec. eye burglar alarm by G-E, completely weatherproof, new, \$75. R. Lumachi. 73 Bay 26th St., Brook-Iyn 14, N.Y.

TR-4, \$480: AC-3, \$66.00; DC-3, \$108.00, all factory sealed, never unboxed. Warranty, naturally! Sell separately. Or my used TR-3 #3491 A and AC-3, both for \$450.00. K4LGR, Box 10021, Greensboro, N.C.

10HNSON Pacemaker, gud xmtr. SSB-AM-CW VFO 10 through 80. Complete xtals. Best offer over \$100. F.o.b. Elverson, Cordioli, Main St., Elverson, Penna.

SELL: Collins 32V-3, \$225.00; Hallicrafters SX-117, almost new, \$330.00, HA-10 tuner, \$20.00, Ben Hassell, W8VPC. 339,00, IA-10 tuner, \$20,00. Ben Hassell, W8VPC. GUARANTEED A-1 reconditioned equipment on approval ferms. Collins 75A-2 \$159,00, 32V-3 \$159,00, 75S-1 \$299,00, 30L-1 \$349,00, 75S-3 \$449,00, 32V-3 \$159,00, 30S-1 \$749,50 Drake 2.8 \$189,00, TR-3 \$399,00, Hallicrafters \$X-99 \$79.00, \$X-88 \$219,00, \$X-101A \$219,00, HT-44 \$199,00, HT-37 \$269,-00, Johnson Ranger \$99,00, Valiant \$159,00, National NCX-3 \$249,00, NCL-2000 \$395,00, NCX-5 \$495,00, Swan \$W-240 \$229,00, \$W-400 \$269,00, Much other equipment. Write for lists, Henry Radio, Butler, Missouri.

WANTED: Three element Tribander; rotor, tower, Entman, WB20TT/1, 150 Chace Ave., Providence, R. I. 02906.

F/W Thunderbolt KW in all original packing Like new with 2 new spare 4-400As and 3H28s. \$325.00. K81KB, 1414 Tiffin Rd., Findlay, Ohio.

JOB Location changed! Sciling modern ranch home, double garage, blacktop drive, large lot, 10 minutes drive from Portland, nice residential area on bus line. Includes antennas 80-40 meters, 1A-33, Ham-M mounted on permanently guyed 52 tr. Tri-Ex tower, Move in and you're on the air. Also sell Drake 25. w/O-multip-spkr, \$199: Model 15 printer w/homebrew TU, \$125.00: NCL-2000, \$725.00: KWM-2, AC and DC p/ss, \$850, Wendell Lewis, KIRPE, 72 Pleasant St., Yarmouth, Maine, 04096.

WANTED: Drake IA, Vibroplex, Rohssler, WB2DLA, 3501-Foster Ave., Brooklyn, N.Y. 11203.

SELLING for college: SX-110 with speaker, \$110 and T-150. \$70,00. WA91ZL.

SELL: Hot DX-100 250 c.w., 200 AM watts; NC-155, both in exclnt condx. Best reasonable offer. Dave Wood, WA0117, 301 Dak Olivia, Minn. SELL: HQ-145X, xtal calibr., clock, Used vy little by SWL, In xclnt condx: \$195.00 plus shipping, Richard Allison, RD 2.

reint condx: \$19 Franklin, Penna. COLLINS: KWM-2, S/N 10978, with 516F-2, p/s, \$700.00 F.o.b. Priced for quick sale. Both are in xelnt condx. K3K-P, 7 Eastwood Court. Ellicott City. Md.

WANTED: Hy-Gain Roto-brake rotator, indicator. State con-dition. W91 J. 343 W. Windsor, Lombard, Ill.

CE-20A with QTI and Deluxe 458 VFO, xeInt, \$135.00; CE-10A, \$55.00; 2 Eimac 100TH, never used, \$5.00 each. Certified checks. Bernard 5537-12 Ave. South. Minneapolis 17, Minn.

COMPLETE Station TR-3, \$450.00; AC-3, \$60; DC-3, \$90; RV-3, \$65.00; IR-3 spkr, \$15.00; SB-200, \$180.00; Elco. \$157.00; Heath VTVM, \$20, \$1200 value, \$900 cash. Will deliver within 300 miles radius of Chicago at no cost. Ken Heckman. K9FS1, B4242 Oakley Aye. Lansing. III, 60438.

JOHNSON Invader 2000. in vy xelnt condx: \$775.00, original cartons, Like-new Gonset model 3350, 12 VDC power supply with cable for G-76 transceiver. \$50.00 Karl Lipscomb, 87 Canterbury Ln. Joplin. Mo.

TR.3 Factory modified to TR3-A in Feb. 1965; \$429.00; AC power supply, \$59.00; speaker cabinet, \$12.00. Will sell together only. Dr. Clyde Owings, W41HV/8, 2660 Pittsfield Blvd., Ann Arbor, Mich.

COLLEGE Expenses force sale of mv beautiful HQ-170AC. Only two years old and in perfect shape. \$285.00. Richard Surrett, WANITO, 425 Thurston, Manhattan, Kans.

MOBILOCKI Incomparable theft protection exclusively for KWM-2 owners. Stop worrying! Write Transistics Co., 4452 N. 20th Rd., Arlington, Va. (RYSTAL Filters: 3.0 Mc. center frequency, 2.8 kc bw at 5 db, 7.8 kc bw at 50 db, 10s 1 db, 3.9 k termination 1 9/16t. 1340 W x 134M \$17.50. CC Electronics, 12017 W. 92nd St., 1902A, & AshSas. 136W x 134H. Lenexa, Kansas.

WANTED To Buy: HRO-60 coil set. AC for 15-meter band-spread, Cash or trade. Don Hall, W5OBS, 813 Northlake Dr., Richardson, Texas 75080.

WANTED: HA-1, HA-5, Mark Murray, Grace Valley, Butler, N.J., 07405.

SELL: SX-100, \$100; HW-32, mobile supply, mike, calibrator, Topper antenna, all manuals and cables: \$163.00, K1YGS, 142 Torrington Heights Road, Torrington, Conn. 06790.

WARRIOR Linear, \$200; SX-100, \$180.00; DX-60 Heath VFO, Mod. VF-1: Eico 730 plate modulated, \$115.00, Dow-Key ant. relay, 110v. AC,\$10. Prefer to sell complete. Gud condx. K4SZY, Liberty, N.C. Liberty, WANTED: Tower 60 ft. or taller, Vesto or crank-up: must be reasonably priced, Don, K8WZX, 4908 Lefferson Rd., Middletown, Ohio,

SELL: BC-312N, \$50; RME DB23, \$29; ASB5, \$9,00; SASE for list of parts, chassis, manuals, etc. M. Marshall, 46 Lincoln Pl. Waldwick, N.J.

SELL: Knight T-150A; Instructograph with osc., key and phones; Eico 666 tube-tester; Mosley 3-el, beam, 10-11 meters, All in likenew condx, Frans, 743 Cardington Rd., W., Marion, Ohio.

WANTED: Guyed tower, HO-129X, spkr, \$75.00. Will trade, WB6CJR, 5963 Flambeau, Palos Verdes, Calif. KNIGHT T-60 60-watt 80-6 transmitter, \$40.00. K2MBU, 293 Saw Mill, Yonkers, N.Y.

EICO 720 xmtr, \$65.00; Eico 722 VFO, \$40.00. Both for \$100, WB2ICH, 406 South First, Highland Park, N.J. SELL; Recently realigned NC-300, \$155.00; DX-100, \$90; DX-20, \$18.00, All with manuals, WB2DGG, 108 Sheldon Rd., Ithaca, N.Y.

HW-32 Transceiver, HP-23AC supply, Turner 454x mike. In scint condx, Practically new; \$150.00, Complete. Delivered, WA3HDK, 6025 Rossmore Dr., Bethesda, Md.

POWER Trans., for Gonset 101 linear, 1900-0-1900, 500 ma., new, \$25.00. 35 lbs. F.o.b. Fullerton, Calif. W6PLK, 1715 new, \$25.00. 35 lbs West Southgate Ave.

HALLICRAFTERS SX-101. Mk III. R-46B speaker. Superior product detector added. Tip-top condx, \$165.00. Gerry Bean, W8KBJ. 613 Asbury Rd., Cincinnati, Ohio 45230. COLLINS KWM-2 serial No. 660 (updated by Collins in October 1962) with 516F-2 p/s. \$650,00; 301-3 serial No. 12668, \$325,00; 312B-5, \$150,00; \$M-2 mic., \$25.00; All units in exceptionally fine operating and physical condx. Prefer local sale or you pay crating and shipping costs. Phone W6WRU, Al Berglund, Tel: 408-354-8952, P.O. Box 685, Los Gatos, Calif. 95031.

SELL: Collins 75A-1. \$150.00: Lakeshore Phasemaster 11A, \$160.00. Both for \$300. WB2CVH. John Loewenstein, 75-08 168 St., Flushing. N. Y. 11366.

DETVI'd BC-610E, in perf. condx, extra tubes, accessories, Four EL-10 3 el. 15 and 20 Hy-Gain beam, coax, Rotobrake, map indicator, 40 ft. SS steel tower, All for \$250.00 or your best offer. Will split, F.o.b, Littleton, Colorado, KWSGS.

CRYSTALS Airmailed: MARS, Marine, SSB, Nets, Novice, etc., Custom finished etch stabilized F1-243 any kilocycle, 0.1%, 500 to 8600 \$1.90, (tive or more \$1.70) (Ten or more same frequency \$1.35 each), 1700 to 3499 and 8601 to 20,000 \$2.50. Overtones supplied above 190,000 kilocycles, Add 506 each for 005%, Add 75¢ each for HC-6/v miniature above 200. ARRL kits; Crystals for "DCS-500", "IMP" \$9.95, Low frequency filter and oscillator crystals and other kits and crystals, Inquire, be specific. Crystals since 1933. C-W Crystals, Box 2065-Q, El Monte, California.

VALIANT, \$145.00; SX-96, \$80; J. Kunin, 3810 Alsace, L L.A., Calif, 90008, Tel; 213-295-0105.

JOHNSON Desk kilowatt plate transformer 3100-1550-0-1550-3100 at 500 Ma. Like new condx, \$100. Heath Tunnel Dipper, new, \$30.00. You pay shipg. J. Shope. KØTRG, 3527 Longwood, Kansas City, Kans.

HALLICRAFTERS SX-101A receiver, \$175,00; HT-32B transmitter, \$275,00; Johnson KW Matchbox w/SWR bridge, \$80,00; all equipment little used and in guaranteed mint condx. Contact George Hawrysko, WB2GWU, 115 South 2nd St., Brooklyn, NY, 1)1211, Tel; EV-8-1893 after 5 PM. SELL CN-50 Ameco 6M. converter, factory-wired, Instruc-tions, \$33.00. K2JSA, 113 Henderson Blvd., Syracuse, N.Y.

WANTED: HRO coil sets, particularly 15 meter "AC". Also old model HRO revr. W2DYU, 277 Herrick Ave., Teaneck N.J.

55 ft, tower TA-33, Ham-M rotor with guys and anchors, 0: HO-170A VHF, \$300; \$100B with SSB, \$250.00: Warnear, \$150.00. Write for list, J. Avery, W11YI, RFD #3, rior Linear, Vernon, Conn.

Vernon. Conn.

VHF Equipment. Clegg 62T10 170-watt AM/CW transmitter for 10. 6. and 2 meters. \$200.00. Gonset No. 3226 VFO. \$40.00: Tapetone XC-50 converter, \$35.00: IXX-14dC4 converter, \$45.00: PSR-150 power supply, \$30.00: Ameco 50 Mc. pre-amp. \$8.00: Gonset 12-volt FM tuner, \$35.00. All culipment in perfect operating condx and appearance. Will pack and ship and sell on suaranteed basis. WSTGO, 11735 Winshire Circle, Houston, Texas 77024.

GONSET Transceiver #3(21—143.90 to 149 Mc., \$150.00; Gonset Linear amplifier No. 3062, \$75.00; Poly Comm 6 & 2, \$240.00. Donald K. Szatkowski, 706 West Wylie, Bloomington, Ind. K9UOD.

Ind. R9UOD.

COLLINS KWM-2. 75S-3. 30L1-312B5 and 516F-2. 30% off list. Tri-Ex HR-471-N tower with all accessories. Tripod, etc., \$6400. Ham-M rotator, \$75: E-V 664 mic. \$35: Hy-Gain antennas TH-4. \$50: DB-24. \$50: 3-el. 10-meter, \$20. New-Tronics 75 meter rotatable dipole, \$60 Phone 812-476-3426. handle Curris. Eve. Week-ends.

COLLINS 312B-5, \$225.00; NCL-2000, \$475. Henry 2K desk, I week old, \$625.00. Got 30S-1. W9CKF, Phone 812-42-59857 eve. or week-ends. Day: 424-8875.

HT-32B, \$450, SX-115, \$375; Gonset Linear, \$250. Like new condx. K2HEA, 12 Elm, Lynbrook, N.Y.

CLEVELAND Deal; can finance over 12 months: HT-37, \$250.00 or \$21.93; HO-170, \$200 or \$17.54; Both: \$425.00 or \$37.27, F-W Thunderbolt. \$22.000 or \$21.93, All low mileage, and in mint condx. Have no time at home station. Glad to demonstrate, Inspect log. Len Benson, K8RJO, 23320 Fairmount Blwd., Tel: HO-9-1834

VALIANT: \$185; 6N2, \$85.00; CN144W/PS, \$40.00. All xeint condx, W3NRG, 48 St. Andrews, Severna Park, Md.

HALLICRAFTERS HT-37 transmitter for sale: \$225.00. in scint condx. Prefer pick-up deal. Robert A. Ecker, W2EKZ, Box 644, Martinsville, N.J. Tel; 201-EL-6-5802, SALE: Clegg Thor, Ameco CN50 FW, new, ARC-3, Super Pro revr. More. Operate in my shack, K2HFL, Art Lawler, 507 Colonia Blvd., Colonia, N.J. FOR Sale: Drake 2B, in mint condx and in orig. factory carton: \$190.00: Gonset 2-meter Communicator transceiver, perf. condx, \$100. WB2DVU. 23 William St., Gomez, Bethpage, L.1. N.Y. 11714, or Tel; 935-7417 after 6 PM. INSULATORS: Series feed your tower on 40/80. One will surport average 35 ft. guyed tower. Three or four for large tower. Have tour surplus, \$20 for the lot. 15 lbs. each. W5HJ, 6500 Mossman. N.E., Albuquerque, N.M. HW12, 22, 32 owners complete Triband transceiver conversion plans: \$10.00 ppd. Tribander, Box 18, Queens Village, N.Y. 11427. SR-34 Hallicrafters AC/DC six and two transceiver. Best offer. Hal Judd. WA8KNM. 929 Gardner Road. Dayton, Ohio 45429. SR-34 Hallicrafters AC/DC six and two transceiver. Best offer. Hal Judd, WA8KNM, 929 Gardner Rd., Dayton, Ohio 45429. TELREX Beam: 4-el. op. spaced Super Deluxe Model 20 M. 436, like new, Price reasonable or will swap for tower with or without small beam. K1PNL. FÖR SALE: SB-10 with n/s, \$70: Central Electronics RF analyzer Model MM-2, \$40: Heath 25-watt audio amp, Model A9, \$20: KW mod. xfrm UTC, CVMS, \$35,00: Hy-Gian TH4, \$60: Thunderbolt PR 4-400 \$295: 810s ea. \$5.00: Shure 55S dynamic microphone with stand, \$20. W3GHS, 420 S, Lewis Rd., Royersford, Penna, (nr. Valley Forge). 75A-4 with 2 filters, \$425.00 and 32S-2 with supply, \$375.00. Both for \$700. C. Ham, W2KDC. 38 Radeliff Huntington. N,Y, 11743. N,Y, 11743.

WANTED: Valiant II. late model F/W, 200 watts AM, for cash, Must be in A-1 mint condx with PTT, Allan Murphey, W41AG: 306 E, Waller St., Morganfield, Ky.

BARGAIN: National NC-173, \$130,00: Hallicrafters SX-140, \$55,00: Knight T-150A, \$90,00: Heath HX-11, \$35,00. WA9-MCI, John Megee, 1917 Cedar, South Bend, Ind., SWAP Ham gear for old Graphotype machine which makes Addressograph plates. Send details and sample plate, also what you might want in exchange. Gene Hubbell. W9ERU, Box 350, RR #4. Rockford. III. SELLING: DX-60A and HG-10VFO, \$110.00 Both used few hours and in xcint condx. 18 ft. vertical, \$15.00. C. L. Wolsief-fer. Jr. WAICML. 60 Fire Station Rd., Osterville. Mass. 75.4-4 800 cycle filter, \$39,00; Model 80, TS-467B sisnal genera-tor, \$250.00, Boehme CW tape equipment, \$100. W8RMH, 1910 Longpoint, Pontiac, Mich. GONSET G-76, A.C. & D.C. supplies, New-Tronics Hustler w/all resonators, professional mobile mike. Best cash offer, H. Fine, 210-34 Grand Central Pkwy, Queens Village, L.I., N.Y. SELL: NC-109 and matching speaker. Best offer. KIVQJ, 95 Stillwold Drive, Wethersfield, Conn. 06109. GONSET 2-meter Communicator IV, \$210.00: Gonset VPO 6-meter, 2-meter, 20 Mc, like new condx, \$65.00: 2-meter skeleton slot J-beam 16-element 14 db gain, \$20. W6QQB, 1643 Rotary Dr., Los Angeles 26, Calif. SBE-33 and SBI-LA linear. This equipment is in absolutely per-fect condx, cabinets unscratched, etc. Also other equipment in-cluding G-76, GPR-90 and more. John Wilson, R.R. 1, Carmel, Indiana. SELLING Out: SX-101 Mk III, \$165.00; Matchbox, bug: SB-175 vmtr. VFO, many others, Write or call for list, Murphy, 35 Fairlawn Ave., Albany, N.Y. Tel: 482-8122, VALIANT For sale. Very gud condx. No lower price: \$110.00. Save money!! Mike Compton, W6VUZ, 620 Miller Ave., Pomona, Calif. COMPLETE Hallicrafters station. Won at Swampscott Hamfest: 5X-117, HT-44, P-150 AC, in original boxes, never used, \$550.00. H. A. Hutchinson, WIEV, 90 Dogwood Dr., New Britain, Conn. H. A. Hutchinson, Wiley, 90 Dokwood Dr., New Britain, Colini, Serial by your requirements for RTTY material. Model 14, 15, 19, 28, motors, converters, kevers, repeaters, regenerator, transmitter-distributors, power supplies, covers, bases, parts, etc. Serial by Atlantic Surplus Sales, 250 Columbia St., Brooklyn, N.Y. 11231.

WANTED: HRO, coil set "A" (14-30 Mcs.). Hugh Pettis, W3OCW, 702 Justin Way, Silver Spring, Md. TRADE 300 back issues of QST from 1939 for Tunnel Dipper or GDO. W91HN. Box 73. Suring. Wisconsin 54174.
COLLINS 75A4 s/n 3476, \$400; Ranger F/W \$125.00; Johnson 7-R switch, \$15.00. All in xcint condx. K4YVL, 4613—33 Avc. North. St. Petersburg. Fla. North, St. Petersours, Fia.
FOR Sale: HRO-5OT with 5 coils and SSB xtal osc. plug-in adaptor, Heath HX-10 exciter-transmitter. Heath HA-10 linear, Heath HO-10 scope, All wired and tested by an engineer. Any reasonable offer considered. Wells Chapin, 2775 Seminole Rd. Ann Arbor Michigan 48104. Tel: 313-663-1337. 

prepatu insureu. A. E. Wilson, Box 392. East Brewsler, Mass. 75A-4 SN3956 w/vernier, \$375.00; 4-1000A linear w/3600 v. I aps. \$295;Millen GDO. \$35:EV664, \$33.00:Dumont 304A DC-AC laboratory oscilloscope, \$75; Tektronix 511, \$95: 513, \$175.00; 1 KW continuous linear w/power supp., \$115.00; Bosen DB-20 hi-fi amplifier, \$32.00; 250V 500 Ma, regulated p/s, \$19.00. All perf. condx. Tom Perera, K2DCY, 410 Riverside Dr., NYC, NY, 10025.

DRAKE 2-B. used 2 hours, \$215.00; calibrator, \$10; HT-41 kilowatt with new 7094 tubes, \$269; HT-33 kilowatt, \$239.00. Elyin Miller, 3845 Kipling Ave. So., Minneapolis, Minn.

ATTENTION Novices! Eico 723 c.w. xmtr. 60 watts. in Rud condx. Will ship. \$37.00. Al Torut, 5 Meadow Woods Rd., Lake Success, N.Y. 11020.



Working together, the members of ARRL have for fifty years provided the base of support from which our great public-service hobby has grown and maintained the precious privileges that many amateurs now take for granted.

Through membership in the League and affiliated clubs, many people pool their knowledge, their skills, their energy, and a small part of their material resources to help one another. The result is topnotch training programs and publications, top-efficiency traffic nets, community communications programs—and an amateur radio service which is useful to our country and deserving of its privileges.


Newcomers gain from the experience of the old timers, and old timers gain from the enthusiasm of the beginners. The more we work together in the League, the greater will be our collective achievements—and our security.

Each and every radio amateur is vital to the League, and the League is vital to each and every radio amateur. Join now with over 100,000 League members so that we can all share more fully in these mutual benefits. League membership, including QST subscription, is only \$5 in the U.S., (additional licensed family members at the same address \$1), \$5.25 in Canada, and \$6.00 elsewhere.

**9**f you are already a member, help strengthen your League by spreading this word to others!

THE AMERICAN RADIO RELAY LEAGUE, INC. Newington, Conn. 06111

# Designed for Designed for Captication Capplication



### **SHAFT LOCKS**

The MILLEN line of stock conventional and miniature shaft locks provides wrench-operated or thumb-operated shaft locks for 1/4" or 1/8" shafts. These instantly convert any plain shaft potentiometer, capacitor, etc. from "plain" to "shaft locked" type. Also available are a lock for 3/6" shaft, dome locking nuts, and water tight glands for 1/4" shafts.

# JAMES MILLEN MFG. CO., INC.

MAIN OFFICE AND FACTORY

MALDEN

MASSACHUSETTS




### Index of Advertisers

Adiroudack Radio Supply	.55 .37 .51
Alltronics-Howard Co I Ameco Equipment Corp. I American Radio Relay League, Iuc. QST I	21 73
i vecals License Manual Mobile Manual	62 57 30
Supplies VHF Manual Ampers Electronic Carp 116.1	61 17
Anollo Engraving Arrow Electronics, Inc. Ashe Radio Co., Walter Astatic Corp.	56 67 64
Barry Electronics	136 64 58
	160 152
Clemens Manufacturing Co. Cleveland Institute of Electronics Collins Radio Co. Communication Products Co. Communications Equipment Co. Libex Co.	159 165 160
Call Class.	150 159 139
Diaz Handerafts Duz-Key (fo., inc., The Dynalab Co.	150 152 148
EICO Electronic Instrument Co	140 175 4
Electro-Voice, Inc	129 166 159
Pair Radio Sales Fichter Electronics Finney Co., The Fort Orange Radio Distributing Co., Inc.	166 154 124 162
Cardinar & Co	154 156
Gotham Grand Central Radio, Inc.	185 131 156 164
Hallicrafters Co., The	1, 1 160 122 176
Harvey Radio Co. Inc.	176 145 115 153
Hornet Electronics Co	166 5 165
International Crystal Manufacturing Co., Inc	7 158 163
Lafayette Radio	149 155
Miller Manufacturing Co., Inc., James	167 174 163
National Radio Co., Inc., 113, Cov.	134 155 111
New-Tronics Corp	(42 (33 (60
Phileo Techrep Div. Productive Tool & Manufacturing Co., Inc., The.	159 159 157
	157 126
Radio, Inc.	180 1V 123
Rohn Manufacturing Co. Sideband Engineers, Inc.	132 127 162
Sound History Recording .  Space Electronics .  Souries-Sanders, inc.	50  66  25  19
wan Electronics (ac). Peleplex Co. Perado Corp.	163 154
Furiler Co., The Fwo-Way Engineers, Inc.	143 146 155
United States Fiberglass Co	64   44   56
	167 158 163 167
Webster Manufacturing Whippany Labs, inc. Wilson Inc. Willard S.	28 35 64
World Radio Lubs	17


## NOW! A TRI-BAND SSB TRANSCEIVER KIT FOR 179.95



Power Supplies Tailored for Optimum Performance of the 753.



Model 751 Solid State AC Supply/Speaker Console. Matching table-top companion unit. Built-in PM speaker. Kit \$79.95 Wired \$109.95



Model 752 Solid State Mobile Supply. For use with 12 volt positive or negative ground systems. Fully protected against polarity reversal or overload.

Kit \$79.95 Wired \$109.95

### NEW EICO 753 SSB/AM/CW TRI-BAND TRANSCEIVER

Build the finest of SSB/AM/CW tri-band transceivers with 200 watts of SSB punch and every wanted operating facility, plus the extra reliability and maintenance ease inherent in kit design. Assembly is made faster and easier by VFO and IF circuit boards, plus preassembled crystal lattice filter. Rigid construction, compact size, and superb styling make this rig equally suited for mobile and fixed station use. The new EICO 753 is at your dealer now, in kit form and factory-wired. Compare, and you will find that only the 753 has all these important features:

™ Full band coverage on 80, 40 and 20 meters. ■ Receiver offset tuning (up to ±10kc) without altering transmitter frequency. ■ Built-in VOX. ■ Panel selected VOX, PTT & STANDBY. ■ High level dynamic ALC to prevent flat-topping or splatter and permit the use of a linear amplifier. ■ Automatic carrier level adjustment on CW and AM. ■ Dual ratio ball drive permits single knob 6:1 rapid tuning and 30:1 vernier bandspread (over 10 degrees of scale). ■ Position of hairline adjustable on panel. ■ Illuminated S-meter/PA Cathode Current Meter and tuning dial. ■ Fast attack, slow decay AGC. ■ Grid-block break-in CW keying. ■ Product detector for SSB and CW, triode detector for AM. ■ TR relay with auxiliary contacts for use with high power linear amplifier. ■ Includes mobile mounting bracket.

### ADDITIONAL SPECIFICATIONS

FREQUENCY COVERAGE: 3490-4010kc, 6990-7310kc, 13890-14410kc. SSB EMISSIONS: LSB 80 and 40 meters, USB 20 meters. RF POWER INPUT: 200 watts SSB PEP and CW, 100 watts AM. RF POWER OUTPUT: 120 watts SSB PEP and CW, 30 watts AM. OUTPUT PI NETWORK MATCHING RANGE: 40-80 ohms. SSB GENERATION: 5.2 Mc crystal lattice filter; bandwidth 2.7kc at 6db. STABILITY: 400 cps after warm-up. SUPPRESSION: Carrier-50db: unwanted sideband-40db. RECEIVER: Sensitivity 1uv for 10db S/N ratio: selectivity 2.7kc at 6db; audio output over 2 watts (3.2 ohms). PANEL CONTROLS & CONNECTORS: Tuning, Band Selector, AF Gain, RF Gain, MIC Gain with calibrator switch at extreme CCW rotation, Hairline Set (capped), Mode (SSB, AM, CW, Tune), Function (Off, Standby, PTT, VOX), Carrier Balance, Exciter Tune, PA Tune, PA Load, Receiver Offset Tune, MIC Gain, RFAR CONTROLS & CONNECTORS: VOX Threshold, VOX delay, VOX sensitivity, Anti-VOX sensitivity, PA Bias adjust, S-Meter zero adjust, power socket, external relay, antenna connector, key jack, accessory calibrator socket. METERING: PA cathode on transmit, S-Meter on receive. SIZE (HWD): 51%6" x 141/4" x 111/4". POWER REQUIREMENTS: 750 VDC at 300 ma, 250 VDC at 170 ma, -100 VDC at 5 ma, 12.6 VAC at 3.8 amps.

The Model 753 is an outstanding value factory-wired at \$299.95.



For FREE Catalog and 753 Spec. Sheet write to EICO Dept. OST-9, 131-01 39th Ave., Flushing, N. Y. 11532

# **GET MORE FOR YOUR MONEY** ALL-WAYS in the world-famous HARRISON TRADE-IN CENTER

......

No matter what equipment you want, no matter what model . . . you'll find it here in all probability. And you can be sure your investment is completely safe, because every piece of gear carries the famous Harrison 'green tag'' giving our own lab report and the price. Every item is covered by our 90day Warranty of FREE LABORATORY SERVICE in our own fully-equipped laboratory.

### YOUR SATISFACTION GUARANTEED 3 WAYS

Pick Your Bargain! Try It In Your Own Shack! If you are not entirely delighted you can · return it:

- Within 90 days for full credit toward 1. any new equipment.
- Within 30 days for full credit toward other used equipment.
- Ship it back within 15 days for cash

### -YOUR CHOICE OF TERMS!--

Spread your payments out over as mach as 24 months on our easiest terms. Just tell us what terms you want and, because we have such brisk turnover, we can give you TOP ALLOWANCE for your present gear.

### - JUST LOOK AT THESE BUYS!

... all covered by Harrison's Unconditional Satisfaction Guarantee!

400F 00

IOUNICON

CENTRAL		H1-3/ XMTr	\$225.00	JUHU2UN	
20-A Exciter	\$ 99.00	HT-40 Xmtr	59.00	Courier Linear	\$119.00
CLEGG	•	P-26 P.S.	39.00	Navigator Xmtr	79.00
Thor Xcvr	219.00	S-107 Rcvr	52.00	Ranger I Xmtr	99.00
	219.00	SR-150 Xcvr	395.00	Ranger II Xmtr	219.00
COLLINS		SR-160 Xcvr	199.00	Valiant I Xmtr	165.00
KWM-1 Xcvr	279.00	SX-101 Rcyr	145.00	Valiant II Xmtr	295.00
KWM-2 Xcvr	695. <b>0</b> 0	SX-101A Rovr	209.00	Viking II Xmtr	85.00
32V-2 Xmtr	129.00	SX-110 Rcvr	89.00	SSB Adaptor	149.00
32V-3 Xmtr	189.00			T150A Xmtr	89.00
75A-4 Rcvr	389.00	HAMMARLUND		VFO	19.00
DRAKE		HQ-170 Rcvr	189.00		
2A Rovr	159.00	HX-50 Xmtr	239.00	LAFAYETTE	
	133.00			HE 45 Xcvr	59.00
EICO		HEATH		HE 45B Xcvr	69.00
720 Xmtr	45.00	DX-40 Xmtr	35.00	NATIONAL	
722 VFO	29.00	DX-100 Xmtr	89.00		155.00
ELMAC		HA-10 Linear	149.00	HRO-50T1 Rcvr	155.00
AF68 Rcvr	89.00	HG-10 VF0	19.00	HRO-60 Rcvr	199.00
		HR-20 Rcvr	89.00	NC-109 Rcvr	75.00
GONSET		HW-12 Xcvr	109.00	NC-300 Rcvr	139.00
G-66 Rcvr	49.00	HW-22 Xcvr	99.00	NCX-3 Xcvr	199.00
G-77 Xmtr	69.00	HW-32 Xcvr	105.00	R.M.E.	
GSB-100 Xmtr	. 189.00	MR-1 Rcvr	47,50	DB-23 Presel	25.00
HALLICRAFTERS		MT-1 Xmtr	42.50	DD-23 FIESEI	23.00
HA-6 Xverter	99,00	RX-1 Rcvr	135.00	SWAN	
HT-32 Xmtr	265.00	TX-1 Xmtr	149.00	SW-120 Xcvr	129.00
			5.00		


THEY'RE ALL FAST MOVERS! Better make your choice right now, Send \$10.00 deposit to hold (refunded at any time) and state second choice. This small deposit will hold your choice—give us time to work out details. You make no final decision until you come in and see the gear - or tell us it's OK to ship. And be sure to drop in and see me while you're in town.

TNX 73


Bil Harrison



# proved



# proved



One thinks long and hard before making a change in a rig like the NCX-5 — after all, it has proven itself as the finest transceiver ever offered the amateur at any price. But we have designed a new balanced modulator circuit which offers such high performance that we felt it should be incorporated in new NCX-5 production. The new balanced modulator is a solid state ring-type device which is totally unaffected by external or magnetic influences, on-off cycling, aging, or warm-up time. Minimum carrier suppression is 50 db through all of these variables, and typically can be adjusted to provide even 65 or 70 db! In fact, the circuit cannot be unbalanced far enough, using the carrier balance control, to provide sufficient carrier for AM or CW operation of the NCX-5. We therefore replaced the carrier balance control with a new Carrier Insertion control to provide a gradual increase in carrier as the control is turned clockwise. Carrier is also now inserted automatically in the AM or CW positions of the NCX-5 mode switch. "Carrier balance" has become an internal factory adjustment which need never be touched.

The new NCX-5 is designated Mark II, and is identical in appearance to previous units. The superb dial calibration, stability, selectivity, and all other maximum performance features of the NCX-5 are, of course, unchanged (including the remarkable price of only \$685).

When we make performance improvements during production we try to make certain that owners of earlier units can similarly improve their equipment, if they wish. So our Customer Service Department has a Mark II kit available for satisfied NCX-5 owners so that they can become satisfied NCX-5 Mark II owners. The NCX-5 is the finest transceiver on the amateur market, proven in operation by amateurs the world over. The Mark II NCX-5 is even better.

### NATIONAL RADIO COMPANY, INC.

37 Washington St., Melrose, Mass. 02176./World Wide Export Sales: Auriema International Group, 85 Broad St., N.Y.C./ Canada: Tri-Tel Associates, 55 Brisbane Rd., Downsview, Ontario.

SEE US AT WESTERN SSB CONVENTION FRESNO, CALIF. SEPT. 3-5

### CREATED BY THE HAND OF EXPERIENCE



Here they are—the latest RCA power tubes for modern transmitters. In a compact chassis they'll QRO for you with less driving power than many conventional types working on the lower bands. And, if you want to operate mobile, these tubes will deliver rated power over quite a wide swing in battery voltage.

High-perveance design enables you to get the power you want at

UHF with lower plate voltages. Metal-ceramic construction provides remarkable cooling capabilities. Tube life is outstanding. Why not let your RCA Industrial Tube Distributor bring you up to date on these and other power tube developments with a copy of the

new PWR-506A Product Guide for RCA Power Tubes. Or, for additional

technical information write: Commercial Engineering, Section 137M RCA Electronic Components and Devices, Harrison, N. J.

TYPICAL OPERATION Class C Telegraphy or RF Telephony Service						
Туре	Cooling	Maximum Plate Dissipa- tion (watts)	Plate Voltage (volts)	Fre- quency (Mc)	Use Pov Out (wa	
8072	Conduc- tion	100*	700	50 175 470	11	
8121	Forced- air	150	1500	50 470	27	
8122	Forced- air	400	2000	50 470	37	
8462 (Quick- heating)	Conduc- tion	100*	700	50 175 470	11	



The Most Trusted Name in Electronics