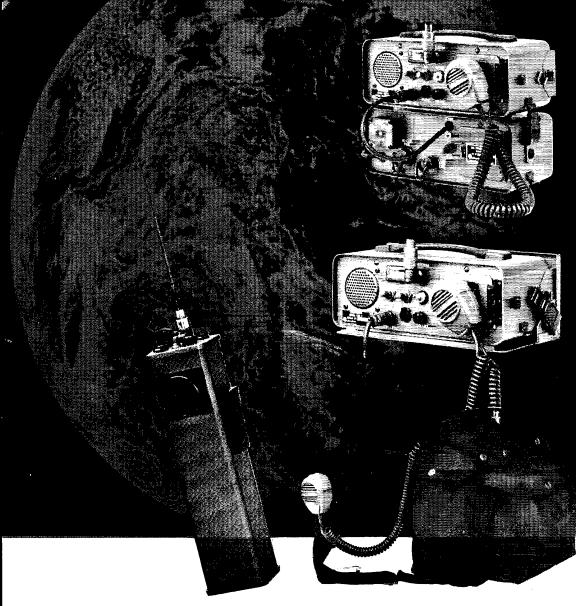
**30.**7 March 1969 75 Cents 1614



## MASTER MULTI-PURPOSE FM-1/FM-5 SYSTEMS

HAND-HELD...MAN-PACK...PORTABLE...MOBILE...BASE...REPEATER

Designed for, tested and proved in the jungles of Southeast Asia, *Models FM-1* and *FM-5* transceivers meet the needs of 2-way communications: Commerce, industrial plant, waterfront, law enforcement, fire protection, civil defense, etc. A general purpose radio-telephone, Hallicrafter's *Model FM-5* is solid-state, all environment master of all communications needs. It may be used, with equal success as a fixed, portable manpack, repeater or mobile unit.

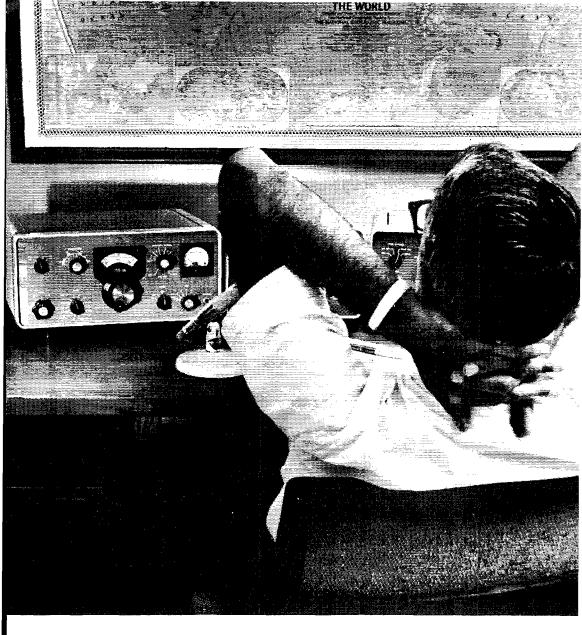
Teamed in a single FM system for the 148-172 MHz range, FM-1/FM-5 and available accessories give you the versatility and reliability to be in command of communications requirements. For full details, write for descriptive bulletins, available free on request.

You're in the Global Communications Community with a Hallicrafters.









# HANDS OFF

Tired of twiddling and twiddling with the tuner to dig out a solid signal... of chasing QSO's up and down the band?

The answer is Collins' 75S-3B Receiver. Most stable front end and sharpest selectivity offered in a ham receiver.



#### STAFF

JOHN HUNTOON, WILVO Editor

E. LAIRD CAMPBELL, WICUT Managing Editor

GEORGE GRAMMER, WIDF Technical Editor

DOUG DE MAW, WICER WALTER F. LANGE, WIYDS ROBERT E. ANDERSON KITVF GERALD L. HALL, KIPLP Assistant Technical Editors

EDWARD P. TILTON, W1HDQ V.H.F. Editor

LEWIS G. McCOY, WIICP Beginner and Novice

ROD NEWKIRK, W9BRD WILLIAM SMITH, WB4HIP LOUISE MOREAU, WB6BBO JOHN TROSTER, W6ISQ Contributing Editors

ROBERT J. RINALDI, WICNY Advertising Manager EDGAR D. COLLINS Advertising Assistant

J. A. MOSKEY, WIJMY Circulation Manager

CARL E. SMITH, WIETU Assistant Circulation Manager

\*On military leave of absence

#### **OFFICES**

225 Main Street [Newington, Connecticut 06111 Tel.: 203-666-1541

Subscription rate \$7.50 per year post-paid, U.S. funds, in Canada and U.S.; \$8 elsewhere. ARRL Membersiin, including QST, available only to individuals with a bona ide interest in amateur radio: \$6.50 per year, U.S. funds, in Canada and U.S.; \$7 elsewhere. Single copies, 75 cents. Foreign remittances should be by international postal or express money order or bank draft negotiable in the U.S. and for an equivalent amount in U.S. funds.

Second-class postage paid at Hartford, Conn. and at additional mailing offices. Copyright 1969 by the American Ra-dio Relay League, Inc. Title registered at U.S. Patent Office. International copyright secured. All rights reserved, Quedan reservados todos to s derechos, Printed in U.S.A.

INDEXED BY Applied Science and Technology Index. Library of Con-gress Catalog Card No.: 21-9421



#### OUR COVER

The "old lamp lighter" in this photo is the 'Airstream Loop." More on antennas for travel trailers and campers on page 34.



1

#### **MARCH 1969**

**VOLUME LIII NUMBER 3** 

PUBLISHED MONTHLY, AS ITS OFFICIAL JOURNAL, BY THE American radio relay league inc., newington, conn., u. s. a. OFFICIAL ORGAN OF THE INTERNATIONAL AMATEUR RADIO UNION

#### -CONTENTS-

TECHNICAL —	
Phone Patching — Legitimately George P. Schleicher, W9NLT	11
A C.W. Filter For The Collins 75S-1 Wilson Doty, WA4DID	18
Integrated Circuits in the Keyboard Code Machine W. T. Wiederhold, W50GZ	20
The "Mega-Rule"	24
A Medium-Power Transmitting Converter for 144 MHz.  H. Gordon Douglas, W8PMK	31
Antennas for Travel Trailers and Campers Philip S. Rand WIDRM	34
Gimmicks and Gadgets: A 2-Meter Transmatch With S.W.R. Indicator	39
A Tiny Frequency Standard With Big Ideas Henry O. Pattison, Jr., W7EFV/W2MYH	42
Receiver Offset Tuning for the SB-101  Avner Barzely, 4X4LO/W2	46
Technical Correspondence	48
A Triband One-Loop Cubical Quad Element Hans F. Ruckert, VK2AOU	50
Recent Equipment: Knight-Kit (T-175 Linear Amplifier	53
BEGINNER AND NOVICE —	
A Band-Spotter and .WIAW Marker  Lewis G. McCoy, WIICP	28
<b>OPERATING</b>	
Results, 8th World-Wide RTTY Sweepstakes	57
Technicians as ECs	58
GENERAL —	
ARRL Advisory Committees	62
ARPSC	142 9 10 87 102 91 78 76 90 23
	Phone Patching — Legitimately  George P. Schleicher, W9NLT  A C.W. Filter For The Collins 75S-1  Wilson Doty, WA4DID  Integrated Circuits in the Keyboard Code Machine  W. T. Wiederhold, W5OGZ  The "Mega-Rule"

# **Buy your new Hammarlund** receiver this spring...

and we'll throw in a free matching speaker.

See your Hammarlund dealer for full details.

During March and April, Hammarlund will give you free an extended range speaker in matching cabinet, with the purchase of any new Hammarlund receiver.



HQ-110A-VHF





HQ-180A




HQ-200



Established 1910

HQ-215



HQ-205

#### MODEL HQ-110A-VHF

11 tube dual conversion, extra wide range receiver. Two to 160 meters in seven bands - all built in!

#### MODEL HQ-145A

Ten tube dual conversion general coverage receiver. 540 KHz to 30 MHz in five bands, featuring exclusive crystal and slot filter selectivity.

#### MODEL HQ-180A

Ten to 160 meters in a superlative 17-tube triple conversion general coverage receiver with linear product detector, selectable sideband, and vernier IF passband tuning for unequaled SSB reception.

#### BRAND NEW MODEL HQ-200 Versatile general coverage receiver. 540 KHz to 30 MHz in five bands, expanded ham bandspread, SSB product detector, variable B.F.O. Zener diode regulation for superb

#### MODEL HQ-205

stability.


The transceiver which incorporates a general coverage receiver. Five-watts on CB or 10-meters in 6 crystal-controlled transmitter channels. Plus 540 KHz to 30 MHz and ham bandspread.

#### MODEL HO.215

All solid-state communications receiver. Unequalled sensitivity, selectivity and stability on 10, 15, 20, 40 and 80 meters. Provision for 13 additional 200 KHz segments for general coverage adaptability with communications receiver quality.



A subsidiary of Electronic Assistance Corporation 73-88 Hammarlund Drive, Mars Hill, North Carolina 28754



#### MODEL R-5A ALLWAVE RECEIVER


An exceptionally fine receiver for the short wave listener and beginning amateur operator Fully transistorized—solid state. Covers 54 through 54.0 Mc in live continuous bands. Includes standard broadcast band, all foreign broadcast bands, all amateur bands from 160 through 6 meters, all 27 Mc CB Channels, all 2-way radio frequencies from 30 to 50 Mc including many police and fire departments. Controls include Variable Beat Frequency Oscillator, Noise Limiter, Bandspread, Newest model has "O" Multiplier jack and built-in transformer type 117VAC Power Supply. Compare with tube-type units costing as much! tube-type units costing as much!
Wired and tested.....\$99.95



#### VFO-621

VFO for 6, 2 and 1 1/4 meters. Transistorized oscillator plus built-in zener diode regulated power supply gives highest stability. Ideal match for TX-62 and otherVHFtransmitters.

Wired and tested



#### **TX-62 TRANSMITTER**

In response to the demand for an inexpensive, compact VHF transmitter. Ameco has brought out its 2 and 6 meter transmitter tree's no other transmitter like it on the market. 75 watts input, phone and CW. Built-in solid state power supply. Broadbanded circuits make tuning easy. Uses inexpensive crystals or external VFO. Wired and tested .....\$159.95



#### MODEL OM

#### CODE PRACTICE **OSCILLATOR** AND MONITOR

(less batteries) . . . . . \$ 7.95 Model OCPW, wired and tested, (less batteries) . . . . . . \$10.50



### **COMPLETE HAM RIGS**

Receivers, transmitters, VFO, Pre-amplifiers, converters, code practice oscillators, code records, theory and license books.

#### 160 THRU 6 METER TRANSCEIVER PRE-AMP



MODEL PT

Low noise, high gain preamplifier. Built-in power supply. Interconnecting cables included. Station power control center—one switch controls everything. Automatic changeover, transmit to receive. Feeds and mutes second receiver.

#### PASS NEW ADVANCED AND EXTRA CLASS LICENSE EXAMS WITH **NEW AMECO LICENSE GUIDES**

New Ameco License Guides contain simple, detailed, easy-to-understand answers for FCC study questions, plus a sample FCC-type exam, using multiple choice questions. 


13 wpm to 22 wpm \$3.95 No. 106-33 19 to 24 wpm supplement to above \$3.95

AND FOR THOSE OF YOU WHO ARE A BIT RUSTY
No. 103-33 contains material for 8 to 18 wpm ......\$3.95
No. 105-33 supplement to #103-33 ...........\$3.95

AVAILABLE AT LEADING HAM DISTRIBUTORS Information included in new catalog. Division of Aerotron, Inc., P. O. Box 6527, Raleigh, N. C. 27608

Write for name of your local Ameco dealer and free catalog

#### **NUVISTOR CONVERTERS FOR 50.144** and 220 Mc. HIGH GAIN, LOW NOISE



low noise figure and high gain. A gain control is included to reduce the gain if necessary. These converters do NOT become obsolete when the receiver is changed.

> Model CN-50W....\$49.95 CN-144W...\$51.95 CN-220W...\$59.95 Model CN-50K, CN-144K or CN-220K in kit form, (specify IF) \$34.95

PS-1 Power Supply, Wired and tested \$12.95

#### NOVICE TRANSMITTER KIT

AMECO



MODEL AC-17

Ideal kit for the beginner who requires a reliable TVI-suppressed transmitter, Keving is clean and chirp-free. Kit is simple to build and easy to operate, Crystal Controlled, Pi-network Output, Includes AC Power Supply. For 40 and 80 meters CW. 15 Walts input.

Kit with coil for any 1 band, Including tubes. \$23.95

Extra coil kit for any 1 band, CK-1.....\$ 1.00

#### Section Communications Managers of the ARRL Communications Department

Reports Invited. All amateurs, especially League members, are invited to report station activities on the first of each month (for preceding month) direct to the SCM, the administrative ARRL official elected by members in each Section. Radio club reports are also desired by SCMs for inclusion in QST. ARRL Field Organization station appointments are available in areas shown to qualified League members. General or Conditional Class licensees or higher may be appointed ORS, OVS, OPS, OO and OBS. Technicians may be appointed OVS. SCMs desire application leadership posts of SEC, EC, RM and PAM where vacancies exist.

SOME desire application	r regreemb t		TAM Where vacancies exist.	•
Delaware	K3NYG	John L. Penrod	RFD 1	Townsend 19734
Eastern Pennsylvania	K3NYG W3HK	John L. Penrod George S. Van Dyke, Jr. John Munholland Edward G. Raser	RFD 1 4607 Convent Lane 306 Holland Rd., 19 Blackwood Drive	Townsend 19734 Philadelphia 19114 Severna Park, Mid. 21146 Wilburta Gardens
Maryland-D. C. Southern New Jersey	K3LFD W2ZI	John Munholland Edward G. Raser	19 Blackwood Drive	Wilburta Gardena
				Trenton 08628 Syracuse 13219 Conway 15027
Western New York Western Pennsylvania	K2KTK W3GJY	Richard M. Pitzeruse John F. Wojtkiewicz	303 Woodland Rd. 1400 Chaplin St.	Syracuse 13219 Conway 15027
Western remsyrvania	W 303 I	CENTRAL D	IVISION	000 may 10021
Illinois	W9PRN	Edmond A. Metzger William C. Johnson Kenneth A. Ebneter	1520 South 4th St. 2838 Hillside Ave. 822 Wauona Trail	Springfield 62703
Indiana	W9BUQ K9GSC	William C. Johnson	2838 Hillside Ave.	lndlanapolls 46218 Portage 53901
Wisconsin	Kagac	OAKOTA DI	VISION	r Of take 22a0.t
Minnesota	WOTCK	Herman R. Konischke, Jr.	RFD 2	Janesville 56048
North Dakota South Dakota	WØDM	Harold L. Sheets Seward P. Holt	21 Euclid Ave. Box 58	Grand Forks 58201 Clear Lake 57226
South Dakota	KØTXW	Seward P. Holt DELTA DI	TEION	Clear Lake 37220
Arkansas*	WA5118	Robert D. Shaefer	409 West Cedar RFD 1, Box 354-E 310 E. Washington St. 5200 Oak Meadow Ave.	Brinkley 72021
Louisiana	WA5118 W5PM	Robert D. Shaefer J. Allen Swanson, Jr. Clifton C. Comfort Harry A. Phillips	RFD 1, Box 354-E	Covington 70433 Kosclusko 39090
Mississippi Tennessee	WA5KEY K4RCT	Harry A. Phillips	5200 Oak Meadow Ave.	Memphis 38128
z chiicisec		GREAT LAKES George S. Wilson, III Raiph P. Thetreau Richard A. Egbert	DIVISION	
Kentucky Michigan	W4OYI W8FX	George S. Wilson, III	2113 Old Cabin Road 27209 W. Six Mile Road 6479 Red Fox Road	Owensboro 42301 Detroit 48240 Reynoldsburg 43068
Michigan Ohio	W8FX W8E <b>T</b> U	Richard A Robert	6479 Red Fox Road	Revnoldsburg 43068
		HUDSON D	IVISION	
Eastern New York	K2SJN	Graham G. Berry	50 Parcot Ave. 266 Cypress St. 180 Pleasant Ave.	New Rochelle 10801 Massapequa Park, L. I. 11762 Bergenfield 07621
Eastern New York N. Y. C. & Long Island Northern New Jersey	K2SJN K2IDB W2ZZ	Blaine S. Johnson Louis J. Amoroso	2nd Cypress St. ISO Pleasant Ave.	Massapequa Fark, L. I. 11762 Bergenfield 07621
MOUNTER HEW SELBER	17 222	MIDWEET	IVISION	
Iowa	KøMHX	Wayne L. Johnson Robert M. Summers Alfred E. Schwaneke V. A. Cashon	IVISION Rural Route #1 3045 North 72nd Route 1, Box 169 334 Pine St., Box 488	Kellerton 50133 Kansas City 66109 Rolla 65401
Kansas	KØBXF	Hobert M. Summers	3045 North 72nd Route   Box 160	Kansas City 66109 Rolls 65401
Missouri Nebraska	WOOS KOOAL	V. A. Cashon	334 Pine St., Box 488	Chadron 69337
		John J. McNassor Frank L. Baker, Jr. Herbert A. Davis Donald Morgan John E. Johnson	DIVISION	
Connecticut	WIGVT WIALP KIDYG	John J. McNassor	218 Berlin Ave.	Southington 06489
Eastern Massachusetts	KIDYG	Frank L. Baker, Jr. Herbect A. Davis	RFD 1	Braintree 02185 Franklin 04634
Maine New Hampshire Rhode Island	KIQES	Donald Morgan	Bayview Drive, P.O. Box 65	Laconia 03246
Rhode Island	KIQES KIÃAV KIMPN	John E. Johnson	30 Fruit St. 3 Hillcrest Drive 36 Valley Rd.	Laconia 03246 Fawtucket 02860 Montpeller 05601 Springfield 01119
Vermont * Western Massachusetts	WISTR	E. Reginald Murray Norman P. Forest	36 Valley Rd.	Springfield 01119
		NORTHWESTER NORTHWESTER Albert F, Weber Donald A, Crisp Joseph A, D'Arcy Dale T, Justice William B, Watson	N DIVISION	
Alaska Idaho	KL7AEQ	Albert F. Weber	Box 735 3408-8th St. F 1916 Haggin Ave. 1369 N. E. Sunrise Lane 1005 E. 1st Ave.	College 99735 Lewiston 83501
Montana	W7ZNN W7TYN /WA7KTV	Joseph A. D'Arcy	1916 Haggin Ave.	Anaconda 57911 Hillsboro 97123
Oregon K7WWR Washington	/WA7KTV	Dale T. Justice	1369 N. E. Sunrise Lane	Hillsboro 97123 Ellensburg 98926
Washington	W7BQ	11 III III Zug 11 Woodo	VISION	Guanana aoaso
East Bay	K6LRN	Richard Wilson Lee R. Wical Leonard M. Norman John F. Minke, III Hugh Cassidy Ralph Saroyan Edward, T. Turner	629 Blue Ridge Dr. 45-601 Luluku Rd.	Martinez 94553
Hawali	K6LRN KH6BZF W7PBV	Lee R. Wical	45-601 Luluku Rd. 652 Utah St.	Kaneolie 96744 Boulder City 89005
Nevada Sacramento Valley	WARIDT	Leonard M. Norman	6230 Rio Bonito Drive 77 Coleman Drive	Carmichael 95608
San Francisco	WABJDT WABAUD WBJPU	Hugh Cassidy	77 Coleman Drive	San Rafael 94901
San Francisco San Joaquin Valley Santa Clara Valley	W6JPU W6NVO	Ralph Saroyan	6204 E. Townsend Ave. 2837 Fernwood Ave.	Fresno 193702 San Mateo 94403
Santa Clara Vaney	WONVO		IVISION	
North Carolina South Carolina	W4BNU	Barnett S. Dodd 4 Charles N. Wright H. J. Hopkins	420 West Franklin St. 711 Merriwether Drive	Salisbury 28144 North Augusta 29841 Norfolk 23503
South Carolina	WAPED. WASHJ	Charles N. Wright	711 Merriwether Drive 8600 Hammett Ave.	North Augusta 29841
Virginia West Virginia	Washi	Donald B. Morris	1136 Morningstar Lane	Fairmont 26554
		POCKY MOUNTA	IN DIVISION	
Colorado	KUFDH	Richard Hoppe Kenneth D. Mills Thomas H. Miller Wayne M. Moore	Star Route Rt. 1, Box 654 F 3184 South 3360 East 142 South Montana Ave.	Idaho Springs 80452 Albuquerque 87102 Salt Lake City 84109
New Mexico Utah	W5WZK W7QWH W7CQL	Thomas H. Miller	3184 South 3360 East	Salt Lake City 84109
Wyoming	W7CQL	Wayne M. Moore	142 South Montana Ave.	Casper 82601
		SOUTHEASTER	N DIVISION	Transcella 25211
Alabama Canal Zone	W4WLG KZ5OB	Donald W. Bonner Russell E. Oberholtzer	2208 Rodgers Dr. P.O. Box 107 716 Magnolia St.	Huntsville 35811
Eastern Florida	WAANEV	W. G. Blasingame	716 Magnolia St.	Neptune Beach 32233
Georgia West Indies	WA4NEV W4RZL KP4DV	Howard L. Schonher Albert R. Crumley, Jr.	P.O. Box 1902 P.O. Box 10073	Columbus 31902
				Hunsville 33311 Margarita Neptune Beach 32233 Columbus 31902 Caparra Helghts San Juan, P R 00922 Fort Walton Beach 32548
Western Florida	W4RKH	Frank M. Butler, Jr.	323 Elliott Rd., S.E.	Fort Walton Beach 32548
	WTCIA W	SOUTHWESTER	N DIVISION 2813 E. Campbell Ave.	
Arizona Los Angeles	W7CAF K6UMV W6DEY	Gary M. Hamman Donald R. Etheredge Roy R. Maxson	12040 Redbank St.	Phoenix 85016 Sun Valley 91352 Santa Ana 92707
Orange San Diego	W6DEY WB6GMM	Roy R. Maxson	1434 South Olive St. 6561 Foyle Way	Santa Ana 92707
San Diego Santa Barbara	WAGOKN	James E. Emerson, Jr. Cecil D. Hinson	1933 Coventry Court	San Diego 02117 Thousand Oaks 91360
		WEST GULF	DIVICION	
Northern Texas	W5LR W5PML W5AIR	L. E. Harrison Cecil C. Cash	1314 Holly Glen Drive 1802 Smith Ave. 5634 Eskridge St.	Dallas 75232 Lawton 73501 Houston 77023
Oklahoma Southern Texas	W5PML W5AIR	Cecil C. Cash G. D. Jerry Sears	5634 Eskridge St.	Houston 77023
DOUMELT LEYES	11 012116	CANADIAN I	DIVISION	
Alberta*	VE6FK	Don Sutherland	444-25th Ave., N.E. 4553 West 12th Ave.	Calgary, Alta. Vancouver 8, B. C.
	VE7FB VE4JT	H. E. Savage John Thomas Stacey	19 Cottonwood Cres	Vancouver 8, B. C. Brandon
British Columbia	V P.4.1 I	SOUTH THOMAS DIRECTA	Shedies Doed DD 8	Moncton, N. B.
British Columbia Manitoba	VEINR	William J. Gillis	Difference it to art, it it to	
British Columbia Manitoba Maritime Ontario	VEINR VE3BUX	Roy A. White	5 Northwood Crescent	Belleville
British Columbia Manitoba Maritime Ontario Outher	VEINR VE3BUX VE2OJ	William J. Gillis Roy A. White Jim Ibey Gordon C. Pearce	Shediac Road, RR 6 5 Northwood Crescent 1755 Brookdale Ave. 1903 Connaught St.	Belleville Dorval, P. Q. Regina
British Columbia Manitoba Maritime Ontario	VEINR VE3BUX	William J. Gillis Roy A. White Jim Ibey Gordon C. Pearce	5 Northwood Crescent 1755 Brookdale Ave. 1903 Connaught St.	Belleville Dorval, P. Q.

# For The Experimenter!

# International EX Crystal & EX Kits

OSCILLATOR / RF MIXER / RF AMPLIFIER / POWER AMPLIFIER




Crystal controlled transistor type. Lo Kit 3,000 to 19,999 KHz Hi Kit 20,000 to 60,000 KHz (Specify when ordering)

\$**2**95

MXX-1 Transistor RF Mixer \$3.50 A single tuned circuit intended for signal conversion in the 3 to 170 MHz range. Harmonics of the OX oscillator are used for injection in the 60 to 170 MHz range.

Lo Kit 3 to 20 MHz Hi Kit 20 to 170 MHz (Specify when ordering)







SAX-1 Transistor RF Amplifier \$3.50
A small signal amplifier to drive MXX-1 mixer.
Single tuned input and link output.

Lo Kit 3 to 20 MHz Hi Kit 20 to 170 MHz (Specify when ordering)

PAX-1 Transistor RF Power Amplifier \$3.75 A single tuned output amplifier designed to follow the OX oscillator. Outputs up to 200 mw can be obtained depending on the frequency and voltage. Amplifier can be amplitude modulated for low power communication. Frequency range 3,000 to 30,000 KHz.

BAX-1 Broadband Amplifier \$3.75
General purpose unit which may be used as a tuned or untuned amplifier in RF and audio applications 20 Hz to 150 MHz. Provides 6 to 30 db gain. Ideal for SWL, Experimenter or Amateur.

Write for complete catalog.



# THE AMERICAN RADIO RELAY LEAGUE, INC.

is a noncommercial association of radio amateurs, bonded for the promotion of interest in amateur radio communication and experimentation, for the relaying of messages by radio, for the advancement of the radio art and of the public welfare, for the representation of the radio amateur in legislative matters, and for the maintenance of fraternalism and a high standard of conduct.

It is an incorporated association without capital stock, chartered under the laws of Connecticut. Its affairs are governed by a Board of Directors, elected every two years by the general membership. The officers are elected or appointed by the Directors. The League is noncommercial and no one commercially engaged in the manufacture, sale or rental of radio apparatus is eligible to membership on its board.

"Of, by and for the amateur," it numbers within its ranks practically every worth-while amateur in the nation and has a history of glorious achievement as the standard-bearer in amateur affairs.

Inquiries regarding membership are solicited. A bona fide interest in amateur radio is the only essential qualification, ownership of a transmitting station and knowledge of the code are not prerequisite, although full voting membership is granted only to licensed amateurs.

All general correspondence should be addressed to the adminisrative headquarters at Newington, Connecticut.



#### Past Presidents

HIRAM PERCY MAXIM, W1AW, 1914-1936
EUGENE C. WOODRUFF, W8CMP, 1936-1940
GEORGE W. BAILEY, W2KH, 1940-1952
GOODWIN L. DOSLAND, W8TSN, 1952-1962
HERBERT HOOVER, JR. W6ZH, 1962-1966

#### Officers

Treasurer . . . . . . . . . . . . DAVID H. HOUGHTON 225 Main St., Newington, Connecticut 06111

Honorary Vice-President . . . . FRANCIS E. HANDY, W1BDI

General Manager . . . . JOHN HUNTOON,\* WILVQ
Communications Manager . . . . GEORGE HART, WINJM
Technical Director . . . . GEORGE GRAMMER, WIDF
Assistant General Manager . RICHARD L. BALDWIN, WIIKE
Assistant Secretaries . . . PERRY F. WILLIAMS, WIUED
WM. I. DUNKERLEY, JR, WA2INB ROBERT M. MYERS, WIFBY
225 Main St., Newington, Connecticut 06111

223 Main St., Newington, Connecticut 06111

General Counsel . . . . ROBERT M. BOOTH, JR., W3PS/K4PS 1150 Connecticut Avenue, N. W., Washington, D. C. 20036 Associate Counsel . . . . ARTHUR K. MEEN, Q.C., VE3RX Suite 2212, 44 King St. West, Toronto 1, Ont.

#### DIRECTORS

#### Canada

NOEL B. EATON\*.....VE3CJ
Box 660. Waterdown, Ontario

Vice-Director: Colin C. Dumbrille......VE2BK 116 Oak Ridge Drive, Bale d'Urfe, Quebec

#### Atlantic Division

#### Central Division

PHILIP E. HALLER. W9HPG 6000 S. Tripp Ave., Chicago, III. 60629
Vice-Director: Edmond A. Metzger. ... W9PRN 1520 South Fourth St., Springfield, Illinois 62703

#### Dakota Division

#### Delta Division

PHILIP P. SPENCER.....W5LDH/W5LXX 575 Amethyst St., New Orleans, La. 70124
Vice Director: Max Arnold.......W4WHN 612 Hiogan Road, Nashville, Tenn. 37220

#### Great Lakes Division

#### **Hudson Division**

#### Midwest Division

SUMNER H. FOSTER......WØGQ 2110 Gobiln's Gully Dr., S.E., Cedar Rapids, Iowa 52403

#### New England Division

ROBERT YORK CHAPMAN.......WIQV 28 South Road, Groton, Conn. 06340
Vice-Director: Bigelow Green.........WIEAE 11 Law's Brook Rd., South Acton, Mass. 01771

#### Northwestern Division

#### Pacific Division

#### Roanoke Division

#### Rocky Mountain Division

#### Southeastern Division

#### Southwestern Division

#### West Gulf Division

ROY L. ALBRIGHT ...... W5EYB 107 Rosemary, San Antonio, Texas 78209 Vice-Director: Lester L. Harbin ...... W5BNG 4515 Calmont, Fort Worth, Texas 76107

\*Member Executive Committee

#### "It Seems to Us..."



#### THE WOUFF HONG

In an institution as old as amateur radio, traditions and symbols of the art appear and become a part of it. Our traditions are many, among them our long record of self-policing, our dedication to public service in emergencies, our amazing versatility in experimentation, our instant response to the call of our country

in time of war. But of the symbols, only one—aside from the ARRL diamond—has become a part and parcel of the framework of amateur radio, the symbol of its finest traditions, its long and glorious history.

That symbol is the Wouff Hong. Every ham should

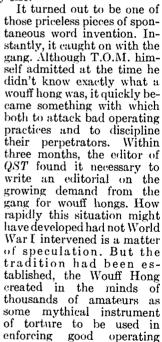
know its origin.

It seems to us that now is a good time to retell the story of this famous and beloved part of the very fabric of amateur radio. Visitors to Headquarters and to W1AW seeing either the original or one of the many replicas in our buildings, ask what it means. New members of the Royal Order of the Wouff Hong, initiated during the midnight convocations of the Order at League Conventions, ask, "But where did it come from, in the beginning?"

It started back in 1917, in the very earliest days of ARRL and QST, when an anonymous amateur, writing under the title "The Old Man," created a wonderful series of humorous stories in the magazine. In a pithy, irascible style he assailed all that struck him as criticizable about ham radio operation of the period in his famous "Rotten Radio" series beloved to this day by all who read them. He pitilessly exposed the poor operating practices of the day, yet did it in a way which drew chuckles even from those recognizing themselves as the special targets of his ire.

In one of those stories, "Rotten QRM," he launched forth with examples of some of the poor sending cluttering up the band in a particular QSO to which he was listening. The gibberish included the words "wouff hong" which, apparently, was being used by some-

one on somebody else.



practice in amateur radio.

When QST resumed after the war, one of its first contributors was T.O.M. In an early 1919 issue he contributed an article "Rotten Starting" to work off steam on the slowness with which our government was getting around to let us operate again. At the conclusion of this article appeared the following: "In the meantime . . . I am sending you a specimen of a real live Wouff Hong which came to light out here when we started to get our junk out of cold storage. Keep it in the Editorial sanctum

(Continued on page 71)

### League Lines . . .

Though not a round-the-clock project, FCC is spot checking the restricted bands and sending official notices of violation to those found without the proper grade of license. One way we know is from WlAW's receipt of a citation for operation on 7020 kc.! Apparently Commission records were not up to date in this case.

WAØIQN suggests this summer may produce some surprising v.h.f. propagation activity. See the "World Above" this month, page 79. There could be some excitement for low-frequency DXers as well as 50-MHz. enthusiasts.

Board meeting coming up! Communications within the League is -- or should be -- a two-way street. Correspondence from members to directors (and Hq.) carries a lot of weight, yet only a small percentage use this opportunity to register views. Let's have your opinion this year. Turn back one page for the name and address of your division representative.

Ever stick your hand in a hornet's nest? After last month's editorial on "Conversation Discipline," W1LVQ now knows how it feels! Letters of emotional outrage, thoughtful disagreement, and even a few of approval, were too late for this issue but we'll set aside some space in April (no fooling!) "Correspondence."

A United Press wire story datelined Washington gives ham radio a black eye with an unfortunately-true report on FCC tapings of obscenities in the hambands. The public won't realize it's a minuscule percentage among us, and fuzzy definitions of obscenity by courts handicap prosecution. Thus while not the whole answer, self-discipline, and self-policing, are still major tools for us in keeping amateur radio's image bright -- despite the "freedom of speech" protests to the aforementioned editorial.

Operation Retread, reported in "Haps" last month, makes it possible for an examateur to come back in by the Novice route after his license has expired for a year or more. But it also ended the dual holding of Novice and Technician tickets If you pass the Tech test hereafter, any Novice license you hold will be cancelle


And K3CUI reminds us that holders of the Extra Class license who request an FCC certificate will save time and additional correspondence if they <u>submit a photocopy</u> of the license with the request.

Radio clubs and the League are both sometimes accused of too soft a sell on mem bership recruiting. Copies of "The Case for Belonging," a leaflet promoting club and League membership, are available for local mailing or other club distribution

The FCC year-end count of amateur operators shows 256,546, down only slightly from a year ago. ARRL Full Membership also declined, by 1%, to 80,012. World wide, the figure is 97,678.

Hq. is a many-specialitied thing. It helps us help you faster, when you have matters for several departments, to put <u>only one question or suggestion on a card or piece of paper</u>. All can go in the same envelope, however, since we have a central point for mail opening. Return address on each, please.

See you at the National in Des Moines this year?



hing — Legitimately

How the New Tariffs Will Work
How to Meet Technical
Requirements

BY GEORGE P. SCHLEICHER,\* W9NLT

The telephone companies associated with the A.T.& T. Co. (The "Bell System") recently filed tariff changes with their regulatory bodies that are of importance because they permit interconnection on a completely legitimate basis — on the condition of course, that all applicable tariff provisions are complied with. Independent telephone companies (those not associated with the Bell System) will determine their own policies in this matter but they will probably choose to make similar offerings. While the new tariff provisions offer several interconnection arrangements for both voice and data equipment, only the voice equipment interconnection

Of interest to the amateur operator is the offering whereby the telephone company will provide a voice connecting arrangement to be associated with a telephone set. The company will provide a device known as a "Voice Coupler" and a key or switch to connect and disconnect the coupler. In Illinois, the rate established for the connecting arrangement includes an initial charge of \$5.00 and a monthly charge of \$0.50. The rate and service became effective on January 1, 1969. The availability and rates in other states are subject to the approval of each state's regulatory body. As a matter of practical operating convenience, an amateur operator would want the telephone and voice coupler close to the operating position. For most of us that would mean that we would have to order an extension telephone (at the regular tariff rates) in addition to the

#### Operation

In operation the telephone set would be used to originate an outgoing or answer an incoming telephone call. The switch would then be oper-

\* 1535 Dartmouth Lane, Deerfield, Ill. 60015

ated to complete the circuit to the voice coupler Options may be available that will permit the handset transmitter and/or receiver to be disabled when the coupler is in use. (Disabling the handset transmitter might be desirable so as to avoid the pickup of room noise; some operators might prefer to leave the handset receiver in operation as it would be convenient for monitoring the conversation in progress through the radio facility). Connection to the voice coupler is simple. It is equipped with a jack that will accept a standard ¼-inch phone plug such as a PL-55 or equivalent. See Fig. 1. Coupler input may be balanced or have one side grounded.

The voice coupler will remain telephone company property and its circuitry is subject to change from time to time. It can be expected to contain a number of electrical components that will include a transformer for isolation purpose, diodes for limiting electrical levels, and some capacitors. The options mentioned above may not be available in every case and they may change over a period of time.

#### User's Responsibility

An amateur using the new interconnection privileges will be responsible for operating in accordance with the FCC rules, for conforming to all provisions of the applicable tariffs of the telephone company serving him, and for meeting certain technical criteria for the protection of the telephone network. We should all have a copy of the FCC rules applying to Amateur Service

Effective January 1, 1969, tariffs set up by the Bell System in response to an FCC Order covering interconnection with privately-owned facilities went into effect. Phone patching is no longer an under-the-table business, but bringing it out into the open also brings some responsibilities that the amateur must shoulder. Here's the dope, including the description of a phone-patch circuit that meets the technical requirements.

connecting arrangement.

will be discussed here.



The voice coupler, to the left of the telephone, is supplied by the phone company, ready for the phone patch to be plugged in. The coupler is normally fixed to a wall or desk and serves also as a connecting block. Lifting the left hookswitch plunger connects the coupler and disables the handset.

somewhere handy for reference. Telephone company tariffs are available at most of their business offices as well as people who will explain any provisions that might be difficult to understand. The technical criteria have been filed with the FCC in the A.T. & T. Company's tariff No. FCC 263. It may also appear in local tariffs.

Briefly, the electrical limitations at the point of interconnection as defined in the tariff are as follows:

- The average voice level<sup>1</sup> to be applied at the point of interconnection will be specified by the telephone company so that the voice signal power will be received at the serving central office at a level that is not stronger than -12 dbm.; the power level at the point of interconnection will not be in excess of one milliwatt (0 dbm.) in any case.
- Power in the band from 3.995 to 4.005 kilohertz shall be at least 18 db. below the average level as specified above.
- -- Power in the band from 4.0 to 10.0 kilohertz shall not exceed --16 dbm.
- Power in the band from 10.0 to 25.0 kilohertz shall not exceed -24 dbm.
- Power in the band from 25.0 to 40.0 kilohertz shall not exceed -36 dbm.
- Power in the band above 40.0 kilohertz shall not exceed -50 dbm.
- -- At no time should signal power be present only in the band from 2.450 to 2.750 kilohertz; when present, it must not exceed the power that is present simultaneously in the 0.8 to 2.450 kilohertz band.

The amateur's equipment should be designed

so as to have an internal output impedance of 900 ohms at the point of connection with the voice coupler. Its maximum output power should be no more than zero dbm. (0.95 volt, r.m.s.) and be adjustable down to -12 dbm. (0.238 volt, r.m.s.) at the voice-coupler terminals. Operating levels should be carefully observed, as excessive levels will cause distortion that results from clipping in the voice coupler. The amateur's equipment must not apply any d.c. potential to the coupler.

#### The Problem

Amateurs are familiar with radio systems which inherently provide separate paths for the two directions of transmission. The wire line equivalent of this arrangement involves the use of 4 wires; one 2-wire circuit for sending and another 2-wire circuit for receiving. Normal residence telephone service (in the U.S.) uses the same two conductors for both transmitting and receiving. To interconnect radio sending and receiving equipment with such a line requires that we achieve three objectives. First, we must comply with all of the technical limitations in the tariff. Second, our equipment must be able to recognize which direction of transmission is intended (the "land" party sending or receiving) and condition itself accordingly. Third, there will be a significant difference in the level of the signal that is received over the telephone line from one call to another as compared with the level of the signal sent over it from the amateur's equipment.

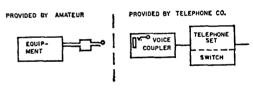


Fig. 1 -Interconnection arrangement.

Taking the level problem first, we know that our sending level will be somewhere between zero and -12 dbm; it is to be specified by the telephone company. The received level can be expected to arrive over a much wider range. If the telephone communication is between two locations that are served by the same telephone central office and they are close to it, the received level might be in the order of -10 dbm. depending on the type of instruments, central office equipment, cables, etc. On the other hand, the received level on a long distance call might occasionally drop to the -30s or even the -40s.

The other serious problem is that of recognizing which direction of transmission should be open. Of course, we can always put a switch in the voice path and operate it manually, perhaps in connection with our carrier control. Such a method is cumbersome, however, and would preclude the rapid back and forth exchange of comment that amateurs are likely to be transmitting.

<sup>&#</sup>x27;The term "voice level" as used here means the peak level averaged over a 3-second interval as read with a meter having standardized speed of response, such as a "v.u." meter or a fast-acting rectifier-type meter.

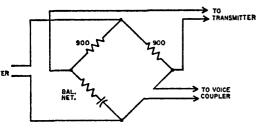


Fig. 2-Wheatstone Bridge hybrid.

An automatic device that will put the transmitter in an operative condition is called a "VOX" circuit; the letters refer to "voice operated transmission." Whether the voice signals come from a microphone or a telephone line, there is a need to inhibit the VOX circuit so that it will not respond to signals coming from the station receiver. Such added circuitry is often referred to as an "anti-VOX" feature. It now appears that we need an electrical circuit that will interconnect our receiver output and our transmitter input with the telephone voice coupler in a way that will greatly reduce the amount of audio energy that goes directly from the receiver into the transmitter. By doing this we will be able to use simpler VOX and anti-VOX circuits and their adjustment will be far less critical. A number of adequate VOX and anti-VOX circuits have already been described in amateur radio publications. Information on combining circuits, usually called "Hybrids," is pretty scarce, however, and so several kinds are described below.

While VOX equipment is not the subject of this article it is so closely related to the success or failure of interconnection that a few suggestions are in order. The VOX and anti-VOX circuits should give control of the transmission direction

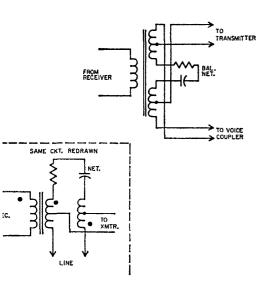


Fig. 3 - Transformer hybrid.

to the "land-line" party. A voice signal from the telephone line should disable the receiving path and enable the transmitting path, in that sequence. When the land party stops talking the transmitting path should be disabled and the receiving path enabled, in that order. Switching of the transmission direction should take place in about 100 milliseconds. Good station design will permit a two-way conversation to take place over an a.m. or s.s.b. radio system even though transmitting and receiving are done on the same frequency.


#### Hybrid Circuits

A number of different hybrid circuits have been developed. All of them rely on dividing voiceenergy currents that come from the receiver between the wire line and an identical dummy load or "balancing network." The transmitter is connected to the two current paths in such a way that these currents and/or voltages are zero at the transmitter connection. Energy from the wire line will be divided among the various circuit elements, one of which will be the transmitter audio path. Hybrid balance requires that the network simulate the electrical impedance at the voice coupler terminals as closely as possible. A simple R-C series circuit will usually be adequate, but unusual conditions might require the addition of an inductive element.

Perfect balance at all frequencies will never be achieved, of course, due to the complexity of the impedance of the telephone set and line as seen at the terminals of the voice coupler. (Energy reflected from impedance irregularities in the line can also be troublesome). A welldesigned hybrid should be capable of reducing the level of any one frequency from the receiver by over 50 db. as measured at the transmitter connection and it should be capable of reducing the level of all frequencies in the voice band by more than 36 db. By achieving this degree of reduction we cause the unwanted signal from the receiver to arrive at the transmitter at a level that is no higher --- and hopefully well below the level of the signal from the telephone line. This effect is what really simplifies the design of our VOX and anti-VOX circuits.

The simplest hybrid circuit is an adaptation of the Wheatstone bridge. It is easily constructed with few elements. The basic design is shown in Fig. 2. Good results can be obtained with this circuit but its use generally requires that the transmitter and receiver audio circuits be well balanced to ground or isolated by well-balanced transformers.

Another form of the Wheatstone bridge circuit can be made with a transformer that has three windings, two of which are center-tapped. The transformer must be connected as shown in Fig. 3. The taps on the windings must be accurate, however, and each of the windings must be well balanced to ground and to the other windings. Proper polarity of the two tapped windings is required, otherwise the output voltage will be zero across all three branches!



W9NLT's hybrid includes a surplus db. meter for leve indication. The relay-rack size panel provides ample room for the resistance and capacitance controls in the balancing network, as well as the on-off and monitoring-control switches. Since only voice frequencies are present, the physical layout can be practically any that suits the constructor.

A third hybrid configuration involves two transformers, each having three windings. While it is best if the transformers are well balanced and identical, the hybrid is not critical in this respect as long as the balancing network can be adjusted to compensate for the differences. The transformers would be wired as shown in Fig. 4. Energy from the receiver is coupled through the first transformer to the line and the balancing network. Currents in these two paths are made equal in magnitude and phase by adjustment of the network. The transformer windings are poled so that the magnetizing forces in the core of the second transformer cancel, resulting in no output toward the transmitter. Voice energy from the telephone line is divided between the transmitting and receiving branches of the circuit. The advantages of this circuit are that minor variations in the transformers are easily compensated for by network adjustment and that the transformers provide isolation between all of the branches of the hybrid.

#### Building A Hybrid

It is not difficult to build a hybrid that will be useful in making legitimate phone patches and while doing so, comply with all of the technical requirements that are now listed in the tariffs. My hybrid uses the two-transformer arrangement and includes such refinements as a level-indicat-

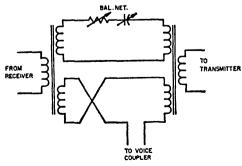


Fig. 4—Two-transformer hybrid.

ing meter, provision for a fixed attenuator for meeting telephone company level requirements. earphone connections for monitoring and balancing, and finally a low-pass filter. The circuit is shown in Fig. 5. The reasons for some of my choices may be of interest. I found that the best quality audio transformers that were available at low cost were the "telephone repeating coils" offered by several surplus stores who are QST advertisers. Most of these transformers have split primary and secondary windings consisting of either four or six individual windings; turns ratios are commonly 1:1, 1:11/2 or 1:2. Almost any pair of transformers may be used if they are of the same type. Fig. 6 shows one of the more common terminal numbering plans. The 9-10 and the 11-12 windings are seldom used alone; they usually are connected in series with the 3-4 and 7-8 windings if they are used at all.

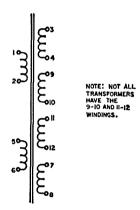


Fig. 6—Repeating-coil terminal numbering system.

If you are not sure of the quality of your transformers, a simple test can be made to determine which transformer and which of its windings will give the best balance. Assume that you have a 4-winding transformer of the type shown in Fig. 6. Its primary terminals are numbered 1-2 and 5-6; the secondary terminals are 3-4 and 7-8. Connect 2 to 5 and 4 to 7; also connect 1 to 6, shorting the primary. Supply a 1-kHz. tone at about 1-milliwatt level to the primary, connecting the source to terminals 1-6 and 2-5. If the transformer primary is well balanced, the level measured at terminals 3 and 8 will be -70 dbm or lower. Reverse the transformer, feeding power to the now-shorted secondary and measuring the power in the primary at terminals 1 and 6. This arrangement determines the degree to which the secondary winding is balanced. Whether testing one transformer or a halfdozen, you will find one primary or secondary winding that is better balanced than all of the others. Use that transformer to supply energy to the transmitter branch of the hybrid (T<sub>2</sub> in Fig. 5). The winding that showed the best balance should be split for connection to the line and balance-network branches. A transformer

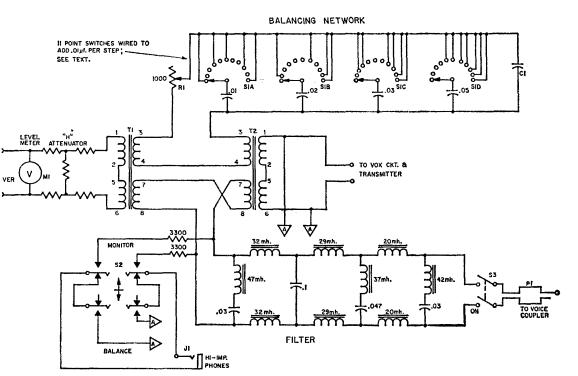


Fig. 5—Circuit diagram of complete hybrid. Capacitances are in  $\mu f$ .; capacitors are paper or mylar, 50 volts. Resistances are in ohms; resistors are  $\frac{1}{2}$  watt. See text, Tables I and II, and Appendix for discussion of component types and values.

C<sub>1</sub>—App. 2  $\mu$ f.; see text.

J1-insulated phone jack.

M1-Volume-level indicator meter.

P<sub>1</sub>-Standard phone plug.

R<sub>1</sub>—Linear control.

that shows less than about 55 db. loss when tested this way should not be used on the transmitter side of the hybrid; it might be OK on the other  $(T_1)$  side, however.

#### Filters

A filter is recommended at the point of connection with a voice coupler. Properly designed and built, a filter offers several advantages to the amateur. It will assist greatly in meeting the technical limitations for which the amateur is responsible and it can help to achieve good balance in the hybrid. That is because a properly designed filter will present a more constant impedance to the hybrid than will the voice coupler. It will not completely isolate the hybrid from impedance changes beyond the coupler, however. Some hams might prefer to connect the filter between the receiver and the hybrid, in which position it will meet all technical requirements as well as limiting the range of frequencies over which the hybrid must be balanced.

Inductors for filters are of odd values and can be costly if purchased new. I recommend acquiring a dozen or so of the 44- and 88-millihenry "loading coils" that are showing up in surplus. My design for a filter uses inductance

S<sub>1</sub>—Rotary, 4 sections, 1 pole per section, 11 contacts per section.

S2-4-pole double-throw key switch.

S<sub>3</sub>-2-pole single-throw toggle or key switch.

T<sub>1</sub>, T<sub>2</sub>—Audio, 1:1, split windings.

values that can be obtained by modifying these coils.<sup>2</sup> The toroids selected can be the smallest size available (if you have a choice) for either value of inductance since the voice power is low and there will be no d.c. present that might tend to cause saturation. If you use this kind of inductor, remember that the two windings must be connected in series aiding in order to obtain the rated inductance. Filter design is covered in the Appendix.

My trip to the surplus store also netted a couple of lever-type switches and a fast acting "db." meter designed to be bridged across a 600-ohm circuit. All of the other parts — panel, chassis, terminal boards, etc. — came from normal sources, some by way of "Ye Olde Junke Boxx". In fact, a large instruction card on the front panel of my unit is really there to hide some unused holes. It ought to be emphasized that no part of the hybrid is so special that other parts could not be substituted if good judgment is used in their selection. Component tolerances of  $\pm$  20% are acceptable except in the filter, where components should be within 5% of the values that are specified.

<sup>2</sup> Wetherhold, "Inductance And Q Of Modified Surplus Toroidal Inductors", QST Sept., 1968,

#### Levels

The loss of this kind of hybrid will be found to be close to 4.5 db., plus the loss of the filter. Convenient levels for metering will probably be in the order of zero to +3 dbm., because of the scales on available meters. An attenuator may be required between the metering point and the voice coupler to reduce the voice level to that specified by the telephone compnany. If it is placed between the metering point and the hybrid it will minimize the energy level that the hybrid must balance for the benefit of the transmitter branch. It could also be located between the hybrid and the filter, in which case it would simplify the work of balancing the hybrid by isolating much of the reactance in the load. This arrangement is desirable, however, only if the improvement in balance that can be obtained (by placing the attenuator here) exceeds twice the loss of the attenuator when both are expressed in db. Resistor values for various attenuator losses are given in Table I below. The values are computed ones; the nearest commercial values may be used in construction.

#### Practical Details

Two switches are provided on the finished unit; one disconnects it from the voice coupler and one is used to switch an earphone jack from a monitoring position across the line to a position across the transmitter audio connection. This permits the phones to be used during the course of a patched communication both for monitoring and to determine that the network is adjusted for optimum during the progress of the call.

The balance network is arranged with adjustable resistance and capacitance values. A 1000-ohm wirewound pot is used as the resistance element. Four capacitors and a four-deck, eleven point switch are arranged to give eleven values of capacitance ranging from 0.01 to 0.11  $\mu$ f. in increments of 0.01  $\mu$ f. That is not normally

TABLE I

Resistance values for 600-ohm "H" attenuators; multiply all values by 1.5 for 900-ohm attenuators.

Loss.	Series Arms	Shunt Arms
1 db.	17 ohms	5200 ohms
2	34	2580
3	51	1700
4 5	67	1260
5	84	986
6	100	800
7	115	670
8	129	568
9	145	488
10	156	422

Note: Four resistors of the value shown for the "series" arms are required.

#### TABLE II

	Total	Capacitor Unit							
Step	Capacity	0.01	0.02	0.03	0.05				
1	0.01	$\times$							
$\frac{2}{3}$	0.02		×						
3	0.03			×					
4	0.04	×		×					
5	0.05				×				
6	0.06	×			×				
7	0.07		×		×				
8	0.08			×	×				
9	0.09	×		$\times$	×				
10	0.10		×	× × ×	× × × ×				
11	0.11	×	×	×	×				

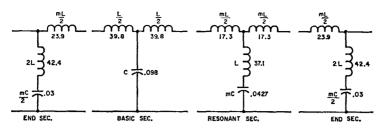
Note: An "X" indicates the connection of a capacitor unit on the step shown.

enough to balance the hybrid so additions capacitance is placed in parallel with that in the switch when the hybrid is initially balanced. The small increments are about right for precisadjustment of the balance net. The way the switch is connected is indicated in Table II an Fig. 5.

#### Balancing The Hybrid

After constructing the phone patch it will be necessary to balance the hybrid. This means that the balancing network is adjusted to match the impedance that is connected to the "line" sic of the hybrid. If the hybrid is completely we balanced, the coupling from the receiver branch to the transmitter branch will be maximum. It the hybrid is brought into balance the energy that reaches the transmitter branch from the receiver is reduced. The amount of reduction as a measure of the hybrid's performance. Withigh-quality transformers and single-frequency testing, hybrid balance in the order of 70 d can be obtained.

It is a good idea to test the hybrid before it connected to the line. One way to make such test is as follows: Connect the receiver branto an oscillator or the station receiver. Feed tone of 1 to 2 kilohertz into the hybrid at a lev of one milliwatt. Disconnect the filter, leaving the line side of the hybrid open; short circu the balance network and read the level of t signal at the transmitter leg. With this arrang ment the transmitter branch is connected to t receiver branch through the two transforme: Good transformers of 1:1 ratio will have a lo of 0.5 to 1.5 db. each, so the level reading shou be between -1 and -3 dbm. Now connect resistance of about 900 ohms (give or take 100) the line side of the hybrid and another of simil value to the network side. The resistive eleme in the balance network can be used, as one the resistances should be adjustable to compe



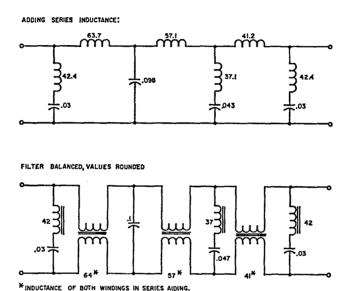


Fig. 7—Top: basic filter sections. Center: M-derived pi-section filter, single-ended. Bottom: Same, balanced. Inductances are in millihenrys and capacitances are in microfads.

sate for small differences in the transformers. Measure the signal level in the transmitter branch, adjusting the variable resistor for minimum level. The hybrid should now be in balance and the level should have dropped to --50 dbm. or lower. A hybrid that fails this test should be checked for incorrect wiring or a defective coil; a good hybrid should meet the above test at any voice-band frequency. After the hybrid has been tested the wiring should be restored to normal.

The next step is to balance the hybrid with the filter and coupler connected. If you have an impedance bridge you can save time by measuring the impedance that the filter and coupler present to the hybrid. Without the bridge some old fashioned cut-and-try will have to be used. The impedance that will have to be balanced cannot be estimated because it will depend on many variables. The filter, coupler and telephone set all contribute to the total impedance and yet each of them is largely transparent, in the sense that its input impedance is dependent on the load impedance that is connected to its output.

Most of the elements mentioned usually have an impedance that is capacitive. If you choose to leave the receiver in the telephone handset operative it could shift the total impedance so that it would appear to be inductive. No two situations will be alike, but here are some suggestions: As a starting point, use 900 ohms in series with 2 μf. in the balancing network. A capacitor decade will help to speed the work along. Remember that a condition of balance must be achieved with a telephone connection established, so you may want to make some advance arrangements with a patient and understanding next door neighbor or a cross-town ham that you can talk to on the air while testing. If you find that the balance seems to be only fair and that the capacitance required in the network exceeds 3 µf., it may be an indication that inductance will have to be added to the network. After good balance has been obtained at some frequency in the middle of the voice band, be sure to check the low and high ends. As a rule, a simple series circuit will be adequate in the (Continued on page 41)

# A C.W. Filter For The Collins 75S-1 Receiver

#### BY WILSON DOTY.\* WA4DID

TRECENTLY acquired a used Collins 75S-1 receiver to replace my old HQ-140X. Because I am a c.w. enthusiast, I desired selectivity beyond that available from the 2.1-kHz. s.s.b. filter. Being an inveterate homebrewer I had high hopes of being able to design and install a c.w. filter which would be a reasonable substitute for the rather costly Collins c.w. mechanical filter

After several experimental models, I finally arrived at the circuit shown in Fig. 1. Basically the circuit is a solid-state adaptation of the simple crystal filter described by K3CUW several years ago in QST. A final model of this filter is now installed in my receiver and it can be duplicated for about five dollars. Its performance leaves little to be desired as can be seen from the selectivity curve shown in Fig. 2.

Needless to say, this filter can be adapted to many other receivers or transceivers which may lack adequate c.w. selectivity. I found that, if shielded, the input and output leads can be at least 15 inches long without sacrificing filter performance. Thus the filter could be designed for use as an outboard unit if there is insufficient room under the chassis for an inboard installation. If the filter is to be used with another receiver, the hook up shown in Fig. 3 should be followed.

#### Construction And Installation

In an attempt to hold down the cost of the filter unit I used many parts from my junk box

\*9610 S.W. 35 St., Miami, Florida 33165.

as well as surplus items. For  $T_1$  I used a subminiature 455-kHz. i.f. transformer salvaged from a defunct transistor radio. If your transformer doesn't resonate with the value of  $C_1$  specified,  $C_1$  must be adjusted accordingly. FT-241 crystals are used for  $Y_1$  and  $Y_2$ . They are supplied with high accuracy to your specifications, and are currently available for \$1.75 each.  $^{2,3}$   $Y_1$  and  $Y_2$  can be of the same frequency but the extremely sharp peak in the filter's response may cause the filter to ring. I experimented with various frequency spacings and found 100 Hz. to be best.

Don't be tempted to steal a little current from the receiver's negative bias supply. Its voltage regulation is very poor and even a drain of a couple milliamperes will cause a considerable drop in the receiver's negative bias voltages. The voltage divider circuit consisting of  $R_1$  and  $R_2$ , Fig. 1, is a much better way to obtain the required eight volts for operating the filter.

Because the receiver's filter is peaked to 455 kHz., a c.w. signal beating against the 456.35-kHz. b.f.o. signal will be heard as a 1350-Hz. note — a little high for my taste. To avoid the addition of a special c.w. mode crystal to the b.f.o., I peaked my filter at 455.35 kHz. to obtain the 1-kHz. note that I prefer to copy. The slight shift in the receiver's i.f. causes no sacrifice in the receiver's performance because the passband of the circuits following the filter is very broad.

<sup>2</sup> JAN Crystals, 2400 Crystal Drive, Ft. Meyers, Florida 33901.

<sup>3</sup> Texas Crystals, 1000 Crystal Drive, Ft. Meyers, Florida 33901 or Texas Crystals, 4117 Jefferson Blvd., Los Angeles, California 90016.

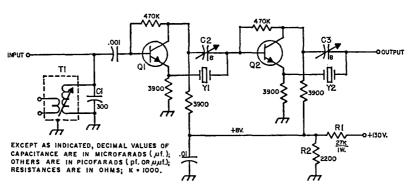


Fig. 1—Circuit of c.w. filter. Resistors are ½ watt except R<sub>1</sub> which is 1 watt. Capacitors are disk ceramic; working voltage 15 v. or greater. Current drain for the filter is 4 ma.

 $C_1$ —300 pf. used, see text.  $C_2$ ,  $C_3$ —1-8 pf. plastic trimmer.  $Q_1$ ,  $Q_2$ —2N706 or equivalent. R<sub>1</sub>, R<sub>2</sub>—For text reference.
T<sub>1</sub>—455-kHz. miniature transformer, primary winding not used, see text.

<sup>1</sup> Opal, "Simple Crystal Filter," QST, March, 1964, p. 64.

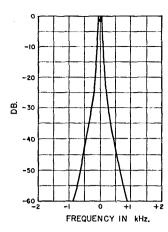


Fig. 2—Selectivity curve of c.w. filter when installed in 75S-1 receiver.

In the center of the 75S-1 chassis you will find a rectangular opening provided for the optional installation of a noise blanker. I cut a thin sheet of phenolic to fit this opening and used it as a mounting board for the filter. The assembly is of the conventional circuit board type using point-to-point wiring techniques.

Viewing the c.w. filter from the top, Fig. 4 is a diagram of my layout. If the transistor sockets are mounted with the collector terminals toward the middle of the board, there will be no crossing of the hook-up wires underneath the board.

Whatever changes you may make in the layout, I recommend that  $T_1$  be located as shown in Fig. 4 so that the filter's input will be near the mode-switch wafer  $S_7$ . This wafer is on the mode switch shaft on the rear side of the zig-zag shield partition. The c.w. terminal on this wafer is the one nearest the top when the receiver is upside down on the work bench. A two-inch piece of unshielded wire may be used to connect this terminal to the filter's input.

On the other side of the shield partition is the wafer  $S_6$ . The c.w. terminal is in the same position as on  $S_7$ . Run a shielded lead from this terminal to the filter's output and ground the shield at the filter end. It is well to keep this lead well above the components of the second mixer circuit so as to avoid any stray coupling which might broaden the filter's skirt selectivity.

Beyond a rear corner of the filter board is another mode-switch wafer,  $S_{8B}$ . Three of the terminals on the side of the wafer nearest the

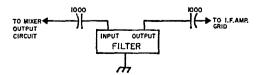


Fig. 3—Method of connecting c.w. filter to a receiver other than the 75S-1. Capacitance is in pf.

filter are connected together and are at a potential of 130 volts d.c. Connect  $R_1$  from one of these terminals to  $R_2$  on the filter board.

#### Adjustment And Operation

According to crystal filter theory, if the parallel capacitance of a crystal is perfectly neutralized, the crystal will exhibit only series resonance and the attenuation curve will be symmetrical. Therefore the symmetry of the curve is a good test for proper neutralization.

Plug  $Y_2$  into its socket and a high-frequency FT-243 crystal in the  $Y_1$  socket. This high-frequency crystal is used only as a convenient plug-in coupling capacitor and any 7 or 8 MHz. crystal will be suitable. Turn on the receiver's crystal calibrator, set the band switch to 3.4 MHz., set the mode switch in the c.w. position, and advance the r.f. gain control to maximum.

Now, with the receiver's dial near zero or 100, tune in the calibrator signal and peak it up on the S meter by first adjusting the receiver's pre-

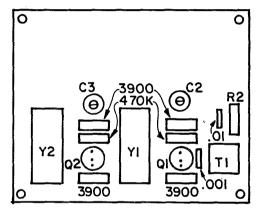


Fig. 4—Top view of c.w. filter parts layout as used in the 75S-1 receiver. C<sub>1</sub> is mounted on the input tie point on the reverse side of the board.

selector and then by tuning  $T_1$  in the filter. Finally, adjust the dial calibration so that it reads exactly zero or 100 as the case may be. With a little patience you can then adjust  $C_3$  until the S meter reads the same when the receiver is tuned 2 kHz. above or below the peak frequency. When the S meter readings are different, adjust  $C_3$  until the meter reading splits the difference. After a few repetitions of this procedure the readings should be equal and the neutralization is adequate. With  $Y_1$  in its socket and the high frequency crystal in the  $Y_2$  socket, repeat the above procedure — adjust  $C_2$  until  $Y_1$  is also adequately neutralized.

The apparent insertion loss of the c.w. filter is ten or twenty db. less than that of the s.s.b. mechanical filter. It is convenient to have the insertion loss of both filters the same so that a given received signal will produce the same S-meter reading whether the receiver is in the

(Continued on page 51)

19

### Integrated Circuits in the **Keyboard Code Machine**

#### Semiconductor Shift Register for the W2QYW Keyer

#### BY W. T. WIEDERHOLD,\* W50GZ

wo previous articles on fingertip keyers 1, 2 used magnetic cores arranged in a shiftregister configuration to store the information required for each letter to be sent. These bits of information were then shifted out serially, and this output controlled a code generator to produce the desired combination of dots and dashes to form the letter in code. Magnetic cores with windings are not cheap and are not readily available to most of us. The idea of using flip-flops to take the place of the cores is very timely since the advent of low-cost integratedcircuit flip-flops. A method of using one kind of IC flip-flop is presented here.

#### Flip-Flops

The flip-flops used are in a TO-85 flat pack with 14 leads. They are JK set-reset clocked flip-flops having a pair of three-input AND gates called J and K gates. There are separate set and preset inputs which are paralleled for this application. The reset input is used only on  $U_{11}$  and  $U_{12}$ , as shown in the diagrams. The J and K gates control the action of the flip-flop when a negative-going pulse is applied to the clock input. If all three J inputs are high and all K terminals are low a clock pulse will set the flip-flop to the 1 condition (the left-side output high, Fig. 1). A reversal of the voltage on these J and K terminals will cause the flip-flop to reset to the 0 condition (the left-side output low). The bias on these gates is supplied from the outputs of each preceding flip-flop in the string, and it is from this

- \* 2812 Pritchett, Irving, Texas 75060.

  ¹ Johnson, "Codamite", QST, May, 1961.

  ² Horowitz, "Perfect Code at Your Fingertips", QST, August, 1965, **\*\*\*\*\*\*\*\*\*\*\*\*\***

The shift-register cores used in W2QYW's "Perfect Code at Your Fingertips" keyboard keyer, described in August 1965 QST, have been hard to get. W50GZ's substitution of an integrated-circuit shift register using readily-available and inexpensive flip-flops should bring the "typewriter" keyer within reach of anyone. The necessary changes are described in this article.

action that the shifting takes place. One could say that  $U_1$  tells  $U_{11}$  what to do and  $U_2$  tells  $U_1$ what to do and so on, each time a clock pulse is applied. The delay circuits needed for the magnetic-core shift register are not needed here.

#### Other Circuits

The clock and its associated flip-flop is a duplicate of the circuit in August 1965 QST. Negativegoing pulses from the right side are used to feed the shift-register driver and also the monostable delay flip-flop which resets the keyboard disconnect. Negative going pulses from the left side of the clock flip-flop are used to reset  $U_{11}$ , which provides a relay shutoff signal.

The code generator and monitor are also taken from the same article, except that a resistor is used in place of the Zener diode for bias in the code generator since current is essentially constant.

The keyboard disconnect is different from that in the August 1965 article because of lack of current through the keyboard during the setting process.

#### Operation

In all cases a negative going-pulse, produced by a drop to zero of the collector voltage in a flip-flop, is the type pulse used and will simply be called a "pulse" in this discussion.

The theory of operation is the same as that of the August 1965 keyer. A pattern of 1s is read into the shift register by grounding the flip-flop set terminals through the diode matrix and the keyboard switches. Clock pulses from the right side of the clock flip-flop are fed to the register driver and this in turn produces clock pulses which are applied to the clock terminals of all the flip-flops in parallel. Each clock pulse moves the pattern to the right one unit. When a 1 is shifted out of either  $U_2$  or  $U_1$  a pulse is sent to the left side of the code-generator flip-flop which closes the keying relay. When a 1 gets into  $U_{11}$ the next pulse from the left side of the clock flipflop resets  $U_{11}$  to zero, and this action sends a pulse to the right side of the code generator flipflop and opens the relay. Pulses from both sides of the clock flip-flop are always being fed to the shift register and  $U_{11}$ , but they have no effect unless a 1 is somewhere in the shift register or in  $U_{11}.$ 

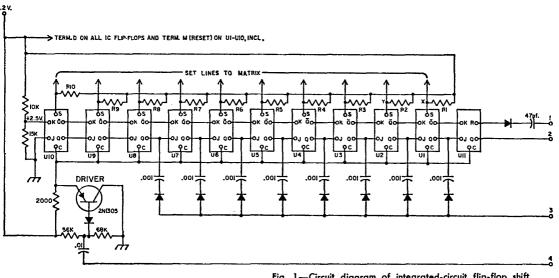


Fig. 1—Circuit diagram of integrated-circuit flip-flop shift register for keyboard code generator, to substitute for the magnetic-core shift register in the W2QYW keyer. Numbered terminals connect to the original timing and code-generating

circuits on page 18, August 1965 QST as follows: 1) collector of  $Q_3$ ; 2) point 8; 3) point A; 4) collector of  $Q_4$ . Capacitances, except as indicated, are in  $\mu t$ .; capacitors are ceramic. Resistances are in ohms (k = 1000); resistors are  $\frac{1}{2}$ -watt composition. Diodes may be any low-p.r.v. silicon type. Transistors are same as in the August 1965 circuit.  $U_1$  through  $U_{11}$ , inclusive, are JK flip-flops; those used by the author are type FF-1 from Solid State Sales (see text). R<sub>1</sub> through  $U_{11}$ , inclusive, should be adjusted individually for 4.8 volts at the set terminal (M) of each flip-flop; values in the author's case range from 2200 to 10,000 ohms.

Letters shown on flip-flops are conventional functional designations. Connections to the type FF-1 are as follows:

- S (set and preset)—I+H on FF-1
- K (K gate)—A+B+N
- J (J gate)—E+F+G
- C (clock)—C

GND.OR ZERO VOLTAGE ON ALL FLIP-FLOPS (J OR NO.10 TERMINAL

ON I.C. FLIP-FLOPS)

- Q (output, high when set)—K
- Q (output, low when set)—L
- R\* (reset)—M

Terminal M on the FF-1 is used for reset only on  $U_{11}$ ; on  $U_{1}$  through  $U_{10}$ , inclusive, it is connected to  $+V_{00}$ .

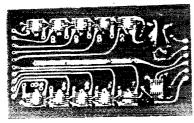
#### Keyboard Disconnect

The keyboard common has to be disconnected just as in the original model. To do this the common is connected to the output side of  $U_{12}$  that is at ground when in the reset condition. By connecting the No. 1 and No. 2 set lines through isolating diodes to the set terminal of  $U_{12}$ ,  $U_{12}$ will set when a key is pressed and the keyboard common will go to about +3.5 volts, which is higher than the voltage on the other side of the keyboard switches. In this condition the keyboard is ineffective. When a letter has been completed and the left side of the code generator flip-flop goes low, pulses from the monostable delay flip-flop are allowed to get to the reset terminal of  $U_{12}$  through the diode and gate, causing  $U_{12}$  to reset and bring the keyboard common back to ground, at which time another letter can be read in. The monostable delay flip-flop is driven by the right-side clock pulses and its output trails the clock pulses by about five microseconds. This circuit allows endless repetition of a letter as long as a key is held down, just as in the original model. The key for another letter can be pressed and held down before completion of the first letter and the second letter will be sent with the proper spacing.

#### Precautions

Care must be used to prevent pulses from straying into the wrong circuits and causing faulty operation. It is especially important that unused IC terminals be tied down to prevent spurious response to stray pulse voltages they might pick up. All three J inputs on the flip-flops are tied together; similarly with the K inputs. The reset terminals (except that on  $U_{11}$ ) must be connected to  $+V_{cc}$ , which is easily done by running a jumper between terminals M and D on each IC. The inactive set terminals must also be connected to  $+V_{cc}$ ; this is done by connecting all ten set lines to  $+V_{\infty}$  through individual resistors,  $R_1$ through  $R_{10}$  in Fig. 1. As the currents taken by the various set lines were not all the same, the values of these resistors were determined by cutand-try so that the voltage at the set terminal of each IC was 4.8 volts. (With matched ICs the resistors no doubt could all be the same value.) The resistance should be high enough to provide the necessary isolation between lines. I started by putting 10,000-ohm resistors in all lines and then shunted them individually with a pot to determine the correct overall value to achieve 4.8 volts in each case. Fixed resistors of equivalent values were then substituted.











With the exception of the diode matrix, W5OGZ's keyboard code-maker is assembled on the five etched boards shown here. The integrated-circuit shift register is the large board at the top, with its eleven flat-pack ICs. The terminals for the ten set lines come out at the left end. The keyboard-disconnect and delay circuits shown in Fig. 2 are on the center board in the lower row. The remaining boards duplicate circuits given in August 1965 QST and are not discussed in this article: upper left, monitor oscillator and amplifier; lower left, time base; lower right, code generator.

It is also necessary to reduce the capacitance between the connection strips in the diode matrix in order to prevent occasional false starts. I use two boards, 3½ by 9 inches, spaced one inch apart. The strips of copper, 10 on one board and 50 on the other cross-wise to those on the first board, were etched 1/6 inch wide and the holes for the diodes were drilled through both boards at the same time — adjacent to the copper strips, not through them. The strips on the keyboard side are 1/6 inch apart and those on the set-line board are ¼ inch apart. On the set-line board the holes can be enlarged to pass the diodes, which will speed up the job a lot. The diodes can be connected to one board first and then threaded through the holes in the other board before assembling the two boards with spacers between. After assembly of the boards the diodes can be soldered to the second board. The boards should be kept at least an inch from the metal of the cabinet to reduce coupling between strips.

The unit is sensitive to random pulses on the a.c. line and to r.f., so adequate bypassing and shielding must be used.

#### Power

About 5 volts, well regulated, is required for the operation of the IC flip-flops in this unit. Each IC takes a maximum of 25 ma. All other circuits will operate at this voltage too, with the exception of the relay and its controlling transistor, where a 12-volt source is required because a 1500-ohm surplus relay was used. A 12.6-volt center-tapped filament transformer is used with a voltage-doubling rectifier-filter on each side, to provide positive and negative voltages with respect to ground. The positive side is regulated by a 5.2-volt Zener and the negative side by an 8.6-volt Zener.


In the code generator a bias resistor of 120 ohms is used instead of a Zener diode; it causes a bias voltage of 1.3 volts, leaving 12.5 volts across the relay. Note that everything is operated from the positive voltage supply except the relay and the monitor.

#### Miscellaneous

The IC flip-flops used here were obtained from Solid State Sales, P. O. Box 74, Somerville, Mass. 02143 and cost \$1.15 each. Several other companies offer similar IC units, and no doubt non-surplus types can be used in a similar circuit.

Except for the power supply, all circuits are mounted on five home-designed and etched printed-circuit boards. The integrated circuits are mounted on the copper side of the board, and numerous jumpers had to be used on the shift register board. A double-sided board could have been used for this.

Separate boards were made for the timer and its flip-flop, for the relay-operating transistor and its control flip-flop, for the keyboard disconnect, and for the audio oscillator and amplifier. These could easily be put on one board about three by six inches while the shift register would be left on a separate board. Electrology, Inc., 3706 Alta Vista, Dallas, Texas 75229, has expressed an interest in producing these boards if enough interest is shown. They could produce the individual boards or the one board to hold all the systems.



Reverse sides of the boards shown in the other photograph. Note that the IC flip-flop in the keyboard-disconnect cicruit (center, lower row) is mounted on this side.

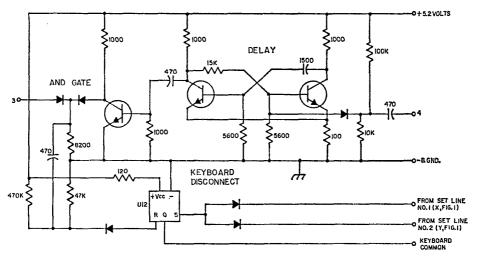


Fig. 2—Circuit of the delay flip-flop, pulse amplifier and gate, and keyboard disconnect flip-flop. Capacitances are in pf.; capacitors are ceramic, Resistances are in ohms (K = 1000); resistors are  $\frac{1}{2}$ -watt composition.

Numbered terminals connect to the August 1965 circuit as follows: No. 3, to collector of  $Q_{10}$ ; No. 4, to collector of  $Q_4$  ( same as terminal 4 in Fig. 1). See Fig. 1 for diodes, transistors, and  $U_{12}$ . Lettered terminals for  $U_{12}$  are

S (set and preset)—1 + H

+V∞-D on FF-1

Ground and negative—J

R (reset)-M

Q (output, high when set)—K

S (set and prereset)—I+H

W2QYW did a fine job on his article in August 1965 QST. It is suggested that reference be made to that article for more information on the timing pulses and the uses which are made of them. The diagrams in that article clearly show the relationship of the various pulses and how they fit to-

gether for the end product. Those portions of the circuit in that article which are not mentioned in this article are not used.

This has been one of the most interesting and time-consuming projects of my ham career, but the results are most gratifying.



March 1944

... More on post-war planning. K. B. Warner states that response has been tremendous to the suggestion that we should open up discussion on the question of maximum power for amateurs. We shall have to wait for next month's issue to get a glimpse of excerpts from members' letters. Warner maintains that it is timely to discuss certain aspects of our policy. We would not be weakening our position with the Government. But the time is not yet ripe to talk about other aspects of our policy. The war is not yet won. After the war, there is going to be a vast horde of claimants for frequencies. All sorts of services want in, many justifiable and some sort of way-out. This is just to remind the membership that we will be under a lot of pressure.

. . . Hollis M. French, W1JLK, shows and describes a very neat little package for WERS. It is a walking station supported on the chest and completely self-contained, even the antenna. A W. E. microphone breastplate is the foundation. It is not a transceiver, the receiver and transmitter tuning separately adjustable.

... In his article on "An Improved Electronic Key," William L. Gardner built a number of keyers

described previously in QST and found it highly desirable to correct certain deficiencies he found. This he has done and tells how in simple language. Instructions for final adjustments and testing are given.

... Walter E. Bradley, W1FWH, describes a simple signal tracer for use in servicing home radios, as well as ham equipment. It can compare the input signal with the output signal from any stage of the receiver. In this day of "make do", fix up, etc., this is a very handy test rig.

. . . The good old windmill tower engages the attention of Robert J. Donaldson, W8WJF. He tells how to disassemble an old tower and set it up again in its new location. The top and heavy parts are taken apart piece by piece, as much as possible, to lessen the weight and cumbersomeness. Then one picks the remaining and heavy part and heaves it over the side, being careful not to follow it down or let it hit one of the legs!

... Hams in Combat, by Capt. J. E. Roberts and S/Sgt. John R. Dunn, recites the story of the control tower at Henderson Field, Guadalcanal. They had a hectic time, alright, and this story is quite worthwhile reading.

... Another story by Jefferson D. H. Lamb, XUSJL, tells about his life in a Japanese prison camp and his pre-war activities. No picnic.

... Seymour Lobel takes up the business of "Adjustable I. F. Selectivity" and tells how to accomplish this.

---WIANA




Fig. 1—Slide rule for computing effects of reflection and dissipation in transmission lines.

# Slide-Rule Device Computes Reflection and Dissipation in Antenna Feed Lines

#### BY PHILLIP H. SMITH\*

THE detrimental effects of two electronic bugaboos — reflection and dissipation — in transmission lines and wave-guides can now be rapidly evaluated to slide rule accuracy through the use of the simple pocket sized device shown in Fig. 1. This effective little instrument was designed and developed by the writer and originator of the "Smith Chart" with which it is fully compatible. Its use avoids the need to memorize transmission-line definitions and formulas and, like the conventional slide rule, eliminates all possibility of arithmetic errors. Furthermore, little or no previous knowledge of the operation of either slide rules or transmission lines is required in order to obtain useful information from it.

The "Mega-Rule," as this device has been named, also serves to facilitate and encourage the adoption of a consistent set of standardized definitions of transmission line terms such as "return loss," "reflection loss," "attenuation,"

\* Bell Telephone Laboratories, Whippany, N. J. 07981

and "transmission loss." Because of failure of the electronic industry as a whole to adopt uniform standards, the precise meaning of such terms is frequently confused, with the consequence that quantitative comparisons have often been erroneous and misleading. The MegaRule scales are based on definitions which have been standardized by the IEEE (in which work the writer has actively participated for many years) and which have been adopted by the United States of America Standards Institute (USASI).

The nearly instantaneous solutions obtainable with the Mega-Rule make it a useful tool for the design or evaluation of antenna and transmission-line systems, for providing an analog check of computer programs, writing or interpreting engineering specifications, in technical design conferences, etc., which, in the writer's experience are frequently interrupted by discussions as to the exact meanings of terms used by the various participants.

#### Description

The front face of the Mega-Rule is shown in Fig. 1. The device consists, basically, of a set of ten parallel scales, all of the same overall length, having their end points co-aligned. Each scale represents a commonly-used guided-wave function. The functions, which will be defined individually below, are independent of the characteristic impedance of the transmission line or waveguide and of the mode of propagation, and therefore the scales which represent them apply to any type of guided-wave structure including uniconductor waveguide, coaxial or open-wire transmission line, etc., all of which are hence-forth referred to as "transmission line", or simply "line". Individual scale values, corresponding to conditions which may exist at any point along any transmission line, are mutually related by a sliding cursor. The functions which the individual scales portray, and their approved definitions, unaltered in meaning but restated by the writer as a set of simple ratios of two scalar quantities, are printed on the back side of the Mega-Rule as shown in Fig. 2. Also shown, adjacent to the definitions, are the mathematical relationships of the values on each of the ten scales. These are all referenced to values of the standing wave ratio (S) since this is a generally familiar and measurable quantity.

Additional formulas in Table I show values on each of the ten Mega-Rule scales referenced to the magnitudes of the incident (i) and reflected (r) traveling waves, and also to the magnitude of the voltage reflection coefficient  $(\rho)$ .

#### Operation

The operation of the Mega-Rule is extremely simple. The cursor is first aligned with a known value of any one of the soales where conditions along the transmission line may be known, including its input or output end. The corresponding values of any of the related functions are then read directly from the other scales. For example, if at any point along a line the standing wave ratio (Scale 3) is known to be 3.0, the cursor is set at this position and the corresponding values for the remaining functions, as shown in Table II are then observed. The effects of attenuation can therebe separately added.

#### Attenuation Scale

As officially defined, "attenuation" is the decrease with distance of a guided wave in the direction of propagation. It is thus a measure of the dissipative loss per unit length of transmission line in the forward traveling wave, or the loss only when the line is match-terminated, and consequently when no standing waves are present.

The attenuation is represented by the red scale across the bottom of the Mega-Rule. The scale values can be used to either add or subtract the effects of attenuation on any or all of the reflection functions which are expressed by the remaining scales printed in black. Attenuation effects are added to the function values when the

point of observation along a transmission line is moved in a direction which increases the line length-i.e., toward the generator-and vice versa. The cursor is simply moved across the proper number of attenuation units (decibels) in the direction indicated by the small arrows with their associated plus and minus signs at each end of this scale; plus indicating an increase in line length as when moving along the line from the load toward the generator.

The attenuation scale is not numbered, as are all the other scales, but is calibrated in 1 db. major (and 0.1 db., 0.2 db., or 0.5 db. minor) attenuation units, thus enabling this scale to have effectively a floating zero position in relation to the other scales. In any given problem its zero position is assumed to correspond to the initial

position of the cursor.

The effect of a specified amount of attenuation (e.g., 2.5 db.) on the function values obtained in the above example (Table II), due to adding lossy transmission line, is found by moving the cursor across that number of attenuation intervals in the plus direction of Scale 10, to obtain the new set of function values shown in the last column of Table II.

#### Transmission Loss

The "transmission loss" is the difference between the net power passing two points along artransmission line. It is thus a measure of the total dissipative loss in a line section under consideration, which is always more than the "attenuation" because of added dissipation associated with the backward traveling-wave energy. It is not represented directly as a scale on the Mega-Rule, but is obtainable from the other scales as described below.

#### Standing-Wave Loss Coefficient Scale

The "standing-wave loss coefficient" (Scale 5) provides one means for determining the transmission loss in a line when standing waves are present. This coefficient or "factor", as it is also

Here is a calculator for determining line losses and related quantities by very simple procedures The author, originator of the universally-used Smith Chart, has designed it as a supplement to his well-known Transmission-Line Calculator. However, you don't have to use it in conjunction with the Calculator; it can be used to its fullest extent quite independently.

Phillip H. Smith is an old-time amateur, having had the call IANB in the mid-Twenties. He is now an Antenna Consultant at the Bell Telephone Laboratories. QST is pleased to present the details of this newest device for simplifying transmissionline problems.

March 1969 25

TABLE I

Formulas for Mega-Rule in Scales Terms of (1) Amplitude of Traveling Waves, (2) Voltage Reflection Coefficient, and (3) Standing-Wave Ratio.

SCALE	FUNCTION	TRAVELING WAVES	REFLECTION COEFFICIENT	STANDING WAVES
(1)	VOLTAGE REFL. COEF.	<u>r</u> 1	ρ	<u>8 - 1</u> 8 + 1
(2)	POWER REFL. COEF.	$\left(\frac{\mathbf{r}}{\mathbf{i}}\right)^{\mathbf{z}}$	ρ²	$\left(\frac{\underline{8-1}}{\underline{8+1}}\right)^2$
(3)	RETURN LOSS, DB	10 $\log_{10} \left(\frac{1}{r}\right)^2$	-10 log <sub>10</sub> ρ²	$-10 \log_{10} \left(\frac{S-1}{S+1}\right)^2$
(4)	REFLECTION LOSS, DB	$10 \log_{10} \frac{1^2}{1^2 - r^2}$	-10 log <sub>10</sub> (1-ρ²)	-10 $\log_{10}\left[1-\left(\frac{S-1}{S+1}\right)^2\right]$
(5)	STDG. WAVE LOSS COEF.	$1 + \frac{[(1+r)/(1-r)]^2}{2[(1+r)/(1-r)]}$	$\frac{1 - \rho + \rho^2 - \rho^3}{1 - \rho - \rho^2 + \rho^3}$	$\frac{1+S^2}{2S}$
(6)	STDG. WAVE RATIO, DB	$20  \log_{10} \frac{1 + r}{1 - r}$	20 $\log_{10} \frac{1+\rho}{1-\rho}$	20 108 <sub>10</sub> S
(7)	MAX. OF STDG. WAVE	$\left(\frac{1+r}{1-r}\right)^{\frac{1}{2}}$	$\left(\frac{1+\rho}{1-\rho}\right)^{\frac{1}{2}}$	√§
(8)	MIN. OF STDG. WAVE	$\left(\frac{1-r}{1+r}\right)^{\frac{1}{2}}$	$\left(\frac{1-\rho}{1+\rho}\right)^{\frac{1}{2}}$	<u>1</u> √8
(9)	STANDING WAVE RATIO	$\frac{1+r}{1-r}$	1 + ν 1 - ρ	S
(10)	ATTENUATION, DB	-10 log <sub>10</sub> r/1	-10 log <sub>10</sub> ρ	-10 log <sub>10</sub> $\frac{8}{5} - \frac{1}{1}$

1 = incident wave amplitude
r = reflected wave amplitude
or = reflection coefficient
S = standing wave ratio
voltage
or
current

called, multiplies the incident power dissipated by the line attenuation in the region of the point of observation.

The increase in dissipative loss over attenuation is thus obtainable from this scale. Values obtained therefrom represent the average of the increased loss per unit length of line taken over  $\pm 0.5$  wavelength on either side of the point of observation. Thus cyclic variations in transmission loss within each half standing wavelength are effectively smoothed through the use of this scale.

#### Reflection Loss Scale

The "reflection loss" (Scale 4) is the ratio of the power incident upon a discontinuity (point of reflection such as a mismatched load) to the power reflected from the discontinuity. In itself it does not represent a measure of added dissipation or system loss. However, the reflected wave in traveling back to the generator will encounter attenuation and added dissipative losses will thus be produced. These added dissipative losses can be evaluated either from the "standing-wave loss coefficient" scale, as previously described, or as follows: The "reflection loss" scale is read at each of two positions of the cursor, i.e., the initial position of the Mega-

Rule cursor and the translated position as determined from the attenuation (Scale 10) for the section of transmission line under consideration, as described above. The added dissipative loss is then the difference of the reflection losses as observed at the two cursor positions. This incremented loss (in decibels) is added to the attenuation (also in decibels) to obtain the total dissipative loss (transmission loss).

The total system loss (insertion loss) is the arithmetic sum of the transmission loss and the

### TABLE II Example of Effects of Attenuation on Standing-

Wave Ratio and Related Reflection Functions.								
Scale	Function Designation	Value When s.w.r. = 3.0	Effects of $2.5 db$ . Atten.					
1	Voltage Refl. Coeff.	.50	.282					
2	Power Refl. Coeff.	.25	.08					
3	Return Loss, db.	6.00	12.00					
4	Reflection Loss, db.	1.25	.36					
5	Stdg. Wave Loss Coeff	. 1.67	1.17					
6	Stdg. Wave Ratio, db.	9.60	5.00					
7	Max. of Stdg. Wave	1.73	1.335					
8	Min. of Stdg. Wave	.58	.748					
9	Stdg. Wave Ratio	3.00	1.78					

( Z.	RATIO OF: (1)	REFLE	CTED	TO II	ICIDE	IT V	OLTAG	F -				_	_	_	_		_	(9-1)/(9+1)	8-
100 42			CTED									_	_			-	-	[(8-1)/(8+1)]2	) % ×
355	(3)	INCID	ENT TO	REF	LECT	ED P	OWER	IN	DB.	-	-		=		=			-20 logio [(S-1)/(S+1)]	} = 3
			ENT TO									_		_	=_	-	~	- 10 logio (1-[(S-I)/(S+I)]2)	EE
1 23			TCHE									LOS	8			-		(I+S2)/(2S)	1 = 2 =
000 8			AUM TO										-					20 tog10 S	1 222
000000000000000000000000000000000000000	(7)	MAXIN	AUM TO	MAI	CHED	-GUI	DE VO	LTA	GE O	R CL	RR	ENT	Ç					VS	
			UM TO													OW		1778	0.8
اؤق کا	SCALE RELATI																	-10 log to [(S-I)/(S+I)]	28

Fig. 2—Definitions and formulas for scales shown in Fig. 1. This is a reproduction of the back side of the Mega-Rule.

reflection loss at the input end of the line section. This latter loss can be entirely recovered only by a loss-free matching device (lossless transformer) between the input end of the line section and the generator terminals.

#### Other Scales

The captions associated with the remaining scales (1, 2, 3, 6, and 9) and their respective definitions on the back of the Mega-Rule are self-explanatory. These scales will be recognized as simply alternative and uniquely related ways for describing the magnitude of a standing wave. The type of measuring equipment used (reflectometer, standing wave indicating device, directional couplers, etc.) generally dictate which is the more convenient to use in a given application.

Scales 7 and 8 show the maximum and minimum values, respectively, of the current or voltage standing wave relative to the match-terminated value, for constant power dissipated by the load (or radiated by the antenna). From Scale 7 the maximum effective power which the line will have to withstand can be determined.

#### Examples of Use

Problem No. 1

A given length of transmission line connecting a radio transmitter to an antenna has a known (usually published) attenuation of 1.3 db. at a particular operating frequency. At the antenna end of the transmission line, at this frequency, the standing-wave ratio is observed to be 2.5 (8.0 db.). It is desired to determine the total system loss (insertion loss) contributed by the load mismatch (reflection loss) and the total dissipative losses (transmission loss) in the transmission line.

Enter the Mega-Rule by setting the cursor to 2.5 on the standing-wave ratio scale (No. 9), or 8.0 db. on the standing-wave ratio, db., scale (No. 6). Observe from Scale 4 that the reflection loss at the antenna (a nondissipative loss defined on the back of the Mega-Rule) is 0.88 db.

Next, slide the cursor across 1.3-decibel intervals in the positive direction on the attenuation scale, at the bottom. Now observe from Scale 4 that the reflection loss at the input end of the waveguide is 0.47 db. The increase in dissipative loss, due to a reflected wave in the waveguide, over the losses due only to the forward-traveling wave (attenuation) is obtainable from the MegaRule by subtracting the reflection loss at the input end (0.47 db.,) from the reflection loss at the load end, (0.88 db.) to yield 0.41 db.

The total dissipative loss (transmission loss) is, therefore, 1.3 db. plus 0.41 db. or 1.71 db.

The total system loss (insertion loss) incurred by the nondissipative load-mismatch at the input end of the waveguide (0.47 db.), plus the attenuation of the transmission line (1.3 db.), plus the increase in dissipative loss due to the reflected wave (0.41 db.), is thus 2.10 db. Of this total it is possible to recover only the reflection loss at the input end of the transmission line (0.47 db.), by conjugate-matching the transmitter impedance to the input impedance of the transmission line rather than to its characteristic impedance. Conjugate impedance matching is generally achieved when the transmitter output circuit is tuned to provide optimum loading for the final amplifier stage.

Problem No. 2

It is required to measure the attenuation at a given frequency in a section of coaxial cable 50 feet long. For this measurement the cable may be either open-circuited or short-circuited at the far end, at which point the power reflection coefficient is unity. (This corresponds to a standing-wave ratio of infinity.) The standing-wave ratio at the input end of this cable is observed to be 2.8 or 9.0 db.

Enter the Mega-Rule at the extreme right end, where the power reflection coefficient is unity. The attenuation which the cable would have if it were terminated in a matched load is now obtained by sliding the cursor from the initial setting to the position where the standing wave ratio is 2.8 on Scale 9, or 9.0 db. on Scale 6, and then reading the number of decibels on the attenuation scale (Scale 10) at the bottom traversed by the cursor. The result in this case is seen to be 3.25 db. attenuation for the 50-foot length, or 0.065 db. per foot.

Alternatively, the attenuation may be obtained from the Mega-Rule by reading the round-trip loss on the Return Loss, db., (Scale 3) and taking one-half of the 6.5 db. value read thereon, namely 3.25 db.

#### Use with Smith Charts

The voltage reflection coefficient scale (Scale 1) on the Mega-Rule is linear from zero at its left end to unity at its right end. Since individual values on all other scales are related by the cursor to individual values on Scale 1, any or all of these scales may be used to determine radial distance on a Smith Chart to the point where specific

(Continued on page 51)

### Beginner and Novice

# A Band-Spotter and W1AW Marker


BY LEWIS G. MCCOY,\* WIICP

-HEN a newcomer builds or buys his first receiver, one of the big problems he encounters is finding the amateur bands, or even tougher, finding a given frequency. This is not as bad a problem with a ham-bandsonly type receiver but the majority of newcomers start out with a low-priced, poorly calibrated general coverage receiver. In addition, while these types of receivers may have mechanical or electrical bandspread, the bandspread usually consists of setting the tuning dial of the general coverage section and then tuning the bandspread range with a separate tuning dial. It can be downright difficult to set the main dial to the correct place so that the bandspread portion is correctly covered. Nearly every ham has had this problem at one time or another in his ham career and even experienced old timers have been known to throw up their hands in frustration.

One may say the answer to the problem is to use a 100-kc. crystal calibrator, the type that gives a marker frequency every 100 kc. However, some two-dial receivers are calibrated so poorly that even with the marker signals you still don't know which segment of the radio spectrum you are tuned to. The answer to the problem is to have marker signals that are only in a particular, or the desired portion of the spectrum. That's what this article is about, a simple marker generator that will show you where a particular frequency is, such as W1AW, or the limits, or approximate limits of a particular amateur band.

\* Novice Editor

A troublesome problem that many beginners have is trying to find amateur bands on their receivers. Here is a simple-to-build unit that will take the pain and strain out of the problem.



This is the completed marker generator ready for use. The upper knob is  $S_1$  and  $S_2$  is mounted directly below  $S_1$ . The four crystals to the front are FT-243 type holders and they are mounted in octal sockets. The two crystals at the rear have 0.05-inch pins and they are mounted in a Compactron socket.

#### The Marker Generator

Fig. 1 is the circuit diagram of the unit. The circuit is simply a crystal oscillator using an FET transistor, Q1. A multi-contact switch is installed in the gate of the FET and the switch is used to switch various marker crystals into the circuit. The unit shown has provisions for six crystals, two markers for each of the 80-, 40-, and 15-meter Novice bands. Also, it is an easy matter to change crystals if other markers, such as the W1AW "finder," are desired. One point here: surplus type crystals can be used to keep the costs down1. Many types are available at rather low prices. For example, the type CR7/U can be purchased at 75 cents each or three for \$2.00. While these crystals may not be on the exact frequency desired they will be close enough to get you in the "ball park." More about this in a moment.

The circuit used in the unit is a Pierce type oscillator. Crystals ranging from 1500 kc. up to 15 Mc. all oscillated in the circuit.  $Q_1$  is a Motorola type HEP-802.

 $BT_1$ , a 9-volt battery of the variety used to power transistor radios is used in the oscillator. The current drain when in use is less than one milliampere so a battery should last almost as long as the normal shelf life. No special subchassis is required in the unit as the transistor and other components in the circuit are mounted on unused socket terminals.

<sup>&</sup>lt;sup>1</sup> JAN Crystals, 2400 Crystal Drive, Fort Myers, Florida 33901.

While the unit is primarily designed as a marker generator it can also be used as a code-practice oscillator. All that is needed for this purpose is to open the lead between the source on  $Q_1$  and ground and insert key leads in this lead. The oscillator can then be keyed and the signal monitored in the receiver. Still another use for the unit is as a signal generator. In many instances a ham would like to have available a reliable signal source to align a receiver or possibly tune up an antenna and this unit can be used for these purposes. However, the basic use is as a marker generator.

#### Construction Information

The generator is built in and on a Minibox, Bud CU-2115-A, that measures  $4\times2^3\!\!/4\times2$ -inches. Tube sockets are used for the crystal holders and these are mounted on top the box. Regular octal sockets are used for the FT-243 type crystal holders. One socket will accommodate two crystals. The FT-243 has a pin spacing of  $1\!\!/2$  inch and the pins are 0.093 inch in diameter. The CR7/U type crystal mentioned earlier has the same pin spacing but the pin diameters are smaller, 0.050 inch. A Compactron tube socket will take two of this type holder.

Actually, S<sub>1</sub> can be a 12-position switch and if the builder desires, a larger chassis could be used to mount more sockets and hold any number up to 12 crystals,

#### Crystals

When you start looking through the surplus crystal lists you may not see, or find, crystals on the desired frequency. You may have to

Fig. 1—Circuit diagram of the marker generator. All resistors are  $\frac{1}{2}$  watt; resistances are in ohms (K=1000). BT<sub>1</sub>—9-volt battery.

C<sub>1</sub>—10 pf. mica.

C2-220 pf. mica.

RFC<sub>1</sub>—Any value from 750  $\mu$ h. to 2.5 mh.

Q1—Motorola type HEP-802.

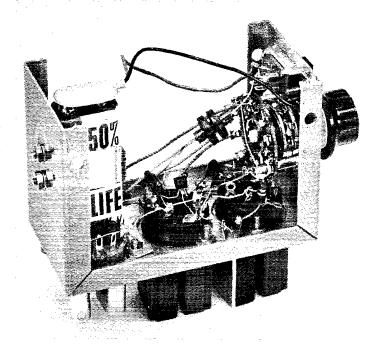
S<sub>1</sub>—Single-pole, 12-position switch (Mallory type 32112J or similar).

S<sub>2</sub>—S.p.s.t. slide switch.

settle for band markers that are not exactly on the band edges. For example, in the type CR7/U mentioned earlier, while there is no crystal listed at 7150 kc., there is one at 7144 and another at 7155 kc. Either of these should be close enough, along with the receiver dial calibration, to provide a solid indication of the band edge on 40 meters. As another example, let's assume we are looking for the markers of the Novice band on 15 meters, 21,100 to 21,250 kc. We'll want one crystal at the lower number and another at the high end.

In this case, we may be able to get a better buy on crystals by using harmonics of the marker signal. For example, a crystal at 4220 kc. has

This view shows the component arrangement inside the Minibox. The battery, BT1, is mounted in a battery holder on the back of box. The FET transistor is mounted on the unused terminals of the center octal socket.



a fifth harmonic, five times 4220 kc., at 21,100 kc. The harmonic signal from the oscillator is plenty strong enough to be heard in your receiver and such a crystal would be much cheaper than one at 21,100 kc. directly. By the same token, the fourth harmonic would require a crystal at 5275 kc. and a third harmonic from one at 7033 kc. The main point here is that you don't have to have crystals exactly at the desired frequency. Harmonics can be used, and even if the frequency isn't exact (to what the band edges are), you'll know what the marker is and be able to find and set the band accordingly.

#### WIAW

The Maxim Memorial station, W1AW conducts on the air code practice, twice daily. A complete schedule can be obtained, along with a list of other stations that transmit code practice, from A.R.R.L. Headquarters<sup>2</sup>. However, even knowing the times that the station transmits, it can be difficult to locate a c.w. station if your receiver is poorly calibrated. The W1AW code practice frequency is easy to remember. The frequency is 20 kc. inside the low end of the 80through 6-meter bands. On 80 meters, the frequency is 3520 kc., on 40, 7020 kc., on 20, 14,020 kc. and so forth. All you need do is pick out a crystal that will generate a signal or harmonic at the desired frequency and it will simplify the job of finding W1AW.

Keep in mind that the crystal doesn't have to be exactly on frequency. All that matters is being close enough to set your receiver dial accurately. During the fall, winter and spring, the following frequencies may be best in your area to copy W1AW. If you are within 500 miles of Connecticut, 3520 kc.; from 500- to 1500 miles away then 7020 kc. might be best. For any distances over 1500 miles, try 14,020 kc. These figures can vary a great deal depending on the time of day and time of year but they at least give you something to shoot for.

Also, along the same lines, unless you know what W1AW is sending it may be difficult to single the station out from other c.w. stations. Code practice starting times are 0030 and 0230 Greenwich Mean Time. Exactly at those times W1AW comes on the air and sends QST QST QST DE W1AW W1AW W1AW. This is repeated six times covering a period of 3 to 4 minutes. To recognize the signal, you can quickly learn what QST sounds like. Phonetically, QST is DahDahDiDah DiDiDit Dah. If you repeat that aloud to yourself a few times you'll learn to recognize the W1AW introduction very quickly. (Learning the rest of the alphabet and getting up speed will take a little longer!)

In using the marker generator, the unit can be placed anywhere near the receiver. If you find that you don't get enough pickup to hear the signal, and this may be the case in using a harmonic, a small antenna may be needed. The dotted line above  $RFC_1$  indicates an antenna. All that is needed is about six inches of wire connected to the junction of  $RFC_1$  and  $C_2$ . The wire should be run outside the cabinet. A small hole can be drilled in the top or back of the cabinet for the wire and the wire should be insulated where it goes through the cabinet.

If you are concerned that the marker signal will be radiated to a point where it will be picked up more than a few feet from your receiver, forget it. However, if you put a full-sized antenna on the unit it could be used as a transmitter, running about one milliwatt (!) input—anyone for DX?

# Strays


Here's a list of those certifying at the top of the ARRL code-proficiency ladder in 1968. Making the grade at 35 w.p.m. were:

manning the gre	ado at oop.i								
WA1ABW*	K3GJD*	W5IUW	W7HMA	WA9MQI*					
WA1DRS*	WA3IYS*	K5OCX*	K7RQI	WA9NWK					
W1EEN	W3PLK*	K5RIR*	K7RSD/WA5SZU*	WA9QDQ*					
WIWSE	WB4AJV/4*	W6EDI	W7VSE	WA9SYD*					
WB2AIJ*	W4DAT	W6FAX*	K8DGL*	W9TNN*					
WN2CIQ	W4DFV	W6GEN	W8IHD*	K9UIJ					
WA2IIT	W4DUQ*	WB6OVV*	K8JLF*	W9ZEN*					
W2NU	WB4IDO*	K6OZL*	W8LOF*	WøHI*					
WB2UHZ*	W4LBX	WB6PNY*	W8SQO*	KøKQK					
W2UPN	W4MVE*	WA6QAY*	WA8WWS*	WAØOVW*					
WA3BLE*	W4NG	W6QB	W9BLB	VE3BKP*					
W3CBF	WA4NMQ	W6WLV*	K9FZU*	VE3DXV/W6					
W3DHL	W4OJT*	K6YUW	WA9ITB*	VE3ERU					
K3EMA*	W4UHI	W7AAF/6*	K9IYC	VE3GTQ*					
W3GEB	WA4WJJ*	W7GVV*	W9JJL	DL1QT					
	KH6GHZ								
Dearborn, Michigan									

<sup>\*</sup> Endorsement Sticker

<sup>&</sup>lt;sup>2</sup> Please address your request to the Communications Dept. and enclose a self-addressed, stamped envelope.

# A Medium-Power Transmitting Converter for 144 MHz.



Top-chassis view of the 2-meter transmitting converter. The amplifier plate lines are in the left foreground. The oscillator section, mixer and driver are in a line along the far side of the chassis.

#### 2-Meter Version of 50-Mc. Model Previously Described

#### BY H. GORDON DOUGLAS.\* W8PMK

ONSIDERABLE similarity can be seen between this transmitting converter and the 6-meter model described earlier. The tube lineup is the same with the exception of the mixer stage, which in this instance is a 6GM6. Use of this tube instead of a 12BY7A was based on its lower output capacitance — a factor when designing tuned circuits for 144 MHz. The basic circuit is similar to one used by Hall, K1RPB, in the transmitting section of his transverter. The main difference is in the amplifier section. Hall used an 829B. The writer uses

\*Box 164, Luther, Michigan 49656.

Hall, "A 100-Watt 2-Meter Transmit-Receive Converter," OST, January 1966.

**\*\*\*\*\*\*\*\*\*\*\*\*\*\*\*\*\*\*** 

This is a follow-up article to one that described a 6-meter unit of similar characteristics. It is designed to be driven by a low-power 28-MHz. s.s.b./c.w. exciter and requires less than 5 watts 28-MHz. energy to develop its rated input power, approximately 100 watts. If conventional v.h.f. construction techniques are followed, the builder should have no difficulty in putting this equipment into s.s.b. or c.w. service on 144 MHz.

\*\*\*\*

push-pull 6146Bs, duplicating an amplifier described in  $QST.^2$  Operating voltages can be taken from the h.f. s.s.b. exciter, or a separate power supply can be used. A Heath HX-10 supplies the driving signal and operating voltages for the converter at this station.

#### Circuit Information

A 58-MHz. overtone crystal is used in the oscillator circuit at  $V_{1A}$ . The high crystal frequency minimizes the chance for spurious responses, which often result when higher orders of multiplication are used in the oscillator chain.  $V_{1B}$  operates as a doubler and supplies 116-MHz. injection to the mixer,  $V_2$ . The 28-MHz. driving signal is injected into the mixer cathode by means of tuned circuit  $L_4$ . Bandpass coupling is used between the output of the mixer and the input of the driver,  $V_3$ . This type of coupling helps reduce unwanted frequencies in the drive to  $V_3$ , and spurious responses in the output of the transmitter.

The driver stage is neutralized by means of  $C_3$ , a 1-inch length of hookup wire. This is soldered to Pin 2 of the tube socket, and the free end of the wire is placed near the coil lead connected to Pin 6 of  $V_3$ . The spacing is varied until the stage is stabilized. This may not be needed

<sup>&</sup>lt;sup>2</sup> DeMaw, "An All-Mode Amplifier for 2 Meters," QST, September 1966.

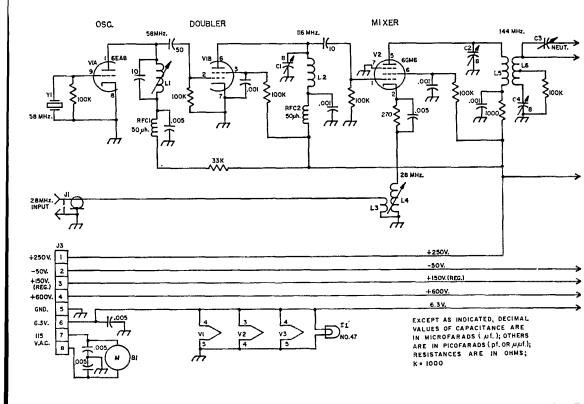


Fig. 1—Schematic of the W8PMK transmitting converter. Fixed-value capacitors are disk ceramic. FT = Feedthrough, BM = Button Mica. Resistors are 1/2-watt carbon unless otherwise noted.

 $B_1$ —Medium- or high-speed tube-cooling fan.

C<sub>1</sub>, C<sub>2</sub>, C<sub>4</sub>—8-pf. plastic tubular variable.

C<sub>3</sub>, C<sub>5</sub>, C<sub>7</sub>—Neutralizing capacitor (see text).
C<sub>5</sub>—10-pf, miniature variable (Johnson 160-104 suit-

cs—10-pr. milliature variable (Johnson 167-22 with two  $C_8$ —Butterfly-type variable (Johnson 167-22 with two

C<sub>8</sub>—Butterfly-type variable (Johnson 167-22 with two rotor and three stator plates removed from each section).




I<sub>1</sub>—Panel indicator, No. 47 lamp.

J<sub>1</sub>-Phono jack.

J<sub>2</sub>—BNC-type chassis-mount connector.

L<sub>I</sub>—8 turns No. 26 enam., close-wound on ¼-inch slugtuned form (Miller 4500-4 form suitable).

L2-4 turns No. 20, 3/2-inch diam., 3/4 inch long.



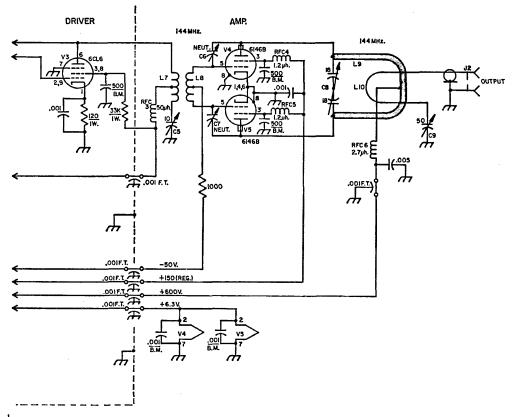
Bottom view—The oscillator, doubler, mixer and driver stages are below the copper partition which divides the chassis. The driver plate and amplifier grid coils are parallel to each other, just to the right of the amplifier tube sockets.

and should be used only if instability is observed in the driver. The driver operates Class A and gets its bias from a 120-ohm cathode resistor.

Bandpass coupling is used between the driver plate and the input of the amplifier.  $L_7$  and  $L_8$  are mounted parallel to one another,  $\frac{1}{8}$  inch apart. Detailed information on the amplifier circuit will not be given here since a full description is given in an earlier issue of QST. The screen voltage is reduced from that used in the 6-meter model. This was done to make it easier to derate the tubes at 144 MHz., as recommended by the manufacturer. Input should be reduced about 28 percent to assure their normal life span at this frequency.

#### Construction

The same chassis, panel, and cover dimensions as in the 6-meter version are used here. A copper partition separates the driver plate and grid



L<sub>3</sub>—2 turns insulated hookup wire over ground end of L<sub>4</sub>.
 L<sub>4</sub>—1.6-3.1-μh. variable inductor; 13 turns No. 26 enam. on <sup>3</sup>/<sub>8</sub>-inch iron-slug form.

L<sub>5</sub>—5 turns No. 20, 3/8-inch diam., 3/4 inch long.

L<sub>6</sub>—6 turns No. 20, insulated, ½-inch diam., ¾ inch long, center-tapped. Mount with C<sub>4</sub> end against B-plus end of L<sub>5</sub>.

L<sub>7</sub>—5 turns No. 14 enam., ¾-inch diam., 1¼ inches long, center-tapped.

L<sub>8</sub>—5 furns No. 14 insulated wire (or ½-inch wide copper

strip), 3/2-inch diam., 2 inches long, center-tapped. Adjust turn spacing for maximum grid drive.

L9-See footnote 2.

L<sub>10</sub>—See footnote 2.

RFC<sub>1</sub>-RFC<sub>3</sub>, incl.—50- $\mu$ h. r.f. choke (Millen 34300-50 suitable).

RFC<sub>4</sub>, RFC<sub>5</sub>—1.2- $\mu$ h. r.f. choke (Millen 34300-1.2 suitable).

RFC<sub>6</sub>—2.7- $\mu$ h. r.f. choke (Millen 34300-2.7 suitable). Y<sub>1</sub>—58-MHz. overtone crystal (International Crystal Co.).

circuits to aid stability of the driver and amplifier. Operating voltages for the driver plate circuit, and for the entire amplifier section, are decoupled by means of 0.001- $\mu$ f. feedthrough capacitors. The capacitors are mounted on the copper divider (see photo).

Unlike the 6-meter version, this unit uses copper lines for the amplifier plate circuit. The large-diameter tubing provides a higher tank-circuit Q, and efficiency. The rotor of  $C_8$  is not returned to ground. This practice aids amplifier balance and stability at 144 MHz.  $C_8$  is mounted on a Plexiglas plate. A piece of  $\frac{1}{2}$ -inch diameter insulating rod is used as a tuning shaft, to isolate the rotor from ground. Forced-air cooling helps prolong the life span of the tubes. A small fan is mounted near the tubes and can be seen in the photo. Heat-dissipating plate connectors offer additional help in this regard. Those used in this equipment were removed from dis-


carded 2C39 tubes and were rebored to fit the 6146B anode caps.

#### Testing and Use

Adjustment procedure given for the 6-meter model is used with this unit. Rough alignment of the tuned circuits can be done with the help of a grid-dip oscillator. Final touching up of the various stages can be carried out by observing the amplifier plate current and adjusting all of the tuned circuits (except the amplifier tank) for maximum input. This should be done with reduced drive from the 28-MHz. exciter so that plate current will not be excessive. Adjustment of the amplifier neutralization wires is the same as in the 6-meter model, though it should be noted that the wires are not cross-connected for conventional neutralization. The technique used here may be necessary when 6146-type

(Continued on page 51)

# Antennas for Travel Trailers and Campers



The author's 30-foot Airstream trailer with the 75-meter Airstream Loop in place. The "tuning" mast is the one carrying the flag.

#### BY PHILIP S. RAND.\* WIDBM

THE sport of camping, whether it be in a tent, a truck camper or a travel trailer, is growing by leaps and bounds, as evidenced by the increasing number of various types of trailers encountered on the nation's highways today. As a class, trailer owners include an above-average number of radio hams. In the United States, the ham population averages about one out of every 1000 people. A city of 50,000 usually has about 50 hams. My town of about 6000 has 6 hams. On the other hand, the New England Unit of the Wally Byam Caravan Club, an Airstream traveltrailer club, with a membership of some 500 traveltrailer owners, has over 15 hams as members. The International WBCC has about 225 hams for 22,000 trailers, or an average 10 times as great as normal.

Who knows why hams like to go camping in such numbers? Perhaps it's their Field-Day training; perhaps it is the next logical step after mobile operation, or perhaps they just cannot leave home without their rigs. At any rate, it is nice to have your own means of communication with the outside world when you are away from home in the Maine woods, at the Grand Canyon, or even down in Mexico.

One thing all hams know is that no matter how good a transmitter you may have, you cannot get out without an antenna; and the better the antenna is, the better you get out. The antenna is usually no problem for the home station. The sky is the limit, so to speak. A 65-foot crank-up tilt-over tower with a triband beam on top, and a couple of inverted Vs for 40 and 75 are not at all uncommon. But did you ever contemplate transporting such an antenna system to a state park, or some other camp ground, and setting it up while your XYL cooked supper? Obviously, the mobile operator is faced with vastly different

\* P.O. Box 28, Redding Ridge, Conn. 06876.


problems than those confronting the ham who stays at home, when it comes to antennas.

My trailering experience began in 1929, when I built my own 14-foot travel trailer, which was christened "Black Maria." Shortly thereafter, I got my ham license, and one of the first thoughts was toward a rig for the trailer. This was in the days when mobile operation was still a novelty, and the story of Black Maria was my first contribution to QST, in 1933. The rig used a pair of 33s in parallel operating from a B-battery pack.


Over the ensuing 35 years, many portable antenna designs have been tried, and much has been learned about their relative performance. The degree to which a trailer traveler is restricted in his choice of an antenna varies widely, of course, depending upon the facilities available at each stopping point. These are seldom known in advance, but to get the most out of his equipment, the trailer operator should be prepared to take maximum advantage of whatever facilities he may find on each occasion.

#### Dipole Antennas

Long ago, I found that a simple dipole for 40 or 75 would far outperform my mobile whip, even with the dipole only a few feet above ground. As I write this, sitting in the latest Black Maria a 30-foot Airstream job - up in Port Colburne, Ontario, I am listening to the 75-meter phone band. The dipole is only 8 feet above ground. This morning I checked into the Airstream Travel Trailer Net, which meets every Sunday on 3963 kHz. at 8 A.M. local time. I worked other trailer stations in Connecticut, New Jersey, Maryland, Pennsylvania, New York and Ohio. Several times I switched to the mobile whip and could not be heard through the QRM. Such a dipole can be prefabricated and, when rolled up, occupies very little storage space.




Insulated mounting at one end of the "Airstream Loop" 75-meter antenna. The "tuning" mast can be mounted directly in one of the other sockets. The tuning will vary with the spacing between masts as well as the length of the "tuning" mast. The insulated mounting can be transferred to one of the side sockets to obtain maximum spacing.






A check with a 20-watt fluorescent lamp by W1WKZ indicates the "hot" points on the Airstream Loop 75-meter antenna system.



A 25-foot base-loaded antenna mounted on brackets attached to the side of the trailer.


An elevated mounting for a mobile whip at a top rear corner of the trailer body. The bracket is fastened by pop rivets. This point may also be used, with the whip removed, for feeding wire dipoles.




A five-Band antenna system. A New-Tronics mobile antenna base section is fitted with a Waters Add-a-Band adapter. The short resonators for 10, 15, and 20 meters are Waters. The 80-meter resonator (top) is New-Tronics. A threaded stud has been added to the vacant side of the adapter to take a New-Tronics 40-meter resonator. The system is fed at the base with a single coax line.



A bumper-mounted socket for TV masting.



An 80-meter dipole made of two New-Tronics 75-meter mobile whip back to back. The 15-foot mast is bumper-mounted. A 1-to-1 balun is mounted on the center insulating panel, which is secured to the mast with U bolts. This antenna is quite narrow-band when operated on 75 meters, making it necessary to retune the antenna for excursions of more than 30 or 40 kHz.



Brackets for mounting TV masting on the side of the trailer. The upper bracket is fitted with a removable U-shaped yoke bolted to the bracket. The brackets are fastened to the trailer with pop rivets.

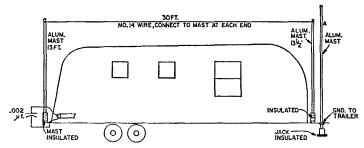


Fig. 1-75-meter "Airstream Loop"

When the length of the stay warrants it, and trees or other supports are available, the antenna will be even more effective when raised to a respectable height. I keep a bow and arrow on hand for shooting lines over taller trees. Incidentally, Hy-Gain makes a deluxe portable dipole consisting of two stainless-steel tapes in a double plastic housing. The tapes are calibrated in meters, and can be quickly reeled out to the proper length for use on any desired band. The unit is fitted with a coax connector, making installation very easy.

If only a single support is available, the dipole can be used in "inverted-V" fashion. A convenient way of putting up such an antenna is to use three or four 5-foot lengths of 1¼-inch aluminum TV masting as a center pole, mounting it on the front of the trailer. I have a mounting for such an arrangement clamped to the bumper, as shown in one of the photographs. The mast can be equipped with light nylon halyards for hoisting the center of the dipole. The ends of the dipole can be attached to whatever may be handy, but the higher, the better.

#### Loaded Antennas

Of course, there are many times when the surroundings, or the shortness of the stopover, make erection of a conventional dipole impractical. On these occasions, I have used one or another of several arrangements shown in the accompanying photographs and sketches. Where the antenna system is one that requires a ground for operation, I have found that a quarter-wave wire counterpoise connected to the trailer, and strung out a few feet above ground, is usually a much better "ground" than the trailer alone, even if the trailer is actually grounded to a driven rod. I carry two each of wires cut to lengths of 8, 16, 32 and 60 feet for use as counterpoise on the 10-, 20-, 40-, and 75-meter bands, respectively. One end of each wire is fitted with a large battery clip, while the other is terminated in an insulator. Trailer awning poles come in handy as counterpoise supports when nothing else is available.

#### "Airstream Loop" Antenna

Of particular interest is the 75-meter folded configuration shown in the sketch of Fig. 1, which I call the "Airstream Loop," although, strictly speaking, it does not function as a true loop. With the fittings that I have provided, this antenna can be put up in a few minutes, and its

performance seems to be about equal to that of a low dipole. It has the advantage that it is completely supported by the trailer, and requires no external supports. It is contained entirely within your own campsite. There are no wires strung out for you or your neighboring campers to trip over or be garroted by in the dark. A 30-foot length of wire is strung between, and connected to, two poles made of aluminum TV mast sections. A third mast (A), of approximately the same length as the others, and connected to the trailer, is an essential part of the system. This arrangement appears to work as a folded halfwave antenna, the 30-foot wire and the two poles connected to it forming one half of the antenna, while the other half is formed by the trailer body and mast (A). Probing with a fluorescent lamp shows that the end of the trailer opposite the feed point is "hot" while the feed-point end is "cold." The system can be tuned by adjustment of the length of pole A, and/or changing the spacing between A and the adjacent pole. The spacing can be changed by a selection of the pole mounting sockets shown in one of the photographs. In this manner, the resonant frequency can be changed by almost 150 kHz. For any adjustment, the transmitter can be tuned about 30 kHz. either side of the resonant point before the s.w.r. exceeds 3 to 1. Since the "hot" end of the trailer is the front end in my case, the tow car must be unhitched, and an insulating block used under the customary supporting jack.

In a similar arrangement for 40 meters, mast A is omitted, and a wire approximately 21 feet long is connected to the pole at the feed-point end. The open end of the wire is supported from the pole at the opposite end of the trailer by a length of nylon rope.

#### 40-Meter Monopole

Another 40-meter antenna that I have used with considerable success is a 34-foot length of 300-ohm ribbon line connected as a folded monopole, and strung up in the same manner as the antenna just described. One conductor of the ribbon is grounded to the trailer at the feed point, while the other conductor is connected to the center conductor of the coax line. The two ribbon conductors are connected together at the far end.

#### Matching

Standing-wave ratios up to 5 or 6 to 1 are hardly worth worrying about at 4 Mc. so far as

#### Table I

Hustler 75-meter mobile whip mounted vertically on top rear Same as above, with 60-foot counterpoise wire connected Two Hustler 75-meter mobile whips back to back as a hori-60-foot horizontal wire 8 feet high, using trailer as ground ... S9 + 10 db. Hustler 4BTV trap vertical with 75-meter resonator.....\$9 + 10 db. 120-foot dipole, 15 feet high at center.....S9 + 20 db."Airstream Loop" Antenna. S9 + 20 db. Home-station dipole 50 feet high.....S9 + 30 db.

additional power loss is concerned. However, an s.w.r. greater than 1 to 1 causes the line input impedance to vary, depending on the length of the line. The output circuits of many transmitters and transceivers are not designed to work into loads departing significantly from 50 ohms. With these units, it may not be possible to load the final stage, or components in the output stage not designed for the voltages that develop with higher-impedance loads may be damaged. Use a Monimatch, or other reflectometer, and adjust the antenna for minimum s.w.r. I carry along several mica capacitors ranging in value from 50 pf. to 0.002  $\mu$ f. with battery clips attached, which are used to shunt the line at the feed point. I start out with the lowest value, and double the capacitance in steps until I get an s.w.r. of 1 to 1 somewhere in the band, and then adjust the antenna length for resonance at the desired frequency.1

To get some idea of the relative performances, a series of checks was made at 3825 kHz. on several of the antennas described. A receiver with a horizontal antenna was set up at a distance of 8 miles from the trailer, and S-meter readings were taken with the results shown in the accompanying tabulation. All readings were made with identical input power to the transmitter, and with the antennas adjusted for an s.w.r. of 1 to 1.

1 This method is equivalent to the use of a stepdown L network. It can be used when the antenna feed-point impedance is lower than the line impedance. To obtain a match, the antenna length must be somewhat longer than a resonant length, so that the antenna shows inductive reactance at the feed point. (This reactance serves as a substitute for the reactance of the coil of a conventional L network.) For an accurate match, it is necessary to adjust the antenna length and the value of the capacitor until the appropriate transformation ratio is obtained. - Editor.

To sum it all up:

1) Carry a complete set of mobile whips for lunch stops, or other occasions where you just do not have the time or room for anything better.

2) If at all possible, use a 4-wave counterpoise clipped to the trailer when using a mobile

whip.

3) If you have the time or space, clip a 1/4-wave wire, instead of a whip, to your mobile antenna mount, and run it out to a bush or tree.

4) In addition to (3), clip a 1/4-wave counterpoise to the trailer, and run it in the opposite

direction.

5) If you are stopping for a short time, or for the night, rig up the 5-band mobile whip with five 14-wave counterpoises, one of appropriate length for each band.

6) If you want to concentrate on one band, put up the 16-foot mobile-whip dipole, if your

space is limited.

7) If you have plenty of room, put up a  $\frac{1}{2}$ -

wave dipole for your favorite band.

8) If you want to work all bands, and space for dipoles is limited, then put up your trap vertical with the 75-meter resonator tuned to your favorite frequency.

9) If you are going to spend a week in a particular camp ground, shoot some lines over a couple of high trees with a bow and arrow, and get your dipoles up in the air as high as possible.

10) The use of balloons and kites is good, but

depends completely on the wind.

11) Next best to a high dipole, put up the

"Airstream Loop" antenna for 75 meters.
12) If all else fails, bring your 2-kw. p.e.p. linear and your 21/2-kw. a.c. gas generator along. This will at least keep the other campers awake. Don't forget a low-pass filter for TVI!


#### Back Copies and Photographs

Back copies of QST referred to in QST issues are available when in print from our Circulation Department. Please send cash, money order or check - 75¢ for each copy - with your order; we cannot bill small orders nor can we ship c.o.d.

Full size (8 by 10) glossy prints of equipment described in QST by staff members (only) can be furnished at \$1.50 each. Please indicate the QST issue, page number, and other necessary identification when ordering, and include full remittance with your order -- we do not bill nor ship c.o.d.

Sorry, but no reprints of individual QST articles are available, nor are templates available unless specifically mentioned in the article.

# A 2-Meter Transmatch With S.W.R. Indicator



Front view of the 2-meter transmatch. In the foreground, from left to right, are R<sub>1</sub>, S<sub>1</sub> and C<sub>1</sub>. The large knob in the upper right corner controls C<sub>2</sub>.

This article tells how to build and use a 2-meter transmatch. By adding selectivity between the v.h.f. transmitter and the antenna, this tuner can reduce spurious radiation and prevent subsequent TVI. When used ahead of a v.h.f. receiver, it will help to reduce images. Furthermore, the 2-meter transmatch will enable the operator to obtain a 1:1 impedance match between the v.h.f. transmitter and either a low-impedance coaxial feed line or 200- to 600-ohm balanced feeders.

Most transmitters are designed to load properly when the power amplifier looks into a flat line. However, some antenna systems have a mismatch between their terminals and the feed line, thus preventing the transmitter (and receiver) from seeing a proper load. This transmatch can disguise the condition and enable the transmitter to develop its full rated power.

A high s.w.r. often has a marked effect on the tuning of the power amplifier stage, making it impossible to obtain smooth operation. This transmatch can prevent that condition.

Some antennas are quite sharp in terms of frequency response, thus limiting the practical operating range on 144 MHz. to one section of the band. Going above or below that range results in a high s.w.r. with a resultant reduction in transmitter performance. This tuner will permit wider frequency coverage, but with standing waves still existing on the line.


A built-in Monimatch-type s.w.r. indicator permits on-the-nose adjustment of the transmatch and will give full-scale forward-power readings with as little as 0.15 watt of transmitter output. The complete assembly will handle up to 300 watts of 144-MHz. r.f. When the transmatch is inserted in lines that are truly flat (1:1 8.W.r.), as much as 1000 watts peak can be used without difficulty.

#### Construction

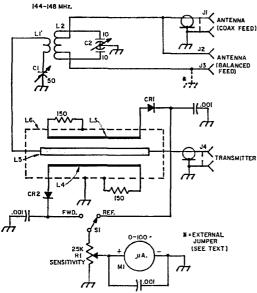
An LMB No. W-2C aluminum cabinet is used as a housing. It is 3% inches deep, 7 inches wide, and is 3% inches high. The s.w.r.-bridge element is a separate unit and is bolted to the inside of the chassis along the rear wall so that its input and output terminals (National TPB feed-through bushings) are near their related circuit points.

Referring to the photograph of the Monimatch and Figs. 1 and 2, form the outer channel,  $L_6$ , from a small sheet of flashing copper and install feedthrough bushings in both 14-inch holes. One-fourth inch from each end of the inner line,  $L_5$ , drill a  $\frac{1}{8}$ -inch hole through the line so that L<sub>5</sub> can be fitted over the two feedthrough bushings. Before soldering L<sub>5</sub> in place, mount it in two plastic blocks (Fig. 2), and fit the two pickup leads,  $L_3$  and  $L_4$ , in the  $\frac{1}{16}$ -inch slots in the blocks. Then solder  $L_5$  to the feedthrough bushings, making sure  $L_5$  is centered in  $L_6$ . Position  $L_3$  and  $L_4$   $\frac{1}{8}$  inch from the outer edge of  $L_5$  and equidistant from the ends of  $L_6$ . To secure  $L_3$ and L4, put a drop of Duco cement at each point where they pass through the plastic blocks. Referring to the Monimatch photo, attach the anode end of  $CR_1$  3% inch from one end of  $L_3$ , and attach the anode end of  $CR_2$   $\frac{3}{8}$  inch from the opposite end of  $L_4$ . Connect a 150-ohm resistor from the free end of each pickup lead to the outside of the channel. Install the Monimatch near the rear of the cabinet, using a twocontact terminal strip under each mounting screw, and bypass the free ends of  $CR_1$  and  $CR_2$ at the tie points with 0.001-µf. disk ceramic capacitors.

Complete the remainder of the assembly by referring to the photographs and Fig. 1.



A look inside the transmatch.  $R_1$  is on the right side of the meter, and  $S_1$  is on the meter's left side.  $C_2$  is above  $C_1$  in the upper left corner of the photo. Along the back of the unit, from left to right, are a ground jumper, binding posts  $J_3$  and  $J_2$ , and coaxial connectors  $J_1$  and  $J_4$ .



EXCEPT AS INDICATED, DECIMAL VALUES OF CAPACITANCE ARE IN MICROFARADS (μf.); OTHERS ARE IN PICOFARADS (pf. OR,μμf.); RESISTANCES ARE IN OHMS; K = 1000.

Fig. 1—Schematic of the 144-MHz, transmatch. Fixedvalue capacitors are disk ceramic, and fixed-value resistors are ½-watt composition.

 $C_1$ —50-pf. miniature variable (E. F. Johnson 167-3, or equivalent).

C<sub>2</sub>—Butterfly variable, 10 pf. per section (E. F. Johnson 167-21, or equivalent).

CR<sub>1</sub>, CR<sub>2</sub>—Germanium diode, 1N34A or similar.  $J_1$ ,  $J_4$ —Coax chassis connector, SO-239.

J<sub>2</sub>, J<sub>3</sub>—Insulated binding post (E. F. Johnson 111-101, or similar).

L<sub>1</sub>—2 turns No. 20 Formvar insulated magnet wire, 3/4-inch o.d. Insert inside L<sub>2</sub> at center.

L2—5 turns No. 12 tinned copper wire, ½-inch i.d., 1¼ inches long. Tap 1½ turns in from each end.

L<sub>3</sub>, L<sub>4</sub>—4-inch length of No. 16 bare wire. Space  $\frac{1}{8}$  inch from L<sub>5</sub>.

L<sub>5</sub>—4¾-inch length of ¼-inch diameter copper or brass rod, or tubing. Drill hole near each end to fit over feedthrough bushing (National TPB). See text.


L<sub>6</sub>—Flashing-copper outer channel. See Fig. 2.

 $M_1$ —0-100- $\mu$ a. d.c. meter.

R<sub>1</sub>-25,000-ohm linear-taper control.

S<sub>1</sub>—S.p.d.t. phenolic rotary, single section.

Bottom view of the s.w.r.bridge element.



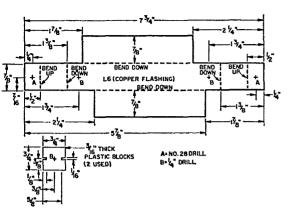


Fig. 2—Sketch of the copper-flashing channel,  $L_6$ , and the plastic blocks used to support  $L_3$  and  $L_4$  in the channel.

#### Operation

If the tuner is to be used between two coaxial lines, connect the antenna feeder to  $J_1$  (Fig. 1) and the external jumper (shown in dashed lines) to  $J_3$ . Connect the transmitter to  $J_4$  and place  $S_1$  in the FWD position.  $R_1$  should be set for minimum sensitivity (fully counterclockwise). Apply a small amount of power from the transmitter and adjust  $R_1$  for full-scale reading on  $M_1$ . Next switch  $S_1$  to the REF position and alternately adjust  $C_1$  and  $C_2$  for minimum reading on the meter. It should be possible to get a zero reading. Now retune the transmitter for maximum power output, using the normal tuning procedure. Readjust  $R_1$  for a full-scale reading on  $M_1$  with  $S_1$  in the FWD position. Repeat the foregoing until zero reflected power is noted.

If the tuner is to be used with a balanced antenna feeder, remove the jumper and attach the balanced line to  $J_2$  and  $J_3$ . Then use the same tuning procedure as for coaxial lines. — WICER

#### Phone Patching — Legitimately

(Continued from page 17)

balance network. Unusual circumstances, such as a change from positive to negative reactance with frequency, may require a more complicated network. Be careful to observe all technical limitations when testing.

If you are located close to the telephone central office you may find that hybrid balance changes somewhat from call to call. Or you may discover that there is one best setting for local calls and another for calls into other exchange areas. If you live some distance away from the office you may be able to use one setting of the balancing network for all calls. If this is the case you will want to consider leaving the switches and variable controls out of the assembly. With no need to adjust controls, you might be able to locate the hybrid more advantageously.

## Appendix Composite Filter Design

An excellent filter for use with the telephone voice coupler can be designed and built to meet the following general requirements: Frequencies below 3 kilohertz should pass without appreciable attenuation but losses above that frequency should rise rapidly; loss should be great at 4 kilohertz. Filter impedance should be 900 ohms and essentially constant across the voice band. A "composite" filter has been selected; such a filter includes a basic section to provide a nominal cutoff at 3.6 kilohertz, a resonant section at 4.0 kilohertz and two end sections for impedance compensation. See Fig. 7.

R: Nonreactive imped-  $f_c$ : Cutoff frequency, hertz

ance L: Henrys\*  $f_r$ : Resonant frequency,

C: Farads\* hz.

π: 3.14 m: A constant, set equal to
 (\*) Final values expressed in convenient units

Basic Section:

$$L = \frac{R}{\pi f_0} = \frac{900}{3.14(3600)} = 0.0796 = 79.6 \text{ mh.}$$

$$C = \frac{1}{\pi f_0 R} = \frac{1}{3.14(3600)900} = \frac{1}{1.02 \times 10^6} = 0.098 \,\mu\text{f.}$$

M-type Resonant Section:

$$m = \sqrt{1 - \left(\frac{f_0}{f_r}\right)^2} = \sqrt{1 - \left(\frac{3600}{4000}\right)^2} = \sqrt{0.19} = 0.435$$

$$\frac{mL}{2} = \frac{0.435 (79.6)}{2} = 17.3 \text{ mh.}$$

$$L\left(\frac{1 - m^2}{4m}\right) = 79.6 \left(\frac{1 - (0.435)^2}{4(0.435)}\right) = 79.6 \left(\frac{0.812}{1.74}\right) = 37.1 \text{ mh.}$$

$$mC = 0.435 \times 0.098 = 0.0427 \,\mu\text{f.}$$
End Sections:

Set m = 0.6 for constant impedance

$$\frac{mL}{2} = \frac{0.6 (79.6)}{2} = 23.9 \text{ mh.}$$

$$L\left(\frac{1-m^2}{4m}\right) = 79.6\left(\frac{1-(0.6)^2}{4(0.6)}\right) =$$

$$79.6\left(\frac{0.64}{2.4}\right) = 21.2 \text{ mh.}$$

$$mC = 0.6(0.098) = 0.059 \ \mu\text{f.}$$


#### IMPORTANT NOTICE Changes of Address

Important postal changes in handling second-class mail matter are now in effect. Please advise us direct of any change of address. Four weeks notice is required to effect change of address. When notifying please give old as well as new address and your zip code. Your promptness will help you, the postal service and us. Thanks.

## A Tiny Frequency Standard

# With **Big** Ideas

BY HENRY O. PATTISON, JR.,\* W7EFV/W2MYH



This miniature frequency standard gives 100-, 50-, 10-, and 5-kHz. markers throughout the h.f. spectrum, it operates from an internal 3-volt flashlight-cell battery.

A accurate frequency standard is one thing that every amateur station should have—and, unfortunately, far too few possess. Here is a good one that should tax neither the pocketbook nor the skill of any of us!

It is tiny . . . it can be built in just a few hours . . . and it's a fine way to learn something about the new IC's. But don't let its small size fool you. It is an accurate and stable frequency marker. And with our present-day new band edges no ham setup is complete without it. Furthermore, it is completely portable and can be used anywhere in mobile or fixed station use.

The circuit is simplicity itself. Using one HEP 580 dual 2-input gate, two resistors, one capacitor and a 100-kHz, crystal, we start with a stable and reliable basic oscillator. A small trimmer allows exact WWV adjustment.

All other stages use HEP 583 JK flip-flops strung together like building blocks to give the desired "divide-by" ratios. The diagrams show quite clearly where the division pick-off points are for each frequency.

The first flip-flop divides by two for 50-kHz. output. The next three flip-flops unite to make up a divide-by-5 output of 10 kHz. The final flip-flop again divides by two for the 5-kHz. output. Should it be desired, 25-kHz. output can be taken off at the point shown in Fig. 2.

\* Box 737 P, RD 2, Tucson, Arizona 85715.

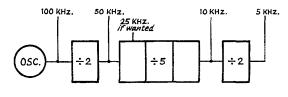


Fig. 1—Arrangement of the divider shown in block form.

From a construction point of view simplicity is the keynote. All of the IC's have eight-terminal bases. In the unit described here Motorola type 454 sockets were used, but this is by no means necessary. The IC terminals may be soldered directly into the circuit if desired.

The No. 8 terminal of each IC is wired to plus d.c. power and the No. 4 terminal goes to ground. As shown in the pictures, this lends itself to a simple layout, with a ground bus running down the center of the Vectorbord and a 3-volt bus in a "U" configuration around the outside edge.

Originally, a similar unit was made up with buffers and amplifiers, much as described by K9CPZ in July 1968 QST. Further experimentation, however, demonstrated that such additions were not necessary; the harmonic output of this unit is very strong through the 30-MHz. band, and in fact is usable through 144 MHz.

The current drain is 40 ma. at 3 volts. At this drain "C" cells will provide many hours of service.

The basic circuit is assembled on a  $2\frac{1}{2} \times 4\frac{1}{2}$ -inch piece of No. 95G175 Vectorbord, and the entire gadget—including switch, batteries and all—fits handily in a  $3 \times 4 \times 5$  Minibox. It could probably be made much smaller, if you want to get carried away by miniaturization.

As to operation, no adjustment is necessary—just plug the output into your receiver antenna jack, turn on the switch, set the crystal to WWV, then listen to the strong, accurate markers up and down your frequency dial.

One final thought for those who operate close to the band edges (3.999 for example): the addition of three more flip-flops in another divide-by-5 counter will give 1-kHz. markers. Puts a period to those endless arguments.

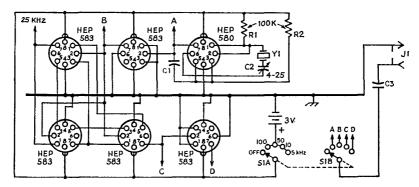


Fig. 2—Circuit of the frequency standard. Pin numbers shown for the integrated circuits correspond to bottom views

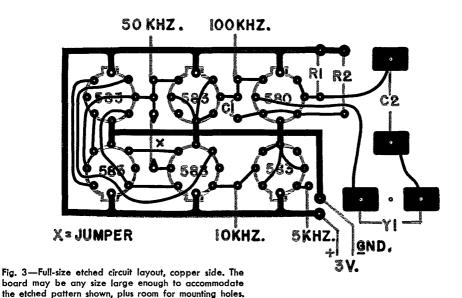
The Motorola HEP 580 is a dual 2-input gate; the HEP 583 is a JK flip-flop.

 $C_1$ ,  $C_3$ —0.1- $\mu$ f, disk ceramic, 10 volts.  $C_2$ —4.5-25-pf, ceramic trimmer (Centralab 822AZ).  $R_1$ ,  $R_2$ —100,000 ohms,  $\frac{1}{4}$ -watt composition.


S<sub>1</sub>—Rotary, 2 poles, 5 positions (Mallory 3226J).

J<sub>1</sub>—Phono jack.

Yı-100-kHz. crystal.



In this original model, Vectorbord was used for mounting the components; a later circuit uses the etched layout shown in Fig. 3. The two-cell battery holder is mounted on the box cover.





# Hints and Kinks





#### USING A LEFTOVER ROTATOR-TO-MAST FLANGE AS AN ANTENNA-TO-MAST BRACKET

THE leftover rotator-to-mast flange, CDR part TRA-2, which is not used if an AR-22 or TR-44 series rotator is bolted to a flat plate, as in an in-tower mounting, may be pressed into service as an antenna-to-mast bracket by securing the boom to the flat side of the flange and clamping the flange to the antenna mast. - Bob Wheaton, W5PKK

#### **EQUALLY SPACING PANEL CONTROLS**

To lay out a panel so that any number of controls may be equally spaced, let X equal the desired number of controls. Then, as shown in Fig. 1, place a ruler along the lower edge of the panel and slant the right-hand end of the ruler upward until the edge of the panel intersects X + 1 divisions on the ruler. Draw a line along the ruler and mark off the divisions. Using a T square, complete the job by drawing a line perpendicular to the bottom of the panel through each division. - Melvin Leibowitz, W3KET

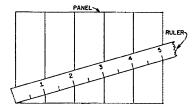


Fig. 1—Slanting a ruler on a panel makes it easy to equally space any number of controls.

#### CLEANING THE HEAD OF A SPRAY PAINT CAN

WHEN using a spray can of paint one has to clean the spray head between jobs so that paint won't harden in the head and block the passage. This cleaning is usually done by turning the can upside down and spraying until the nozzle is empty of paint or by removing the spray head and cleaning it by hand with paint or lacquer thinner and a fine wire. The first method is wasteful, and the latter is a messy job at best.

With the use of spray contact cleaner or circuit cooler one can neatly and economically clean the spray heads from spray paint cans. Simply remove the spray head from the cleaner or circuit cooler and substitute the head that is to be cleaned. A couple of squirts of cleaner through the head will clean it thoroughly. — Loyd L. Shoman, W9EYS/Ø

#### **ETCH-RESISTANT CIRCLES**

EVER have difficulty painting small, nearly perfect etch-resistant circles on copper-clad board? Use a paper punch to punch holes in masking tape and use the tape as a guide. -Paul Maurice.

#### AMPLIFYING LOW-LEVEL V.F.O. OUTPUT

Most solid-state v.f.o.'s deliver less than 10 volts peak across their low-impedance output terminals. More often than not the output voltage is only two or three volts.1.2 If the v.f.o. is to drive a vacuum-tube stage in a transmitter, considerably more voltage swing will be needed at the tube grid in order to obtain satisfactory output from the tube stage. If the driven stage does not consume appreciable power from the v.f.o., the typical circuits shown in Fig. 2 can be used between the low-impedance output of the v.f.o. and the normally high-impedance input of the tube stage. Both circuits shown have given good results when amplifying the 3-volt peak output of a test v.f.o. to a suitable level for driving the oscillator stages of several tube-type transmitters.

In Fig. 2A, the v.f.o. output signal is amplified by a 5-watt n-p-n transistor,  $Q_1$ , which operates Class A.  $L_1$  is a low-impedance winding on the cold end of  $L_2$ , and the combination of the two windings provides a step-up ratio between the transistor output and the vacuum-tube input. The Q of the output circuit,  $L_2C_1$ , is determined by the L/C ratio used. Low values of C will result in lower Q and greater bandwidth - useful for QSYing. Unfortunately, a low-C circuit will not discriminate well against harmonic currents, so a compromise should be sought. In Table I typical L and C values, which should be satis-

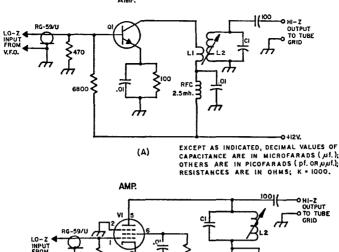
"A General-Purpose V.F.O.," QST, September, 1968. "Hanchett, "The Field-Effect Transistor as a Stable V.F.O. Element," QST, December, 1966.

#### Table I **Tuned Circuit Data**

 $L_1$  coils are closewound with No. 30 enameled wire at ground end of  $L_2$  coils (Miller).  $C_1$  capacitors are ceramic or mica.

Freq. in MHz.	l.i (turns)	L2 (uh.)	C <sub>1</sub> (pf.)	Miller No.
1.8 to 2.0	30	138-238	50	4410
3.0 to 4.0	22	74-124	30	4409
5.0 to 6.0	15	33-66	22	4408
6.6 to 7.5	15	33-66	22	4408
7.5 to 9.0	10	16-29	15	4407





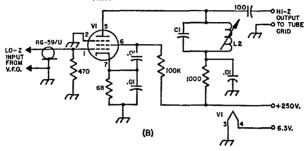


Fig. 2—Two circuits for increasing the output from a solid-state v.f.o. Resistors are  $\frac{1}{2}$ -watt composition. Capacitors are ceramic. C<sub>1</sub>—See Table I. Q<sub>1</sub>—2N2102. L<sub>1</sub>, L<sub>2</sub>—See Table I, V<sub>1</sub>—6BA6.

factory for most applications, are given for some of the popular v.f.o. tuning ranges.

In the circuit of Fig. 2B, a vacuum-tube Class-A amplifier,  $V_1$ , is used between the transistor v.f.o. and the input to a tube stage. The grid circuit of  $V_1$  uses a 470-ohm resistor to afford an impedance match to the v.f.o. output terminals and to load the v.f.o. output circuit to minimize interaction between the amplifier stage and the v.f.o. The signal is taken from the high-impedance end of  $L_2$  and is capacitively coupled to the grid circuit of the stage to be driven. Since the vacuum-tube amplifier does not produce harmonic currents of the magnitude that the circuit of Fig. 2A is capable of generating, it is not important in this instance to strive for a high-Q output tuned circuit for the purpose of harmonic reduction. The higher the Q, however, the greater will be the peak output voltage available from these two circuits.

In the v.f.o. amplifier circuits shown, it's OK to substitute other types of transistors and tubes provided they have electrical characteristics similar to the ones specified in the schema-atic caption. It is important that the amplifiers be well shielded and bypassed to prevent transmitter r.f. from affecting their performance. The coupling cable (RG-59/U) from the v.f.o. to either of these circuits should be as short as possible, and the v.f.o. amplifier should be located near the stage being driven and preferably on the same chassis.—WICER

#### EASY TRANSFORMER MOUNTING

THE cumbersome task of having to saw or file comparatively large rectangular holes for power transformers, chokes and the like can be dispensed with by the use of four spade bolts. As shown in Fig. 3, mount a spade bolt at each end of two of the four existing screws that sandwich together the transformer's laminations and metal cover. Feed the spade bolts through four small holes drilled through the chassis, and then secure the bolts with lock washers and nuts on the underside. Finally, drill a hole for the primary and secondary leads and, of course, fit it with a grommet. — John E. Maass, K7JKZ

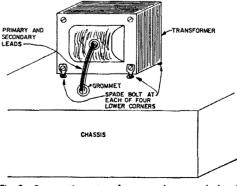


Fig. 3—By mounting a transformer as shown, much chassis work is eliminated.

## Receiver -Offset **Tuning** for the SB-101

BY AVNER BARZELY,\* 4X4LO/W2

LTHOUGH provisions for receiver offset tuning are not included in the SB-101, it's easy - to add this feature. This article describes a simple modification that permits the receiver frequency to be varied 1600 Hertz without changing the transmitter frequency. The modification, which uses parts available for less than five dollars, is based on a recent QST article.1

#### Circuit Description

Fig. 1 is a schematic of the conversion. During receiving periods,  $C_2$  couples the offset tuning capacitor,  $C_3$ , to the frequency determining circuit in the LMO. Tuning C3 through its range results in a ±800-Hertz change in the frequency at which the LMO is set. During transmitting periods, relay  $K_1$  is energized, switching  $C_4$  in the circuit and  $C_3$  out.  $C_4$  is permanently set at half capacitance so that the received frequency will be the same as the transmitted frequency when  $C_3$  is at midrange. To compensate for the added capacitance of  $C_3$  and  $C_4$  across the LMO tuned circuit, the trimmer capacitor,  $C_1$ , in the LMO is decreased in capacitance until the dial indication is correct. For normal transceive operation,  $S_1$  is opened, de-energizing  $K_1$  in transmit as well as in receive.

#### Construction

Referring to the photographs, remove the top cover of the LMO2 and form a small slot in the upper left corner of the plate so that a length of RG-174/U coax - you may have a scrap of this cable left over from the SB-101 construction -can be run through the hole. Then prepare  $C_2$  as shown in Fig. 2. Next connect the inner conductor of  $C_2$  to the live terminal of  $C_1$ . The point to which  $C_2$  should be tied is easy to identify because a 330,000-ohm resistor is connected between it and the tube. Since there is limited space for approaching  $C_1$ , first connect B of  $C_2$  to the inner conductor of the coax that goes to  $K_1$ . Then apply a small amount of solder to wire A of  $C_2$  and form a small hook from the lead. With the hooked end of  $C_2$ , catch the bare wire running

\*34 Hillside Ave., Apt. 4-J, New York, N. Y. 10040. 1 Phillips, "Receiver Offset Tuning for the KWM-2," QST, March, 1967.

<sup>2</sup> Opening the LMO voids the Heath warranty on the

unit. -Editor.

out of  $C_1$ . Solder wire A to  $C_1$  while slightly pulling the coax, and close the cover of the LMO. Trim the cable leaving the box to three inches. making sure there is no slack coax inside the LMO.

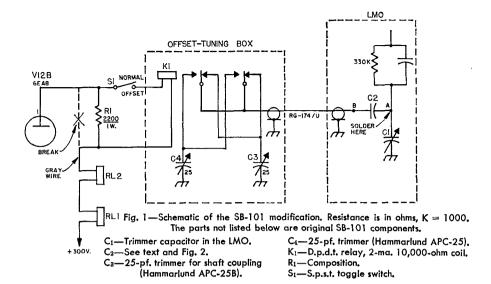
A  $1\frac{1}{2} \times 2 \times 2\frac{1}{2}$ -inch aluminum box is used for mounting relay  $K_1$  and trimmers  $C_3$  and  $C_4$ . Before installing the parts, attach the box to the left side of the LMO as shown in the photographs. Use two brackets, one between the box and the LMO and another between the box and the left side of the chassis. Then locate a point on the left side of the LMO dial escutcheon corresponding to the location of the ZERO SET knob on the right side, and drill a 14-inch hole through the escutcheon and the front panel. This job can be made easier by drilling a smaller hole first. After the dial and panel have been drilled, slide a 14-inch shaft through the hole until it touches the front side of the aluminum box. Position the shaft parallel to the FINAL tuning shaft, and mark the point where the center of the shaft touches the box.

Remove the box from the transceiver and drill a hole for the shaft of  $C_3$  at the spot marked. Then, referring to the photographs, drill mounting holes for this variable as well as for  $C_4$  and  $K_1$ . After installing the two trimmers and the relay, reattach the box to the LMO and connect C3 with a coupling to the 14-inch shaft. If there isn't sufficient space for the dial pointer stud to travel without being stopped by the shaft, raise the dial pointer assembly about 1/16 inch by inserting washers between the top cover of the LMO and the dial mounting bracket. In case the shaft stops the dial pointer arm on its way to the left just before the circular dial reaches zero, reduce the diameter of the shaft where the arm and the shaft come in contact. This can be done easily by rotating the shaft with a hand drill while pressing a round file on the shaft at the appropriate point.

As shown in the photographs, place  $S_1$  on the front panel between the priver preselector and FINAL controls. Before drilling the hole for the switch, be sure  $S_1$  will clear the plate on which



Front view of the modified SB-101. The toggle switch at the left is S<sub>1</sub>, and the small knob on the left side of the dial escutcheon is the receiver offset tuning control. At the top center of the photo is the box used for mounting the offset tuning components.



the VOX DELAY control is mounted. While drilling be extremely careful to prevent metal pieces from falling on the circuit board. A few pieces of paper and masking tape will do the job. If it is necessary to enlarge the hole with a file, place masking tape on the front panel around the hole so that the panel will be protected against scratches in the event that the file slips.

Connect the free end of the coax as shown in Fig. 1. Then wire the relay contacts to  $C_3$  and

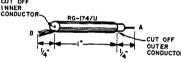


Fig. 2—Gimmick capacitor, C<sub>2</sub>, made from the remainder of the RG-174/U coax supplied with the SB-101 kit.

 $C_4$ . Disconnect the gray wire from pin 1 of  $V_{12}$  (foil side of Bandpass Circuit Board), and insert a 2200-ohm resistor,  $R_1$ , in series with this wire and pin 1. Connect one side of  $S_1$  to this same pin, and connect the other side of  $S_1$  to one of the coil terminals of  $K_1$ . Connect the remaining coil terminal to the junction of  $R_1$  and the gray wire.

#### Alignment


Assuming that you are familiar with the position of the hairline when the receiver was calibrated, you should now find that the calibration signal appears about 20 kHz. lower than before (the dial indicates it as 20 kHz. higher). This is the result of adding  $C_2$ ,  $C_3$  and  $C_4$  to the frequency determining circuit in the LMO.

Place the hairline at the point where calibration zero beat usually occurred, and set zero of the circular dial under the hairline. With the transceiver warmed up and  $C_3$  at half capacitance, position the function switch at CAL and decrease the capacitance of  $C_1$  (on the back of the LMO) until the LMO is zero beat with the calibrator.

 $C_1$  should not need to be turned more than about one-eighth of a turn. If you are not sure where calibration zero beat occurred before the modification, disconnect  $C_2$  and calibrate the transceiver as suggested in the Heath instruction manual. Then proceed as above. Finally set  $C_4$  at half capacitance.

#### Operation

The stability and linearity of the LMO are not at all affected by the modification, and the warm up time is the same as before. The 1600-Hz. offset tuning range is sufficient for c.w. and ideal for s.s.b. round tables. Increasing the range to more than  $\pm 1$  kHz. by increasing the capacitance at  $C_2$  is a disadvantage: the size of the offset tuning knob is limited, and it is not wise to congest the most used range of this control to a few degrees of dial rotation.



Top view of the SB-101. A small bracket secures the offset tuning box to the left side of the LMO, and a larger bracket is used between the left side of the chassis and the left side of the box, K<sub>1</sub> is on the rear wall of the box, and C<sub>8</sub> and C<sub>4</sub> are on the front side.

47



#### DIRECT CONVERSION AGAIN

Technical Editor, QST:

I have built the direct-conversion receiver described in November QST, and my friends and I are amazed at the high order of performance that such a simple set delivers. It is all the authors said it would be.

My receiver was built for 40-meter c.w., and Fig. 1 shows a simple modification that increases the selectivity markedly. No other changes were made.

The original filter should be left in the circuit. It might be argued that additional filtering might be applied at the input of the audio amplifier for increased selectivity, and I did try that method. The method shown here worked better from the standpoint of less hum pickup and better amplifier stability, and I think produced better selectivity. — Melvin Leihowitz, W3KET, 1401 Philadelphia Pike, Wilmington, Delaware 19809.

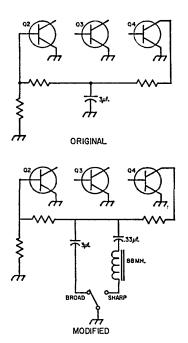


Fig. 1—Modification to increase audio selectivity in the direct-conversion receiver circuit on page 16 of November 1968 QST. Original circuit components and wiring not shown above are not changed.

#### **NEON-BULB TESTER**

Technical Editor, QST:

Pictures of Square-D switches with the words "Switch to Safety" will never correct the damage that could be done if some misfortunate were to build the "115-Volt Three-Wire Tester" (page 43, January QST) without reading the text and parts list. The schematic shows a neon indicator bulb connected directly across the 115-volt house wiring without a series current limiting resistor. I assume that the Industrial Devices indicators specified include the resistor, but your schematic should then indicate a resistor, with dotted lines around the bulb and resistor to show that it is a unit.

The heat that would be generated within a neon bulb connected directly to 115-volt a.c. mains could cause it to explode rather violently if the bulb should short internally. The fuse or circuit breaker in the mains would never have a chance to prevent this explosion. I have seen this demonstrated. Neon bulbs are dangerous without current limiting.— J. D. Weaver, W6IPC/W7AAF, 360 E. Grantline Road, Tracy, California 95376.

<sup>1</sup> They do, as do also other neon pilot-light assemblies ordinarily available. Neon bulbs with screw bases also contain the necessary limiting resistors, but those with other types of bases—or wire leads—do not. Check before using; if a resistor is required, 47K to 56K is satisfactory for 115-volt circuits.—Editor.

#### C.W. MONITOR

Technical Editor, QST:

The R.F. Actuated C.W. Monitor in November QST was well worth the time spent in construction. For those who may have experienced some disappointment, the following suggestions may be helpful. Actuating the multivibrator with the battery, one may select an audio pitch to suit his taste simply by changing the value of one of the bridging capacitors. In my case, a 0.04- $\mu$ f. was substituted for the 0.01- $\mu$ f. between the collector of  $Q_1$  and the base of  $Q_2$ .

A more demanding alteration was found necessary because the transistors were too r.f.-conscious to tolerate a short length of antenna feed inside the box. Erratic operation occurred with the exciter running only about 40 watts, and no amount of shielding, bypassing or patience seemed to tame it. Remote pickup and rectification of r.f. from the antenna coax solved this problem. Ultimately, the pickup was placed inside the exciter cabinet. Only the rectified d.c. was brought to the monitor box, but the voltage-control potentiometer was still convenient. The resistors selected provide adequate coverage of voltage by the potentiometer. The schematic is shown in Fig. 2.

Lastly, a 0.1- $\mu$ f. capacitor was connected from the tip of  $J_3$  to the chassis to "cool" stray r.f. picked up by the phone cord.

Now for the unexpected bonus: The writer is a member of the Lions Club and the Eyebank Network, and assistance to those who have impaired vision is a prime interest. McCoy's little box will perform as a very useful tuning "eye" for hams thus handicapped. In the tuning of an exciter/transmitter, as resonance is approached, the output increases. As this output increases, the voltage pickup to the multivibrator is increased. An increase in this voltage causes a change in audio pitch which may be interpreted by the sightless as a tuning null. It really works! Many hams may wish to spend a few pleasant hours building one of these magic boxes for a less fortunate friend. — Robert V. Austin, WSER, 305 Wilton St., Ann Arbor, Michigan 48103.

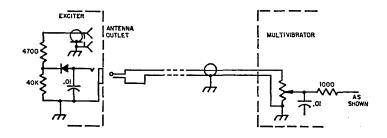


Fig. 2-R.F. pickup arrangement for actuating the c.w. monitor.

#### MORE ON THE "BUGLESS BUG"

Technical Editor, QST:

Memory dot and dash circuits and integrated circuit techniques seem to have taken keyer technology another step toward the ultimate. However, in September, 1963, QST, a keyer circuit by Boelke, which uses discrete components and no memories, is worthy of note. The circuit has very low power drain, only one control (speed), and an electronically fixed ratio. Unfortunately, some of the units built have been plagued by self-generated errors. There have been several suggestions on possible solutions, 2, 3 but in my experience with two units none of these suggestions have worked. Even though this may mean that each unit may have to be debugged individually, a description of my solutions may help others who have had the same problems.

First, my unit would generate only dashes for both key states. This problem was traced to the 0.01- $\mu$ f, capacitor from the emitter of  $Q_5$  to ground.

<sup>1</sup> Boelke, "The Bugless Bug," QST, September, 1963. <sup>2</sup> Hedgecock, "Bugless Bug' Modifications," QST, Jan-

<sup>3</sup> Patriarche, "More on the 'Bugless Bug'," QST, Sepember, 1965.

This capacitor had to be removed, because its low reactance grounded the emitter of  $Q_5$  for a.c. and prevented  $Q_5$  from acting like an open switch in its dot mode.

Second, the keyer would occasionally send a dot before the beginning of a string of dashes. To solve this problem, the resistor between the emitter and base of  $Q_1$  was adjusted to the lowest value which permitted error-free sending. In my case this changed the value of the resistor to 1000 ohms. Adjusting this resistor compensates for different base saturation voltages in transistors of the same type. The circuit can now control the turn-on time of  $Q_1$  as described by the author.

Additionally, I am including a schematic of a circuit, Fig. 3, to convert the "Bugless Bug" to transistor keying. With transistor keying the adjustment of a tricky relay is eliminated and it also provides a constant weight at all speeds. The weight is heavier for dots with transistor keying, and I think this is an advantage. As shown, the relay can be switched back in, so that code oscillators and other high-current devices can be keyed. — David Wojcinski, WA9FDQ, 8556 Hohman Avc., Munster, Indiana 46381.

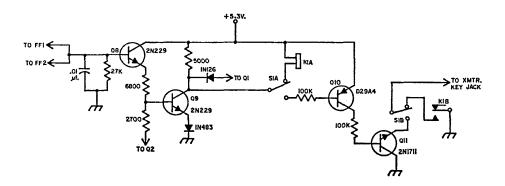


Fig. 3—Modification of the "Bugless Bug" for transistor grid-block keying of transmitter. Resistances are in ohms; resistors are  $\frac{1}{2}$ -watt.  $Q_8$ ,  $Q_9$  and associated components are as in original circuit, as is also  $K_1$ . Added components are  $Q_{10}$ ,  $Q_{11}$ ,  $S_1$  (double-pole double-throw toggle) and the two 100K half-watt resistors.  $Q_{10}$  is a G.E. type. Circuit as shown is satisfactory for transmitters in which the

open-circuit voltage across the key does not exceed 15 volts. For other voltages, required ratings for  $Q_{10}$  and  $Q_{11}$  are:

Q<sub>10</sub>, V<sub>BC</sub>—1.25 (5.4 +V<sub>Key</sub>) volts.

Q10, VCE-1.25 (5.4 +Q11VBC) volts.

Q11, VBC-1.5 VKey.

Q<sub>11</sub>, VCE—1.5 VKey volts.

## A Triband One-Loop Cubical Quad Element

BY HANS F. RUCKERT.\* VK2AOU

-ith the present sun-spot cycle near its peak, regular DX communication is again possible on twenty, fifteen, and ten meters. The cubical quad has in recent years joined the list of antennas which are very popular with DX enthusiasts. However, the installation problems involved in erecting such a monster spider web have limited the popularity of the quad to some extent. A mini-quad would in many cases be the answer, especially if threeband resonance could be obtained with a singlewire loop element.

The advantages of a rotatable hearn antenna are well known to all DXers. A problem arises in many situations just how a reasonable compromise between antenna performance and cost. size, and weight can be obtained. Because I like to live in peace with my XYL, the neighbors, and the local council, my antenna must not be considered dangerous or an eyesore as far as appearance is concerned. In addition my antenna must not hang over the fence of our 50-  $\times$  150foot block, half of which is already occupied by buildings. With these limitations firmly implanted in my mind, I added such factors as cost and difficulty of erecting and supporting a full-size 20-meter Yagi or cubical quad. After weighing all the facts, I felt that my only way out was to construct an economy-style, reducedsize antenna.

A single-loop cubical-quad triband element is shown in Fig. 1. Such a cubical quad has only one-fourth the weight and wind resistance of a full-sized three-element cubical quad of the same mechanical strength. The mechanical and installation difficulties are many times smaller; the cost of mast and rotor are also considerably reduced. Yes, the antenna is a compromise and the gain is less than that of a three-element quad, but this antenna still puts my signal in good DX company. This quad, because of its smaller physical size, will be tolerated in many more locations than its big brother. If desired, this quad could be used as an indoor antenna strung between two opposite room walls.

Rather than going to a complicated switching arrangement to change bands, I decided to apply what I shall call the "triband-antenna principle" to this antenna. The theory behind this principle evolves around the same general ideas outlined by Pichitino in QST1 several years ago. Antennas constructed along these guidelines do not operate harmonically and have only the desired resonances. The quad that I have built is shortened only at the lowest operating frequency. It is full size at the middle operating frequency and much longer at the highest operating frequency. In addition, no heavy blocking tuned circuits are used near the element

With  $C_1$  giving 20-meter resonance depends mainly on the total element length and  $L_1$ . Fifteen-meter resonance is controlled principally by  $C_1$  and  $L_2$ . Ten-meter resonance is determined by  $C_2$  and  $L_2$ . Once the antenna is constructed, it may be fine-tuned on each band by varying the constants that control the resonant frequencies. After my quad was tuned up, I found the s.w.r. on

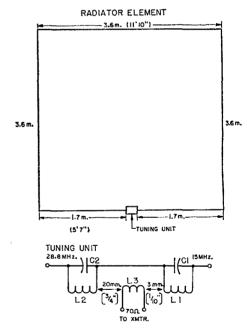


Fig. 1—Single-loop triband cubical-quad element. Metric dimensions are shown; approximate English-unit dimensions are given in parenthesis. Frequencies shown for  $C_1 L_1$  and  $C_2 L_2$  are those to which these circuits are tuned when disconnected from the loop.

C<sub>1</sub>—55 pf. C2-49 pf.

 $L_1$ —7 turns, No. 12, 37-mm. (1½-inch) diameter, space wound to 16 mm. (5/8-inch) length.

-4 turns, No. 12, 37-mm. ( $1\frac{1}{2}$ -inch) diameter, space wound to 18 mm. (11/16-inch) length.

 $L_3$ —4 turns, No. 12, 37-mm. (1½-inch) diameter, space wound to 9-mm. (3/8-inch) length.

<sup>\*25</sup> Berrille Road, Beverly Hills, New South Wales, 2209, Australia.

<sup>&</sup>quot;A New Principle in Two-Band Rotary-<sup>1</sup> Pichitino, Beam Design," QST, October, 1948.

each band to be very satisfactory. On twenty meters, the antenna resonated at 14.15 MHz. with a resulting s.w.r. of approximately 1:1. With a fifteen-meter resonance at 21.3 MHz., an s.w.r. of 1.3:1 was measured. On ten meters, 28.6 MHz. was selected as the resonant frequency. The resulting s.w.r. at resonance on this band was 1.5:1. The phase relationship of the fields in  $L_1$  and  $L_2$  varies from band-to-band so that too much direct coupling between these coils should be avoided.

Although I used copper wire to make the loop element, you may desire to use aluminum tubing. The actual constructional details are left to the builder. The materials used and the methods of supporting the antenna are limited only by your imagination. The techniques employed may be as simple or as sophisticated as you may desire. DJ2UT used short pieces of coaxial cable as capacitors and placed them inside the tubing which he used for the element. The coils and inner capacitor ends were sealed and molded in resin. Fifteen- and ten-meter resonances are obtained by shifting copper rings over the ends of  $L_1$  and L2. This can be done without affecting the sealed coils in any way.

I have concluded this antenna to be rather efficient based on my observations that the tuning network does not become warm and a low s.w.r. has been measured across each of the three bands. This writer wishes to thank OM Sommer DJ2UT and his co-workers for the very considerable amount of work carried out, and the many practical ideas which have made successful antennas with the triband principle possible.

Q5T--

#### The "Mega Rule"

(Continued from page 27)

scale function values apply. The left end of all Mega-Rule scales corresponds to the center point of a Smith Chart; the right end corresponds to any point around its periphery.

If the radius of the Smith Chart is not the same as the length of the Mega-Rule, all corresponding intermediate positions on the chart and Mega-Rule can, of course, be determined by simple proportionality, or graphically by the use of proportional dividers.

#### Construction

The Mega-Rule scales were machine engraved for the original printing plate. They were subsequently printed in black ink, with red line sparators, on a thick white strip of polyvinyl plastic, over which is laminated a thin layer of clear vinyl plastic for protection and durability. The cursor is cast polystyrene, and the overall length is seven inches.1

#### C.W. Filter For the Collins 75S-1

(Continued from vage 19)

c.w. or s.s.b. mode. This also will help demonstrate more accurately the QRM-eliminating capabilities of the c.w. filter when switching from one filter to the other. I accomplished this equalization of insertion loss by simply detuning T<sub>1</sub> until with the calibrator signal peaked in the c.w. mode no change in the S meter reading was caused by switching to the u.s.b. mode. This adjustment is not necessary if you feel that the extra i.f. gain with the input to the c.w. filter peaked is worth keeping.

If the r.f. gain control on the 75S-1 is left wide open, you might be disappointed in the filter's performance. Keep the r.f. gain control turned down enough so that the S meter does not kick with the signal you are copying. Only then will

you realize the filter's full selectivity.

I have never copied c.w. with a Collins narrowband filter. Because of the superior shape factors of mechanical filters, no doubt they are superior to mine. However, if you successfully duplicate my filter, I think you will agree that it is quite adequate, even when the band is crowded with signals during a contest!

#### Transmitting Converter For 144 MHz.

(Continued from page 33)

tubes are used at frequencies above approximately 70 MHz., their normal self-neutralizing frequency. The same is true of the driver stage.

Because of the derating factor mentioned earlier, the plate current of this amplifier should be limited to 150 ma. or less at dip. Tight coupling to the load is necessary during s.s.b. operation to assure a quality signal. The dip in plate current should be quite shallow, 10 ma. or so, at resonance. The loading capacitor,  $C_9$ , should be adjusted to provide the foregoing condition. No more than two or three watts of 28-MHz. drive should be needed to develop the specified input power to the amplifier.

On-the-air reports with this equipment have been excellent. The signal is clean, and no TVI has been noted during more than a year of

nightly use.

With the operating voltages specified here, other types of 6146 tubes - 6146, 6146A, etc. -- can be used in place of the 6146Bs shown in Fig. 1. Provisions should be made for cutting off  $V_3$ ,  $V_4$ , and  $V_5$  during receive. This can be done by opening their screen-supply leads with a set of relay contacts. Other methods, such as fixed bias cutoff, can also be used. We'll leave that part of the project up to the constructor.

The Post Office Department promises faster mail service with the new Zip codes. Use yours when you write League Headquarters. Use ours, too. It's 06111.

March 1969 51

<sup>1</sup> The Mega-Rule is available commercially from Analog Instrument Company, Box 808, New Providence, New Jersey 07974. \$3.75 postpaid, with instructions.

# Strays





A winter "fun" project, requiring only simple hand tools and readily available hardware (once the CR tubes were "acquired") resulted in a pair of rather aesthetically pleasing and functional living-room lamps for the White house (W1CW/YYM's, that is).


The CR tube was first de-vacuumed by drilling through the high-voltage connection with a  $\frac{1}{16}$ -inch drill.\* (which was then enlarged to  $\frac{1}{4}$  inch). The CR tube's exhausting ip was exposed by drilling a  $\frac{1}{8}$ " hole in the socket base above the glass tip—then breaking the tip off. A high speed drill was run through the  $\frac{1}{8}$ " hole and down through the gun of the tube (increasing the drill size in gradual steps to  $\frac{1}{4}$  inch). This allowed the a.c.-lamp cord to be brought down through the inside of the tube and out the high-voltage connector.

The somewhat unique coloration used by Tektronix for the inside coating of the CR tubes, alternate black and brown stripes, added considerable eye appeal to the finished product. A turned base of polished walnut, crafted by W1ANA, added the final touch.

\*Observe safety precautions.




During 1968 WHTN Channel 13 presented a half-hour "special" in color on amateur radio, produced by the Tri-State Amateur Radio Association of Huntington, W. Va. Some of those participating in this public relations effort on behalf of amateur radio are shown in the accompanying photos. Above at the left is Kay Anderson, W8DUV, who talked about the activities of the YLRL. At the right above are Howard Osborn, WA8RQB, manager of the W. Va. Fone Net, who is describing the National Traffic System, and Dean Sturm, K8CYW, who was the interviewer on the show. Opposite at the left are Howard Osborn, WA8RQB; Dean Sturm, K8CYW; Carl Johnson, WA8HSZ; and Percy Hysell, W8SQO; discussing some of the fine points of amateur operating. You'll be able to see some of these people in person at the 1969 ARRL Roanoke Division Convention in Huntington on the weekend of October 12th.






### Knight-Kit T-175 Linear Amplifier



Most commercial amateur-band linear amplifiers that have been manufactured in the past few years are high-power units that require considerable driving power. As a result, those owners of converted CB rigs and low-power 6-meter transmitters who wished to increase the output level of their gear have either had to build their own amplifiers or scrap their equipment and go to higher-power exciters. The recent introduction by Knight-Kit of their T-175 linear amplifier offers one solution to this problem.

The T-175 is capable of operating on 10 or 6 meters, and its drive requirements are only 1 to 4 watts on a.m., 1 to 7 watts on c.w., and 1 to 15 watts p.e.p. on s.s.b. A 50-ohm, 5-watt swamping resistor is included with the kit so that the amplifier can be used with exciters whose minimum output levels exceed the amplifier's maximum drive ratings. Maximum input ratings of the amplifier are 120 watts on a.m., 150 watts on c.w., and 300 watts p.e.p. on s.s.b.

The heart of the amplifier consists of two triode-connected 6JE6A beam pentodes wired in parallel and operated in Class B grounded grid. A 7-µh. r.f. choke in the cathode line of the tubes serves as an untuned input circuit for the



Top view of the T-175. The two amplifier tubes are mounted partially below the top of the chassis and at an angle, permitting the same type low-silhouette cabinet to be employed as is used with the Knight-Kit TR-108 and TR-106. Heat dissipating plate caps and a fan help to cool the tubes.

exciter. Driving power reaches the amplifier tubes via an r.f.-actuated relay. As shown in Fig. 1, a sample of the r.f. drive is rectified by  $CR_1$ , and the resulting d.c. that is developed across  $R_5$  is used to bias  $V_1$  into conduction. This activates  $K_1$ , permitting the exciter output to arrive at  $RFC_1$ . If the driving power is less than about a watt, insufficient voltage is developed across  $R_5$  to turn on  $V_1$ . Under these conditions, and also when the OPERATE/STANDBY switch is in the STANDBY position, the input signal is fed directly by the relay to the output connector. This arrangement allows the operator to run his exciter barefoot without disconnecting it from the amplifier; he only needs to put the T-175 in the STANDBY OF OFF condition.

There aren't any parasitic suppressors in the plate leads of the amplifier tubes as is the usual practice; however, apparently none are needed in this case. A check of the T-175 in the ARRL lab didn't reveal any v.h.f. oscillations.

The output circuit of the amplifier is a pi network designed to work into 50- to 70-ohm loads with a three-to-one or less s.w.r. Two plate coils are provided, one for 6 meters and one for 10 meters. In order to change bands it is necessary to unsolder the unwanted coil and solder in the desired one. Although this procedure is inconvenient, it avoids the circuit losses that can result from mechanical switching.

A single transformer is used in the self-contained power supply. Its 6.3-volt winding powers the tube filaments, the pilot lamps for two meters, and a half-wave voltage doubler. Depending upon the setting of a front-panel control, the half-wave doubler supplies -10 to -15 volts of bias to the control grids of the 6JE6As. A full-wave voltage doubler, in conjunction with a high-voltage winding, furnishes about 780 volts for the plates of the amplifier tubes, and about 385 volts for the plate of the relay amplifier. Two silicon diodes are used in each voltage doubler.

A 2-ampere fuse in one side of the transformer primary protects the T-175 from overload. In case there is a breakdown of the coupling capacitor that ties the amplifier tubes to the pi network, an r.f. choke across the loading capacitor prevents B-plus from appearing on the feed line and the antenna. The choke shunts B-plus to ground and blows the fuse if such a short occurs.

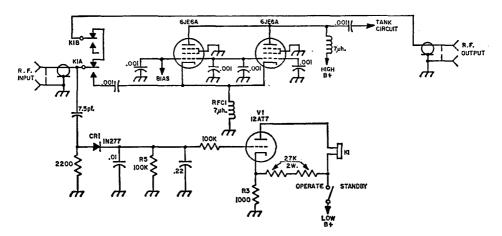



Fig. 1—Partial schematic of the T-175, showing details of the r.f.-actuated relay circuit. Part numbers are the manufacturer's and are used for text reference. Capacitance is in µf. unless specified otherwise. Resistance is in ohms, K = 1000.

Resistors are ½-watt composition unless indicated otherwise.

To make the T-175 easy to adjust, two meters are included on the front panel. A 0-250-ma. d.c. meter in the high-voltage line continuously monitors amplifier plate current, and depending on the setting of a front-panel switch, a separate 0-20-ma. d.c. meter monitors either grid current or relative output power.

Thermal radiators are employed on the plate caps of the 6JE6As to reduce the temperature of the tubes and, in addition, a fan is used to provide forced air cooling. Apparently, as a result of both of these measures, the manufacturer is able to rate each tube 10 watts above its normal 30-watt plate dissipation rating. Usually for long tube life, tubes with a combined plate dissipation rating of 60 watts shouldn't be run at more than 90 watts input in a.m. linear service (the plate efficiency of this mode of operation is only 33 percent). However, in the case of the T-175, the amplifier manufacturer states that it's OK to operate the tubes at a maximum input of 120 watts (80 watts plate dissipation, 40 watts output).



Underside view of the amplifier. As can be seen, plenty of room was available for an easy wiring job.

The fan only runs when the amplifier is being driven, and it is turned off and on by the previously-mentioned relay. A neon lamp wired in parallel with the fan indicates when the amplifier is in operation.

Because  $K_1$  (Fig. 1) isn't able to keep up with c.w. speeds greater than 12 w.p.m., it's necessary to keep the relay energized during each transmitting period when such speeds are used. This can be accomplished by substituting a 270-ohm resistor (not included) for  $R_3$  and using the OPERATE/STANDBY switch to go from transmit to receive

It was easy to assemble the T-175. The wiring instructions are clear and, as the photographs show, the unit is neatly laid out and uncluttered. In color, shape and overall size, the T-175 resembles the Knight-Kit TR-106, the 6-meter exciter the manufacturer apparently designed the amplifier to be used with. Included on the front panel of the amplifier are the two previously-mentioned meters, the OPERATE/STANDBY switch, a GRID MA/REL POWER switch, the GRID BIAS control, a POWER/OFF switch, a LOAD control, a PLATE-tuning control, and the neonbulb transmit indicator. Along the back of the unit are an SO-239 OUTPUT connector, an SO-239 INPUT connector, and a fuse holder.

The operator's manual on the T-175 suggests that a low-pass filter be used at the output of the linear if TVI is a problem. However, it's doubtful if such a measure will be too effective, since the back of the amplifier is wide open. Also, because of a heavy coat of paint, the top cover of the linear is not a very effective shield. The only metal-to-metal contact between the cover and the rest of the cabinet occurs at four mounting screws.

The amplifier was tested in the ARRL laboratory, and with one exception — the plate-current meter indicated only about 60 percent of the

<sup>&</sup>quot;The Knight-Kit TR-106 Transceiver," QST October 1966.

actual plate current being drawn — it performed satisfactorily. A CB rig that had been converted to 10 meters was connected to the amplifier, and 30 watts of output was indicated on a Bird wattmeter for 3 watts of drive. Similar results were obtained on 6 meters. In both cases the input power was about 90 watts. By following the T-175 instruction manual — adjusting the PLATE and LOAD controls for maximum relative output power and then increasing the loading for a 10 percent drop in the meter reading — it was possible to get fairly good linearity without the aid of an oscilloscope. — W1YDS.

#### Knight-Kit T-175 Linear Amplifier

Height: 5½ inches. Width: 13½ inches. Depth: 11 inches. Weight: 20 pounds.

Power Requirements: 110-130 volts, 60-Hz. a.c., 220 watts maximum, 45 watts standby.


Price Class: \$100.

Manufacturer: Allied Radio, 100 North Western Ave., Chicago, Illinois 60680.


# James Research Oscillator/Monitor

A VERY handy accessory for the ham shack is the James Research oscillator/monitor shown in the photographs. The accessory can be used as a code-practice oscillator, c.w. monitor, or r.f. detector. It will indicate if certain components are good or bad, it will tell whether an unknown transistor is an n-p-n or p-n-p type, and it will point out the anode and cathode ends of an unmarked diode.

As shown in Fig. 1, two diodes and four p-n-p transistors are employed in the five-stage circuit of the oscillator/monitor. Diodes  $CR_1$  and  $CR_2$  make up a detector for the 100-kHz. to 1000-MHz. range. When the output of the detector reaches a sufficient level, it forward-biases into conduction  $Q_1$ , the first of three d.c. coupled amplifiers. This action turns on a second amplifier,  $Q_2$ , which in turn forward-biases a third,  $Q_3$ .  $Q_3$  acts as an emitter resistor for the final stage, audio oscillator  $Q_4$ . When  $Q_3$  conducts



Underside view of the oscillator/monitor.



heavily, the voltage drop between its collector and emitter is low enough to permit  $Q_4$  to operate. The tone can be heard on a built-in speaker, and its pitch can be varied by a front-panel control,  $R_1$ .

Next to the tone control on the front panel of the unit are two tip jacks, one red and one black. The red jack is furnished so that a small antenna (8-inch length of wire) can be connected to it for r.f. pickup. If the antenna is close enough to the signal source, as little as 10 milliwatts of r.f. is sufficient to activate the oscillator. For power levels under 100 milliwatts, in place of an antenna a 0.001-\mu f. capacitor can be used between the r.f. source and the red jack. The black jack is provided so that it and the red jack can be bridged with a zero to high resistance (100,000 ohms or so) to key the oscillator.

Power for the unit is supplied by a self-contained 1½-volt penlight cell. Because it has no on/off switch, there is a constant current drain of about 50 to 80 microamperes. This increases to many milliamperes (10 to 30 or more) when the oscillator is running.

To use it as a code-practice oscillator, it is only necessary to connect a key across the red and black tip jacks. For diode testing, connect the diode across the jacks and listen for a tone; then reverse the connection and listen again. If, regardless of which way the diode is connected, no turn is heard or one is heard all the time, the diode is defective. If a tone is heard when the

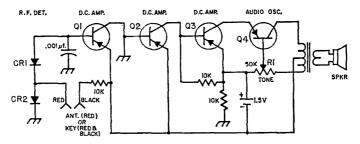


Fig. 1 — Schematic of the oscillator/monitor. Resistance is in ohms, K = 1000.

Component designators are for text reference.

diode is connected one way but not the other, the diode is OK. With a good diode the tone will be heard only if the cathode is connected to the black jack, and the anode is connected to the red jack. The same general procedure can be used to determine whether an unmarked transistor is an n-p-n or a p-n-p type. A tone will be heard when the black jack is connected to N material, and the red jack to P material. If a transistor is good, when these connections are reversed there will be either no tone or a higher-pitched tone. When the oscillator/monitor is used as a component checker, a shorted or leaky capacitor will cause a tone, and a good or open capacitor will result in none.

For r.f. detection or c.w. monitoring, just plug a short pickup wire (about 8 inches) in the red jack. When the lead is put in an r.f. field of sufficient intensity, a tone will be heard. Adjustments for maximum power output can be made by varying the spacing between the unit and the tuned circuit until the oscillator/monitor is just triggered on by the r.f. source. Then if the power output of the source is increased, the

#### James Research Oscillator/Monitor

Height: 33% inches. Width: 2½ inches. Depth: 1% inches.

Weight: 7 ounces (including battery).

Power Supply: Self-contained 1½-volt.

penlight cell.

Price Class: \$13.

Manufacturer: James Research Company, 11 Schermerhorn St., Brooklyn, New York 11201.

pitch of the tone will decrease.

The oscillator/monitor is built in a sturdy 16 gauge aluminum cabinet that uses an attractive white and black color scheme. A magnet on the back of the unit permits it to be mounted on any steel surface. Included with the device are two tip plugs, a penlight cell, and a four-page instruction pamphlet. — WIYDS

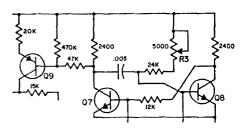
# Strays

#### Feedback

The call of Sidney Usdan, listed in "Silent Keys" for January 1969, should be K4DNK, not K4DNX.

10X 04 CR2

In the article "Transistorized A.G.C. and Squelch Circuits," January QST,  $Q_2$  in Fig. 1 and  $Q_5$ ,  $Q_6$ ,  $Q_8$  in Fig. 4 were mislabeled n-p-n. All four are p-n-p types, agreeing with the circuit diagrams.



The accompanying diagrams show changes that should be made in the Schmitt trigger and one-shot multivibrator circuits that were part of Fig. 2 in the article "Synchronous Weak Signal Detection with Real Time Averaging," December 1968 QST. Substitute these for the equivalent parts of the circuit shown on page 32 of that issue.

# Results, 8th World-Wide RTTY Sweepstakes



are the happy tidings received from CARTG Contest Chairman VE3GK. "Fifteen- and twenty-meter operation was excellent; and with the sustained activity on the part of the European hams, the result was continuous pileups on both bands." Some 140 logs were submitted, with about 450 to 500 stations participating. Once again, PY2CQ amassed the worldwide high score and is the winner of the CARTG Trophy. Congratulations to our neighbors to the north on another FB competition!

#### SCORES

Тор	
PY2CQ1,412,184	WA8BOT544,575
ON4CK1,083,420	W2RUI525,140
I1KG965,300	EL2N <b>5</b> 15,360
W5QCH572,550	VK3KF448,800
DJ6ZBA555,395	W9HHX435,600

Other Scores	W6AEE98,946 CE3EX97,584
YV5AVW424,145	W8CQ93,240
DL4RY384,224	WA6GYQ87,360
DL1TV309,800	W3ILZ86,400
WB2AHF305,900	DL1VR79,530
VE3RTT*288,100	UA4KED79,080
WA6WGL260,280	ZL2AFE/377,860
WA4GTA255,450	DJ8GJ76,200
W9EWC244,320	PAØGKO75,260
W7TZL229,155	K8KAG70,250
WB6JSY225,585	W6TX70,040
K7MNZ221,535	OA4HR64,846
K6EV210,970	PJ2M159,520
I1KFL208,775	WA4TWB58,995
G6JF207,200	DL9VD58,600
LU7EBB206,640	VE5LG52,920
I1KBT205,868	VE5DR51,300
UQ2AB198,900	W8CAT51,000
VK3DM192,924	OZ4EDR50,324
<b>W</b> 8FWG181,970	WB2JBH48,300
K5OLU171,020	HB9AKA16,736
W1BZT170,445	LX2FB45,980
VE2UN166,650	VE3FBP43,120
W4EGY154,770	W6MTJ 41,344
WB6RXM151,065	DL5PQ40,500
WIGKJ146,240	PJ2CR
W4YG133,912	OE6WF37,584
I1AHN132,480	WA2YVK36,860 K9BJM36,788
W3ISE130,020 HP9B124,780	W3KN
W7KS120,120	WA6TLA35,120
K8MAM114,660	K8YJO34,304
ZL2ALW 113,024	OA4BR32,640
W6JOX107,065	DJ8BT31,120
KL7FLR107,030	K8QLO30,485
K50IM/Ø99,480	11CLC28,680

*	Not	eligible	for	award.
---	-----	----------	-----	--------

KH6AUX28,413	I1AFF
K5ARH27,180	VE3EBR/2
W8VON/826,368	~ WA8NGJ,5535
WB6QFE25,680	VE7CZ5472
HC1MF24.480	W1AW 5424
W7BDU21,400	K2RYI
WA2CUB21,320	K4GJW4431
VE7BHH20,160	HB9ACQ4392
W9CAA19.686	VE3FWX4008
WB2FPT19,008 WA8NWN18,432	SM7CFR3870
WA8NWN18,432	ON5WG3660
SM5CLW18,320	W9MAI3600
HA5FE17,568	W20ER2240
G31YG17,010	VE3RH2112
K2PTH16,864	DJ2YE1474
F3PI16,800	WAØBJG1416
K6HGF16,588	VE4FG1392
K9UYU16,060	VE1AK1356
F9RC14,510	OZ6OB1280
K2YEQ13,818	SM5BRQ888
FI1LCL	W4ULY790
OM1MP	VE6MM570
■W5APM	W2VAQ440
WØHAH8480	W7CBY408
KH6GLV 8211	KP4JM 268
W2FAN7812	VO1EE82
W9TKR7420	W6DFR48
W4LLL7056	VE7AMJ32
W6FFY7056	VE3FHQ2
Sog	nhor

#### Soapbox

"An extremely well-organised and enjoyable contest. The enforced rest periods are welcomed by us farmers and do permit us to undertake the milking duties quietly instead of going around the cows like a scalded cat as in the past. Conditions generally seemed favorable." - G6JF. "Your contest was a very good introduction to what RTTY operating is. I just got on RTTY a week before the contest."

— WA9MQI. . . . "By all reports this was the best so far and a feather in your cap."— VE4FG. . . . "How about an award for single-band operating next year? Was disappointed in lack of activity on 80 and 40."—W20ER.... Propagation conditions were generally better than in past years in the South Pacific area. Too long CQs." - VK3KF. . . "This was a real 'sooper-dooper' of a contest. Didn't know there were that many RTTY stations." — VE5LG.
... "This was a terrific contest, but unfortunately I was forced out for repairs. Propagation conditions were excellent in KP4-land and I copied more than a score of new countries."—KP4JM...."Your rules for the contest were very good. It was terrific to notice how bands were dead for some days after the contest." — ON4CK. . . . "It was the greatest contest yet. Would like to see small awards or certificates or even just recognition to the top score in each of the call areas of the U.S.A. and Canada, I will be in there next year no matter what,"—K7MNZ...."Not what enjoyment!"— VESFBP.... "Hope this contest becomes an annual CARTG affair."— W\$QCH.

SWITCH TO SAFETY!





#### CONDUCTED BY GEORGE HART,\* WINJM

#### Technicians as ECs


 $T^{ ext{HE}}$  wheels of decision move slowly, especially where the matter is controversial and opinions change. A couple of years ago, most officials and appointees seemed against the idea of making Technician Class licensees eligible for the important leadership appointment of emergency coordinator, and two polls verified this. More recently, the attitude on the matter seems to have changed as (1) General Class licensees to fill the spots became more difficult to find and (2) local AREC activity gravitated more and more to the v.h.f.'s, involving more Techs and many both eager and willing to take the lead. Many of them actually have done so, in fact if not in name. A more recent poll reflects an increasing change of opinion on the part of field leadership.

Consequently, effective Mar. 1 SCMs may appoint Technician Class licensees as ARRL emergency coordinators if in their judgment the

individual can handle the job.

We expect this will tend in the direction of making AREC even more of a v.h.f. proposition than it now is, but we hope it will not have the effect of estranging other class licensees from the AREC program or of eliminating the use of lower-frequency bands for AREC purposes where a medium- or long-range requirement is indicated. Generally speaking, the higher grade licensee is still to be preferred for appointment, other things being equal.

\*Communications Manager, ARRL.



Harry Roylance, W7RZY, is SEC and Assistant SCM of Montana

#### Phone Patches

These two words have been so long banned from the pages of QST that we are almost afraid to use them. But at last phone patches are "legal" and may be used if you pay the phone company for use of an "interface," whereas before they were "illegal" but cost nothing. If you use them as before, the telephone company may refuse you service.

While phone patches should not be used to circumvent telephone toll lines as a general rule, they can be a most valuable public service tool if used properly. Most commonly, they are used to patch servicemen overseas to their families at home, but there is relatively little of this carried on in the amateur bands because amateur radio is not permitted in most combat areas where the demand for such service is greatest; and where it is permitted there is an international ban against third-party com-

munication by amateur radio.

Its principal potential lies in the field of emergency communication. A mobile stuck somewhere can be patched into a service garage and explain his circumstances first hand instead of by relay. A mobile coming across an accident on the highway can talk directly to police headquarters, or the hospital. Field communications can be conducted by a c.d. director from his desk, if preferred, rather than necessitating his being present at a manned operating position. If one station does not reach the desired point he can phone patch through a different one, only provided the necessary "interface" (how we love that word!) exists at the various stations he can command from his desk.

This is not to imply the feasibility of taking the operation of an emergency station away from the operator, it is only to extend the ability of an administrator or supervisor, be he RACES radio officer or AREC EC or higher authority, to make direct contact with the people in the field under his direction so that relay of such is minimized and the responsibility for what he says lies directly with him rather than a relaying operator who may misunderstand: whom someone at the other end may misunderstand; or who may be unfamiliar with terminology not in his field and foul it up. It is axiomatic that the more relays the greater the chance for error. Emergency phone patching can eliminate much of it. Can we work some of this into our emergency preparedness activity?

#### New Heading

Just in case you didn't notice it, this column has a new heading and a slightly different format. Actually, there is little if any change in content. The column will continue to discuss all the on-the-air public service aspects of amateur radio, as it always has, without any de-emphasis on ARRL organizational sponsorship. The new heading and format are simply recognition of this fact and, we hope, will

encourage those amateurs operating in the public service other than in AREC, NTS and RACES to submit information that could be useful reading herein. The idea is more to chronicle the public service performed (for posterity, if you please) than to achieve publicity for the efforts of any individual or group. The best place for the latter is in your local newspaper and on your local TV and radio stations.

Note that the former "National Traffic System" column is now "Traffic Talk," (anyone think of a better title?) but will still report NTS data and other palaver monthly. The former "Diary of the AREC and RACES" becomes, simply, "Public Service Diary," although it will still report AREC and RACES goings-on. Photos especially are welcome.

We hope these changes will have a salutary effect in helping to dispel the notion, held by a few, that the column is for AREC, NTS and RACES and not open to any others. — WINJM.

#### Traffic Talk

The advent of legalized phone patching brings to the fore stronger than ever the thought that there should be some means of crediting them, similar to the crediting of BPL points for the handling of record traffic in standard ARRL form. But it's a sticky problem, because an unrecorded third-party communication is an ethereal and wraith-like thing which, like a ghost, is not really something you can lay your hands on and which leaves no trace.

Let's get basic. Being an unrecorded communication, how does a "phone patch" differ essentially from any other form of unrecorded third party communication? Is it any different, basically, from one ham in a ragchew saying "Give my regards to your XYL?" or "Tell Joe I'd like to ragchew with him sometime?" True, these are "informals" while a phone patch requires direct communication from a third party to another (fourth?) party not at the operating position. Or does it? No, it is still a phone patch if only a third party is involved. That is, an amateur operator wants to talk to his Aunt Susie in Azusa, so he gets hold of another amateur in Azusa and has him call her. Is this as worthy a phone patch as one which involves a fourth party - that is, phone patches at both ends? Is a shortdistance phone patch as worthy as a long-distance one? Is a half-hour phone patch more worthy than a 30-second one? How about domestic phone patches, which are almost certain to be frowned upon. Should we encourage them? If we do, should we count them the same as overseas patches with service men? How about other foreign patches? How about emergency phone patches, should they count the same as the run-of-the-mill humdrum patches?

These are a few of the questions that come up. There are



A number of traffic handlers gathered at the Rocky Mountain Division Convention in July, 1968. Left to right are K7NHL, manager of the Twelfth Region Net; W1NJM; and WØFEO, a former manager of the twelfth Region Net.



The polling place at Avon, Connecticut, where members of the Talcott Mountain UHF Society helped with election communications. Here, K1IXG is operating WA1CKT/1.

or will be others, all of which have to be answered before we can get up a crediting system for phone patching. See what we mean? — WINJM

National Traffic System. K3MVO, along with a number of NTS Managers, report very light traffic for December, A little research showed that December, 1968, was thelightest December since 1965. W7BQ says that although representation is up a little, band conditions have been making things difficult at times. WA6ROF has issued RN6 certificates to W8VDA/6, WAGS BYZ LFA and WB6TQS, WA78 GYQ IFD ISP and WØLRN have earned TWN wallpaper from K7NHL. W6VNQ has sent PAN certificates to W6s LRU VZT and W8VDA/6.

#### December reports:

Se	es- Traf-		Aver-	Represen-
Net sio	ns fic	Rate	age	tation (%)
1RN6	2 669	.348	10.8	92.4
2RN6	2 923	.869	14.9	98.7
3RN6	2 1036	.565	16.7	98.4
4RN5	8 1058	.597	18.2	84.3
RN56	2 985	.516	15.9	90.1
RN66		.700	25.6	97.7
RN75		.369	10.1	43.8
8RN6		.481	13.1	100.0
9RN6		.643	16.4	93.6
TEN6			16.5	82.8
ECN6		.270	4.7	73.7
TWN6		.264	6.0	80.0
EAN3		1.877	98.7	99.4
CAN3		1.536	72.0	100.0
PAN3		1,311	67.4	100.0
Sections 1 223		1,011	7.8	100.0
TCC Eastern 18			1.0	
TCC Central.12				
TCC Pacific, 150				
·		73.1.37		
Summary3058		EAN	21.5	•
Record345	0 51,705	1.916	27.3	******

¹Section and local nets reporting (68): HNN (Colo.); CNN, NCN, NCNS (Cal.); BUN (Utah); RISPN (R.I.); PTN (Me.); PVTEN, PTTN, EPA, EPAEPTN (Pa.); Franklin County, OSN, BN, OSSB, (Ohio); OZK (Ark.); M6MTN, WSSB, QMN (Mich.); WSBN, WIN (Wisc.); NMRTN (N.M.); SSZ, OLZ (Okla.); TEX, TTN (Tex.); LAN (I.a.); MDCTN, MDDS (Md.-D.C.); FCATN, KTN, KYN (Ky.); ILN (Ill.); VN, VSBN (Va.); CN, CPN (Conn.); NLIP, NLI, NYS, NLIVHF (N.Y.); WSN (Wash.); QIN (Ind.); GTN, GSN (Ga.); NJEPTN, NJSN, ECTN (N.J.); QFN, WFPN, FMTN, TPTN, FPTN, NHN (Fla.); AENB, AEND, AENH, AENT (Ala.); MNN, SMN (Mo.); MSN, MJN (Minn.); QKS, KSBN, FPN (Kans.); NCNL, THEN (N.C.); GBN (Ont.).

2 TCC functions, not counted as net sessions.



A number of Columbus, Mississippi, area amateurs received awards from the Air Force for their participation in traffic handling to the Pacific. In the customary order are W5SCM, WA5SKI, WA5HEC, WA5DGO, WA5RRE, WA5HEE, and Col. John H. Archer, Jr., Commander of Columbus AFB, who presented the citations. W5JJA, KR6US and K1FNA/6 were also active, but weren't available for the presentation.

Transcontinental Corps. W3EML says that most failures during December where misses on the alternate schedules set up to handle the deluge of Christmas traffic. WØLCX says the increase in failures was because of poor conditions. W7DZX agrees with both, but adds that non-adherence to the frequency plans may have also been a problem.

December reports:

	Func-	% Suc-		Out-of-Net	
Area	tions	cessful	Traffic	Traffic	
Eastern	184	85.9	4235	1545	
Central	123	87.8	2184	1025	
Pacific	152	84.9	3312	1.656	
Summary.	459	86.1	9731	4226	

The TCC roster: Eastern Area (W3EML, Dir.) — W1s
BJG EFW EMG EOB NJM, K1ESG, W2s FR GKZ
MTA PU ZVW, K2RYH, WA2s BHN BLV CAL UWA,
WB2RKK, W3s AIZ EML MPX, K3MVO, WA3CTP,
W4s NLC UQ ZM, K4KNP, WB4DXX, W8s AHZ IXJ
UM, K8KMQ, WA8POS. Central Area (W6LCX, Dir.) —
W40GG, K4s AT DZM, WA4WWT, WB4AIN, W5s
KRX RHF, W9s CXT CXY DND DYG VAY, W49s RAK
VZM, W6s INH LCX QQQ, K6AEM, W46s DOU IAW
MLE SDC. Pacific Area (W7DZX, Dir.) — W6s BGF
BNX \$IPC IPW VNQ VZT, W46s BRG LFA ROF,
WB6HVA, W7s KZ ZIW, Z7HLR, W47s CLF IFD.

#### Public Service Diary

Quebec SEC VE2ALE reports several incidents in which Quebec amateurs helped out after automobile mishaps.

On Sept. 27, VE2APT radioed through VE2MT that there was a two-car collision on the Bonaventure Autoroute in central Montreal. VE2DAY answered the call and the Quebec Provincial Police were notified.

On Oct. 27, VE2AUD called through VE2RM reporting a single car accident. VE2DEA responded and summoned the authorities.

VE2APT again discovered an accident Oct. 31. This time three vehicles were involved, and two of the three lanes of the Trans Canada Highway were blocked. VE2AKM replied through the repeater and the police and tow trucks were dispatched.

VE2BPF came upon a car and truck collision on the Decarie Expressway in Montreal on Nov. 11. VE2AKM was again on hand to summon aid.— VE2ALE, SEC, Quebec. On the morning of Oct. 2, a light plane carrying four men failed to return from an elk-spotting flight over northern New Mexico and an air search yielded no results.

The Los Alamos ARC was asked to provide comnunications for a ground search. Short and long distance facilities were necessary. Two-meter f.m. was used between the search parties and a field station while 75 meters was used to cover the distance to the base station a hundred miles away. About fifteen amateurs participated, led by W5PNY, K5QIN and WA5ROW. Unfortunately the results of the search were again negative. — WA5ROW, EC North Central New Mexico.

Amateurs of the Owensboro and Henderson (Ky.) AREC mounted an intensive search when it was reported to police that a twin-engine aircraft had been seen trailing smoke at a low altitude over an isolated section of Ohio River bottomland on Nov. 24. Only an hour after the search began, darkness fell, followed by several days of bad weather, thus delaying the search. When the search resumed, ten mobiles and additional fixed stations, manned by twenty amateurs, were active, but the missing plane was not found. — W4CSN and WA4FMY, ECs Henderson and Owensboro, Ky.

Several additional "Operation Goblin" reports have been received. In such an operation, amateurs usually try to aid local authorities in curbing outbreaks of vandalism that occur around Halloween.

Seventeen amateurs under the direction of ECs K2HTX and W2HAE aided the local Civil Defense Auxiliary in patroling the Huntington and Suffolk sections of Long Island. Ten, six and two meters were used by fifteen units in the joint AREC/RACES operation. Five mobiles and ten stationary watches kept an eye on schools and various other public and private fixtures. — K2HTX and W2-HAE, ECs Suffolk and Huntington, N. Y.

The Haverhill, Mass., RACES provided mobile communications for the auxiliary police Oct. 31. Tragedy was avoided when a mobile unit, WA1-EBJ, discovered a vandal-set fire and radioed the alarm. — W1EEF, RO Haverhill, Mass.

Franklin County (Ohio) AREC/RACES used two-meter f.m., as well as six and ten-meter a.m., to help the police of the Columbus area curb vandalism. At least eighteen mobiles, in addition to several base stations, were manned by about thirty-five amateurs.— WSERD, EC Franklin County, Ohio.

On October 31, the Hiawatha (Kans.) Amateur Radio Club furnished equipment and operators for marshalling duties of the 54th annual Halloween Parade. Four base stations and six walkie-talkies were used on two meters. Fifteen amateur participants helped make the parade more enjoyable for the 25,000-plus spectators. — WAQOZP, EC Zone 1, Kans.

There are also several additional reports of amateurs assisting with election-return gathering on Nov. 5 and 6.

More than twenty amateurs of the Josephine (Ore.) County AREC, under the direction of EC W7DEM, participated at various key precincts by relaying early tallies of important races to the National Election Service. Only twenty minutes after the polls closed, early returns were relayed to NES

OST for

computers where predictions on the eventual outcome of the elections were made. — W7DEM, EC Josephine County, Ore.

WA9QPC and K3UWZ/9 used duplex on six and two-meters f.m. to relay election returns from Wabash to North Manchester, Ind., where the returns were broadcast by a commercial outlet.—

K3UWZ/9.

The necessity for a new polling place was realized in Avon, Conn., when the former polling place, the town hall, was destroyed by fire. The decision to use the city's high school created severe communications problems. The Talcott Mountain UHF Society, and other Avon area amateurs, volunteered to help out. It appeared, at first, that two meters and simple antennae would suffice since only a short distance was to be covered. However, rough terrain and the necessity for temporary installations intervened, and several evenings of tests were needed before satisfactory signal levels were obtained at all three stations. The set up, with WA1CKT at the poll and with W1HDQ and WA1HSA at the two party headquarters, was used for more than twelve hours supplying voter check-off lists for volunteer party workers. - W1HDQ.

This past Christmas season, Toronto, Ont., amateurs made a concerted effort to make the holidays more joyous for some of the less fortunate families. About 120 mobile units, including amateur, EMO and GRS personnel, collected toys and other articles, as well as money, during the drive sponsored by one of the local radio stations. The collections were then turned over to the city's fire halls and the Salvation Army for distribution. VE3CWA was instrumental in setting up the radio car drive.

At 2325 GMT on Dec. 6, EC of Glen Falls, N. Y., K2AYQ, called a surprise drill simulating a natural gas explosion in Schuylerville. K2MUG and WA2-AQD picked up a six meter transceiver and 2-KW power plant and headed for the scene of the disaster, where a number of buildings were assumed damaged or destroyed. The Glen Falls and Saratoga Springs American Red Cross Chapter Houses were used for base stations by W2BOR, K2AYQ, WB2TTP and WB2RNV. WB2UEX acted as primary NCS. Red Cross officials, who helped plan the drill, sent prearranged messages among the several active stations. The test was successful in that it pointed up several deficiencies which can now be corrected. — K2AYQ, EC Glen Falls, N. Y.

Forty-five SEC reports, representing 15,850 AREC members were received for the month of November, 1968. This is the same number of reports but 83 fewer AREC members than the same month last year. The following sections reported: Ala. Alta, Ariz, Ark, Colo, Conn, Del, E Fla, E Mass, Ga, Ill, Ind, Kans, Ky, La, Mar, Mich, Mo, Mont, Nebr, Nev, NH, NMex, NLI, NC, NNJ, Ohio, Okla, Org, Que, SDgo, SF, SCV, Sask, SDak, SNJ, STex, Tenn, Utah, Va, Wash, WVa, WFla, WNY, WPa.

Independent Net Repor	rts:		
Net	Sessions.	Check-ins	Traffic
Clearing House	31	649	748
North American SSB	26	629	819
Interstate 20M SSB.	22	461	8009
Northeast Traffic	31	385	560
Mike Farad E & T	37	556	883
7290	44	2025	1205
75 M ISSB	31	1315	766
Hit & Bounce	27	363	663
Eastern U.S. Traffic.	31	124	101
			DST-

#### ARRL OSL Bureau

The function of the ARRL QSL Bureau System is to facilitate delivery to amateurs in the United States, its possessions and Canada of those QSL cards which arrive from amateur stations in other parts of the world. All you have to do is send your QSL manager (see list below) a stamped self-addressed envelope about 4½ by 9½ inches in size, with your name and address in the usual place on the front of the envelope and your call printed in capital letters in the upper left-hand corner.

Cards for stations in the United States and Canada should be sent to the proper call area bureau listed below: W1, K1, WA1, WN1<sup>1</sup>—Hampden County Radio Association, Box 216 Forest Park Station, Springfield, Massachusetts 01108.

W2, K2, WA2, WB2, WN2 -- North Jersey DX Assn., P.O. Box 505 Ridgewood, New Jersey 07451.

W3, K3, WA3, WN3 — Jesse Bieberman, W3KT, RD 1, Valley Hill Rd., Malvern, Pennsylvania 19355.

W4, K4 — H. L. Parrish, K4HXF, RFD 5, Box 804, Hickory, North Carolina 28601.

WA4, WB4, WN4!—J. R. Baker, W4LR, 1402 Orange St., Melbourne Beach, Florida 32951. W5, K5, WA5, WN5— Hurley O. Saxon, K5QVH, P.O.

W5, K5, WA5, WN5 — Hurley O. Saxon, K5QVH, P.O. Box 9915, El Paso, Texas 79989.

W6, K6, WA6, WB6, WN6 — San Diego DX Club, Box 6029, San Diego, California 92106.
W7, K7, WA7, WN7 — Williamette Valley DX Club, Inc.,

W7, K7, WA7, WN7 — Williamette Valley DX Club, Inc., P.P. Box 555, Portland, Oregon 97207.

W8, K8, WA8, WN8 — Paul R. Hubbard, WA8CXY, 921 Market St., Zanesville, Ohio 43701.

W9, K9, WA9, WN9 — Ray P. Birren, W9MSG, Box 519, Elmhurst, Illinois 60216.
Wø, Kø, WAØ, WNØ — Alva Smith, WØDMA, 238 East

Main St., Caledonia, Minnesota 55921.

KP4 — Alicia Rodriquez, KP4CL, P.O. Box 1061, San Juan, P.R. 00902.

KZ5 — Gloria M. Spears, KZ5GS, Box 407, Balboa, Canal Zone.

KH6, WH6 — John H. Oka, KH6DQ, P.O. Box 101, Alea, Oahu, Hawaii 96701. KL7, WL7 — Alaska OSL Bureau, Star Route C. Wasilla.

KL7, WL7 — Alaska QSL Bureau, Star Route C, Wasilla, Alaska 99687.

VEI — L. J. Fader, VE1FQ, P.O. Box 663, Halifax, N. S.
VE2 — John Ravenscroft, VE2NV, 353 Thorncrest Ave.,
Montreal 780, Quebec.

VE3 — R. H. Buckley, VE3UW, 20 Almont Road, Down-view, Ontario.

VE4 — D. E. McVittie, VE40X, 647 Academy Road, Winnipeg 9, Manitoba.

VE51 - A. I.loyd Jones, VE5JI, 2328 Grant Rd., Regina, Saskatchewan.

VE6 — Karel Tettelaar, VE6AAV, Sub. P.O. 55, N. Edmonton, Alberta.


VE7 — H. R. Hough, VE7HR, 1291 Simon Road, Victoria, British Columbia.

VES — George T. Kondo, VES ARRL QSL Bureau of Department of Transport, Norman Wells, N.W.T.

VO1 — Ernest Ash, VO1AA, P.O. Box 6, St. John's, Newf.
 VO2 — Goose bay Amateur Radio Club, P.O. Box 232
 Goose Bay, Labrador.

SWL — Leroy Waite, 39 Hannum St., Ballston Spa, New York 12020.

<sup>1</sup>These bureaus prefer  $5 \times 8$  inch or #50 manila envelopes.



# ARRL Advisory Committees

#### Introducing the Members of the V.H.F. Repeater and the Contest Advisory Committees

AT its meeting last May, the ARRL Board of Directors, responsive to the opinions of many individual amateurs and after a study by its Planning Committee, set up the machinery which would provide for greater participation by individual members in League affairs. Thus, we now have two advisory committees who will serve to strengthen the bond between individual members of the League and the management (Board and Hq.) of the League, particularly in the specialized fields of contests and v.h.f. repeaters. Page 70, November QST, describes the concept and functions in greater detail.

The members of these two committees were selected by President Robert W. Denniston, WØDX, based on recommendations of directors and nominating groups of three or more amateurs. The number of well-qualified amateurs nominated made the selection difficult — so much so that WØDX requested and received permission to increase the size of both committees so as to include as many skilled amateurs as possible.

#### V.H.F. Repeater Advisory Committee

The members of this committee are:

Taylor Shreve, WØCXW, 1230 Valentia St., Denver, Colo. 80220

Arthur M. Gentry, W6MEP, 7832 Jellico Avenue, Northridge, Calif. 91324

Gilbert J. Kowols, W9BUB, 216 Belle Plaine Ave., Park Ridge, Ill. 60068

H. H. Lang, VE3ADO, 12 Orchard Drive, Port Colborne, Ontario

Jon Marcinko, W7FHZ, 26501 18th Pl. So., Kent, Wash. 98031

George F. Munsch, W5VPQ, 11314 Janet Lee, San Antonio, Texas 78230

Jon J. O'Brien, W6GDO, 6605 Fifth St., Rio Linda, Calif. 95673

George D. Rose, Jr., W4GCE, 105 Middleboro Place, Lynchburg, Va. 24502

Howard L. Lester, W2ODC, 8 Bath St., Alplaus, N. Y. 12008

Taylor Shreve, W#CXW (chairman) has been a licensed amateur and member of the League since 1927. Professionally he is the engineer in charge of the Colorado radio system of the Bureau of Land Management, which includes six mountain-top repeater stations. He has been active in the Denver Radio Club as secretary, vice-president, and president, and is currently program chairman.

Arthur M. Gentry, W6MEP, licensed since 1938, has owned and operated pioneer amateur repeater station K6MYK since 1956. He is president of the California Repeater Network Association, and is trustee for WB6TSU, Frazier Mountain relay station of the CRNA.

Gilbert J. Kowols, W9BUB, has been active in v.h.f. f.m. networks for several years, and is the technical expert for the CFAR repeater in Chicago. He is a professional electronics engineer for Cook Electric, where he has worked on various satellite projects.

H. H. Lang, VE3ADO, has been a League member since about 1925. He is a retired Canadian

National Telegraph Engineer, and is a member of the Buffalo Repeater Group. He is also licensee for VE3NSR, the repeater serving Niagara Peninsula.

Howard Lester, W2ODC, has been active in the design, construction, and maintenance of the K2AE repeater in Schenectady during the seven years of its operation. He is employed by GE as manager of wideband recording at the Information Sciences and Engineering Laboratory.

Jon Marcinka, W7FHZ, is employed as a twoway radio technician and engineer, and has been associated with many commercial repeater installations, as well as several amateur repeaters in the Northwest.

George Munsch, W5VPQ, is employed as a Senior Research Physicist at Southwest Research Institute. He pioneered the first open repeater in Texas, on 2 meters, and guided the organization of the San Antonio Repeater Organization, of which he was president in 1967-68.

Jon J. O'Brien, W6GDO, is former Air Force MARS Director in charge of repeaters, Area Six. A December 1961 QST story reported on a 2-meter repeater he set up for a boat race. He is currently vice-chairman of the California Amateur Repeater Committee. Professionally, he is a transmission engineer for the Pacific Telephone Company.

George D. Rose, Jr., W4GCE, has been active in f.m. communications on 50, 144, and 420 Mc. for the past 10 years, and is the licensee of an active repeater station. He is a Senior Development Engineer (Electronics) for GE.

#### Contest Advisory Committee

The members of this committee are:

James A. Maxwell, W6CUF, 18125 So. Santa Ana Rd., Los Gatos, Calif. 95030

Leonard Chertok, W3GRF, 8301 Temple Hills Rd., Washington, D. C. 20031

Roger Corey, W1AX, 60 Warwick Drive, Westwood, Mass. 02090

Jack duBois, K2CPR, 5667 Birch Ave., Pennsauken, N. J. 08109

Reno W. Goetsch, W9RQM, 929 So. 7th Ave., Wausau, Wisc. 54401

E. V. Gulden, W8DB, 4710 E. Rte 571, Tipp City, Ohio 45371

Jack Ravenscroft, VE2NV, 353 Thorncrest Ave., Montreal 780, Quebec

Thomas A. Russell, WAØSDC, 1325 Hertz Drive, S.E., Cedar Rapids, Iowa 53403

Gene Sykes, W4BRB, 6510 Carambola Circle, West Palm Beach, Fla. 33406

James Maxwell, W6CUF (temporary chairman) was national high scorer in the SS contests in 1950 and 1966, and has been section winner in the DX contest and the SS a number of times. He is past president of the Northern California DX Club.

Leonard Chertok, W3GRF, first licensed in 1936, has been an active contest man, particularly since WW II. One of the Potomac Valley Radio Club crew, he has served as president, activities manager, and secretary, helping to fan the friendly rivalry between PVRC and the Frankford Radio Club.

Roger Corey, W1AX (formerly W1JYH) has been a section winner in many SS, DX, and CD

contests since 1946, and has missed only one Field Day in that time. He has been active in ARRL and local club work, having served as SCM, SEC, and assistant director, and is past president of the Connecticut Wireless Association and the Hampden County Radio Association.

Jack duBois, K2CPR, has been active since 1932 participating in almost all of the SS and DX contests, plus FD. He has served as SCM, and is one of the Frankford Radio Club members, having

served the Club in almost every office.

Reno Goetsch, W9RQM, has been an active participant in all phases of contest operation since 1934. He has served as assistant director and SCM, and is former president of the Wisconsin Valley Radio Association.

E. V. Gulden, W8DB (formerly W8ZJM) has been licensed since 1931, and in the 20 years since WW II has missed very few contests. He has been Ohio section winner in the DX contest a number of times, as well as being a high scorer in the SS. Field Day, and various other operating activities. He is currently president of the Miami Valley Amateur Radio Contest Society.

Jack Ravenscroft, VE2NV, has been licensed since 1938, and has been active in Field Day and DX contests for many years. He was chairman of the DX Committee for the 1967 National Convention, and is an active member of the Laurentian DX Club as well as being the VE2 QSL bureau manager.

Thomas A. Russell, W8FAW/WAØSDC, was

first licensed in 1955 and has been section winner in the SS four times recently, twice accomplishing "clean sweeps." He places high in CD parties, and helped organize a club multi-op set-up at W8UM.

Gene Sykes, W4BRB, has been licensed since 1932, and has been particularly active in the SS and DX contests, being a perennial section winner. In recent years he has concentrated on running up high scores without high power.

#### The Committees Need Your Support

The director having liaison responsibility between the Board and the V.H.F. Repeater Advisory Committee is John Griggs, W6KW, while the Headquarters staff liaison is provided by Edward P. Tilton, W1HDQ.

For the Contest Advisory Committee, the Board's liaison director is Victor C. Clark, W4KFC, while Headquarters liaison will be by

Ellen White, W1YYM.

However, you, the individual League Member, ought to feed your ideas and your suggestions for improvements and changes in these specialized areas directly to the advisory committee, either via some committee member with whom you may be acquainted, or via the chairman. These are your committees, and they will produce something of value to the extent that you support them. Your constructive suggestions are the support they are looking for.

# ARRL 1969 NATIONAL CONVENTION June 20-22, 1969

The 1969 ARRL National Convention is set to open Friday June 20, 1969 for three days at the Fort Des Moines Hotel, Des Moines, Iowa. According to convention general chairman, Lee J. Roy, WØUDO, special attention is being given to planning features of interest for wives and children as well as a complete program covering all areas of amateur radio including f.m. repeaters, DX, the National Traffic System, MARS, and many other topics.

On display at the hotel exhibition hall will be amateur radio equipment from the leading

manufacturers.

The FCC will be on hand to administer all grades of amateur examinations on Friday, near the site of the convention headquarters. Anyone interested in taking the exams should preregister with the District FCC Engineer-in-Charge, 601 East 12th Street, Kansas City, Missouri.

The Convention program will be highlighted by U.S. Senator Barry Goldwater, K7UGA; E. G. Henry, W3BG, Chief, Amateur and Citizens Radio Division, FCC; Edward Liscombe, K4KNV, Chief—Army MARS; Lcdr Robert Mickley, Chief—Navy MARS; Robert Denniston, WØDX, ARRL President; John Huntoon, W1LVQ, ARRL Secretary and General Manager, along with other members of the Headquarters Staff.

Prior to May 15, registration can be obtained from Convention '69, P.O. Box 1051, University Station, Des Moines, Iowa, 50311, for \$15 per person. Registration at the time of the convention will be \$6 each for the convention, the two nights of entertainment and the Sunday banquet.

#### COMING ARRL CONVENTIONS

May 9-10 — Michigan State, Grand Rapids.

May 24-25 — New England Division, Swampscott, Mass.

June 13-15 — Pacific Division, Sacramento, Calif.

June 20-22 -- NATIONAL, Des Moines, lowa.

July 4-6 — Rocky Mountain Division, Salt Lake City, Utah. July 5-6 — West Virginia State, Jack-

son's Mill. August 16-17 — West Gulf Division,

Amarillo, Texas.

October 11-12 — Roanoke Division,

Huntington, West Va.
October 17-19 — Southwestern Division,

October 17-19 — Southwestern Division. San Diego, California.

NOTE: Sponsors of large ham gatherings should check with League headquarters for an advisory on possible date conflicts before contracting for meeting space. Dates may be recorded at ARRL for up to two years in advance,

63

## Happenings of the Month

### Phone Patch Tariffs New Goldwater Bill

## Anti-Smog Proposals

Examination Schedule

#### WAY CLEARED FOR PHONE PATCHES

As we reported briefly in "League Lines" last month, the Federal Communications Commission has permitted new tariffs filed by the Bell System to go into effect January 1, 1969, cancelling earlier prohibitions against "foreign attachments." Similar documents concerning intrastate service have been filed by the phone companies with the various state public utilities commissions. In some states these tariffs have been accepted; in others approval has not yet been given. Other telephone systems, such as General, have been a party to this proceeding, so nearly everyone will be governed by the outcome, regardless of the company furnishing service.

For direct coupling of a radio system to the telephone lines, the tariffs require use of a voice coupler or interface. (There is still an area of dispute, to be resolved later, as to whether the interface must be supplied by the phone company, or may instead be provided by the customer.) Charges for installation vary widely from company to company or state to state, and may range from a dollar or two to \$20. Most of the intrastate tariffs we've seen, however, call for 50¢ a month rent of the voice coupler.

Pertinent portions of FCC's "Memorandum Opinion and Order" released December 26, 1968, are quoted below:

"We have before us new tariffs and supporting papers filed recently by the American Telephone and Telegraph Company (AT&T) in behalf of itself and other telephone companies wherein it is proposed to effectuate significant changes in the 'foreign attachment' provisions now appearing in certain tariffs of A.T.&T. These provisions govern the connection or attachment of customer-provided facilities to common carrier-provided facilities used in furnishing interstate or foreign communications service to the public . . .

"First, the new tariffs would delete currently effective paragraph 2.6.1 which, in pertinent part, now reads as follows:

No equipment, apparatus circuit or device not furnished by the telephone company shall be attached to or connected with the facilities furnished by the telephone company, whether physically, by induction or otherwise x x x . . .

"Second, in addition to cancelling the above-cited paragraphs, the new tariffs would publish new provisions as follows:

'Customer-provided terminal equipment may be used with the facilities furnished by the Telephone Company, for long distance message telecom-

munications service, as specified in 2.6.2 through 2.6.6 following;

'Customer-provided communications systems may be connected with the facilities furnished by the Telephone Company for long distance message telecommunications service as specified in 2.7.2 through 2.7.10 following'. (Italics added)

"As indicated above, the new tariffs will permit any kind of customer-provided terminal equipment (e.g. a computer) or customer-provided communications system (e.g. a private microwave system) to be attached to or connected to the telephone company facilities subject to the specifications set forth in the new tariff. Thus, an important feature of the revisions is the new set of conditions, referred to above, that are to govern the interconnection of such terminals and systems.

"In the case of both customer terminals and systems, it will be the general responsibility of the customer to assure that his terminal or system shall



FCC Chairman Rosel H. Hyde (right) presents the 1968 John W. Gore Memorial Scholarship to Richard M. Tavan, K3QDD, a 3rd-year student at Massachusetts Institute of Technology. The \$500 annual award is presented by the Foundation for Amateur Radio, Inc., comprised of 21 clubs in the Greater Washington area, including the Potomac Valley Radio Club of which K3QDD is a member. J. F. Tex DeBardeleben, W4TE, (left) past president of FAR, joins the Commissioner in making the presentation.

not interfere with any of the services offered by the telephone company, nor endanger the company's employees or the public or damage or change the company's equipment or facilities. (2.6.2 and 2.7.2). Also in the case of both customer terminals and systems, all 'network control signalling' functions are to be performed by equipment that is furnished, maintained and installed by the telephone com-

"Network Control Signalling is defined in the new tariffs as the transmission of signals used in the telecommunications system which perform functions such as supervision (control, status, and charging signals), address signalling (e.g. dialing), calling and called number identification, audible tone signals (call progress signals indicating re-order or busy condition, alerting, coin denominations, coin collect and coin return tones) to control the operation of switching machines in the telecommunication systems. The ordinary telephone set as used in the message toll service is a 'network control signalling' unit

"The second, or voice category of customer terminals, may also be connected either directly or indirectly. If direct connection is used, such a terminal must use a telephone company interface called a 'connecting arrangement' and the terminal must meet the technical criteria set forth in Appendix C hereof. If indirect connection is used, such connection must be made externally to the telephone company's network control unit. However no other interface is required and no technical criteria will apply until January 1, 1970. On and after that date, the criteria shall be as shown in Appendix D...

#### IV. Conclusion

"In view of the foregoing, we conclude that we should permit the new and revised tariffs to go into effect as now scheduled on January 1, 1969, without scheduling a formal investigation or hearing at this time. Our action is not to be construed as approval thereof and these tariffs are subject to such further action as the Commission may wish to take with respect thereto."

#### Appendix C

Technical Criteria for All Terminals and Systems Connected by Direct Electrical Connection (Effective January 1, 1969)

i. The power of the signal at the central office shall not exceed 12 db below one milliwatt when averaged over any three second interval.

ii. The signal at the Telephone Company interface located on the customers' premises shall be

controlled so that:

1. The power in the band from 3,995 Hertz to 4,005 Hertz shall be at least 18 db below the power of the signal as specified in i. above.

2. The power in the band from 4,000 Hertz to 10,000 Hertz shall not exceed 16 db below one milliwatt.

3. The power in the band from 10,000 Hertz to 25,000 Hertz shall not exceed 24 db below one milliwatt.

4. The power in the band from 25,000 Hertz to 40,000 Hertz shall not exceed 36 db below one milliwatt.

5. The power in the band above 40,000 Hertz shall not exceed 50 db below one milliwatt.

6. The signal shall at no time have energy solely in the 2450 to 2750 Hertz band and any signal power in such band shall not exceed the power present at the same time in the 800 to 2450 Hertz band.



David Packard, ex-W9DRV

## EX-W9DRV DEPUTY SECRETARY OF DEFENSE

David Packard, named by President Nixon as Deputy Secretary of Defense, was an amateur — W9DRV — during his high school days in Pueblo, Colorado. He's more well-known lately as the second half of Hewlett-Packard, which manufactures about three-hundred million dollars worth of electronic measuring apparatus a year. He has both B.A. and electrical engineering degrees from Stanford, an honorary Sc.D. from Colorado College, an honorary LL.D. from the University of California, and is a Fellow of I.E.E.E.

The new Administration has other connections with amateur radio, too. The Secretary of Transportation, John Volpe, is the brother of Pat, W1LEL. Tony Rogers, ex-W3BFW, is the son of William P. Rogers, new Secretary of State. And President Nixon related three incidents involving ham radio and himself when, as Vice President, he spoke at our 1958 National Convention in Washington, D. C. (see page 9, October 1958 QST) — one of them concerning W3BFW and a noisy W-VE contest!

And of course K7UGA again represents Arizona in the Senate, which leads us right into the next item . . .

#### GOLDWATER BILL FOR IMMIGRANTS

Senator Barry Goldwater has introduced S. J. Resolution 27 which would allow immigrants with permanent resident status, who have filed "first papers" for citizenship, to acquire amateur radio operator and station licenses. His earlier bill allowed visitors to operate here on a reciprocal basis; this did nothing for refugees whose licenses would have been cancelled by their former country, nor for immigrants who found an interest in radio after arriving here. The bill has been assigned to the Commerce Committee. (A similar bill was introduced in the House last year, but was not acted upon before Congress adjourned; such bills do not carry over into the next Congress, but must be reintroduced.)

#### POWER OUTPUT YARDSTICK DENIED

A petition for rulemaking, RM-576, filed by the late Earl R. Thomas, W2MM, in March 1964 has been denied by FCC. Mr. Thomas had asked that power output, not input, be the yardstick of power measurement for s.s.b. rigs. The FCC text follows:

## Before the FEDERAL COMMUNICATIONS COMMISSION Washington, D. C. 20554

In the Matter of

Amendment of Part 97 of the Commission's Rules governing the Amateur Radio Service to measure the output power of amateur stations.

RM-576

#### ORDER

- 1. A petition for rule making in the Amateur Radio Service has been filed by Earl R. Thomas. Petitioner proposes that the power output, not input, be the yardstick of power measurement for single sideband suppressed carrier transmitters.
- 2. Section 97.67 of the Rules provides that, with certain exceptions, amateur transmitters may be operated with a power input not exceeding one kilowatt to the plate circuit of the final amplifier stage of an amplifier oscillator transmitter, or to the plate circuit of an oscillator transmitter. The rule further requires that transmitters operating with a power input in excess of 900 watts shall provide means for accurately measuring plate input power to the



Syndicated cartoonist L. D. Warren of the Cincinnati (Ohio) Enquirer depicted Cincinnati's Queen City Emergency Net as Santa Claus in a December 6 cartoon. The net handled 200 messages from W8VND/8 in the Enquirer's lobby during the Hanukkah/Christmas season under the direction of WA8GRR, vice president of QCEN. (Photo thanks to Jim Weaver, WA8COA, who has a regular ham column in the Enquire.)

tube or tubes supplying power to the antenna. Petitioner proposes that the maximum power output of a single sideband suppressed carrier transmitter be limited to 750 watts. In support thereof, petitioner alleges that the result of defining power limitations in terms of d.c. power input tends to promote the use of tube types which are "incapable of handling instantaneous peak powers and tend to add to the general interference levels on the amateur bands." To support his contention, petitioner submitted curves showing the power output versus power input for a number of tubes commonly used in linear amplifiers, and states that tubes which give superior linear performance frequently require as much as 500 watts input power with zero signal output.

- 3. There are many types of tubes available to the Amateur Radio Service for linear amplifier operation which have operating efficiencies in the order of 55 to 60 percent. Failure to achieve a reasonable efficiency is generally due to an improper choice of operating parameters for the desired power level for the tube concerned. Petitioner would compensate for this by measuring power output instead of power input.
- 4. It is the Commission's belief that the practical limitations of measuring output power militate against that method of power measurement in the Amateur Service. The average amateur is not equipped with a radio frequency wattmeter or other equipment for determining power output, whereas the use of metering circuits for transmitter adjustment, which can also be used to determine power input, are common. The substitution of power output measurements in lieu of the present input power measurement would do little, if anything, to decrease the general interference levels on the amateurs bands since power output would not necessarily be reduced and, in some instances, might be increased. The radiation of spurious emissions resulting from transmitter maladjustments, which are also the cause of interference, would not necessarily be reduced by changing the method of power measurement.
- 5. The measurement of power output is currently beyond the ability of the average amateur and, in any event, such measurement would be of no significance in reducing congestion in the amateur bands. Accordingly, IT IS ORDERED, That the petition, RM-576, to measure power output in lieu of power input for single sideband suppressed carrier transmitters IS DENIED.

FEDERAL COMMUNICATIONS COMMISSION
BEN F. WAPLE
Secretary

#### WASHINGTON STATE LICENSE FEE

A bill has been introduced into the legislature of Washington State which would reduce the initial fee for call letter license plates from \$30 to \$5. Senate Bill 35 was introduced by State Senator Nat Washington on January 15, 1969. It attempts to undo the damage done inadvertently by the 1967 legislature in setting up "vanity plates" for which the fee was to be \$30. The \$5 fee would apply when complete plates are issued by the State; no extra fee would be charged those years that a renewal sticker or tab is issued.

## Behind the Diamond Number 13 of a Series



We've always like the romantic stories of a girl operator and a boy operator meeting via ham radio and then courting by dits and dahs—it really happened to our circulation manager Joseph A. Moskey, W1JMY and the former Norma Winkler, W1MUW, just before World War II.

Joe had come to the headquarters a little earlier, in 1938, to check contest logs in the Communications Department. In 1940 he took over administration of the National Trunk Lines System, as assistant to the communications manager. During the war W1JMY worked on radar development at the Massachusetts Institute of Technology laboratories, and overseas.

Returning to ARRL, Joe became deputy communications manager and then in 1953, joined the "Circdep" as assistant manager. Upon the retirement of David H. Houghton in 1965, he moved up to head the department. He's in charge of more than a third of ARRL's staff, supervising membership records, dealer relationships, inventories, mail room and shipping department—to give only a "once-over-lightly" of his duties—all involved in the annual distribution of nearly 2,000,000 copies of the and other ARRL publications.

Joe's and Norma's station operates on 10 to 80 meters, and hand c.w. though W1JMY's favorite lounging spot in recent years is the high end of 75, fround supper time, evidence he's a friendly conversationalist.

one chat among Joe and some of "the boys in the back room" stinq led to one of the cutest April Fool bits ever in QST—a little advertisement which read,

#### ORIGINAL CARTONS

Command better pieces for your used equipment by packing tin Original cartons! Combination offer includes 1 Original carton for any type of equipment, Original packing material, Original labels and Original serial number updating kit. Offer expires April 1. Prices on bequest.

Write: Original Carton Co., Ltd. Lampoon, Conn. 060606

Yes, WIJMY is lots of fun to be with. Withal, he's a steady family man who serves on the Board of Deacons at Elmwood Community Church, and who with his wife Norma has raised three fine children to young-adulthood.

#### ANTI-SMOG REGULATIONS

Last year Congress added Section 302 to the Communications Act of 1934, giving the Commission authority to regulate the manufacture, sale, import or shipment of devices capable of causing interference to radio communications. (The Commission already had authority to regulate the use of these devices, which it has done through Part 15 of its Rules, in Volume II of the FCC Regulations, \$2.00 from the Superintendent of Documents, U.S. Government Printing Office, Washington, D.C. 20402.)

Docket 18426 would apply the technical standards and radiation limits now required for the use of restricted radiation devices to the earlier stages of production and distribution, including provisions for type approval, type acceptance or certification.

Since no technical standards apply as yet to incidental radiation devices (motors, switches, neon lights, etc.), FCC feels it likely that control will have to continue on a use basis as in the past. However, it invites comment to the contrary as to whether and what technical

standards should be considered for any particular type of incidental radiation device. These comments should be entitled, "Incidental Radiation Devices" and should be mailed to the Commission's Chief engineer.

Comments on the restricted radiation devices (receivers, garage-door openers, etc.) should refer to Docket 18426. Comment is nominally due by February 28 and reply comment by March 10, an original and 14 copies being called for. However, informal and late comments may also be accepted if a reasonable explanation is made of the circumstances (e.g., learned of the docket late; no reproduction facilities available to an individual).

A little concern has been expressed by hams as to whether this docket might backfire on us. A footnote appears to clear away this concern:

"Certain r.f. devices need not at present be type approved, type accepted or certificated notwithstanding that technical standards have been established for such devices. In those instances, e.g., . . . amateur transmitters, the basic requirement will be compliance with the applicable technical standards."



"Tennessee's Outstanding Ham Radio Operator," Werner Dolder, WB4CXL (ex-HB9MJ, VE3COL) of Greeneville holds the trophy he received at the Council of Amateur Radio Clubs convention in 1968. Vern is advisor to a radio club within the Scouting movement.

#### EXAMINATION SCHEDULE

For the convenience of those planning to take an FCC examination for General, Advanced or Extra Class license, we present below a tentative schedule of dates and places. (Applicants for Novice, Technician or Conditional Class licenses should follow procedures outlined in Chapter 5 of the Radio Amateur's License Manual.)

1 Boston, Mass. 02109; India & State Streets; Thurs and Fri., 8:30-10:30 A.M.

\*Also conducts examinations at Bangor, Me. in May; Hartford, Conn. in March and Sept.; Portland, Me. in Apr. and Oct.

2 New York, N.Y. 10014; 641 Washington Street; Tues.-Fri., 9-12 A.M. \*Also conducts examinations at Schenectady, N.Y.

in Mar., June, Sept. and Dec. 3 Philadelphia, Penn. 19106; 2nd & Chestnut Streets;

Mon.-Wed., 9-10 A.M. 4 Baltimore, Md. 21202; Gay & Lombard Streets; Mon.

and Fri., 8:30 A.M. 5 Norfolk, Va. 23510; Granby & York St.; with code, Thurs., 9 A.M.; others, Wed., Fri., 9 A.M.-2 P.M.

\*Also conducts examinations at Salem, Va. in Apr. & Oct.; Wilmington, N.C. in June & Dec.; Winston-

Salem, N.C. in Feb., May, Aug. and Nov. 6 Atlanta, Ga. 30303; 240 Peachtree Street, N.E.; Tues., and Fri., 8:30 A.M.

\*Also conducts examinations at Nashville, Tenn. in Feb., May, Aug., and Nov.; Memphis, Tenn. in Jan., Apr., July and Oct.; Knoxville, Tenn. in Mar., June, Sept. and Dec.; Birmingham, Ala. in Mar., June, Sept. and Dec. 6S Savannah, Ga. 31402; York & Bull Streets; 2nd &

4th Tues. each month, by appointment only.

7 Miami, Fla. 33130; 51 S. W. First Ave.; Thurs., 9 A.M. \*Also conducts examinations at Jacksonville, Fla. in Apr. and Oct.

7T Tampa, Fla. 33602; 500 Zack Street; Tue.-Fri., 8:15 A.M. by appointment only.

8 New Orleans, La. 70130; 600 South Street, with code, Mon. 8:30 A.M.; others, Mon.-Wed. 9 A.M.

\*Also conducts examinations at Jackson, Miss. in June and Dec.; Little Rock, Ark. in Feb., May, Aug. and Nov.

8M Mobile, Ala. 36602; 113 St. Joseph Street; Wed. by appointment only.

9 Houston, Texas 77002; 515 Rusk Avenue; Tues., 8-9 A.M.

\*Also conducts examinations at San Antonio, Texas in Feb., May, Aug. and Nov.; at Corpus Christi, Texas in Mar., June, Sept. and Dec.

9B Beaumont, Texas 77701; 300 Willow Street; Tues., by appointment only.

10 Dallas, Texas 75202; 1314 Wood Street; Tues., 8 A.M. to I P.M.

\*Also conducts examinations at El Paso, Texas in Feb. and Aug.; Lubbock, Texas in Feb. and Aug.; Oklahoma City and Tulsa, Okla, in Jan., Apr., July and Oct.

11 Los Angeles, Calif. 90012; 312 N. Spring St.; Wed. 9 A.M. and 1 P.M.

\*Also conducts examinations at Bakersfield, Calif. in May; Las Vegas, Nev. in Jan. and July; Phoenix, Ariz. in Jan., Apr., July and Oct.; Tucson, Ariz. in Apr. and Oct.

11SD San Diego, Calif. 92101; 1245 Seventh Avenue; Wed., by appointment only.

12 San Francisco, Calif. 94111; 555 Battery St.; Fri., Extra, Advanced, 8:30 A.M.; General, 9:30 A.M.

\*Also conducts examinations at Fresno, Calif. in Mar., June, Sept. and Dec.

#### WHO THE DEVIL IS WHO?

Eleventh in a Series of Call Conversion Charts

Here are additional calls of amateurs taking advantage of new rules which allow Extra Class licensees licensed 25 years ago or longer to acquire two-letter calls. If you should be listed here, let us know by post card right away.

Now	Was	Now	Was	Now	Was	Now	Was
WILB	W1UOF		W3GH8	K6HX	K6BLC	W9FG	W9HNU
W1LF	W1POW		W3HHT	K6ND	W6GFE	W9FL	W9BRY
W2BT	W2VFQ		W3KJJ	K6NL	W1BOD	WØFK	WØNCS
W2HB	K2ERE		V3TLQ	Kenm	W6HHI	WØGF	WAØIKK
W2NQ	W2JAE		W4HAD	K6NN	W6ORC	WøGL	WØBDG
W2PA	W2UJS		V4MGT	Kens	W6CUQ	WØGN	WØPXH
W2RC	W2TAY		W3BVN	Kenu	WAGEEI	WØHB	Wøvsz
W2SK	W2TTA		W4CAL	K6NX	W6NAM	WøHY	WØDAC
W2TA	W2ADE		W4LRL	W7M8	W7HDM	WØIR	WØJYA
W2YW	W2DVM		W4JSS	W7NG	W7EYD	WøJH	WØCQY
W2YY	W2MES		W4DJC	W8CP	W8FVP	WøJN	WØDČP
W2ZN	K3RWY		V5PWO	W8HV	K8GNT	WøJP	WØROQ
W3JU	W3FND		K6EWY	W8IR <b>W9</b> DH	W8GXR	Wøjs Wøjt	WØRZÚ WØUFY
W3LT	W3AAY	K6CD V	VA60KI	MADI	W9PQA	KH6AG	KHSAHD
						KHOAG	KHUAND

13 Portland, Ore. 97204; 319 S.W. Pine St., Fri, 8:45 A.M. \*Also conducts examinations at Boise, Idaho, in Apr. and Oct.; Klamath Falls, Ore, in May.

14 Seattle, Wash. 98104; 909 1st Avenue; Fri., 8:45 A.M. \*Also conducts examinations at Billings, Mont. in May; Missoula, Mont., Aug.; Great Falls, Mont. in Sept.; Spokane, Wash. in Apr. and Oct.

15 Denver, Colo. 80202; 19th Street between California and Stout Streets; 1st & 2nd Thurs., General, Advanced, 8 A.M.; Extra, 9 A.M.

\*Also conducts examinations at Albuquerque, N. Mex. in Apr. and Oct.; Rapid City, S. Dak. in May; Salt Lake City, Utah in Mar., June, Sept. and Dec.

16 St. Paul, Minn. 55101; 4th & Robert St.; Fri., 8:45 A.M. \*Also conducts examinations at Jamestown, N. Dak. in Oct.; Marquette, Mich. in May; Sioux Falls, S. Dak. in Mar., June, Sept. and Dec.

17 Kansas City, Mo. 64106; 601 E. 12th St.; Thurs. and

Fri., 8:30-11 A.M.

\*Also conducts examinations at Des Moines, Iowa in Mar., June, Sept. and Dec.; Omaha, Nebr. in Jan., Apr., July and Oct.; St. Louis, Mo. in Feb., May, Aug. and Nov.; Wichita, Kans. in Mar. and Sept.

18 Chicago, Ill. 60604; 219 South Dearborn St.; Fri., 9 A.M. \*Also conducts examinations at Davenport, Iowa in Jan., Apr., July and Oct.; Fort Wayne, Ind. in Feb., May, Aug. and Nov.; Indianapolis, Ind. in Feb., May, Aug., and Nov.; Louisville, Ky. in Feb., May, Aug. and Nov.; Milwaukee, Wisc. in Jan., Apr., July and Oct.

19 Detroit, Mich. 48226; Washington Blvd. & La Fayette

Street, Wed. and Fri., 9 A.M.

\*Also conducts examinations at Charleston, W. Va. in Mar., June, Sept, and Dec.; Cincinnati, Ohio in Feb., May, Aug. and Nov.; Cleveland, Ohio in Mar., June, Sept. and Dec.; Columbus, Ohio in Jan., Apr., July and Oct.; Grand Rapids, Mich. in Jan., Apr., July and Oct.

20 Buffalo, N.Y. 14203; Ellicott & Swan Streets; 1st & 3rd Fri., 9 a.m.

\*Also conducts examinations at Pittsburgh, Penna. in Feb., May, Aug. and Nov.; Syracuse, N.Y. in Jan., Apr., July and Oct.; Williamsport, Penna. in Mar., June, Sept. and Dec.

21 Honolulu, Hawaii 96808; 502 Federal Building; Tues. and Wed., 8 A.M. and by appointment.

\*Also conducts examinations at Hilo in Oct.; Lihue, Kauai in Nov.; Wailuka, Maui in Oct.

22 San Juan, P. R. 00903; 322 U. S. Post Office & Courthouse; Fri., 9 A.M. 23 Anchorage, Alaska 99501; 4th Avenue at F & G Streets;

Mon.-Fri., by appointment only. \*Also conducts examinations at Fairbanks in May

and Nov. 24 Washington, D.C. 20554; 1919 M St., N.W.; Fri., 9 A.M. and 1 P.M.

Gettysburg, Pa. 17325; 334 York St.; 1st & 3rd Tues. by appointment only.

#### IMPORTANT

Appointments for exams in these field points should be made in the previous month with the District Engineer incharge, who will then furnish the location, date and time of the test. He will probably require advance submission of the completed Form 610 and check or money order for \$4, payable to the FCC. (No appointment is needed at the regular offices unless so noted.)

#### MINUTES OF EXECUTIVE COMMITTEE MEETING

No. 325 January 1, 1969

Pursuant to due notice, the Executive Committee of The American Radio Relay League, Inc., met at the Everglades Hotel, Miami, Florida, at 9:40 A.M. January 18, 1969. Present: President Robert W. Denniston, WØDX, in the Chair; First Vice President Wayland M. Groves, W5NW; Directors Charles G. Compton, WØBUO, Harry J. Dannals, W2TUK, Noel B. Eaton, VE3CJ, and Carl L.

Smith, WØBWJ; and General Manager John Huntoon, W1LVQ. Also present was General Counsel Robert M. Booth, Jr., W3PS, and, for portions of the meeting, visiting Directors Charles J. Bolvin, W4LVV, Robert Y. Chapman, W1QV, Jean Gmelin, W6ZRJ, Alban Michel, W8WC, and Philip Spencer, W5LDH.

On motion of Mr. Dannals, affiliation was unanimously GRANTED to the following societies: Bow Radio Association Concord, N. H. Brandywine High School Amateur Radio Club

Wilmington, Del.

Greeneville Amateur Radio Club Greeneville, Tenn. Nassau College Amateur Satellite Tracking

Astronomy and Radio (NASTAR) Syosset, N. Y. Ridge High Amateur Radio Club

Basking Ridge, N. J. Schreiber Radio Club (H. S.)

Port Washington, N. Y. On motion of Mr. Smith, unanimously VOTED formally to approve the holding of a Pacific Division Convention in Sacramento, California, on June 13-15, 1969; a Rocky Mountain Division Convention in Salt Lake City, Utah, on July 4-6, 1969; a West Virginia State Convention at Jackson's Mill on July 5-6, 1969; a Roanoke Division Convention in Huntington, West Virginia, on October 11-12, 1969; and a Southwestern Division Convention in San Diego, California, on October 17-19, 1969.

On motion of Mr. Compton, Life Membership applications for the following were unanimously APPROVED:

William S. Deau, K5ZSC Richard Dundon, W7LIA/WA4VVE Marvin J. Fein, W2AH Robert W. Glines, K9HSL Harry Gourley, K7ESS George H. Greenberg, WB2YPN Walter P. Greenwood, WØIJA Theodore M. Hannah, K3CUI John H. Hardman, K2MVR. Conrad L. Helber, KØRAX Otis R. Hill, WA1IJV/K6MLZ Jack Johnson, WA5VZV Richard E. Johnston, K1QJD Joseph C. Kern, KIVWI William A. Koontz, W9POX



Mrs. Ruth Christian, WA4HED (and NØEXA in Navy MARS) is Broward County (Florida) Ham of the Year. The award, by directors of the Broward Amateur Radio Club, was presented by the president, C. Ivan Peterson, W4EOD, in recognition of her traffic handling in amateur and MARS nets.

Robert Leonard, W9HRY
R. L. Marquess, W5TTQ
Mark L. Potter, W9FBD
Plez Z. Reid, Jr., W1CCX
E. E. St. John, K6EV
Renny A. Smith, WA5CAW
Rubin Smulin, WA4YTO
George E. Sparrow, VE3BQN
William C. Voedisch, Jr., W1QKX
F. Clarke Walker, Jr., WN4HWM
R. J. Wallenborn, W4SJH
George J. Watts, WA6JKO

On motion of Mr. Smith, unanimously VOTED to approve the action of the President in expanding the membership of the VHF Repeater and the Contest Advisory Committees to nine amateurs each

On motion of Mr. Groves, unanimously VOTED to authorize the General Manager to execute a change of beneficiary, as necessary, in connection with the retirement annuity of Francis L. Higgins.

The Committee heard an extensive report from the ARRL General Counsel on the TVI-nuisance lawsuit against Ansel Gridley, W4GJO, and agreed that the League should continue to assist with background advice and guidance in the case as necessary to insure protection for amateur radio generally.

The Committee was in recess for luncheon from 1:45 to 2:35 p.m.

The Committee next examined in great detail the question of the establishment of an outgoing QSL bureau. On motion of Mr. Smith, unanimously VOTED that, after a careful review of the comprehensive presentation by the General Counsel and General Manager on the question of an outgoing QSL bureau, the Committee concludes that it would be in the best interests of amateur radio not to expand the existing system.

(During the course of its meeting the Committee discussed, without formal action, arrangements for the 1969 Board meeting, FM repeaters, accident insurance for directors and SCMs, Project Oscar, distinctive QSL cards for directors, and FCC regulations.)

There being no further business, the Committee adjourned, at 3:45 P.M.

John Huntoon, W1LVQ Secretary





Illinois — The Sterling-Rock Falls ARS is sponsoring a Hamfest that will be held at the Sterling Coliseum in Sterling, Ill. on Sunday, March 16. For more information write Sterling-Rock Falls ARS, P.O. Box 11, Sterling, Ill. 61081.

Maryland — The B&O/C&O Amateur Radio Club's 10th Annual Dinner-Dance will be held at the American Legion Hall in Arbutus, Maryland on April 19. Tickets are \$5.00 per person and must be submitted by April 5. Tickets and further information may be procured from Joseph W. Zorzie, W3LBC, B&O/C&O RRS ARC, B&O Central Bldg. 107, Baltimore, Md. 21201.

Michigan — The Blossomland ARA will hold its annual auction on Sunday, March 16 at the Downtowner Restaurant, 69 Wall Street, Benton Harbor, Mich. The auction will run from 10:00 a.m. to 5:00 p.m. Anyone is invited to bring anything electronic that they would like to sell or have auctioned off. Three call-in frequencies will be used: 146.94 and 52.535 MHz. for f.m., and 2.930 MHz. for s.s.b. Station call is W8MAI. Free parking is available. Write for an information bulletin and map from W8AEF, 653 Pearl Ave., Bridgman, Michigan 49106.

New Jersey. The Key Klickers of Stirling, N. J. will hold their annual Ham Auction on Friday evening, April 11 at the Central School Gymnasium, Central School, Stirling, N. J. The event features three top auctioneers working simultaneously and refreshments for all. Come early the show starts at 8:00 r.m. For further information, maps and talk-in, call or write Van, W2DLT, 201-647-3325 after 10:00 r.m. or at 302 Passaic Avenue, Stirling, N. J. 07980. Talk-in stations on 146.94 f.m. and 145.26 a.m. Come out for an evening of fun and bring your excess gear along.

for an evening of fun and bring your excess gear along.

New Jersey — Annual W2-DX Round-up Saturday
March 22 (Saturday prior to LEEE Convention) at Holiday
Inn of Newark, 430 North Broad St., Newark, N. J. Starts
1:00 P.M. Tickets basis — afternoon program only, or total
package with prime rib banquet. Afternoon program will
include talks on speech processing, antenna performance,
DX panel on "how to." Conveniently reached by train,
subway, car and bus. Further details call W2LA. Also call
201-226-4545 or 212-344-2997, both daytime.

New Jersey — The annual spring auction of the Raritan

New Jersey — The annual spring auction of the Raritan Bay Radio Amateurs, Inc., will be held on Sunday, March 23 at Spezzi's Restaurant, Washington Rd., Sayreville, N. J. These events, held each spring and fall, regularly attract amateurs from the entire eastern seaboard. Further information from box 73, Sayreville, New Jersey 08872.

New York — Annual Luncheon in connection with the SSB Amateur Radio Exhibits will be held Tuesday, March 25 in the East Room of the Statler-Hilton Hotel, New York City. Send reservations (\$7.00) to Mr. Mark Devaney, W2NQR, Room 1064, 99 Park Avenue, New York, N. Y. 10016.

New York - See W2-DX Round-up under "New Jer-

New York — The tenth annual New York State Southern Tier Hamfest sponsored by the IBM ARC, QCWA, AREC and alfiliated clubs will be held on April 19 at St. John's Memorial Center in Johnson City, N. Y., starting at 1:00 P.M. Adult tickets \$4.50 each and student tickets are \$2.50. Advance sale only. Closing date on ticket sales is April 16. Afternoon activities include speeches, displays and contests. Surprise events throughout the day. Banquet/dinner promptly at 7:00 P.M. Tickets and full particulars may be obtained from ticket chairman, Joe Kuntz, WA2ZTY, 1020 Forest Rd., Endwell, N. Y. 13760.

New York — RAGS is sponsoring its annual hamfest on March 29. W2FR can supply the details and tickets.

Texas — The Midland ARC, W5QGG, of Midland, Texas has scheduled its annual Swapfest for Sunday, March 23 in the Midland County Exhibition Bldg, An informal dance will be held Saturday night, March 22. Further information and advance registration forms may be obtained by writing P.O. Box 967, Midland, Texas 79701.

# Strays

Every seven or eight years, new metallic automobile license plates are issued in Hawaii. This year, 1969, new call plates will be issued and those collectors of ham call plates wishing to obtain old KH6 plates should contact any Hawaiian station or the Honolulu Amateur Radio Club, P.O. Box 2868, Honolulu, Hawaii 96803, which has undertaken this distribution as a club project. Correspondence to the KH6 should be accompanied with an s.a.s.e. Requests for KH6 plates should be accompanied with \$1.00 or 10 IRCs for surface mailing. All requests should be received before 31 March 1969.

- KH6BZI

#### RULES FOR LIFE MEMBERSHIP

 The Board of Directors has established a provision for Life Membership in The American Radio Relay League, Inc., effective August 1, 1967.

 Life Membership is granted only by the Executive Committee, upon proper application from a Full (U. S. or Canadian licensed) Member.


3. The Life Membership fee is twenty times the annual dues rate, or currently \$130.

4. An applicant may choose an alternative time-payment plan of 8 quarterly instalments, \$16.25 each. In such instance he will be provided an interim two-year Full Membership certificate. Upon completion of the payments, Life Membership will be granted.

5. Life Memberships are non-transferable, and dues payments are non-refundable. In the event an applicant is unable to complete payments on the instalment plan, he will be given a term of membership, at the annual dues rate, commensurate with payments received.

6. Other licensed amateurs in the same family, and at the same address, of a Life Member may retain or obtain Family Membership upon payment of the annual dues of \$1, but without receipt of QST. The dues of the Family Member may be prepaid for any number of years in advance, but there is no special rate.

 Application forms are available upon request from the Secretary, ARRL, Newington, Conn. 06111.



DXpeditions go everywhere these days . . . this photo shows one to Wyoming sponsored by the Utah DX Association. The group sponsored a previous DXpedition to Nevada—both were attempts to put the states on-the-air for stations outside the U.S.

#### "It Seems to Us ..."

(Continued from page 9)

where you can lay hands on it quickly in an emergency. We will be allowed to transmit

soon and then you will need it."

The object was duly received at Hq. The Editor, fully mindful of the historic significance of the occasion, took the instrument to one of the first Board meetings in New York, May 3, 1919, subsequently duly reporting in QST that "each face noticeably blanched when the awful Wouff Hong was . . . laid on the table." By an action still a part of the League's official records, that Board voted that the Wouff Hong be framed and hung in the office of the Secretary of the League. There it remains to this day.

We know the significance of the Wouff Hong. We don't know the significance of its weird shape. Not even the beloved T.O.M. (revealed, after his death, as none other than our first president, Hiram Percy Maxim) ever explained that. Nor was the precise manner of its use ever prescribed, although it perhaps may be guessed with a little imagination. But as the years passed, it continued to grow in the affections of amateurs the country over, oldtimer and youngster alike. It became the inspiration of the Royal Order of the Wouff Hong, the amateur secret society of ARRL convention. Today, it is thoroughly entrenched in the lore of amateur radio as its most sacred symbol.

The Woulf Hong! — see it when you next visit ARRL Hq.

### Strays 🐒



This is WA3EQM, an Extra Class licensee at age 14.
Brad is a past president of the St. Paul's School for Boys
Amateur Radio Club and currently attends Baltimore
Polytechnic Institute.

# I.A.R.U. News

INTERNATIONAL AMATEUR RADIO UNION, THE GLOBAL FEDERATION OF NATIONAL NON-COMMERCIAL AMATEUR RADIO SOCIETIES FOR THE PROMOTION AND CO-ORDINATION OF TWO-WAY AMATEUR RADIO COMMUNICATION

#### **NEW MEMBERS**

Bringing membership to an all-time high of 80, the International Amateur Radio Union admitted amateur radio societies in Mauritius and Surinam. The Vereniging van Radioamateurs in Suriname now represents PZ amateurs in the Union. In fact, all 41 amateur licensees in Surinam are VRAS members! Radio amateurs in Mauritius, Agalega, St. Brandon, and Rodrigues Islands are represented by the Mauritius Amateur Radio Society. Application for IARU membership was made by MARS on March 12, 1968—the date on which Mauritius became an independent country.

#### INDONESIA

As has been reported earlier, the ban on international amateur radio communications between Indonesian amateurs and the rest of the world has been lifted. However, Indonesian telecommunications authorities wish it to be known that presently the only call signs valid for DX QSOs are YBs. YC and YD calls are restricted to use within Indonesia, and PK8 prefixes are illegal. Indonesian authorities are particularly anxious that no contacts be made with the illegal stations using the PK8 prefix.

#### B.A.R.T.G. SPRING RTTY CONTEST

The British Amateur Radio Teletype Group is sponsoring a spring RTTY contest that will run from 0200 GMT March 15 to 0200 GMT March 17, 1969. The total contest period is 48 hours but no more than 36 hours of operation is permitted. Time spent in listening counts as operating time. The 12-hour non-operating period can be taken at any time during the contest, but "off periods" may not be less than two hours at a time. Times on and off the air must be summarized on the log and score sheets. Stations may not be contacted more than once on any one band (80 through 10 meters), although additional contacts may be made with the same station if a different band is used. Use the ARRL country list for country status. However, KL7, KH6, and VO will be considered as separate countries. The message exchange will consist of message number, report (RST) time in GMT, country and continent. All two-way RTTY contacts with stations in one's own country will earn two points, with stations outside one's own country earning ten points. All stations will receive a bonus of 200

points per country, including their own. Scoring will be done as follows: (A) Two-way exchange points times total countries worked. (B) Total country points, times number of continents worked. Add A and B for total score. Use one log for each band and indicate any rest periods. Logs must contain band, message number, time in GMT and continents plus exchange points claimed. All logs must be received by May 5, 1969 to qualify. Certificates will be awarded to the top two scorers in each country. The decision of the judges is final and no correspondence can be entered into in respect to incorrect entries. This is to enable the scores to be worked out more quickly and should result in more speedy publication of the results. Send your logs to Ted Double, G8CDW, B.A.R.T.G. Contest Manager, 33B, Windmill Hill, Enfield, Middlesex, England.

#### NOTES

The following addresses supersede those shown in "QSL Bureaus of the World" which appeared in the December 1968 column. Germany: DARC QSL Bureau, P.O. Box 86 03 20, D 8 Munich 86. Faroe Islands: OY-Bureau, Sofus



Mauritius Amateur Radio Society member Mico Palmyre helps with the assembly of the Johnson Viking Ranger II transmitter kit presented to the Society. Mico has already passed the Mauritius amateur license examination, and hopes to be on the air soon, when he has passed the Morse test.

Rubeksen, OY3B, Undir Svartafossi, DK-3800 Torshavn.

VERONA, IARU society in the Netherlands Antilles, reports that the amateur call sign system has been revised so that each of the six islands is now designated by a digit: Curacao-PJ2, Aruba-PJ3, Bonaire-PJ4, St. Eustatius-PJ5, Saba-PJ6, and St. Maarten-PJ7. PJ8 and PJ9 are issued to alien non-residents and PJ1 and PJØ will be used on special occasions.

#### AMATEUR RADIO EDUCATION

The promotion of amateur radio, and the training of neophytes is a universal and necessary activity if amateur radio is to remain strong. In Nigeria, four members of the Nigerian Amateur Radio Society who are also on the staff of Ahmadu Bello University have started a program to interest students. Morse classes are again being run for the second year; elementary radio theory classes will be arranged if there is sufficient demand. 5N2AAF reports, "With the first term of the new university session just beginning it is hoped that students will not devote so much attention to their work that they will have no time for a new hobby, amateur radio!"

Another step in training new amateurs is the training of instructors. Recently, the *Central Radio Club of Bulgaria* sponsored a seminar in Sofia for the benefit of district radio club instructors. The purpose of the seminar was to help




William B. Hussey, U.S. Charge d'Affaires a.i. presents a transmitter donated to the Mauritius Amateur Radio Society through ARRL's Project DARE (Developing Amateur Radio Everywhere). At the ceremony, held at the U.S. Embassy, Port Louis, were (I. to r.) VQ8CI, VQ8CJ, VQ8CC, Mico Palmyre, Mr. Hussey, VQ8AD (MARS Chairman), VQ8AH, and Samuel Boyjonauth.

instructors improve their methods of teaching. Construction practice, h.f. and v.h.f. operating, contests, transmitter hunting, as well as the organization, conducting and judging of competitions was discussed and various practical exercises were included. (Tnx Region I Bulletin.)



# Strays

Plan to include the Single Sideband Show in your activities during the IEEE convention this year? It's being held again in 1969 on Tuesday, March 25, from noon to 9:00 P.M. in the Penn Top Room, Statler-Hilton Hotel, Seventh Ave. at 33rd St. in N.Y.C.



WØDAK takes pride in his all-homebrew console shown above. Gene rationalizes the two kits included by saying "they replaced equivalent homebrew unitsl

The Staten Island Amateur Radio Association, SIARA, will celebrate 50 years of amateur radio on Staten Island aboard a Staten Island Ferryboat, for a 16-hour period on Saturday, Mar. 1, 1969. In addition to operating 2 20-75 meters, an amateur-TV hookup between the boat and the ferry terminal will be in operation. A special certificate or QSL will be issued for contracts with the club (W2CWW). Special permission for the event has been obtained from the New York City officials.

St. Louis area hams, want to join a charter bus trip to the Dayton Hamfest? WAØVMP is trying to locate 39 hams to charter a Greyhound bus (their newest coach, complete with air conditioning, lavatory and five-position reclining seats!) to attend the one-day affair. Contact him at 4350 Heidelberg, St. Louis, Missouri 63123.

During the recent Apollo 8 flight, astronomers at Foothill College observatory were observing the moon and noticed three mysterious light spots or streaks on the dark side of the moon. The sightings were radioed by ham radio via "Astronet" and eventually to the astronauts in Apollo 8. No word on whether or not the astronauts had time or luck to check out the sightings. However, ham radio furnished the important link between the astronomers and Mission Control in Houston, Texas.

March 1969 73

<sup>&</sup>lt;sup>1</sup> Calkins and Guter, "Astronet," QST, February 1966 page 50.



# Correspondence From Members-

The publishers of QST assume no responsibility for statements made herein by correspondents.

#### PIANO HARMONICS?

¶ I had begun to doubt my senses and to lose faith in Farady and Maxwell because, for some weeks running I had been bothered on my c.w. schedules with crashes of interference that seemed somehow connected with the wife's piano playing.

The piano is two rooms away from the shack and, although it's a mechanical device, with long metal strings over a metal bridge, vibrating in the earth's magnetic field—"Oh no! A harmonic on 20 meters? Impossible! Yet, it seemed strange that I got that particular type of interference or noise only when

she was playing the piano.

Then one night I decided to have it out with that piano even if I had to take it apart. The XYL was playing the "Raindrop Prelude" (Chopin Opus 28, Nr. 15). This isn't a particularly loud or dynamic number but there's a persistant and repetitive "A flat" to it and my noise crashes were synchronized with that one note. - Stop everything! First a frequency check. -- "Nope, the same thing on all bands." So, turning up the receiver gain so I could hear it from the music room, I plunked that suspicious A flat. - Now how in the name of Hertz?" I rolled my head ceilingward while I pondered things like electromagnetic induction, contact potential, thermoelectricity — thermo — thermo — "That's it! Thermostat." Sure enough, a slight twist of the temperature setting and the noise disappeared. The spring in that darn thing is tuned to A flat and, when its contacts are just about to "make," their slight vibration, caused by the piano note, produces arcing. Very minute arcing, to be sure.

Another case of troublesome interference cleared up, Watson. A grand piano is indeed an entirely mechanical device. — W. Conley Smith, K6DYX,

Monterey, Calif.

#### **BAND MARKERS**

¶ I fully agree with Mr. James A. Gundry, W8BW, that the logical place for the W1AW code practice sessions is 25 kHz. in from the band edges. (January 1969)

This would give the Extras an additional four kHz., or so, of their band, and most Generals will stay a kHz. above the demarcation. This should be the closest thing to a clear channel yet. — John E. Ball, Sr., W5REL, Slidell, La.

[EDITOR'S NOTE: See Op News this month.]

#### UNITED FRONT

¶ Of late the amateur radiotelephone signal interference problem in the low end of 7 MHz. is getting worse. I can understand the problems of fighting the commercial signals, but must we suffer in our own ranks? An a.m. telephony signal uses up space where five or six telegraphy contacts could be successfully taking place and the calls I listen to on a.m. telephony are amateurs who should be aware of the precedents they are establishing.

When the time comes for the commercial interests to begin nibbling at our precious frequencies it would sit much better if all of us in Region Two could present a somewhat united front in terms of band usage. A good place to start would be in our own neighborhood if it is at all possible. — Herbert A. M. Luther, W5WQN, Bryan, Texas.

#### **UPGRADING**

¶ It was largely thru your effort and the challenge "because it was there" that brought the Extra ticket and the ultimate two-letter call. "They" will cuss and discuss for some time to come—but those uncluttered band segments sure do sound good and others will want to be there too. Keep it up!—Ed Vosicky, WØJT, Overland Park, Kansas.

¶ The position of many persons not in favor of incentive licensing was that a lot of us Advanced Class holders were simply in favor of incentive licensing just because of the "grandfather rights" that we would automatically enjoy.

For the record, I did get off my butt and did some studying and now hold the Extra Class license (also

I am now WØJS instead of WØRZU).

A very good friend of mine WØVSZ (who is now WØHB), also held the Advanced ticket and campaigned in favor of incentive licensing. He also now has the Extra Class license.

So, you see, some of those people don't know

everything after all.

Congratulations to the ARRL for pushing incentive licensing! I now know more about the technical side of ham radio than I otherwise would—just because there was some "incentive."—Edward P. Hardt, WØJS, Minneapolis, Minn.

¶ Somewhere along the line during the past few years, the FCC has seen fit to legislate me out of my former rights (old Class A) to occupy all amateur frequencies and make me a second-class lid. Frankly, I believe a proper presentation to the courts would restore all of my rights and reverse the present

policy.

However, I do not intend to make a contest of this hecause class-distinction does not belong in amateur radio and if scorn is heaped on me for only having an Advanced ticket, then I must bear the burden. I'll only talk with the other bums with Advanced tickets and I shall ignore the Extra Class ops. If enough of us lids will adopt the same line of thought and voluntarily restrict ourselves, then W1AW can operate code practice sessions 20 kHz. inside the band without fear of being QRM'd. Why? The Extras will soon get tired of talking with one another and they eventually will require only 5 kHz. of the band.

Thus, they need not worry about undeserved scorn and ridicule generated by class distinction. Most of it will be self-generated. — Doug Rice, WA4NZI/WIFQX, Plantation, Florida.

¶ Any hobby to be worth its while, needs certain goals or incentives that should be met in order to give one a feeling of accomplishment. What purpose is there for a higher-class license if the General Class ticket gives one all the privileges associated with amateur radio? . . . Citizens Banders will never have the feeling of accomplishment we "hams" can have because there are no goals to be attained in the operation of CB radio. — Joseph H. Bevaque, WB8CEQ/G, FPO, San Francisco, Calif.

• What goes on up there? Now with all your, and the FCC's scheme of incentive licensing you've got me back grinding away at the code! I thought after I'd gone through Novice, Technician, General, and recently the Advanced, I'd be able to sit back and rest on my laurels. Now it's the Extra Class dangling in front of me!

I'm over seventy and now I'm back in the student class again, thanks to you!

Keep up those code practice sessions, especially the 20-25 w.p.m. I may still be able to get that Extra Class if I live long enough! — Fred E. Ennis, W3RXS, Salisbury, Md.

#### **PREJUDICE**

In that long-standing argument between amateur radio constructors and operators, the constructors seem to have had the most to say lately, and that is usually in disparagement of the operators. The more extreme of these factions of hams might consider the example of their counterparts in the field of photography and similarly resolve their differences. In reading any photography magazine one can readily see that photography "constructors" (technicians) and photography "operators" (artists) understand and acknowledge each others' necessary and complementary contribution to the science and art of photography. Isn't it strange that only hams, practicing the science and art of telecommunications, cannot communicate with each other toward the same end?

Perhaps this is partly because the result of the amateur radio constructor's efforts are right there in front of him and are easy to see and appreciate. The value of the operator's contribution, on the other hand, may be mainly potential and less easily appreciated. But when the chips are down, and our national security is threatened, in our first line of defense are the operators of complex military electronic equipment such as no ham constructor could build at home. . . . Because those operators already in regular armed forces service are inadequate for the vastly expanded facilities necessary during extensive hostilities, the reservoir of amateur radio operators (and technicians) becomes a national defense asset as important as our oil reserves and mothballed fighting ships. . . . - B. Frank Borsody, K4EC/W2AYN, Palmetto, Fla.

 $\P$  Would someone please inform me as to what divine rights W $\emptyset$ HQW has in calling appliance operators "a microphone-nappy bunch of lids" in the August issue of  $OST_{?}^{*}$ 

It is just this type of arrogant rudeness that is spoiling amateur radio today. . . .

There are many facets to amateur radio and I am getting sick and tired of the prevailing intolerance of a.m.er's running down s.s.b., both running down c.w., and vice-versa. There should be room for everyone if hams curb their prejudices. — R. T. Knight, VE7BWA, Trail, B.C.

#### WIAW's NEW FREQUENCY

¶ Anyone who believes restrictive licensing has helped clean up the bands, is invited to come to California and try to copy the 40-meter ARRL code practice through the "Extra Class" lids who can't find a free frequency elsewhere.

Even using the .4kc. position of my R4A, they have been causing enough QRM to make copy almost impossible.

I am not prone to writing letters in haste, however, the frequency with which it is impossible to copy W1AW because of QRM requires some comment, especially since the "cream of our crop" is causing the problem.—Dr. Lawrence A. Edler, WB6MVK, Santa Cruz, Calif.

As an aspiring Extra, I have been listening faithfully to W1AW code sessions at 3.520 MHz., which is almost always the best frequency here. Nearly every night I experience terrific QRM from stations near 3.520 MHz. Along with most phone operators I have no c.w. filter in my transceiver, only selectable sidebands, so selectivity is part of the problem. However, this band segment is populated nowadays exclusively by Extras and the lack of consideration of these top operators for their fellows who are trying to work up the ladder is an egregious example of what amateur radio should not be. They are all too fast for me to copy at present or I would send QSLs individually requesting a little room at practice time. . . . - Frederick C. Grant, WB4ELZ, Newport News, Virginia.

¶ Before the effective date of the ruling which keeps all transmissions except those of the Amateur Extra licensees away from W1AW's code practice signals my attempts to pick out the code practice signals on 80 and 40 meters were hindered by QRM which seemed to cover all frequencies near that of the W1AW carrier.

Last night's experience was quite different. The QRM was no longer bothersome. It was as though transmissions were being kept farther away from the W1AW carrier.

Knowing that my rather simple, none-too-selective receiver makes me a rather hard-to-please SWL, I want to say that the Extras were very considerate last night. — George T. Phillips, Westlake. Ohio.

¶ I find one thing very difficult to understand and that is why some hams just seem to wait for your signals to start and WHAM — they're right on top of your frequency. . . . I wonder what kind of people these inconsiderate and rude hams must be. Maybe if others did not respond to their signals, things would clear up. — James M. Carroll, W1UYL, Lynn, Mass.

#### NOVICE ACCENT

I have read the reprint of the article "Your Novice Accent" and find that I make some of the mistakes you point out. One thing I do is send R R after my call in a QSO. If you remember your first QSOs and how nervous you were when you answered a CQ and found that someone was actually calling you, you might understand how a Novice would send R R (I heard you, I really did). Another mistake I make is to use punctuation marks during a QSO. I feel by using these punctuation marks I might become more proficient in their use.

I might say in closing that the Novice is bound to make mistakes; and it is only by these mistakes that he will learn. — Robert S. Milman, WN6MNQ,

Woodland Hills, California



#### CONDUCTED BY LOUISE RAMSEY MOREAU,\* WB6BBO

#### The Art of Ragchewing

I' has been said that one of the most colorless experiences in life is standing in a reception line smiling, shaking hands, and saying the same polite nothings to person after person, so that in retrospect, everything and everybody is just a blurr with no particularly outstanding personality. What a relief it would be to have someone say something that wasn't in the correct conventional rut.

We run into this "reception line" technique far too often in our amateur operating. In particular during the Novice part of the hobby, but quite regularly after we have earned our higher-level licenses. True, some of us truly enjoy logging a great many short contacts in a single period of operating, and if the next day is going to be an easy one with little or no responsibility such as work or school we log them far into the night. The QSLs flow in, we paper our shack wall, but when we look them over do we really know anything about these many people we have worked other than a name and signal report?

One of the real arts of amateur radio operation. and a privilege granted to our service, is ragchewing. This skill goes beyond the signal report, name and what sort of equipment we are using, it is a reflection of our ability to chat with a key and can begin as easily as any conversation. For the Novice this isn't too easy. As beginners we have to think out all the proper forms we must use, and because we must adjust to talking with our fingers and spell out all the words we shy away from using anything but a fixed formula. It's so easy to fall in to the mold and follow the tried and true conventional technique. But the one way of really getting to know people is by talking to them. In this day of "projecting" it isn't too hard to cut loose from the standardized name, location, signal report, followed by a second transmission of an inventory list, it is as simple as following the urge to break the monotony of the reception line. There was one Novice who abandoned the etiquette of "so back to you" or "what say?" and ended the transmission with "How many crimes have you committed today?" And back came the reply "Sorry no crimes, I wouldn't dare. I am a policeman." That was all that was needed to start a ragchew that ended only when skip changed.

Nothing can quite equal the wonderful moment when we receive our license, nor can anything equal the agony of buck fever in that first

\*YL Editor, QST, Please send all news notes to WB6BBO's home address; 1036 East Boston St., Altadena, Calif. 91001.

contact, but following these two extremes come the exciting experiences when we settle down to making friends on the air. We can accomplish these meetings in the formal "reception line" manner, or, by extending the second or third transmission with some comment or question build up a wall full of cards that have a personality on almost every one. Thus, when we are asked, as we always are, by our truly curious unlicensed friends "What do you talk about?" our answers are colored by the many things we have said that are beyond the "rig hr" form of operating. Ragchewing is not the exclusive pleasure of the high-speed c.w. operators, or of the phone man, it is for everyone who breaks out of the "reception line" formality into one of the most pleasant and rewarding phases of amateur radio.

### K5BNH and K5TEY presented ARRL Award of Merit

'Two women amateur radio operators of the West Gulf Division recently received the ARRL Certificate of Merit which is awarded for "outstanding service."

Bea Winnett, K5BNH, who was licensed in 1955, became interested in traffic handling right after receiving her General Class license. Since then, she has made BPL 14 times in 15 months. A member of the 7290 and 3961 traffic nets, Bea also is active on the Eye Bank Net, TYLRUN, and Navy MARS. She received an ARRL Public Service Award for her work during Hurricane Beulah in 1967, and has given valued assistance during many North Texas Emergencies.



Nina Walker, K5TEY

Nina Walker, K5TEY, was licensed in 1959, and is another YL who immediately became actively involved in public service and emergency communications. She is active on the North American s.s.b., 20 Meter Interstate, and 7290 traffic nets. Also Nina participates in the Sooner Traffic net, the Oklahoma, Kansas, and the Arkansas Post Office Nets, and Navy MARS.

The ARRL Certificate of Merit that was presented to each of these YLs is the most recent recognition of their contributions to public service.

#### "Across the Line in '69"

If you are planning to go "across the line" there are just two months left. Be sure to remember to bring those "swaps." For those who are still toying with the idea remember that this is the only annual affair that is for YLs only. It is the best way to combine vacation with a good gabfest and excellent entertainment all about our favorite topic — Amateur Radio. If you have put it off remember the dates are May 16, 17, 18, 1969, the place is Toronto at the Canadiana Motor Hotel. Send your registrations to Doree Butler, VE3EUV, Apt. 501, 38 Clarkluke Cr. Willowdale, Ontario, Canada.

Please remember also that if you plan to operate portable it is getting very late to apply for those operating privileges from the Office of Transport!



MINOW Net Certificate

#### Meet the Club - The MINOWs

In September 1962 a group of YLs in northwestern United States started an informal meetand-talk net. By May of the following year the MINOW net had become a formal on-the-air club.

The northwestern part of this country isn't exactly a vast undeveloped frontier, far from it, but it does cover a good deal of territory. The gals living in the states of Montana, Idaho, Nevada, Oregon, and Washington decided to use the first letters of the names of the states where they were located for the name of the club, and thus show the area it covered.

The MINOW net has a membership of over 50 YLs who meet each Friday on 3.913 MHz., at 1600 GMT, and later on 14.313 MHz. at 1830 GMT. Both nets welcome any YL who would like to participate. Membership in the MINOW club is restricted to women operators who live in the states' designated by the club name. The MINOWs hold two off-theair meetings each year: the annual spring picnic, when officers for the coming year are elected, and the Bazaar at the Walla Walla, Hamfest.

The MINOW net certificate is available to U.S.



Bea Winnett, K5BNH

stations who send log confirmation of working 6 MINOW members, with 3 of the states represented; to DX stations submitting confirmation of contact with three members. Custodian is Frieda Raymond, K7PVG, in Richland, Washington.

#### YL ISSB

International in scope and membership, and with the motto "We believe in the dignity of man," the ISSB started existence as a YL organization. V. Magree, K4ICA, founded the group with the idea of a world-wide YL association in mind. In the early days the women met once a week for a couple of hours. Soon there was a demand from the OMs to be allowed to join them, and she opened the membership to all those who were interested in maintaining the spirit of the group.

Because of the international completion, as well as their interest in the service to others, the ISSB have made truly outstanding contributions to the public service in times of emergency.

Membership is not limited to operators of s.s.b. alone, there are many c.w. members, and it doesn't take a kilowatt to join the net.

It is unique that this very active net that was originally organized by a YL for YLs have elected a woman as their president for the first time in the year 1969. Jessie Billon, WA60ET, is the first woman besides the founder, K4ICA, to guide the ISSB membership since its organization.



Caroline Gmelin, K6BGM getting an explanation of the Navy MARS set up at SAROC, January 1969



#### CONDUCTED BY BILL SMITH, \* WB4HIP

#### R.F. Hazards

CONSIDERABLE interest is being expressed in the amateur u.h.f. bands. There is much to be learned at these frequencies, including possible physical dangers from r.f. absorption. David Oliva, K9CNN, has brought to my attention a recent paper published in Electro-Technology concerning r.f. effects on humans and other living matter. The paper was written by Henry M. Hoffart, of General Electric's Missile and Space Division. The highlights of his paper are especially noteworthy to those using the u.h.f. bands.

The communications industry has become quite interested in the effects of r.f. on men working with microwave equipment. There is limited knowledge of the subject, but some engineers are concerned that more positive safety precautions are not being taken. Such safeguards as shielded work areas and r.f. intensity monitors have been

Man is most susceptible to r.f. in the 1000 to 3000-MHz. frequency range. This includes our 1215, 2300 and 3300-MHz. bands. These frequencies cause the most concern because of the propagation wavelength in relation to a man's physical height. Standing erect, we are most susceptible to vertical or circular polarized fields. The thermal effects of r.f. exposure depend upon frequency and intensity. The eyes and reproductive organs are the most likely to be damaged, but also included is the nervous system and muscle tissue. The radiation causes only a slight increase in skin temperature and may go undetected.

R.f. radiation may be reflected, absorbed or passed through. Sensory elements of the body are located primarily in skin tissue. Therefore, Hoffart says, frequencies below 1000 MHz. are considered extremely hazardous because the radiation will not be detected by the surface sensory system. Skin tissue may absorb as much as 40 percent of the r.f. arriving at the body surface! This r.f. appears as heat.

According to Hoffart, our ability to dissipate this heat and minimize radiation hazards depends upon many factors. Included are humidity, air temperature and circulation, clothing and so forth. Sedatives and tranquillizers also interfere with the body's ability to regulate temperature and lose heat.

In a recent issue of *Ham Radio*, WB6IOM warned against improper handling of high power
\*Send reports and correspondence to Bill Smith WB4HIP, ARRL, 225 Main St., Newington, Conn. 06111.

at 1296 MHz. He says the most danger exists near the feedpoint of a parabolic reflector (dish), open connectors or any other physically small radiating device. It is good practice to not walk in front of an antenna under power, and never look into the energized feedpoint at close range. The eye has no nerve to warn against heating.

Reading the full article by Hoffart in the November, 1968 issue of *Electro-Technology* is suggested for those using our u.h.f. bands, especially with high power and narrow-beam width antennas.

#### Solar Peak Comina?

There are indications that solar cycle 20 may yet offer some surprises. It was thought the cycle peaked last summer. The lull in 50-MHz. f-layer activity during October and November supported this belief. But strange things have been happening.

The "educated guesses" are now that present cycle 20 is behaving much like cycle 17 of the mid 1930s. That cycle had two peaks, coming some 12 months apart. Historically, solar cycles may have a secondary peak, coming as much as three years after the primary. However, cycle 20 appears to differ. The peak last summer had a smoothed sunspot count of 110 to 120, just below what has been shown necessary for regular 50-MHz. f-layer openings.



Using a crystal-controlled 2C39 transmitter on 2304 MHz., WA4HGN covered a 117-mile path from this mountaintop near Camden, Tenn., to W4HK, Collier-ville, Tenn. The dish is 2½ feet in diameter. The KWM-2 was used for 75-meter liaison.

suggested.

Don Lund, WAØIQN, whose occupation is studying the sun's behavior for ESSA at Boulder, Colorado, says it is possible that cycle 20 will reach a primary peak this coming summer and a smoothed count of 200, if the present level of solar activity continues. A 200 count is comparable with cycle 19 when 50 MHz, was open the world-around. Don's estimate is based on current (January) solar activity. After an October and November lull the sun sprang back to life in December. He cautions that relatively little is yet known about solar predictions and that the current activity could be short-lived.

There is, however, a suggestion that six meters will be open fairly often this summer between the southeastern states and South America, and the west coast and Hawaii, via f-laper. We should encourage ZK1AA, 5W1AR and others operating 50-MHz. beacons in the Pacific to continue. Other paths should not be ignored, either. All of this lends hope that transequatorial and auroral scatter may also be exceptionally good this spring and next fall.

#### Another Moonbounce First

On the morning of January 10th, Mike Staal, K6MYC, and Dick Hart, KØMQS, scored another first when they contacted via the moon on 144-MHz. s.s.b.

Their contact is the first using two-way s.s.b. and strictly amateur-type antennas. There have been previous two-way s.s.b. moonbounce contacts, but always with a large dish not of amateur construction on at least one end of the path. K6MYC's antenna is a 160-element collinear, mounted on the roof of his Saratoga home.  $K\emptyset MIQS$ 's antenna is an eightwire rhombic stack, over 700 feet long, on a Cedar Falls, Iowa hilltop. The antenna's gain exceeds 30 db. over isotropic at the favored elevation angle. Both stations run kilowatt amplifiers.

The s.s.b. signals were excellent, rising well above the noise, and readable enough so that the stations were able to arrange a 75-meter schedule for later in the day. They worked on 144-MHz. c.w. via the moon again on Jan. 22, at 0300 GMT.

#### OVS and Operating News

50 MHz. came back to life during December following a disappointing late fall. We have previously reported some of the DX worked, but here is a look at the entire month. On the first, W2UTH worked ZD8NK on Ascension Island at 1515 GMT, but the African faded before he could be worked by others. On the 2nd, KV4F and TE into Argentina and W1ELP reported hearing W6ABN, briefly at 1855 GMT. The 4th found 50 MHz, open between Hawaii and California and Arizona. KH6EQF worked several stations in those states between 1900 and 2015 GMT. KH6EQF was again heard in southern California on the 5th, 1930 to 2010 GMT, and at WA7GFP, Oregon. On Dec. 6th, W6NIT, K6SEK and WB6NVF heard the beacon signal of ZK1AA, Cook Islands, over a 4500-mile path. ZK1AA was copied from 0125 to 0220, and 0300 to 0310 GMT. ZK1AA was also heard in California on Dec. 8, 9, 10, 21, 22, 24, 25, 26 and 28! There were no contacts reported with the Cook Island station. Thanks to W6ABN for the reports on ZK1AA.

I'd like to make a comment or two on beacon transmissions at this point. There are pros and cons to their operation. On the plus side, many openings would undoubtedly be missed if the beacons were not operating, but the operators of these beacons should likewise be encouraged to listen at regular intervals for answers. However, we must recognize the time zone differences and consider that it isn't



This is Hank Blodgett, W2UTH, who worked ZD8NK on 50-MHz. Dec. 1st. Hank is also the author of the Jan. QST article on converting the SB-200 to 50 MHz.

always possible to be on hand when the band is open. Some of us do work for a living! We should all encourage use of 50 MHz. in DX locations, and loope that the contacts will take care of themselves.

On Dec. 24, WB6UYG reports an opening to Hawaii from 0325 to 0520 GMT with KH6NS being worked. Christmas day, W6DPD and others worked KH6NS, while in the east, VE2AIO and K1AGB worked HK3OK in Colombia between 1458 and 1528 GMT. VE2AIO also heard K1IKN, W3KWH and W8GZ on backscatter from the South Atlantic. VE2AIO heard backscatter from the same area on the 26th. Also on the 25th, KV4FU found WØFFP and WØEKB ragchewing in Iowa. KV4FU worked both, then Nebraska and Wisconsin, between 1555 and 1632 GMT.

KV4FU reports renewed TE activity. On Jan. 10th and 11th Bob noted South American t.v. between 2215 and 0230 GMT. On the 12th and 13th CE3QG's code wheel was copied. Jan. 14th was quiet, but on the 15th, KV4FU worked [CX5AAP, Uruguay, on a.m. at 0050 GMT. Bob also worked OA4BR, 0140 GMT, and OA4C, 0220 GMT, both in Peru. Do I hear rotors turning south again?

The winter  $E_s$  season was not nearly as good in many areas this year as in some previous years.  $E_s$  reports were received from KV4FU, WB2YQU, W6DPD, WB6UYG and others, but for the most part, they were single-hop  $E_s$  and of rather short duration. Multi-hop  $E_s$  between the coasts was noted on Dec. 2, 8, 22 and 23. In general,  $E_s$  during the January contest was disappointing.

Now these 50-MHz. DX notes. Bob Cooper, KV4FU, says he will return to the U.S. Mainland this spring. Thanks, Bob, for what you did for v.h.f. during your business assignment in the Virgin Islands. W4ZXI says he will be on Swan Island, some 700 miles south ot Miami, the last two weeks of April. His call will be KS4CF. W4ZXI also says it is possible that KS4CG will be active from Swan during June. Both men are employees of the FAA, which maintains a station on Swan. Also looking ahead to June, WB4BND and WB4HIP will operate ZF1DT, Grand Cayman Island, for one week

March 1969 79

around v.h.f. contest time. The h.f. bands will be used for liaison.

144 MHz. news this month is topped-off by e.m.e. activity. In addition to the K6MYC-KØMQS contact reported earlier, K6MYC also worked SM7BAE in Sweden on Jan. 3rd and 9th. On the 3rd, K6MYC heard Kjell, SM7BAE, tune up and copied him through the entire hour of their schedule! Their contact on the 9th was nearly as good. When SM7-BAE goes s.s.b., they will attempt a two-way s.s.b. contact. On Dec. 31, 1966 and 1967, K6MYC worked Australian VK3ATN. They tried again this year, but just missed. VK3ATN heard Mike nearly solid, but K6MYC could copy only partial calls and signal reports. And on Dec. 30 and 31, K6MYC had limited success in schedules with VE3BZS/VE2. The Canadian has a 160-element Yagi array.

KØMQS is continuing schedules with ZL1AZR, in New Zealand. They are quite close to making a contact. ZL1AZR has an array of eight 8/8 J-slot

In other e.m.e. news, W6DNG continues schedules with SM7BAE and F8DO. K6MYC reports hearing SM7BAE, but never W6DNG or F8DO during those schedules. KØIJN, Minnesota, is scheduling ZL1AZR. A moonbounce possibility in Hawaii is KH6EEM, and in Alaska, KL7DTH and KL7FNL have made known their interest in e.m.e. VK3ATN expects to complete his 50-foot dish this spring, and WB6KAP has plans for a 320-element collinear array to be completed in the spring.

Meteor scatter drops off this time of year, and the Jan. 1-4 Quadrantids shower was disappointing. Those who ran schedules agreed that the shower peaked on the 3rd, but no contacts were reported. WA9DOT, Wisconsin, missed again with K7NII, Arizona, after three years of trying. KØMQS and K7NII nearly worked, but Dick was not sure of the signal report received from K7NII. Dick also scheduled VE1PL on Nova Scotia. They managed only an exchange of pings and short bursts.

December m.s. was considerably better. We have these contacts not previously reported. W5ORH, Oklahoma, worked Canadians VE3ASO and VE3-BQN on random meteors, Dec. 7 and 8. On the 13th, VE7BQH worked K7ICW, Nevada, and W7UBI, Idaho. VE7BQH is located in Vancouver, British Columbia and would like more schedules. Fred, K5TQP, brought his standing to 28 states worked from New Mexico when he worked WA4-HGN, Tennessee, on the 14th.

One final m.s. note, KØMQS suggests closer attention be paid the May 1-6 Aquarids meteor shower. Dick says he has found this shower to be very good, and comparable to the August Perseids.

Now these 144-MHz. briefs. Most 75-meter v.h.f. net activity has moved to 3.980 MHz. The Central States Net meets formally on Sunday evening at 0330 GMT, or 9:30 CST. The eastern net, although somewhat inactive at present, meets 30 minutes earlier. Stations on the west coast join the midwest group usually after 0400 GMT. Additionally, there is still some activity on the 3.815 MHz. frequency, now available only to Extra class licensees.

WA3GPL, Pennsylvania, has a kw. and 40element Yagi array ready for m.s. schedules; W9NFO, Illinois, is readying a kw. and 32-element collinear for schedules; W6DPD and W6JUK are installing crossed Yagis with switchable polarization sense. W6DPD reports growing s.s.b. activity in the San Francisco Bay area with horizontal polarization becoming popular. The favored frequency is around 145.05 MHz.

220 and 420-MHz. activity fell off during the

winter months. Conditions were good enough on January 14 for W4FJ, Richmond, Va., to work W4VQA, Ashland, Ky., for Ted's 18th state on 432. That contact places W4FJ second nationally in the 432 standings.

W2CRS has a 4X150 and 8/8 J-slot antenna ready for 220 m.s. schedules. K4GL, South Carolina, has stacked Tilton Yagis all set for 220 m.s., and W2DWJ offers 220 and 432 schedules. He has moderate power and good antennas. K4IXC, Florida, continues searching for 220 and 432 schedules. Kilowatts and large antennas await on both bands. In Ohio, K8DEO has a new 44-element Yagi array and desires schedules. K8REG likewise will accept schedules.

K1JIX/W2BVU comments about my December editorial. He agrees equipment and operating techniques at 432 have improved, but John also believes tropospheric conditions during 1968 were the best in 8 or 9 years, especially along the east coast. Thanks also, John, for your other remarks.

1215 and Up shows a surprising amount of activity this winter with much planning and building being done. In Washington state, K7ASX says he, W7AZU, WA7FJC and WØIOD/7 are establishing a troposcatter link near Seattle on 3300 MHz. The link will be used to test equipment for an assault on the 3300 MHz. DX record this summer. The same group also has its eye on the 40 GHz. record. Thanks, Tom, for the letter. It is good to hear from the Pacific Northwest. Good luck and keep us posted on your group's activity.

In Kansas, WAØJYK, at Olathe, wants information on a 1296-MHz. balun permitting the use of low-cost feedlines, and constructional material on an easily-built antenna that can be expected to give reasonable results without requiring high-priced equipment for adjustment. WØSPF, Wichita, is working on 1296 receivers.

In South Carolina, WB4CBJ and W4MAR are preparing for experiments on 5650 MHz. They are doing a topographic survey over a 22-mile path between Leesville and Pelion, looking for suitable antenna sites. WB4CBJ is also erecting a selfsupporting 140-foot steel tower to hold v.h.f. band antennas.

In two reports from Tennessee, we find WA4HGN continuing to improve his 2300 MHz. system, and W4HHK is running moonbounce tests with W3-GKP, Spencerville, Md. W3GKP has 300 watts output to a 28-foot dish.

Fifty Years of ARRL

A bound 152-page reprint of the gold-edged historical articles which 1964 issues of QST is available from the ARRL for one dollar postpaid. Titled Fifty Years of ARRL, the book covers the highlights of ARRL and amateur radio history during the fifty years from 1914 to 1964, and will make a companion piece to the classic 200 Meters and Down, a reprint of which is also available from the APPI for one dollar. the ARRL for one dollar.

#### CONDUCTED BY ROD NEWKIRK,\* W9BRD

#### Where?

"Where have all the Gs gone?" We ran the first installment of this science nonfiction mystery thriller (or chiller) in December. Many readers, realizing that it could happen here, expressed keen interest in finding an answer to the query chorused by G3s FKM and VA, so we had better get on with the yarn.

Early British response to RSGB's Radio Communication articles, as not unexpected, places most of the blame for decreasing G activity on TVI and/or the probability thereof. Rights and legalities notwithstanding, one naturally desires to live amicably with one's neighbors, and the U.K. gang has always been long on civility and common courtesy. G3VA continues the investigation in last November's RC. We quote briefly:

... The British amateur is almost alone in having to cope with the 41.5-45-MHz. ('hannel 1 television allocation (used in few other countries), still perhaps the most susceptible of any channel to interference of all types....

And you thought Channels 2 and 6 were bad! How would you like to cuddle with their Ch.

\*7862-B West Lawrence Ave., Chicago, Ill. 60656


1? Even with clean transmitters and faultless TV sets the effect of stray local rectifications alone could unpredictably splatter the neighborhood with 42-MHz. harmonics, fringe area or not. Reduce power? Sure—all the way down to 0.00 watts, which is just what seems to be happening.

"Tis said that such v.h.f. TV channels are on the way out. Fine, fine, if we live so long. Meanwhile we miss our G friends. And meanwhile, in too many regions, it appears that hams and their neighbors must be martyrs to shortsighted, slipshod and makeshift professional engineering.


Two down and two to go! Week ends, that is—the climactic wind-up of your 35th ARRL International DX Competition explodes this month. March multiband propagation often is the best of the year, so stand by for ionospheric fireworks on the 1st-2nd (phone) and 15th-16th (c.w.).

In this one you don't sit around listening to a bunch of UB5s working a flock of OK1s. Of all the thousands of ARRL Test QSOs every contact has a W/K/VE/VO at one end. It could be you, barefoot even.

9K2s CA CC and CB, burnoosed left to right, man a picturesque DX outpost in oil-rich Kuwait. This principality was a neglected caravan stopover until its first gusher blew in around '38—from Endsville to Richvillel Hank, Bud and John, usually on 14 MHz. with that rotary, also hit 7 MHz. with a ribbon dipole. Their shack is an air-conditioned bus body, the site an oil-loading platform for supertankers. (Photos via K9CSM)







#### What:

What:

At the happy halfway point in your annual ARRL DX classic you've doubtless assembled your own up-to-the-minute stalk lists. So this is an appropriate chance to catch up on our nox DX Populs, We'll rest the Bandwagon for a little envesdropping on the "How's" roundtable. . . "It's time that TV manufacturers assumed their full share of responsibility in TVI problems."—D. C. Rasmussen, Bio Thunder ARC. Beluidere, Ill. "I greatly enjoy your DX photocoverage."—K9CUY. . "Now have an I8-ft.-high homebrew triband quad to go with my T-60."—Wild-KEX. . "RRIJ puts a rather rare prefix on 14.010-kHz. c.w. at 2100 GMT."—K3CUI. . "Wonder how many DXers got worked by V86FLU."—WBBUZU. . . "Hooked KC4USP one might with my HW-12A on 75 while mobiling home from work."—WAJGKS. . "Clood DX on ten!"—WA3YXE. . "YKSPV was my first Australian on 20."—WA3YVE. . "VKSPV was my first Australian on 20."—WA3YVE. . "SVIBX has iun on 15 c.w. with his 6146, NC-173 and dipole."—WI-EGM. . "Hope to become a regular 'How's 'reporter."—WA9WLF. . "I'd vote for power limitations of 150, 400 and 1000 waits for Generals, Advanceds and Extras, respectively."—W81BX/2. "Still stalking XWSCX and 9X5AC around 14.085 kHz. "ZKXKK." "Worked a VP1 at a timed speed of 2.8 w.p.m."—W31PTZ. . "Moved down to 20 after getting my General."—W41DPP. . "Ny QTH. Normal, Ill., doesn't seem quite normal to the DX gang."—W9GXR . "A lightened DX diet helped me pass my Extra."—W41DJG. . . "Good to be back at DXing after three years on the move."—W31YKS. . "That 1PDK of Pantelleria island had me guessing."—W39XIQI . . "You must have unssed listing my previous report but I'll try again."—W3GXR . "W1DJG. . "Good to be back at DXing after three years on the move."—W31YKS. . "That 1PDK of Pantelleria island had me guessing."—W31GN. . "Walf of Pantelleria island had me guessing."—W31GN. . "W1DJG. . "Travel from Stockholm to OHO-land is exceedingly may revious report but I'll try again."—W31GN. . "That down an interest of the quality and courtesy of U.S. operators, but I believe



XW8BP can often be found on 10, 15 or 20 meters with this outfit in Vientiane. Feng thoroughly enjoys hobnobbing with W/K/VE friends. (Photo via K6HPZ)




ZC4GM, an RAF navigator stationed at Episkopi, fired up from Cyprus in late '67 and won't return to G3-MCY for another year or so. Gordon normally uses 14,220 kHz. at 1500-1600 GMT with 220 watts to a TA-33 jr. Operation on 80 and 160 meters also is planned.

new award for working any given Yank from 100 countries."—VR8AF-W3ONL... "Watch for possible operation by VK2s BPO and BRJ (Ws 6BPO and 4WS) from Cocos-Keeling early this month."—W1-DTY of Ham radio... "There will be 40 silver shields and 100 copper medalions available to high scorers in October's VK/ZL-Oceania DX Contest."—ZLZCX... "Most W/K ops are very countrous but certain tail-enders are most annoying."—VK6IZ.... "All stations, particularly DXers in the Pacific area, are invited to participate in our new Pacific DX Net."—KH6GLU.... "Seems as though the whole world of amateur radio has suddenly burst wide open here in Indonesia."—WB4GCL/YBO... "Postal bulletins will be issued concerning my future Indian Ocean operations,"—VQ8CC... "An 80-meter c.w. contact with a CR4 counts four points toward our Cabo Verde DX award."—CRIBB... "I have a feeling there's a signer of pirate calls in the VE7 area."—VE7AZG... "Too many QSLs arrive bearing wrong dates, times and other misinformation."—VP3AA-WIWQC... "TP8AB on 40 c.w. started my new year off right."—W1AR... "Been after DXCC for fifteen years."—KOBXI... "Still need the right partner for my Albanna DXpedition."—DL7ET... "Just sent out 70 QSLs and vow never again to get so far behind."—W38VBY... "Been after DXCC for fifteen years."—W08XI... "Still need the right partner for my Albanna DXpedition."—DL7ET... "Just sent out 70 QSLs and vow never again to get so far behind."—WAVBY... "Been busy building the Health twins that Santa left me. "W7BE... "Somewhat inactive here but you can't forget DX."—W2DY... "Woe-no QST's since September."—cx-K6AQG... "Somewhat inactive here but you can't forget DX."—W2DY... "WOe-no QST's since September."—cx-K6AQGEN... "Somewhat inactive here but you can't forget DX."—W2DY... "Somewhat inactive here but you can't forget DX."—W2DY... "Somewhat inactive here but you can't forget DX."—w2DY... "Good 20-meter signals from the Middle East at 1300-1400 GMT."—i. Kibro... "Wibro... "Rusy with interesting DX skeds on 160."—XEQGEN... "Busy with inter

\*\*HL9W\*\*- W77 BA.\*\*... "I'm especially interested in receiving unneeded literature on s.s.b. and antennas." - APHB... "No sense sending U.S. postage to QSL managers in Canada." - VE3GNM.... "The guy pirating my call on c.w. gives a complete description of my station." - TF2WKI... "Has Schultz got a remedy for auroral fadeouts?" - W87GR... "CN8CO has a pipeline from Morocco on 21,085 kHz. at 1700-2000 GMT." - W47CKO... "A part-time DX hobby of mime is collecting phoneys on 15 and 20 cw. - VE7-BAF." "Port. Stanley's VP8KE is ex-VS9ABL." - W4NJF... "NA4MMO and I are newly Advanced." - K5KFT/KP4... "North Dakota was my toughest state." - WN2EKS... "U. of Pittsburgh's W3YI keeps weekly skeds with UP2KBC." - K3OLG... "My postmaster tells me there is no mail service in Bhutan." - W33EFH... "QSLer of the Month' FP8CK doesn't respond for me." - W0DAK... "I'm also licensed as DL5MI." W3ZUH... "Sure need a QSL from the KL7CDF who was worked by several stations on 75 meters the night of October 14, 1968." - K10JQ... "Busles of 6k. DJ-Dk-Dks, Oks and other Europeans on 80 c.w." - W1SWX... "Connecticut Wireless Assn. and Potomae Valley R.C. team up for PJ9CC contest work." - W18WX... "Connecticut Wireless Assn. and Potomae Valley R.C. team up for PJ9CO contest work." - W18HH... "We also used W9ZRX's PJ5MN call on St. Maarten." - W3ZPT-Y9/MM... "Wreked 76 quick countries with my HT-37 and TA-33." - W782BXS... "I also sign portable-4 when in Norfolk." - W4XRPH/mm... "This letter authorizes W4AGQM to be my Q8L manager as of October 31, 1968." - FYYYQ... "VP8KL is an XYL in Port Stanley." - W43IKK... "Lots of 'QSLers of the Month' here lately." - W43GCZ... "Where are FP8AU and VP3RS of the late '50s'" - K8AMZ... "The DX bug bit me in '53 and I've had a total releapse since '62." - W8VQM... "I'm old W9YSM." - W47HB-VP2GSM... "The W2 DXCC Round-up at Newark on the 2nd of this month is conveniently accessible by train, subway, auto and bus." - W2LL... "Where are HP8AU and W2CMA." "Where are HP8AU... "I'm box bug bit me in '53 and I

KC4USV keeps in touch with home from far-off McMurdo Sound with this arrangement. Commissaryman Ralph W. Smith, known around the ham world as "Smitty", regularly represents Operation Deepfreeze on 20-meter phone.







Next month should find us back at the big "How's" bandspread dial through the cooperation of (20 phone) Ws 2DY 2VOZ 3HNK 4NIF 4UF 4VOK 81BX/2 8YGR, K4TWJ, WAS 11DP 2BHJ 3HRV 31ID 5PUQ 8MCQ 9TFM, WBS 2BCI 2DZZ 4GSS 6WLH/3, P. Kilroy: (20 c.w.) Ws 1VAH 2LCO 2KXK 2LF 3HNK 4YOK 6YKS 7BE 81BX/2 8YGR, Ks 3CUI 4TWJ 5YUR, WAS 1FHU 1GGN 11DP 1JMR 2BHJ 3GVP 3HNR 3HRV 31ID 3JRY 3KOS 5PPZ 8MCQ 8VBY 8YXE 9MQI 9SQY 9TFM, WBS 2RNL 4GSS 4GTI; (15 phone) Ws 2DY 2LJF 3HNK 4UF 5YOK 8YGR, K5YUR, WAS 1IDP 2BHJ 9MQI 9SQY 9TFM 9URY, WB2DZZ, P. Kilroy: (15 c.w.) Ws 1EGM 2LJF 3HNR 3HNK 4YOK 7BE 8YGR, K5S MHG/6 YUR; WAS 1FHU 1KEX 2DQE 2FOR 3GVP 3JRY 8VBY 8YXE, WB2s 1ZZ 1RNL, WNs 2GMC 9WLF 9ZRV 0WEP; (10 phone) Ws 1EGM 2VOZ 3HNK 4UF 4YOK 8YGR, Ks 1HDO 5YUR, WAS 8MCQ 9TFM WB2DZZ; 10 c.w.) Ws 4YOK 8YGR, K5YUR, WA1FHU, WB2RNL; (40 c.w.) Ws 1ARR 4YOK 8YGR, K8DHT, WAS 1FHU 2FOR 8MCQ, (80 c.w.) WISWX, K8DHT, WAS 1FHU 2POR 8MCQ; (75 phone) WA8MCQ; (160 c.w.) WA1FHU, K8DHT and informants yet to file, K, man!

#### Where?

 AP2HB concentrates on 14-MHz. voice work with a modified HW-32A at Kohat. Hamid finds a simple ground-plane sufficient to attract hordes of North Americans. (Photo via K4CAH)

VPs 2GV 2LU 6GT, YJEDL, YS2AF, 3V8DZ, all of '56, '57 vintage; W4YOK, ZDIDR of '56; KOBNI, CR7GF HGZRRD, PJOMM, VRIP, UA2KAW, UT5KCH, ZP3. CW, 4Z4HF; W19SQY, CR6GO, PJOCC; WB2DZZ CN8FC '67; and WB2RNL, OX3LP of '67, Any 'alp'..... WA3HUU adds his call to those available a QSL tenders for overseas DX ops in need ...... 'I'm serving as QSL manager for 9Y4KK as of Septem her 15, 1968," declares KOETY, 'Cards received with out s.a.s.e. will be answered via bureau," 'WA9SQY nominates TI2CB's QSL as Fanciest QSL othe Month. "The hand-painted Costa Rican oxcart is colorful to say the least."

the Month. "The hand-painted Costa Rican oxcart is colorful to say the least."

A FRICA—K4RTA apprises, "I'm QSL manager for MS3D effective October 1, 1968; ZS3BP, October 15, 1968; and ZS3C sof November 20, 1968."

Note: A color of November 20, 1968. The color of November 30, 1968. The co

AZCAU wants QNLs direct only.

OCEANIA—"Only YBØ calls are valid for DN QSOs," notes WIIKE of ARRL, reterring to correspondence from Indonesia's telecommunications council, "YC and YD prefixes are for internal use only, C special note is the fact that stations signing PK calls are illegal." WB4GCL/YBØ-YBØAAB welcome s.a.s.e. from U.S. contacts, IRCs from others.——W4NJF comments, "My logs for YJ8BW start wit May 25, 1987. I hold a bundle of cards for QSO on prior dates that I cannot get YJ8BW start wit May 25, 1987. I hold a bundle of cards for QSO on prior dates that I cannot get YJ8BW start with May 25, 1987. I hold a bundle of cards for QSO on prior dates that I cannot get YJ8BW start with May 25, 1987. I hold a bundle of cards for QSO on prior dates that I cannot get YJ8BW start with May 25, 1987. I hold a bundle of cards for QSO on prior dates start I hold a bundle of cards for CSO on prior dates start I have no alternative but the communicative now, so I have no alternative but the hold the growing pile."——" "I QSL 100 per cer via W5AG," assures VK6IZ, "or direct in response tracks."——"It's a lot easier to reach me via the ARRL W5 Bureau," hints KP6AQ,———DY Vens Sheet says that VKØKJ, on return to VK7KJ th month, will help liquidate QSL obligations for VK6 IA KJ and MI. Greg is a stamp fan, U.S. common tives preferred.

single IRCs from others .\_..\_ WAIIOB's QSL to EA6AX bounced back from EA6AM marked "pirate."

E.46AX bounced back from E.46AM marked "pirate."

A SIA—"1 am now QSL manager for TAIIB," notifies
W4GHV, "replacing K4EPI who remains manager
for TAs 1AM 1RT and 2SC." ... Ex-W8BB has
no Turkey QSL clients despite indications to the contrary ..... JH1AJT turns the tables by acting as
QSL agent for W6FM and WB6ZNM in Japan .....
"KR61S has had no operating staff for months," states
KR6RL, undertaking to clear up that club station's
QSL backlog, "Give us about three months to get
eards prepared for the mails." ...... Now let's see
what individual recommendations slide out of the
"How's" mailbag, bearing in mind that each specifica"How's" mailbag, bearing in mind that each specificawhat individual recommendations slide out of the 'How's' mailbag, bearing in mind that each specification is necessarily neither complete, accurate nor 'official'....

"edlicial"....

A2CAU, P. O. Box 200, Francistown, Botswana

DXIAAV, L. Eisler (W3JTC), c/o U.S. Embassy, APO,
San Francisco, Calif., 96528

DXINY, B. Smith (K8LNY), c/o SEACR, APO, San
Francisco, Calif., 96274

FØLT, R. Robinett (W3BJAY), 1 Pl. Anatole France,
E. 37, Tours, France (W/K/VE/VOS via WB6HBK)

K8MLM/mm, USS Rival (MSO-468), c/o FPO, New
York, N.Y., 09501

ex-KG6AQG, S. Bennett, W7ALE/6, 421 Coral Reef
Rd., Alameda, Calif., 94501

ex-KG6HC, D. Janicki, K8WXV/I, 161 1st Av. S., Portland, Me., 04106

KV4FZ, H. Schoenbohm, Box 428, Christiansted, St.
Croix, V.I.

KX6BB, Box 997, APO, San Francisco, Calif., 96555
PA6TO, A. Dijkshoorn, Jan van Gelderdreef 11, Voorschoten, Holland PAGIU, A. Dijastron., Schoten, Holland British, Holland British, Holland British, Holland British, W. Johnson, Box 1810, Paramaribo, Surinatu TI2CB, C. Moore, Apdo. 4035, San Jose, C.R. UA2AO, A. Moskalenko, Box 77, Kalimingrad, Kal., U.S.S.R. UB5WE, V. Goncharsky, Box 41, Lvov, Ukrainian British, V. Goncharsky, Box U.S.S.R.
UBSWE, V. Goncharsky, Dox ...
S.S.R., U.S.S.R.
VEØNA, HMCS Restigouche ARC, c/o FMO, Halifax,
N.S., Canada
N.S., Canada
Leskie, c/o Lutheran Mission, Goroka, T.N.G.
VP8s FL JG JH JI JQ JW KN KO, c/o E. Chilvers, 1 Grove Rd. Lydney. Glos., GL15, 5JE, England VQ8s CCB CCR (to VQ8CC) ex-W8CNL/KL7, R. McClure, W8CNL, 120 Collier Av.. Battle Creek, Mich., 49017 WA7KPH/4/mm, W. Witt, RM2, USS Cloukawan (AO-100). FPO, New York, NY, 09501 WB4GCL/YB6, E. Caunon, Djakarta, APO, San Francisco, Calif., 96356 YB6s AAB AAG, U.S. Embassy, Djakarta, APO, San Francisco, Calif., 96356 YB6s AAB, La Victoria, Venezuela YV4AQ, Box 81, La Victoria, Venezuela ZD9BK, J. Bothma, 30 Dunwoody Av., Waverley, Pretoria, S. Africa
ZEIDC, Box 528, Bulawayo, Rhodesia



Here's one "DXCC" you can't QSO. It gives out big earfuls from this studio building in Cagayan de Oro, Mindanao. W8HMI, stationed in the Philippines as DX1HMI, forwards the photos via W1CW. You've probably heard or worked Frank previously as FL8AU, JYIAU, TU2AU and/or 601AU.

ZS2MI, via P.O. Box 838, Germiston, S. Africa ZS38 BP C D (via K4RTA; see text) 5A1TA, Box 313, Benghazi, Libya 5V48 AP EG JL (via DL1Hii) 7C1CG, P.O. Box 33, Conakry, Rep. of Guinea 8P6CZ, Capt. R. Walker, Air Canada, Seawell Airport, Barbados (or to VE2YG) 8RIJ, P. Taylor. P.O. Box 557, Georgetown, Guyana 8RIJ, Sonia Blue, Box 25, Georgetown, Guyana

CM2DC (via FRC) CR7JV (via LREM) EL2AY (via WB2BCI) HB9AFG/EAØ (via USKA)
HC1HV (via WA2DWE)
HV3SJ (via W6KNH)
JX5CI (to LA5CI) JX5CI (to LA5CI)
KP6AQ (via K5QVH)
KR6IS (via KR6RL)
OX3NN (via EDR)
OX5BA (see text)
ex-PJ2CR (to PJICU)
ex-PJ2ME (to PJ7VL)
PJ7JC (via VE3EUU)
PJ8AA (to W2BBK)
PJ9CC (to W2TA)
PX1FD (to ONSED) PX1FD (to ON5FD) SM5MX, OHØ (to SM5MX) TAIs AU RF (via DJ4SK) TAIIB (via W4GHV) TA2EM (via WØDAK)
TG9EP (see text)
VK6IZ (via W5AG)

VK8s AF KK (via W5ONL) VKØKJ (W/Ks via K4-VK6VK (to VK6VK)
VP2VY (to KV4EY)
VP5CB (via W4SYL)
VP8s HO JP (via RSGB) VPSCB (Via. W4SYL)
VPSS HO JP (via RSGB)
VQSCC (see text)
VQ9GA (via WA6AHF)
VR5AE (via VE6AO)
XEØIK (to VE3IK)
XEØEKN (to W6EKN)
XW8CR (via W2CTN)
YQ2BB (via W 2CTN)
YQ2BB (via W 2CTN)
ZD7ZI (via F9OE)
ZD8HAL (see text)
ZK2BA (via NZART)
ZP5CE (via RCP)
4TA4OS (to OA4OS)
5H3LV (via VE3ODX)
5N2NAS (via G3VIS)
5W1AS (via W36HBK)
8QAYL (to 4S7YL)
ex-905RD (to W4WXZ)
9Q5WS (via W1BPM)
9Y4KK (via KØETY)

This QTH catalog comes courtesy Ws 1ARR 1CW 1DTY 11KE 2DY 2LJF 4YOK 8YGR QDAK, Ks 3CUI 5YUR 8DHT, WAS 1FHU 8MCQ 8VBY 98QY 9TFM, WBs 2DZZ 2RNL 6ZNM, WNOWEP, Canadian DX Association Long Skip (VE3HJ), Columbus Amateur Radio Association CARAscope (W8ZCQ), DARC'S DX-MB (DL3RK), DX News-Sheet (G. Watts, 62 Belmore Rd., Norwich, Nor. 72 T., England), Far East Auxiliary Radio League (M) News (KA2LL), Florida DX Club DX Report (K4GRD), International Short Wave League Monitor (A. Miller, 62 Warward Ln., Selly Oak, Birmingham 20, England), Japan DX Radio Club Bulletin (W2GKZ), Newark News Radio Club Bulletin (W2GKZ), Newark News Radio Club Bulletin (L. Waite, 39 Hannum St., Ballston Spa, N.Y., 12020), Northern California DX Club DXer (Box 608, Menlo Park, Calif., 94025, attn. K6YGS), Southern California DX Club Bulletin (WYAGKZ), Watth State (WAGLD), Utah DX Association Bulletin (WYLEB), VERON'S DX press (PAOS FX LOU TO VDV WWP) and Wer' Const DX Bulletin (WA6AUD), FB, mates!

#### Whence:

O'ESAMA—"Tyce been on the air since December working Stateside but conditions have not been the best on 20." writes YBOAAB (WB4GCL) to WIIKE. "Best openings have occurred on long path from about 2200 to 2400 GMT, usually extending to 0100 or 0200. There are short-path openings at 1200. I'm running an SB-101/200 to a TA-33 recently raised from 35 to 60 feet. After starting out around 14,210 kHz. I often move up to 14,240 to nick up the Generals I'll soon have an outto 14.240 to pick up the Generals. I'll soon have an outA SIA—Present Far East Auxhiary Radio League officers are KA2s DO, president; SF, vice-president;
LS, secretary; EB, general manager; PX, observercoordinator; BD, QSL manager; PX, awards manager;
LL, News editor; and W6VOM, treasurer. Ex-KA2DM
now works old Japan-based buddies as W8ARB,Ø, and
ex-KA7CW (WB2KNS) just timished a hamless military
assignment in Turkey, FEARL members continue to get
fogether on 14,195 kHz. of a Sunday evening . . . . . .
From the West Coast DX Bulletin we learn that CR9AK, Mlaco's last remaining resident amateur, is the
enclave's postmaster and communications chief . . . . . .
The same organ indicates that XW8AX may attempt to
get something going from Cambodia later this year but
he doesn't hold much hope for Burma possibilities
under the current regime. Mainland China? Well, let's
see what W4BPD comes up with 'way out there in
DXville.

DXville.

Hereabouts—"I've been given the call PJ8AA tor operation in St. Maarten," informs W2BBK.

"Present plans call for being on the air there March 12th-19th winch will, of course, include the second c.w. week end of the 35th ARRL International DX Contest. In the test I plan to operate c.w. 30 kHz. inside the low-frequency edge on 10 through 80 meters. Noncontest operating during our stay will be divided between c.w. and single-sideband." Doer formerly signed PJ5MJ down that way ..... "It took me live months to get my incense," writes YSIXEE to WIARR of ARRL, "an authorization renewable every three months. I was given only a phone permit at first, then c.w. privileges get my license," writes YSIXEE to WIARR of ARRL, an authorization renewable every three months. I was given only a phone permit at first, then c.w. privileges after two or three requests." ——" I fly Cacibbean routes for Air Canada, says VEZYG, "and will occasionally operate as 8P6CZ with a KWM-2 and ground-planes on 10, 15 and 20 meters." ——A ham's life can get complicated. WAIFHU's friends YV5s CIZ and CKR (OM and XYL) were transferred to Valera where they operated as YV5s CIZ/I and CKR/I until their callsign modifications came through. Shortly after becoming YVIs ACG and ACH then work took them back to Caracas where they now sign YVIs ACG/5 and ACH/5. Hi! ————W9IOP's "Second Op" is a circular DX-mito calculator calculated to come in handy m any hamshack. ——W5s HJA HTY THY, K5s HJA HTY THY, HJ 

QST for



# erating



GEORGE HART, WINIM, Communications Manager
ELLEN WHITE, WIYYM, Deputy Comms. Mgr.
Administration: LILLIAN M. SALTER, WIZJE
Contests: ROBERT HILL, WIARR
Training Aide. CED VIN TE.

Training Aids: GERALD PINARD

About W1AW Scheduling. Some of you will have noticed, in last month's W1AW schedule, that a few changes were made. If not, permit us to call them to your attention at this time. As is always the case, the changes were made in an effort to better serve the needs and desires of all amateurs and prospective amateurs.

First of all, much of the general operating has been shifted from the bulletin frequencies to frequencies in the General Class part of each band, in order better to make W1AW available for QSOs to a greater segment of the amateur population. Only brief periods immediately following transmissions of bulletins remain in the 20-kc. indentation spots.

Secondly, those periods devoted to making contact with Novices have been transferred to the edge of the Novice band in each case; thus, 3700 and 7150 kc., four times weekly.

With these and many other considerations in mind, it has not been possible to regularize and simplify the WIAW schedule to the extent desired; in fact, the greater the number of things that have to be considered the more complicated the scheduling becomes. Hope you will bear with us.

Now concerning the new bulletin and code practice frequencies. Nobody (well, hardly anybody) argues the merit of sending daily news bulletins or sending code practice. The arguments center around how this is done, on what frequencies, at what speeds, at what times and using what procedures. Your suggestions and comments on all such matters are most welcome and help make the ultimate decisions.

Neglecting for the moment the speeds, times, and procedures and concentrating on the frequencies, quite a few correspondents have asked why W1AW sends its bulletins and code practice 20 kc. inside the low ends of the bands instead of on the dividing line, thus serving as a segment marker in addition to other services performed.

March	April	May
1-2 DX Competition, phone (p. 64, Dec. QST).  1-16 IARC Propagation Research Competition; c.w., RTTY (p. 66, Feb. QST).  6 Qualifying Run, W60WP  8-9 YL/OM Contest, c.w. (p. 97, Dec. QST).  12 Qualifying Run, WIAW  15-16 DX Competition, c.w. (p. 64, Dec. QST).  15-17 B.A.R.T.G. Spring RTTY Contest (p. 72, this issue).  17 W1EIA High Speed Code Test (p. 88, this issue).  29-30 West Virginia QSO Party (p. 108, Feb. QST). Florida QSO Party (p. 110, this issue).  29-April 13 IARC Propagation Research Competition, phone (p. 66, Feb. QST).	2 Qualifying Run, W6OWP  5-6 SP DX Contest (p. 86, this issue).  10 Qualifying Run, W1AW  12-14 CD Party (c.w.)*  19-21 CD Party (phone)*  26-27 PACC  *League Officials and Communications Dept. appointers, only.	1 Qualifying Run, W6OWP 3-4 Ohio QSO Party Nebraska QSO Party 10 Frequency Measuring Test Official Observers only. 12 Qualifying Run, W1AW 17 Armed Forces Day  June 14-15 VHF QSO Party 28-29 Field Day Sep. 13-14 VHF QSO Party Nov. 8-10 SS, phone 15-17 SS, c.w.


March 1969 87 On the surface, this would seem like a quite logical and natural thing to do, and quite a few continue to think so, even after hearing the disadvantages they didn't think could possibly exist. The matter was discussed in some detail in a recent issue of the CD Bulletin, a circular distributed quarterly to the ARRL appointment family. It seems the information should also be available to the membership as a whole, so we include it herewith:

The disadvantages are mostly practical ones, as it works out. Sure, it would be nice if W1AW could be a "marker" station, not just to divide Extra from General Class segments, but General from Novice, General from Technician, phone from c.w., and even band edges. But for the most part, it just "ain't practical." Thus the first disadvantage of the suggestion, (1) that W1AW is not at present equipped to operate in accordance with as close a frequency tolerance as would be necessary if it were to serve as an effective sub-band edge "marker." To equip the station to serve as a miniature WWV would be an expensive proposition. (2) Since the station operates on these frequencies for bulletins and code practice an average of but two hours per day, its "marker" function would be extremely limited. (3) If WIAW marks the demarcation between Extra and General on the c.w. bands, who marks all the other band and sub-band edges? (4) Is it desirable to remove from the amateur himself the basic responsibility for observing the amateur regulations, including sub-band limits? (5) Since operation on the demarcation frequency must be very limited, how often will WIAW and the League be blamed by irate members who set their transmitters by W1AW and then drift off and get a ticket from FCC for being out of segment?

There were three principal reasons for making the frequency changes, all three aimed at the greatest good for the greatest number. First, to get out from under QRM, already bad enough, which would be bound to increase when all General Class amateurs had to move out of the restricted segments. Second, to avoid adding to the clamor in those segments of the band. And third, to make W1AW code practice and bulletin frequencies, often hard for beginners to find, easier to find and easy to remember — 20 kc. inside the low end of each band or sub-band (except on 160 and 2 meters).

Naturally, the move did not figure to be popular with the Extra-Classers, some of whom have complained bitterly that the League, having fought for the principle that created them, now takes away their extra privileges by plopping W1AW in their midst. But is this really a valid consideration in view of the above?

New Appointment for Technician Licensees. The leadership appointment of emergency coordinator is open to technician licensees, effective Mar. 1, at the discretion of the SCM. Please see the Amateur Radio Public Service column (p. 58) for full details. It is hoped that this will enable SECs better to fill yacancies in



It was a historic moment for the Camarillo Mike and Key Club upon presentation of their Charter of Affiliation by ARRL Division Director W6KW; (L-R) W6IDU Vice President, K6VBX Secretary-Treasurer, WA6MLI President, W6KW Southwestern Division Director and Santa Barbara SCM WA6OKN.

their EC ranks for which they have been unable to find qualified amateurs of conditional class or better. — W1NJM.

#### HIGH SPEED CODE TEST, Mar. 17

On March 17, starting at 0115 GMT (Mar. 16 at 0815 EST), W1EIA and four volunteer stations scattered throughout the country will transmit a code test at 40, 45, 50, 55 and 60 w.p.m. for certificate qualification at those speeds. This will mark the tenth anniversary of this program put on by the Connecticut Wireless Assn. and will be the 21st such test transmitted. W1EIA will transmit simultaneously on 3637 and 7120 kc., W5QMJ on 3665, K6DYX on 3690, W6EOT simultaneously on 3640 and 7115 and WØFA on 3653. Following a 15-minute call-up and instructions, 40 w.p.m. will begin at 0150, 45 w.p.m. at 0200, 50 w.p.m. at 0210, 55 w.p.m. at 0220 and 60 w.p.m. at 0230 GMT. There will be five minutes of plain English text at each speed; copy of one minute consecutively solid at any speed will qualify you for a certificate.

Anyone may copy and apply. There is no charge.

The last test, transmitted by the above stations on Sept. 16, 1968, produced 19 submissions of which 15 qualified at various speeds from 40 through 60 w.p.m. Noteworthy were WA4KDI and W4KR who qualified at 60 w.p.m., the latter for the fourth time; and W2LYH, who qualified at 55 w.p.m. for his twelfth CWA certificate. Others: WA4WWT, W5PHH, W6NKR, K6SST, W7VSE, WA9RAK, WAØGSA/1, W6KQK and W6TDH at 45; W1EOB, W6IPW and VE3GCE at 40.

On the tenth anniversary of this program, it is noted that there are recorded 447 submissions of copy for the tests resulting in the awarding of 333 certificates. Note the long list of 60 w.p.m. qualifiers: KIDZG, KIRYT, W2LDQ, W2LYH, W3CXX, K4ASU, K4HPR, W4KR, K4TUA, W5JPC, W6EAR, W60Z, WA6QIH, K6YYJ, W7BAJ, W7FKK, K7YUR, K8HKU, K8HLR, W8RMH, K9AUB, W9EDO, W9FSP, W9YZO, W6JZN, VETCQ, Of course many of these have changed their calls since they qualified, and a few are deceased. Actually, 40 certificates have been issued at 60 w.p.m., so some of these have qualified more than once, just to prove they could do it.

Give it a try, come Mar. 17? Meanwhile, copy W1EIA practice sessions Mondays starting at 0120 GMT (Sundays at 2020 EST).

#### ARRL CODE PROFICIENCY PROGRAM

#### Qualifying Runs

Any person can apply for an ARRL code proficiency award. Neither League membership nor an amateur license is required. Send copies of all qualifying runs to ARRL for grading, stating the call of the station you copied. If you qualify at one of the six speeds transmitted (10-35 w.p.m.) you will receive a certificate. If your initial qualification is for a speed below 35 w.p.m., you may try later for endorsement stickers. Each month the ARRL Activities Calendar notes the qualifying run dates for W1AW and W6OWP (W6ZRJ, alternate) for the coming 3-month period.

W1AW will transmit a qualifying run on all listed c.w. frequencies at 0230 GMT March 12. (In converting, 0230 GMT March 12 becomes 2130 EST March 11.)

W60WP (W6ZRJ, alternate) will transmit a qualifying run on 3590 and 7129 kHz. 0500 GMT March 6. (In converting, 0500 GMT March 6 becomes 2100 PST March 5.)

#### Code Practice

W1AW transmits daily code practice according to the following schedule. For practice purposes, the order of words in each line may be reversed during the 5-13 w.p.m. transmissions.

Speeds	Local times/days	GMT times/days
10, 13, 15	7:30 P.M. EST daily 4:30 P.M. PST	0030 daily
5, 7½, 10, 13, 20, 25	9:30 P.M. EST (SnTTh 6:30 P.M. PST (Sat	0230 MWFSn
35, 30, 25, 20, 15	9:30 p.m. EST MWF 6:30 p.m. PST	0230 TThSat

The 0230 GMT practice is omitted four times a year on designated nights when Frequency Measuring Tests are made in this period. To permit improving your fist by sending in step with WIAW (but not over the air!), and to allow checking the accuracy of your copy on certain tapes, note the GMT dates and texts to be sent in the 0230 GMT practice on the following dates:

Date Subject of practice text from January QST

Mar. 10: It Seems to Us, p. 9

Mar. 13: Ordinary and Processed Speech . . . , p. 17

Mar. 19: The DX Gutter Getter, p. 47 Mar. 25: The Case for Preparing, p. 58

Date Subject of practice text from Understanding Amateur Radio, First Edition

Apr. 4: The Earth's Part, p. 101 Apr. 7: The Ionosphere, p. 102



#### DX CENTURY CLUB AWARDS



From December 1, through December 31, 1968, DXCC certificates based on contacts with 100-or-more countries have been issued by the ARRL Communications Department to the Amateurs listed below.

#### New Members

K6KA 285 VQ9B 166 KH6GLU 159 WA31KK 158 DJ5MC 145 WA4QYI 142 WA82DF 142 WA1EUV 140 WA1EUV 133 ZL3UP 128	K2CBQ. 125 K3AHB. 124 F5NW. 123 W2CUI 120 K5YMY 118 W7ZC. 113 SM5BRS. 110 F3OF. 109 OZ7DX. 109 ZD8Z. 109	HB9AIM 108 K6BTT 108 KL4LZ 107 5N2ABD 107 DJ1KV 108 JA1D10 106 JA0AWF 105 K4RTA 105 W6MBJ 105 W9EVD 105	KØIJIL. 104 WB2SCK 104 WA4KYR. 104 WA4FPZ 104 TA2BK. 103 CT2YA. 102 DM3JBM. 102 GC5ACH. 102 K9USE. 102 W2FIU. 102	W41QO 102 WA7IFD 102 WA8CXU 102 5T5KG 102 9L1KG 102 E19AR 101 TY2KG 101 W28LF 101 W3NNK 101 W8ZVL/KL7.101	WA9VIZ. 101 K9YXA 100 TU2CA 100 WIELB 100 WA1CQW 100 WA1DVE. 100 WA1DVE. 100 WB6PGK. 100 WB6PHC 100 WA8TXG. 100					
Radiotelephone										
ZL1AH 227 JA11TE 149 EA2DV 137 ITRZ 136 K9GCE 135 WA1EUV 135	WARZDF . 127 ZL311P . 127 K3AHB . 119 WB65AZ . 119 DJ5MC . 117 KH6GLU . 117	W7GXC . 117 WA8LTX . 115 K6BTT . 108 KRRCQ . 108 WA3IKK . 108 WAØIRP . 108	OZ7KV 107 OZ7DX 106 K4NSU 105 ZL4LZ 105 K4RTA 104 K5KNZ 104	WA7BAV104 W3CDL103 W7FLU103 VK2AGO102 W3IWF102	WB2OIV 101 K1NLQ 100 K4PPN 100 K9HDZ 100 W1FZJ/KP4,100					

#### Endorsements

Endorsements issued for confirmations credited from December 1, 1968 through December 31, 1968 are listed below. Endorsemen listings through the 300 level are given in increments of 20, above the 300 level they are given in increments of 5. The totals shown do not necessarily represent the exact credits given but only that the participant has reached the endorsement group indicated.

340 PAØFX	<b>300</b> JA3UI WIWY	WB4BD WA8MCR <b>240</b>	W4REZ WA9KQS	<b>180</b> DJ5BW DL5MI	W1ETV W5AC W8QXQ	VE5JU W2YWO WB2RBG	DJøQT DL9ZE G3FVC
<b>335</b> W3EPV	WØBK 280	K9TŽH K91PL OZ7KV	<b>200</b> HIT HLGR K8ZBY	DL6PI HB9OA K3IKM K9GCE	140 GM2HCZ	WA5MYR W6EBO W7BE WØCQC	K3UXY KR6KQ W1DAL W1LVQ
330 W9Y8X	SMØAJU W3KV	VP7NA W2MZV W3BWZ	K8ZIP VE6PL W3AES	W2GA W2ZZ W8OG	GM5AHS K2UFM K3AFO	WAGOTE ZKIAR	W2DKM W3JET WA3HRV
<b>310</b> K1SHN	<b>260</b> K1JHX K4ET	<b>220</b> K3BSY W1MIJ	WA5ALB W6EJJ W9ALP	<b>160</b> K5YUR	K3OTY K3SGE KØJHE	<b>120</b> DL7JY/W6	W4D(IQ WA7BPS WA8ECE
			Kadiot	elephone	2		
<b>325</b> W9YSX	<b>280</b> JA3UI	7P8AR	<b>200</b> Kølfl VE6PL	GaSVH HBXK KIDRN	K2ANT VE3BIF W4WR	KP4CRD VK9BS WB2MWW	<b>120</b> G5AFA WA1DJG
<b>310</b> PAØF X W2CK Y	240 HPIJC 11ZPB	<b>220</b> VE3BDB K4RQZ K6TXR	WASALB 6Y5DW	W10KG W3EPV W4BQY	YA5RG <b>140</b> K30TY	W3KCS WB4BAP WA5ATM W80AR	W5AC W5LJT WA5MYR W7ZPV
<b>300</b> W2NUT	K4ET W9QLD	W4SPX WØBK	<b>180</b> EA2EL	<b>160</b> CT1MW	K5BXG	WAGOTE	WOINI

March 1969 89

BRAS	S POUN	IDERS	LEA	GUE

			Winner	n of BP	L Certi	ficate for December Traffic:
	Call Orig.	Recd.	Rel.	Del.	Total	Call Orig. Reed, Rel. Del. Total
	WA2UWA1010	3080	2910	10	7010	W6YBV4 256 232 34 526
	W3CUL2098	2291	2087	167	6643	WA3AOJ45 245 183 52 525
	KOONK46	2070	2028	17	4391	W6BHG249 142 103 25 519
	K5TEY 45	1918	1883	4	3850	WB4JEZ17 250 244 4 515
	W3VR249	1406	1294	67	3016	WB60LD7 249 247 11 514
	W7BA	1416	1309	99	2839	W7KZ
	K3N8N 600 WA9CNV <u>4</u>	1175	475 855	197	2447 1773	WA2CAL44 232 198 34 508 WA3EKP78 212 110 102 502
	W8UrH17	907 721	631	sé	1455	Late Reports:
	W6GYH57	605	597	13	1272	WA2UWA (Nov.)25 950 940 10 1925
	WB2UVB364	470	233	180	1247	WA2UWA (Oct.)15 830 810 5 1660
	K7UDG161	384	280 576	104	1229	WA2UWA (Sept.) 12 512 500 0 1024
	K9FZX11	585	576		1174	W7DZX (Nov.)7 328 267 5 607
	K5BNH10	573	175	16	1104	
	WB2RKK31	525 450	490 30	33 420	1079 1070	
	W8IHD170 W7DZX17	559	471	12	1059	More-Than-One-Operator-Stations
	WA2BHN31	516	505	16	1058	
	WA7HKR20	480	452	1Ö	962	K2DEL/2990 22 16 1 1029 Late Report:
	W3EML30	527	378	4	839	WB2BDJ/2 (Oct.) 600 12 0 0 612
	WB4AIW22	454	437	18	931	
	WA9AKR	148	437 370	23 17	913	BPL for 100 or more originations-plus deliveries
	WØLCX14	457 406	402	17	ყ <b>58</b> გ36	K9CWD 247 WAIGGN 124 WA2CLD 109
	W5OBD	160	218	128	827	WA2TBS 225 WB2WNZ 124 WA2FCZ 109
	W8IXJ124	370	185	136	815	W9YH 210   W9EQO 124   WB6HVA 109 K3WEU 204   WA4VEK 122   WA91'PA 107
	WB6BBO26	103	310	67	806	W3HK 168 K2KDQ 120 W7OCX 106
	WA31YS68	361	327	24	780	WA31UV 164 WA3EEC 120 WA9QQQ 106
	K91VG11	398	344	12	765	W6MLF 162 WA9GJU 120 KØMRI 106
	W9JYO411 WA1EYY64	$\frac{162}{339}$	148 270	14 61	735 734	WA3INC 157 W4FP 118 WA2GRJ 103
	WIPEX83	335	273	20	711	W3TN 155 K9ADQ 118 WA9QBA1 102
	WA48CK18	345	309	-6	678	W6MLZ 141 W9ESJ 116 W4RHA 101 W2OE 138 K0OAL 116 WA3GLI 100
	W10JM6	325	325		656	WITXL 134 WAIHOL 110 Late Report:
	WØ1N'H 114	264	255	.8	641	W4VY8 134 WB4HQW 110 VE3ERU (Nov.) 108
	WA2GPT82	294	198	60	634	WAØHTN 129 WB2BKC 109
	K4KNP16	$\frac{311}{312}$	$\frac{303}{312}$	7	631 626	
	W6KVQ2 WB6TYZ397	116	87	23	623	
	W1EFW60	301	551	žģ	591	Mr. The Or Orester Chatter
	K7ROZ27	281	247	34	589	More-Than-One-Operator-Stations
	K7RQZ27 WA2ABY39	261	220	46	566	KINQG/1 400 K3NSS 154 W8VND/8 115
i	WA90TD15	278	267	3	563	BPL Medallions (see July, 1968 QST, p. 99) have
	WA9QKP20	269	255 253	ā	553	been awarded to the following amateurs since last month's listings: W10JM, WASAUZ.
	WA311'U27	265 287	234	5 7	550 548	The BPL is open to all amateurs in the United States,
	W2FR20	263	261	2	544	Canada and U.S. Possessions who report to their SCM
	WAØDOU18 WB61/TC/446	249	213	28	536	a message total of 500 or a sum origination and delivery
	W3ERL22	257	247	8	534	points of 100 or more for any calendar month. All
	W1BJG33	266	222	10	531	messages must be handled on amateur frequencies
	WB4HUS100	227	196	6	529	within 48 hours of receipt in standard ARRL form.
i						

#### WIAW SCHEDULE, MARCH 1969

The ARRL Maxim Memorial Station welcomes visitors. Operating-visiting hours are Monday through Friday 3 P.M.-3 A.M. EST, Saturday 7 P.M.-2:30 A.M. EST and Sunday 3 P.M.-10:30 P.M. EST. The station address is 225 Main Street, Newington, Conn., about 7 miles south of Hartford. A map showing local street detail will be sent upon request. If you wish to operate, you must have your original operator's license with you.

GMT*	Sunday				Thursday		Salurday
0000	.,				RTTY OBS <sup>3</sup> , <sup>7</sup>		•••••
0030				C.W.			
0120-01304			7.020		7.150 <sup>6</sup>	3,7006	7.020
0130				3.555	7.1506	3.700 <sup>6</sup>	7.080
0200				PHONI	E OBS2		
0205-02304					145.600	1.820	3.820
0230	←CO	DE PRACTIC	CE DAILY! (	35-15 w.p.m.	TThSat), (5-25 w	.p.m. MWFS	n)
0330-01001			3.555		1.805	· · · · · · · · · · · ·	3.555
0400	RTTY OBS <sup>3</sup>		-		-RTTY OBS3-		
0110-04304			3.625		7.095		3.625
0430	Phone OBS <sup>2</sup>				PHONE OB82-		
0435-05004		• • • • • • • • • •			7.220	3.820	7.220
0500	C.W. OBS <sup>1</sup>				C.W. OBS1		
0520-05301	• • • • • • • • •	• • • • • • • • • •	3.7006	7.1506	3.520	7.220	3.520
0530	• • • • • • • • •		3.700%	$7.150^{6}$	3.555	7.255	3.555
0600-0700			7.080	3.945	14.100 -	3.555	7.080
0700-0800			14.280	7.255	3.945	14.100	14.280
2000-2100		14.280	21/285	14.095	$21/28^{5}$	14.280	• • • • • • • • • •
2100-2200		14.100	14.280	14.100	14.280	14.100	• • • • • • • • • •
2300-2345	• • • • • • • • • •	7.255	$21/28^{5}$	21.18	21/28 <sup>5</sup>	7.255	•••••

- <sup>1</sup>C.W. OBS (bulletins, 18 w.p.m.) and code practice on 1.805, 3.52, 7.02, 14.02, 21.02, 28.02, 50.02 and 145.6 MHz.
- Phone OBS (bulletins) 1.82, 3.82, 7.22, 14.22, 21.27, 28.52, 50.12, and 145.6 MHz.
   RTTY OBS (bulletins) 3.625, 7.095, 14.095, 21.095 and 29.015 MHz.
- Starting time approximate. Operating period follows conclusion of bulletin or code practice.

  Operation will be on one of the following frequencies; 21.02, 21.08, 21.27, 21.41, 28.02 or 28.52 MHz.
- 6 W1AW will listen in the Novice segments for Novices, on the band indicated, transmitting on the frequency shown.

7 Bulletins sent with 170-Hertz shift, repeated with 850-Hertz shift.

Maintenance Staff; W1s QIS WPR. \*Times-days in GMT. Operating frequencies are approximate.

90

• All operating amateurs are invited to report to the SCM on the first of each month, covering station activities for the preceding month, Radio Club news is also desired by SCMs for inclusion in these columns. The addresses of all SCMs will be found on page 6.

#### ATLANTIC DIVISION

DELAWARE—SCM, John L. Penrod, K3NYG—SEC/PAM: W3DKN; RM: W3EEB. Renewals and endorsements: WA3DIM as ORS, K3MPZ as ORS, W3DKX as PAM, W3BDP as OVS, W3DEO as OPS and W3HKS as ORS, K3GKF shipped out 520 OO notices in 1968. W3TRC is trying his hand as NCS on the MDDS, W3TRC is trying his hand as NCS on the MDDS, W3TRC is trying his hand as NCS on the MDDS, W3TRC is trying his hand as NCS on the MDDS, w3TRC is trying his hand as NCS on the MDDS, w3TRC is trying his hand as NCS on the MDDS, w3TRC is trying his Amazer on the MDDS, w3TRC is station, W3DRD has the new SB-101 and the SB-460, W43HGV now is Extra Class and will be returning to Wilmington early in July, The U. of Delaware radio clubs are looking for new members, How about you non-joiners making it a point to visit your local radio club at your first convenience, DEPN reports QNI 26, QTC 7; DSMN, QNI 28, QTC 7; DTMN, QNI 47, QTC 4, Traffic: W3EEB 132, W3DKX 28, WA3GSM 25, W33HWC 18, K3NYG 17, WA3DUM 7, W3HKS 6, WA3FYS 5, W3TRC 5, K3NYG 17, WA3DUM 7, W3HKS 6, WA3FYS 5, W3TRC 5, K3NYG 17, WA3DUM 7, W3HKS 6, WA3FYS 5, W3TRC 5, K3NYG 17, WA3DUM 7, W3HKS 6, WA3FYS 5, W3TRC 5, K3NYG 17, WA3DUM 7, W3HKS 6, WA3FYS 5, W3TRC 5, K3NYG 17, WA3DUM 7, W3HKS 6, WA3FYS 5, W3TRC 5, K3NYG 17, W33BU 2.

EASTERN PENNSYLVANIA—SCM. George S. Van Dyke, Jr., W3HK—SEC: W3ICC, RMs: W3EML, K3-MYO, W3MPX, K3SLG, P4Ms: K3WAJ, K3MYS, V.H.F. PAM: W3FGQ, OBS reports were received from W43AFI, W43HGX, K3WEU, K3SLG, W3CBH, W43-EEC, W43INC; OYS from K3VAX, W43RJQ, W43-HGX, W43IAZ, W43EEC, K3WEU; OO from W3-NNC, K3RDT, K3HNP, W3RFF, K3EMA.

Net	Freq.	Operates	QNI	QTC	RM/PAM
EPA	3610	Daily 6:45 P.M.	118	629	W3MPX
PTTN	3610	Daily 6:00 P.M.	340	317	W3MPX
EPAEP&TN	3917	Daily 6:00 P.M.	նե2	650	K3WAJ
PFN	3960	Daily 5:30 P.M.	658	726	K3SLG
VHF (6)	50.25	MonFri. 7 P.M.			W3FGQ
VHF (2)	145.35	MonFri. 8 p.m.			W3FGQ
ENTN	3740	Daily 7:15 P.M.	43	15	WASIUV

New officers: WENS ARC—K3KDU, pres.; K3NSN, vice-pres.; W3GFK, treas.; K3LPD, seev. Reading Radio Club's Radio Ra

3016. K3NSN 2447. W3EML 939. W3ERL 534, WA3AOJ 525. W3MPX 382. WA3INC 374. W3AIZ 322. WA3CTP 305. WA3IUV 291. K3MVO 268. WA3EEC 255. W3HK 247. K3WEU 232. W3CID 217. WA3GUK 179. K3OIO 172, WA3JKB 153. W3FGQ 140. WA3GLI 139. WA3GAT 129. K3PIE 128. WA3ATQ 126. K3PSO 125. WA3CFU 112. WA3IWL 104. WA3FCP 111. WA3IWN 111. K3YQG 111. WA3IWL 104. WA3FCP 111. WA3IWN 111. K3YQG 111. WA3IWL 104. WA3GPW 66. W3HNK 65. WA3EXB 60. W3RY 60. W3VAP 55. W3BNR 51. WA3IOR 51. W3NVL 43. K3VBA 32. WA3AFI 30. W3AXX 30. K3MDG 30. K3KBG 30. W3KQE 28. WA3IYC 25. W3CBH 22. WA3IHGX 22. W3KJJ 20. K3HKW 19. WA3ILF 16. W31K 16. W30Y 16. WA3FBP 14. W3IKX 14. K3-NPC 12. W3BUR 10. WA3BSV 9. WA3HEU 9. K3KTH 9. WN3JZB 8. K3RZE 8. WA3FPM 7. W3IVS 7. K3HNP 4. W3ACK 1. W3CL 1. K3EMA 1. W3EU 1. WA3EWV 1. K3FOB 1. WA3ILT 1.

MARYLAND-DISTRICT OF COLUMBIA—SCM, John Munholland, K3LFD—SEC; W3LDD.

IV et	Freq.	Time	Days	Sess.	QTC	Ave.	
MDD MDDS MDCTN MEPN	3643 3920	0000Z 0130Z 2300Z 2300Z 1800Z	Daily STTS MWF	31 26 18	447 39 111	5.9	WA3HTQ, RM W3CBG, RM K3GZK, PAM K3IAC

MTMTN 145.206 0200Z T through S 20 8 7.6 W3IFW

Greetings to all MDC radio amateurs from your new SCM, K3LFD. Thanks to K3JYZ for two years of outstanding leadership and accomplishment as SCM, in which he built MDC into a well-organized section, highly active in public service operations. The Foundation for Amateur Radio has awarded its 1968 Scholarship Award to K3QDD, son of K3QDC, in his third year at M.I.T. A3LQY, alias W3LQY, has received the First Army MARS Trophy tor 1968. W3GEB says the wind downed his antenna, the Hong Kong bug downed bim and another bug downed his transmitter. WN3-KCP finally got a Czech to add to his DXCC list. Old Man Winter got to W3FA's antenna farm before he did, so he has a spring project cut out for him K1PKQ, K7ROP, W49REN and K8HQK, all portable 3, are keeping K3NSS transmitters humming with traffic, It's good to hear W43DWF on the air again after a long hospitalization. K3NCM is trying to overcome a power-supply installation problem and go mobile in his new car. K3NCM's harmonic, WN3KBU, has added Kansas to his WAS list, WA3KLP made his first report. WA3EQM has almost recovered from a broken arm and leg and is back on the air with an Extra Class ticket and a full gallon transmitter. W3-EWP is a recent arrival from Missouri, where he's known as WØJBK, WN3KNJ put up a ground-plane antenna and got a G3 on the first try, WA3EQI (ex-W1ICW) is planning a 6-hand station in Rockville and raring to go, K3GJD now runs a tull kw, W43JPI is the new net mgr, for CYTN, K3JYZ finished his kw, snuplifier in time for the ARRL DX Test. WA3FRL is now operating from E73USA, K3EFR is Asst. EC. Baltimore City. Traffic: (Dec.) W31VS 780, W43EKP 302, W3ATQ 272, W3TN 26, W31FQ 28, W3FQ 29, W3AFQ 27, W3ZNW 25, W3FRC 24, WN3KAA 19, K3FQF 17, W3SKLP 11, W43CEK 10, W3CEG 4, K3GDC 10, K3GDC 10, K3GDC 12, K3SSS 10, W3EWP 3, WN3KCP 3, WA3EWP 3, W3SKCP 3, W3SKDP 3, W3S

SOUTHERN NEW JERSEY-SCM, Edward SOUTHERN NEW JERSEY—SCM, Edward G. Raser, W2ZI—Asst, SCM: Charles E. Travers, W2YPZ, SEC: W2LVW, RMs: WA2KIP, WA2BLV, PAMs: WA2UVB, W2ZI, NJN reports 7 P.M. session traffic 554, QNI 482, 2nd session, 10 P.M., traffic 160, QNI 141, NJEPN reports traffic 495, QNI 695, WA2BLV is our new NJN Mgr. WA2ABY and WB2UVB made the BPL, W2TDU is now a Silent Key, WA2FGS passed her Ad-

March 1969 91 vanced Class exam. W2ZQ was very active in the Sept. and Jan. V.H.F. QSO Parties. K3CPF is heading the committee. W2DNF and W2BLM are new OPSs. W2ZI received his 50-year ARRL lapel pin. WB2QMA is a new station reporting from Lawrenceville. W2CNS is increasing his traffic totals. W2PU (K8ILF opr.) joined TCC. W2ZVW is operating mobile c.w. in Texas. Ex-W2BZJ/W2FK. returned from Fla. and has a new call. W2JI. "Roll" Read is now W2YH in Rio Grande. W2ZI made top score for Mercer County in the N.J. QSO Party. W2PU (K8ILF opr.) was top man in the Oct. CD Party. W2ZVW was the man on phone. The SIRA 2-Meter Net meets Wed. on 145.3 Mc. at 9 p.M. W2FYS and W3CXO manned K2AA both week ends of the Sweepstakes. Delaware Valley Chapter of QCWA's new officers for 1969 are W3HK. chmn.; W2AEW, vice-chmn.; W2FJ, treas.; W2HX, seey. West Jersey Radio Amateur's new officers for 1969 are K2QJJ. press. WA2HJF, vice-pres.; WA2CHY, seey.-treas. W2ZI gave a talk at the Gloucester County Amateur Radio Club meeting Dec. 4 on traffic work and the early history of the League. The new ham license plates look real meet. Traffic: (Dec.) W82UVB 1247. WA2BY 568, WA2MGV 178, WB2VEJ 170. WA2FCZ 165. W2ORS 156. W42CLD 152. W2ZI 121. W2YPZ 93. W2PU 68. W22VB 27. WB2QMA'2 27. W2CKF 26. K2JJC 18. K2SHE 18. W2IU 13. WA2EMP 41. W2DNF 39. W2BLM 36. WB2\*JE 27. WB2QMA'2 27. W2CKF 26. K2JJC 18. K2SHE 18. W2IU 13. WA2EMP 10. W2II 12. WB2SFX 10. W2CDZ 3. (Nov.) WA2EDZ 11. K2SHE 31. W2BLM 30. WA2WLN 27. WB2MRD 16. K2JJC 15. WA2KAP 13. W2DNF 10. W2CDZ 5. K2SOL 4.

WESTERN NEW YORK—SCM, Richard M. Pitzeruse, K2KTK—Asst. SCM, Rudy W. Ehrhardt, W2-PVI. SEC: W2RUF. In addition to those nets listed last month please add Clearing House Net. 3925 kc., 1300 local time duily, WA2GPT mgr. NYSPTEN elected K2SPO, mgr., WB2VJB and WB2GAL asst. mgrs., WA2ILE, secy.-treas. They report that the net in Nov. handled 279 messages with 1476 check-ins. Three WNY OOs sent out a total of 109 cards during Dec. Appointment renewals are W2ZCZ, W2BLP and W2FXA as OOs: W2ZRC. K2JBX, K2GQU, K2DNN, W2FR. K2KIR and WA2PZD/WB2NNA as ORSs: K2QDT as OPS. Congrats go to new Extras WB2FXK, WA2LWF and W2BPB. The RAWNY and ARATS have combined and meet the 2nd Tue. of the month. W2PE does a fine job of handling phone putches for the boys at KC4, K2EE continues active on 2 meters from an antennaless apartment. K2DWI and W2IVF have new solid state theatre organs. W2QLK is starting a class for Novices in Buffalo. W2PVI is doing a super-job as Asst. SCM, The Syracuse V.H.F. Clublected W2RHQ. pres.; K2QWD, vice-pres.; W2UKA, treas.; W2IYR, secv.; K2AVA, act, mgr. NYS reports clearing 505 messages with 699 check-ins for Dec. WA-2BSG and K2RIP are constructing 2-meter RTTY set-ups. WB2VYZ meanwhile occupies himself planning a 432-Alc. station. W7B2ICE is the new district treasurer for the YLRL. W2CFP attended the SAROC Convention. K2TXB lost his v.h.f. antennas. 100-ft. tower and all to the WNY wind. The RAGS is sponsoring its annual hamfest Mar. 29. W2FR can supply the details and tickets. WA2PZD/WB2NNA is back at R.I.T. operating K2GXT. The Rome Radio Club elected WA2HNQ, board chairman: W2PRY, pres.; W2MSM and W2IXR, board members at large. The Fulton Amateur Radio Club elected K2HPY, pres.; W2GR, vice-pres.; K2AFK. secy.; WA2FLX. treas. The NYS report for Nov. was 335 messages cleared with 549 check-ins. Congrats to WA2JYZ on his new Advanced Class license. W2UTH worked as ZD8 on 50.1 Mc. Traffic: (Dec.) W2FR 548. W32CAL 508, W32CE 484. K2RQC 282. W2RUF 244. WB2SMD 234. WB2OYE 232. W2DN 16, K2IMI 40. W2PZL 16. K

WESTERN PENNSYLVANIA—SCM, John F. Wojtkiewicz, W3GJY—KEC: W3KPJ, PAM: W3WFR, RMs: WA3AKH, W3KUN, W3MFB, W3NEM, Traffic nets: KSSN, 2330 GMT: WPA, 0000 GMT, 3585 kc. Condolences to the family of W3VZA, who passed on to the land of Silent Keys, WA3IPU made the BPL, The WPA Traffic Net had 31 sessions, 393 QNI, handled 408 messages with 36 stations reporting plus 16 visitors. W3ZUH certifies 125 countries for DXCC, 196 as DL5-MI, K3WWP says incentive licensing is great, WN3IYA passed the General Class exam. PY7ALP/KH6BQG

visited K3LGM, K3UIK and K3AFO strive for higher DX totals, W3LMK enjoys his retirement with more activity on the ham bands, WN3KXO has amassed 26 states to date. New officers of the Beaver Valley Amateur Radio Assn. are K3OSL, pres.; W3VYII, vice-pres.; K3HCT, seey.; K3LGM, treas, W3UJ tried out a new quad, W3ZDW, after a 4-year wait, received a much-sought Q8L from JTIKAA, K3NPY is asst, within engineer at Channel 53 TV station in Pittsburgh, W3WDK has been appointed Asst. EC for Eric County, W3BRB relocated to Eric W3TVW experiments with radio-controlled model submarines, Joining the upgrading ranks are K3FGQ to Advanced, Wa3-EFH and WA3EFI to Amateur Extra, W3RTB built a solid state receiver, K3UPC gets ready for the upcoming Boy Scout Jamboree with a new tower and beam. ECs are needed in the following counties: Armstrong, Bedford, Clarion, Clinton, Greene, Forrest, Franklin, Fulton, Lawrence, Mifflin, Somerset, and Warren, How shout it fellows? Here's your chance to promote emergency organization; 100 percent county coverage in this section is our goal. If you like traffic-handling, check in to the KSSN or WPA traffic nets. Club sectotaries, your club bulletins are welcome. Naw appointers: Wa3IDT, EC for Mercer County; K2VCO/3, ou. Endorsements: W3BLZ, OPS: W3GJY, ORS: WA3IPU, ORS. Traffic: (Dec.) WA3IPU 550, W3MIFB 387, K3-RNP 273, W43A3KH 190, WA3GPK 160, W3JCOS 153, K3SOH 111, W3GJY 85, K3HCT 60, W3KPJ 51, W3YA 20, K3SNI 18, W3RUL 16, K3SMB 14, WA3HSI 11, K3AST 10, W3BLZ 6, (Nov.) W3BLZ 8, W3ZUH 2.

#### CENTRAL DIVISION

ILLINOIS—SCM, Edmond A. Metzger, W9PRN—SEC: W9RYU, PAMs: WA9CCP and WA9PDI (v.h.f.). Cook County EC: W9HPG, Net reports:

Net	Freq.	Times	Days	Tfc
IEN	3940 kc.	1400Z	Sun.	45
ILN	3760 kc.	0100Z	Daily	347
NCPN NCPN	3915 kc. 3915 kc.	1300Z 1800Z	MonSat. ) MonSat. }	1232
III PON III PON	3915 kc. 3915 kc.	2245Z 1430Z	MonFri. ( MonFri. (	942
III PON	145.5 Mc.	0200Z	M.W.F.	123
TNT Net	1145.35 Mc.	0300Z	SunFri.	463

W9NWK reports that the traffic count of the 75-Meter Interstate Single Sideband Net for Dec. was 766. This column's sympathy is extended to W9LOY and her children upon the passing of her husband and their father, W9RQF; also to the family and friends of W9PGW and K9YRI. Our condolences also to WA9CLL, whose wife recently died. The Palestine Grade School Radio Club is looking for used equipment and parts, contact K9TXJ, trustee. W9HOV is hospitalized but hopes to be out soon. K9DQU has a new Motorola "handie talkie" for 2-meter f.m. W9TQR is using his new HQ-170A and 2-meter converter for receiving coverage of 160 through 2. W89ALI received his Tech. Class license and is now on 6 meters, and WA9NEJ received her Advanced Class license. W9LUO gave a demonstration talk of slow-scan TV to the Wheaton Community Radio Amateurs Club at its last me-ting. K9PGN, W9YMF. K9AQJ and K9TOL were elected officers of the Chicago Area Radio Club Council, Inc. New appointments include WA9ZGF as OV8 and K9-CZU as OO. WA9QZE has a Drake FET SC-2, a CPS power unit and CC-1 converter on 2 meters. Many amateurs from the Illinois area attended the Lake County (Ind.) Club's Annual Banquet Feb. 8 at Teibel's Restaurant in Northwestern Indiana. WA9SDT has new TR-108 and T175 Knight kits. WA9WU passed the General Class exam and is now trying for Advanced Class. W9LBQ, formerly K5VOL, is now living in Wheeling. K9KNX passed the Amateur Extra exam and W9BFO is now 1st-class phone. W9DKN is recuperating from surgery after a hospital stay. W9-QXR finished his home-brew 6-meter equipment and K9CVL as its officers for the coming year. WA9SUT, WA9KQV and W9UHO are the new officers of the Argonne Radio Club. W9QUE is the new trustee with an Amateur Extra license. The Southeastern Illinois Ham Society elected W9BFO, K9CNX, K9KNX and K9CVL as its officers for the coming year. WA9SUT, WA9FUC has a new Drake SC-2 and received his WA8 and WAC certificates. The new Northwest ARC officers are WA9ENA. WA9TKO, W9HVG and K9ZXQ. transceiver and reports FB QSO

pres. of the Egyptian ARC. WA9CNV, WA9AKR, WA-9MHU, WA9OTD. W9YH, WA9QBM, WA9PPA and WA9ADQ are BPL certificate recipients for Dec. traffic. Traffic: WA9CNV 1773, WA9AKR 913, WA9OTD 563, W9YH 312, W9NXG 276, WA9QBM 243, W9HOT 203, WA9PPA 191, K9ADQ 179, WA9BRQ 171, WA9TUM 128, WA9ZUE 119, WA9WNH 117, W9JXV 106, WA9SFB 89, W9HPG 72, WA9SPA 67, WA9RCQ 57, K9RAS 43, WA9LDC 42, WA9OBP 38, WA9LDU 27, K9HSK 24, W9PRN 24, WA9DRS 16, K9TXJ 15, K9DQU/WB9AIE 14, WA9YQT 10, WA9LHU 7, W9LNQ 7, K9FRZ 6, W9IDY 2, K9IDQ 1.

INDIANA—SCM, William C. Johnson, W9BUQ—Asst. SCM: Mrs. M. Roberta Kroulik, K9IVG. SEC: W9-BUQ.

Net	Freq.	Time	Dec. T	c. Mgr.
IFN	3910	1330Z Daily 2300Z M-I	399	K9IVG
ISN	3910	0000Z Daily 2300Z S-S		K9CR8
		2130Z Mo	nSat.	
QIN	3656	0000Z Daily	249	W9HRY
Ind. PON	3910	1245Z Sun.	159	K9EFY
Ind. PON V.H.F.	50.7	0200Z Mon., Thurs.	282	WA9NLE

Ind. PON 3910 1245Z Sun. 159 K9EFY Ind. PON V.H.F. 50.7 0200Z Mon., Thurs. 282 WA9NLE WA9QPC and K3UWZ/9 used full duplex on 6-meter f.m. in election coverage. Fort Wayne has two repeater groups going strong, 146.34 input. 146.76 output and 146.46 input. 146.88 output. The Allen County Amateur Radio Technical Society's call is WA9YJV. New officers are K9LSB, pres.; WA9SDO, vice-pres.; WB9AJJ, secy.-treas.; K9UBF and WA9ALY, activities. The following helped to put up the repeater antenna: K9-UBF, WA9SDO, WA9SDP, WA9WNF, WA9VRA. W9-INA and K9LSB. W9UC received a plaque from the Ft. Wayne ARC for service to the club and its members. WA9JHC is working TV on 432 Mr. WA9INJ worked 45 states including Hawaii with 40 confirmed. New officers of the Indianapolis Radio Club are K9-LNX, pres.; K9EAT, vice-pres.; W9SUN, secy.; W9AI, treas.; K9DWT, chief op.; W9POF and W9FZW, directors. W9PUB has a 100-ft. tower and a four-element quand. K9FUZ sends Official Bulletins on 7100 at 1800Z and 0300 every other night. W9JBQ is using a tubeless v.f.o. with his 99er. WA9ABI. WA9KBT and WA9CFW handled a wedding between Dunkirk and Cleveland. W9AQW lost his tower and all antennas and now is using a dipole. W9ICU is home from the hospital. W9PMT reports the Hoosier V.H.F. Net's Dectraffic at 176. QIN Honor Roll: W9BDP 28, K9VHY 26. WA9FDQ 23, K9DHC 18, W9HYV 17. W9QLW 17, W9K\G 16, W9EQO, W91YO, K9CWD 249, WA9-RSI 193, K9HYY 188, W9ENU 178, W9QOQ 164, W99MM 150, W9CBZ 169, K9YHY 67, WA9RHG 66, W9EFZ 199, WA9CZE 69, K9VHY 67, WA9RHG 61, W9FCH 199, WA9CZE 69, K9VHY 67, WA9RHG 68, W9FWH 50, WA9TJS 48, W9CMT 47, WA9HRG 61, W9GC WA9KYG 4. WA9ENA 24.

WISCONSIN—SCM. Kenneth A. Ebneter, K9GSC—SEC: W9NGT. PAMs: K9DBR, WA9IZK, W9LVC, W9NRP, WA9QNI. RMs: K9KSA, W9DND.

Net	Freq.	Time	Days	QNI	QTC	Mgr.
BWN	3985 kc.	1245Z	MonSat.	401	276	W9AYK
BEN	3985 kc.	1800Z	Daily	732	219	W9LVC
WSBN	3985 ko.	2300Z	Daily	1387	516	WA9QNI
WIN	3662 kc.	0115Z	Daily	261	95	W9DŇD
WSSN	3780 kc.	0030Z	Daily	177	40	K9KSA
WRN	3622 kc.	0130Z	Sun.	15	2	K9GSC
SW2RN	145.35 Mc.	0230Z	Daily	292	52	WA9IZK
SWRN	50.4 Me.	0300Z	MonSat.			K9DBR

Net certicates went to W91RZ for WSSN; WA9VCK, WA9LFO, K9JPS, WA9HFB and WB8CIZ for WSBN. New appointments: WA9AIB as OPS and W94YK as P4M for BWN. Renewed appointments: K91GU as OPS; W9EWC and W9PJT as OVSs; K9KJT, W9NRP, W9VHA and W98QM as ECs. WA9QKP was the top Wisconsin QNI in 9 RN. Ex-SCM W9KQB is recovering from a heart attack, W9CTI took part in his first SS in 30 years. W49UMT received his WAS award. K9DHN added a new SB-200 to his station. K9ZMS is (6 with a Drake line, BPL certificates for Dec, traffic went to W49QKP, W9ESJ and W49GJU, Traffic: (Dec.) W49QKP 553, W9CXY 395, W9DND 347, W49GJU 333, W9ESJ 264, K9CPM 258, W49RAK 180,

WA9QNI 136, K9FHI 102, WA9PKM 83, K9KSA 79, W9KRO 60, W91HW 46, K9JPS 44, WA9OMO 42, W9NP 40, WA9NPB 39, WA9OFF 35, WA9WOC 35, K9TBY 34, W9QYK 33, WA9UMT 32, W9DXV 25, W9RTP 24, W9BCH 23, K9DHN 23, WA9LRW 23, K9WRQ 22, K9PKQ 21, WA9TXN 21, WA9VCK 20, W9IRZ 11, WA9NBU 11, WA9TUP 11, WA9SSN 10, K9FYM 7, WA9SAB 4, K9ZMS 4, W9SQM 1, (Nov.) W9IHW 27, W9RTP 17, K9DHN 6.

#### DAKOTA DIVISION

MINNESOTA—SCM, Herman R. Kopischke, Jr., WØTCK—SEC: WAØMZW. RMs: KØORK, WAØ-RRA. PAMs: WAØMMV, WAØHRM. MSN meets daily on 3685 kc. at 0030 and 04002. AIJN meets Tue.-Sun. on 3695 kc. at 0100Z. Noon MSPN meets Mon.-Sat. at 1805Z on 3945 kc. Sun. and holidays at 1500Z. Evening MSPN meets daily on 3945 kc. at 2315Z. Congrats to new Noon MSPN PAM, WAØOEJ. Helen is taking over for WAØMMV, who has been Noon Net PAM for the past two years. Many thanks to Clarence for a job well done. The newly-established Minnesota Section RTTY Net meets euch Sun. at 0200Z on 3620 kc. WØAA is NCS and the net is looking for check-ins. WØHP and WØPAN would like to organize a Midwest-or Minn.-DX association, consisting of holders of DXCC. Anyone interested, drop a note to WØPAN. The newly-established Cottonwood ARC is holding code and theory classes with 12 prospective amateurs enrolled. A good time was had by all in attendance at the Annual PICONET Winter Hamfest in Dec. WA-ØUNS is recovering from a car accident. We wish him a speedy recovery. WAØSBU is enjoying a new HW-100. WNØWEP is on the air with a T-60 and an SX-111 on 40 and 15 meters, looking for skeds. Correction: WAØKWO Sept. traffic should have read 200. Traffic: WAØTQT 244. KØZRD 164. WAØMMV 155, KØSRK 99. WAØEPX 95. WAØONS 82. WAØPFY 77. KØMYF 61. WAØVAQ 61. WAØLAW 58, WAØMFY 47. KØMTC 46. WØFHH 42, WAØODB 36. WØBE 34. WAØRKV 48. WAØRKY 48. WAØRKY 49. WAØRKF 24. WAØNKF 24. WAØRKF 24. WAØRKF 21. WAØMKM 25. WAØKWO 24. WAØRKF 24. WAØJRA 23. WØATO 19. KØICG 17. WAØNQH 17. WAØEZQ 16. WØFHO 16. WAØLAC 16. WØKYG 15. WØEQO 12. WAØDKF 11. WAØEWK 5. KØZBI 4. WØPAN 2. KØSZQ 2, KØ-ZWG 2.

NORTH DAKOTA—SCM, Harold L. Sheets, WØDM—SEC: WAØAYL. OBS: KØSPH. PAM: WØCAQ. RM: WAØRSR. KØTYY has a new SB-200 working for him now. WAØOVW lost the quad in that bad windstorm in Dec. Father-and-son combination WAØVGJ and WAØRWL came up for top scouting clurch awards during Scout Week in Feb. WØDM qualified for a 52-year veteran in scouting, another item to show how ancient he is getting. KØOVT has a new SB-101 and a new inverted "V." WAØKRI is the proud papa of a new haby boy. KØRSA moved to a new QTH with more room for antennas. His XYL. WNØUDC, has had a siege in the hospital. WØMQA is working in the Twin Cities again. WAØCAT braved the snow and cold to spend Christmas in Grand Forks, WAØGQI/3 is in the Navy in Maryland and active in DX and contests from W3MSK. He is working in DX and contests from W3MSK. He is working in Communications at the Naval Ordinance station. WØGFE still is busy with phone patch traffic with S. America on 15 meters. WAØHUD won top honors in Tenth Regional for checking in 47 times. Bob rereived the CAN certificate also. WØNMV has been doing a fine job also, The N. Dak C.W. Net meets at 0300Z on 3640 kc. 17-F. WAØRSR is RM with WØBF and WAØHUD in there pitching.

Net	Sess. Check-ins Tfc.	
Goose River 160M YL WX	5 64 20 483 32 3995 kc.	Sun. 0900 CST WØCDO 0730 CST WAØMND,
ND PON	14 315 49 3915 kc.	WAGGRX 1730 CST SatSun. 0930 CST
NDRACES	42 955 181 3996.5	Sun. WAØHUD 1730 & 1830 CST M-F KØSPH

Traffic: WAØHUD 263. WØNMV 105, WØBF 33, WØ-GFE 33. KØPZK 30. WAØIKS 29. KØSPH 26. WØWWL 26. WØEFJ 23. WAØGRX 23. WAØAYL 16. WAØMND 13. WØDM 10. WAØTBR 10. WAØJPT 9, WØDXC 8, WAØUKD 4. KØTYY 3.

SOUTH DAKOTA—SCM. Seward P. Holt. KØTXW—SEC: WAØCPX. RM: WØIPF. PAM: WAØCWW. Net managers: WØZWL, WAØLLG, WAØPNB. WAØ-OYT. Sioux Falls Amateur Radio Club held its election and mapped out a program for the coming year,

including a newspaper. Those who took NCS during the storm are to be complimented on the good job. Reportedly quite a number got their licenses and those who tried got a higher license at the recent test in Sioux Falls. Net reports: SDN. 23 sessions, 163 QNI, 45 QTC, 56 informals. Early Session Phone Net. 313 QNI, 41 QTC. 30 informals. Late Session Phone Net. 335 QNI, 82 QTC. 184 informals, It would help WOZWL WX net manager, if all who could would use numbered traffic. Let's give her a hand. Traffic: WØZWL 485, WAØPNB 427. WAØPZJ 28, WAØFZG 27. WØDJO 20. WAØPBL 30, WAØBZD 28, WAØLG 27. WØDJO 20. WAØRIQ 9. WØDVB 8, WØFJZ 8, WAØCPX 6, WØHOJ 4.

#### **DELTA DIVISION**

ARKANSAS—SCM, Robert Dennis Schnefer, WA5-IIS—SEC: W5PBZ, PAM: WA5PPD, RM: W5NND. The RM appointment of W5NND was renewed for another year. WA5TIY and WA5TJB received OPS appointments and WA5RTG is a new ORS. WA5PPD is back on the air with a new KWM-2 and NCL 2000. Top stations on OZK during Dec. were W5NND 28, W35QOO 19, W5MYZ 18, WA5TFE 18 and WA5NOC 17. AREC membership is now up to 113. W5OBD made the BPL for the 95th time. Net reports for Dec.:

Net	Time	Freq.	Tfc.	Mins.	QNI
OZK	0100Z	3790	44	841	235
PON	2130	3925	120		492
RN	0030	3995			
APN	1230	3885			
Теспаде	2330	3995			

Traffic: W5OBD 836, W5NND 272, W5MYZ 169, WA5-KEF 72, WA5TJB 14, WA5TLS 11.

LOUISIANA—SCM, J. Allen Swanson, Jr., W5PM—SEC: W5BUK, RM: K5ANS/5, V.H.F. PAMs: WA5-DXA, W5UQR.

Net	Freq.	Days	Time/GMT	Net Mgr.
LAN	3615	Daily	0030/0400	W5MBC
Delta 75	3905	Sun.	1330	WASEVU
LaPON LaRTTY	3915 3612.5	Sun. Sat.	1300 0100	W5KC W5GHP
CenGCHN	3935	Daily	0015	WASNRG

The Annual Lafayette RC Banquet was one of the year's outstanding events in the state. W5WMU was swarded the W5PM Trophy as the winner of the 1968 La. QSO Party and W5CEZ was awarded a Certificate of Merit for his outstanding contribution to the development of LAN. W5UK, the GNOARC station, worked into Mississippi, Alabama and Florida on 2 meters and north and northeast during Dec., according to WA5-DXA, We all extend our sympathy to WA5RZC on the Calif., has set aside Apr. 23 to May 4 as Louisian Week in commemoration of its 200th Anniversary and a suitable award will be presented to the Louisian amateur who contacts the greatest number of San Diego amateurs during this week, W5JFB also reports good 2-meter openings into southeastern states. W5-CEZ spends most of his time on Army MARS. WA5OJG received a Hawaiian QSL to complete his WAS, WA5WBZ has earned his coveted LAN Net Certificate, W5KC has overhauled his final and replaced the steam horses with 3-500Zs, W3WMU and K5UYL passed the Extra. The GNOARC elected W5HUT, pres.; WA5ORS, vice-pres.; K5GKK, treas.; WA5-FBQ, seev.; WA5DXA, local EC, W5LGO has added a shack to the back of his house. Don't forget, fellows, the Annual Board of Directors Meeting of ARRL will be held in New Orleans May 2. For further information contact W3LDH, Traffic: W5KRX 270, W5CEZ 147, K5ANS/5 114, W5MX Q 81, W5MBC 61, W5PM 17, W5EA 10, WA5OJG 5, W45GVB 4, W5KC 2.

MISSISSIPPI—SCM, Clifton C. Comfort, WA5-KEY-

Net	Freq.	Days	$Time\ GMT$	Net Mor.
Gulf Coast Side Band	3925	Daily	2330	W5JH8
Miss. Side Band	3990	Daily	0015	WA5TUD
RACES	3987.5	Sun.	1345	W51ZS

I regret to report that W5ALZ has joined the Silent Kevs. The Keesler AFB Radio Club. K5TYP, reports KØJAI/5 now is pres. replacing WA8WNK/5, who has transferred. The Jackson Amateur Radio Club's Annual Installation of Officers Dinner showed the ARRL film of the Alaskan Earthquake. New officers for 1969 are K5PJY, pres.; W5QGP, vice-pres.; W5QDC, secy-treas. During the RACES Weather Watch there were eleven tornadoes in the state, seven of them touched down. WA5PTE did a masterful job of directing traffic until the MSBN&RACES could be combined into one net. The State RACES meeting had a small but effective turnout. We welcome WA5WEG as Miss. RACES Staff Communications Officer. Hernando Lions Club sponsored a Message Center by amateur radio to send Christmas messages to service personnel. WA5MPG set up in a trailer on the court square for the event. WA5CAC has his orders for Vietnam in Apr. Traffic: K4RIN/5 140, W5BW 53, WA5FII 51, WA5JDF 37, WA5SIM 35, WA5PTE 20, WA5JWD 6, WA5SEG 6.

TENNESSEE—SCM, Harry A. Phillips, K4RCT—SEC: W4WJH, PAMs: W4PFP, WA4YBT, WA4EWW, W.14CRU.

Net	l'τeq.	Days	Time	Serr.	QNI	QTC	Mqr.
TSSB	::980	TueSun.	0030Z	26	1472	260	WA4YBT
TPN	3980	M-Sat. Sun.	1245 1400	31	1242	126	W4PFP
FTPN	3980	M-F	1140	22			WA4EWW
TCN	3980	Thurs.	0200 (	Wed. n	ight C	ST)	W4TYV
TPO	3980	Mon.	0030	5	134	18	K4RTA
TN	3635	Daily	0100	31	309	164	WA4YEM
TTN	7290	Daily	2200	31	501	199	WA4CRU
ETVHE	50.4	Tu.Th.St.	0000	13	220		WA4T <b>J</b> J
ETVHF	145.2	W&F	6000	9	63		WA4TJJ

On behalf of the Tennessee section I want to extend our thanks for a job well done to the net control stations of all the Tenn. nets. In order to improve the nets and help the NCS read the section on network operation in the booklet Operating an Amateur Radio Station. EC WA4NEC says in Bristol ARC's QRM: "...it is not what you can do which will change things...only that which you will do." OO/ORS W4WBK helped his harmonic in operating WB6YPX with Korea traffic during a short vacation in So. Cal. Congratulations to W4UJH and WA4WVW on teaching a Novice class. ORS W4OGG got his DXCC after 28 years. Traffic: W4OGG 274, K4AT 263, WA4UAZ 188, WB4GSS 186, WB4NX 160, WA4GLS 129, W4SQE 125, WB4HYY 79, W44YEM 78, WA4CRU 65, WB4-EAB 50, WA4NEC 50, WA4JTI 44, W4WBK 33, WA4WVW 32, WA4ZAL 32, WB4DYJ 30, W4OQG 30, KAMQI 28, WB4DJP 26, WA4FPP 26, WA4TWL 22, WA4CGK 20, K4LTA 20, WA4TWL 19, K4RTA 18, K4UWII 18, WA4ZBC 18, WB4JFT 15, WB4HLH 11, W4VJ 9, WA4BXH 8, K4PUZ 7, W4WJH 6, K4AMC 5, WA4YOM 3.

#### GREAT LAKES DIVISION

KENTUCKY—SCM, George S. Wilson, III. W40VI—SEC: W4VYS. Appointments: W4VNJ, K4MPT, W4-SZB, WA4AVV, W4AAGH, WB4IBO, WA4WQZ as ECs: WA4FAF, K40EK, WA4MEX, W4SZB as OPSs; WB4LRG as OBS. Endorsed: W4VYS as ORS.

Net	Freq.	GMT	QNI	QTC	Mgr.
KRN	3960	1130	384	41	K4KIS
MKPN	3960	1330	518	163	K4TRT
KTN	3960	0000	1026	207	WA4AGH
KYN	3600 0	0+0300	490	736	W4BAZ
FCATN	50.7	0200	141	110	W4OTP

WB4HUS is replying RTTY and soon will send it as well. WB4AIN is remodeling the shack and is off the air for a bit. Did y'all know that "QRX" went out as a recognized Q signal long before the Edsel disappeared? The chicken-eatin meetin on nets, traffic, AREC and good works was well attended and fun at Louisville. WA4WWT has CP-45 from the CWA, K4-KLB is prexy and WA4YXC corr. seey, of the Greater Cincy ARA, and WA4YXN is editor of the v.h.f. paper in that area. Recalibrate your VOMs! The official standard volt has been reduced by 105 (per Ham Call), Traffic: WB4HUS 529, W4NLO 458, WB4HQW 381, WA4DYL 259, W4BAZ 239, WA4VZZ 188, W4YYS 164, W4NBZ 133, WA4AGH 28, WB4HGM 118, WA4WWT 111, K4MAN 109, K4TRT 95, W4UK 80, WA4GHQ 58, WB4EOR 53, W4OTP 48, WA4WHR 43, WA4VUE 42, WKMJP 35, K4OEK 32, K4MPT 29, WA4UAZ/4 29, K4AVX 25, WB4FDK 20, WA4MEX 19, W4CDA 18, K4VDO 17, WB4FLA 15, K4SWL 15, W4-SZB 15, WB4IZX 14, K4UMN 14, K4HOE 13, WB4EQY 10, W4MWX 10, K4NYO 9, W4BTA 7, WA4UHT 7, WA4WWQ 5.

MICHIGAN—SCM, Ralph P. Thetreau, W8FX—SEC: W8MPD, RMs: W8FWQ, W8RTN, WA8OGR.

K8KMQ, W8IXJ, PAMs: K8GOU, K8JED, V.H.F. PAMs: W8CVQ, W8YAN, Appointments: WABDNZ, W8FX, W8SCW, W8SJF, WA8VGQ as ORSs; K8EFY, W8ER, K8JED, WARONZ, W8SS as OPSs; W8GZE, K8IGQ, K8PVC as ECs: W8IHD, W8SS as OBSs; WA8EOW, W8FZ, W8HTN as OVSs, Silent Keys: W8COW, K8JQP, K8KCL, W8MCC, W8SJH, K8TWL, W8WEK, K8LYF.

Net	Freq.	Time	Days	QNI	QTC	Sess.	Mgr.
OMN	3663	2300	Dy	900	684	90	W8FWQ
WSSB	3935	2400	Dy	895	227	31	K8WRJ
PON-DAY	3935	1600	M-Sat.	475	424	25	K8LNE
R/R-MEN	3930	2230	M-Fri.	989	137	36	K8LJS
GLETN	3932	0230	Dy	1104	124	31	WA80NZ
M6MTN	50.7	2400	M-Sat.	351	57	26	WA8LRC
UPEN	3920	2230	Dy	331	42	30	WA8UCD
PON-CW	3645	2400	M-Sat.	76	4.1	25	VE3DPO

PON-CW 3645 2400 M-Sat. 76 44 25 VE3DPO

New officers: Cent. Mich. ARC--W8BCI. pres.; W8-CKK, vice-pres.; W8VPC. seev.; K8BCZ, tress.; K8BZV, K8UDJ. board, K8HKM. W8RXY, W8TJQ and W8VPC now have Extra Class licenses. WB8BKA got married in Sept. and is building an HW-100. W8-CCT moved to Cleveland, W8AET to Florida, W8IL is now K4JR, W8EGR is recuperating from surgery. W8-XVU has a plush red carpet in his new shack. The Mich. 6M Club handled "OPN Veteran" Thanksgiving and Christmas and will do if ngain Easter. K8VQP now is Extra. W8IJP modified the HW-17 and is on 2. WB8AYB is building an HW-17. W8KAZ and WA8CL W08ASIQ has a daily sked with WB4JNP on 21.315. WA8KXC works 160 with a T4X. WA8WCZ has a new Ranger and WA8VAR is putting an Elmac in the new Volkswagen. WA8ZOP put up a dish antenna on his farm. WA8NYK is on 160 with an Elmac. WA8RQI has a new G76. The Grand Rapids ARA ARRL Convention will be held at the Pantlind Hotel May 10. The CARS, DARA, SENJARA and Hazel Park ARC are all planning swaps and shops. W8OWG is moving to Collins, Cedar Rapids, Iowa, Traffic: (Dec.) W8HD 1070, W8IXJ 815, K8KMQ 485, W8GAI 460, K8LNE 331, K8ZJU 245, W8DET 189, KRIED 176, K8MXC 155, WA8GAI 460, K8LNE 331, K8ZJU 245, W8DET 189, KRIED 176, K8MXC 155, WA8GAI 460, W8MO 119, W8JTQ 99, W8QQK 94, W8-KTN 79, WA8ONZ 69, WA8UPR 63, WA8NICQ 57, W8FX 54, K8GOU 51, WA8OGR 44, WA8ARGAI 31, W8TWF 28, W8YAN 28, W8FWQ 20, WASDIT 1, K8MVL 11, W8MPD 9, WASZAV 5, K8VDA 4, WB8ANR 3, WN8-CLR 3, W8DSE 2, WA8VGQ 2, WA8PZT 1, (Nov.) K8HLR/8 103, WA8QAA 3.

OHIO—SCM. Richard. A. Egbert. W8ETU—Asst. SCM: Roger Barnett. K8DDG. SEC: W8OUU. RM: W8IMI. PAM: K8UBK. V.H.F. PAM: WA8ADU. Dec. traffic net reports:

Net	QNI	QTC	Sess.	Freq.	Time	Mgr.
OSSBN	2046	1179	58	3972.5	1530 & 2345Z	KSUBK
BN	631	555	62	3580	0000 & 0300Z	WRIMI
OSN	188	82	30	3580	2325Z	WASVNU
OBMtrN	264	63	31	50.6	0000Z	WA8ADU
Apricot	261	31	31	51.0	0100Z	K80NA

BPL certificates for Dec. traffic go to W8UPH and WRYND/8: Net certificates (O6MitrN) to WB8AHY, WA8TVD, WA8SSU, WA8WTK, WA8CXV, WA8RHY, WA8TVD, WA8RIJ, WA8NTS. WSIMI: (OSN) to WA8ULF, WA8RQQ. (OSN) Mgr. WA8VNU promises more emphasis on procedure training in the future. The Novice Traffic Net meets Mon., Wed., Fri. on 7160 kc, at 21302 and Wed., Fri., Mon. on 3709 kc, at 00307. BN Mgr. W8IMI tells of plans to shonsor an Ohio QSO Party about midyear. Congrabilations to WA8RWU and K8WQE on their new Advanced Class licenses. The Massillon Radio Club put up a traffic-handling exhibit station in a shopping center. QCEN handled the third Holiday-Messages-for-Servicemen program with the Cincinnati Enquirer. Sorry to report that W8CXK joined Silent Keys. K8EHU and WB8ACF operated VP2MO and VP2ML for 3 weeks making 3500 QSOS, QSL to WA8RWU. Appointments in Dec.: WA8CXY as ORS and OPS, W3CRG as OO. New chib officers: Scioto Valley ARC-WA8TSL, pres.; WA8PZJ, vice-pres.; WA8WZE, seey.-treas. Westpark Radiops-WSIMF, pres.; K8PKF, vice-pres.; WA8CPS, treas. Treaty City ARA-WA8KZR, pres.: WA8QID, vice-pres.; WA8KQQ, Suvy.-treas. This collumn will be shorter than tsual because of a lull in reports and activity and shortness of time. The next two or three columns will be written

by Asst. SCM K8DDG while I make a trip to South East Asia on business. Traffic: (Dec.) W8UPH 1455, WA8VNU 350, W8IMI 329, WA8LAM 276, W8RYP 219, WB8BZX 212, W8QCU 203, W8PMJ 170, W8SUS 166, W8QVK 165, W8CHT 158, WA8UTX 151, W8GOE 140, W8SZU 124, WA8CXY 115, W8VND/8 115, W8ERD 109, WRGVX 91, WA8AJZ 83, WA8DWL 82, W8FGD 82, K8ONA 80, W8OE 79, WA8RQQ 69, W8ETU 66, K8IDDG 61, W8SHP 61, WA8ADU 59, WA-BDUL 58, WA8MHO 56, W8UDG 56, W8LRE 54, W8NAL 51, W8IUS 49, W8FRV 41, W8OUU 39, W8DAE 37, W8GNL 37, WA8SED 37, K8BYR 34, WA8MTS 34, W8EFB 32, K8QYR 32, WA8VVN 32, WA8PPK 30, W8EFB 32, K8QYR 32, WA8VVN 32, WA8PPK 30, W8EFB 32, K8QYR 32, WA8VVN 32, WA8PPK 34, W8EFB 32, K8QYR 32, WA8VVN 32, WA8PPK 30, W8WDI 30, W8IO 28, WA8GRR 26, WQXQ 25, WA8WJR 25, WA8VDH 30, W8IDG 16, WA8JSW 15, WA8COA 14, WA8JEH 14, WA8KPN 11, WA8VVP 11, K8CKY 10, W8LZE 10, W8UX 10, W8FLE 6, W8WEG 5, W8YER 5, WA8EN 7, W8AEB 6, WRELE 6, W8WEG 5, W8YER 5, WA8EN 7, WA8ED 6, WRELE 6, W8WEG 5, W8YGR 5, WA8EN 7, WA8DX 12, (NOV.) WASULF 179, WA8ZGC 15,

#### **HUDSON DIVISION**

HUDSON DIVISION

EASTERN NEW YORK—SCM, Graham G. Berry, K2SJN—Asst. SCM/RM: Ruth E. Rice. WA2VYS. SEC: W2KGC. PAM: WB2VJB, Section nets: NYS, 3765 kc. nightly at 2400Z: ESS. 3590 kc. nightly at 2300Z. WB2-MOI chaired the Annual (33rd) Christmas Banquet of the Westchester Amateur Radio Assn., which drew 60 area amateurs. The following week the Communications Club of New Rochelle had W1UED of Hq., W1NLB and Director W2TUK all speaking briefly at its Dinner. 1969 officers of the club are WA2TEQ, pres.; K2JQB, vice-pres.; WB2MOG, seev.; WB2VQB, treas.; WB2-WBZ, sgt. at arms: WA2VEG, WB2NVJ, W2DPV and K2SJN, directors. Congrats to PAM WB2VJB on his election as asst. mgr. of NYSPT&EN. WA2EUX asks listing for NYPON Sun., Wed., Fri. at 0300Z on 3760 kc. with WB2YQO as manager. Check-ins are wanted. Newcomers to the section are WN2GZK and WN2HZX and VKIZAR, now in Larchmont. WA2GQW reports new East Coast AR Service on 7252 kc, like the Midwest and West Coast Service Nets. New Westchester County EC, WA2JWL, is writing all former AREC stations and plans 75- and 2-meter nets as soon as possible. Note the change in time and day for the WARA Tech. Net—Wed. at 8 p.M. local on 28,690 Me. with W2KFB in the driver's seat, Bring your problems to the net for discussion. WB2IYO now holds an Advanced Class license. WB2YQU reports success with no TVI calls: RTTY is working and he hopes to have it on the 146,72 Net soon. WB2GXF is rejoining MARS and reports a significant lack of a.m. stations on 6 during the 12/22 opening. Traffic: (Dec.) WA2BHN 1058, W2EAF 294. WA2VYS 236. WB2SH 205. WA2VYT 153, WA2CRW 133, K2SJN 96. WB2WJB 46, W2ODC 43, W2AUBUF 18, WB2IYO 10, WB2AFV 9, WB2NOK 8, K2HNW 7, WB2UHZ 5, WA2BIUC 4, WB2FIU 2. (Nov.) WA2HMX 187, WB2VJB 27. (Oct.) W2EAF 151.

NEW YORK CITY AND LONG ISLAND—SCM, Blaine S. Johnson, K2IDB—Asst, SCM; Fred J. Brunies, K2DGI, SEC; K2OVN, PAM; W2EW,

NLI* NLIVHF* NLIPhone*	3630 kg. 145.8 Mg.	1915/2200 Nightly 1930 MTWTF	WA2UWA WB2RQF	RM PAM
Clear Hse Mic Farad	3932 kc. 3925 kc. 3925 kc.	1600 Daily 1100 Daily 1300 Ex. Sun.	WA2GPT K2UBG	Mgr. Mgr.
East US All Svc	3683 kc. 3925 kc.	0001 Nightly 1300 Sun.	K2UBG K2AAS	Mgr. Mgr.
NYSPTEN * Section nets.	3925 kc. All times sho	1800 Daily	K2SPO	Mgr.

Listen, my apologies to one and all. A whole bunch of circumstances ganged up last month and I missed getting out the monthly report. WA2GPT allows that Dec. was a hard month for NCSing, K2UBG echos the same thought but adds. "It was especially difficult while scrapping with the Ding Dong Flu!" K2AAS accepted the "SARAH" award for WA2GPT out at the Las Vegas SAROC Convention (it was conferred on WA2GPT for her contributions to the public service. That rascally old Huntington Breeze (80 mp.h.) got the W2GKZ TCC/DX-type beams again! WA2FTS, of Clearing House, Mike Farad and ABC-TV Olympics film crew fame, was on Christmas leave from the Army. Friends report that WA2FMN is doing a yeoman job on the NLIVHF Net. Old K2AAS spent 15

days locked up in a Con Ed generating station during the recent labor altercation and came out of it feeling like it was 6 or 7 Field Days rolled into one. WB2DRW is working up an FET 2-meter converter for his v.h.f. operations planned for this summer. W2BCB has his 160-meter long-wire up and is looking for skeds on that good old band. WB2UQP says the dub is putting up low-band dipoles over at W2AEE and will be in some traffic nets soon. WB2PJH has received the M1ARS call of NOLXA, K2KYS is tickled pink with the performance of the "W1ICP Alultiband Antenna System and TransMatch" that he put together. WB2-THL, with the help of W2KW, W2PF, W2RSC and others, has plans under way to revive the grand old Radio Club of Brooklyn which was first organized back in 1917. Much of the W2LJS time was spent this month in raising a tower complete with antenna, WA2-EUX reports that the New York Post Office Net meets on 3760 ke, every Sun./Wed./Fri, at 0030Z, WB2BKS reports he missed a peachy-keen opening on 6 meters in Dec. because the weather delayed the erection of the new beam, W2NNB says 160 meters has come alive since Nov. 22. WA2IPC, who is working with pulse code modulation up at R.P.I., finished building the '68 Handbook' Speech Clipper and then cleaned up the messy old shack for a New Year's resolution, WA2VKK has become program director of WICB-FM at Ithaca, WB2NLM has a new tower and beam up. Traffic (Dec.) WA2UWA 7010, WA2GPT 634, W2GKZ 378, K2UBG 258, WB2RQF 212, WB2DRW 133, W2EW 122, WA2GRJ 117, WB2YKU 112, WA2RUI 74, K2AAS 68, WB2AEK 61, WA2FTS 48, WA2FMN 38, W2BCB 34, WB2AEK 61, WA2FTS 48, WA2FMN 38, W2BCB 34, WB2AEK 61, WA2FTS 48, WA2FMN 38, W2BCB 14, K2KYS 12, WB2WCS 11, W2DBQ 7, WB2DZZ 7, W2PF 6, W2JTZ 5, WA2LJS 4, WA2QJU 2, (Nov.) WA2UWA 1925, (Oct.) WA2UWA 1660, WB2BDJ/2 612, (Sept.) WA2UWA 1024.

NORTHERN NEW JERSEY—SCM, Louis J. Amoroso, W2ZZ—Asst. SCM: Edward F. Erickson, W2CVW. SEC: WA2ASM, RMs: WB2DDQ and WB2RKK. PAMs: W2PEV, K2KDQ, WA2KZF, WA2TBS.

#### ARPSC Section Net Schedules

Net	Freq.	Time	Days	Seer.	QNI	T/c.	Mgr.
NJN	3695 kc.	7 P.M.	Dy	31	428	554	WB2DDQ
		10 P.M.	Dy	31	141	160	WB2DDQ
NJSN	3740 kc.			26	113	59	WB2RKK
NJEPTN	3929 kc.	6 г.м.	M-Sat.	. 31	695	494	W2PEV
NJAN	50,300 kc.	8 p.m.	M-F	22	337	86	WA2KZF
PVTEN	145,710 kc.	7 P.M.	Dy	31	337	457	K2KDQ
ECTN	146,700 kc.	9 г.м.	Dу	31	334	465	WA2TBS

PVTEN 145,710 &c. 7 p.m. Dy 31 337 457 K2KDQ ECTN 145,700 &c. 9 p.m. Dy 31 337 457 K2KDQ ECTN 146,700 &c. 9 p.m. Dy 31 334 465 WA2TBS

New appointments. WA2TAF as OPS: WA2IGQ as ECC for Rahway and vicinity. OO reports: W2BVE 28, K2BMI 14. New officers of the Land Rovers ARC are W2BVE. pres.; WB2EQL, vice-pres.; K2ZOQ, secv.; WA2FGZ, treas. The ECVHFS's new officers are K2-UYH, pres.; K2GNA. vice-pres.; K2IBF, treas. WB2LIJ, secv.; WB2SCW, sgt. at arms. Your SCM would like to be added to all Club mailing lists. WA2-BLV is the new net mgr. for NJN replacing WB2DDQ, who resigned. Many thanks to Tom for an FB job and good luck to Steve who is an "Old Pro" with traffic. WA2EUX is now NCS two nights a week for the NJSN, WA2DQE is having transmitter problems. WA2-FIJI has a new SB-101. BPL certificates for Dec. traffic went to WB2RKK. K2DEL/2, K2KDQ, WA2TBS, WB2WNZ and WB2BKC. It was high month for the year. Year-end totals show that WB2RKK made the BPL 5 times and WA2IGQ 4. WA2CRF is on 6 with a long wire up and plans 80-meter traffic work. WB2QJI received his Advanced Class license and is planning for the Extra. He savs the low end of 80 and 40 looks good to him. K2BMI is putting the HW-100 together. WA2GLI lost his antennas during a recent storm. WB2ZSH has his 2-meter rig perking again. WB2DRJ, WN2GHM, WB2EZI and WZZZ enjoyed a visit to ARRL Ho. during the Christmas vacation, WA2NVG and WB2EYC passed the Advanced Class camm. WB2DRJ applied for his WAS. K2IEF reports 119 confirmed. Traffic: (Dec.) WB2RKK 1079, K2DEL/2. WA2EUX 89, WB2BKK 84, WA2TAF 84, K2DEL 80, WB2ZKH 63, WA2CRF 49, K2ZFI 43, WA2PEG 33, W2PEV 52, WA2EUX 89, WB2BKS 84, WA2TAF 84, K2DEL 80, WB2ZKH 63, WA2CRF 49, K2ZFI 43, WA2PEG 33, W2PEV 52, WA2EUX 89, WB2BXK 84, WA2PAF 84, WZAEL 71, WA2FWF 2, WA2EUX 8, WA2DAF 3, WA2DAF 1, WA2CVF 3, WA2CVF 20, WA2CVF 20, WA2CVF 21, WB2DM 21, WB2TI 1, WB2FFI 1, WB2DRJ 2, WB2DRJ 4, WA2DAF 1, WA2DAF 1, WA2DAF 2, WA2DAF 2, WA2DAF 2, WA2DAF 2, WB2DIF 2, WA2DAF 3, WA2DAF 1, WA2DAF 1, WA2DAF 1, WA2DAF 1, WA2DAF 2, WA2DAF 2

#### MIDWEST DIVISION

IOWA—SCM, Wayne L. Johnson. KØMHX—SEC: KØLVB. PAM: WØPZO. RM: WØLGG. OBS: WØLCX, WØJAQ. WAØMIT. The voice of WØGKN is stilled. "Slim" passed away Jan. 3 after suffering ill health for several years. His cheerful voice will surely be missed on 75. Our sincere sympathy to his family. More than fifty "hams" increased their operating privileges at the Dec. examinations in Des Moines, New Extras include WØHUF, WØLRY, WØLUA, KØHTC, WAØDIC; new Advanced Class KØBMW, KØAFC, WAØDIC, new Advanced Class KØBMW, KØAFC, WAØDET, RØJVF, WAØHAL, WAØTGJ, WAWAJJ, WAWAWAJ, WAWAJJ, WAWAJJ

Net	Freq.	Day	GMT	QNI	QTC	Mgr.
Iowa 75	3970	M-Sat.	1830	1376	189	WØPZO
Iowa SSB	3970	M-Sat.	2359			WøYLS
lowa 160	1815	Daily	0100	760	16	KaTDO
TLCN	3560	Daily	0030	141	167	KØAZJ
PON	3915	W&F	0030	95	11	WAØDYV
PON	3697	Tue. & Sat.	0030	35	3	WAØDYV

Traffic: (Dec.) WØLCX 858, WØLGG 161, KØJGI 116, WØCZ 73, WAØDYV 59, WAØBSF 36, KØTDO 33, WØJPJ 25, KØTFT 22, KØEVC 18, WAØOTE 13, WØREM 10, WAØPOE 8, WØBX 4, WAØPPW 4, KØYVU 4, KØVDY 1. (Nov.) WAØSDC 26.

KANSAS-SCM, Robert M. Summers, KØBXF-Dec. reports:

3610 kc.	QNT 259	OTC 122	61 sess.
3920 kc.	QNI 789	OTC 251	23 sess.
3930 kc.	QNI 210	WTC 54	13 scss.
3920 kc.	ONI 857	OTC 101	34 scss.
40 & 75	ONI 1044	OTC 1087	
7280 kc.	ONI 585	OTC 153	19 sess.
3920 kc.	QNI 60	QTC 6	5 sess.
	3920 kc. 3930 kc. 3920 kc. 40 & 75 7280 kc.	3920 kc. QNI 789 3930 kc. QNI 210 3920 kc. QNI 857 40 & 75 QNI 1044 7280 kc. QNI 585	3920 kc. GN1 789 GTC 251 3930 kc. GN1 210 GTC 54 3920 kc. GN1 857 GTC 101 40 & 75 GN1 1044 GTC 1087 7280 kc. GN1 585 GTC 153

HBN 7280 kc. QNI 585 QTC 153 19 sess. Ks EC 3920 kc. QNI 60 QTC 6 5 sess.

Ks EC 3920 kc. QNI 60 QTC 6 5 sess.

SEC: KØEMB. PAM: KØJMF. RMs: KØMRI, WAØJFV. V.H.F. PAMs: WAØCCW, WAØLSH. Sincere sympathy to the family of WAØCZP, who lost his site for Jan. 4. and to WØHL. who lost his wife in Dec. KØMRI is a new RM and WØHI a new QRS. The Johnson Co. ARS elected KØPFV, pres.; WAØKDQ, vice-pres.; WAØJYK, segv.; WØHAJ, treas. The Jayhawk ARS elected WAØOWS. pres.; WAØLIW. vice-pres.; WAØPPN, segv.; WØHAJ, treas. The Hambutchers Net elected KØICB, net mgr.; WØEMB, picnic chairman; WAØBHG, treas. Are you working DX on 75 and 80? WØHI says it is there. KØLHE finally got his 100 countries worked. Have you heard the new DJ on radio KKAN, Phillipsburg? It's WAØLSH. Skip also is working on 432-Mc. gear. WAØJFV reports that QKN, the Kans. Novice Net. is adding a new session to its sked. Sat. at 1700 CST, 3735 kc. WAØTHO will be NCS. Frequent QNIers on the net are WNOS TUO. UES. TUS. TVH, TAS. UCZ. TTU. WAOS RTK, KPE. RBR. UTT. KHN, THQ, RQG. A real good year for the Kans. Wx Net was reported by MRT. WAØLLC with QNI 9052, QTC 1135. WAØMLE, retiring RM, has put tremendous effort into the ham bands to make QKS go. WAØCCW is trying to keep the 2-Meter PI Net open Tue., Thurs., Fri. and Sun. QNI 47 and QTC 4. Other v.h.f. activity nets report 40 sessions, 180 QNI, 43 QTC: ACARA, NCK. Coffeyville 2-Meter and AREC Zones 7. 11. 15 and 8- and 2-meter nets included. Low-band AREC activity Zones 1. 7. 13, 15 report QNI 149 in 15 sessions. Traffic: WO-INH 641. WAØLLC 281. WAØMLE 202. WOPSN 177, WAØTHQ 104. WAØLBB 97. KOBXF 93, WOLXA 80, WOHT 73. KOUVH 72, WAØJOG 66, WOQQQ 54, KOGZP 31, WAØOCP 29, KOJPE 27, WOCWJ 28, WAØTTU 1, WNØTUS 5, WNØUS 5, WAØOCW 2, WAØTTU 1, WNØTUS 5, WNØUS 5, WAØOCB 2, WAØNDT 2, WAØNDR 2, WAØRBR 2, WAØRQQ 2, WNØTTU 1, WNØTUS 1, WAØRBR 2, WAØRQQ 2, WNØTTU 1, WNØTUS 1, WAØRBR 2, WAØRQQ 2, WNØTTU 1, WNØTUS 1,

MISSOURI—SCM, Alfred E. Schwancke, WOGS—SEC: WØBUL. WØRTO renewed as ORS, WAØFLL and KØONK renewed as ORS and OPS. KØAEM received an RM appointment and is new manager of MON replacing KØYBD, who has been QRL at work. The MoSSB Net has set a new record for activity in 1968 with 308 sessions, 8591 stations checking in and 3934 tratic count. WAØHTN made the BPL for the third time and qualifies for the BPL Medallion. New officers of the PHD ARC are WAØKUH, pres.; WØ-RMX, treas.; WAØEMS, act. and pub. chmn. WNØ-IFT and XYL WNØUFU received a new SB-101 for Christmas, A nylon halyard broke so the antennas at WAØSNE are on the ground. KØORB filed 107 Intruder Watch reports during 1968. Doc has a sked with KC4USN every Fri. evening. WAØKMF has a new HT-46, WØUCK built a coaxial vertical for 6-meter RACES nets. WØBCD received a new SR-2000 and had to rewire his house to carry it. An OVS report was received from WAØITU. Walter Ashe, 70, founder and former pres. of Walter Ashe Radio Co., died in St. Louis Dec. 25. For state and long-haul traffic the Mo. Noon Net (MNN) meets Mon. through Sat. at 1 P.M. CST on 7063 ke. All stations are welcome to check in. Net reports for Dec.:

Net	Freq.	Timc	Days	Sess.	QNS	Tfc.	Mgr.
MEN	3885	2330Z	M-W-F	13	169	26	WØBUL
MoSSB	3963	2400Z	M-Sat	25	939	370	WØRTO
MON	3585	01002	Daily	31	176	293	KGAEM
MNN	7063	1900%	M-Sat.	25	85	9	WØOUD
SMN	3585	22002	Sun.	5	12	11	WOOUD
MoPON	3930	2100Z	M-F	27	87	112	Wøhvj
PHD	50.45	0130Z	Tues. (GMT	) 5	113	8	WARKUH

Traffic: KOONK 4391, KØAEM 376, WAØBJR 321, WAØHTN 279, WØOUD 202, KØRPH 170, WAØQXG 146, KØVVH 103, KØBIX 70, WAØFMD 59, WAØKUH 28, WØBUL 23, WØRTO 17, KØORB 10, WØBVL 9, KØDEQ 7, WØKIK 2.

KØDEQ 7. WØKIK 2.

NEBRASKA—SCM, V. A. Cashon, KØOAL—SEC: KØODF, Monthly net reports for Dec.; Nebr. Storm Net. WAØLOY, 0030Z session, QNI 1523, QTC 187; 0130Z session, QNI 1012, QTC 55, Nebr. Emergency Phone Net, WAØGHZ, QNI 1395, QTC 620. Nebr. Morning Phone Net. WAØJIF, QNI 1395, QTC 620. Nebr. Morning Phone Net. WØNIK, QNI 598, QTC 41. AREC Phone Net, Willez, QNI 199, QTC 7. AREC C.W. Net, WAØELI, QNI 10. Nebr. C.W. Net (NEB), WAØ—HWR. 0100Z session, QNI 92, QTC 3; 0400Z session, QNI 92, QTC 3; 0400Z session, QNI 80, QTC 51. 160-Meter Phone Net, WAØCBJ, QNI 829, QTC 29. WAØDOU made the BPL in Dec. WØ—LOD now is a member of 5th Army MARS. WØFQB was awarded a life membership in the QCWA. Art now is using a new four-band vertical for higher bands. For application in the AREC, see your EC or contact the SEC. Hastings ARC officers for 1969 are WAØFRT, Dres.; WAØJIE, vice-pres.; WAØJYE, secy-treas. Traffic: WAØDOLI 544, WAØCHZ 398, WAØIEB 294, WØLOD 275, KØOAL 164, KØJTW 80, WØHTA 76, KØJFN 55, WAØCBJ 54, WØGEQ 47, KØFRU 42, KØODF 42, WAØCBJ 54, WØGEQ 47, KØFRU 42, KØODF 42, WAØCBJ 54, WØGEQ 47, KØFRU 42, KØDOF 42, WAØCBJ 17, WAØGLE 14, WAØKGD 11, WAØGR 26, WØNIK 25, WØFGB 24, KØAIE 20, WAØOVFR 9, KØIXY 8, WAØJIF 8, KØDGW 7, WAØILT 1, WAØGEN 13, KØDGW 7, WAØNGW 17, WAØNEM 6, WAØDUS 2, WAØPCD 1, WØWKP 6, WØLVO 5, WAØNIM 5, KØSFA 5, KØUDW 5, WØHOP 4, WØFNN 3, WAØFPB 3, WØØRZ 2, WAØOVL 2, WØPHA 2, WØRJA 2, WAØRZF 2.

#### **NEW ENGLAND DIVISION**

CONNECTICUT—SCM. John McNassor, WIGVT—SEC: WIPRT, RM: WAIHSN. PAM: W1YBH, V.H.F. PAM: KISXF. Net reports for Dec.;

Net	Freg.	Days	Time	Sess.	QNI	QTC
CN	3640	Daily	1845	31	391	440
CPN	3880	M-S 1800 & Sun.	1000	31	505	326
VHF 2	145.98	M-S	<b>2</b> 200	22	103	56
VAF 6	50.6	M-S	2100	22	189	56

High QNI: CN-WAIHEW, WAIHSN and WAIHOL. CPN-KISXF 31. WAIHEW 29. WAIHOL 27. WILUH/WAIJYK 26. WIGVT 25. KIYGS 24. WAIFXS 22. WINBP 18. WA2HMX 16 and W8CWE/1 17. SEC WI-PRT has 29 ECs in the Conn. section and only 16 are active. Clubs can perform a real public service by providing an active EC for neighboring communities. Our N.E. Director, WIQV, would appreciate "feedback"

and reports from all Conn. amateurs. Drop him a line! New officers of K1UAT, Staples High School are WAIFJU, pres.; WAIGOO, vice-pres.; WAIJYU, secy. New England CHC's 3rd Annual One-Land QSO Party will be held Apr. 26 and 27. Contact K1VGM for information. The Central Conn. Repeater Assn. is active on 2-meter f.m.—contact W1AGJ for details. Santa a new bug to WAIHEW. The sprig of mistletoe for the most successful Christmas Party goes to Murphy's Marauders! W1WEE is active on the Intruder Watch and c.w. classes. Congratulations to: WA1HOL and WA1GGN on Dec. BPL; W1AXV on Extra Class; WA1FXS. WA1JYU and WA1GWS on Advanced: WA1-JGA on General and WNIKMR on the only Novice Traffic report! Extra Class operators are cucouraged to make use of their restricted frequencies. All others are encouraged to be recome Extra Class operators! Traffic: (Dec.) W1EFW 591, WA1HEW 437, WA1HSN 351, WA1GA 27, W1YU 220, K1SXF 138, WA1HSN 351, WA1GA 27, W1YU 220, K1SXF 138, WA1HSN 351, WA1HLP 33, K1TKS 32, WA1HGA 13, W1QV 30, K1-YGS 28, WA1GIX 28, W1ARR 27, W1WCG 27, W1YBH 26, W1BDI 25, WA1JCX 22, W1OBR 18, W1BNB/1 12, WA1FS 12, WA6FTZN/1 12, WA1FG 14, WN1KMR 10, W1NBP 9, W1CHR 4, WA1DUV 4, WA1JGF 4, K1-LMS 4, WA1DIU 3, (Nov.) W1WCG 168, WA1IQJ 6, WA1JGA 6,

WINRP 9. WICHR 4. WAIDUV 4. WAIJGF 4. KILL MS 4. WAIDUV 3. (Nov.) WIWCG 168. WAIJGJ 6. WAIJGA 6.

EASTERN MASSACHUSETTS—SCM. Frank L. Baker. Jr., WIAIP—We want to extend a big welcome home to KISCQ, of Milton, who was one of the crew on the USS Pucblo. SEC WIAOG received reports from WIS IAU, WAIDXI, KIS PNB. DZG. Silent Keys: WIHCL. KIAKU and WAIAWP. WIMNK is now EC and RO for Manchester. WIJCX is in Tucson, Ariz, for the winter. WIZSI's wife is secy.-treas of the Central New England Net. New Yls: WNIs KMK, KML, of Wellesley, KIIGF and WIQV attended a meeting of the South Shore ARC at which our Director presented me with a "Cortificate of Merit" for my work as your SCM. WICTR is living in a trailer in Raymond, N.H., but working in Boston. WIFMW is living in Lawrence. New officers of the So, Eastern Mass, ARA are WILE, pres.: WIAIE, vice-pres.: WILAZ, treas.; WAIFNM, secy. K71RE/I has a Ranger and will be on 10-160 c.w. WAIKKU is on 2. K2GLQ/I has a new keyer and 20-meter converter. The Norfolk County RA has been meeting since 1923, not 1933. K1-RUF has a phone patch now. WNIJKJ has WAS, also WNIJRR. WAIKJZ is on 40 c.w. K3QDD is active at WIMX. WAIDJC is busy at work. WIEXI, ex-KZCHQ, is on 2 from Westford, New officers of the Chelmsford ARA are WAIECN, pres.; WAIGSF, vice-pres.; K1-MGP, secv.-treas. The T9 Radio Club met at W1-TYP's QTH. WIMVQ has a new receiver, WIWNK and WAITZF will have rigs for 220 and 420 Me. WIISX is working DX. WIIBF has made tapes of song birds. WIKGH is DXing on 15. WIITP has a Drake receiver. WIMNK is building an SB-401 for s.s.b. WAIDGH is working DX. WIIBF has made tapes of song birds. WIKGH is DXing on 15. WIITP has a Drake receiver. WIMNK is houlding an SB-401 for s.s.b. WAIDGH is working DX. WIIBF has made tapes of song birds. WIKGH is DXing on 15. WIATP has a Drake receiver. WIMNK is houlding an SB-401 for s.s.b. WAIDGH is pres.; WIDFS, vice-pres.; KIUUQ, treas.; KINFW, seev. and QZ-A News circ. mg.; WAIHPS, QRA News circ. mg.; WAIHPS, QRA News circ. mg.; WAIHPS, QRA News circ

March 1969 97

MAINE—SCM, Herbert A. Davis, K1DYG—SEC: K1CLF, RM: W1BJG, PAM: WAIFLG, Traffic nets: Sea Gull Net meets Mon, through Sat, on 3940 kc, at 1700, Pine Tree Net meets daily on 3596-kc, cw, at 1900. W1BJG made the BPL the hard way and all on cw, on the NTS. Nice going, Duff, W1UOT was the Maine winner of the New York QSO Party. W1OTQ is back and quite active after a little set-back and with a nice s.g.b. rig, Traffic: W1BJG 531, K6CAG/1 192, W1NND 117, WAIFLG 93, K1WQI/1 90.

NEW HAMPSHIRE—SCM. Robert C. Mitchell, WI-SWX/KIDSA—SEC: KIQES. RM: KIBCS. PAM: KI-APQ. We welcome new hams WNIJKS Portsmouth. WNIKKO Hampton and WAIKKT Nashua. Endorsements: KIIIK as ORS, OPS and OO. WIUXS also is KIATG. Christmas greetings were received from the Nebraska and Eastern New York SCMs. KIKRP. tormerly of Laconia, is now W6JTH doing graduate work at Stanford University in radar astronomy. KIDWK reports 143 check-ins for the MVAREC Net. WAIIIH has been nominated for the Air Force Academy. Congratulations, Norm. The Manchester Radio Club, WI-HPM, reports working lots of DX on 20 meters. The NHAREC Net reports 121 check-ins and 23 traffic. The GSPN tally shows 899 check-ins and 24 traffic. The Nashua Mike and Key Club, W1TA, is painting the club house and fixing up the equipment. The Belknap County AREC Net reports 38 check-ins and 4 traffic. WIJB is conducting ham radio classes in Concord, Traffic: WAIIH 226, KIPQV 52, KIQES 8, WIMHX 6, WISWX 4.

RHODE ISLAND—SCM, John E, Johnson, KIAAV—SEC: KILII. RM: WIBTV. PAM: WITXL. V.H.F. PAM: KITPK. Endorsements: KIABR as OVS: KI-TPK as V.H.F. PAM/EC: WIBTV as ORS; KINKR as OVS; KHEZN as EC: WITXL as PAM/OPS/OBS; WIYKQ as ORS; WIFEQ as EC: KILII as SEC; KI-PAM as EC: WIKMV as OVS: WIQLT as EC: WI-JFF as EC. WAIEEJ as OBS and WIYNP as OO. The WIAQ Club of Rumford held its Annual Meeting and elected KIHMO, pres.; WAIIYF, vice-pres.; KIAGA, secy.; WIDK, treas.; WIFNH, trustee; WIEJ, trustee emeritus. The following were appointed chairman of committees: KIAAV-building: KILII-publicity: KIKYI-activities; WIFNH-technical; KILXG-membership; WAIIIM-librarian; WAIIUR-QSL manager. The Fidelity ARC held another exhibit at the Midland Mall and handled 400 originating messages from the exhibit. The club had TV coverage, articles in the local newspaper and a radio interview on WXTR. Traffic (Dec.) KINQG/1 401. WITXL 358, WIBTV 133, KIQFD 65, KIVPK 42, WAIBLC 29.

#### VERMONT-SCM, E. Reginald Murray. K1MPN

Net	Freq.	Time	Days	QNI	QTC	Net Mgr.
Gr. Mt. Vt. Fone VTNH VTCD Carrier VTSB	3855 3855 3685 39901/3 3865 3909	2230Z 1430Z 2330Z 1500Z 1400Z 2230Z	M-S Sun. M-F Sun. M-F M-S	153 45 319 679	1 8 14 117	W1VMC WA1EDI K1UZG W1AD W1KKD KL7DVP/1
		1330Z	Sun:			

Don't forget to send in your Vt. QSO Party logs to KIMPN. We need them. Welcome to new Novices WNIKLA (Burlington) and WNIKLB (Northfield), WI-MRW was first for Vt. in the Ø QSO Party, WA1GUV was home on furlough at Christmas. Since Jan. 24 you ex-Novices can apply for a new two-year Novice license if your old one has lapsed 12 or more months. Traffic: (Dec.) KIBQB 350, WIFRT 56, KIMPN 51, WAIGKS 19, WIMRW 4. (Nov.) WIFS 2.

WESTERN MASSACHUSETTS—SCM. Norman P. Forest, WISTR—RM WIDVW reports WMN (3560 kc. daily at 7 p.m.) activity was significantly higher (206 QNIs) during Dec. vs. 161 for Nov. The top ten reporting in (of a possible 31 sessions) are WIDVW 30, WIBVR 26, WIZPB 26, KIIJV 22, KIWZY 22, WISTR 21, WIEOB 14, WAIJHZ/WAIEXZ 8, WAIIXO 7, WI-IHI 7, WIZEL 7, KIIJV is back on again and very welcome. WAIJHZ is leaving Westover for California. The HCRAI now has two members with new two-letter calls—WIKK ex-WIMNG, and WILL, ex-WIPOY. WI-ALL has a new FET converter. WIIC recently acquired the original gavel used by the Springfield Radio Club during the early days of radio. WAIIXS managed to work UAIKIA at the North Pole on Christmas day. WIKXM has a son, KIBGG, and two nephews, KI-ANF and KIBNS, in amateur radio. WAIIYI is back on with WAIVXD helping. WAIHRH, home for the holidays, reportedly has his c.w. speed up to 28 w.p.m. KIYLU and KIDPP, of the Montachusett Club, are

building a 220-Mc. linear for this year's V.H.F. Contest. Endorsement: W1BYH/K1APR as OPS. The Jan. issue of QST. page 58, has a nice picture of one of the area's best contest, traffic and DX men. Congratulations to W1EOB on a fine looking shack. The local Civil Defense units are looking for help in most locations. They need your help for monthly drills. Call or write W1-QFB. Traffic: W1EOB 393, W1ZPB 158, W1DVW 111, W1BVR 76, W1STR 57, W1THI 52, K1WZY 31, W1UPH 30, K1JV 23, W1IC 22, W1IAU 17, WAIIZS 4, WA1-ABW 2.

#### NORTHWESTERN DIVISION

ALASKA—SCM, Albert F. Weber, KL7AEQ—We are happy to announce that KL7EKZ is now functioning as OBS for Southeastern Alaska. He has a new KWM12 and inverted "V" to apply to the project. KL7DIY is back in the Fairbanks area after a couple of years in W6-Land. He is presently on 2, but will be on all bands soon. KL7FHN is currently on SSTV, and madly infecting everyone who will listen with a bug. KL7YU and KL7ERW both had a sojourn at St. Joe's infirmary recently. At this writing we have not received our NARC News, so can't report from Anchorage way. How about some club papers from Southeastern et al? KL7-FJW has her Advanced Class license and is now going for Extra. KL7GAQ, thirteen years young, has just received his General Class license, which, I believe, makes him the youngest General in these parts at the present time. Traffic: KL7CAH 486, KL7FON 8.

IDAHO—SCM, Donald A. Crisp, W7ZNN—SEC: K7-THX. The FARM Net convenes week days on 3935 kc. at 0200 GMT. The Idaho C.D. Net convenes week days on 3991 kc. at 1515 GMT. The Lewiston-Clarkston Club sponsored a Christmas Dinner Party attended by 48 amateurs and their wives. New Lewiston-Clarkston Club officers are WA7FFZ, pres.: WA7EWV, vice-pres.: WA7HOX, seey.-treas.: W7AOO, K7THX, WN7HPY, WA7ETO, W7ZNN, directors. New General Class hams in Lewiston are WA7JHY and WA7JCP. The Boise Club is conducting a code and theory class again this year. KL7FOZ has a new HA-14 linear. WA7IRA is moving to Idaho Falls. W7QEL is moving to Colorado. K7ORA is moving to Pocatello. W7JFA's wife, Sara, passed away. FARM Net report for Dec.: 21 sessions, 792 check-ins, 206 traffic handled. Traffic: WA7BDD 144, W7GHT 94. WA7ETO 53, W7AXL 38, W7ZNN 20, K7-CSL 6, W7IY 6.

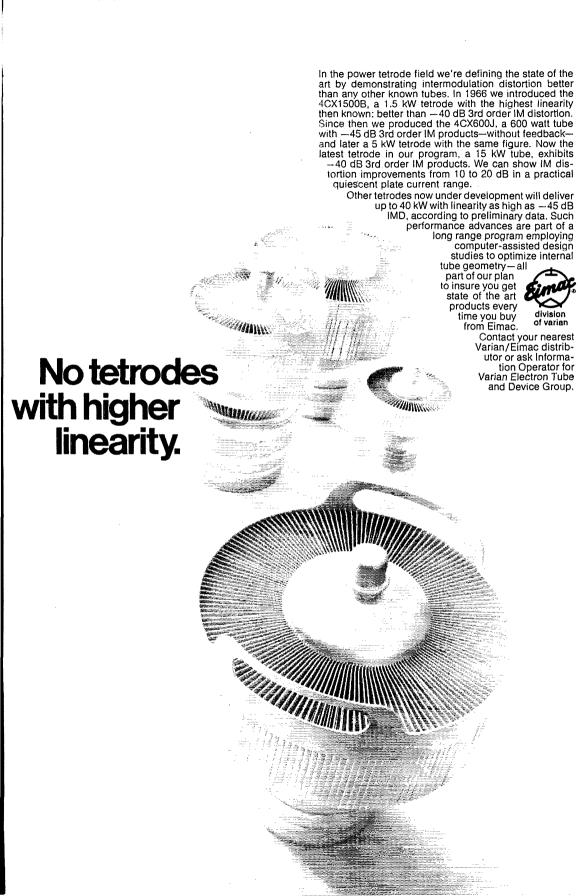
MONTANA—SCM, Joseph A. D'Arcy, W7TYN—SEC W7RZY, PAM: W7ROE, RM: WA7DMA,

Net	Time	Days	QNI	QTC	Mgr.
Montana Traffic Net	0100Z	M-F	314	70	W7ROE
Montana PON	0245Z	M-S	308	88	K7PWY
Montana Section	1700Z	Sun.	48	4	W7RZY
Missoula Area	160 Z	Sun.	notre	ported	

Endorsements: W7LBK as ORS/OO/EC. Appointment: WAØATY/7 as Bozeman Area EC. The Missoula Club has set up a program of technical meetings to be held at various Q7Hs in the Missoula area. November marked the end of the OO activities in the Montana Section for W7FIS, who is retiring and has moved to the Hayden Lake Q7H. New officers of the Butte Amateur Radio Club are WA7FLO, pres.; W47FBN, vice-pres.; W7ROE, seey.; K7NDV, treas.; W7DB and W7BC, board members; W7DB, trustee. W47JWF is on in Butte. W7RZY, our SEC, has gone to Milwaukee for some computer schooling. We are in need of an OO and several other appointees along with liaison stations to RNI to help with the traffic load in the state. Traffic: K7EGJ 46, K7PWY 41.

OREGON—SCM. Dale T. Justice. K7WWR/WA7-KTV-RM: W7ZFH. PAM: K7RQZ. Section net reports: WA7AHW reports for the AREC Net, sessions 30. check-ins 603. traffic 20, contacts 60, QSTs 2, maximum number of counties 17. W7ZFH reports for the OSN, sessions 21, check-ins 140, high 10, traffic 91 high 13. K71FG reports for the BSN, sessions 60, traffic 247, contacts 296, check-ins 1458. Salem has its own 2-Meter AREC Net now meeting at 7 P.M. on 145.35 Mc. The Portland AREC Net meets at 7:30 P.M. on the same frequency. K7EZP is on 6 meters. K7WWR is on 2 meters. WA7BYP is working on his linear. W7FHX is planning a trip to Mexico. K7QHM is on 75 meters. K7OUF is managing the NSN and looking for more participation. WA7FTN handled 181 telephone relays from S.E. Asia during Dec. W7LXR handled 19 overseas telephone relays. He also was elected director for WESCARS (7255). WA7KIU is studying solid state for his Advanced Class test. The Central Oregon ARA again is conducting classes at the community college. New appointment:





WA7JMD as OPS. Traffic: (Dec.) K7RQZ 589, K7IFG 183, W7WHY 120, K7OUF 99, W7ZFH 79, K7NTS 65, WA7IFS 49, K7GGQ 45, WA7HKV 44, W7ZB 31, WA7-K1U 27, K7WWR 22, W7BNS 21, WA7BYP 18, WA7ICD 14, WA7BOO 12, WA7DOX 12, K7KP T 12, W7MLJ 12, WA7BVB 10, WA7GMI 8, W7PJO 8, K7TWZ 8, W7-VIF 7, WA7DPK 6, WA7FNY 4, K7USZ 3, WA7GFE 2, WA7GFP 2, (Nov.) WA7BYP 13.

 WASHINGTON—SCM.
 William R.
 Watson.
 W7BQ—

 SEC:
 WTUWT.
 RM:
 K7CTP.
 PAM:
 W7BUN.

 WSN
 3590
 kc.
 Daily
 0245Z
 QNI
 323 Traffic
 267
 Sess.
 28

 NTN
 3970
 kc.
 Daily
 9300Z
 QNI
 1015
 Traffic
 73
 Sess.
 31

 WARTS
 3970
 kc.
 Daily
 0300Z
 QNI
 1111
 Traffic
 68
 Sess.
 28

 NSN
 3700
 kc.
 Daily
 0300Z
 QNI
 198
 Traffic
 68
 Sess.
 28

WARTS 3970 kc. baily 0200Z QNI 198 Traffic 165 Sess. 28 NSN 3700 kc. baily 0300Z QNI 198 Traffic 165 Sess. 28 NSN 3700 kc. baily 0300Z QNI 198 Traffic 68 Sess. 28 NSN 3700 kc. baily 0300Z QNI 198 Traffic 68 Sess. 28 Winding up 1968 we appeared to have had a good year. Highlights were Amateur Radio Week proclaimed by the Governor, filing of Senate Bill #35 to change license plate fees back to \$5.00, a big jump from 57th to 5th place in SET ratings in the country, 1st State Hamfest sponsored by the Yakima Club, 300% increase in League Officials (ORS, OPS, OBS, OVS, OO) and many club and individually sponsored training classes for all grades of licenses. Recent figures show the BEARS Club giving Tacoma a run for the largest Washington Club membership. WA7KNI is the new BEARS pres. and WA7BIH new pres. of the Tacoma Club, K7QKG is the pres. of the Walla Walla Club, with W7FMI as trustee. SEC W7UWT made plans for the 1969 SET with Sun. 1000A meetings with ECs on 3930 kc. RM K7CTP now is holder of an Extra Class license. W70EB reports Richland now is the windy city (antenna down). W7-KIX is active on 15 meters, K7PVO made it home for christmas. W72SH dropped in from KL7-Land for a visit. W7REC has a Santa s.s.b. rig. W7ZJF trailered to Mexico for the Olympics. W7PQE is among the many reporting record snows in the state. W7BTB plans on a vacation and reports W7ZIW and WA7BZY will keep KL7 contacts alive. K7UUOG reports a real simulated emergency for the 1969 SET with all equipment emergency-powered for 4 hours. Requests are coming in for code practice on the air. WA7FHG is hoping to get it going. The REARS reports 5 Search and Rescue missions in 1968 with 1 stand-by and 2 practice test sessions, The Apple City Radio Club set up a message enter for the holidays with instructions to the public about ham radio. We regret the passing of W7ZI and W7OZR. Traffic: (Dec.) W7BA 2839, K7UDG 1229. W7DZX 1059, WA7HKR 962, W7KZ 511. W7PI 450. WA7EYJ 11, WA7EDG 124, W7YEYJ 11, W7YEYZ 11, WA7EDB 10, K7MGA 9. W7WINJ 39, K7SUX 39, K7T

#### PACIFIC DIVISION

HAWAII—SCM, Lee R. Wical, KH6BZF—SEC: KH6GHZ, PAM: W4UAF/KH6, RM: KH6AD, V.H.F. PAM: KH6EEM, QSL Mgr.: KH6DQ, RACES nets: 40, 10, 6, 2 meters) Coordinate with Henry Gamache.

Nets	Freq. (Mc.)	Time (GMT)	Days
League Appointees	7.290	0700Z	Wed.
Friendly Net	7.290	2030Z	M-F
Pacific Interisland Net	14.330	0830Z	M-W-F
Boy Scout Ham Radio Net	21.360	1800Z	Sat.
S.E. Asia Net	14.320	1200Z	All
MARIANAS Islands Net	3.850	0830Z	2, 3, 4 Tue.
Pacific DX Net	14.240	0700Z	Fri.

Pacific DX Net

14.240

0700Z

Fri.

KH6AD has moved into his new QTH. KH6BZF helped KH6AD with his boat anchor transformer. PAM W4UAF/KH6 has been running many putches. Van and KH6BB continue to lead the KH6s in DX. W8DGF, ex-KH6DEM, passed through Honolulu recently on his way back to Cleveland after a year in XV5-Land. KH6GJN has a new TR-4. KH6BX worked 8R1T, using his new FTDX-400, KH6AIO and his XYL. KH6AJD, have a new TAXB to a vertical. KH6GJN reports that the "Confusion Net" meets at 0200 GMT on 14.270. KH6GQI is on with a TR3 to a 14AVQ. WH6GRO is on as a new Novice from Kailua working 80, 40 and 21. KH6FGA/6 is heard from San Francisco. W4EXM/KH6 is back from Taiwan. Ex-KR6UD/ex-W6QBW now signs KH6GQW from Aiea Hts. Ex-WA7-GOW now signs KH6GQV, to the "islands." He runs an S/Line to a newly purchased 30L-1 to a 14AVS. K7-BQI/KH6 purchased KH6GKL's Clegg Venus to get on

6-meter S.S.B. KH6GGD eyeballed ZS5IQ here during the latter's around-the-world-cruise. Recently returned-to-the-air are Wahiawa-nese KH6ABQ and his XYL KH6AFN, who occasionally work ex-Hawaiians W7KD, ex-KH6KS, and his XYL WA7KHD, ex-KH6AFC, in Gregon, KH6GF recently returned from a trip to Washington, D.C. KH6DXB recently retired from Federal Civil Service. KH6IJ has been signing KIPND from Belmont, Mass. K66AQI reports that a testimonial dinner was held recently for that grand old man of radio, KH6AGC by fellow members of the Marianas ARC, WB2NZU/KG6 received his Extra Class ticket. Recently KH6CU was honored with the publication of his fine article in QST and his ARRL 50-year pin, WA9EEO/KH6 reports Sub Base Pearl Harbor's club station KH6-SP, is manned by the following portable KH6 members: KHZJT/KH6GGU, KSLTH. WB6NXP, K7ZRZ, WA7-ATM and WA9EOO, KH6GPQ/KH6GNE/K2SIL/KH6EXQ, vice-pres.; KH6EXI, treas.; and KH6EXR. serv. Traffic: (Dec.) KH6GPV 1. (Nov.) KH6GPQ 1. 6-meter S.S.B. KH6GGD eyeballed ZS5IQ here during

NEVADA—SCM. Leonard M. Norman, W7PBV—SEC: WA7BEU. The Southern Nevada ARC reports outstanding activities for the SAROC. K7ICW now is running high power on 6, 2, 220 and 432. W7YRY is active on RTTY. There is more 2-meter activity on f.m. repeaters in Reno and Las Vegas Area, W7KOI is active again from Elko. W7AKE and W7TYF will schedule anyone needing a Nevada QSL, DX or stateside. W7CSB has formed a Nevada chapter of the QCWA. The Sierra Hamfest at Bowers Mansion is scheduled for Aug. 1969 by the Reno gang, so plan now to attend with your children. W7YDX is active in Ely. More check-ins are needed for the Nevada Emergency Net on 3996.5 kc. Mon. and Thurs, at 1900. Traffic: W7KOI 3.

Mon. and Thurs. at 1900. Traffic: W7KOI 3.

SACRAMENTO VALLEY—SCM, John F. Minke, Ill, WA6JDT—The date of the Pacific Division ARRL Convention has now been set for June 13 to 15 at the Hotel El Dorado in Sacramento. W6DOR is chairman, with WA6JDT as co-chairman. From Headquarters at Newington we expect to have W1LVQ and W1CER. All FCC exams will be given—Novice through Amateur Extra. We will have several forums including MARS, QCWA, DX, WCARS and U.H.F./V.H.F. I hope you appointes will support the League functions at the convention. W6GDO (also W6GDD) has been nominated for membership on the V.H.F. Repeater Advisory Committee and was appointed to the committee along with eight other highly qualified amateurs out of approximately 30 nominees. WB6YTX had to resign as asst. mgr. for NCN/2 because of his work load. WB6WIO is sporting a new mobile rig from Santa Claus. WB6-MAE still is busy working in San Francisco and is operating from his camper. The North Hills Radio Club had W6ZPJ, our Pacific Division Director, as speaker at its Dec. meeting. Guests from other clubs included the RAMS, Sacramento ARC and the El Dorado Co. ARC. Traffic-wise, SV dropped from 51st fo 56th place, and AREC from 2nd to 11th in Class IV. Overall we dropped from 2nd to 49th place, How about supporting the AREC program 80 we can get back up there again? Traffic: W8VDA/6 265, WB6WJO 55, WB6-YTX 50, WB6MAE 18, K6YZU 10, WB6EAG 2, W6VUZ 1.

SAN FRANCISCO—SCM, Hugh Cassidy, WA6AUD—SEC: W6WLV. The Tamalpais Radio Club held its installation of officers at a dinner meeting Jan. 18. W6EAJ claims the only stream-power rig on the air from the wilds of the Mattole River Country—mostly on 160 meters. W6PZE has been serving as net control on the Western Public Service Net. Seen from the section at the Fresno DX Convention were W6PZE W6HVN, WA6AUD and WB6UJO. WA6ALK and W6UDL have been mostly active on u.h.f. K6BI has a new SB-101 on the air and is trying some high-speed c.w. W6BUY has moved to Marin and is putting up antennas for DXing. The Marin Club has continued its association with the Greater Ray Area Hamfest for the sixth year. K6NF is the call of ex-WB6QAT, who also sports an Extra Class license. Anyone interested in Morse code might look for Ned on 7060 or 3755 kc. at 8 A.M. and 7 P.M. respectively. The V56FLU kept WA6BYZ from making the BPL in Dec. but he started the string anew in Jan. W86AIS and W6JSY are Silent Keys. W1QV, ARRL New England Division Director, passed through the area in Jan. en route from the Fresno DX meeting to the Navy Yard at Mare Island. W6BWV reports the Fel River has gone over its banks a few times but as yet there have been no major problems. K6KQN may be moving to Hong Kong for a position there. W6KVQ made the BPL again in Dec. Traffic: W6KVQ 626, WA6BY7, 222, W6VIV 13, W6VIP 15, W6VIP 15, W6VIP 15, W6VIP 14, W6VIP 15, W6VIP 16, W6VI

March 1969 101

# NEW 1969 WRL Electronic Equipment

# Electronic Equipment CATALOG



Brand New!
Filled with amazing buys in electronic equipment including dozens of new and exclusive items you can't buy anywhere else!

Anything in the book on easy credit terms, TOO!

# LATEST...Most Up-to-Date Selection of the Best in ELECTRONICS!

92 pages – filled with the most complete inventory of Hi-Fi, Radios, Tape Recorders, CB equipment, Ham gear, Electronic equipment. Parts and tools...at real money-saving prices. Send for your copy now!

FREE! JUST MAIL IN COUPON!

	Radio Laboratories
Counci	est Broadway Bluffs, lowa 51501 Dept. QST-839
Gentle	and the second of the second o
Name	ase send me your Free 1969 Catalog.
Addres	
City	State Zip

#### Silent Keps

IT is with deep regret that we record the passing of these amateurs:

KIADB, Robert H. Mee, Saxonville, Maine. W1EFR, Earle C. Ruby, Portland, Maine. W1FEQ, Robert H. Sweeny, Bradford, R. I. WA1FJR, Robert F. Shaw, Southbury, Connecticut.

WIHSD, Benjamin A. Thorpe, Millinocket, Maine. WIMCR, James L. Walsh, Dorchester, Massachusetts.

K10WK, John J. Repetto, Jr., Boston, Mass. W1QUV, Garnet Harris, West Hartford, Connecticut.

WISGL, David E. Noble, Vineyard Haven, Mass. W2AIG, William H. Gaeckle, Shore Acres, N. J. W2AYL, Wallace Putkowski, Jr., Clifton, N. J. W2BUY, William R. Simpson, Kew Gardens, N. Y. W2ER. Charles W. Brown, Oceanside, N. Y. W2GK, Arnold G. Kastenmayer, Troy, N. Y. W2JSM, Joseph T. Laird, West Islip, N. Y. W2JSM, Joseph T. Laird, West Islip, N. Y. W2JSM, Joseph T. Laird, West Islip, N. Y. W2JSM, Joseph T. Laird, Brooklyn, N. Y. W2JSM, Joseph T. Laird, West Islip, N. Y. W2JSM, Joseph T. Laird, West Islip, N. Y. W2JSM, Joseph T. Laird, West Islip, N. Y. W3ZFKL, Edward J. Page, Endwell, N. Y. W2WOA, John F. Diesel, Trenton, N. J. W3JFKL, Edward Murphy, Susquehanna, Pa. K3IGL, Agnes L. Morrison, New Willmington, Pa. W3JGH, Donald R. Phillips, Philadelphia, Pa. W3LXQ, William C. Bossler, Portage, Pa. W4BAA, W2DPZ, John B. Roll, Jupiter, Fla. W4DKP, William H. Aycock, Norfolk, Virginia, WB4HVX, Jules E. De Loye, Jr., Ft. Lauderdale, Florida.

K4LIH. Danial L. Givens, Sarasota, Florida, W4LPU, Hans Van Aller, Jr., Mobile, Alabama, K4TNS, George S. Mayo, Aurora, North Carolina, K4ZJR, Harry E. Eckland, Edgewater, Florida, K4ZNV, Franklin M. Edson, Arlington, Virginia, WA5JNF, Paschal H. Powell, Jr., Pasadena, Texas, WA5NVF, ex-KZ5LT, Ben Smith, Houston, Texas, W5PMM, Harold Dare, Houston, Texas, W5PMM, Harold Dare, Houston, Texas, W6ADB, Stanley W. Wymar, Turlock, California, ex-K6DLC, Phillip M. Cruse, Santa Barbara, Calif, W6DRQ, John R. Wright, Morongo Valley, Calif, ex-W6JQJ, Gunnar Ahlstrom, San Francisco, Calif,

W6DRQ, John R. Wright, Morongo Valley, Calif. ex-W6JQJ, Gunnar Ahlstrom, San Francisco, Calif. K6KVY, ex-W1MLJ, Leo A. Dell Amico, Los Angeles, Calif. W6LD, Byron E. Hammond, No. Hollywood, Calif.

K6TLV, Tsugio, Watanabe, Civina, Calif. KL7GGO, Walter A. Palmer, Clarks Point, Alaska. W7GNB, Ferry Fred Fields, Phoenix, Arizona, W7JDZ, Benjamin W. Hespen, Harve, Montana. K7KGU, Leonard H. Jorgensen, Salem, Oregon. W7LTK, Notha H. Jordon, Pullman, Washington. W7NHL, Austin Francis Haws, Ogden, Utah, W7OEX, Charles N. Kunz, Seattle, Washington, W7ZIQ, Robert R. Compton, Mt. Vernon, Wash, W8ARD, Elmer W. Wolf, Parma, Ohio. KSCKW, WSHRJ, Edward Greer, Athens, Ohio. WSFKF, David P. Laszlo, Cedar Springs, Mich. W8HE, Ralph H. Gaylord, Garretsville, Ohio. KSQP, Edward B. Yorty, Roscommon, Mich. WASRTO, James W. Wilson, Lorain, Ohio. W8SJH, Lewis A. Young, Pontiac, Washington, W8WEK, Wilbert J. Porter, Flint, Michigan, W9BEO, Russell H. Miller, Screna, Illinois, W9PGW, Robert Carlson, Benwyn, Illinois. W9PPM, Robert Sommer, Springfield, Illinois. WØDOR, Edwin G. Brown, Maplewood, Missouri. KøDUU, Harold G. Johnson, Fremont, Nebraska. VE3AOY, W. J. Ward, Weston, Ontario, Canada, G3FRT, Norman E. Evans, Cheshire, England. (43JHZ, P. J. Brisbar, Wallasey, Cheshire, Eng. VE6AN, Charles J. Dee, Medicine Hat, Alberta, Canada.

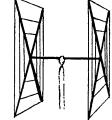
Because of the need for accuracy in our "Silent Keys" listing, please send all notices to the ARRL and include both name and call of the deceased.

#### **GOTHAM ANTENNAS ARE MUCH BETTER** OF COURSE, YOU PAY MUCH LESS

How did Gotham drastically cut antenna prices? Mass purchases, mass production, product specialization, and 16 years of antenna manufacturing experience. The result: The kind of antennas you want, at the right price! In QST since '53.

# QUADS Worked 42 countries in two weeks with my Gotham Quad and only 75 watts . . . W3—

GUBICAL QUAD ANTENNAS these two element beams have a full wavelength driven element and a reflector( the gain is equal to that of a three element beam and the di-



rectivity appears to us to be exceptional! ALL METAL (except the insulators)—absolutely no bamboo. Complete with boom, aluminum alloy spreaders; sturdy, universal-type beam mount; uses single 52 ohm coaxial feed; no stubs or matching devices needed; full instruction for the simple one-man assembly and installation are included; this is a fool-proof beam that always works with exceptional results. The cubical quad is the antenna used by the DX champs, and it will do a wonderful job for you!

#### 10/15/20 CUBICAL QUAD SPECIFICATIONS

Elements: A full wavelength driven element and reflector for each band.

Frequencies: 14-14.4 Mc.; 21-21.45 Mc., 28-29.7 Mc.

Dimensions: About 16' square.

Power Rating: 5 KW.

Operation Mode: All.

SWR: 1.05:1 at resonance.

Boom:  $10' \times 1'/4''$  OD, 18 gauge steel, double plated, gold color.

Beam Mount: Square aluminum alloy plate, with four steel U-bolt assemblies. Will support 100 lbs.; universal polarization.

Radiating elements: Aluminum wire, tempered and plated, .064" diameter.

X Frameworks: Two 12' × 1" OD aluminum 'hi-strength' alloy tubing, with telescoping %" OD tubing and dowel insulator. Plated hose clamps on telescoping sections.

Radiator Terminals: Cinch-Jones twoterminal fittings.

Feedline: (not furnished) Single 52 ohm coaxial cable.

Now check these startling prices note that they are much lower than even the banboo-type: 

(all u**se s**ingle coax feedline)

BEAMS The first morning 1 put up my 3 element Gotham beam (20 ft) worked YO4CT, ON5LW, I worked YO4CT, ON5LW, SP9ADO, and 4U1ITU, THAT ANTENNA WORKS!WN4DYN

Compare the performance, value, and price of the following beams and you will see that this offer is unprecedented in radio history! Each beam is brand new! full size (36' of tubing for each 20 meter element, for instance);



absolutely complete including a boom and all hardware; uses a single 52 or 72 ohm coaxial feedline; the SWR is 1:1; easily handles 5 KW; 7/8" and 1" aluminum alloy tubing is employed for maximum strength and low wind loading; all beams are adjustable to any frequency in the band.

2 E1 20 \$19	4 E1 10 \$18
3 E1 20 25*	7 E1 10 32*
4 E1 20 32*	4 E1 6 18
2 E1 15 15	8 E1 6 28*
3 E1 15 19	12 E1 2 25*
4 E1 15 25*	*20′ boom
5 R1 15 28*	-0 500III

### ALL-BAND VERTICALS

"All band vertical!" asked one skeptic. "Twenty meters is murder these days. Let's see you make a contact on twenty meter phone with low power!" So K4KXR switched to twenty, using a V80 antenna and 35 watts AM. Here is a small portion of the stations he worked: VE3FAZ, T12FGS, W5KYJ, W1WOZ, W2ODH, WA3DJT, WB2-FCB, W2YHH, VE3FOB, WA8CZE, K1SYB, K2RDJ, K1MVV, K8HGY, Y21TH, W8OJC, WA2LVE, VS1 KSUTL, W8QJC, WA2LVE, YS1-MAM, WA8ATS, K2PGS, W2QJP, W4JWJ, K2PSK, WA8CGA, WB2-KWY, W2IWJ, VE3KT. Moral: It's the antenna that counts!

FLASH! Switched to 15 c.w. and worked KZ5IKN, KZ5OWN, HC1-LC, PY5ASN, FG7XT, XE2I, KP4-AQL, SM5BGK, G2AOB, YV5CLK, OZ4H, and over a thousand other stations!

V40 vertical for 40, 20, 15, 10, 6 meters......\$14.95 V80 vertical for 80, 75, 40,

20, 15, 10, 6 meters .... \$16.95 V160 vertical for 160, 80, 75, 40, 20, 15, 10, 6 meters . . . \$18.95

How to order: Send check or money order. We ship immediately upon receipt of order by railway express, shipping charges collect

### GOTHAM, 1805 Purdy Ave, Miami Beach, Fla. 33139



W-51

FREE STANDING TOWER.

SUPPORTS 9 SQ. FT. OF ANTENNA.

Shown with internal Ham M rotator and 2" mast.

#### INCLUDES

- FREE: RIGID BASE MOUNT
- PRE-DRILLED TOP PLATE — For TB-2 thrust bearing.
- HIGH STRENGTH STEEL TUBING LEGS. Solid rod, "W" bracing.
- EASY MAINTENANCE No guys or house brackets needed.
- RISES TO 51 FT.— Nests down to 21 ft.
- HOT DIPPED GALVANIZED AFTER **FABRICATION!** All welding by certified welders.

IMMEDIATE DELIVERY

FREIGHT PREPAID INSIDE CONTINENTAL U.S.A.

Iri-Ex TOWER CORPORATION

7182 Rasmussen Ave., Visalia, Calif. 93277

SAN JOAQUIN VALLEY—SCM. Ralph Saroyan, WJPU—It is with deep regret that I have to report the untimely death of W6ADB. Stan was one of the real olduntimely death of W6ADB. Stan was one of the real old-timers and was very active on c.w. and phone. His first love was traffic-handling. He was very active on the traffic nets. He will be missed by all of us. The new officers of the Tuolumne Amateur Radio Society are W6LKJ, pres.: WB6RZI, vice-pres.; WB6WGR, secy. The Tuolumne Co, RACES frequency is 145.8 Me. and its c.w. net meets every Thurs. at 8 P.M. on 3705 kc. W6JUK and W6DPD are active on 6- and 2-meter s.s.b. using Quad Twist antennas with good results. W6UBK has a Swan station in operation on all bands. WA6CWS is heard on 75-meter s.s.b. W6JPS has a Swan 500 trans-ceiver. K6RGZ has a Galaxy station. WA6FBL is heard on 75-meter s.s.b. K6VSK and WA6ZRZ are on 2-meter s.s.b. The Tulare County Christmas Party was held in Hanford with 22 attending. WN6PRO is a new ham in Jamestown, W66HVA has a Model 23 and is on RTTY. W6EHN is building a 2-meter kw, amplifier, Traffic: WE6HVA 354, WA6SCE 257, WB6WGR 119, K6KOL 105.

SANTA CLARA VALLEY—SCM, Edward T. Turner, W6NVO—SEC: W6VZE, RM: WA6FLA, Many thanks to W6ZRJ for sending in these reports for the past three months while W6NVO was taking a rest in the hospital most of the time. WA6ONE also is recovering from surgery, W86FME is recovering from a broken ing from surgery, who have a second in the form a most leg, WAGVGR has a new harmonic, Brian David, WG-ASH is taking it easy from illness last winter but manages a little traffic, W6AUC is active as OO OPS and ORS, plus skeds and overseas patches, W6BPT reports ASH is taking it easy from illness last winter but manages a little trathe, W&AUC is active as OO OPS and ORS, plus skeds and overseas patches, W&BPT reports poor net conditions in his location, W&DEF is busy with nets and traffic. The SCARS Christmas Party was a lugs success, K&DYX's three-month vacation is over and it is back to the traffic nets and slow-sene. TV with W&HK, K&HGV's traffic was light, W&HZF still is mobiling around on business, with his XYL learning the code so she can get a license and keep track of him. W&LFA is QRL truffic rets and traffic W&VVIG checks into the PCN Net at 12 noon on 7120, W&OWP has changed jobs, Best of luck. Bart, and we appreciate your years of running the West Coast Qualifying Run. Keep up the good work, W&OVI has a new studio for better service to MTN and NavMARS, W&FFF has a new s.b., exciter, W&RSY has his usual high traffic total and reports a fantastic vearly total with hundreds of MARS traffic not counted, W&VK says the new sub-bands are FB and he won 5 trophies in 68, W&YBV sends a nice traffic report but misses old pal W&ADB, W&ZRJ is busy lining up spring meetings and reports the Dec, meeting at the San Jose, Oakland and Sacramento Clubs, W&BZSE, taking a night class in electronics is a new ORS, Traffic. San Jose, Unkind and Sacramento Citos, W BOOKE, taking a night class in electronics is a new ORS, Traffic: W6RSY 827, W6YBV 526, WA6LFA 427, W6DEF 117, K6DYX 44, W6AUC 40, W6OH 36, W6ZRJ 14, K6HGV 13, W6ASH 11, W6RFF 11, WB6ZSE 8, W6BPT 6, W6VK

#### ROANOKE DIVISION

NORTH CAROLINA—SCM. Barnett S. Dodd. W4-BNU—Asst. SCM/Acting RM: James O. Pullman, W4-VTR. SEC: WA4LWE. PAM: W4AJT. V.H.F. PVM: W4HJZ. New officers of the Brightleaf Amateur Radio Club are WP4KJR. bres.: K4SKI, vice-pres.: WB4DWC, seey.-treas W40AJW continues as editor of Ham Chatter, the fine club paper. The following note recently was received from Dick Bell: "From WA4BNO, (Temporarily inactive and currently located in an Assian land with tropical jungle). This is issued in solemn warning to all amateurs. Sometime during the month of June, 1969, WA4BNO will return to Charlotte and make the readjustment to civilian life and in the process will again. justment to eivilian life and in the process will again contribute his share of QRM to the amateur bands." New officers of the Rowan Amateur Radio Society are K4SHU, pres.; WA4CXH, vice-pres.; K4YYJ, seevtreas.

Freq. OTO Not Time Dans Mgr. 3923 kc. THEN 0030ZDaily 211 W4ZZC (Nov) NCN(L) 3573 kc. 03007 Daily WA4CFN

Traffic: (Dec.) W4EVN 459, W4RWL 197, W4FDV 157, W4KWC 75, W4VNV 72, K4VBG 68, W44ZPC 55, K4-EO 48, W44GMC 45, W44JT 28, K4TTN 28, W47ZC 28, W44AKX 26, W44UQC 23, W4VTR 18, WB4RGL 14, W44VTV 14, K4GHR 9, W4VON 4, (Nov.) W4RWL 150, (Oct.) WB4DPT 7.

**SOUTH CAROLINA—**SCM. Charles N. Wright, W4-PED—SEC: WA4ECJ, RM: K6QPH/4, PAM: WB4BZA,

3930 kc. 0830 and 1530 EST Sun. 12 Noon Daily 3795 kc. 0000Z and 0300Z Daily 3915 kc. 0000Z Daily ščšsbn

Dec. Tfc. 55 Dec. Tfc. 109

# NOW-GALAXY PROUDLY UNVEILS

NEW Power! NEW Features! NEW Beauty!

# THE EXCITING NEW GT-550 TRANSCEIVED

5 BAND SSB

Mobile or Fixed Station

\* AND A COMPLETE LINE OF HANDSOME MATCHED ACCESSORIES!



The New Galaxy Wattmeter/Antenna Selector The Powerful New Galaxy GT-550 TRANSCEIVER The Beautiful, Matching Galaxy Speaker Console

# "HOT," Husky, and Handsome!

You asked for it...now it's here! The new GALAXY GT-550 and a complete line of handsome matching accessories!

Your suggestions made it possible. We took your ideas—added some of our own and went to work. We built in new power, new conveniences—such as a 25 kHz calibrator option, and no frequency jump when you switch sidebands. Then we hired the best designers in the business to give GALAXY a distinctive "New Look"!

Our new GT-550 has all those great qualities of the famous Galaxy V's ... and then some! It has new POWER...550 watts SSB, making it the hottest transceiver made! A new single scale VFO Dial makes frequency interpolation child's play... the new skirted knobs make tuning and bandchanging a split-second job... and, that slick, king-sized finger-tip tuning knob works like a dream! Still the most compact—only 11¼ x 12¾ x 6″!

P.S. Sounds unbelievable but it's an even HOTTER receiver than our previous Galaxy V's!



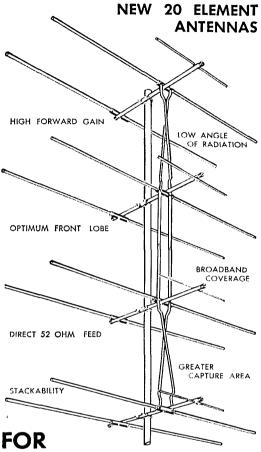
Space prevents telling you all about the handsome, matched accessory line. Write for a free brochure that's loaded with exciting news!

GALAXY ELECTRONICS

"Pacesetter in Amateur/Commercial Equipment Design"

10 South 34th Street • Dept. QST-AA39 • Council Bluffs, lowg 51501

# DX-ARRAY



432 mhz 144 mhz 220 mhz

A breakthrough in VHF/UHF Amateur antennas! The new Cush Craft DX-Arrays combine the best yagi and colinear features into the World's most advanced amateur communication antennas.

Realizing that the antenna is the most important part of your station, Cush Craft engineers have devoted two years of intensive development and testing to perfect DX-Array. DX-Arrays have already established new records in Dx-ing and moonbounce programs.

Whatever your interest may be, ragchewing, contests, DX, or moonbounce, get in on the excitement of VHF hamming today with DX-Array.

DX-120 — 144 mhz \$29.50 DX-220 - 220 mhz 22.50 DX-420 - 432 mhz 17.50

See your local distributor or write for complete specifications on these exciting new antennas from the world's leading manufacturer of UHF/VHF Communication Antennas.



Jan. QST listed two S.C. OOs in the top listings for the Sept. FMT—W4NTO with an error of less than 0.4 parts per million and W4ZEQ with an error of only 2.6 p.p.m. Congrats to both! W4NTO also reports sending over 300 OO notices during the year for his 5th consentive year on the OO Honor Roll. WB4CBJ and W4MAR are doing preliminary planning for 5900-Mic. experiments with a survey of terrain between Pelion and Lessville. The Columbia Hamlest is tentatively scheduled for June 1. Further details later. News was very light this month. Please send in your club and area news every month so we can let the others know what you're doing. Traffic: K6OPH/4 71, K4OCU 68, WB4DXX 50, W4PED 37, W4-NTO 30, WB4CBJ 7, WA4HFA 7, W4JA 6.

NTO 30, WB4CBJ 7, WA4HFA 7, W4JA 6.

VIRGINIA—SCM, H. J. Hopkins, W4SHJ—SEC: K4-LMB. PAM: W40KN. RMs: WA4EUL, K4MLC. We regret to report the passing of W40KP in Dec, He will be remembered for his DXploits and, during his tenure as PAM, for strongly reorganizing the Virgina Sideband Net. On the brighter side: W4NXE has carned Extra Class and DXCC, while W4GEQ went to Extra and W8HDOY to Advanced, K4KNP, K4TSJ, WB4JEZ and W8HAHA made the BPL. WB4FDT continues to send welcoming packages to new net members. W4MXU/KZ5-FX is now in Colorado and manages to check in to 4kN and VN occasionally. WB4GTS has automatic code sending and receiving equipment. WB4BRO ented a VSBN certificate. Mgr. W40KN reports sending receive and send stations for region linison for the first time in VSBN history—because of the Christmas traffic load. The VFN is meeting temporarily on 3800 at 1900 daily. The members will decide on a new frequency at their forthcoming picnic meeting. The Virginia Q8O Party will be held in Mar. K4ZZL is XW8CR in Laos: you are beginning to be an old-timer if you remember him. Our be held in Mar. K4EZL is XW8CR in Laos; you are beginning to be an old-timer if you remember him. Our condolences to W41A, who lost his XYL as a result of a tragic accident. Virginia net frequencies: 3935, 3860 and 3680. Triffic: (Dec.) K4KNP 631, WB4JEZ 515, WB4-CVY 447, K4DC 322, WB4JF1 286, WB4FDT 261, W4UQ 260, W4GEQ 247, W4RHA 231, WA4PBG 221, WB4DRB 219, WA4EUL 217, WB4FJK 163, K4TSJ 138, K4JM 127, K4FSS 105, W4SQQ 103, WB4DOY 72, WB4GTS 69, WA4JJF 66, W4OKN 52, WB4GDO 42, W4TE 42, WA4-FJT 41, K4GR 40, K4KDJ 38, W4THY 24, W4KX 21, WA4NJF 21, K4CG 20, K4VCY 19, WB4FUJ 18, WA4WQG 18, W4JUJ 17, W4MXU/Ø 14, W4YZC 13, W4KFC 8, W4MK 7, W4SHJ 7, WA4YRH 7, W4AU 7, W4HA 4, W4KR 7, W4SHJ 7, WA4YRH 7, W4AU 7, W4HA 4.

WEST VIRGINIA—SCM, Donald B, Morris, WSJM— SEC: W8EV, RMs: K8MYU, K8TPF, PAMs: K8CHW, W8IYD, Net Mgrs. Phone, WA8YOF; C.W. K8MYU.

Net WVN-CW WVN-PH PON-WV	Time 0000Z 2300Z 2215Z	Freq. 3570 3890 3905	Days Daily Daily Wed.	Tfc. 12 <b>5</b> 133	<i>QNI</i> 225 756	Sess. 31 31 4
Regional	2215%	3905	MonFri.			8


Regional 22157 3905 Mon.-Fri.

New Kanawha ARC officers are K8VNF, pres.; WA8UHL vice-pres.; WA8LFZ, seey.; K8HGM, treas.; WA8YPF, K8WMQ, activity. W8HCY, ex-8BJB, is the new Kanawha County EC. WA8SLG has a new mobile rig. K8D7U is active again on s.s.b. WB8BBG has a new SB-401. WA8YHH is a new ORS. WA8YSB has high power RTTY gear. I regret to report the passing of k8WFR and K8VID. WA8EQI has a new three-element beam and also is active on 29.6. Remember the W. Va. QSO Party, Mar. 29 and 30. This may be a good time to get Morgan County. W8NTV is on an extended trailer trip to Mexico operating XEØNTV. W8EV keeps ARPSC activity high in this state. WA8NDY and WA8WCK received a nice write-up in the Buckhannon paper. The club's code and theory classes have graduated many new Novices, How about a regular Novice Net? Trailic: W8-SQO 132, WA8RQB 80, WA8POS 71, WB8BBG 62, W8-HZA 62, K8MYV 46, WA8NDY 37, WA8VOF 36, WA8-YSB 33, WA8YHH 32, W8CKX 25, WA8WCK 16, W3M 15, W8DUV 14, K8MYU 13, WA8WIX 13, WA8UNP 4, W8WEJ 4, WA8FFY 3, K8V4H 3, W8ETX 2, W8TGF 2, K8CFT 1, WA8GYU 1, W8IMX 1, WA8KQX 1, WA8-LFZ 1, WA8MHF 1, K8OQL 1, WA8OXI 1, W8QEC 1, K8VYC 1, K8ZYG 1, K8VNL 1, K8ZDY 1, WA8ZNL 1.

#### ROCKY MOUNTAIN DIVISION

NEW MEXICO—SCM, Kenneth D. Mills, W5WZK—SEC: W5PNY, RM: WA5FJK, PAMs: W5DMG, WA5-FFL. ORSs: K5MAT, WA5UJY (new). W5PNY has been busy putting together plans for the SET. Do you belong to the AREC? The AREC needs you, Write W5PNY or your local EC for application forms. WA5WBS and K5-GLJ tied the knot Dec. 21. K5GLJ passed the FA4 tests and should be the first woman air traffic controller in Albuquerque, New Caravan Club officers are WA5NHF, K5CQH, W5ALR and K5MGR. W5GAK is back home in Taos after being in Oklahoma City at school the past

## a complete amateur radio station



portable paces

## SWAN Cygnet

## A 5 BAND 260 WATT SSB TRANSCEIVER WITH BUILT-IN AC AND DC SUPPLY AND LOUDSPEAKER \$395

The new Swan Cygnet is a complete SSB transceiver, with self contained AC and DC power supply, microphone and loudspeaker in one portable package. The Cygnet features full frequency coverage of the 10, 15, 20, 40 and 80 meter bands with a power input rating of 260 watts P.E.P. in single sideband mode, and 180 watts CW input. A crystal lattice filter at 5500 Kc is used in both transmit and receive mode, and provides excellent selectivity with a 2.7 Kc bandwidth at 6 db down. Superior receiver sensitivity of better than ½ microvolt makes it easy to pull in those DX signals, and with the Cygnet, if you can hear them, you can work them. Audio fidelity is in the well known Swan tradition of being second to none; providing smooth, natural sounding voice quality. The Cygnet is temperature compensated on all bands, featuring solid state oscillator circuitry with zener regulation which permits wide variation in supply line voltage without frequency shift.

Unwanted sideband suppression is 45 db, carrier suppression 60 db, and distortion products are down approximately 30 db.

The new Cygnet is designed to provide efficient, high quality communications in the 5 most commonly used amateur bands. Its low cost is a tribute to Swan's well known techniques in value analysis, and simple, direct circuit design. Above all, these techniques lead to a high degree of reliability and foolproof performance. Dimensions are:  $13^{\prime\prime}$  wide,  $5\frac{1}{2}^{\prime\prime}$  high, and  $11^{\prime\prime}$  deep. Weight is 24 lbs.

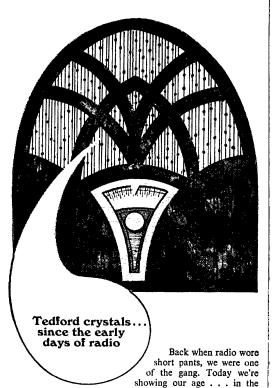
The transceiver comes complete with AC and DC input cords, and carrying handle; thus making it the most versatile and portable set on the market, and certainly the best possible value.

P.S. Yes, for our customers who require some of the extra features, there will be a deluxe version of the Cygnet coming soon, which will sell for approximately \$495



SWAN

ELECTRONICS
OCEANSIDE, CALIFORNIA



Tedford may be the old timer in the industry, but we don't look it. Our new 1 plant is deceiving — air conditioned, humidity controlled, with the most sophisticated equipment we could lay our hands on.

with remarkable aging characteristics, minimal drift factors

and an unusually broad frequency range.

capability to produce quartz crystals

If you need a few crystals (for your rig)... or thousands of crystals, crystal filters, integrated filters or temperature compensated crystal oscillators (in your electronic industry job), Tedford is sincerely interested. Write for free product catalogs: Tedford Crystal Labs, Inc., 4916 Gray Road, Cincinnati, Ohio 45232. Phone: 513/542-5555—TWX: 810/461-2476.



FREQUENCY CONTROL DEVICES

three months. Welcome to WA5VAL, ex-KØCAV, who is now in Albuquerque as an associate professor of electrical engineering at UNM. Brad is running an HT-32A and a Collins 75S-1 into a trap vertical on 20 through 10. Missouri SCM take note: KØYDW is running his own paper route in Independence and has more time to handle traffic. Congrats on the job change. Bert. W5NSN passed away Dec. 22. Traffic: K5MAT 143. WA5UJY 87, WA5FJK 24. WA5TQP 23. WA7FBV/5 23. W5DMG 18. WSMYM 16. WA5JNC 14. WA5MIY 8, W5NON 8, WA5LUX 7, WA5TWA 5.

UTAH—SCM, Thomas H. Miller. W7QWH—SEC: W7WKF. RM: W7OCX. OOs K7ZJS and WA7KUW have been active lately and have sent a substantial number of reports. W7OCX has earned a BPL for Dec. trailic. K7RAJ is now mobile on 75. 40 and 20. Jim also brought his DXCC-worked total to 250 over the holidays. W7OHR, at B.Y.U., logged a DX total of 75 countries in a five-week period. WA7HMS has been awarded the BUN Net certificate. Congratulations! Net traffic for Dec. was up and the SCM received more than the usual number of reports. Keep them coming. W7KSB is now taking a basic electricity course at the VA Hospital in Salt Lake with the hope of passing the 1st-class commercial test. Traffic: K7HLR 349, W7OCX 248. K7SOT 34, W7JQ 6, WA7KUW 3.

WYOMING—SCM, Wayne M, Moore, W7CQL—SEC: K7NQX, RM: K7KSA, PAMs: W7TZK, K7SLM, OBSs: K7SLM, K7NQX, W7SDA, K7TAQ, Nets: Pony Express, Sun. at 0800 on 3920: YO, daily at 0130 GMT on 3610; Juckalope, Mon. through Sat. at 1215 on 7260: Wx Net, Mon. through Sat. at 1215 on 7260: Wx Net, Mon. through Sat. at 0830 on 3920. WA7AXX has been transferred to Japan, Another Extra Class license in the state—W7LVU, A newly-licensed XYL is WA7LEK, the XYL of K7SDD, WA7DNZ visited in Mexico during Doc, K7TAL (cx-WA7DNP) and WA7HFY were home on leave from Viet Nam over Christmas. HFY is now stationed in Thailand. Wyoming now has its first licensed 2-Alc, repeater station, thanks to the Laramie boys, As soon as the building is finished, the repeater will be installed on Sherman Hill, Don't forget the hamfest at Story this year on July 5-6. The YO Net is looking for more coverage in the state. Traffic: W7NQX 306, W7TZK 103, W7YWW 28, K7VWA 25, WA7FKF 24, W7NKR 23, K7LOH 20, K7OAF 13, W7SDA 12, W7BHF 1.


#### SOUTHEASTERN DIVISION

ALABAMA—SCM, Donald W. Bonner, W4WLG—SEC: K4KJD. PAM: WA4EEC. RM: K4BSK. The SET was very successful, thanks to K4KJD, K4BSK, W44ROP and all the many other hams who helped to smooth out this vear's exercise. WA4ROP is the new net manager of AENM and WA4LBL is NM of AENO. The 01002 session of AENB on 3575 kc, has been discontinued until further notice. A new Novice, WN4LNM, is QRV for traffic for Mobile on 7171 kc, at night, 21.198 days, K4-TWJ is a new OO. W4FVY is a new ORS. WA4DYD is n new OO. Code and theory classes are in full swing at the HARC under W44JSM. Among those participating in a recent tornado alert in Huntsville were K4RSB, WB4KDN, WA4SM, W4WGI and WA4DBQ. WB4DZK has a new I-wait 862 homebrew transceiver. We regret the death of K4UGP, of Jasper. Thanks for the good traffic report this month. Good luck in the DX Contest, Strange calls on the air again: K4YUD, K4CFD, K4-MIB, W4CWF. Traffic: WA4VEK 231, K4BSK 127, WB4EKJ 119, K4WOP 84, K4AOZ 66, WA4ROP 61, WA4FYO 43, K4WHOP 84, K4AOZ 66, WA4ROP 61, WA4FYO 33, WA4GGD 31, W4WLG 28, WB4KDN 20, WN4KDI 19, WA4AZC 16, WN4JMH 12, K4UUC 12, WA4NWI 8, WN4LAO 1.

EASTERN FLORIDA—Act. SCM, W. G. Blasingame, WA4NEV—SEC: W4IYT. Asst. SEC: W4FP. RM C.W.: W4ILE. RM RTTY: W4RWM. PAM 75M: W40GX. PAM 40M: W4SDR. V.H.F. PAM: WA4BMC. Traffic has really picked up over the holidays. I just wish that everyone who handles any traffic at all would send me a report. W4AOHO is back home and on the air for a while. Bob attends Georgia Tech. on the co-op program. W4DVO is operating on a limited basis. Cy also received his 25-year pin from ARRL. WB4FLW spent nearly three weeks in the hospital, but is back in the swing of things now. Ted is now the new net mgr. of the Novice Hurricane Net replacing WB4DDO, who has gone to Puerto Rico to school. W4EHW has a new inverted "V" dipole, but his work does not leave him much time to operate. W4YNM reports increased activity in the Lake City area, especially on 2-meter f.m. The fellows have formed a club and are working closely with Civil Defense and have submitted a new RACES plan. We understand they also have training twice a month for several new amateurs. The NOFARS is the proud

#### TOP OF THE YAESU





#### THE FT DX 400 TRANSCEIVER

Conservatively rated at 500 watts PEP on all bands 80 through 10 the FT dx 400 combines high power with the hottest receiving section of any transceiver available today. In a few short months the Yaesu FT dx 400 has become the pace setter in the amateur field.

FEATURES: Built-in power supply • Built-in VOX • Built-in dual calibrators (25 and 100 KHz) • Built-in Clarifier (off-set tuning) • All crystals furnished 80 through the complete 10 meter band • Provision for 4 crystal-controlled channels within the amateur bands • Provision for 3 additional receive bands • Break-in CW with sidetone • Automatic dual acting noise limiter • and a sharp 2.3 KHz Crystal lattice filter with an optimum SSB shape factor of 1.66 to 1.

Design features include double conversion system for both transmit and receive functions resulting in, drift free operation, high sensitivity and image rejection • Switch selected metering • The FT dx 400 utilizes 18 tubes and 42 silicon semi-conductors in hybrid circuits designed to optimize the natural advantages of both tubes and transistors • Planetary gear tuning dial cover 500 KHz in 1 KHz increments • Glass-epoxy circuit boards • Final amplifier uses the popular 6KD6 tubes.

This imported desk top transceiver is beautifully styled with non-specular chrome front panel, back lighted dials, and heavy steel cabinet finished in functional blue-gray. The low cost, matching SP-400 Speaker is all that is needed to complete that professional station look.

SPECIFICATIONS: Maximum input: 500 W PEP SSB, 440 W CW, 125 W AM. Sensitivity: 0.5 uv, S/N 20 db. Selectivity: 2.3 KHz (6 db down), 3.7 KHz (55 db down). Carrier suppression: more than 40 db down. Sideband suppression: more than 50 db down at 1 KHz. Frequency range: 3.5 to 4, 7 to 7.5, 14 to 14.5, 21 to 21.5, 28 to 30 (megahertz). Frequency stability: Less than 100 Hz drift in any 30 minute period after warm up.

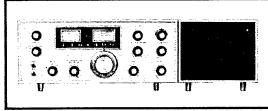


CLARIFIER CONTROL — Does the work of an external VFO — allows operator to vary receive frequency 10KHZ from transmit frequency, or may be used as an extra VFO combining transmit and receive functions.



SELECT CONTROL — Offers option of internal or outboard VFO and crystal positions for convenient preset channel operation.

FUNCTION CONTROL—Selects crystal calibration marker frequency and desired transmit mode of operation.



FT px 400 \$599.95 - SP-400 \$14.95

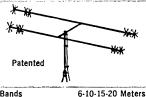


SPECTRONICS BOX 356, LOS ALAMITOS, CALIFORNIA 90720

#### **Now...2000** Watts P.E.P.

#### Full Power/Minimum Size FOR APARTMENTS • SUBURBAN HOMES Marine and Portable Operation

Packaged for APO and FPO Shipping



Æ	
Bands	6-10-15-20 Meters
Power Rating	2000 Watts P.E.P.
El. Length	11'
Turn. Radius	7′
Total Weight	11 lbs.
Single Feed Line	52 ohm
SWR at Resonance	1.5 to 1.0 max.

#### 6-10-15-20 METERS

The time proven B-24 4-Band antenna combines maximum effi-ciency and com-pact design to provide an excel-lent antenna where space is a factor. New end loading for maximum radiation efficiency. No center loading.

Model B-24 Net \$59.95

#### MULTIBAND COAXIAL ANTENNA for 6-10-15-20 METERS

Needs no ground plane radials. Full elecrical 1/2 wave on each band, Excellent quality construction. Mount with inexpensive TV hardware. Patented.

*** * * * * * * * * * * * * * * * * * *	0 Watts P.E.P.
Weight 5 lb	s.
ht 11'	
e Feed Line 52 o	hm
at Resonance 1.5	to 1.0 max.
e Feed Line 52 c	



#### Model C4 Net \$34.95

Send for Free Brochure If there is no stocking distributor near you order direct from factory. We pay shipping to your Qth if in Continental U.S.A.



1001 W. 18th Street • Erie, Pennsylvania 16502

LEADERS IN COMPACT ANTENNAS •

aim your beam with deadly accurate

#### BEAM HEADINGS

custom computed for your exact QTH

- Azimuthal bearings covering all callsign areas.
- Distance to target in choice of miles or km.
- Return bearings-tell QSO's their best heading.
- Callsign prefix & time difference.
- Surface postpaid. Airmail incl. cost 3 oz.
- •If lat. & long, not given add 50c location fee.

#### Montgomery Geodetic

Box 5707

Bethesda, Md. 20014

new owner of a van type truck and is in the process of outfitting it for mobile energency work on 80 through 2 meters. Traffic: (Dec.) WB4AIW 931, WA4SCK 678, WA4NEV 396, WA4JHA 383, WA4FGH 302, W4ILE 301, WA4HED 288, W4FP 168, WA4HDH 153, WB4EPD 121, WRBEY/4 120, WB4HJW 104, WB4GUH 99, K4LEC 83, K4DAX 72, W4KRC 71, W4YPX 67, W4ZAK 60, WA4TWD 55, WA4NBE 46, WB4DSP 45, WB4IER 45, WA-4BGW 43, W4SNIK 39, W4YDC 38, WA4CIQ 35, WA4FJA 34, W4IYT 32, W4OGX 32, WB4ADL 31, WA4YAK 31, WB4FLW 30, W4NGR 28, K4LPS 25, K4IEX 23, W4DFU 20, W4IAD 20, W4GDK 17, W4BKC 16, W4TJM 14, K4SJH 11, K4EBE 9, WB4HJS, WA4OHO 8, W4SOM 7, W4DVO 4, (Nov.) W4EHW 65, WB4FLW 60, WB4DSP 37, W4AKB 18, W4BKC 11, WA4YRU 6.

#### FLORIDA QSO PARTY

March 29-30, 1969

Florida Skip, the all-Florida amateur radio publication announces the Florida QSO Party, March 29-30, 1969. Participation is open to all. Florida amateurs are urged to work as many out of state stations as possible, as well as those within the state. This year provisions have again been made for multioperator Florida stations. Times: 1500-2000, 0000-0500, 1400-2400, GMT.

No time limit.

Frequencies: c. w., 1815 3560 7060 14060 21060 28060; Phone, 1815 3860 7360 14260 21360 28860. Phone and c.w. count as separate contests. Exchange: Serial number, RST, county for Florida stations, all others state, province or

country.

Scoring: Florida stations count 1 point per Secring: Florida stations count 1 point per QSO times the number of states, provinces and countries. D.C. counts as Maryland. Other stations in Florida may be worked, but only for contact points. Outside stations count one point per QSO times the number of Florida counties worked. Bonus points will be given for working Florida counties as follows: first 15, 100 points; provided 15, 200 points; the country of the points of the country of second 15, 200 points; third 15, 500 points; all 67 counties, 1500 points.

Power: No restrictions.

Awards: Certificates will be awarded to the highest scoring station in each state, province and foreign country (with 5 or more contacts). Certificates will be awarded to the highest scoring single operator and to the highest scoring multi-operator station (single transmitter only) in each Florida county. Multioperator stations must have 50 or more QSOs. Trophies will be awarded to the highest scoring station in the following categories: out-of-state, Florida single operator, and Florida multioperator. C.w. and phone score


are not to be summed for any awards.

Logs: All logs must be postmarked no later than April 30, 1969. A summary sheet with your name, call, address, claimed score, scoring cate-gory, station location, and the customary signed declaration must be included. A six-cent stamp will bring the Florida Skip (June or July) issue

with results.

GEORGIA—SCM. Howard L. Schonher. W4RZI—SEC: WA4WQU, RM: W4FDN. PAMs: K4HQI, W4-YDN. W4BGH has a new colinear for 144 Mc. W4ISS will make Savannah hls Q7H for a few months. W4PYM was mountain-topping in Northeast Georgia during the V.H.F. Contest. Sixteen different statuons participated in GTN during Dec., including four Novices. WB6UTC/4, net mgr., reports 24 sessions and 26 messages. WB4DMO, net mgr. of the Ga. S.S.B. Net reports 31 sessions with 763 reporting to handle 182 messages. W4ISS reports extensive tropospheric inversions extending from N.C. to 763 reporting to handle 182 messages, W418S reports extensive tropospheric inversions extending from N.C. to La, K4HQI verifies the report with contacts 5/9 in Ala., Fla, and La, He also logs good 50-Mc, conditions during the mouth, WB6UTC/4 finally broke the 500 traffic total with his new Drake 2C, K4TX/S XXL hought him a Motorola transistor f.m. rig for Christmas, He worked Tenn., Va., La., Ala., Fla., and N. Ga, during the 2-meter opening, with time out to solo a T-37 twin jet. The Atlanta Area Emergency Net held a practice session on 3972 kc. Dec. 14. Participation indicates that future operation will establish another reliable communications net. W4HYW participated in CHC Chap. 73 and the Tenn. QSO Parties, W4FQU returns to 144 Mc, with a G.E. Progress line f.m. rig, Traffic: W86UTC/4 536, W44RAY 232, W4PIM 123, W4FDN 74, W4CZN 71, K4-

## A Rugged 1 KW Transceiver



## AVAILABLE OFF THE SHELF

- 1 KW P.E.P. and average power output.
- 2.0 to 15 MHz in 1 KC increments plus continuous tuning.
- Frequency synthesizer.
- Designed for marine, fixed station or transportable application.
- Transceiver or transmitter operation with LSB, USB, Compatible AM, CW or FSK (with external adapter).
- Flexible power input.
- Automatic or manual antenna couplers available.
- Exciter can be used alone to provide 100 watt output.
- Dimensions: 33" x 19" x 17".

The RF-121 is small enough for shipboard or shelter installation.

The RF-121 Transceiver is comprised of the RF-301E Transceiver, the RF-110 1 KW Linear Amplifier and a power supply. Power output is a full kilowatt P.E.P. and average in the 2.0 to 15.0 MHz frequency range. Frequency stability is 1 pp 10°. A frequency synthesizer permits front panel selection of frequency by means of four selector knobs. A VFO is included to provide continuous tuning. The RF-301E can be removed from the rack and used in the normal 100 watt mode.

Choice of power supplies available are:

RF-111 115 V, 400 cps., 3φ RF-112 208/440 V, 60 cps., 3φ

RF-124 230 V, 60 cps., 1¢

Antenna couplers as follows:

RF-601 Fully automatic antenna coupler, or RF-610 Manual, remote controlled, antenna coupler.

This versatile and rugged equipment is immediately available at a commercial price.

For further information please write Dept. 3C.



#### RF COMMUNICATIONS, INC.

1680 UNIVERSITY AVENUE • ROCHESTER, NEW YORK 14610

For employment opportunities, send your resume to the Personnel Director. An equal opportunity employer.

#### ENEMEN EMERGENCY OROUPS KEEP IN TOUCH! LISTEN TO NEWS AS IT HAPPENS! POLICE - ETC CALLS'ON YOUR BROADCAST RADIO WITH TUNAVERTER, KING of the CONVERTERS!

OUTSTANDING **PERFORMANCE** 

with MORE FEATURES plus

**EASY installation** and 100% American made dependability!



Crystal & Tunable by the flip of a switch! Its getting
TWO converters for the price of ONE!
Extra Sensitivity & Selectivity with unique 3 gang
tuning capacitor—a signal peaker on X control!
Changeable Crystals for versatility & usability! Change
crystals at will! Never obsolete!
SQUELCH accessory for NOISE FREE MONITORING!

- 9 volt battery powered Includes coax, mount
- 1 year guarantee
   Size—2½" x 3½" x 4¼"

Models for AM & FM Tunable & Crystal! (less crystal) COVERS OUTPUT 26.9-30 mc 1500 kc RAND MODEL CB & 10 M 273 X 26.9-30 m 504 X 50-54 mc 1450 X 144-150 m 348 X 33-48 mc 6 meters 144-150 mc ONLY \$32.95 each 2 meters Police, fire, ppd. No crystal needed 1564 X 150-164 mc 1828 X 118-128 mc weather for tunable use. Aircraft SOUFICH FOR YOUR TUNAVERTER!!

Noise free monitoring with adj. electonic squelch! No wires to Radio or Converter! Just plug in coax! For all 1500 kc outputs. 9 or 12 V. 1" x 4" x 2". \$17.50 ppd.

Coupling Loop & Ext. Antenna for use with See Your Dealer or Order from: AIR MAIL add \$.85 ea.

HERBERT SALCH & CO.

Marketing Division of Tompkins Radio Products Woodsboro Q3, Texas 78393

OF E	E Catalog THE WORLD'S FINEST ECTRONIC GOV'T JRPLUS BARGAINS
	Now BIGGER And BETTER Than Ever!
! NAME:	MAIL COUPON NOW
ADDRESS:	
CITY:	STATE: ZIP:

FAIR RADIO SALES

Dept. QST • P. O. Box 1105 • LIMA, OHIO 45802

JFY 68. W4DDY 48. WA4UQQ 48. W4YDN 35. K4TXK 31. WB4EZX 13. WA4KQQ 10, WA4LLI 10, W4RZL 8, W4HYW 4, W4PGU 2.

WESTERN FLORIDA—SCM, Frank M. Butler, Jr., W4RKH—SEC: W4IKB, PAM V.H.F.; K4NMZ, RM; K4UBR, RM RTTY: W4WEB, Nets:

QTCDays Sess. QNINet WFPN Freq. 3957 kc. Time60 23007 Daily 31 586 2330/0300Z 350 62 QFN 3651 kc.


Pensacola: WB4LJH is on 6-meter s.s.b. with a Swan 250. WB4HKM was appointed OBS and ORS. K4NMZ is a new V.H.F. PAM. WA4AYX took over as WFPN mgr. WB4AZJ is a regular on WFPN. K4DOT was QRT for receiver repairs. WB4DHL has a new 6-db. gain vertical colinear for 2 meters 100 feet up. Fort Walton Beach: WB4EQU raised his tower to 50 feet and put up an inverted "V" for 75 meters. K4QHR has an eight-element Telrex beam for 2 meters. WB4KMM just got on the air with a 2-meter f.m. mobile rig. Defuniak Springs: K4VWE is happy to be back in N.W. Fla. He is on 80-2 meters. Panama City: WA4VIY is a new OVS. He now has 200 watts on 146.94-Me. f.m. and is experimenting with ham TV on 440 Mc. W4FOX is back on 2 meters with his FRC-27 atter repairing his beams. WB4IXK put up a tri-band beam. WA4ZTG is on 6-meter a.m. Apulachicola: K2UGV/4 just moved here, and is active on 75-meter s.s.b. Port St. Joe: W4WEB is looking for RTTY contacts in Fla. Traflic: K4LAN 97. W4BVE 76, WA4WAR 75, WB4DVM 42. W4WEB 32, WA4EOQ 30, WB4IXK 23, WA4JIM 14, W4RKH 9, WB4EQU 6, W4-KCA 4. Pensacola: WB4LJH is on 6-meter s.s.b. with Swan KCA 4.

#### SOUTHWESTERN DIVISION

SOUTHWESTERN DIVISION

ARIZONA—SCM, Gary M, Hamman, W7CAF—PAM: W7UXZ, RM: K7NHL, New officers of the Amateur Radio Council of Arizona (ARCA) are W7GJK, chairman; K7MLE, vice-chairman; VE3FCE, seev.: K7CEH, treas, If your club is not a member of ARCA, have a letter sent to ARCA, P.O. Box 6602, Phoenix 85005, for information, The Old Pueblo Radio Club elected the following at its Supper Party: WATCDN, pres.; WA7-GKL, vice-pres.; K7KNP, seev.: WA7CSN, comptroller, Additional directors are K7BCW and K7BQI. The Arizona Amateur Radio Club elected K7MLE, pres.; W7OIF, vice-pres.; W7GX, seev.; W7UXZ, treas.; K7-JJT, act, mgr, W7CFJ recently moved back to Tucson after being in California as W6GEN for several years. W7IFD has earned DXCC. K7MTZ, WA7JHK and K7BTB are active again after being off the air for a number of months. WA7GAE is operating 10 meters mobile with 5 watts a.m. and is making lots of contacts. W7AZG and W7FCD still are chasing DX but with new beams. K7CEH and K7PLO each have new cars similar to that of W7UXZ. K7UGA is now running two rigs simultaneously and can handle two oversess calls at the same time. Approximately 1300 calls were completed by K7UGA in Dec. Arizona PON handled 30 and CSN 233 messages. Traffic: K7NHL 285, WA7UDB 132, WA7FNN 98. WA7ISP 75. WA7IFD 58, W7UXZ 24, WA7FEG 22, W7OUE 22. W7YXA 17. W7OIF 16, W7CAF 13, WA7IHF 13, WA7EMH 12, K7RLT 11, K7HGZ 7, K7JFY 7, W7-CSX 6, WA7GAE 6, K7RLL 4, WA7GDC 2, WA7HUH 2, W7KYM 2.

LOS ANGELES—SCM, Donald R. Etheredge, K6UMV—Asst. SCM: Harvey D. D. Hetland, WA6KZI. Los Angeles Council of Amateur Radio Club's 1969 officers include WA6WPX. chmn.; W6TXJ. vice-chmn.; K6SUJ. seey. The Hollywood Santa Claus Parade found W6EQB, K6AEH and WA6TYR involved considerably. W6JJY is now /MM. 1969 officers of the W6JW group include W86-ROY, prexy.; WB6TYPA, vice-prexy.; WA6ULA, seey.; WA6KOEL treas. New WB6ZDI members include WN6-OWA. K6SMIF and WA6MZN. Recent slides of PJ-Land have been shown by W6RR. A recent guest of the So. Cal. DX Club was ex-VS1EW, WB6PKA reports working Arizona and Nevada on 2 meters and as running bicycle mobile on 40 meters. The Radio Program "Calling CQ" by W6MLZ, has been discontinued. Cards thanking KPFK-PM for its cooperation are requested. The San Gabriel Valley Radio Club reports work on the f.m. inband repeater is materializing. Local activity reportedly was low in the Jan. V.H.F. Test. WB6IOM, of Moonbounce work on 1296, was a recent speaker at the Palisades ARC. 1969 officers of the So. Cal. VHF Radio Club include WA6WKF, prexy.; WA6ZNP, vice-prexy.; WA6ARC, treas. W61NH has finished up a center-fed Zepp and is working on amplifiers for 3.5 and 7 Mc. K6EXO has been active doing jury duty in the San Fernando Valley. WB6WDS has a new 80-meter antenna up and working excellently on SCN. K6EV, W6NSH, W6TN, W6USY, K6YUL and WB61MV report considerable V86 activity locally. BPL certificates were carned by W6BHG, W6GYH, W6MLF, W6MLZ, WB6BBO, WB6-GGL and WB6OLD in Dec. K6NA and W6NJU are working hard at DXCC on 3.5 Mc. Microwave cooking





YOU KNOW WHAT WE MEAN UNLESS YOU MISSED US at Las Vegas, Miami, and Fresno...

#### IN WHICH CASE YOU CAN GET THE FULL STORY

at the New York SSB Show, Dayton, Swampscott, or another major ham convention near you soon.

#### MEANWHILE ...

keep a sharp eye on your favorite ham radio publications!






A Division of ECI (An NCR Subsidiary)

2200 Anvil Street N. • St. Petersburg, Florida 33710

## SERVICE MASTER HANDIEST HANDFUL of service tools



23 essential tools at your fingertips in this lightweight (only 2¾ lbs.), compact, easy-to-carry, roll-up kit. Contains long nose plier, diagonal plier, adjustable wrench, regular and stubby plastic handles with these interchangeable blades: 9 regular and 3 stubby nutdriver, 2 slotted and 1 Phillips screwdriver, 2 reamer, 1 extension. Eyelets in plastic-coated canvas case permit wall hanging. New elastic loop secures roll, eliminates need for tying.

#### many optional accessories:

Junior and Tee handles...Additional nutdriver, Phillips & slotted screwdriver, and extension blade sizes...Allen hex type, Bristol multiple spline, Frearson, Scrulox, and clutch head blades...Awl/Scriber...Chuck adaptors to use blades in spiral ratchet drivers.

Xcelite, Inc. 142 Bank St., Orchard Park, N.Y. 14127 Send Catalog 166 containing information on Service Master kit and accessories.	
addressstate & zip	!

ovens recently demonstrated include one on the 2450-Mc. amateur band. K6THK and K6UMV are both recent recruits of Kenpo Karate. W6GTE reports an AP QSO acquired. Traffic: (Dec.) W6GYH 1272. WB6BBO ×06, W6BHG 519, WB60LD 514, WB6GGL 389, W6MLF 329, WB6TQS 169, W6MLZ 158, W6DQX 151. WB6YSG 106, WB6SXY 103, WA6KZI 76, K6CTW 49, W6FD 47, WB6-WDS 42, W6DGH 34, WB6USX 32, K6EA 27, W6INH 25, W6HUJ 22, WB6KGK 22, K6CL 20, WB6ZVC 20, K6UMV 18, W6USY 16, K6ASKI 31, WB6UDD 12, WB6-VZD 12, W6OEO 10, W6TN 9, WB6SLG 3, W6AMI 2, W6TXJ 2, W6DMP 1, (Nov.) WB6WDS 4.

ORANGE—SCM, Roy R. Maxon, W6DEY—To those who participated in awarding the plaque to me, many thanks, I appreciate it beyond words, OO W6BUK, W6VT, W6BOP, WA6MQL, WA6KRU, SEC WB6RVM, W6COJ, W6PJU, W6DEY, and many others whose calls were not logged attended the SAROC from the Orange section, W8ELW/6 has need of several 50-ft telephone poles, EC WA6TAG reports 3 or 4 new AREC members. Attention Desert RATS and other hams in the vicinity of Palm Springs; WN8AYQ, advises his brother-im-law, W6HSP, has had to give up his stotion and is now confined to a wheel chair. He is at 2049 McManus Dr., Palm Springs, and would enjoy visits from hams in that area. How about it? Welcome to K9KWV, who just moved to Huntington Beach from Chicago, OO W6BAM is on 160 with an 807 in the final, WB6VWI has uistalled RTTY receiving equipment. Traffic: WB6TYZ 623, W6-BNX 345, WA6ROF 282, W8ELW/6 161, W6EIY 89, W6WRJ 63, WB6VWI 36, WA6TAG 15, W6GB 7.

SANTA BARBARA—SCM, Cecil D. Hinson, WA6-OKN—SEC: K6GV, RM: W6UJ, K6BCE has moved to Westlake (Thousand Oaks) and is on the air with his Galaxie 5. However, the men has a restriction against external antennas and he is using an attic radiator. High scores in the recont Frequency Measuring Test were recorded by WA6MILI and WB6UAX, W600IL was this section's winner of the New York QSO Party. A new ham in Simi is WA6TQD. Mr. & Mrs. Weber, K6KCI and K6GHU, now reside in Santa Marin. WA6VNQ received certificates for s/b WAC and WAS. WB6LJL has just raised his antenna array with the top beam at 98 feet, W6JTA claims 45 sections on phone during the ARRL Sweepstakes, EC for the Santa Marin area is WB6BWZ. A big truffic—mover in San Luis Obisbo is WA6DEI, as you will see by the score below, WA6WWC is in the process of raising his Hornet beam and 80-ft, tower, Traffic (Dec.) WA6KEI 273, WA6FKY 140, K6-AAK 88, W60RW 7, (Nov.) K6AAK 48.

#### WEST GULF DIVISION

NORTHERN TEXAS—SCM. L. E. Harrison, W5LR—Asst. SCM: E. C. Pool. W5NFO. SEC: W5PVI. PAM: W5NFO. RAM: W5

#### LINEAR AMPLIFIER by Hunter



#### **BANDIT 2000C**

- 2000 watts PEP.
- Five bands.
- Kit form.

Write For Details

Hunter Sales, Inc.

Box 1128E University Station
Des Moines, Iowa 50311

## RCA has all-new FCC commercial license training

Get your license or your money back!

Now RCA Institutes Home Study Training has the FCC License preparation material you've been looking for—all-new, both the training you need, and the up-to-date methods you use at home—at your own speed—to train for the license you want!

2 Convenient Payment Plans—You can pay for lessons as you order them, or take advantage of easy monthly payment plan. Choose the FCC License you're interested in—third, second or first phone.

Take the course for the license you choose. If you need basic material first, apply for the complete License Training Program.

SPECIAL TO AMATEURS. This course—while designed for Commercial license qualification—contains much of the new material called for by FCC Docket 15928—advanced and extra class you'll want to quality for before November of 1969. QRX until you get the information.

Mail coupon today for full details and a 64-page booklet telling you how RCA Institutes Home Train-

> ing can show you the way to a new career—higher income—and your FCC License.



RCA INSTITUTES. INC.

2	Salaria Astronom	Altragion	
•	in American Same of	Authority wer	•
< CHURCHISTI	COMMITTE ALIO:	~ COMMERCION	<b>/&gt;</b>
MANUSER TO	HAND MAKENER CONTROLLER	APPROPRIATE THE PARTY MANAGEMENT OF THE PARTY MANAGEME	
0.000	FIRST CIAN		
ia, mijir da	•	$\sim N$	
	Commence of the control of the contr	Track of the state of the	****
	the property of the second of		-
		The second second	***
***************************************		y	
************	"スヒ"		
11. 1 1000 May 1			
€29%a	<b>,</b> '		
(747)) ~			
	gi.,	~~~~~~~	-
******		former	
	MAIN FRANCISCO CONTRA STREET		

Dept. BA-39 320 West 31st Street, New York, N.Y. 10001
Please rush me without obligation, Information on your all-net FCC Commercial License training.
Al

Address

City\_\_\_\_\_State\_\_\_\_Zip\_\_\_



#### 10 dbd\*

450-470 MC

## CPC SIIPEI STEIDIT ANTENNA

Cat. No. 455-509 is a new addition to the CPC Stationmaster line. It is a collinear array of half-wave length elements fed inphase and encapsulated in a continuous weatherproof fiberglass housing. Light in weight, yet capable of withstanding winds in excess of 100 MPH.

Electrical Specifications	RS-329
NOMINAL INPUT	50 Ohms
VCMD	1 5.1

#### **Mechanical Specifications**

PRICE \$25000

F.O.B. Marlboro, N. J.

Communication Products

Division of Phelps
Dodge Electronic
Products Corp.

Company

Mariboro, N. J. 07746 — Tel. (201) 462-1880 Los Angeles, Cal. 90065 — Tel. (213) 245-1143 traffic from overseas. The Arlington Club program was MCed by Guy Coder, pres. W5IQ made presentations. Other Christmas parties included those of the Irving Radio Club at Wvatts Plymouth Park, attendance 65, and the Kilocycle Club of Fort Worth held Dec. 19 at the Seminary South Shopping Center. The Advanced Class heense study course began Jan, 30 at the club rooms with K5BIQ, WA5QOJ and WA5IKY as instructors. So. Tex. EC WA5KHE, of Nacogloches, wishes to contact. ECs residing in Rusk, Shelby and Cherokee Counties. He's planning a net. Tex. "CW" Net Mgr. W5EZY recommended tour Northern Texas members for net certificates, W5FCX, W5KPB, W5QCZ/5 and WA5-FGC. Denton County ARC met Dec. 9 for a tour of Federal Center Loop 288. Also scheduled are code classes Mon. nights at the Civil Defense Center City Hall. W5RHF, ex-W4ZJY/5 from Tennessee, now is residing in Grand Prairie. Tex. Dave is a net man of long standing, W5QCZ/5 moved to Dallas, This information came from West Texas and East Texas, We are pleased to hear from you. The Key City Radio Club (Abilene) submits an interesting report and shows officers as WA5SIO, pres.; WA5PPF, vice-pres.; K5AZP, seevtees. The club has the call W5SP honoring Bill Ansley, prominent Western Texas ham. The Tyler ARC has a gang on 2 meters with a repeater, PAM Jim Brown, of Waco, sends greetings to all. The Caprock Amateur Radio Society issues a newsy bulletin, These OOs turn in a grand job: Messrs, Baker, Sartori, Ed Miller, W5-M5G reports his time is occupied with monitoring the Delta S.S.B. Net. We have a new AREC request from W5RDZ and K5LNM. Traffic: (Dec.) K5BNH 1104, W5RHF 141, W5QGZ 87, W5SMS 54, W5PML—SCC, Cecil C, Cash, W5PML—SCC.

OKLAHOMA—SCM, Cecil C. Cash, W5PML—SEC: WA54OB, RM: W5QMJ, PAMs: W5MFX, K5TEY, WA5JGU, K5ZCJ. The 22nd Annual Lawton-Ft. Sill Hamfest is history, but the local club members are right in the middle of the Ft. Sill Centennial QSO Party and special Centennial QSL cards, The last official act of the former director of the West Gulf Division, W5IQ, was a visit to the Arlington, Tex., Christmas Party and the issuing of a Certificate of Merit to K5BNH for her public service work. W5FW reports that he has been reappointed Assistant Director. Congratulations to new Advanced Class WA5PPB and new Novice WN5WRA. New officers of the Wheat Straw Amateur Radio Club are WA5JHB, pres.; W45PFK, vice-pres.; K5GBN, secy.-treas.; W45RLP, reporter. New Officers of the Aeronautical Center Amateur Radio Club are W5HXL, pres. W5FF, vice-pres.; W5JJ, secy.-treas.; W5DV, assistant to the pres. Net reports:

Net	$F_{req}$ .	Sess.	Time	QNI	QTC
OPEN	3915 kc.	5	1400Z	195	17
OPON	3920 kc.	21	2300Z	336	105
STN	3855 kc.	25	2330Z	747	280
OLZ	3682.5 kc.	17	0100Z	41	72
SSZ	3682.5 kc.	18	0345Z	29	36

Traffic: K5TEY 3850, WA5RRH 125, WA5IMO 123, WA5-KFT 83, W5QMJ 60, WA5SEC 44, W5FKL 43, WA5AOB 39, W5MFX 35, K58WL 33, WA5FSN 30, W5PML 19, WA5LWD 17, K5CBA 14, K5CAY 13, K5OOV 11, WA5DZP 9, W5FW 9, K5WPP 9, W5QBF 8, W5IQ 7, K5MBK 6, WA5TSJ 2.

SOUTHERN TEXAS—SCM, G. D. Jerry Sears, W5ARM—SEC: K5QQG. PAM: W5KLV. RM: W5EZY.
Congratulations to new appointees: W5QJA and WA5WFR as ORS and WA5QKE as ORS, W5QJA has
assumed the duties of net mgr. for TEX C.W. Traflic
Net, WA5WFR comes from the New England Division.
Nice to have Mike with 18. The Texas Southmost ARC,
Inc., has elected K5MRT, pres.; W5DX, vice-pres.;
W5KR, seev.; WA5ISH, treas.; K5SJA, W5KFI and
WA5HBI, directors. Information from Off Resonance:
EC W5TFW advises the Port Arthur ARC's new officers
are W5FCD, pres.; K5YSO, vice-pres.; WA5SEP, treas.
Congratulations to the following members of the TEX
Traffic Net who carned net certificates: W7WAH/5,
WA5MXY, W5EZY, W5ABQ, WA5GZX, K2EIU/5, W5QJA, W5FIW, WA5AUZ and WA5KMY in South Texas,
along with W5FCX, W5KPB, W5QGZ and WA5FGC in
the Northern Texas section. OO W5NGW reports problems; he has had to move the rig to an "unhandy"
location. Rays problems will be going on until the
daughters are gone off to school or married, then he can
have his "handy" location again. Most of us "Old Timers" fully understand, Speaking of Old Timers we expect
to see a good turnout in Feb. at the "Old Timers" Night
at Houston ARC. Traffic: WA5AUZ 220, W5QJA 175,
W5EZY 125, WA5FJN 113, K2EIU/5 \*2, W5TFW 79,
WA5GZX 58, W5AC 49, W5BGE 49, W5ABQ 44, WA5TXI

# NCL-2000 Linear Amplifier another great one from NRCI



The NCL-2000 is desk-top dynamite in the form of a 2000-Watt 5-band linear amplifier. If you want high efficiency, superb linearity, operator-oriented design, and contest-winning punch in a pile-up, the NCL-2000 is your kind of linear. NRCI reliability engineering also assures that there's no need to retune with every frequency shift. Turn on the legal limit in this beautiful package.

☐ Frequency Range: 80, 40, 20, 15 and 10 meter bands, with significant band-edge overlap for MARS service. ☐ Input Power: SSB — 1000 Watts average, 2000 Watts PEP. AM, CW, RTTY — 1000 Watts. ☐ Output Power: SSB — 1300 Watts PEP minimum

on all bands. AM — 300 Watts minimum. CW, RTTY — 600 Watts minimum. 

Drive Requirements: 20 to 200 Watts, PEP, adjustable. 

Output Impedance: 40 to 60 Ohms (minimum). 

Power Supply: Built-in, solid-state design. 115 V.A.C. or 230 V.A.C. Draws 15 amperes maximum at 230V. 

Tubes and Semiconductors: Two 8122 ceramic tetrode output tubes, plus 13 semiconductors. 

Fully metered, safety engineered.

PLUS: ALC provisions, internal dummy exciter load, full-access front and rear panel design, and time deday, plate overload, plate power and antenna relays.

**AMATEUR NET PRICE: \$685.00** 

See your favorite dealer, or write directly to factory for complete specifications and description.



#### NATIONAL RADIO COMPANY, INC.

IRCI 37 Washington Street, Melrose, Mass. 02176 Telephone: (617) 662-7700 TWX: 617-665-5032

International Marketing through: Ad. Auriema, Inc., 85 Broad Street, New York, New York 10004
© 1969, National Radio Company, Inc.



With new regulations in effect, every amateur should have the latest information. And, the latest information is contained in the current LICENSE MANUAL.

Complete FCC Regulations —in addition to sample questions for Novice, Technician, General, Advanced and the Extra Class examinations.

\$1.00

**POSTPAID** 

The American Radio RELAY LEAGUE INC. **NEWINGTON, CONN. 06111**  41, WA5QKE 37, K5HMF 21, W5KLV 14, K5WYN 10, WA5WFR 4.

#### CANADIAN DIVISION

CANADIAN DIVISION

ALBERTA—SCM/SEC: Don Sutherland, VE6FK—PAM: VE6ADS, ECs: VE6SS, VE6XC, VE6APQ, VE6AWM, ORS: VE6ATH, VE6ATG, OPS: VE6HM, VE6ASS, VE6ATH, VE6AFQ, OGS: VE6HM, VE6TY, OBS: VE6HM, VE6AFQ, OGS: VE6HM, VE6TY, OBS: VE6HM, VE6AFQ, OGS: VE6HM, VE6TY, OBS: VE6HM, VE6AF, VE6AO is very busy handling thousands of QSLs for the Canadian DXpedition to the South Pacific, George warns that QSLs must contain an SASE or at least enough IRCs to handle mailing. New executives of the Vulcan County Radio Club are VE6AHG, pres.; VE6AVV, vice-pres.; VE6AJG, secy-treas: VE6AFJ, news rept. The 1969 executives of the Edmonton DX Club are VE6MC, pres.; VE6TP, vice-pres.; VE6AFJ, news rept. The 1969 executives of the Edmonton DX Club are VE6MC, pres.; VE6TP, vice-pres.; VE6PL, secy-treas: VE6ARG, awards. The NARC and the CARA request that the v-h.1, repeater he not used for receiver tune-up, VE6AQ has announced dates for the 1969 ARLA Hamiest, to be hosted by the NARC, and held in Edmonton Aug, 2 and 3. WA50HH/VE6 has returned to Louisiana and is looking for Calgary contacts on 3615 Mc, any evening. Approximately 12 mobiles from the CARA participated in the hunt for a missing child in sub-zero weather in early December. The CARA ham classes are well attended and good progress is noted. Traffic: VE6FK 85, VE6FV 8, VE6SS 8, VE6XC 6, VE6XF 6, VE6ABS 5, VE6KS 3, VE6ATG 4, VE6VD 4, VE6VF 4, VE6ALS 3, VE6KS 3, VE6AFW 2, VE6AUT 1, VE6II 1, VE6YW 1.

3, VE6AFW 2, VE6AUT 1, VE6II 1, VE6YW 1.

BRITISH COLUMBIA—SCM, H. E. Savage, VE7FB
—The North and West ARCs Christmas Dinner was enjoyed by many. VE7JN took home the 2-meter transceiver. The SCM and XYL, VE7SH took home their share of the loot. Vancouver ARCs Christmas Dinner, held at Frank Baker's, was most enjoyable. The voice of "Burnaby's Happy Hooligan" has changed to VE7LL and Alan is looking for appropriate phonetics. Also he reports the West CAN RTTY Net operates again on 3610 ke, at 0230Z daily, VE7ASU has his commercial pilot's license. We pried from VE7AQW that in his twenty-one years of being an amateur he has helped more than 150 people to become licensed amateurs. WB6MAY/VE7 is now married and there are reports that it was a cold 46 below at his XYL's parent's home. VE7AFG has won his class "A." VE7AFJ reports that his Model 15 RTTY is in business. VE7AHX has been offered a commission in the Canadian Armed Forces, VE7BXX has won his Class "A." VE7WP is on the sick list. VE7FN has a new HW-100, VE7GG took part in the FMT and did very well. It is reported that VE7APU's new 70-ft, tower is in psychedelic colors. VE7AC reports the car, tractor, etc., froze but DX is good. VE7BGX is the new Prince George EC. Traffic: VE7AC 117, VE7BLO 88, VE7APF 81, VE7GG 75, VE7LL 38, WE7AMW 23.

MARITIME—SCM, William J. Gillis, VEINR—Aset

MARITIME—SCM, William J. Gillis, VEINR—Asst. SCM: R. P. Thorne, VOIEL. SEC: VEIHJ. New appointments: VEIAMR as RM; VEIABS, VEIARM, VEIRO as ORSs; VEIAAX as OBS. Others are being processed. VEIABS reports receiver problems. ARC OWL held its Annual Dinner and reports reelection of the full executive for another term. Congrats to the SONRA and president VOIBL on winning the J.R. Smallwood Field Day Trophy, and to VOIIL on winning the C.W. Operator of the year Fred Ezekiel Memorial Award. VEIUT's QTH is now Campbellton and he hopes to be on the air soon. Call letter license plates now are available for N.B. amateurs. Details are in the bulletin issued by the NBARA and the Moncton Club. Traffic: VEIAMR 219, VEIABS 159, VEIAUD 6.

ONTARIO—SCM, Roy A. White, VE3BUX—Congrats to VE3ERU on making the BPL in Nov. Congrats to the Toronto and district boys who did such an outstanding job in the Toy Drive for underpriviledged children this past Christmas, Also, congrats to the Ottawa Valley Mobile Radio Club on its efforts in demonstrating amateur radio at the recent National Museum of Science and Technology. Ontario hams were saddened to hear of the passing of VE3AOY, Thanks



can give you personal service on delping you select better gear per dollar for your operating pleasure. Over 30 years experience. Big trades, easy terms. Used bargains. VAN SICKLE RADIO SUPPLY CO. Gene Van Sickle, W9KJF Owner 4131 N. Keystone Ave. On the northeast side of

Indianapolis, Indiana 46205

ROHN, as the largest tower manufacturer in the United States, provides outstanding commercial quality equipment for amateurs.

We're best known

in this field for our crank-up, fold-over and #25G towers. Like all our big commercial towers, they're hot-dipped galvanized after fabrication according to EIA specifications. We also make commercial hardware and accessories amateurs use, too, and it's all designed with an understanding of your needs, particularly in the area of quality. And don't overlook our constant search for new ideas, processes and products — just for you. Keep an eye out for the ROHN name. It's well worth your while.

## ROHN. THE QUALITY

Home Office — Factory P.O. Box 2000, Peoria, III., U.S.A. 61601 Phone 309-637-8416 TWX 309-697-1488


#### ROHN®

Systems Office — Box 877, Richardson, Texas 75080 Phone 214-AD1-3481

Western Office 310 Quincy Street, Reno, Nevada 89502 Phone 702-322-9300

Eastern Office P.O. Box 2101 Hanover, Mass. 02339 Phone 617-826-2511

Southern Office P.O.Box 6537, Birmingham, Ala. 35217 Phone 205-841-1789





technical and instruction BTI AMATEUR DIVISION

manual.

Hafstrom Technical Products 4616 Santa Fe , San Diego, Ca. 92109



Real signal impact

#### HAMS! MAKE \$100 to \$500 a month EXTRA



in spare time with the LAMPKIN 105-B Frequency Meter only \$295

Measures CB and Business Radio and Marine and Aviation — and others!

Don't be caught short with a channel missing! Always be ready for a new customer . . . a channel frequency change . . . or band re-assignment by the F.C.C.

#### Guaranteed Accuracy 0.001%.

For FREE booklet "How to Make Money in Mobile-Radio Maintenance,'

MAIL COUPON TODAY!

NAME		
ADDRESS		***************************************
CITY	STATE	ZIP

LAMPKIN LABORATORIES, INC. Mfg. Div., Bradenton, Fla. 33505 to VE3CO for letting me know. VE3OE, our SEC, tells me he has appointed VE3EYN, VE3BLR. VE3FNP and VE3FWI as ECs. W4BNM/VE3 is headed for St. Petes for a few weeks, VE3EFX tells me he has been elected RM of the North-West Ontario Phone Net. Ontario hams were pretty scarce in the recent CD Party. How come I got such excellent reception from Apollo 8 200,-000 miles away and sometimes I can't get out of my own back yard! Conditions, I guess! Congrats to the R'TTY boys on their recent world-wide contest and hats off to VE3GK on the tremendous effort he put into it. VE3boys on their recent world-wide contest and hats off to VE3GK on the tremendous effort he put into it. VE3-ADS just got his license. That makes the 36th White Caner in Ontario. We hear that VE3AN has blown himself to a new 500-w "KW Atlanta." Traffic on the c.w. and phone nets was heavy over the holiday season and gave the boys a real workout. Thanks to VE3VD for his friendly note of appreciation each month along with his traffic count. VE3EFW had a narrow escape when an element on his beam got loose and contacted a primary line. Fortunately, he wasn't home. Keep those antennas well clear of power lines, boys! That stuff travels 188,000 miles a second you know! Traffic: (Dec.) VE3-RZD 216. VE3GI 207. VE3DV 204. VE3DPO 196, VE3BZB 106.

QUEBEC—SCM, J. W. Ibey, VE2OJ—SEC: VE2ALE, RM: VE2DR, PAM: VE2BWL, VE2AFA is active again, VE2ACN is a new amateur and VE2DR has an FTDX-400. VE2YU is heard on 2-meter mobile and VE2BGJ is heard from VE3-Land, VE2AP directs the issuing of VE2 license plates from Quebec City, VE2DGP, ex-VE-2VN, is now very active, VE2KT has a ball recalling old times in amateur radio, How many of us stop to thina how we can help handicapped amateurs? Or help handicapped persons to become amateurs? Two observations—newcomers to amateur radio can not sense true amateur radio by going to 2-meter repeater operation and 2-meter repeater operation and 2-meter repeater operation is not doing its best work so long as each repeater is an entity rather than netted such as the NTS system. VE2ASU sends his usual fine report from the Quebec City gang. Le congrès de l'Association Provinciale se tiendra dans la coquette ville de Graphy. Tous les amateurs du Québec sont priés de préparer leurs vacances en vue de ce congrès. VE2BEJ est de retour sur l'air avec un FTX-100. VE2DFR et VE2BEP se sont procurés un linéaire spécialement pour le 20 mètres. VE2ASP a changé son rig pour un TR-4, VE2AB s'est monté un beam. Traffic: VE2DR 83, VE2BRD 78, VE2BVY 48, VE2BXS 41, VE2AJD 30, VE2DRD 50, VE2OP 15.

SASKATCHEWAN—SCM, Gordon C, Pearce, VE5HP—A repeater station installed atop the Saskatchewan Power Corporation Bldg, in Regina operates on an input frequency of 146.460 and output frequency of 147.330. The SET exercise in Saskatchewan was held under SEC VE5CU with ECs VE5DO, VE5IL, VE5INX, VE5RJ and VE5BO, Details of "Operation Friendship," a project of the Edmonton Junior Chamber of Commerce being carried out with the help of the amateurs in that province and through the efforts of amateurs across Canada and ect of the Edmonton Junior Chamber of Commerce being carried out with the help of the amateurs in that province and through the efforts of amateurs across Canada and designed to foster friendship amongst all people throughout Canada and indeed the world, can be obtained from VE6RD. GI3CVH, an Irish ham, will be touring parts of Canada and operating mobile, using 28,350 a lot. His plans call for him to be around Toronto on July 15, around Regina near the end of July. Saskatchewan Power Corporation Staff members who are ham radio operators met on 80 meters recently and conducted a conference type program. Approximately 20 stations took part, with the control station being the shack of VE5HP. The purpose of the get-together was to provide hackground information for a story to appear in the S.P.C. magazine High Lines. In Dec. 20-meter short contacts between Saskatchewan and Manitoba on one side and Alberta on the other were at times extraordinary. 40 meters is being used much more. 80 meters has been spasmodic. The higher frequencies of 15 and 10 meters remain very good. Traffic: VE5GL 107. VE5LQ 27. VE5YX 18, VE5KZ 7, VE5GW 5, VE5XI 5, VE5XL 5, VE5XZ 4, VE5UT 2, VE5XG 1.

#### **HAMS** and SWLers

Hallicrafters has the equipment for your every need. Write for your Catalog TODAY. Send 10¢ in coin to KEN'S ELECTRONICS, DEPT. 2, 3640 Goshen Road, Ft. Wayne, Indiana 46808. 25¢ will be refunded on your first order.



### 1969 EDITION !

7HE STANDARD reference work and text for everyone—radio amateurs, students, experimenters, engineers, lab men, technicians.

Continuing THE HANDBOOK tradition of presenting, annually, the soundest and best aspects of current practice, the 1969 EDITION offers much new material and revision. It contains additional solid state theory and practice in the areas of receiving, power supplies, single sideband, accessories and is even more up to date than its much-revised 1968 predecessor. Every important aspect of amateur radio is covered: transmitting; receiving; A.M.; C.W.; SSB; RTTY; VHF and VHF FM Repeaters; mobile; propagation; antennas; semiconductors; vacuum tubes; station assembly and operation. The complete Handbook of Amateur Radio Communication!

\$4.00 U.S.A. and Possessions, \$4.50 Canada, \$5.50 Elsewhere. Cloth-bound Edition, \$6.50 U.S.A. Possessions and Canada, \$7.00 Elsewhere.

## The AMERICAN RADIO RELAY LEAGUE, INC. NEWINGTON, CONN., U.S.A. 06111

ichinaron, contin, c.s.n. colli


## CALL-IDENT

HOUR

**10-MINUTE STATION** CALL REMINDER

#124

Made in U.S.A.



10-minute repeating timer buzzes warning to sign your call letters. Walnut or ebony plastic case. H4", W734", D4". Wt. 3 lbs. 110V, 60 cy. 1 year guarantee.

At Your Dealer, or WRITE TO

TYMETER ELECTRONICS PENNWOOD NUMECHRON CO. 7249 FRANKSTOWN AVE., PITTSBURGH 8, PA

#### SURPLUS EQUIPMENT WANTED TO BUY BY THE FASTEST GUN IN THE EAST



No horsing around, we pay fast . . . in 24 hours . . . and we pay more. We'll swap or trade new equipment too . . We quote fast too. We also pay for shipping, insurance, etc. You call fast, now, collect, for fast quote.

SPACE ELECTRONICS
div. of MILITARY ELECTRONICS CORP.
11 Summit Ave., East Paterson, N.J. 07407 (201) 791-5050

#### NEW from

#### Home ing in ſEUR

NRI, leader in Communications, Television, Electronics and TV-Radio home training, now offers the first in Amateur Radio courses, designed to prepare you for the FCC Amateur License you want or need.

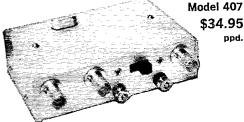
#### Don't lose your favorite frequency

The FCC has said "either-or" on licensing, but to pass Advanced and Extra Class exams, you need the technical guidance as offered by NRI. NRI Advanced Amateur Radio is for the ham who already has a General, Conditional or Tech Class ticket. Basic Amateur Radio is for the beginner and includes transmitter, 3-band receiver, code practice equipment. Three training plans offered. Get all the facts. Mail coupon. No obligation. No salesman will call on you. NATIONAL RADIO INSTITUTE, Washington, D.C. 20016. The FCC has said "either-or" on licensing, but to

····· MAIL NO	• W		• • • • •
NATIONAL RADIO INSTITUTE Washington, D.C. 20016			50-039
Please send me information training.	on	Amateur	Radio
Name		Age	
Address			
City	_Stat	eZ	ip
ACCREDITED MEMBER NATIONAL	HOME	STUDY C	OUNCIL

#### "THE BEST" 2 METER CONVERTER

ppd.



144-146 MHz in. 28-30 MHz out or 146-148 MHz with a second crystal

A full description of this fantastic converter would fill this page, but you can take our word for it (or those of hundreds of satisfied users) that it's the best. The reason is simple—we use three RCA dual gate MOSFETs, one bipolar, and 3 diodes in the best circuit ever. Still not convinced? Then send for our free catalog and get the full description, plus photos and even the schematic.

Can't wait? Then send us a postal money order for \$34.95 and we'll rush the 407 out to you. NOTE: The Model 407 is also available in any trequency combination up to 450 MHz (some at higher prices) as listed in our catalog. New York City and State residents add local sales tax.

#### VANGUARD LABS

Dept. S-3, 196-23 Jamaica Ave., Hollis, N.Y. 11423



#### WANTED

. . . for September 1969, Industrial Arts instructor with General Class license or higher, to teach grades 8 and 9 electricity and electronics—operational Ham Station included. Call or write: Byron Berg, W2NOL Supervisor of Ind. Arts Ward Melville High School Setauket, N.Y. 11785 (Tel: a.c.516-941-4184)

898 W. 18th St., Costa Mesa, Cali

AUTRONIC 19.95 AUTRONIC 79.5 Preferred by better operators **ELECTROPHYSICS CORF** 

#### IMPORTANT NOTICE

#### Changes of Address

Important postal changes in handling second-class mail matter are now in effect. Please advise us direct of any change of address. Four weeks notice is required to effect change of address. When notifying please give old as well as new address and your zip code. Your promptness will help you, the postal service and us. Thanks.

uses as described in

73 DST RADIO ELECTRONICS. ELECTRONICS WORLD.



By far the biggest Integrated Circuit Sale in our history, NOBODY! That's right NOBODY undersells Poly Paks, Imagine — buy I Integrated Circuit at our hargain price and get the 2nd one for ONLY 16... that's right ONE CENT! NO LIMIT PER ITEM! Every item guaranteed as advertised. All include data on Integrated Circuits, schematics, and or hookups, and as much as 40 circuits, THIS OFFER IS LIMITED!

\$100,000 "EYE SEE" INTEGRATED CIRCUIT **BONANZA BY POLY PAK** 

Fairchild No.	MONEY BACK GUARANTEE!		
		EACH	1c MORE
900	Buffer	for 1.49	2 for 1,50
☐ 902 ☐ 903	R-S Flip Flop	for 1.49	2 for 1.50
903	3 In. Gate Nand/Nor	for 1.49	2 for 1.50
903-903*	3 Input gate Nand/Nor	for 1.49	2 for 1.50
904-904* 910	Half adder	for 1.49	2 for 1.50
910	Dual Two Input Gate	for 1.29	2 for 1.30
914-914* 915	Dual Two Input Gate	for 1.49	2 for 1.50
915	Dual 3 Input Gate Nand/Nor1	for 1.49	2 for 1.50
923	JK-Flip Flop	for 1.49	2 for 1.50
923 923-923*	JK Flip Flop		2 for 1.70
925	Dual 2 Input Gate, Expander 1	for 1.49	2 for 1.50
927	Quad Inverter1	for 1.49	2 for 1.50
☐ 925 ☐ 927 ☐ 930 ☐ 933 ☐ 944 ☐ 945 ☐ 946	Quad Inverter	for 1.49	2 for 1.50
933	Dual Input Gate, Expander1	for 1.49	2 for 1.50
944	Dual 4 Input Power Gate		2 for 1.50
945	Clocked Flip Flop	for 1.69	2 for 1.70
946	Quad 2 Input Gate Nand/Nor	for 1.49	2 for 1.50
948	Clocked Flip Flop1	for 1.69	2 for 1.70
950	AC Binary		2 for 1.99
952	Dual 2 Pinput Inverter Gate1		2 for 1.30
950 952 954	Dual 4 Input and GateI		2 for 1.30
955	8 Input and Gate w 2 output		2 for 1.30
956	Dual 2 Input Buffer	for 1.29	2 for 1.30
955 956 957	Dual Rank (hold) Flip Flop	for 1.98	2 for 1.99
961 962	Dual 4 Input Gate w/expander 1		2 for 1.50
962	Triple Gate	for 1.49	2 for 1.50
963	Triple Gate	for 1.49	2 for 1.50
*	Two identical IC's in one package	,	,50

FC	)R 1	969				1
[] 709C	AR AN	OPERAT	IONAL		uits & da \$3.69	
SILI	CON PO	WER S	TUD R	ECTIF	ERS	
PIV 50 100 200 400 600 800	3 <b>A</b> ☐ .06 ☐ .07 ☐ .09 ☐ .16 ☐ .20 ☐ .30 ☐ .40	6A .1 .2 .3 .3 .4 .5 .5 .7!	6 D 2 D 0 D 5 D	2A .20 .25 .39 .50 .75 .90	55A .50 .75 .1.25 .1.50 .1.80 .2.30 .2.70	
MICR SILICON	RECTIF		SCRE	CON	LICON TROLLEI TIFIERS	)
1.	Actual	Size	PRV   50	3A (	7A   20A	
AMP	e PIV	Sale	200	.50	.65   1.00 .95   1.30	Ì

TOP HAT [

RECTIFIERS

★ Handles 2 Amps

2 AMP

800 PIV

400 | 1.20 | 1.60 | 2.10 | 500 | 1.50 | 2.00 | 2.50 |

600 | 1.80 | 2.40 | 3.00 |

for

	[] 3- [] 4- [] 3- [] 3- [] 4-	2N3568, 2N3563, 2N3683, 14 WATT 2N4313,	350M\ NPN, NPN, , B-50 PNP,	W, 200M 600MC, 1000MC, 00, npn, 600MC, 2	C, 2008 200MW 5MA, ; 3A 200MW	NC	\$1.00 \$1.00 \$1.00 \$1.00 \$1.00
(		FIBER C		•		1	O
	transn	these light f of much a	rom on	e point to		A.	
	wire	transmits	electri	cal energ	y. Cu	ıts Like	Wire
						EPOX	
		PIV 50 □	SALE		SALE	PIV 1800 []	SALE 87
		100	.07				
	Υ	200 □	.08	1200	.44	3000	1.60

1400

1600 🗍

Terms: add postage. Rated: net 30, cod's 25% Phone Orders: Wakefield, Mass. (617) 245-3829 Retail: 211 Albion, St., Wakefield, Mass.

**EPOXY SILICON TRANSISTORS** 

GIANT SPRING CATALOG ON: Parts, Rectifiers, 10c Transistors, SCRs, I.C.'s, Equipment, Etc.

P.O. BOX 942 M LYNNFIELD, MASS

4000 🔲


.72 100 00

#### ". . . IN THE DOG HOUSE?" MOVE IN

WITH DESIGN INDUSTRIES

WIFE-APPROVED

COMMUNICATIONS DESK



... would YOU believe ... SOME hams are permitted into the house ... perhaps even the living room when their station includes a Design Industries Communications Desk or Console?

Send Today For Our Special Wife Pacification Kit (Descriptive Brochure)

#### DESIGN INDUSTRIES. INC.

P.O. Box 19406

(214)-528-0150

Dallas, Texas 75219

ONLY

"CHOICE OF THE DX KINGS"



#### 2 ELEMENT-3 BAND KIT SPECIAL

- CONTENTS 8 Fiberglass Arms—skyblue color
- 2 End Spiders (1 pc. castings)
- 1 Boom/Mast Coupler-h.d.
- aluminum
- 16 Wraplock Spreader Arm Clamps

  Add \$3.50 for PPD

  CUBEY OUAD Instruction Manual Frt. Cont. U.S.

2-3-4 or more element Quads available Write for FREE BROCHURE and Price List

#### CUBEX COMPANY

P.O. Box 732, Altadena, California 91001 Phone: (213) 798-8106

YOU CAN'T SAY "QUAD" BETTER THAN "CUBEX"

HI-POWER XMTR 1-3 Kw. output. Freq: 2-30 MHz; 10 channel xtal or 11 channel MO. Collins Autotune. c.w. phone FSK and fascimile. Uses two 4-1000As in final. Balanced output Z: 70-600 ohms. All tubes are supplied but are not warranteed. \$2200.00.

APX-6 Transponder is back!! Popular set converts to xmtr.rcvr. Unit in 1215-1300 Mc. band. Uses cavity osc. and 2C42 as xmtr., 2C46 as local osc. I.F. freq.: 60 Mc. Size: 13" x 13" x 10". Approx. wt: 35 lbs. Used, in exc. cond. Less tubes, \$31.95.

**SPECIAL** EXTRA!

Now make your own weather maps RP-92 Factorial Unit can be modified for recording the ESSA Cloud Cover Satellites. Unit operates from 117V 60 cycle, at 60 rpm. Copy size is 12" x 1834". Net weight 75 lbs. Overall size: 14\(\frac{1}{2}\)" x 20" x 16\(\frac{1}{2}\)", in used, exclnt condx, w/250 sheets of recording paper. \$175.00

Teletype Trans-Dis. for perf. tape, IT57/FG, used, ex. cond. \$32.50.

1296 MHZ RCVR

Tunes 1340-1510 MHz. Preselector and mixer cavities. Directly calibrated and gang-tuned. Uses 2C40 local oscillator. Has standard IF strip, built-in test meter, I.F. gain control. Operates from 117V, 60 cycle. Tubes: 1-5U4, 8-6AC7, 5-6SL7, 1-2C40. Used, in exclnt condx, complete with all tubes, 2C40. Scheless 2C40. Sche-matic in-

cluded \$65.00

138 WATER STREET, SO. NORWALK, CONN. TEL: 203-866-3557

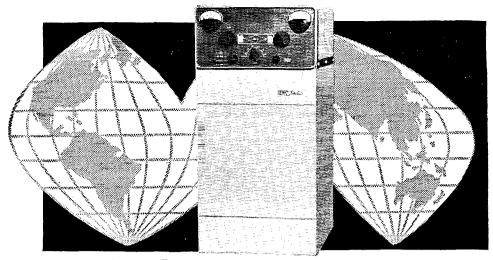
#### **HAMVENTION**

**APRIL 26, 1969** DAYTON AMATEUR RADIO **ASSOCIATION** 

DAYTON, OHIO 45405 Dept. Q - Box 44

#### RADIO OFFICER TRAINEES

A limited number of openings are available to men willing to train for the interesting and wellpaid career of Marine Radio Officer aboard U.S. Flag merchant vessels. An F.C.C. 1st or 2nd Class Commercial Radiotelegraph license is required. These openings will be particularly appealing to younger men who have completed their military obligations. Write to The Radio Officers' Union, AFL-CIO, Room 1315, 225 West 34th Street, New York, N.Y. 10001.



#### THE 2K-3... A SUCCESS STORY

The 2K-3 in a few short years has established itself as pre-eminent among amateur linear amplifiers. Thousands of amateurs not only in the U. S. but throughout the free world are on the air with 2K's. And even though the 2K was designed as an amateur service amplifier, it has so convincingly established its superior reliability and performance that many hundreds of them are in daily use throughout the world in military, commercial and government service.

For such success we are of course grateful, although not greatly surprised. From the beginning we have dedicated ourselves to the proposition that amateurs prefer to buy the best when it is available. Consequently, the 2K has always used the finest components we could buy. Integrity of design dictated that we include features not fully duplicated by any other manufacturer of amateur linears — Pi-L tank circuit, resonant input filter choke, resonant cathode Pi-input, double RF shielding and many other unique and expensive features.

Finally, in order to hold the price of the 2K-3 low enough so that the average amateur can afford it, we manufacture it and sell it ourselves direct to the consumer. The 2K-3 is unquestionably one of the finest values ever offered the amateur. By any reasonable standard the 2K-3 should be priced at \$1000 rather than its remarkably low \$745.00. For all the loyal support 2K-3 owners throughout the world have given us, our sincere thanks. For those of you who haven't owned a 2K-3 yet, let us help you experience the

The 2K-3 (Console or Desk model) \$745.00

Henry Radio now has representatives in different areas of the United States to simplify ordering for those living near one. Or you can order direct and we will ship...across the street or around the world. Call or write for detailed specifications and terms.

East Coast:

John Richardt, W2WIY

Cleveland Area: Al Gross, W8PAL

Chicago Area: Bill Revnolds, K9ZXD

EASY FINANCING • 10% DOWN OR TRADE-IN DOWN • NO FINANCE CHARGE IF PAID IN 90 DAYS • GOOD RECONDITIONED APPARATUS • Nearly all makes & models. Our reconditioned equipment carries a 15 day trial, 90 day warranty and may be traded back within 90 days for full credit toward the purchase of NEW equipment. Write for bulletin.

Henry Radio Stores

pleasure of owning the finest.

CALL DIRECT . . . USE AREA CODE

11240 W. Olympic, Los Angeles, Calif., 90064

213 477-6701


931 N. Euclid, Anaheim, Calif., 92801

714 772-9200

Butler, Missouri, 64730

816 679-3127

#### NOW AVAILABLE IN NORTH AMERICA! KVG EXCELLENCE IN CRYSTAL FILTERS!



Superior Quality, Unsurpassed Performance, Moderate cost.

KVG, a standard of West German preci-

KVG, a standard of West German precision and craftsmanship in crystal products, an established name among amateur and commercial users in Europe.

9 MHZ Crystal Filters for SSB, AM, CW.

XF9A, 2.5 KHz Bandwidth, for SSB,	. \$19.95
XF9A with USB, LSB Oscillator Crystals	24.95
XF9B, 2.4 KHz Bandwidth, for SSB	. 27.50
XF9B with USB, LSB Oscillator Crystals	. 32.50
XF9C, 3.75 KHz Bandwidth, for AM	
XF9D, 5.0 KHz Bandwidth, for AM	
XF9M, 500 Hz Bandwidth, for CW	
XF9M with CW Heterodyne Crystal	
Write to:	





#### HANDY DANDYS FOR SMALL PARTS STORAGE

Handy Dandys are sturdy, plastic caps that snap into '%" pegboard and hold quarter-twist baby food jars. Ideal for storling all kinds of small parts and things. Neep your workshop neat. 8 for \$1 — 36 for \$3.50 — 72 for \$6 — 500 for \$36.50. Handy Dandys only. No jars. Shipping paid anywhere USA. Send payment with order — no C.O.D.'s!

WICKLIFFE INDUSTRIES, INC. P.O. Box 286, Dept. QT, Wickliffe, Ohio 44092

#### TV BROADCAST ENGINEERS

Full color VHF TV Station needs both maintenance men and operators for our TV master control facilities. If you have an FCC First Class Radiotelephone operators license and are interested in joining an outstanding and growing Broadcast organization, phone collect (313)-239-6611 or write our Chief Engineer, WJRT-TV, Box 12, Flint, Michigan 48501.



## 4-ELEMENT QUAD \$111.95

**GUARANTEED!** 

#### SKYLANE PRODUCTS

406 BON AIR AVE. • TEMPLE TERRACE, FLA. 33617

#### EASY TO LEARN CODE

It is easy and pleasant to learn or increase speed the modern way — with an Instructograph Code Teacher. Excellent for the beginner or advanced student. A quick, practical and dependable method. Available tapes from beginner's alphabet to typical messages on all subjects. Speed range 5 to 40 WPM. Always ready. No QRM. Beats having someone send to you.

#### ENDORSED BY THOUSANDS!

The Instructograph Code Teacher literally takes the place of an operator-instructor and enables anyone to learn and master code without further assistance. Thousands of successful operators have "acquired the code" with the Instructograph System. Write today for full particulars and convenient rental plans



#### INSTRUCTOGRAPH COMPANY

5071-Q BROADWAY, CHICAGO, ILL. 60640 4700-Q. Crenshaw Blvd., LosAngeles, Calif. 90043

#### Pass New FCC Exams Easily With NEW AMECO ADVANCED AND EXTRA CLASS LICENSE GUIDES

New Ameco License Guides contain simple, detailed, easy-to-understand answers for FCC study questions, plus a sample FCC-type exam, using multiple-choice questions.

Advanced Class Guide No. 16-01 ..... 

Brush up on your theory with the famous Ameco Radio Amateur Theory Course described below.



#### LEARN CODE & THEORY

No. 1-Junior Code Course. Consists of 10 recordings (alphabet, through 7½ WPM). Includes typical FCC type code exams. Free instruction book on learning how to send and receive code the simplest, fastest way; plus charts to check your receiving accuracy. simplest, lastest way, plus charts
racy.
No. 100-01 Junior Code Course-78 rpm. Net Each
No. 100-45 Junior Code Course-35 rpm. Net Each
No. 100-45 Junior Code Course-33 rpm. Net Each
No. 2-Benior Code Course.
No. 2-Benior Code Course.
Includes everything in No. 1 course
plus 12 more recordings (alphabet through 18 WPM), plus typical
FCC type code exams for General Class and 2nd Class Commercial
telegraph licenses.

No. 101-45 Senior Code Course—45 rpm. Net Each \$8.50 No. 101-33 Senior Code Course—45 rpm. Net Each 7.50 No. 3—Complete Radio Theory Course. A complete, simplified home study theory course in radio covering the movice, technician, conditional and general classes—all under one cover—with over 400 typical FCU type questions to prepare for license camination. No technical background required. \$395 No. 102-01 Radio Amateur Theory Course—Net Each No. 4—Advanced Code Course. Prepares novice operators for the amateur general class and second class countervial license tests. Contains 12 recordings (8 through 18 WPM) plus a complete code hook; plus typical FCC code examinations for general and commercial tests.

No. 103-45 Advanced Code Course—45 rpm, Net Each \$3.95 No. 103-33 Advanced Code Course—37 rpm, Net Each 3.95 No. 104-33 Extra Class Code Course. Increases code speed from 13 to 22 WPM in ten lessons, Prepares for Extra Class Code examination, Sample FCC-type examinations given. 33 RPM, 1 LI')
No. 105-33 General Class Supplementary Code Course. Gives concentrated code practice between 12 and 15 W1'M. This serves as additional code practice for the General Class code examination. (33 IL'M. 1 Li')

(33 ICM, 1 LP)
No. 106-33 Extra Class Supplementary Code Course, Gives concentrated code practice between 19 and 21 WPM. This serves as additional code practice for the Extra Class code examination, (33 ICM), 1 LP)



#### SOLID STATE CODE PRACTICE OSCILLATOR

Solid state, 2 transistor, code practice oscillator, built-in speaker. Tone control and headphone jack. C-cell powered. CW monitor optional. Size: 61/4"x334"x232"/2", Wt.: 2 lbs.

with CW Monitor OCPK (kit) ... \$ 795 OCMK...... \$ 995 OCPW(wired) \$1050 OCMW.....\$1250



\$12.95 W2AU FOUR PURPOSE BALUN \$12.95

BALANCE YOUR ANTENNA • STOP YOUR
COAX FROM RADIATING • HELP ELIMINATE TVI • IMPROVE YOUR RADIATION
PATTERN PLUS F/B RATIO

• Broad-banded 3-32 mc. • Center hang-up hook for inverted Vees • Handles full legal power, 2KW PEP • Built-in lightning amester • SO239 RF connector for coax transmission feed line eliminates can be sufficiently as with transfer. SO239 RF connector for coax transmission feed line eliminates center insulator • Withstands up to 600 lb antenna pull • For use with all type antennas fed with unbalanced coax line • Weighs only 6½ oz. 1½ diam. 6" long • 2 Models: 1:1 matches 50 or 75 ohm unbalanced coax to 200 or 300 ohm. • W2All Super Vival isched 2 element ■ WŽALI

W2AU Super Vinyl jacketed 2 element 10-15-20 meter quad. Complete quad \$64.95 W2AU Super-Fiberglas 2 element 10-15-20 Complete quad \$99.95 meter quad.

**PRECISION** PLANETARY-VERNIER for exceptionally fine tuning

> approximately actual size.

Superb craftsmanship by Jackson Bros. of Eng'and. Ball bearing drive. ¼" dia, Shaft 1¼" long; 6:1 ratio. Vy FB for fine tuning, Easily adaptable to any shaft. Comparable value \$5.95 Model 4511 DAF.

\$1.50 ea.

10 for \$13.50

#### **PRECISION** BALL DRIVE DIAL



Another superb product of Jackson Bros. of England. 4" dia. dial with 6:1 ball drive ratio. Fits standard 1/4" shaft. For that velvet touch . . . Model 4489 .........\$4.95



VERNIER DRIVE Model 4111/RV

The newest in the line of fine tuning aids from Jackson Bros. Direct/Slow Reverse (5:1 ratio) Vernier Drive. Easy fixing — requires only one 34" hole. High torque, low back lash, smooth and permanent movement, coaxial spindles, 14" chaft dia 3/4" shaft dia.

Include \$.75 with order for shipping and handling

ELECTRONICS INC

- 900 Rte. 110, Farmingdale, N. Y.
   516 MYrtle 4-6822
- 97 Chambers St., N.Y., N.Y. 525 Jericho Tpke., Mineola, N.Y. 18 Isaac St., Norwalk, Conn. 225 Rte. 46, Totowa, N. J. 10007 212-349-4411 1501 516-742-2290 06850 203-838-4877 07012 201-256-8555

## PICKERING RA Post Office Portsmouth R

#### **NOW! USE YOUR TAPE RECORDER TO LEARN CODE!**



Read code like a Pro! It's easy! PICKERING CODEMASTER tapes give professional instruction on your own tape machine from digital computerized tapes! They can't be matched for timing accuracy! Beginners get course of professional instruction at 5-9 WPM right on the tape! Practice for General and Amateur Extra ranges from 11 to 30 WPM. Nothing else like it! See below for CODEMASTER tapes you need. Get up to speed! Order today!



CM-1: For the beginner. A complete course of instruction is on the tape. Practice material at 5, 7, 9 WPM. Prepares you for Novice exam. Includes code groups and punctuation.

CM-1 $\frac{1}{2}$ : An intermediate tape, especially for General Class examstudy. No instruction; just practice,  $\frac{1}{2}$  hr 11 WPM; 1 hr 14 WPM;  $\frac{1}{2}$  hr at 17 WPM. Includes coded groups and straight text.

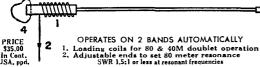
CM-2: For Extra-Class license study, Mostly straight text; some code groups. 1 hour at 20 WPM; ½ hour each at 25 and 30 WPM. For real QRQ, play this tape at twice speed!

CODEMASTER tapes are 2-track monaural; available in two sizes: 7-inch reel (3¾ IPS) and 3¼-inch reel (1½ IPS). Will play on any but full-track machine. SPECIFY both type and size of tape you want. Any tape, \$5.95 postpaid USA 4th class. Any two tapes, \$11.00; all three. \$15.00 PPD. Immediate delivery. CODEMASTER tapes are made only by Pickering Radio Company, P. O. Box 29, Portsmouth, R. I. 02871. Satisfaction guaranteed.

#### LRL-70 ANTENNA

70' LONG, 80 & 40 M

Power rating 2 Kw. P.E.P. or over



OPERATES ON 2 BANDS AUTOMATICALLY

3. Center insulator with female coax connector to take PL-259 plug
4. Fittings on insulators to tie on rope
Use RG-8/U feeder

**LATTIN RADIO LABORATORIES** 

Box 44

Owensboro, Kentucky 42301

We probably have the best inventory of good lab test equipment in the country, and an exe, assortment of communic. equpt., and line-power regulation & freq.-changing equpt., but please do not ask for catalog! Ask for specific items or kinds of items you need! We also buy! What do you have? We also buy! What do you have?
WANTED: GOOD LAB TEST EQUPT & MIL COMMUNIC

#### R. E. GOODHEART CO. IN

Box 1220-QST, Beverly Hills, Calif. 90213 Phones: Area 213, office 272-5707, messages 275-5432



#### THE "MINI-BALUN"

Small - light - efficient - weather proofed -Small — light — efficient — weather proofed — have your antenna radiate, not your feed line — use for dipoles, doublets, yagis, inverted "V" etc. — has ferrite core. Coax fitting — takes full legal power. I to I impedance ratio 3 to 30 mcs. Now with built-in lightning arrester. NET PPD in U.S.A.—\$9.00

BILADA MFG. CO. P.O. Box 263 Manasquan, N.J. 08736

## radio amateur



#### **GET YOUR NEW ISSUES NOW!**

Over 290,000 QTHs in the U.S. edition \$6.95

Over 140,000 QTHs in the DX edition \$4.95

> **NEW EDITION EVERY:** MARCH 1 - SEPT. 1 JUNE 1 - DEC. 1

These valuable EXTRA features included in both editions!

- QSL Managers Around the Radio Amateurs' Prefixes World! by Countries! **Census of Radio Amateurs** 
  - A.R.R.L. Phonetic Alphabet!
- throughout the world! · Where To Buy! Radio Amateurs' License
  - Great Circle Bearings!
  - International Postal Information!
  - Plus much more!

See your favorite dealer or order direct (add 25¢ for mailing in U.S., Possessions & Canada. Elsewhere add 50¢).



World Prefix Map!

International Radio

**Amateur Prefixes** 



Dept. A. 925 Sherwood Drive Lake Bluff, III, 60044



#### Emblem Decals



Attractive black and gold ARRL emblem decals are available to League members from Headquarters. They measure approximately 4 by 2 inches, will adhere to almost any surface, metal, glass, wood, plastic, and come complete with directions for applying. Use them to dress up your car, station equipment and shack. They're supplied at 10 cents each - no stamps, please - to cover costs.

AMERICAN RADIO RELAY LEAGUE

Newington, Connecticut 06111 10101010101010101010101010101

#### •••••• BARRY ELECTRONICS ••••••

HEATHKIT SB-620 "SCANALYZER" new orig. package. Export cancellation. \$132.95. REGENCY IMPERIAL, ALL 23 Channels CB Xcvr. Compatible SSB, DSM, AM. (Reg. net \$299.00) Sale....\$185.00.

MILLEN MONITOR SCOPE MODEL 90932 with 2BP1. \$95.00 complete. (new)

MILLEN TYPE 90902 BASIC OSCILLOSCOPE with 2BP1. 31/2" Standard rack mount. Good used condition. Only \$49.00.

FANON FANON MODEL BL-1642 SOLID-STATE WIRELESS INTERCOM. Set of two only \$29.95

the pair. (Add extra Stations anytime)

HALLICRAFTERS SR-42A, 2 Meter Transceiver (115 VAC or 12 VDC-Built-In), 12 Watts input. Excellent. \$119.00.

SWAN 250, VOX, Xtal Cal. Swan 117-XC, Swan Mark VI, with built-in Power Supply. 2 KW PEP. Linear Amplifier. All in excellent condition. Only

\$595.00 the package.
KELLOGG/ITT INTER-OFFICE COMMUNI-CATOR (Like a Call-Director). Handsome unit, when used in conjunction with the proper telephone relays, etc., becomes the heart of a 12 Station Intercom system. Control board has 12 illuminating buttons. 20 units in stock, each has its own handset. \$45.00 per unit. Write for more information if

interested.

SOLID STATE POWER SUPPLIES: A-Transpac Model TR150 Ma. input: 115 VAC @ 50-400 CPS. Output: 150 to 160 VDC @ 100 Ma. \$25.00. B. Transpac Model SR150,P1. Input: 115 VAC @ 50-400 CPS. Out: 150 to 160 VDC @ 100 Ma. \$25.00. C. Transpac Model TR40A. In: 115 VAC @ 50-400 CPS. Out: 40-50 VDC @ 150 Ma. \$25.00. D. Deltron Model A3-53. In: 115 VAC @ 50-400 CPS. Out: 1,5 to 4,5 VDC @ 570 Ma. \$25.00.

E. Deltron Model A176-.04. In: 115 VAC @ 50-400 CPS, Out: 168 to 184 VDC @ 40 Ma. \$25.00, F. Technipower Model M-8, 1-0, 200, In: 105-125 VAC @ 50-400 CPS, Out: 7 to 9 VDC @ 200 Ma. \$25.00.

G.E. 3.0 KVA VOLTAGE STABILIZERS. Line voltage: 95-130 VAC @ 50/60 Hz. Output voltage constant @ 117 VAC. \$75.00.

RCA PLATE TRANSFORMER. Pri: 105, 115 or VAC @ 50/60 Hz. Sec: 3470/3100/2410 VAC. \$39.95.

RCA CHOKES. 6 Hy. @ 740 Ma. 23 Ohms. \$17.50. SILICON DIODES—1.000 P.I.V. @ 1.2 Amps

On order, indicate quantity, item and enclose check or money order. Heavy items go via truck or REA collect. Lighter items go Parcel Post (include postage! . . . overage refunded). Prices subject to change, stock depletion.

Sell us your unused tubes for CASH. Write!

BARRY ELECTRONICS 512 BROADWAY, NEW YORK, N. Y. 10012 WALKER 5-7000 (Area Code 212) ☐ Enclosed is money order or check and my order. Prices FOB, NYC. Shipments over 20 lbs. will be shipped collect for shipping charges. Less than 20 lbs. include sufficient postage. Any overage will be refunded. Fragile tubes shipped via Kailway Express. Minimum order \$5.00. ☐ Send 10c for new 96 page Greenshect 1968-1969 Catalog #19. Write for your copy. ☐ Send information.....

#### MEET ME in ST. LOUIE" ...

HAM RADIO CENTER

8342 Olive Blvd. St. Louis, Mo. 63132

Amateur Radio Equipment Sales & Service

(314)-993-6079 BIII, WØQDF

> THESE OM'S HAVE RECENTLY SWITCHED TO A

#### SHURE 444 MIC

K7EXT WB2WVF WA7HRG WA2AIU WB2ADC WA8VUP WA3FXQ WOT8AW W4ZCR W9SZ0 WA9MIF WB4EPS WAØNSD W5BZO W5QCP WØBNA WA9ULU W6EHW W6E0G WA9WYD

. notice their improvement in intelligibility and added punch?

Shure Brothers, Inc., 222 Hartrey Avenue, Evanston, Ill.

#### CPI—FAMOUS INSULATOR and DIPOLES



ENJOY EASY, RESTFUL KEYING

IBROPLE



Sending becomes fun instead of work with the SEMI-AUTOMATIC Vibroplex. It

TOMATIC Vibroplex, it actually does all the arm-tiring nerve wrecking work for you. Adjustable to any desired speed. Standard models have polished Chromium top parts and gray base. DeLuxe

and gray base. DeLuxe
models also include Chromium Base and red finger
and thumb pieces. Five models to choose from priced at
\$25.95 to the 24K Gold Plated Base "Presentation at \$43.95.

#### VIBRO-KEYER

Works perfectly with any Electronic Transmitting Unit. Weighs 2% lbs., with a base 31% by 41%. Has Vi-broplex's finely polished broplex's finely polished parts, red knob and finger, and thumb pieces. Standard model \$20.95; DeLuxe model includes Chromium Plated Base at only

Order today at your dealers or direct

THE VIBROPLEX CO., INC. 833 Broadway New York, N. Y. 10003

FREE Folder



Arrays in the World! Precision-Tuned-Matched and "Balun" Fed for "Balanced-Pattern" to assure "TOP-MAN-ON-THE-FREQUENCY" Results

Most Technically-Perfected, Finest Communication

"Beamed-Power"ANTENNAS,"BALUNS"

Enjoy World renown TELREX performance, value and durability! Send for PL68 tech. data and pricing catalog, describing professionally engineered communication antenna systems, rotator-selsyn-indicator-systems, "Baluns", I.V. Kits, Towers, "Mono-Pole", "Big-Berthas", accessories, etc. etc.

Communication COMMUNICATION Engineering SYSTEMS Laboratories **SINCE 1921** ASBURY PARK, NEW JERSEY 07712, U.S.A.

#### with a MATERIAL DIFFERENCE!

Use, is one of the most dependable testimonials of endorsement, and Telrex products are in use in 139 Lands

#### CQ de W2KUW **BEST OFFER!!**

Paid ..... for any piece of aircraft or ground radio units, also test equipment. All types of tubes.
Particularly looking for 4-250 • 4-400 • 833A • 304TL
4CX1000A • 4CX5000A et al. 171. • 51X • 390A
• ARM • GRM • GRC • UPM • URM • USM units. TED DAMES CO., 308 Hickory St., Arlington, N.J. 07032


CONVENTION 69

> ARRL NATIONAL DES MOINES, IOWA JUNE 20, 21, 22

P.O. Box 1051, 50311

#### HERE'S OUR \$15.00 REPLACEMENT **FOR YOUR** "HUNDRED DOLLAR KEYER''

- ☆ INTEGRATED CIRCUITRY
- ☆ Completely Wired and Guaranteed
- ☆ Small Size
- ☆ Linear Speed Control: 5-50 WPM
- ☆ Self Completing
- ☆ Low Power Consumption: 3 volts at 50 ma.
- ☆ Ideal for Fixed as well as Portable Use



☆ Cost: \$15.00 Postpaid First Class World Wide.

**WRITE:** 

#### DIGI-KEY

P.O. BOX 27146 MINNEAPOLIS MINN. 55427

## BRIDGE THE GAP TO PEAK PERFORMAN

. through either of these antenna noise bridge units, which provide accurate and fast testing of antennas and feed lines at a reasonable cost.



#### Model TE 7-01

- Antenna Noise Bridge
   Range 1 to 100 MHz
- RCA Tip Jacks Resistance Testing:
- 0 --- 100 ohms \$24.95

- Features Applicable to Both Models:

  Test antenna for both resonant frequency and impedance.

  Replace VSWR bridges or other antenna test equipment.

  Optimum performance through alignment and test of mobile or fixed station antennas.
- Test beams, whips, dipoles, quads, or complete tuner systems.

Applications data and operating instructions included. For descriptive literature write:



#### Model TE 7-02

- Extended Range Antenna
- Noise Bridge Range 1 to 300 MHz BNC Connectors
- Resistance Testing 0 to infinity, calibrated 25-100 ohms \$34.95

omega-t systems incorporated



300 TERRACE VILLAGE . RICHARDSON, TEXAS 75080 .

#### 

HAM RADIO COUNSELOR, Male, for Co-ed camp in the Berkshires, Massachusetts. Able to instruct campers in fundamentals of ham radio. Fully equipped ham radio station. Write to Robert Kinoy, Camp Taconic, 451 West End Avenue, New York, New York 10024.

#### **ENGINEERING**

#### AMATEUR STATION and EQUIPMENT

Design, Development, Construction for INDIVIDUALS and MANUFACTURERS

> Carl N. Brooks, P.E. Consulting Engineer

P.O. Box 4367B

Inglewood, Calif. 90309

#### YOU BET!



I would like to become a member of ARRL and help support its many services to amateurs and amateur radio. Here's my \$6.50 (in the U. S. and Canada, \$7.00 elsewhere). Sign me up for a year's membership and twelve big issues of QST!

My name	Call
Clussa	

(Please see the other side of this page for a list of available League publications.)

THE AMERICAN RADIO RELAY LEAGUE, INC., NEWINGTON, CONN. 06111 QS 3-69

#### LET DOW-KEY HELP SOLVE YOUR ANTENNA SWITCHING PROBLEMS . . .



SP6T MANUAL 78-0604



REMOTE 115V ac 60-262842



SP6T REMOTE 115V ac 71-260401

SERIES 78 The series 78 coaxial switches are manually operated with true coaxial switching members (not wafer switches). They are offered in 2, 3, 4 & 6 position (illustrated) types, plus a transfer or crossover and DPDT. The

switches). They are offered in 2, 3, 4 & 6 position (illustrated) types, plus a transfer or crossover and DPDT. The useful frequency range is 0-1 Ghz except 500 Mhz using UHF connectors. The unused positions are open circuited or non-shorting. Also available with other type connectors such as N, BNC, TNC or C.

SERIES 60 The series 60 are remote operated, of rugged construction and designed for low-level to 1 KW use. The unit illustrated is equipped with a special high isolation connector ("G" type) at the normally closed or receive position. This "G" connector increases the isolation to greater than -100db at frequencies up to 500 Mhz although it reduces the power rating through this connector to 20 watts. This is also available with other type connectors such as BNC, N, TNC, C or solder terminals.

SERIES 71 High power 6 position switches commonly used for switching antennas, transmitters or receivers at frequencies up to 500 Mhz. The unit is weatherproof and can be mast mounted. The illustrated unit has the unused input shorted to ground. It is also available with a wide range of connectors, different coil voltages and non-shorting contacts or resistor terminations. Each of the six inputs has its own actuating coil for alternate or simultaneous switching.

simultaneous switching.



#### ORDERING INFORMATION:

Contact your local electronics distributor or Dow-Key
COMPANY sales representative, or write direct to the factory.

2260 INDUSTRIAL LANE . BROOMFIELD, COLORADO 80020 TELEPHONE AREA CODE 303/466-7303 . P. O. BOX 348

Ship to this address:	(These prices apply only to the USA.
NAME	CALL
STREET	
CITY	STATE ZIP
ARRL HANDBOOK The standard comprehensive manual of amateur radiocommunication	A COURSE IN RADIO FUNDAMENTALS \$1.00 Use this in conjunction with the Handbook
UNDERSTANDING AMATEUR RADIO \$2.50	ANTENNA BOOK Theory and construction of antennas  \$2.50
Written for the beginner—theory and how-to- build it.	SINGLE SIDEBAND FOR THE RADIO AMATEUR The best s.s.b. articles from OST \$2.5
VHF MANUAL \$2.50 A new and thorough treatment of the amateur y.h.f. field	THE MOBILE MANUAL The best mobile articles from QST  \$2.50
LICENSE MANUAL \$1.00 Complete text of amateur regs, plus Q&A for	HINTS AND KINKS 300 practical ideas for your hamshack \$1.0
amateur exams  HOW TO BECOME A RADIO AMATEUR \$1.00 All about amateur radio and how to get started	OPERATING MANUAL The techniques of operating your amateu station—DXing, ragchewing, traffic, eme gencies, etc.

#### LET YOUR ANTENNA DO THE RADIATING

ONLY \$12.95 AMAT. NET

USE A W2AU BALUN WITH BUILT-IN SEALED TYPE LIGHTNING ARRESTER

ONLY \$12.95 AMAT. NET

A 4 PURPOSE BALUN

HANDLES FULL LEGAL POWER LETS YOUR ANTENNA DO THE RADIATING, NOT YOUR COAX

A 4 PURPOSE BALUN

THE BALUN THAT HAS BEEN PROVEN AND AC-CEPTED. NOW BEING USED BY THE U.S. NAVY, COAST GUARD, AIR FORCE, ARMY, FCC, CIA, RCA, NBC, FAA AND CANADIAN DEFENSE DEPT. AND BY THOUSANDS OF HAMS IN THE USA AND THROUGH-OUT THE WORLD.

#### -ANOTHER FIRST-



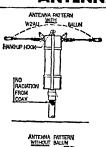
We developed the original 4 Purpose Balun. NOW WE BRING YOU THE ULTIMATE-Meets military specs-Need we say more! Our 1:1 model adapts to all coax fed antennas such as dipoles, inverted Vees, Yagis, Quads and Multi-bands. Our 4:1 model adapts to Folded Dipoles and Windoms antennas.

Backed by 50 years of electronic knowhow

Baluns "that don't break down" when instructions are adhered to.

Available at all leading dealers. If not, order direct. IT'S WHAT'S INSIDE THAT COUNTS

#### **W2AU BALUN LETS ENTIRE** ANTENNA RADIATE!



STOP WASTING YOUR SIGNAL! REMEMBER, YOUR ANTENNA IS THE MOST IMPORTANT PIECE OF GEAR YOU OWN.

- 1. Built-in lightning arrester
- 2. No Center insulator needed
- 3. Hang-up hook, perfect for inverted Vees
- 4. Broad banded—2.8 to 40 MC. Takes legal power limit. Two models:

1:1-50 ohm coax to 50 ohm-balanced antenna;

4:1-75 ohm coax to 300 ohm balanced antenna or folded dipole.

A Must for inverted Vees, doublets, multi-band anten-na quads, Yagis etc.



\$ FOR \$ YOUR BEST BALUN BUY

UNADILLA RADIATION PRODUCTS, Mfrs. of Baluns & Quads, Unadilla, New York 13849



Unlocking the Future

Monday through Thursday

lectrical ectronics ngineering

> 4 FLOORS OF EXHIBITS **NEW YORK COLISEUM**

48 TECHNICAL SESSIONS NEW YORK HILTON

- 48 TECHNICAL SESSIONS at the New York Hilton. Hours: 10:00-12:30; 2:00-4:30.
- FOUR FLOORS OF EXHIBITS at the N. Y. Coliseum including over 600 firms. Hours: 10 a.m.-8 p.m. 4 Days.
- GALA ANNUAL BANQUET—Wednesday 7:15 p.m. N. Y. Hilton Grand Ballroom \$18.00.
- FREE SHUTTLE BUSES between the Hilton and the Coliseum — every few minutes.
- REGISTRATION Good all days Technical Sessions and exhibits. In and out privileges. IEEE Members \$3.00. Non-members \$6.00. Ladies \$1.00. High School Students \$3.00 if accompanied by an adult One student per adult: Thursday only limit of 3 students per adult.
- REG-IDENT CARD speeds request for exhibitors' literature. Ask for one when registering.
- ESCALATORS/EXPRESS ELEVATORS to the Fourth Floor.

#### INTEGRATED CIRCUITS & SEMICONDUCTORS & RECTIFIERS & TRIACS

NEON LIGHT of NIXIE TUBE DRIVERS.
An NPN, TO-18, Si Transistor with a VCRO of 120 3/\$1.00

MOUNTING HOWE KITS These kits are used to mount our SCR's, zeners, & rectifiers etc.

6 x 32 stud (and, 12 amp rect., 7 amp SCR) .....6 sets/\$1.00

1/4 x 28 stud (40 amp. rect., 20 amp SCR) ....4 sets/\$1.00

UNIJUNCTIONS
Similar to 2N2419 Rbb of 5-7, stand off ratio of .6 and Ip of 12, with data sheet \$1.50

TRIACS 1 AMP Rectifiers
Epoxy or Controlled Avalanche

TO-66 5 AMPS

PRV	
100	.90
200	1.40
300	1.75
400	2.25
500	2.60

PRV	AMP
100	.07
200	.09
400	.12
600	.18
800	.22
1000	.35

#### ZENERS

1 Watt 6.8-68V 10 Watt 6-200V

N-CHANNEL PLASTIC TO-18 FET'S. Low noise, low leakage, gate current, gain to  $9000\mu$  mhos. \$1.00 rent, gain to 9000 minus.

CADMIUM SELENIDE PHOTO CONDUCTIVE CELLS. Dark resistance of 500 megohms, Sensitivity of 1-4.9 µa/ft sendle with data sheet \$1.00

LINEAR CIRCUITS

\$.40 \$.75

FM IF AMPLIFIERS	\$ .90
709C OPERATIONAL_AMP	\$2.75
710C HI SPEED DIFF.	
COMPARATOR	\$2.75
711C DUAL COMPARATOR	\$2.75
AAAA A DIT HEHADIFA	<b>#F 0F</b>
9030 8 BIT MEMORIES	30.90

Silicon Power Rectifiers						
PRV	3 <b>A</b>	12A	40A			
100	.09	.30	.75			
200	.16	.50	1.25			
400	.20	.70	1.50			
600	.30	1.00	1.80			
800	.40	1.25				
1000	.55	1.50	1			

#### DIGITAL RTL CIRCUITS

2-914 QUAD 2 INPUT GATE ... \$1.25 900 BUFFER \$1.25 925 DUAL 2 INPUT GATE EXPANDER \$1.25 923 JK FLIP FLOP \$1.25

#### **ER 900 TRIGGER DIODES**

These bidirectional trigger diodes are one of the best and cheapest methods of triggering SCR's & Triacs ..... 3/\$1.00

	Silicon TO-66	Control pack	Rectifiers Studs		
PRV	3A	7A	20A	70A	
50	.35	.45	.70		
100	.50	.65	1.00	4.00	
200	.70	.95	1.30	8.00	
300	.90	1.25	1.70	<u> </u>	
400	1.20	1.60	2.10	12.00	
500	1.50	2.00	2.50	1	
600	1.80	2.40	3.00	16.00	
700	2.20	2.80	5.00		

Terms: FOB Cambridge, Mass. Send check or Money Order. Rated com-panies 30 days net. Include Post-age, Average Wt. per package ½ lb. No COD's. Minimum Order \$3.00



Post Office Box 74A

Somerville, Mass. 02143

Tel. (617) 547-4005

Send For Our Latest Catalog Featuring Transistors and Rectifiers \$.20 if no order enclosed.

#### EXTREMELY **EXCELLENT** SELECTION -AT PRICES-48 HOUR DELIVERY



Thousands of frequencies in stock. Types include HC6/U, HC18/U, FT-241, FT-243, FT-171, etc. SEND 10¢ for catalog with oscillator cir-

cuits. Refunded on first order. 2400C Crystal Drive, Ft. Myers, Fla. 33901



#### HAM'S **CARIBBEAN RETREAT!** Go foreign Antigua, W.I.

Hotel Beachcomber 73, Bill Wyer, VP2AZ/Ex-VE3BP, G2ZB-DXCC

Box 10, Antigua, W.I. Caribbean DXpedition Headquarters

LRL-124 BROADBAND REACTANCE BALANCED ANTENNA for 75/80 meters

124' 14-2 copperweld polyeth. ins. wire with clamping blocks so ends can hang down to install in 100' length or less, 25'-40' center height. 2 KW P.E.P.

Price: \$35.00 ppd Cont. USA

LATTIN RADIO LABORATORIES

**Box 44** 

ow SWR 3.5-4mc 2:1 or less Vertical shorted stub to be grounded, also is DC ground for ant. Center block has coax connector for PL-259 male plug. Use RG-8/U or 58/U feeder.

Owensboro, Ky. 42301

#### EARN CODE *THE EASY WAY!*



#### REELS and CASSETTES

#### Speeds:

3 wpm to 6 wpm B-5 wpm to 8 wpm

C—6 wpm to 10 wpm

-10 wpm to 16 wpm -16 wpm to 25 wpm

Up to 40 wpm on request.

Prepare for a career in telegraphy, merchant marine, aviation, army, navy, air force, or ham operator.

PERFECT CODE TRANSMITTED FROM YOUR TAPE RECORDER. LEARN OR IM-PROVE - EVEN WHILE IN YOUR CAR.

SEND CHECK OR MONEY ORDER (Fla. residents add 4% sales tax) State speed(s) desired.

\$4.95-Any two \$ 8.95 Cassettes \$5.95-Any two \$10.95

TAPECO 6290 S.W. Third Street ● FORT LAUDERDALE, FLORIDA

## QUALITY MERCHANDISE — QUALITY SERVICE . . . SO WHY PAY MORE FOR THE BEST! MERCHANDISE IN STOCK — PROMPT DELIVERY

NATIONALLY ADVERTISED BRANDS, THE LATEST MODELS

INSTANT SHIPMENT on all cash orders of new equipment. TRIGGER ELECTRONICS has the most complete inventory of amateur radio equipment and accessories in stock, for your convenience. Shipment is usually made the same day your order is received!

TRADE-INS: We allow much more on trade. (Clean recent vintage equipment.)

\$5.00 DOWN STARTS ANY BUDGET TIME PAYMENT! Order your goodies from this ad!

MIDWEST, BANK CHARGE CARDS HONORED

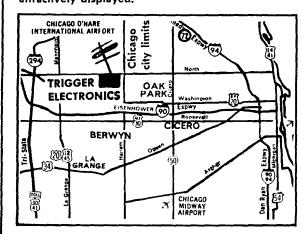
another
important
TRIGGER service:
WE BUY USED HAM
GEAR FOR CA\$H
PROMPT SERVICE...
PROMPT CASH!

TRIGGER ELECTRONICS An Exclusive Ham Store.

ALL PHONES: (AREA 312) 771-8616

STORE HOURS (CENTRAL TIME)

TRIGGER ELECTRONICS is conveniently located near the west city limits of Chicago on the main street of North Avenue (State Route #64), 3 blocks west of Harlem Avenue (State Route #43). Just 10 miles due west of downtown Chicago, or 20 minutes southeast of O'Hare Airport. Plenty of free parking. Come in and browse. See the latest in ham gear attractively displayed.



				•
CLEAN AS A	WHISTL	E LIKE-NEW E	BARGAIN SPE	CIALS FOR MARCH
KWM-2. CC-2 CASE. 3128-4. 3128-5. 351D-2 MOUNT. 516F-2 AC. 516F-2 REVDC. 30L-1. DRAKE R4. DRAKE R4. DRAKE R4. DRAKE R4. DRAKE T4X. DRAKE TAY. DRAKE TAY.	60 149 275 90 119 329 390 279 339 359 359 379 77	SBE 34 SB2 LA LING GALAXY V MR DAC35 NEW RV1 NEW C-1 SPKR HA650 6MTR HT44 & AC SX146 WR2000 SR42A SR46A HA26 VFO	EAR 199 (Snew 339 80 64 NEW. 18 TSVR 77 329 229 87 149	CLEGG 66ER\$179 CLEGG 22ER NEW. 229 MROSDO1350 LF10279 MQ110C139 MQ170A VHF MINT 287 MQ180AC MINT. 339 HEATH HW1227 HEATH HW3287 HEATH HW3289 HEATH HW3299 HEATH SB101395 HEATH HP13 DC79 HEATH MC3C575 MEATH MC3C575 MEATH MC3C575 MEATH MC5C575 MG10 VF034
SWAN 250 W/CAL. SWAN 406B NEW		HA-1 KEYER.		KNIGHT T60 47
SPECIAL SPECIAL	LIMITED 722 7	QUANTITY VFO W/AC SI AC SUP		KITS prices subject to change without notice

Write today! Send for FREE	Catalogi
TRIGGER Attn: W9IVJ 7361 North Avenue	QST 369
River Forest, III. 60305	Amount
RUSH THE FOLLOWING:	Enclosed
☐ Send fre	e catalog.
NAME	_
ADDRESS	(
CITYSTATE	ZIP
	W



Glectronics
RIVER FOREST, ILLINOIS 60305

SUBURBAN CHICAGO)

Where the HAM IS KING!

#### **HAM-ADS**

HAM-ADS

(1) Advertising shall pertain to products and services which are related to amateur radio.

(2) No display of any character will be accepted, nor can any special typographical arrangement, such as all or part capital letters be used which would tend to make one advertisement stand out from the others. No Box Reply Service can be maintained in these columns nor may commercial type copy be signed solely with amateur call letters. Ham-ads signed only with a post office box or telephone number without identifying signature cannot be accepted.

(3) The Ham-Ad rate is 35¢ per word, except as noted in paragraph (6) below.

(4) Remittance in full must accompany copy, since Ham-Ads are not carried on our books. No cash or contract discount or agency commission will be allowed.

(5) Closing date for Ham-Ads is the 20th of the second month preceding publication date.

(6) A special rate of 16¢ per word will apply to advertising which, in our judgment. Is ob lously non-commercial in nature. Thus, advertising of bona fide surplus equipment owned, used and for sale by during inquiring for special equipment (takes and of signatures as a special continuation of the continuation of the second normal continuation of the second nature of the per word will apply to advertising so classified takes the 35¢ rate. Provisions of paragraphs (1), (2) and (5), apply to all advertising in this column regardless of which rate may apply.

(7) Because error is more easily avoided, it is requested copy, signature and address be printed plainly on one side of paper only. Typewritten copy preferred but handwritten signature must accompany all authorized insertions. No checking-copies can be supplied.

(8) No advertisement, nor more than one ad in one issue.

(9) Due to the tightness of production schedules, cancellation of a Ham-Ad already accepted cannot be wuaranteed beyond the deadline noted in paragraph (5) above.

Having made no investigation of the advertisers in the classified columns except those obviously commercial in character, the publishers of 05Tare unable to vouch for their entegrity or for the grade or character of the products or services advertised.

"SEE your picture and a thumbnail sketch of your life in wireless along with many of your old buddies in Spark Gap Times magazine published by the Old Old Timers Club, Charter membership is offered to all pre-World War I operators, regular membership to any operator licensed 40 years or more ago. Be a recognized pioneer, join the Old Old Timers by writing the Secretary WSZC, Bert E. Gamble, 402 Beck Building, Shreveport, Louisiana 71101."

ROCHESTER N.Y. is again Hamfest, VHF meet and Flea Market headquarters for one of the largest events in the East. May 9, 10 and 11th.

May 9, 10 and 11th, INVITATION: New York Radio Club invites New York Area hams and SWLS to its regular monthly meetings, the second Monday of each month at the Hotel George Washington, Lexington Ave. and 23rd St, at 8 PM. W2ATT, New York Radio Club. Our April, May and June meetings will be held on the 2nd Monday of the month. Our Annual Auction will be held on March 14, 1969 at the George Washington. (All our meetings are held there.)

All our meetings are including to the Annual Starved Rock Radio Club Hamfest at Ottawa, Illinois, Write: George E. Keith, WYOLZ, RFD #1, Box 171, Oglesby, Illinois 61348, or see Hamfest Calendar in May OST.

RAGS-Radio Amateurs of Greater Syracuse annual hamfest on Saturday March 29, 1969, Technical exhibits, speakers, flea markets, ladies programs, and dinner, Advance registration \$5; at door \$6. Write Lee Delasin WA2DAD, Box 88, Liverpool, New York 13088.

QCWA—Quarter Century Wireless Association is a non-profit ornanization founded 1947. Any amateur radio operator licensed 25 or more years is eligible for membership. Write for information. A. J. Gironda, W2JE, 1417 Stonybrook Ave., Mamaroneck. N.Y. 10543.

CHRISTIAN Ham Fellowship is now organized for Christian fellowship and witness among licensed amateurs. Free gospiel tracts and information on the organization is available on request. Christian Ham Callbook listing members for \$1 donation. Write Christian Ham Fellowship, 5857 Lakeshore Drive. Holland, Michigan, 49423.

INDIANAPOLIS DX Association will provide a Hospitality Suite for DXers on Friday nite, May 23rd. Write Joe Poston, 309 Benton Dr., Indy, Ind. 48227.

309 Benton Dr., Indy, Ind. 46227.

INDIANAPOLIS Ham Convention (Sat.) May 24 (9 to 5) at beautiful Latayette Square Mall, Indoor manufacturers displays for sale or auction. Free outside flea market, 80+ shops cinema, for XY 1, and kids, inside airconditioned Mall, Airports and Interstate 1/2 mile. Write: Indianapolis Ham Association, 309 Benton Dr., Indianapolis, Ind. 46227.

DAYTON Hamyention April 26, 1968: Wampler Arena Center, Dayton, Ohio. Sponsored by Dayton Amateur Radio Association. Informative sessions, exhibits, hidden transmitter hunt, and ladies program for the XYL. Watch the Ham Ads for information, or write Dayton Hamyention. Box 44, Dayton, Ohio

MICHIGAN Hams! Amateur supplies, standard brands, Store hours 0830 to 1730 Monday through Saturday, Roy J. Pur-chase, W&RP, Purchase Radio Supply, 327 E. Hoover St., Ann Arbor, Michigan 48104, Tel. NOrmandy 8-8262.

OSL Cards??? America's Finest!!! Personalized made order!!! Samples 25¢. DeLuxe 35¢. (refunded) Sakkers. V DED, Box 218, Holland, Michigan 49423. C. FRITZ—OSLs that you're proud to send, bring greater turns! Samples 25¢ deductible. Box 1684, Scottsdale, Arizo 85252. QSLS "Brownie" W3CJI, 3111 Lehigh, Allentown, Pen 18103. Samples 10¢. Catalog 25¢. QSLS, stamp and call brings samples. Eddie Scott, W3CS Fairplay, Md. 21733. -SMS. Samples 25¢. Malgo Press, Box 375, M. o. Ohio 43601. DELUXE OSLS Petty, W2HAZ, P.O. Box 5237, Trent N.J. 08638. Samples, 10¢. 10¢ Brings free samples, Harry R. Sims, 3227 Missouri Av St. Louis, Mo. 63118. OSLs, SWLS: Rubber stamps, address labels, and enveior Quality with service. Samples 25¢ (refundable), R. A. Lar Press, Box 45, Fairport, N.Y. 14450. OSLS. Free samples, attractive designs. Fast return, W7 Press, Box 2378, Eugene, Oregon 97402.
OSL, SWL, cards that are different, Quality Card stock, Sc ples 10¢, Home Print, 2416 Flmo Ave., Hamilton, Ohio 4501. CREATIVE QSL Cards. Personal attention. Imaginative r designs. Send 25¢. Receive catalog, samples, and 50¢ retroupon. Wilkins Printing, Box 787-1. Atascadero, Calif. 9342 OSLS by Jansen. K2HVN. Samples 25¢. 860 Atlantic Lindenhurst. N.Y. 11757. RUBBER Stamps \$1.15 includes tax and postage. Clints' dio. W2UDO. 32 Cumberland Ave., Verona. N.J. 07044 OSLS SWILE Hundred \$7.00 symplement of the Court of Court OSLS SWLs Hundred \$2.00, samples dime, Garra, Mahoning St., Lehighton, Penna, 18235.

GSLS 300 for \$4.35, samples 10¢, W9SKR, George Ves. Rte ≠1, 100 Wilson Road, Ingleside, Ill, 60041.

OSLS, Gorgeous rainbows, cartoons, etc. Top quality! I prices! Samples 10¢ refundable, Joe Harms, W44FJE/W3C 905 Fernald, Edgewater, Fla. 32032. RUBBER Stamps, Return mail Jelivery, postpaid, B. price, \$1.00 first line 606 each additional line. Request t style chart. Fulton Rubber Stamps, Route 216-A, Fult Maryland 20759. OSLS, Neat, quick, 10¢. Filmcrafters, Box 304, Mar Ferry, Ohio 43935. OSLS Kromkote klossy 2 & 3 colors, attractive, distinct Choice of colors, 100—\$3.00 up, Samples 15¢. Agent for Colo-D-Cals, K2VOB Press, 457 Chancellor Ave., Newark, 107112. QSLS, finest YLRL's. OMs samples 10¢. W2DJH Pres. Wrensburg, N.Y. 12885. OSL cards. Finest quality. Economical prices. Fast serv Free samples. Little Print Shop. Drawer 9848, Austin, Te 78757. OSL cards. Free sample

OSLS, SWLS, XYL-OMS (Sample assortment approximat 96) covering designing, planning, printing, arranging, mail eyecatching, sedate, fabulous, comic. DX-attractive, prototyr snazzy, unparagoned cards (Wowl). John Patterson carries in the spirit of the late Warren Rogers, KØAAB, adding own. Patterson Printing, 961 Arcade St., St. Paul, Minn. 551 QSLS, Radio Press, 15008 Orchid Ave., Poway, Ca 92064. 3-D QSDS—The modern concept that makes all others of fashioned. Samples 25¢ (refundable). 3-D QSL, Co., Mon. 2. Mass. 01057. 2. Mass. 01057.

QSLS, SWLS, WPE, Samples 15¢ in adv. Nicholas & SPrintery, P.O. Box 11184, Phoenix, Ariz. 85017.

QSLS, samples, 10¢, Fred Leyden, W1NZJ, 454 Proctor A Revere, Massachusetts 02151.

RUBBER Stamps, 3-line address \$1.50, J. P. Maguire Cc pany, 448 Proctor Avenue, Revere, Massachusetts 02151.

QSLS 3-color glossy 100, \$4.50, Rutgers Vari-Typing Servy-Free samples. Thomas St., Riesel Ridge, Milford, N.J. 08848

QSLS-100 3-color glossy \$3.50; silver globe on front; rer form on back, Free samples. Rusprint, Box 7575, Kansas C Mo. 64116.

QSLS by K1FF; \$2.00 for 100. Others at reasonable prices amples 25¢ (deductible), K1FF QSLS, Box 33, Melrose Hi lands, Mass. 02177. PICTURE OSL cards of your shack, etc. from your phograph, 500, \$12.00, 1000 \$15.25. Also unusual non-picture signs. Generous sample pack, 206. Half pound of samples 5 RAUM's, 4154 Fifth St., Philadelphia 19140.

RAUM's, 4154 Fifth St., Philadelphia 19140.

ORIGINAL E7-IN double holders display, 20 cards each plastic, 3 for \$1.00 or 10 for \$3.00 prepaid and guarante Free samples to Dealers or Clubs, Tepabeo, John. K4NM BOX 1981, Gallatin, Tenn. 37066.

OSLS, Free samples, Cut Catalog 256, Raised lettering OS Ace Printing, 6801 Clark Ave., Cleveland, Ohio 44102.

OSLS by Jansen, K2HVN, custom made, rainbows, pictumaps, large variety backgrounds, Special offer, 300 glos \$5.00. Samples 256, 860 Atlantic St., Lindenhurst, N.Y. 1173

Line engraved badges, any color, \$1.25. Special rates clubs, Fallert's Engraving, 121 N.C. St., Hamilton, O 45013.

45013.

PICTURE of yourself, rig. etc. on QSLs made from y photograph, 250—\$7.50; 1000—\$14.00 postpaid, Samples to Picture Cards. 129 Copeland, LaCrosse, Wis. 54601.

QSLS, 100, \$1.25 and up. Postpaid, Samples, dime, Holla R3. Box 649. Duluth, Minn. 55803.

QSLS. With all this competition, you've gotta have someth different. Try us. Samples 10¢. Alkanprint, Box 5494, M neapolis, Minn. 55408.

QSLS. Neat, professional, 10¢. Filmcrafters, Box 304, Martins Ferry, Ohio 43935.

Ferry, Ohio 43935.

CANADIANSI National NCX-5 MK II with NCX-A p.s./spkr. Like new condx, in original cartons: \$750.00 (typo in my last ad. Sryl), RCA AR88/LF revr in cabinet, gud condx, \$100. Ameco converters CN-50W and CN-144W., 30.5-34.5 if, Brand new and unused. \$50.00 each. Will ship F.o.b. Galpin. VF6KD, 5303-114 St., Edmonton, Alta, Canada. Tel: (403)-434-4146.

CANADIANS! The best selection of new and used sear in stock at all times. Drake, Swan, Yaesu, Hy-Gain and others, It will pay you to check our deals. The Ham Shack, 1566A Avenue Road, Toronto 12, Ontario (Tel: 416-789-1239).

Avenue Road, foronto 12. Ontario (1e): 416-789-12391.

FANTASTIC—1969 New England ARRL Convention, May 24 & 25, Swampscott, Massachusetts. Save money! Early bird registration \$10.50 including Saturday dinner, dance and night club entertainment. Be a winner! Every major manufacturer will exhibit, plus top speakers from science & industry. Tickets: WIKCO, John McCormick, Berkeley Street, Taunton, Massachusetts.

ton. Massachusetts.

WELCOME To Maritime Mobile service net. [4313 Khz. daily 2]30Z. Amateur Radio's service to the Fleet. Vic Barry, RDC USS Corry. DD817 FPO. N.Y., N.Y. 0950.

AUCTIONFEST: Broward ARC, March 1. Turn your used equipment into cash, Bargains unlimited, Location: Chaminade High School. 500 North 51 Ave., Hollywood, Florida, Doors open at 8:100 A.M. Auction begins 9:00 A.M. R. W. McCarty. W4RM, Sec'y.

SELL: New Yacsu FT-DX-400 Transceiver. W8AO, 2912 Riverview Blvd.. Silver Lake, Ohio 44224.

OFFER \$10 for May 1913 Elec. Experimenter, \$3, Oct. 1914: \$2 May 1919; \$5 1919 issues Radio Amtr. News: \$10 any 1908 Modern Electrics; \$10 gov't, amtr. Callbooks, 1922-26. Less for later dates, or poor condition. For historical library, none sold, Wayne Nelson, W4AA. Concord. North Carolina 28025.

PROP Pitch rotor, WW2. small. excellent, \$45.00. Link, 1081

sold, Wayne Nelson, WAAA. Concord, North Carolina 28025. PROP Pitch rotor, WW2, small, excellent, \$45.00. Link, 1081 Aron St., Cocoa, Fla. 32922. NORTHERN California hams: best deals, new and reconditioned equipment. Write, call or stop for free estimate. The Wireless Shop, 1305 Tennessee, Valleio, Calif. 94590. Tel: 707-643-2797.

70:-043-2197.

SELL: Microwave test set "X" band frequency meter, Signal Generator, power meter, TS-147A with manual, \$85.00. RTTY page-printer paper, 3 ply, \$7.50/case. WB2PLY, Box 207, Princeton Jct., N.J. 08550. Tel: (609) 452-9038.

Princeton Jct. N.J. 08550. Tel: (609)- 452-9038.

HAM Transformers rewound, Jess, W4CIJ, 411 Gunby Ave., Orlando, Florida. 32801.

ATTENTION Southwestern Hams! Congratulations! You now have your own yolume discount hamstore! Never before heard-of cash savings on new Drake, Swan, Hallicrafters, Galaxy, National and BTI equipment, Also save on Tri-Ex, Mosley, Hy-Gain, Get our quote before you buy. Write or phone today. Valley Discount Ham Shack, 4109 N, 39th Street, Phoenix, Arizona, 85018. Tel: (602)-955-4850.

Street, Phoenix, Arizona, 85018. [et: (602)-955-4850. SELL swap and buy accient radio set and parts magazines. Laverty, 118 N. Wycomb, Landsdowne, Penna. DIJMMY Loads, 1 KW, all-band, 87.95: wired, \$12.95. Ham Kits, P.O., Box 175. Cranford, N.J. 07016. WANTED: Military, commercial, surplus, airborne, ground, transmitters, receivers, test-sets, especially Collins Airborne, We pay cash, and freight, Ritco Electronics, Box 156-Q567, Annandale, Va. Phone: 703-560-5480 collect.

We pay cash, and freight, Kitco Fiettonics, Box 150-2507, Annandale, Va. Phone: 703-560-5480 collect.

WANTED: Military and commercial laboratory test equipment. Electronicraft, Box 13, Binghamton, N.Y. 13902.

WANTED: 2 to 12 304TL tubes. Callanan. W9AU, 625 West Jackson Blvd. Chicago. III. 60606.

MANUALS for surplus electronics. List 15¢. S. Consalvo, 4905 Roanne Drive, Washington, D.C. 20021.

HAM'S Spanish-English manual \$3.00 Ppd., Gabriel, K4BZY, 1329 N.E. 4th Ave., Fort Lauderdale, Florida 33304. WANTED: For personal collection: Learning the Radiotele-graph Code, Edition 4; How to Become a Radio Amateur, Edition 9: The Radio Amateur's License Manual, Editions, 11, 12. WICUT, 18 Mohawk Dr., Unionville, Conn. 06085, TOROIDS, 88 mh uncased. 5/\$2.50, Postpaid, Humphrey, WA6FKN, Box 34, Dixon, Calif.

TUBES, test equipment, transmitters or receivers. Any and all types hought for cash or trade on new or used ham gear. Air Ground Electronics. 64 Grand Place, Kearny, New Jersey 07032. 1916 OSTS needed for personal collection. Price secondary. Ted Dames, W2KUW, 308 Hickory Street, Arlington, New

FOR Sale: SB-101 and SB-200. Wanted, kits to wire. Heath preferred, 12% of cost, some in stock. Professionally wired. Lan Richter, K3SUN, 131 Florence Drive, Harrisburg, Penna. 17112. Jersey.

WE buy all types of tubes for cash, especially Eimac, subject to our test. Maritime International Co., Box 516, Hempstead, N.Y. 11551.

CASH Paid for your unused Tubes and good Ham and Commercial equipment. Send list to Barry. W2LNI. Barry Flectronics, 512 Broadway, N.Y., N.Y. 10012, Tel: (212) 925-7000. WANTED: Tubes and all aircraft and ground radios. Units like 17L. 51X. 618T or S. R388, R390. GRC. Any 51 series Collins unit. Test equipment, everything. URM. ARM, GRM. etc. Best offer paid. 22 years of fair dealing. Ted Dames Co.. 308 Hickory St., Arlington. New Jersey 07032.

INTERESTING Sample copy free. Write: "The Ham Trader." Sycamore, Illinois 60178.

RTTY near for sale. List issued monthly, 88 or 44 Mhy to-roids, five for \$2.00 postpaid. Elliott Buchanan & Assoc., Inc. Buck, W6VPC, 1067 Mandana Blvd., Oakland, Calif. 94610. WANTED: Model #28 Teletype equipment, R-388, R-390A. Cash or trade for new amateur equipment. Alltronics-Howard Co., Box 19, Boston. Mass. 02101. 1000 PIV @ 115 amp. epoxy diodes includes disc bypass, caps and bridging resistors, 10 for \$3.75. Postpaid USA, With diode purchase, 125 Mf, at 350 volt electrolytic capacitors, 50¢ each, Postpaid USA, no limit, East Coast Electronics, 123 tt. Boniface Rd., Cheektowaga, N.Y. 14225.

BRAND New factory-sealed cartons, 4225.

BRAND New factory-sealed cartons, 4325.

BRAND New factory-sealed cartons, 6325.

WE'RE Trying to complete our collection for Callbooks at Headquarters. Anyone have extra copies of Government Callbooks 1922-1925 and Radio Amateur Callbooks 1928-1934? ARRL 225 Main St., Newington, Conn. 06111.

TUBES, test equipment, transmitters or receivers. Any and all types bought for eash or trade on new or used ham gear. Air fround Electronics, 64 Grand Place, Kearny, New Jersey

SELL, trade, or buy Call Books, handbooks, magazines, and old radio sets and parts, Erv Rasmussen, 164 Lowell, Redwood City, California 94062.

SAVE. On all makes of new and used equipment. Write or call Bob Grimes, 89 Aspen Road. Swampscott, Massachusetts, 617-598-2530 for the gear u want at the prices u want to pay.

ESTATE Liquidation. SSAE brings list quality equipment. Paradd Engineering. 284 Route 10. Dover, N.J. 07801.

3000 V @ 3mf brand new GE Pyrano oil capacitors, \$3.00 each. Can mail, 3-lbs, each shipping weight. FOB P. Wandelt, RD #1. Unadilla, New York 113849.

TELETYPE Gears, shifts, keytops, typebars, motors, forks, typeboxes, typewheels, punchlocks, nonoverliners, CR-LFs TRS, TDS, KSRs, ASRs, FSCs, toroids, fresh paper, testsets, SRT subchasses. Buy, tool Typetronics, Box 8873, Ft. Lauderdale, Fla. 33312.

WANTED: An opportunity to quote your ham needs. 30 years a ham gear dealer. Collins. Drake, Swan and all others. Also \$20.000.00 inventory used gear! Chuck, W8UCG-Electronic Distributors, 1960 Peck, Muskegon, Mich, 49441.

TEST Equipment wanted: Any equipment made by Hewlett-Packard, Tektronix. General Radio, Stoddart, Measurements, Boonton, Also Military types with URM-(), USM-(), TS-(), SG-() and similar nomenclatures. Waveguide and coaxial components also needed, Please send accurate description to Tucker Electronics Company, Box 1050, Garland, Texas. 75040.

SELL-URR389, 390, 390A, 51J4, 75A4, 7583A, NC101X (a classic), HRO-7, HRO-50T1, others, and other gear. List for SASE; W2ADD, 129 Midland Ave., Glen Ridge, New Jersey 07028.

WANTED: Early wireless receivers and transmitters prior to 1926 of private collection. Jack Swanson, W5PM, RFD 1. Box 399, Covington, Louisiana 70433.

WANTED: Instruction manuals for Morrow MBR-6 receiver, and MB-560A transmitter. R. O. Cobb. K5CGI; USCG Lorsta, NPO 557; Patrick AFB, Fla. 32925.

SEILL: Borg-Warner 8-track portable crt. player, 2 weeks old, inc. 2 cartridges, (trade?) \$32.00; Lafayette HA150, 1 watt, 2 channel, portable c.b. xcvr, perfect condx. inc. leather carrying case, \$35.00. Johnson KW Matchbox 250-30-3 with meter, directional coupler, manual: excint condx. \$100 or swap, Want: HT32, HT32A, 2B-2BO, Must be reasonable, Joe Rotunno, WA2CKM. 1816 Park View Ave., Bronx. N.Y. 104461.

SELL/Trade: Amplifiers, xmtrs. power supplies, antennas, transmatch, etc. Free list. Need scope. HW-16x Novice and test gear, W3PQK, 615 Market St., South Williamsport, Pa. 17707.

IMMEDIATE Sale: Complete station, ready for air! Swan 500 Transceiver. P/S VOX, D-104 make: I year old, perfect condition. Cost \$675. Asking \$500. WA-4EPH, 314 Jamestown. Williamsburg. Virginia 23185. Tel: (229-3561),

SB-200 Linear, perfect condx, \$200. Terry R. Appleton, W4-GSM, P.O. Box 1383, Newport News, Va. 23601.

COLLINS KWM-2 with Collins AC supply; RME VHF 126 Converter 55 MC to 240 MC; TS-175/u frequency Meter 85 MC to 100 MC; Gonset GSB 101 Linear Amplifier. All fine condition, Make offer. W5OSG 914 W. Mistleetoe Ave., San Antonio, Texas 78201.

SFLL Fast: Lafayette HE-45 (a) 6-meter transceiver and good condx, \$50,00. Same day answer on all inquiries, Write R. Alan Hill, 129 No. Arlington Ave., East Orange, New Jersey, 07017,

SB-34 Transceiver with microphone, SWR Bridge, and Mobile mount. Mint condition, \$225 or best offer, No shipments, Cash only, W6DTF, 327-3626 Palo Alto, Calif. 94303.

WRL's used gear has trial-guarantee-terms! Gonset G28—
\$99.95: Heath \$R300—\$229.95: HW22—\$89.95: HW10—
\$129.95: Hallicrafters \$R34AC—\$149.95: \$X146—\$18.95:
Globe VFF62—\$79.95: \$wan 400/420—\$29.95: 400/406—
\$239.95: Galaxy 300—\$139.95: V\$299.95: Vmk2—\$279.95;
Hundreds more—Free "blue book" list. WRL. Box 919.
Council Bluffs, Iowa 51501.

HAM, over 18, to instruct at a children's camp in the Pocono Mountains in Penna. Own equipment required. Please explain type equipment and further qualifications to Pocono Highland Camps, 6528 Castor Avenue, Philadelphia, Penna. 19149.

COLLINS 75A-3. CW & SSB filters, \$195. Johnson Valiant Factory wired, \$100. B&W T-R switch, Knight SWR Bridge, direct-read 24 hour clock, Globe pi-net coupler, \$15 each, M. Montgomery, 2717 Clifton Avenue, Cincinnati, Ohio 45220.

LINEAR amplifier components all new, 4-250A 2 4-400A \$12.00 ea 30A Filament choke, 15A Filament choke, Filament transformer, each \$5,00. RC 342 Receiver, built in supply, perfect \$45.00 W1ICJ, 24 Flower Hill Rd., New Milford, Conn. 0676 (203) 354-2169 evenings.

VALIANT \$140.00 mint. BC-312 \$50.00. WASUNP, 1204 Village Dr., South Charleston, WV 25309. SELL Or swap OST in binders, 1932 thru 1952 complete. Dick Shreve, RD 2, Waterford, Penna. 16441. FOR Sale: Cash and carry! NC-303, in xcint condx: \$165.00; SBE-33 and SB2DCP power inverter, \$175.00. Gary Schmidt, WA2AVY, 238 East 58th St., New York, N.Y. 10022. Plaza 9-3591. GALAXY V MK3: A/C supply; matching speaker/cabinet; Remove VFO, Package Deal \$535.00. K25NW, Norman Walker, Box 5061, Cristobal, Canal Zone. 1969 National Zip Code Directory \$2. (postpaid USA) (Does not contain large cities complete lists, nor street indexing). Zip Sales, Box 8151, Rochester, New York 14617. SALE: SR-150, AC/DC supplies, mobile bracket, 15-meter Hustler, \$420; Hy-Gain 6-meter beam, \$25.00; Heath signal generator, \$8.00, others. SASE for list. Tim Siler, WB4EMF, 754 Pasley Ave., Atlanta. Ga. 30316. SLIGHTLY Damaged Yaesu FTDX-100, \$85.00 takes, WA3-IOJ/6 777 Walnut Ave., Long Beach, Calif. 90813. CASH paid for direct QRA-QTHs of active "rare DX" SWLs. No bureaus pse. Send cards or list. All postage reimbursed. Joe P. Morris, WPESAA, P. O. Box 616, Lakewood, Ohio 44107. SELL: Drake 2-B with 2AC, \$190.00; Ranger II, \$145.00. William Adkins, 719 27th St., N.W., Rochester, Minnesota FUR Sale: KWM-2, Waters rejection tuning, 516F-2, \$750; 312 B-5, cables, \$275; 2K-3, spare 3-500-Z, 1600, \$W-500-C, VOX. \$390; Ranger 1, LPF, \$75; 75A.4, #3126, 2.1 kcs. 7360/6U8A mixers, #350. Jim Craig, 1r. 29 Sherburne Ave., Portsmouth, N.H. 93801. Tel: 603-436-5962. MANUFACTURER of custom made parts and equipment. Panels, chassis, antennas, and wiring to your specifications. Braun Engineering Corporation, 66 Dyke Lane. Stamford. Conn. 06902 (203) 348-5117. FOR Sale: HT44 and SX-117, both 450 dollars. Will separate, DX-60, 50 dollars. TR-3 output tubes B. New. Best offer. M. Theodorou, 16 Fane Ct., Brooklyn, N.Y. 11229, Tel: 212-TW1-3714. SALE: Good, reliable equipment, Hallicrafters SX-96 receiver, \$99.00. Johnson Viking II F.W., \$82.00. Heath transceiver HW-32, \$85.00. B&W-51SB sideband adapter—\$95.00. All with manuals. F.O.B. Carlisle, Pa. Hoke Franciscus, W3ELV, c/o Kronenbergs, Carlisle, Pa. 17013. FOR Sale: Heath Apache transmitter and SB-10 SSB adaptor, like new condx: \$175.00. Peter Donneau, W1YIX, 11 Blanche Aye., Cumberland, R.I. 02864. WANTED: UV-199 tube sockets—state price. Joe Horvath, 522 Third St., San Rafael, Cal. 94901. Ave., Cumperiand, R.I. U2804.

HOUSECLEANING! LHE RF gen., \$125.00; 6-mtr. HE-3-xcvr w/mike and xtal, \$35.00; S-38 rcvr \$20.00; Precise VIVM, \$15.00; Heath sig. gen., \$12.50; HB 7 w. 6-mtr rie w/pwr, mike and xtal, \$15.00; Dumont 3\* scope, \$20.00; regulated metered pwr supply, 1-15 v., 0-250 ma., \$12.00 f-mtr 2 w. portable 5 x. 7 x 2 v. with mike and xtal and Superhet rec. \$25.00; 10-mtr. xmtr. \$20.00. Pix SASE, Wann metal lathe, mill, drill-press, etc. for home use. WB2ZAR H. Denney, 9-15 127th St., College Point, N.Y. 11356. NEW Swan 260—We have it! Trade? Sure! We have supplies for the builder, too! Electronics, Inc., Salina, Kansas 67401. COLLINS 75S-3 and 32S-3 with A.C. supply. Bill, WA4JAY: 6251 S.W. 44th St., Miami, Florida 33155. SELL: Swan 240 late model. Excellent condition—manual. \$160.00. Monitoradio MCA 100H \$35.00. K9PYY, 5271 N. Shoreland Ave., Milwaukee, Wis, 53217. SELL: All excellent Yaesu-Musen FL2000DX Linear Four Spare Finals \$190. Drake T4X \$300. R4A \$300. AC-3 \$70. MN-4 \$65, Johnson KW Matchbox with SWR \$115. Want late KWM2A with DC and AC supply. Swan 500C Drake TR. WB6RQK, Box 433. Sausalito, California 94965. SELL: HT-37 Hallicrafters in excint condx: \$200. Fero Thiede, W2EC, 8 Nathan Hale Drive, Schauket, L1., N.Y. WANTED: 75A-4 with 0.5 or 0.8 or 1.5 KHz plus 2.1 Km filters. Ser. No. above 4000. Vernier knob, mint condx. State best price. WA2FNY, tel: (516 a.c.)-938-7096.

SELL: Hallicrafters 2000 PEP HT-33A linear, modified per factory specs, to HT-33B, in excellent operating condx \$250.00. G. S. Bean, W8KBJ, 613 Asbury Road, Cincinnati SWAN 350, with AC and 14X DC power supplies, Selectable sidebands. Mint, late model. \$365 no hagaling. 1/1t John Sielke, 310 South MacArthur. Panama City, Fla. 32401. Phone 785-5119. Phone 785-5119.

FOR Sale: Nearly complete set QSTs, 1940 through 1965. Fair condition. No reasonable offer refused, You pay shipping, Wanted: Used Gonset GSB-201 linear. Lyman H. Howe, WZTJH. R.D. #1. Big Flats. N.Y. 14814.

SWAN Mk I 2000PEP Linear. Excellent condition. (Less than 30 Hours) \$350. Will ship REA Collect. WIKDD, 272 Edgewood Dr., Torrington. Conn. 06790.

QST's: 700 issues 40 full years 1930-1960. 40¢ ea. ppd USA. First come, first served. Inquiries S.A.S.E. Providence Radio Association. Box 2903, Providence, R.I. 02908.

WANTED: SSB Transceiver. AC or DC supply, mobile antenna. Cash deal. State condition and price. All offers answered. Robt. Burns, 128 S. Lincoln Ave., Mundelein. Ill. 60060. Ohio 45230. SELL: Drake 2-B, 2-BQ, 2-AC, manual; excellent, \$220.00 Central 20-A, BC-458 VFO, manual, \$100; DX-60, Johnsor VFO, coax relay, manual, \$85.00. I pay shipping to 48 states, 0c.o.d. WA5FTP, manual, \$85.00. No c.o.d. WA5FTP, T. L. Bratton, 2521 Southgate, Houston, Texas 77025. WHF—Johnson 6N2, factory wired, in mint condx, \$80. Aerotron FM xmtr/tcvr, 6/12-115 volt transistor supply, converted to 146.94 Mhz. with crystals and oven, \$85.00. Will ship post, paid on receipt of your money-order, W5QMU, 2522 Olt Fickory Trail, San Antonio, Texas 78230. FOR Sale: T-150 \$85.00, Superpro commercial version, \$60, antique Bretting 1, \$70; antique iewel meters, \$10 each 4-250, \$20. QSIs 25¢ each. Estate W7DDE, Union, Washington, K. Olson, Star Rte 1, Box 398, Belfair, Washington 98528. SELL: Homebrew linear (pair 4X250B's) with power supply, also spare 5X150's—\$95.00. Paul Bowman, WA4QBM, 210 B Dehart St. Blacksburg, Va. 24060. 98528.

WANTED: Power supply for ART-13 transmitter, Must have information for conversion. Robert Kennedy, K9DXB, RF #1, Merom, Indiana 47861.

NCX-3, NCX-A, extras, \$200: Hy-Gain 203BA, 20 mtr bear in factory scaled box, \$35,00: Ham-M \$50,00: \$1 ft. crank-ut tower RBS-50 vital accessories, \$170,00. WA2VLF/2, Dave 86 Glenwood Ave., Staten Island, N.Y. 10301.

INTERCEPTOR "B" with all-band converter, perfect, \$325,00 on air. Will deliver NYC-NJ area, Want HT-32B, mint WB2TUG, Box 3, Allamuchy, New Jersey 08720.

ONLY \$20 to wire \$B-200 1200 w. linear, Postpaid for \$240.00 cash. No trades! Harold Greene, W1KO, 377 Oldham, Pem broke, Mass. 02359.

SWAP Homebrew 20-watt xmtr for SWR meter and, or Q WANTED: National AGS receiver. Need not be working. Price, secondary. Philip McCoy, W3SAK, 4212 Franklin Street, Kensington, Md. 20795.
FELLOW Galaxy Owners—Easily modify your III, V, or Mark II to higher power of the New Mk, III, Update your equipment, SASE for details. KP6AO/W5, 4305 Windsor, Garland, Texas 75040. Garland, Texas 75040.

Garland, Texas 75040.

NOVICE: DX100 for HW-16, mint. FOB. Write Bob. WB4-BY1, 310 Noel Rd., Orange Pk, Fla. 32073.

BECKMAN Electronic frequency counters. 6023: transistorized, operated to 2 MHZ \$195. Higher frequency units available. Parts. Sundtek, 131 Allen Ave., Springfield, Ore. 97477.

FOR Sale: Collins KWS-1. Serial 1144. Excellent condition. Solid State power supplys. Spinner knob. Relay. FOB first certified check \$425.00. E. L. Brady. W4RPC. 6415 Friendly Road. Greensboro. N.C. 27410.

SALE or Trade: RCA TM21 color monitor. 2 RCA TK 10 cameras. video DA's. Etc. Want Arzax or AR3A speakers. tape deck, Latayette HB 625 Transciever. Etc. Harold Harrington. 908 W. Beaver Ave.. State College. Pa. 16801.

COLLEGE: Must sell: EV-600E mobile microphone, \$15.00: Vibroplex "Champion" Bug \$12.50: Lafayette Model HE-30 rcvr, \$25.00; Waters auto-match mobile antenna w/80 and 20 M. coils. plus body-mount, \$37.50. You pay postage. WB2-NZA. Herbert Novitsky, 41 Grant Ave., Glens Falls, N.Y. 12801. Homebrew 20-watt xmtr for SWR meter and, or Q er. WN7KTD, 1916 No. Hudson, Tacoma, Washington AN/SRR-13A Navy 2-32Mc revr. All plug-in module con struction, output for 'scope monitor, built-in 200 Kc cal., 30 tubes, complete tech. manual. Working FB es in vy gut shape, \$300.00. 1 Kw linear, HB-4 811A's, G.G. rack-mount ing. Very neat. Has all p.s. except xfrmr. \$60.00 or wil swap for 6 Mtr. amp. Gary Confrey, Rt. 80, Killingworth Conn. 06417, Tel: 669-8744. SELL: Ameco TX-62 new spare final, \$100.00; Gonset Vofor 6-2 1½ meters, \$50.00; HQ-110C, \$100.00. All with manuals. Mechanically and electrically perfect. WB2FGR 516-223-0101, 786 Grand Terrace Ave., Baldwin, L.I., N.Y OSTS 1964, 1965, 1966, 1967, plus January and February 1968: \$20 or \$5.00 per year. Knight T-150A, \$50.00. WA3-BGC, 247 Coldbrook Rd., Timonium, Maryland 21093. SELL: Complete station, Galaxy V and all station accessories Plus Mosley MP-33 with AR-22R and SB-200, In fine condx Sell all or separately. Steve Young, 11 Scott Terrace, Kirks ville, Missouri 63501. BGC. 247 Coldbrook Rd., Timonium, Maryland 21093.

SELL 75A4, 3.1, 1.5 Ke filters, \$395: HT-44 and a.c. supply: \$225.00. Both are in mint condx. H. Taubin, W2GCW, 192-15A 69th Ave., Flushins, L.I., New York 11365.

FOR Sale: Marauder HX-10, made by Heath employee (perfect craftsmanship) \$225.00. Sixer HW-29A plus two crystals, \$35.00. WA90NZ. Larry Dunville, 18205 Denslow, South Bend, Indiana 46614. VIII.e. MISSOURI 6:501.

PRAKE T4X transmitter, R4A receiver, MS4 speaker and power supply. D-104 mike, 20 meter cubical quad antenna All with manuals and instructions. Complete station in perfect condition: \$595.00. Bob Morris, WB2FX1, 700 Heritage Road Riverton. New Jersey 08077, Phone: 609-829-0279.

WANTED: AN/URM-25F signal generator. Must be complete, with cables, dummy load, diode loads, manual, etc. No junk! WA6IVN. Dr. N. C. Brust, 3875 Newland St. Wheatridge, Colorado 80033. NOVICES! Heath DX-60A xmtr and HG-10 VFO. Used only one year. Gud condx. Manuals. Was \$115.00 unassembled. Best offer over \$90 takes them both! WBJUOP, 903A Carman. Columbia University, New York 10027. FOR Sale: Galaxy V, a.c. power supply, speaker, Just bacl from factory reconditioning work, \$240,00. Firm! Gre. Wilson, S.P.O. Box 815. Sewanee, Tenn. 37375.

DRAKE R4A w/MS-4. \$325; T4X w/AC-3 \$375; Swan MKI \$375; All in brand new condition. Also EV 6646G w/stant \$40; Astatic 10D w/G-Stand \$25. K2MRB, 491 Mayhew Cl So, Orange, N.J. 07079. FOR Sale: Closs Thor-6, 6-meter transceiver, in excint condx, with Waters low pass filter, \$135.00. Sidney Purvis, 1934 Roxie Ave., Fayetteville, N.C. 29304. FOR Sale: 75A4, modified, exclnt condx, 3 filters, speaker: \$400.00. Walter Reynolds, WIAIG, 40 Fern Avenue, Box 443. Buzzards Bay, Mass. 02532.

138

HALLICRAFTERS SX-140K, 75 thru 6 meters, in excint condx, with manual: \$65,00, f.o.b. WA80EY, Joe Meixner. 2401 Morning Star Ct., Kettering, Ohio 45420.

NCX-3, \$159,00; Topaz 300XL, \$19,00; Shure 440 SL mic \$9,00; transmission tunnel portable mount, \$5.00. R. G. Paige. 3235 Dogwood Drive. Salem. Oregon 97302.

HEATH Apache and SB-10, \$100; Heath Mohawk receiver, \$100. Manuals, excint condx. Gaudet, K2ZKU. 161 Evans St. New Hyde Park, N.Y. 11040, Tel: (516)-FL4-3122.

SALESMEN's Samples, perfect: MCX5 MK II w/a.c. power and spkr, \$425.00; Galaxy V MK II w/VOX and cal., \$350.00; Deluxe console, clock, SWR meter, spkr, \$70.00; 2000 linear w/power supply, \$360.00; AC-400 power supply, \$55.00; d.c. power supply, \$70.00. All inautries answered and terms arranged f.o.b. Gwynn, Va. 23066. K4AET.

HW-22A, xtal calibrator, mike, mobile speaker, built by commercial tone op, \$100; National NCX-3 d.c. power supply, \$50.00; new 813, \$10.00; 4-125, \$3.00; 836 and socket, \$2.250.00; new 813, \$10.00; 4-125, \$3.00; 836 and socket, \$2.260 plus lots of metal, loctal tubes and many parts. SASE for list, 40M Hustler K.W. mibile ant. and bumper mount, \$25.00, Bob Brehm. WB6QFA, 2340 Piedmont, Berkeley, Calif. 94720.

TH3JR Triband beam with balun, excellent condition, \$30.00. Can not ship, sry. C. V. Kimball, WA8UNS, 810 W. Jefferson, Ann Arbor, Michigan 48103.

POLICE-Fire radio dispatcher directories! Exclusive official directories: callsigns, frequencies of local, county, state agencies, National, For all VHF fans, CD, AREC, RACES, MARS, VFD's, Catalog for stamp, Communications, Box 56-T, Commack, N.Y. 11725.

VIKING Valiant and NC-125 receiver, in exclut condx, \$225,00 for both, Warner Hinze, K1BHB, 54 West Main, New Britain, Conn. 06051, Tel: (203)-223-3022, Pick-up deal only!

COLLEGE Forces sale: Valiant II, \$175.00: NC-190 with installed Johnson crystal calibrator, \$135.00; matching speaker, \$10.00: Johnson T-R switch, \$15.00: all in exclnt condx. Sam Brown, WA41UM, 2156 Allendale Drive, Clarksville, Tenn.

HAMMARLUND HO-180 with matching speaker, Immaculate inside and outside. Will ship, Make an ofter, G. Hedworth, WA@GYX, 4114 NE 4. Terr., Kansas City, Missouri 64117.

SWAN 240 Triband transceiver with speaker/a.c. supply. In exclnt condx and appearance and performance: \$210.00. Postpaid continental USA. Certified only, please. John Belvel, WB6MNS, 440 N. Mentor (#11), Pasadena, Calif. 91106.

SWAN 350 with 117XC supply, VOX, calibrator and spare finals, \$350.00; Heath capacitor tester, \$10.00; 1-222-A signal generator/frequency meter, \$45.00; 8 to 15 Me, 135 to 210 Mc, Shure 578S dynamic mike, \$25.00. Heath XC2 and XC6 h.f., converters, \$15.00 for the pair, WA2LIM, tel: 212-428-6133.

80-10 Novice receiver, \$75.00; 25 watt transmitter, \$25.00. Both in gud condx, After 5 PM: Tel: 516-HU8-2649 Jay Friedman, WA2EXE, 484 First St., Elmont, N.Y. 11003.

Priedman. WAZEAE, 484 FIRST St., Elmont, N.Y. 11003. WRITE, Phone or visit us for the best deal on new or reconditioned Collins, Drake, Swan, Galaxy, Hallicrafters, Hammarlund, Hy-Gain, Mosley, Waters, SBE, Henry Linear, BTI Linear, towers, rotators, other equipment. We meet any advertised cash price on most equipment. We try to kive you the best service, best price, best terms, best trade-in, Write for price-lists. Your inquiries invited, Henry Radio, Butler, Missouri 64730.

MINT Clesy Zeus and Interceptor, recently factory-aligned, spare final, \$550. Firm, KIYYC, Tonetta Circle, Norwalk, Conn. 06854.

LONG Run of ONTs: 1919-1965 for sale. Excellent history of electronics and ham radio, A few missing issues. Send for list Best offer over \$150 takes. F.o.b. WIPNH, Lord. 5 Chicatabut Drive. Walpole, Mass. 02081.

SELL: Wescom noise-blanker. 28 MHz, i.f., brand new, \$25.00; Parks 50-1 six meter converter, 28 MHz, i.f. excellent, \$25.00. J-Beam 432 MHz, collinears, brand new with matching harness, \$30 for the pair; 32 elements. WB4HIP, 850 N.E. 141 St., N. Miami, Fla. 33161.

FREQUENCY Meter, Dumont Fairco Mark III, field accuracy of .0002%, 5-500 MHz, \$195.00 K. Birman, P.O. Box 68, Bedford, Mich. 49020, Tel: (6165-72]-3155.

WANTED: Manual for Heathkit Apache Model TX-1, Will pay \$4.00. Desperate! Bob Caldwell, 2925 Marquette St., San Diego, California 92106.

NCX-3 Mark II, NCX-AC supply, truly mint condx, no modifications! Original cartons, \$185 plus shipping cost, WB6KFI, 30646 Rigger Road, Agoura, Calif, 91301.

COMPACT Ameco TX-86 transmitter with mobile and fixed station power supplies. Very, very little use, appears brand new, \$145.00 complete, Jay Leibach, c/o Radio Station WLEC, 3917 Galloway Road, Sandusky, Ohio 44870.

MUST Sell: college expenses! Webcor tape recorder, \$60.00; Utica 6M xmt/rev w/VFO, \$130.00; DeVry O'scope \$20.00, Hahlicraiters SX-99 rec., \$60.00. WA8WHG/Ø, 602 L Univ. Village. Columbia. Missouri 65201.

FOR Sale: HW-12A, 75 mtr SSB transceiver, in exclnt condx: \$95.00: Lafayette HA-460, six meter transceiver, gud condx, \$75.00. WASIGQ, 1-(616 a.c.)-781-2715. R #4, Marshall, Michigan 49068.

WICHIGAN 43006. VIKING I w/829B final, in A-1 condx, w/VFO R45-ARR7 aircraft revr, 550 kc., 43 Mc exclnt condx, \$150.00. Rob )beMiranda, 10214 Orange Grove, Whittier, Calif. 90601. Tel: 699-2869.

SWAN 240, \$175.00; Hy-Gain, used 203BA, \$35.00. BC-640-A 6 meter trade. K6AWO, Tel: 213-675-8608. Dews, 5024 West 130th, Hawthorne, Calif. 90250.

HALLICRAFTERS HA-1 to keyer, Vibroplex chrome, Vibro-Keyer, in exclnt condx: \$55.00. Robert Nelson, 110 Morning Valley, San Antonio, Texas 78227,

PAIR BC-1335 transceivers (Dec. '57 CQ). Sell or trade. W8MDN, 814 Oberlin Dr., Heath, Ohio 43055.

WSMIDN, 814 Oberlin Dr., Heath, Unio 43053.

HEALTH reasons: Must sell Florida home built by mc with hamshack in mind. Three bedrooms central heat and airconditioning, including basement playroom, hamshack with workshop overlooking lovely lake; hardwood floors, three baths. Hamshack can be used as extra bedroom, Prefer to sell to retiring ham. Fifteen miles guif thirty miles Silver Springs. Bargain! A. T. Tidwell, W4ASM (the originall) Route A-2, Box 165, Dunnellon, Florida 32630.

COLLINS DX-60 and HG-10-VFO \$75.00. WØRTK, Bel-field, North Dakota 58622. Tel: 575-4404.

SEILI: HW-12, homebrew a.c. power supply and G-76 d.c. power supply, Hustler antenna; Universal bumper mount, microphone, mobile underdash mount. crystal for upper sideand. Power cables included. Surplus speaker, manual. Willsked. \$200. W4GKO, 1508 26th St., Haleyville, Alabama 35565.

SELL: DX-100, \$50.00; Seneca, \$150; AF68A, \$80; PMR8, \$80; M1070, \$20; all these with cables and instruction books fo.b. Lexington, Mass. Dan MacDonald, WIPEX, 5 Fairland St., Lexington, Mass. 02173,

SELL: General Electric 6-meter FM mobile gcar, freq. 52.525 Mc, recvr Model 4ER6A9, Transmitter Model ET5A3, includes control unit, handset, cables and speaker, \$125.00 Harris Zuelke, WA9KEJ, 120 Blecke Ave., Apt. 5, Addison, Ulipais Addison. Illinois 60101

NEW HRO-500 including matching speaker, used only one hour; list price \$1725. Sacrifice \$1300. 75A4 with three filters good condition. \$395. HQ-100A with clock, general coverage receiver, slightly used, \$100. W2ADB, 27 Grayson Place, Teaneck, N.J. 07666. Tel: (201)-837-2004.

SWAN 140 and Hallicrafters PS-150 d.c. supply. Will include mount and mast with package deal. Perfect condx. Make offer. WA9WCP. 1525 W. 107th St., Chicago, Illinois 60643. Tel: (312)-239-4708.

SBE-34, \$250.00. First check takes it! Will ship. J Mrozinski, WB2EXI, 155 Eckford St., Brooklyn, N.Y. 11222 1)RAKE 2-B, \$125.00; Johnson Viking Valiant, \$125.00, Both: \$225.00; Knight T-60, Heath HG-10, both \$45.00. Will deliver within 200 miles radius. K3SKV, 217 Somerset Ave., Cambridge, Md. 21613.

COLLINS KWS-1. Serial No. 742. also Collins 75A4A, Serial No. 3983, with .5—3.1, 6 kc. filters. Other extrast Equipment is modern and up-to-date, and immaculate. Today's greatest DX machine. Sorry, no original boxes. \$950.00 for the lot. E. S. Granter, WZNZZ, Box 186. Brightwaters, N.Y. 11718 or phone evenings: 516-665-4452.

or phone evenings: 516-665-4452.

ESTATE of W4MB, John Cain, Jr. Equipment listed below has less 20 hours operating time due to long illness and death of my father. All equipment new condition, purchased in summer of 1967. All equipment F.o.b. Nashville. Collins KWM-2, ser. #15710, \$800: Collins 516F-2, power supply ser. #20551; \$100.00; Collins 312B-5 control console, ser. #11560, \$250; HRO-500 ser. #88-4328, \$1.150; BTI LK-2000 and BTI DI-2000 linear amp. with dummy load, \$550; Millen Transmatch 92200. \$65; Comdel CSP11, \$75.; Davoo DR-30 rev and DR-30S p.s. \$250; Intl. Xtal SBA-50 sideband mixer amplfr and SBX-9 Sideband 9Mc exetr, \$175.; VHF converter E. T. Clegg Assoc. \$50; Tri-Ex tower, mod. HZR-471, \$1,750, John E. Cain III, 711 Stahiman Bidg. Nashville, Tenn. 37201. Tel (day) 615-255-0424; (night) 615-352-7805.

TRADE Ameco PT transcvr pre-amp for HW-30, or sell PT, \$35,00. Will buy HW-30 for cash. Sell HX-10 Marauder, \$125 or trade for HW-12 or HW-32 and p.s. or other small transcvr. William Hall. Widerner, Arkansas 72394.

MERCURY Relays for HA-1 type keyers. \$5.00 pp. K3MNJ. FOR Sale: Heath Electronic Keyer HD-10, new, \$35.00; Marc Tartell, WN2GFD, 690 Hawthorne St., W. Hempstead, I.I., N.Y. 11552.

MISCELLANEOUS ham sear and components and photo equipment. Send SASE for list. R. L. Baldwin, 26 Ridge Road, Simsbury. Conn. 06070.

WANT to buy unmodified, original HRO-5TA-1 with original bandspread coil set. North Texas area preferred because would like to see before purchase. W5BLU, 1721 N. Tierney Rd., Fort Worth. Texas 76112.

HO-110, double conversion ham-band receiver, with manual: \$99.00. Richard Metz, 7800 Pine Ridge Road, Louisville, Kentucky 40222.

Kentucky 40222.

MOVING Sale! Collins 30L-1, \$350: Drake R4B, \$330: Drake M54 spkr, \$12; ten Drake ken, coverage xtals for R4B revr from 160 meters to citizen band, \$20; for lot, communicator IV-2 meters, \$175.00: Communicator IV-6 meters, \$15.50: Communicator IV-6 meters, \$15.50: Communicator IV-6 meters, \$155.00: Giarrard latest auto record changer, \$L-95 with stanton 500 stereo cartridge, \$75; Heath deluxe VTVM, IMW13 with 336 w/high voltage probe, \$30: Bolex 8 M movie projector with color film and radiant screen (trade?), value \$55. Fd O'Brien, W21W, 86-10 34 Ave., Jackson Heights, L.I., N.Y. 11372.

DRAKE AC-4 power supply in factory carton, unopened: \$80, postpaid, W4TKX, 2806 W. Cornwallis Dr., Greensboro, N.C, 27408. Tel: 292-1350.

TRADE For ham gear or good tape recorder: 150 new TV/Radio tubes. Will list. W2WLJ, 17 Coleman, Berlin, N.J.

FOR Sale: 75A4, Ser #2748, three filters. S-31-6 kc. Vy vy mint! First \$360 takes. No trades! F.o.b. Tuscola, Ill. Ted Anderson, W9UHD, c/o Anderson's Department Store, 101 E. Sale, Tuscola, Ill. 61953.

WANTED: 2 traps for driven elements of Hornet TB500. Sell B&W linear L1000-A with spare tubes 813s and 816s. \$200: Globe King 400 with Heath VF-1, coils and links for all bands. \$100: Collins 75A4 with two filters. \$350; B&W and Johnson TVI filters, \$8 each. All are in exclnt condx. Price, less packing and shipping. Paul Renwick, 325 Ottawa Dr., Oscoda, Michigan 48750. Dr., Oscoda, Michigan 48750.

GONSET Communicator III 2-mtr. transceiver and AR-22 rotator, with cable. Both in gud condx. Sell together or separately. Ray Nahl, WAZZPD, 90 Bryant Avc., White Plains. N.Y. 10605. Tel: 914-948-5355.

RARE OST for sale! September 1917. Fair condition. Make offer. L. Hardy, Shirley Avc., Franklin Lakes, N.J. 07417.

EICO 753K solid-state VFO 751 p/s, recent factory overhauj; works gud! \$160.00. I need c.w. break-in. William Shaw, 508 Alexander Avc., Cape May Point, New Jersey 08212. Tel: 6099-884-7187. VALIANT, Relay: \$130.00. NC-303, calibrator, \$185.00, or make offer. John, WA2GMP, 1212 91 St., North Bergen, N.J. 07047. [el: (201)-869-0517. SWAN 250. (17XC, power supply, mint condx. Used little, \$290.00. Jay Wilson. 1733 Foster Road, Las Cruces, New Mexico 88001. MCKICO 88001.

FINE Stainless, Brass, threaded, washer Hardware, Antenna accessories. Fine highly corrosion resistant stainless steel, brass, bronze monel and some nylon threaded and washer hardware fasteners. Fine antenna accessories, too, including 2° O.D. Many different ceramic insulators, some outer to inner telescoped clement stainless round clamps, suy cable clamps and thimbles, suy tension adjusters, etc. List for stamp. Ham Hardware Headquarters, "Walt" Streesser, W8-BLR. 29716 Briarbank. Southfield, Mich. 48075.

SELLING 75A4 Serial #4310; HT32A mike, SWR bridge; Mantoloking, N.J. 08738. K2ALF. CAMP Counselors: Boy's camp in the Berkshires, Massachusetts has openings for ham radio, electronics programs. Write Camp Mah-Kee-Nac, 137 Thacher Lane, South Orange, N.J. 07079. SELL: FR-38D/U counter 10 CPS, to 100 MHz, \$850; H-P Model 100D 100 KHz frequency standard \$110.00. Robert Ireland, Pleasant Valley, N.Y. 12569. SELL: OSTs July 1952 thru Dec. 1966 complete except Oct. 1959 and December 1961. Best offer Tubes 807. 809, 812, 813, and 829. Send SASE for list. McHenry, W7PEP. 6223 N. 20th Lane, Phoenix, Ariz. 85015. SELL: Drake TR.3. AC3 supply and speaker, like new condx, \$395.00. Fred Jackson, W4CEH, 1717 Meredith Lane, Belleair, Clearwater, Florida 33516.

SELL: 246 issues of OST: 1936-1963 run, and 1961 COs, 1948-1963. Best offer plus shipping, SASE For list. Henry Taylor, Star Route, Olga, Washington 98279.

SELL: Utica 650 6 meters, w/VFO, mobile mic, whip antenna, \$65.00. Fred Redburn, 1783 North 12th, Abilene, Texas 79603. \$65.00. Fred Redburn, 1783 North 12th. Abilenc. Texas 79603. WANTED: Johnson Matchstick antenna tuning network and control box. Edward Ramos, W3HOH, 603 4th St., S.W., Washinston, D.C. 20024.

KNIGHT Kit TR-108 2-meter transceiver with mobile mount and manuals, Factory aligned and checked. Will ship. Need cash. Roger Sprague, WB2ZLX, RD #1, Falconer, N.Y. 14733.

COLLINS 51S-1 all-band receiver s/n 331, New, \$1828; will sell for \$1250.00 cash. E. H. Maris, Jr., W3PDK, 729 Outer Dr., State College, Penna. 16801.

LATE Collins S/Line 32S3, 516F2, ac power, \$600.00; 75S3B, 500 cyc, filter, speaker, \$550.00; \$1125 for this package, BT Linear, \$575; \$1675 for all. No scratches, perfect, K8IKB, tel: 419-423-5890. WANT Acronca Chief or similar aircraft. Will trade or SWANT ACT WILLIAM VALIANT AND CE-10B w/CE-458 VFO. Jack Ashley, KSKHZ, Tonica Illinois. Jack Ashley, K9KHZ, Tonica, Illinois,
HEATH SB-310 receiver, SB-600 speaker, Excelnt condx,
well wired. Factory-checked, modified for 15 meters instead
of CB, Deliver within 150 miles, \$250. Ritter; 348 Broad,
Mt. Holly, N.J. 08060. Tel: 699-267-6954.

NYC Area, Hallicrafters SX-71 double conversion receiver,
bandspread, speaker, Johnson (hallenger xmtr, 80-6 meters,
120W c.w., a.m. w/relay, Both \$125.00. In exclint condx.
WAZGEW, tel: (212)-763-3537. JOHNSON 6 & 2, Eico 730 Mod. HP-20; John 6 & 2 VFO, \$150: Zeus and Interceptor-B, \$700. William Gentes, WB2FVU, 9 Columbia Avenue. Atlantic Highlands, New Jersey 07716. Tel: (201)-291-2055. HW-12A factory wired demo., mint condx, used under 20 hours, plus HP-23 a.c. supply, mike, speaker, \$135.00 DX-60 in gud condx, \$30.00. Transtenna T-R switch and preamp. \$25.00. Jon McAdams, K3MAH, 333 Trimble Rd., Joppa, Md. 21085. Joppa, Md. 21035,

HO-170AC, absolutely mint condx. HT-37, exclnt. 250-watt Matchbox, needs work. Over \$100 worth accessories, completes station, \$395,00 firm. No shipping, sry. Carl Stecker, 1531 Deer Path, Mountainside, New Jersey 07092. SASE, please! Tel: 201-233-6984, weeknites after 9:30.

HAM Radio Counselor, male, for co-ed camp in the Berkshires, Mass. Must be able to instruct campers in fundamentals of ham radio, Fully equipped ham radio station. Write to Robert Kinoy, Camp Taconic, 451 West End Avc., N.Y. N.Y. 10024.

DX AWARDS Los: This 150-page book just published giving number and type of contacts needed for over 100 major awards for hams and SWLs by clubs world-wide includes cost and how and where to apply. Individual logs provided for each award to keep complete record of contacts and confirmations. Required over two years to prepare, Most complete and up-to-date source of DX Awards available. \$3.95 postage paid (\$4.95 foreign). The McMahon Co., (W6IZE), 1055 So. Oak Knoll, Pasadena, Calif. 91106.

"Don and Bob" New item specials. Tri-Ex W-67 free-standing crankup. Freight paid. (Reg. 851.50) 725.00; Galaxy GT-500; Hammarlund HO-215 475.00; Triex W-51 prenald freight. TH61DXX, Ham-M 589.95; TH6DXX Beam (Reg. 165.00) 139.95; Midland 23-126 FS/SWR Meter 9.95; GR 811A 6.95; 3B28 3.95; Motorola HEP170 2.5A, 1000PIV Diode 39 cents; RG-22B coax for Polyron Ouad Kit 15 cents foot; Swan 260 Cypnet transceiver 359.00; New surplus, guaranteed 1000HZ Crystal HCb/U 3.95; Telex HMY2000 Stethoscope Headset 395, Used gear-KWM-2, AC surply 695.00 75S-3 375.00. Authorized Collins repair station, GECC Finance. Prices FOB Houston Don, KSAAD: Bob. WASUUK. Madison Electronics, 1508 McKinney, Houston Texas 77002. 713-CA4-2668. WANTED: FBX National Receiver Coils AB40, FBAA, FBF, or any others, W2QJT, 630 Highland Road, Ithaca, New York 14850. COLLINS 302C3 wattmeter \$85.00. 302E1 wattmeter \$45.00. COLLINS 302C3 wattmeter \$85.00. 30L1 transformer (New) \$25.00. \$16F2 power supply \$85.00. Lafayette HE50 converter \$12.50. Criterion 155mc converter \$40.00. Pawnee 2 meter transceiver, preamp \$140.00. 3B28 tubes \$1.00. Collins 51M6 VHF receiver \$70.00. Matchbox 250-23 \$40.00. Mise items S.A.S.E. Items F.O.B. KØARV, 2925 Wildwood Ct. N.E. Cedar Rapids, 10wa 52402. tus, 10wa 52402.
CENTRAL 100V mint, orig crate, spare finals \$350. RME 6900 w/6901 \$150: G76 six band transceiver w/mobile supply \$125; HE45B 6M w/mobile & home pwr, \$50. Old Visoplex \$7: NC100XA \$45; Sterlings Radio Manual & Hennys Rdo Eng Hndbk both \$4. Hammarlund Noise Immunizer new \$22. FOB Art Fort, 6 Stoothoff Rd., East Northport, NY 11731. Tel: 516-FO8-6136. NOVICES: Knight T-60 AM & CW xmitter: w-relay, filter excellent condition on all bands, no scratches, \$35. Crystals 80-10 meters, free list, postpaid first class \$125. Steve, WA2-FKE, 12 Sanderson, W. Caldwell, N.J. 07006.

SELL Station: AF-68 NC-125 w/speaker, Dow Coax relay Heath twoer: Heath RF-1 Signal Generator; 2) 4-400's and 938 Bennett, Jackson, Miss. 49202. 938 Bennett, Jackson, Miss, 49202.
SRE-33 Transceiver, late production, perfect condition, Will 12 VIC supply, mount, \$195, Frequency meter, TS-174 B/U 20-280 MHz, Good condition with internal A.C. supply, \$75, K6POU, 2712 Kinney Dr., Walnut Creek, Calif. 94595.
FOR Sale: HRO-500 w/speaker, mint condition, best offe over \$1000; Johnson Invader 2000 excellent condition, per formance \$550; SBE-34 with VOX and calibrator \$275; Johnson TR switch \$10: Model 28 Teletype \$400 and Model 15 \$120 both clean and good condition, Moving to new OTH Tom Austin Jr., K4OTM/4, P.O. Box 2586, Mobile, Alabama 36601. 301. 1 \$395.00: 7553B-32S3-516F-2-30L-1 \$1968 Models \$1,590.00: 28 \$179.00: B&W LPA-1 w/LPS-\$275.00: HT33A \$275.00: HT32A \$275.00: AF68 PMR M1070 Pwc \$165.00: R-4 \$275.00 HOWARD AGAINGTON HIS St. Abilene. Texas 79603. Tcle. A/C915-677-1339. Texas FCC questions, Multiple choice questions, diagrams, explained answers. IBM sheets for self texting. Same form as FCC exams. New price—General Clas \$3.50. Advanced Class \$3.75. Extra Class, \$4.00. Each complete for a specific exam. Basic questions duplicated if the apply. Third class postage prepaid. Add 326 per copy for first class mail, 64¢ for air mail. Send check, or moner order to Posi-Check, P.O. Box 3564. Urbandale Station, De Moines, Iowa 50322. Addenda available separately for each class to previous purchasers covering new questions. Send 50 per copy in coins or stamps to cover printing and postage DRAKE 2B, 2AO, Mint condition! Set extra tubes, manuals \$180. you pay shipping. WB6NUO, 12 Farm Road. Sa Rafael. Calif. 94903. HAMMARLUND HQ-110-Excellent condition. \$110.00 cash WA1KKD, 144 Lindley Terrace, Williamstown, Mass. 01267 WANTED: E. F. Johnson SSB Adapter in good cond. How ard Nelson. 729 South Arlington Ave., Reno, Nevada 89502 FOR Sale: Johnson Invader 2000 \$500 cash, No C.O.D. K4 AUN. Lance H. Strickland. 4916 Bromley La., Richmond Va. 23226. SFLL: Full Rig NC-57, EICO 723, HA-90 vfo. 14AVO, and Misc. \$100 plus postage WB2WII, Snyder Hill Rd., Ithaca N.Y. 14850. N.Y. 14830.

AVAILABLE Now: Mainline TT/L-2 FSK Demodulate with/without phase indicator filters 850 & 170 cycle shift included—ST-3 Solid State TU unit & other TU units—Filters—Accessories. J-J Electronics, Communication Special ist. Canterbury, Conn. 06331. SELL: Clegg Venus 6 mtr transceiver and AC supply, min condition \$325. WA4VMQ, 614 S. Crescent Dr., Hollywood Fla. SALE: 75S1. 32S1 & 516F2. \$600.00. E. C. Henson, 212 Wolfridge Rd., Mobile, Ala. 36618.

HEATH SB-400. Excellent condition, \$285.00, Ward Stephens, 169 Taos. Los Alamos, New Mexico, 87544. Tel 505-668-4180. 505-668-4180.

COLLINS: KWM-1 transceiver, A.C. power supply, mobil mount \$300. 755-1 receiver with Waters, 2.1 and .5 k filters \$280, without .5 kc filter \$250, Gordon Kittel, 1 Jacqueline. Paoli. Penna. 19301.

HEATHKIT SB-300 with SSB. CW Crystals. Mint condition. \$239. WBZEY. 2154 57 St. Brooklyn. N.Y. 11204.

SELL: Collins Novice Adapter 399 B-4 with crystals \$39.00 Johnson Low Pass filter \$7.00, Signal Sentry \$8.00, Rela DK60-02C \$8.00, WN2DXY, Bennett. 23 Hampton Roak Lynbrook, N.Y. 11563. Lyndrook, N.T. (1303).
DRAKE 2B. Excellent, \$170. W2BCG, 24 Pearwood Drlvt Huntington Station, N.Y. 11746. (516-271-1468.)
SELL: NC-300. Johnson Ranger, Astatic mike, D-104, low pass filter, SWR Bridge, bug. First offer over \$200 take K6SUQ, 5 Rydal Court, Orinda, Calif. 94563.

WRL Duo-bander and mobile supply \$150.00 or swap for lare beam and Ham-M WB6PCZ, 7335 Santa Monica Blvd., LA. Calif. 90046. LA. Calif. 90046,

WANTED: Mint condition NC-303 or NC-300 receiver, quality G.D. Meter; V.T.V.M. Will trade: Quality 6' Astronomical Telescope, perfect Rolleiflex T. Binoculars, Elgin Railroad Watch. B. Devin, 417 W. Park. Okla. City, Okla. 73103, CE-2-4379.

BIRD No. 43 Lab Case \$65; Measurements 59 Meascycle Meter \$85; Freq Meter 100-10.000MHz \$95; Johnson 6N2 Xmtr \$85; New HA-144 Transceiver \$135; Amplidyne 6N2 Transmitter \$149; TD-2 Microwave Generator \$75; misc swap list, stamp. W4API, Box 4095, Arlington, Virginia 22:04.

TEKTRONIX 511AD oscilloscope, Clean, works good, bright TEKTRONIX 511AD oscilloscope. Clean, works good, bright clear CRT. With manual, \$175. Monroe McDonald, 4130 Shorecrest Dr., Dallas, Texas 75209. Shorecrest Dr., Dallas, Texas 75209.

WANTED: Drake or Swan transceiver, Trade or sell: frequency counter, digital VIVM, GR unif generator, HP audio generator, Dumont oscilloscope, etc. W6UTE.

SELL: Spotless Clegg 22'er, and Ameco 621 vio, both with cables, and instruction manuals \$200. Package and pickup deals only sry. Ed Abbott, Phone (212) 641-0502.

MINT KWM2 with 516F-2, 5695; Mint 75S-1 w/312B-3, \$300, or swap for gud R-388/5113; HA-2 transceiver w/supply. \$115. WA51XC, 5735 Willowbend Blvd. Houston, Tex. 77035. Tel: (713) PA9-3985. (713) PA9-3985,
SELL: New, in original cartons NCX5 MK II with XCU-27 Calibrator \$400.00: NC-A 115AC Power Supply \$75.00; NCL2000 \$425.00. All three for \$850.00. Purchased for vacation no longer needed—eight months left on Factory Warranty, SB-34 with Microphone \$250.00; P & H LA500M I KW Linear \$75.00: P & H PS1000B Mobile Power Supply \$75.00; Webster Big "K" Mobile Antenna with 80-20 Meter Coils \$25.00. All for \$350.00 1½ years old but only used one summer in car. Also PR Panadapter, BC 342N, VHF Converters, Transmitter, Antennas, Accessories, Write Jor Converters, Transmitter, Antennas, Accessories, Write Jor List, K2MLB, Frank Grosso, 45 Rock Spring Avenue, West Orange, N.J. 07052. Phone 201-731-3064 (Evenins.) Orange, N.J. 07052. Phone 201-731-5064 (Evenings.)

SELL: Collins 75A2 w/spkr \$175.00, Johnson Ranger I w/Ptt \$100.00, Lafayette HE-73 Converter, Pre-Amp \$25.00. Complete 2 meter station, Gonset II w/Gonset VFO-Pre-Amp, R.F. Pre-Amp, Halo Ant, and Mike \$125.00, W1OWD. 1184 Yale Ave., Wallingford, Conn. 06492. Tel: 203-235-3560.

HEATH Apache, 180 watts, \$89, Drake 2-B, \$179. Both very good. Wire recorder. wires \$65. Might trade. WA62HI, Terry Hollmes, 770 Pacific, Almeda, Calif. 94501. Tel: (415) 523-8987.

SELL: GSB201 linear \$135: WRL duo-bander 84 with VOX added, and AC supply, \$115: both for \$225. Consider trade for SB200, or Galaxy 2000B. W9FDS, 2020 Union St., Columbus, Indiana 47201. Tel: 812-372.5934.

SELL: Entire station & Accs. HT44 & p.s./spkr, SX-115. lumbus, Indiana 4/201. 1ei: 812-3/2,5934.

SELL: Entire station & Accs. HT44 & p.s./spkr, SX-115.

(make offers) Test gear, Rtty. S.A.S.E. Leon. WB2DLF, 12

Marlyn Terrace. Millville, New Jersey 08332. 609-825-6993.

HEATH SB-300 receiver, mint condition. Dan Mittler, 65-36

Wetherole, Rego Park, New York 11374. Tel (212) IL9-5749.

2KW Linear NCL-2000 trade for SB-101 or equivalent. Galaxy-111 w/AC and cash \$50 for 30.1. Will buy SB-101 or KWM2 for cash, write WØBNF, Box 105, Kearney, Nebraska 68847. FOR Sale: Heath HW-12A, Heath HP-23A Power supply, Hallicrafters HT-40, Heath HR-10. Bruce Styne, WA2HMX, Horse Shoe Hill Rd., Pound Ridge, New York, 10576 Tel: (914) 764-4467. (S14) 764-4467.

STILL Have cellar full of surplus RTTY, FAX, FM and test gear I want to clear out, List free, White, 5716 N. King's Highway, Alexandria, Virginia, 22303.

TEKTRONIX 545 scope with type CA dual trace plug in, dc.24 mc., 01 micro sec. rt. 05 vcm \$1075.00. HT 32 \$200.00; SX 101 \$125.00; 6 ft. rack cabinet, dolly, dcsk blanks, 540.00; DOW antenna relay \$9.00; D104 \$18.00; Johnson Low Pass \$8.00; BW 551a coax switch \$5.00; HP200AR audio oss, \$25.00, K2JYM, J. Byrne, 24 Stillwell Place, Freeport, N.Y. 11520. N.Y. 11520.

TOROIDS: 44 & 88 mhy., center-tapped, not potted, 5/\$2.00 postpaid. Model 32KSR complete page printer, excellent operating condition, \$325. Model 15 page printers \$85. NCX5 MKII and NCXA like new \$480. Motorola 55 amp alternator, brand new \$60. Hallicrafters CSW-20 30 watt hi-band mobile, like-new \$95. Hallicrafters SX-101A \$160. I1/16 reperferator tape \$37box/10. Page printer paper \$5.50 case/12. Wanted: Back covers for RF unit or Measurements Corp. Model 80 signal generator, RTTY and FM gear. Stamp for list. Van W2DLT. 302Z Passaic Avenue, Stirling, New Jersey 07980.

WANTED: Electronics Instructor, General indispensable. Theist. Van W2DL1, 30ZZ Passaic Avenue, Stirling, New Jersey 07980.

WANTED: Electronics Instructor. General indispensable. Theory and workshores. Science Camp, Lake Placid, N.Y. Write Eppstein. Apt. 4B, 440 Westend Ave., N.Y. 10024.

RC-221-D frequency meter \$80.00 shipping prepaid. Heath HD-10 electronic keyer, \$35.00 shipping prepaid. Wanted: FM transmitter for 52.525, 12 VDC. B. Thunman. 10641 East M.L. Ave., Galesburg. Mich. 49053.

FOR Sale: Estate WA6JGI. Test Equipt, lowpass filters. Coaxial switches, Drake and Collins Gear, Many more items. Write for list, and prices. Howard Fassold. WAØVOM, 138 Palisade Cir., Canitou Spgs. Colo. 80829.

FOR Sale: Galaxy 300. new finals, power supply, mike. Postage paid, \$189.00. Thomas Armour, 472 Georgetown, Sharpsville, Pa. 16150.

SBE-34, SB2 Mike, mobile mounting Plate. Excellent, \$275. K8HJM, Spicer, 334 N. Miami St., Trenton, Ohio 45067.

BARGAINS: HT-37, excellent, \$180. DB23 \$155. Signal generator \$10: 810s \$2: 815s \$1; K2KGU, Phone (212) 666-8513. HENRY 2K-like new, \$475. K4DBH 2957 Meadowlark Dr. East Point, Georgia 30344.

FOR Sale: Hammarlund HQ-170 revr, and B&W 5100 xmttr, FOR Sale: Hammarlund HQ-170 rcvr, and B&W 5100 xmttr, leaving ham radio. First best offer. O. L. Sanders, Box 853, ldalou, Texas 79329.

CRYSTALS Airmailed: MARS, Marine, SSB, Nets, CD, etc. Novice .05% crystals \$1.50. Custom finished etch stabilized FT-243 .01%—any kilocycle or fraction 3500 to 8600 \$1.90. (five or more this range \$1.75 each), nets ten or more same frequency \$1.45). 1700 to 3499 and 8601 to 20,000 \$2.95. overtones supplied above 10.000. 10.001 to 13.500 fundamentals \$2.95. Add 50¢ each for .005%, Add 75¢ each for HC-6/u metal miniatures above 2000. Crystals, singles and groups for ARRL-OST, handbook. SSB Manual. Be specific. Write for order-bulletin. Crystals since 1933. Airmailing 10¢/crystal, surface 6¢. C-W Crystals, Marshfield, Missouri 65706.

O. Watson Greene famous center dipole insulator, Send OSL or write O. Watson Greene, WICPI, Box 423, Waketield, R.I. 02880. DAH-DITTER Keyer, Integrated circuit electronic keyer, Fully self-completing on both Dit and Dah with automatic spacins. Built-in AC pwr. supply, reed relay output, with side-tone monitor and speaker, Completely assembled and tested, only \$34.95. Dealer inquiries invited, Send your order to M & M Electonics. 6835 Sunnybrook, N.E., Atlanta, Georgia 30238. VHF Station: Seneca Ameco 6&2 and p/s NC-173; Micro-Match 1000, mike, 6M 3-element 2M, 10-el. rotor-mast, relay, 150 ft. RG/17A and more, \$275.00; 80-10 Hustler, 4 BTV trap vert, antenna with RM-75-S, used one week, clean, \$40.00 WIWOO, R. I. Heureux. 66 Meadow Farms Road, West Hartford, Conn. 06107. Tel: \$21-9449.

"HOSS Trader Ed Moory" sez if you don't buy your ham sear from him, you might pay too much. Shop around for your best price and then call the Hoss before you buy? New equipment with factory warranty: Galaxy V Mk III, (Res. \$420), cash price, \$299.00; Early model new Swan 500C, \$409.00; SB-34, \$329.00; National NCX-500, \$339.00; R4-A receiver, \$339.00; FTDX-400 transceiver, \$469.00; new Rohn 50 ft. foldover tower, prepaid \$194.00; new Mosley TA-33 and demo Ham-M, \$185.00; Used equipment: Ham-M rotor, \$69.00; HC-170, \$149.00; Hallicrafters SX-117, HT-44, and supply, \$429.00; mint TR-4, \$419.00; T4-XB, \$349.00; R4-B, \$329.00; "Mike new" Galaxy R-530, \$475.00. Ed Moory Wholesale Radio Co., P.O. Box 506, DeWitt, Arkansas 72042, Phone (501)946-2820. BC-348P, nice appearance, \$39,50. Matching speaker, \$10.00. Delivered to REA, WA4LN1, Bill Gardner, 210 Onondaga Ave., Palm Beach, Fla. 33480. Ave., Palm Beach, Fla. 33480,

SELL: Hallicrafters SX-101A, Mark IV, receiver; like-new, with speaker, \$210.00; Johnson Ranger, II transmitter, excint condx, factory wired, \$200. WB2FOH, 1694 Stewart Ave., New Hyde Park, N. Y. 11040. Tel: (516)-HU 8-3695.

HW-32, \$75.00; HP-13 mobile P/S. \$40.00 WA8SFJ.

75A4 ser. No. 1-202, vernier dial, 3 filters, speaker, 136C-1 noise blanker, speaker, like-new condx, \$410; Heath Monitor scope, never used, \$45.00; Tunnel dipper, in excint condx, \$25.00; Telrex 2 kw. inverted V with balun, \$17.00; TA-33 Jr. Tribander, \$30.00; CushCraft 6-el. 6 meter beam, xcInt condx, \$22.00. All items F.o.n. Durham N. H. 03855. Tel: (603)-859-4557, K1NXI. HO-180C with noise blanker, speaker: HX-500 xmtr, manuals for both, Perfect condx, \$500 or offer. No shipping, sryl WB6WHP, 4216 Norris Road, Fremont, California 94536. WBOWHP. 4216 Norris Road. Fremott, California y4330.
SBE-33, late model, perfect. Clean. First check for \$150.00 will get it shipped prepaid anywhere in cont. US. K2BJB, 25 Tudor Ave., Pine Beach. N. I. 08741.
MOVING, sacrifice! SX-96 dual conv. revr w/spkr. Ranger II, w/D-104 and bug. First \$185.00 takes all. W. R. Robinson, WA2DZB, 31 Franklin Ave., Popton Plains, N. J. 07444.
CURRENT Transformer: 15 volts at 20 amps. \$7.95. Pyryt, 192 Norman Way, Paramus, N. J. 07652. CURRENT Transformer: 15 volts at 20 amps. \$7.95. Pyryt, 192 Norman Way, Paramus, N. J. 07652.

VALIANT F/W SN28579, gud working condx. \$125.00 W9JIC, 715 North Wheaton, Wheaton, Illinois 60187.

FOR Sale: Gonset SB 2-meter 900B with a.c. supply, \$230.00 Clegg 66. \$130.00. Both in new condx. Less than 5 hours each. Will prepay express in continental U.S.A. Cashier's check or money-order. Calvert Blacketer, WA9UGG, Box 515, Princeton, Indiana 47570.


HEATH Apache, \$60.00: DSB SB-175 with power supply, \$60.00; Hallicratters SX-96 receiver, \$75.00: HA-5 VFO, \$10.00. You pay shipping. Raymond Rapp, 14319 Stewart. Riverdale. Ill. 60627.

SELL: Hibander 6 & 2 xmit, \$75.00: Gonset Comm III 6 meters, \$80.00; NC-125 revr. \$70.00. All vy clean and operating. W/manuals. Prefer local deal only. L. Julien, K9DEY, 711 S. Euclid Ave., Villa Park, Ill. 60181, phone 834-3255.

COILLINS, Clean 755-1, with Waters notch filter. Call Dick after 6 PM EST at 201-444-08044.

MOVING Out of state: Drake TR3 with remote VFO and AC/13C power supply, \$450.00: 4-1000A amplifier 10-80 meters, spare tube, power supply \$000V, \$250; 70 ft. tower 4-element 20-meter beam prop pitch motor, \$600, or Great South Bay, Package deal \$43.000. For information Chuck Daidone, 95 Anchorase Drive. West Islip, NY, 11795. Phone 881-7837. FOR sale: National NCX-5 transceiver Mark II, VX-501 remote VFO, NCX-A power supply and speaker, crystal califrator with 1 mc. xtal. Gud condx. Best offer over \$500. You pay postage. KX6FJ, Box 1554, APO San Francisco, Calif. 96555. TRANSCEIVER HW-16-895.00: VFO-HG10B. \$35.00; great c.w. break-in station. In xcint condx. Fo.b. San Diego, WA6PMV. 2036 Reed, San Diego, Calif. 92109. TOWER wanted: Vesto 100 ft. K9cSM. Write or tel: (312)-374-3727 between 1400-2000 GMT. SELL: AF-68: M-1070 p/s, and cables: Ameco CMA converter, Tri-Band beam, ARC-27, TS-239/UP 'scope, SX-110: IX-60B, WA4CHM, Wayne Burgess, 1310 Radcliff Ave., Lynchburg, Virginia 24502. SWAP Kodak Carousel 800 with zoom and case. Want HP-13, SB-640, H5-24. SBA-100-1, GH-12A, SB-200. Paul Powell, 100 South McGee, Borger, Texas 79007.

# Designed for Designed for Application Application



#### 15,000 VOLT R-F SWITCH

The No. 51001 features high voltage insulation and a non-arc tracking and arc resistant molded frame. Both collector and switched contact break contact. Additional features include heavy duly silver contacts and insulated mounting. The No. 51001 has self-cleaning wiping action on contacts, insulated shaft, and is available with two to six contacts.

#### ADDITIONAL FEATURES:

- Positive Snap Action
- Contacts Break Clean
- Positively Non-Shorting
- Large Air Gaps
- Long Leakage Paths between Contacts
- Rugged Construction

### JAMES MILLEN MFG. CO., INC.

MAIN OFFICE AND FACTORY

MALDEN

MASSACHUSETTS



#### Index of Advertisers

AMECO a Division of Aerotron, Inc	
Lecals Handbook License Manual Membership National Conneution	128 121 118 131 130 132 127
Barry Electronics Bliada Manufacturing Company Brooks, P. E., Carl N. B.T.I. Amateur Division	129 128 131 120
Camp Taconic. Collins Radio Company Communication Products Co. Cubex Company Cubex Company	131 116 124 106
Dames Co., Theodore E. Dayton Hamventlon Design Industries inc. Digl-Key Dow-Key Company Inc., The Drake Company, R. L.	130 124 124 130 132 143
EIMAC a division of varian 99. Electrophysics Corp. 99. Electro-Voice Inc. 99. E-Z Way Troducts Inc. 99.	100 122 1 126
Fair Radio Sales	112
Galaxy Electronics. Goodheart Co., Inc., R. E. Gotham. Greene, O. Watson	105 128 103 129
Hallicrafters Company, The	129
Harrison Radio Heath Company The Cov. Henry Radio Stores Hotel Beachcomber Hunter Sales, inc.	111 125 134 114
Institute of Electrical & Electronics Engineers	133 126 7
Jan Crystals	134
Ken's Electronics	120
Lampkin Labs., IncLattin Radio Labs	120 134
Melville High School, Ward, Millitary Electronics Corp. Space Electronics Corp. Millen Mig. Co., Inc., James Mini-Products Inc. Montgomery Geodetic Services	122 122 142 110 110
National Radio Company, Inc	$\frac{117}{122}$
Omega-T Systems, Incorporated	131
Pennwood Numechron Co. Pickering Radio Company P. J.'s Radio Shop, Inc. Poly Paks.	122 128 124 123
Radio Amateur Calibook Radio Officers Union. RCA Electronics Components. Cov RCA Institutes, Inc. RF Communication Associates, Inc. Rohn Manufacturing Co.	128 124 7. IV 115 111 119
Salch & Co., Herbert. Shure Brothers, Inc. Signal/One Skylane Products. Solid State Sales. Spectronics Swan Electronics Corp.	112 129 113 126 134 109 107
Tapeco Tedford Crystal Labs Telres Communication Engineering Labs Tri-Ex Tower Corp Trigger Electronics.	134 108 130 104 135
Unadilla Radiation Products	133
Van Sickie Radio Supply. Vanguard Electronic Labs. VHF Communications. Vibroplex ('o., Inc., The	118 122 126 129
Wickliffe Industries. WJRT-TV. World Radio Laboratories.	126 126 102
Xcelite Inc	114

#### **DRAKE 4 LINE** Superior performance—versatility!



 Linear permeability tuned VFO with 1 kc dial divisions. VFO and crystal frequencies pre-mixed for all-band stability . Covers ham bands 80, 40, 20, 15 meters completely and 28.5 to 29.0 Mc of 10 meters with crystals furnished • Any ten 500 kc ranges between 1.5 and 30 Mc can be covered with accessory crystals for 160 meters, MARS, etc. (5.0-6.0 Mc not recommended) ● Four bandwidths of selectivity, 0.4 kc, 1.2 kc, 2.4 kc and 4.8 kc • Passband tuning gives sideband selection, without retuning . Noise blanker that works on CW, SSB, and AM is built-in . Notch filter and 25 Kc crystal calibrator are built-in ● Product detector tor SSB/CW, diode detector for AM ● Crystal Lattice Filter gives superior cross modulation and overload characteristics ● Solid State Permeability Tuned VFO ● 10 tubes, 10 transistors, 17 diodes and 2 integrated circuits . AVC for SSB or high-speed break-in CW . Excellent Overload and Cross Modulation characteristics . Dimensions: 51/2"H, 1034"W, 1214"D. Wt.: 16 lbs. \$430.00



Covers ham bands 80, 40, 20, 15 meters completely and 28.5 to 29.0 Mc of 10 meters with crystals furnished; MARS and other frequencies with accessory crystals, except 2.3-3, 5-6, 10.5-12 Mc. 
 Upper and Lower Sideband on all frequencies 
 Automatic Transmit Receive Switching on CW (semi break-in) 
 Controlled Carrier Modulation for AM is completely compatible with SSB linear amplifiers 
 VOX or PTT on SSB and AM built-in 
 Adjustable Pi-Network Output 
 Two 8-pole Crystal-Lattice Filters for sideband selection, 2.4 kc bandwidth 
 Transmitting AGC prevents flat topping 
 Shaped Grid Block Keying with side tone output 
 200 Watts PEP Input on SSB—200 watts input CW 
 Meter indicates plate current and relative output 
 Compact size; rugged construction 
 Solid State Permeability Tuned VFO with 1 kc divisions 
 Solid State HF Crystal Oscillator 
 11 Tubes, 3 Transistors and 12 diodes 
 Dimensions: 5½″H, 10¾″W, 12¾″D. Wt.: 14 lbs.

\$449.00

#### HAMS Best Receiver Buy SAY... since the 2-B!"



Excellent performance at low cost

• Triple Conversion • Crystal-controlled First Converter • 500 kc ranges for 80, 40, 20, 15 and 10 Meters • Also any 500 kc range between 3.0 mc and 30 mc by inserting an accessory Crystal • Temperature-compensated VFO Tuning • Selectable Sidebands without retuning • Three Bandwidths—4, 2.4, 4.8 kc at 6 db • Solid-state Audio, Product and AM Detectors, AVC Amp and Xtal Osc • AVC Switch (Fast, Slow and Off) • SSB, AM and CW with AVC and S-meter • Works Break-in CW with 2-NT Xmtr • 19 Tubes and Semi-Conductors • Dimensions: 11% 6 % x C × 329.00

Accessories available: 100 kc Calibrator, Q Multiplier, Matching Speaker, Noise Blanker, Crystals for other ranges.

#### **CW TRANSMITTER**

For Novice thru Extra Class...



Built-in essentials and accessories

● 100 Watts Input (can be reduced to 75 watts for novice)
● Operates Break-in CW, Semi Break-in CW or Manual
CW with Drake 2-C or other receivers ● Automatic Transmit Switching ● Side Tone Oscillator built in ● Antenna
Change-over Relay built in ● PI-Network output with fixed
loading ● Lo Pass Filter against TVI built in ● Drop-out
delay of change-over relay adjustable ● CW Coverage on
80, 40, 20, 15, 10 Meters ● Simplified Tuning ● Frequency
Spotting without xmtr output ● Grid Block Keying ● Code
Practice in stand-by position ● 13 Tubes and Semi-Conductors ● Dimensions: 9%″Wx6%z″Hx9%z″D, Wt.: 12½ lbs.

\$149.00

Accessories available: Antenna Matching Network, and Crystals.

All prices are Amateur Net. Prices and specifications subject to change without notice.

Drake products are available at your distributor... for a free brochure on any unit, write Dept. 119

R. L. DRAKE COMPANY • 540 Richard St., Miamisburg, Ohio 45342



## WHAT'S FREE IN NEW YORK? The BIG Eighteenth Annual Single Side-Band Show THAT'S WHAT

Here's your big opportunity to see all the newest Ham gear from the leading manufacturers, and to talk directly with the factory people. All at the 1969 Single Side-Band Show, Tuesday, March 25th, from noon to 9.

#### **EVERYONE IS INVITED!**

All Hams, would-be Hams, CB-Hams, and their friends! Come to the Penn Top Room of the STATLER-Hilton Hotel, 7th Avenue and 33rd Street, New York City (opposite Pennsylvania Station).

#### SHOW SPECIALS! Big Savings



#### **TECHNICAL SESSIONS**

Informative discussions by the experts from leading equipment manufacturers.



#### VALUABLE PRIZES

Awarded every hour on the hour. (Be sure to bring your Ham License.)

### Come—see the bare INSIDE STORY

(top-less and bottom-less)

OF THE ONE THEY'RE


**ALL TALKING ABOUT** 

...the YAESU

FT<sub>DX</sub> 400

#### Can't make it to the BIG SHOW?

Just send us your check for \$599.95 and we'll deliver, prepaid, a brand new FTdx-400 to you, PDQ! (If you prefer, EASY TERMS arranged.)



Coordinated, in the interest of Amateur Radio, by...

Harrison

"HAM HEADQUARTERS, USA"®

NEW YORK CITY 8 Barclay St. (212) BArclay 7-7922 JAMAICA, L. I. 139-20 Hillside Ave. REpublic 9-4101 FARMINGDALE, L. I. Route 110 at Smith St. (516) 293-7995

#### TWO FOR THE ROAD...



And DC Power Supply

Been thinking about going mobile, but afraid of expensive rigs, crowded bands and hard to handle antennas? Two meters is the place for you, OM — it's wide open and just waiting for your CQ. And Heathkit has the rig that can put you on "2" in a hurry, for a lot less than you'd ex-

pect - the HW-17

The Heathkit HW-17 in detail. It's really a separate receiver and transmitter in one compact, versatile package (the only common circuitry are the power supply and the audio output/modulator). Frequency coverage is 143.2 to 148.2 MHz. The solid-state dual conversion, superheterodyne receiver with a pre-built, pre-aligned FET tuner has a lighted dial with 100 kHz calibration, automatic noise limiter, squelch, and 1 uV sensitivity. Selectivity is 27 kHz at 6 dB down, a figure that's consistent with band occupancy and easy receiver tuning. The front panel meter indicates received signal strength and relative power output. A 3-position switch on the front panel has a "Spot" position for finding the transmit frequency on the tuning dial, a Receive/Transmit position, and a Battery-Saver position that comes in handy during those long periods of monitoring while mobile (the receiver draws only 8 watts during this time). A 3" x 5" speaker is built in.

On the transmitting end is a hybrid circuit including transistors and tubes with a 25-30 watt power input and an AM power output of 8 to 10 watts. Modulation is automatically limited to less than 100%. A front panel selector switch chooses any of four crystal frequencies or an external VFO (the Heathkit HG-10B VFO at \$39.95 is perfect

Front panel controls include Final Load, Final Tune, Crystal-VFO switch, Main Tuning, Squelch with ANL switch, Battery Saver-Receive/Transmit-Spot switch; rear panel has S-meter Adjust, Headphone jack, Power-socket, VFO power socket, VFO input, and Antenna connector (50-72 ohms, unbalanced).

The 15 transistor, 18 diode, 3 tube circuit is powered by a built-in 120/240 VAC supply. Circuit board construction averages 20 hours. It's all housed in a low-profile Heath gray-green aluminum cabinet measuring 14%" W x 6%" H x 8%" D with everything in place. A ceramic PTT mic. and a gimbal bracket for mobile mounting are included.

Start moving on 2-meters now, with this low cost Heathkit rig — the HW-17.

Kit HW-17, 2M Transceiver, 18 lbs......\$129.95\*


HWA-17-1 Solid-State Mobile Power Supply



HEATHKIT

To run mobile with the HW-17, you'll need this compact, solid-state power supply. Supplies all necessary voltages and uses a "C" core transformer for reliable, efficient operation. Large heat sinks give cool operation with a 50% duty cycle. Circuit breaker protection for your mobile 12 v. battery source too. All cables & connectors are included. Small size (only 3 1/8" W x 75/6" L x 2 1/2" H) makes installation easy.

Kit HWA-17-1, Transistorized DC supply for negative gnd. systems only, 5 lbs......\$24.95\*



HEATH	COM	PANY,	Dept. 9-3	
Benton	Harbor,	Michig	an 49022	

enton Ha	rbor, Mich	igan 49022	

\_\_\_\_, plus shipping. ☐ Enclosed is \$ Please send model (s)\_

Please send FREE Catalog.


Address\_

State
Prices & specifications subject to change without notice.
\*Mail order prices; F.O.B. factory.

(Please Print)

AM-213

## measure



The RCA WV-38A Volt-Ohm Milliammeter is a rugged, accurate, and extremely versatile instrument. We think it's your best buy. Only \$52.00.\* Also available in easy to assemble kit, WV-38A (K). The RCA WV-77E Volt-Ohmyst<sup>®</sup> can be used for countless measurements in all types of electronic circuits. Reliability for budget price. Only \$52.00.\* Also available in an easy to assemble kit, WV-77E (K). The RCA WG-412A R-C circuit box can help you speed the selection of standard values for resistorsand capacitors, either separately or in series or parallel R C combinations. Only \$30.00.\* It's easy to use, rugged, and compact.




The RCA-500A all solistate, battery operate VoltOhmyst eliminate warm-up time, eliminate zero-shift that can occi in tube operated vol meters. Completely portable. Only \$75.00.\* Come with shielded AC/D switch probe and cable.



The RCA-WT-501A incircuit out-of-circuit transistor tester is battery operated, completely portable. It tests both low and high power transistors, has NPN and PNP sockets for convenient transistor matching for complementary symmetry applications. Only \$66.75.\*

The RCA WC-506A transistor-diode checker offers a fast, easy means of checking relative gain and leakage levels of outof-circuit transistors. Compact and portable, it weighs 14 ounces, measures 3¾ by 6¼ by 2 inches. Only \$18.00.\* The RCA WV-98C Senior Voltohmyst is the finest vacuum-tube voltmeter in the broad line of famous RCA Voltohmysts. Accurate, dependable, extremely versatile, it is a deluxe precision instrument. Only \$88.50.\* Also available in an easy to assemble kit, WV-98C (K).



\*Optional Distributor resale price. Prices may be slightly higher in Alaska, Hawali, and the West.

