R WITHERS COMMUNICATIONS



EL Dung



584 HAGLEY ROAD WEST, OLDBURY, WARLEY B68 OBS (QUINTON, BIRMINGHAM) WEST MIDS.

Tel: 021-421 8201/2 (24 HR ANSWERPHONE)



RWC SPECIAL OFFERS




PLEASE ASK ABOUT THE RWC CREDITCARD **AVAILABLE NOW VIA LOMBARD TRICITY**

M5 JUNCT 3



R.W.C'S BARGAIN WINDOWS - ONCE ONLY



YAESU FT290R €349

With free variable power supply, worth over £40.00. While stocks last. Charger & Ni-Cads €19.98

LOAD-4 ING FULL WARRANTY OUTSTAND NG VALUE £38.50

TURN THAT BEAM KOPEK ROTATORS

GOOD QUALITY FIELD-STRENGTH VSWR METERS WORK VERY

WELL ON 2 METRES £9.50 inc post ONLY 50 AT THIS PRICE

'R.W.C. Special' Revco RS 2000 Ext.



0 to 15 Volts Ampere IC Prot (- £2 50 P&P)

NEW RANGE OF LINEAR RAYCOM LTD SEND SAE FOR FULL DETAILS 10 METRE KIT

& DNT 40FM COMP 2 CRYSTALS 1 CRYSTAL FILTER 2 CAPACITORS & FU CAPACITORS & FU INSTRUCTIONS RWC BEST SELLER, STILL ONLY £12.95 plus £1 00 p&p

Coverage 60-179 & 380-520MHz FM



50KG

THIS PRICE INCLUDES ·70 MEMORIES

*AC-DC SUPPLY *AUTO SEARCH LOCK PRIORITY

*Plus usual functions £199.00 Ex-Demo "Final Reduction"

-- E (

Normally over £40.00. RWC SPECIAL AT £19.50 Only UNREAPEATABLE OFFER GET YOURS QUICK

-

AMPLIFIERS FROM

10 METRES FM QUALITY LOWE TX40G

SUPER SENSITIVE RECEIVER 4WATTS OUTPUT AKHZ DEVIATION FM
REPEATER OFFSET INCLUDED

JOIN IN THE GROWING ACTION ON AVAILABLE TEN-FM ONLY £52.50 + £2.50 P&P RAYCOM SUPER MODIFICATION FOR YAESU

RAYCOM SUPER MODIFICATION FOR YAESU FIT3 TOX NF

MOBILE FIT THIS MOD YOURSELF AND HEAR THE DIFFERENCE ELIMINATES VCO GLITCH IMPROVING VFO TUNING. AND AS AN ADDED BONUS INCREASES TUNING SPEED TO 50KHz per DIAL REVOLUTION. SELECTABLE ON 50KHZ STEP SWITCH £29.50, post Free. FOR TESTED COMPLETE PCB AND FULL INSTRUCTIONS SEE AD IN JUNE AMATEUR RADIO

WANTED FT225R D

5/a OVER 5/a

TERRIFIC VALUE, ONLY

£35.98 INCLUDING 5

STAR CARRIAGE TO

2 METRE COLINEAR

BASE ANTENNA.

YOURDOOR

IC202E S FRG-7 IC2E, TR2300 BEST PRICES PAID WORKING OR NOT THE AMAZING NEW ARM MULTI-P6+ VHF-UHF MOBILE **ANTENNA** THE MOST VERSA-ANTENNA EVER MADE ONLY £34.50

£2.50 PAP Colinear element

YAESU FRV 7700A

RX CONVERTERS

WERE £75.00 NOW £59.00

AKD WAVE METER A MUST FOR ALL VHF STATIONS 130

£24.95 inc p

THE BEST

SEND SAE OR PHONE NOW FOR CATALOGUE AND THE FAMOUS **RWC COMPUTER** UPDATED SECONDHAND

1 Mars £6.99. Cms £5.99 D051 5 DCR

£1.00.

POWER MODULES YAESU

ICOMTRIO ETC EG 25W 2 MTRE WRITE FOR FULL LIST FROM £35.00

FORFDK

KENPRO 2 METRE HAND HELD £199.00 WITH FREE! 25 WATT RAYCOM **AMPLIFIER**

STEEL QUAD **SPIDERS** FOR 2 ELE QUAD AFRIALS ONLY £19.50

TRAVELLING JIM

2M 70CMS INC LEAD 2M £8.95 - PL259 70CM £6.95 (inc post)

SMC CBA 10/11 METRE BASE ANTENNA £19.50 SMC IIVII **BASE ANTENNA**

£27.50

USA MADE

LIST

HIGH QUALITY RUGGED **GUTTER MOUNTS** USEABLE ON ALL SORTS OF

RWC'S HB9CV

ANTENNAS ONLY £4.98 £1.00 P&P

HI-Q BALUNS £10.00 HI-Q INSULATOR TRANS-FORMER

GSRV HF MULTI- BAND DIPOLE ANTENNA

POST & PACKING FREE!

£12.95

SIZE

£14.95

DATONG AND DRAE **MORSE TUTORS** £49.50

EXCELLENT

VALUE

SUN MOBILE **ANTENNAS** FOR MOST BANDS 2M-70cm 10M-20M, 15M

300 CLEAR

LAST

PUSH ON PL259 FOR UR67 **UR43**

A LARGE RANGE OF SECONDHAND EQUIPMENT IN STOCK SEND LARGE SAE FOR LATEST LIST

HF AERIAL TRAPS G8KW-W3DZZ TYPE

29.99



QUALITY

C8.96 PAIR POST FREE

CCTV LENS 39MM JAP FIXING

16mm FOCAL LENGTH £7.50 £1.00 P&P

YAESU FT102 AM FILTERS XF 8.2 GA



YAESU

£19.50

FROM £13.50 RF TRANSISTORS OVER 20,000W

IN STOCK FOR ALL HF VHF/UHF RADIOS

EG. 2SC 1947 £7.50 2SC 2290 in £24.00 99n FOR THREE! DATONG

DIRECTION **FINDER** WAS £179.00 NOW ONLY £139.00

HUGE RANGE OF AZTEC **ANTENNAS** PHONE NOW FOR FULL LIST!!

YAESU FT101ZD AM UNITS

ONLY**£5.00**

MEAVY DUTY MAGNETIC MOUNT S0239 MOUNT 3M COAX -PL259 SPECIAL

PRICE £8.95

All offers subject to availability on a first come first served basis. Prices subject to change without notice, all correct at time of going to press, E&OE. TERMS: No COD. Barclaycard and Access accepted. Post free over £50, under £50 add £2.50 post and handling, unless stated. Please send SAE with all enquiries and for latest secondhand list.





Editor: Jim Chalmers **Editorial Assistant:** Anita Ley Advertisement Manager: Margaret Hall Advertisement **Executive:** Marian Vidler Subscriptions: 01-684 3157 Accounts: Clare Brinkman **Publisher:** Peter Williams General Manager: Alan Golbourn On sale: Fourth Thursday of the month preceding cover date Next issue: Cover date July 1985 on sale 27 June 1985 Published by: Amateur Radio Magazines, Sovereign House, Brentwood, Essex CM14 4SE, England (0277) 219876 Printed: In England ISSN: 0264-2557 News Trade Sales by:

News Trade Sales by: Argus Press Sales & Distribution Ltd, 12-18 Paul Street, London EC2A 4JS. 01-247 8233 Front cover: National Field Day

contest operating (p18)
Photo by Jay Moss-Powell G6XIB
Whilst every care is taken
when accepting
advertisements we cannot
accept responsibility for
unsatisfactory transactions.
We will, however, thoroughly
investigate any complaints.
The views expressed by
contributors are not
necessarily those of the
publishers.

Every care is also taken to ensure that the contents of Amateur Radio are accurate, we assume no responsibility for any effect from errors or omissions.

> © Copyright 1985 Amateur Radio Magazines

6 Letters

Your opinions on topics of interest

9 Straight and Level

All the latest news, comment and developments on the amateur radio scene

14 DX Diary

Don Field G3XTT with this month's DX news

18 National Field Days are fun!

Kevin Fox G4MDQ on the pleasure and the pain of this contest

21 Angus McKenzie tests

This month the Yaesu FT2700RH dual-band FM mobile transceiver and the Yaesu FT270RH 2m FM mobile transceiver are under review

34 On the Beam

Glen Ross G8MWR with all the latest news from VHF, UHF and Microwaves

36 SWL

Trevor Morgan G8MWR this month discusses aerials for amateurs with limited space

38 CB Conversions

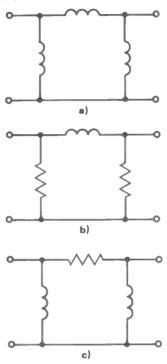
FM modulation and diode switching are the subjects under discussion this month

42 Back to Basics

Bill Mantovani G4ZVB looks at antenna systems

46 Questions and answers

Multiple choice questions to test you on your knowledge of the RAE syllabus



49 Coming next month

What's in store for you

51 Secondhand

Hugh Allison G3XSE describes the ins and outs of the Eddystone EC10

53 Free Classified Ads

The market for buying and selling

SERVICES

- 20 Newsagents order form
- 35 Amateurs Handbook order form
- 52 Subscription order form
- 55 Free Classified Ad form
- **57** Radio and Electronics World subscription order form
- **58** Advertisers index
- 58 Advertising rates and information

PHONE 0474 813225



P.M. COMPONENTS LTD DEPT REW SELECTRON HOUSE, WROTHAM ROAD MEOPHAM GREEN, MEOPHAM, KENT DA13 OQY

966371

INTEGRATED CIRCU	ITS	TBA651R 2.80 TBA720A 2.48	TDA2581 2.25 TDA2582 2.95	NEW BRA	NDED CA	THODE	RAY T	JBES- Plea	se allow add	Rional £3	per tube for c	cerriogo
AN124 2.86 AN214Q 2.80 MC1357 2.38 AN240P 2.80 MC1357 2.38 MC1357 2.38 AN240P 2.80 MC1358 1.85 AN264 2.86 AN1745 3.80 MC1358 1.85 AN1745 3.80 MC1359 2.78 MC1352 1.78 MC3401 2.80 MC1359 2.78 MC3401 2.80 MC1359 2.78 MC3401 2.80 MC1359 2.78 MC3401 2.80 MC1359 2.78 MC3401 2.80 MC357 2.81 MC3401 2.80 MC357 1.80	STK437 7.95 STK437 7.95 STK439 7.95 STK461 11.50 TA706IAP 1.50 TA706IAP 1.50 TA7108P 1.50 TA7108P 1.50 TA7130P 1.50 TA7205AP 1.15 TA731AP 2.06 TA731AP 2	TBAS51R 2.89 TBA720A 2.48 TBA750Q 2.65 TBA800 0.89 TBA810AS 1.85 TBA810A 91 1.65 TBA820M 0.76 TBA820M 0.76 TBA820C 1.45 TBA830 1.45 TBA830 1.45 TBA930 1.45 TBA930 1.45 TBA930 1.49 TCA270 1.10 TCA300 2.96 TCA300 2.96 TCA300 2.96 TCA300 2.96 TCA300 2.96 TDA1001 2.15 TDA1004 3.25 TDA1004 3.96 TDA1004 2.15 TDA1004 3.96 TDA2003 2.96 TDA2003 2.96 TDA2003 2.96 TDA2004 3.96 TDA2004 3.96 TDA2004 3.96 TDA2005 3.96 TDA2006 3.96 TDA2524 1.96 TDA2524 1.96 TDA2524 1.96 TDA2521 2.26 TDA2521 1.96 TDA2521 2.96 TDA2521 1.96 TDA2521 2.96 TDA2521 1.96 TDA2521 1.96 TDA2521 1.96 TDA2521 1.96 TDA2521 2.96 TDA2521 1.96 TDA2521 2.96 TDA2521 1.96 TDA2521 1.96 TDA2521 2.96 TDA2521 2.96 TDA2521 2.96		A1865/20 AW36.11 CME822W CME822W CME822GH CME1428W CME1428GH CME1428GH CME1423GA CME1523W CME1523W CME1523W CME1431GH CME2024W CME2024W CME3235W CME3235W CME3126GH CME3128GH CME3132GH CME313CH CME3132GH CME	65.00 D D 18.00 D 18.00 D	14-270GH/50 14-310W 14-310W 14-310W 14-320GH/82 14-320GH/82 14-320GH/82 14-320GH/81 14-320GH/81 14-320GH/81 14-320GH/81 16-100GH/55 16-100GH/57 16-100GH/79 16-10GH/79 16-10GH	78.00 110.00 88.00 88.00 48.00 48.00 98.00 75.00 98.00 75.00 98.00	M28-13LG M28-13GR M28-13GR M28-13GR M28-13GR M28-13GR M28-13GR M31-10GH M31-13GH M31-10GH M31-18ZGV M31-18GW M31-19GGR M31-19G	49.0 49.0 65.0 65.0 65.0 65.0 65.0 65.0 65.0 65	V3191 V319	C H, DRRDHHHP31 PWH, AA HRAA1AH31 HRAA1AH431 HRAA1AH431 HRAA1AH431 HRAA1AH431	58.00 55.00 55.00 85.00
SEMICONDUCTORS AAY12 0.28 BC182 0,10.	BD238 0.40	BFX88 0.25	TIP32C 0.42	D13-630GH D14-120GH08 D14-150GH D14-150GM	65.00 N 75.00 N	M19-103W M23-110GH M23-111W M23-111GH	68.0 68.0 68.0	M40-120W M43-12GM/01 M43-12LG/01	59.0	0 1844 0 55451G 0 9442E1		48.00 78.00 80.00 78.00
AC126 0.46 BC182 0.10 AC127 0.20 BC183 0.10 AC128 0.28 BC183 0.09 AC141 0.28 BC204 0.10 AC141K 0.34 BC209 0.13 AC142K 0.30 BC208 0.13 AC147 0.22 BC212 0.09 AC187 0.23 BC212 0.09 AC187 0.28 BC212 0.09 AC188 0.26 BC213 0.09 AC188 0.27 BC214 0.09 AC188 0.37 AC144 0.09 AC188 0.37 BC214 0.09 AC188 0.39 BC238 0.09 AC186 0.39 BC238 0.09	BD242 0.85 BD246 0.75 BD376 0.32 BD410 0.68 BD437 0.76 BD437 0.76 BD520 0.66 BD530 0.65 BD530 0.65 BD701 1.26 BD702 1.26 BD702 1.26 BD702 1.26 BD703 0.90 BD704 0.90 BD705 0.90 BD706 0.90 BD707 0.90	BFY50 0.21 BFY51 0.25 BFY52 0.25 BFY90 0.77 BLY46 1.75 BR100 0.26 BR101 0.46 BR303 0.85 BR303 0.85 BR304 1.16 BRY39 0.45 BT100A/020.85 BT106 1.40 BT116 1.20 BT119 3.15 BT106 1.40 BT119 1.65 BT106 1.69 BT119 1.65 BT106 1.69	TIP338 0.96 TIP348 0.96 TIP414 0.48 TIP41C 0.48 TIP42C 0.47 TIP47 0.86 TIP125 0.86 TIP125 0.86 TIP142 1.78 TIP146 2.78 TIP146 2.78 TIP146 2.98 TIP159 0.80 TIP125	D14-172GH/84 D14-172GR D14-173GH D14-173GH D14-173GH D14-173GR D14-181GH/98 D14-181GH/98 D14-181GM D14-181GM D14-182GH/98 D14-181GM D14-182GH/98 D14-200GA/50 D14-200GA/50 D14-200GM D14-210GH	88.00	#22-111LD #22-112GW #22-112GW #22-112GW #23-112LD #23-112LD #23-112LD #24-120GM #24-120GM #24-120GM #24-120LC #24-121GH #24-121GH #24-121UA #24-121UA #24-121UA #28-12LC #28-12LC #28-12LC	88.0 88.0 88.0 88.0 88.0 88.0 89.0 89.0	M44-120GR M47-25GR/22 M50-120GH M50-120GY M50-120LC M61-120W S6AB D S64/D-P7 SE42BP31AL SE5Fp31 T937 T948	66.0 66.0 65.0 65.0 65.0 75.0 45.0 65.1 65.1 65.1 65.1 65.1	95449 770963 0 0 0 0 0 0 0 0 0 0 0 0 0 0 0 0 0 0 0	HEADS Head everse Head RO-OPTICAL BAM 2 7M	78.00 79.80 1.80 3.80 2.96 22.00 19.00 29.00 24.00 38.00 28.00
AD161/2 0.80 BC251A 0.12 AF106 0.80 BC252A 0.16 AF114 1.96 BC258 0.26 AF121 0.50 BC258A 0.39	BF158 0.22 BF160 0.27 BF167 0.27 BF173 0.22	BU125 1.28 BU126 1.50 BU204 1.65 BU205 1.30	2N1711 0.30 2N2219 0.28 2N2905 0.40 2N3053 0.40	AA119 0.08 BA115 0.13	BY210-800 0.33 BY223 0.96	o 1N23C	2.95 B	5D 5.8ď	4Watt 2R4-10 7Watt R47-22 11 Watt 1R5-1	K 5K		0.20 0.20 0.25
AF124 0.86 BC284 0.30 AF125 0.38 BC300 0.30 AF126 0.32 BC301 0.30 AF127 0.86 BC303 0.28 AF139 0.40 BC307 0.29 AF150 0.80 BC307 0.29 AF150 0.80 BC327 0.10 AF178 1.96 BC327 0.10 AF178 1.96 BC328 0.10 AF180 0.42 BC337 0.10 AF190 0.42 BC337 0.10 AF190 0.42 BC337 0.10 AF190 0.42 BC347 0.13 AF190 BC491 0.35 AF102 2.96 BC476 0.20 BC107A 0.11 BC527 0.20 BC107B 0.11 BC547 0.10 BC108 0.10 BC548 0.10 BC108 0.11 BC549 0.10 BC108 0.12 BC559 0.14 BC109B 0.12 BC550 0.14 BC109B 0.12 BC557 0.06	BF177 0.36 BF179 0.26 BF179 0.34 BF180 0.29 BF181 0.29 BF182 0.29 BF183 0.29 BF184 0.28 BF185 0.28 BF195 0.11 BF195 0.11 BF196 0.15 BF197 0.15 BF197 0.16 BF197 0.16	BU208 1.30 BU208D 1.82 BU208D 1.85 BU328S 1.20 BU328S 1.50 BU407 1.24 BU500 2.25 BU508A 1.00 BU528	2N30564 0.89 2N3055 0.82 2N3702 0.19 2N3703 0.12 2N3706 0.12 2N3706 0.12 2N3706 0.12 2N3708 0.12 2N3708 0.12 2N373 2.76 2N373 2.76 2N373 2.76 2N373 1.36 2N373 1.36 2N373 1.36 2N379 1.36 2N379 0.60 2N4427 1.96 2N429 0.80 2N429 0.80 2N5495 0.46 2N5296 0.46 2N5496 0.46	BA145 0.16 BA148 0.17 BA154 0.06 BA156 0.18 BA157 0.30 BAX137 0.30 BAX137 0.30 BAX137 0.30 BX1121 0.70 BY121 0.10 BY123 0.11 BY123 0.15 BY133 0.45 BY164 0.45 BY176 1.20 BY179 0.63 BY182 0.55 BY184 0.35 BY189 0.35 BY189 0.35	BY298-400 0.2: BY310 0.2: BY310 0.2: BY310 0.2: BY35-600 0.8: BY35-600 0.8: BY35-600 0.8: BY35-600 0.1: BZY81 0.1: BZY81 0.1: BZY82 0.1: BZY83 0.1: BZY85 0.0: C945 0.1: BZY83 0.1: BZY85 0	2 1N23WE N4001 N4001 N4001 N4004 N4004 N4004 N4005 N4004 N4005 N4148 N4005 N5401 N5402 N5403 N5403 N5408 TT144 TT1	2.95 B. 2.295 O.04 B. 0.05 B. 0.05 B. 0.05 B. 0.02 B. 0.02 B. 0.02 B. 0.02 B. 0.02 B. 0.02 B. 0.12 O.13 S. 0.10 C.15 C.15 C.15 C.15 C.15 C.15 C.15 C.15	GG 0.38 H 0.70 IA 1.50 IA 1.50 IASKTD 0.40 IG 0.75 IOB 0.20 3B 0.50 4A 3.00 Pin CRT 0.95 Ivistor 2.95 Ital 0.38 IG10 35.00 IC5 1.75	ZENER D BZX61 6V2 7V5 8V; 11V 12V 13\ 18V 20V 22V 30V 33V 36\ 51V 56V 68V BZY88 2V7 3V 3V; 4V3 4V7 5V 6V8 7V5 6V 11V 12V 13' 20V 24V 27'	0.15 9V1 10V 15V 16V 124V 27V 39V 47V 75V 0.07 3V6 3V9 1 5V6 6V2 2 9V1 10V / 15V 18V	THERMIS VA1040 VA1040 VA1056S VA1104 VAT8650 VA1097 BATTER 7V Power batteris TR175 52.2 other price reques	0.23 0.23 0.70 0.46 0.25 RIES Mike es
BC114A 0.09 BC339/10 0.30 BC116A 0.15 BC139 0.24 BD113 0.42 BC139 0.28 BD132 0.42 BC139 0.29 BD132 0.42 BC139 0.29 BD132 0.40 BC149 0.24 BD132 0.40 BC149 0.24 BD132 0.40 BC149 0.24 BD132 0.40 BC149 0.24 BD132 0.30 BC149 0.24 BD133 0.30 BC149 0.24 BD133 0.30 BC149 0.24 BD134 0.30 BC149 0.12 BD139 0.32 BC147B 0.12 BD139 0.32 BC147B 0.12 BD139 0.32 BD140 0.30 BC149 0.09 BD140 0.30 BC149 0.09 BD150 0.29 BC150 0.29 BD150 0.85 BC157 0.12 BD150 0.85 BC157 0.19 BD203 0.76 BC1718 0.10 BD203 0.76 BC1718 0.10 BD203 0.78 BC1718 0.10 BD203 0.78 BC1728 0.10 BD202 0.45 BC173B 0.10 BD223 0.59 BC174A 0.09 BC232 0.38 BC174 0.15 BC232 0.38 BC174 0.15 BC233 0.38 BC174 0.15 BC233 0.38 BC177 0.15 BC233 0.38 BC177 0.15 BC233 0.38 BC177 0.15 BC233 0.40 BC233 0.40 BC237 0.40	BF239 0.28 BF271 0.28 BF271 0.28 BF273 0.18 BF336 0.34 BF337 0.29 BF338 0.37 BF362 0.36 BF371 0.28 BF362 0.36 BF371 0.28 BF364 0.19 BF422 0.32 BF423 0.26 BF457 0.32 BF467 0.68 BF595 0.23 BF868 0.30 BF891 1.76 BF742 0.35 BFR91 1.76 BF743 0.36 BF743 0.36 BF789 0.20 BFR90 0.30	MRF4237 3.48 MRF450A MRF453 17.80 MRF455 17.80 MRF455 17.80 MRF475 2.80 MRF475 12.80 MRF477 10.00 C016W 1.96 C029 2.28 C036 2	2SA715 0.80 2SC496 0.80 2SC496 0.80 2SC496 0.80 2SC51060 0.80 2SC11060 2SC11727 2.20 2SC11727 2.20 2SC11364 0.80 2SC11367 1.15 2SC1364 0.80 2SC1364 0.80 2SC1364 0.80 2SC1367 1.25 2SC195 2.86 2SC195 2.86 2SC195 1.95 2SC208	DECCA 100 DECCA 1700 M DECCA 1730 DECCA 1730 DECCA 2230 GEC 2040 GRUNDIG 1500 GRUNDIG 5010 2222 5011-6011 ITT CVC30 PHILIPS G8 PHILIPS G9 PHILIPS G11 PYE 725 RBMT20A TANDBERGE 5 TELEFUNKEN THORN 1590 THORN 9000 THORN 9000 THORN 9000 THORN MAIN TRANSFORME	0000 1 1 1 1 1 1 1 1 1 1 1 1 1 1 1 1 1	9.95 IT 8.95 R. 8.99	T CVC20 T CVC20 T CVC30 HILIPS G8 55 HILIPS G8 55 HORN 3000/3 HORN 3000/3 HORN 3000/3 HORN 9000 NIVERSAL T REPLACEMA ECCA 30 (400 ECCA 1700 (26 ECCA 80/100 ECCA 1700 (36 ECCA 180/100 ECCA 1700 (36 ECCA 180/100 ECCA 1100 (30) ECCA	RIPLER NT ELECTROLY ACOTORS 400/350V) (400/350V) (400/350V) (900/63V) 70/250V) NTOMETERS LPOTS DRIZONTAL POT SCIPPRE-SETS CE PRE-SETS	8.35 F 8.96 8.96 8.91 S 7.57 S 7.57 P 9.55.0 P 9.55.0 F 9.55.0 P 9.55.0 F 9	OAM CLEA REZE IT OLDA MOP WITCH CLE ID40 USH PUSH PUSH PUSH PECCA TC) YE IF GAIN NODE CAP PUSH ECCA ITT T C VC5 7 W HILIPS GB (C 1043/05 N C1043/05 N 22 20MM A 10MA-800 M 1-5AMP	MAINS SWITCE BEC. RANK, MODULE (27KV) BUTTON UNITY CVC206 WAY AY SS0)6 WAY ICAP TUNERS MULLARD NTI SURGE FUE 11 UICK BLOW FUE	THORN 1.02 6.99 0.59 0.59 0.59 14.49 8.65 8.65 8.25 8.25 8.25 8.25 8.25 8.25 8.25 8.2

Special 6.88 EBOC 7.88 EBW 7.88 EBW 8.80 EBC 8.80 EBC 8.80 EBC 9.80 E	TATITI 18.50 A1986 11.50 A2987 21.50 A2988 24.00 A298
	CXIII C C C C C C C C C C C C C C C C C
ses pocial yellow ses port 9 8.00 KT66 (SA 9.06 KT66 (SA 9.06 KT66 (SA 9.06 KT786 (SA 9.06 KT86 (SA	PROM OUR
PLESTO 4.985 PLESTO 2.985 PLESTO 2.985 PLESTO 2.985 PLESTO 2.985 PV32 0.90 PV32 0.90 PV32 0.90 PV32 0.90 PV32 0.90 PV32 0.90 PV38 0.90 P	M81009 8.50 A8100 9.50 A8100
TBL2-500 TD1-100A TD0-10F TD0-	000002-6 00003-100-100-100-100-100-100-100-100-10
7 1 1 1 1 1 1 1 1 1 1 1 1 1 1 1 1 1 1 1	U41 9.00 U42 9.
ESS A A F C C A F C C A F C C A F C C A F C C A F C C A F C C A F C C C A F C C C A F C C C A F C C C A F C C C A F C C C A F C C C A F C C C A F C C C C	1X28 1.40 2822 9.20 2823 2.20 2823 2.20 2824 2.20 2825 2
EEW6 1.50 6F1 2.00 6F2 1.00 6F	SANS 1.50 SANS 1
116.00 1.00 1.00 1.00 1.00 1.00 1.00 1.0	
ONE STATCOST 2.00 0.0	12A/J6 1.85 12A/J7 1.85 12BAA 1.86 12B
6211 6221 6350 6380 6887 6887 6887 7189 71199 7249 7249 7249 7246 7465 7465 7465 7465 7465 7465 7465 74	92AG 92AG 92AG 92AG 92AG 92AG 92AG 92AG
200000000000000000000000000000000000000	10.00 10.00

please mention AMATEUR RADIO when replying to any advertisement

L·E·T·T·E·R·S

SIC

Reading the article Justice/injustice in the February issue of Amateur Radio, I thought that it was two pages wasted that could have been put to more use on actual amature (sic) radio. It appears too one-sided as the police officers had no chance to put their views across, as this being a 'police matter' they are not permitted to do so. As for the RSGB, when they were in receipt of the information I should think they had 'second thoughts' about it and referred it to WP Basket.

However, as police transmissions were being interfered with on 24/1/80, it could have been construed that 'police officers were being obstructed in the course of their duty'. This gives them power of arrest of the offending person operating the transmitter. That person and equipment would be dealt with under that act and not the one relating to the amateur licence, as it would be the greater offence. The police officer involved would have had to examine the equipment to ascertain whether an offence had been committed or not and would not be inspecting the equipment with reference to the act concerning amateur licences.

G3XSE complained of being late for work after a 15 minute examination of his equipment. I wonder whether he was helpful to the police officer at the time? Had he insisted that a 'duly authorised person' was in attendance to ascertain whether his transmitter was at fault he could have been much later for work. To contact such a person and the travelling time involved to get to the scene with instruments could have taken an hour or more. There are not as many of them as there are police officers to uphold the law.

G3XSE goes on to say that he noticed that the lock of his vehicle no Jonger worked and presumed that the police had forced the vehicle door. Why would they force his door when they already had the vehicle keys in their possession?

I have written this letter as I have been asked my opinion on this matter by local radio amateurs, as they are aware that I am a retired police officer. In fact I served 30 years in the Police Force, the last ten of which I was communications officer in the Hertforshire (sic) constabulary.

I would like to point out that some radio equipment is advertised as capable of working out of band, ie 144-146 capable of 146-148MHz, which could bring it into frequencies used by the Home Office. If one was stopped and transmission in the latter frequencies could be demonstrated at the time, how would one explain it away?

As to the relationship between police officers and radio amateurs, there are many police radio amateur clubs, and many more police officers who are amateurs. Norfolk police encourage amateur co-operation and to my knowledge exercise emergency communications in this part of the country that are second to none.

R J Rogers G3LIA, Norfolk

NON EVENT

Did I go on the wrong day? Or maybe I'd walked into the wrong hall and was now in the Good Wine Exhibition (I wish I had been). All I can say is that as a citizen of Birmingham I feel very sorry for those dedicated amateurs who travelled from as far away as Edinburgh, Essex, Isle of Man and Canada!

I was not the only amateur to walk into that exhibition having paid a £2.50 entrance fee to walk out again having seen all the stalls and not found what I went for. It was not as though it was anything slightly unusual that I was looking for, just some 4000 series CMOS chips. Out of the twenty-five that I was looking for I only found one. Maybe we have moved into a new technological age where ICs are old-fashioned?

There could of course be another reason. It may be very nice for the RSGB to obtain the NEC for the exhibition but if they can't put up a display to match it then perhaps they

had better not bother. An opportunity like this has great potential but at the moment it just gives more and more reasons to run the RSGB down (and I am a member). Perhaps a marquee in Cannon Hill Park would be a better alternative?

It was not only the visitors who were complaining about the exhibition; some of the exhibitors declared that they most definitely would not be returning next year. I'm sure that there must have been somebody who enjoyed the rally – perhaps the woman selling tea and coffee? I wouldn't be surprised if she sold more than the exhibitors.

In addition I think some of the visitors had walked into the wrong hall. One little gem heard near the demonstration CW station was: 'Can you turn that off, it's starting to annoy some people?'

I realised that there were some people who weren't interested in construction and so only bought 'black boxes', but I didn't realise until then that some people left them in the boxes!

I'll be interested to see what happens there next year, but there again I won't be there so perhaps somebody could let me know. I will be too absorbed in my hobby of amateur radio.

Dave Rickwood G6UDM,

Birmingham

BRAINLESS

Last Sunday I was tuning around 2m SSB and on 144,480, as usual, there were two 'amateurs' who shouldn't have been there. Yes, they were amateurs; they had licences and callsigns, but obviously not brains.

There they were, nattering to each other across London. So what's wrong? 144,480MHz is the SSB and CW only section of the band – but these two were using FM.

One of the stations had a signal 18KHz wide; equivalent to 5 or 6 SSB signals! Both of these amateurs have held a licence for several years, but obviously not a band-plan.

Such selfishness is completely beyond my understanding – and to cap it all the signal wasn't just an FM signal 18KHz wide in the SSB sub-section, it also radiated equally in all directions!

I only ever operate 2m SSB but I wouldn't even dream of putting my nervous, neat, efficient, band-saving SSB signal in the FM section of the band, or one of their repeater inputs or outputs, or one of their S-channels... Mind you, with a channel spacing of 25KHz you could not only get eight of my SSB signals in there, but they probably wouldn't even notice me!

I have one request for these people: either play the game and abide by the band-plan or (if your only interest is chatting to your mate up the road) get yourself a CB rig.

It only leaves me now to thank you for a great mag.

David Goode G1MGV, Essex

RIDICULOUS

In reply to N Bristow's letter, Class B 10m FM, in the April issue – yes, of course 10m should be opened-up to class B licence holders, if only to get the band used. However, I feel that it should be all modes and all of the band as it is absolutely ridiculous for this large allocation of air space to be left virtually unused.

Even during good propagation periods the band is grossly under-used, and due to the present poor conditions you are lucky to hear anything from one day to the next in many areas.

This band is also the place for use by any proposed novice licence.

May I also take this opportunity to fire a shot at all the G3s, G4s and G8s etc who think the current RAE is too simple. It's an old saying that talk is cheaper than action and I wonder how many of them would volunteer to take the exam again!

When I was studying to take the exam my course tutor said, 'I'm glad it's you and not me' – an honest man.

By the way, I passed my RAE with relative ease, although I still enjoy tackling test papers.

Mind you, in my time I have been a pirate, an illegal CBer and a marine operator over the course of 30 years. J Halsey G1JBX, York





584 HAGLEY ROAD WEST, OLDBURY, WARLEY

VISA

021-421-8201/2 Ansaphone Cellnet Cembone D860 323056 Finance available Via Lombard Tricity



(P6 shown in horizontal halo format)



THE AMAZING NEW A.R.M.

Acclaimed for its rugged high quality engineering -6 modes of operation on or off vehicle (free space design)

Basic package £34.50 + £2.50

Complete package incl. Colinear Element £39.25 + £2.50 P&P

OTHER INNOVATIVE NEW **PRODUCTS AVAILABLE** AT RWC

- * Raycom Modular RF Power amplifiers
- ★ Raycom CB to 10 Meter conversion Boards
- ★ Super FT757GX Modification board
- * RF Power Transistors & Modules
- * Friendly Professional advice and
- * Hige Range of Amateur accessories in stock
- * Super deals on New and Secondhand equipment
- * Weekly special offers
- * RWC Credit Card Scheme WHO COULD ASK FOR MORE?

R WITHERS COMMUNCIATIONS STOCK CLEARANCE SPECIALS

* MORSE KEYS * MORSE TUTORS * AZTEC ANTENNAS * SUN MOBILE ANTENNAS * DATONG PRODUCTS * HF DIPOLES * TELESCOPIC DIPOLES * MORSE TAPES * GUTTER MOUNT KITS * POWER SUPPLIES * ANTENNA HARDWARD * SCANNING RECEIVERS * SCANNER DISCONES * G5 RV's * REVCO AERIALS * * MANY OTHER PRODUCTS ALWAYS IN

STOCK *

Send S.A.S.E. For latest stock and S/H list

A phone call will bring you a bargain list, second hand list and any information leaflets you require plus our credit card application form. Instant credit available for licensed amateurs. Ask for written details. Don't forget to call today.

EXPORT ENQUIRIES WELCOME, WE SPEAK GERMAN AND JAPANESE

RITTY and CW TRANSCEIVE with NO TERMINAL UNIT

This fantastic program interfaces direct with your rig, slashing the cost of previous systems. Split screen, type ahead, auto CR/LF, accurately preset baud rates and shifts (normal or reverse), QSO review, tracks and sends any CW speed up to 250wpm. Tape and kit for the very simple interface, including PCB and User Port connector, for only \$20. Ready-made interfaces available. For CBM64, BBC-B, VBIC20 (+ at least 8k). CW-only version for SPECTRUM (no interface needed, max speed 150wpm) £10.

And for CBM64, VIC20, BBC-B, SPECTRUM, ZX81-16k

Myrae Tutor Britain's best. Learn fast in easy stages from absolute beginner to over

40wpm. Join the hundreds who have succeeded with this program. Tape and full learning guide $\mathfrak{L}6$.

learning guide £5.

RAE Meths All the practice and testing you need. Tape and comprehensive reference sheet detailing all you need to know £8. VC20 needs expansion (any).

Don't let maths make you fail. PASS with this program.

Super's locator, logbook and contest log programs also available.

All programs are very easy to use and come with full instructions. Prices include p&p 1st Class by return, Add £1 per tape if outside UK or Ireland

technical software (AR)

From, Upper Liandwrog, Caernarfon, Gwynedd Ll.54 7RF. Tel: 0286 881886



DOUGL

* NEW CATALOGUE **NEW PRODUCTS** * NEW PRICES

For those of you who missed the NEC here are details of a few of the new products that we introduced.

70FM3B - The popular 70FM3 500 mW to 3 Watt 70cms power amplifier has been updated to have rf switched automatic PIN changeover. The board fits a standard miniature diecast box and is sufficiently compact to allow direct connection to your handheld's aerial socket. The module has facilities for line powering and has our standard 'straight through' mode with power supply disconnected.

AF1 - A small audio amplifier board consuming very low quiescent current. The unit is intended to complement the CWF1 CW filter where it would act as an audio buffer. The board also boasts an

externally activated mute circuit.

144 LIN30 — The popular 144 LIN25B linear has been updated to yield in excess of 30W for 3W drive at 145 MHZ.

* * Details of these and other new products are included in our 1985 catalogue. This will be posted to you on receipt of an A5 stamped self-addressed envelope. Kits are usually available by return of post but please allow 28 days for any unforeseen shortages. Please include £1.00 to cover order handling and postage. Our products are kits or assembled kits consisting of circuit board

and all components to mount on the board. We do not include external hardware such as boxes, connectors etc.

If your purchase does not work when assembled then apart from being surprised we will offer to service the module for a small charge depending on the complexity of the project. So please remember

ANYONE CAN SELL A KIT . . . REPUTATION SELLS OURS



UNIT 13, YOUNGS INDUSTRIAL ESTATE ALDERMASTON, READING RG7 4PQ TEL: (073 56) 71444 TX: 848702

KAGA 12" MONITORS	Min. rotary sw. 4p c/o 1/8" shaft	14/00 i 0 M 7.05 0 5 1
B/W or anti glare green screen 18MHz video band	Thorn 9000 TV audio o/p stage	
width composite video input. New uncased need	10m7 CERAMIC FILTER 50p 100/£20.00	100 270H
12V 1.3A supply callers only£45		390R 560R 620R 1K 1K2 2K2 3K3 3K9 10K
	6m or 9m CERAMIC FITLER 50p 100/£25.00	
ELMASET INSTRUMENT CASE	240v AC FAN 4.6" SQUARE NEW £5.50 (£1.60)	W23 or sim 9 watt 6 OF ONE VALUE for £1.00
300x133x217mm deep£10.00 ea (£1.50)	240/115v AC FAN 4.6" SQ. NEW £7.00 (£1.60)	
REGULATORS	BELLING-LEE 12-way block L1469 4/£1.00	1K 1K8 10K
LM317T Plastic T0220 variable£1.00	POTENTIOMETERS short spindle	
LM317 Hastic 10220 variable £1.00	2k5 10k 1m Lin – 25K Log5/£1	W24/ sim. 12 watt 4 OF ONE VALUE for £1.00
7812 Metal 12v 1A. £1.00	500k lin 500k log long spindle	R50 2R0 10R 18R 47R 68R 75R 82R 150R 180R 200R
7805/12/15/24 plastic	40KHZ ULTRASONIC TRANSDUCERS EX-EQPT.	270R 400R 620R 820R 1K
7905/12/15/24 plastic 50p	NO DATAPAIR/E1.00	DUOTO DELUGRO
CA3085 T099 Variable regulator £1.00	STICK-ON CABINET FEET 30/£1.00	PHOTO DEVICES
	T03 TRANSISTOR COVERS 10/£1.00	Slotted opto-switch OPCOA OPB815£1.30
EPROMS/MEMORIES	TRANSISTOR MOUNTING PADS T05/T018 £3/1K	2N5777 50p
27128-300nS £10.00	DIL REED RELAY 2 POLE N/O CONTACTS £1.00	TIL81 T018 Photo transistor£1.00
2764 INTEL/FUJITSU 300ns£4		TIL38 Infra red LED 2/50p 100/£16.00
2716, 2708, 1702 EX EQUIPMENT £2	RECTIFIERS	OPI2252 Opto isolator 50p
2732 EX EQPT		Photo diode 50p
2114 EX EQPT 60p 4116 EX EQPT 70p	120v 35A stud	MEL12 (Photo darlington base n/c) 50p
4164-200nS Texas new	12FR400 12A 400v small stud	RPY58A LDR 50p ORP12 LDR 85p
MC6810P £1.00	BY127 1200V 1.2A 10/£1.00	LEDs RED 3mm or 5mm 12/£1
DOWED TRANSISTANS	BY254 800v 3A	GREEN or YELLOW 3 or 5mm 10/£1 100/£6.50
POWER TRANSISTORS	BY255 1300v 3A	FLASHING RED 5mm 50p 100/£30.00
TIP141, 142, 147 £1 ea, TIP112, 125, 42B	1A 800v bridge rectifier4/£1.00	. C.S. HIVG HED SHIM SUP 100/E30.00
TIP35B £1.30 TIP35C £1.50	6A 100v bridge 50p	DIODES
SE9302 100V 10A DARL SIM TIP121	10A 600v bridge£1.50	
2N3055 Ex eqpt tested 4/£1.00 Plastic 3055 or 2955 equiv 50p	15A 100v bridge	1N4148
2N3773 NPN 25A 160V £1.80	25A 200v bridge £2.00 ea 10/£18.00	1N4004 or SD4 1A 300v
	25A 400v bridge £2.5010/£22.00	1N5401 3A 100V
DISPLAYS		BA1571A 400V Fast recovery
Futaba 4 digit clock, fluorescent display 5-LT 16	SCRs	BA159 1A 1000V Fast recovery 100/£3.50
£1.50	MCR72-6 400v £1 BTX95 800V 15A £1.50	
Futaba 8 digit calculator, fluorescent display 9CT-	35A 800v stud	MULTI TURN PRESETS
01-3L £1.50	Ç106D equiv. 4A 400v	10R 20R 100R 200R 500R
LCD Clock display 0.7" digits £3.00	2N5061 800mA 60V T092 4/£1.00	
Large LCD Clock display 1" digits £3.00	TICVIDED 04 400 T000 004	IC SOCKETS
7 seg 0.3" display comm cathode	TICV106D .8A 400v T092 3/£1100/£15.00	8-pin 12/£1; 14-pin 10/£1.00; 18/20-pin 7/£1; 100/£12;
QUARTZ HALOGEN LAMPS	MEU21 Prog. unijunction 3/£1.00	1k/£50; 22/28-pin 25p; 24-pin 25p; 100/£20; 1k/£100;
	TRIACE	40-pin 30p; 16-pin 12/£1; 100/£6
A1/216 24v 150w	TRIACS diacs 25p	TRIMMER CAPACITORS small
	TXAL225 8A 400V 5mA gate 2/£1.00 100/£35,00	TRIMMER CAPACITORS small
A1/216 24v 150w		
A1/216 24v 150w £2.25 H1 12v 55w (car spot) £1.25 MISCELLANEOUS	TXAL225 8A 400V 5mA gate 2/£1.00 100/£35,00	TRIMMER CAPACITORS small GREY 1.5-6.4pF GREEN 2-22pF 5 for 50p GREY larger type 2-25pF 5 for 50p
A1/216 24v 150w £2.25 H1 12v 55w (car spot) £1.25 MISCELLANEOUS NEW BRITISH TELECOM PLUG+LEAD £1.50 1.25" Panel Fuseholders 5/£1.00	TXAL225 8A 400V 5mA gate 2/£1.00	TRIMMER CAPACITORS small GREY 1.5-6.4pF GREEN 2-22pF 5 for 50p GREY larger type 2-25pF 5 for 50p SOLID STATE RELAYS NEW
A1/216 24v 150w £2.25 H1 12v 55w (car spot) £1.25 MISCELLANEOUS NEW BRITISH TELECOM PLUG+LEAD £1.50 1.25" Panel Fuseholders 5/£1.00 5.25" floopy discs Verbatim DSDD 10/£20 (c1)	TXAL225 8A 400V 5mA gate 2/£1.00	TRIMMER CAPACITORS small GREY 1.5-6.4pF GREEN 2-22pF 5 for 50p GREY larger type 2-25pF 5 for 50p
A1/216 24v 150w £2.25 H1 12v 55w (car spot) £1.25 MISCELLANEOUS NEW BRITISH TELECOM PLUG+LEAD £1.50 1.25" Panel Fuseholders 5/£1.00 5.25" floppy discs Verbatim DSDD 10/£20 (£1) MAINS ROCKER SWITCHES 6A SPST 5/£1	TXAL225 8A 400V 5mA gate 2/£1.00	TRIMMER CAPACITORS small GREY 1.5-6.4pF GREEN 2-22pF 5 for 50p GREY larger type 2-25pF 5 for 50p SOLID STATE RELAYS NEW 10A 250v AC
A1/216 24v 150w £2.25 H1 12v 55w (car spot) £1.25 MISCELLANEOUS NEW BRITISH TELECOM PLUG+LEAD £1.50 1.25" Panel Fuseholders 5/£1.00 5.25" floppy discs Verbatim DSDD 10/£20 (£1) MAINS ROCKER SWITCHES 6A SPST 5/£1 4700µF 63v ITT 10A RIPPLE £1	TXAL225 8A 400V 5mA gate 2/£1.00	TRIMMER CAPACITORS small GREY 1.5-6.4pF GREEN 2-22pF 5 for 50p GREY larger type 2-25pF 5 for 50p SOLID STATE RELAYS NEW 10A 250v AC Zero voltage switching Control voltage 8-28v DC 52 50
A1/216 24v 150w £2.25 H1 12v 55w (car spot) £1.25 MISCELLANEOUS NEW BRITISH TELECOM PLUG+LEAD £1.50 1.25" Panel Fuseholders 5/£1.00 5.25" floppy discs Verbatim DSDD 10/£20 (£1) MAINS ROCKER SWITCHES 6A SPST 5/£1 4700µF 63v ITT 10A RIPPLE £1 1000µ100V SPRAQUE 36 D £4.00(£1.50)	TXAL225 8A 400V 5mA gate 2/£1.00	TRIMMER CAPACITORS small GREY 1.5-6.4pF GREEN 2-22pF 5 for 50p GREY larger type 2-25pF 5 for 50p SOLID STATE RELAYS NEW 10A 250v AC Zero voltage switching Control voltage 8-28v DC 52 50
A1/216 24v 150w £2.25 H1 12v 55w (car spot) £1.25 MISCELLANEOUS NEW BRITISH TELECOM PLUG+LEAD £1.50 1.25" Panel Fuseholders 5/£1.00 £1.50 1.25" Panel Fuseholders 5/£1.00 £1.50 HAINS ROCKER SWITCHES 6A SPST 5/£1 4700μ 63v 1TT 10A RIPPLE £1 1000μ100V SPRAQUE 36 D £4.00(£1.50) STAINLESS STEEL HINGES 14.5" BY 1" OPEN £1.00	TXAL225 8A 400V 5mA gate 2/£1.00 100/£35.00 25A 400V ex eqpt. tested £1.50 CONNECTORS (EX EQPT. price per pair) 10'9-way £1:15-way £1.50; 25-way £2.00 37-way £2: 50-way £3.50; covers 50p ea NEW 25-way PCB SKT. STRAIGHT £1.00 D9 PCB PLUG 90 deg £1.50	TRIMMER CAPACITORS small GREY 1.5-6.4pF GREEN 2-22pF 5 for 50p GREY larger type 2-25pF 5 for 50p SOLID STATE RELAYS NEW 10A 250v AC Zero voltage switching Control voltage 8-28v DC 2.50 VARIAC 0 to 130v 6A new uncased 56.00 (£2)
A1/216 24v 150w £2.25 H1 12v 55w (car spot) £1.25 MISCELLANEOUS NEW BRITISH TELECOM PLUG+LEAD £1.50 1.25" Panel Fuseholders 5/£1.00 5.25" floppy discs Verbatim DSDD 10/£20 (£1) MAINS ROCKER SWITCHES 6A SPST 5/£1 4700µF 63v ITT 10A RIPPLE £1 1000µ100V SPRAQUE 36 D £4.00(£1.50)	TXAL225 8A 400V 5mA gate 2/£1.00 100/£35.00 25A 400V ex eqpt. tested £1.50 CONNECTORS (EX EQPT. price per pair) 'D' 9-way £1; 15-way £1.50; 25-way £2; 50-way £3.50; covers 50p ea NEW 25-way PCB SKT. STRAIGHT £1.00 D9 PCB PLUG 90 deg £1.50 0.1" double sided edge connector, 32-way ideal	TRIMMER CAPACITORS small GREY 1.5-6.4pF GREEN 2-22pF 5 for 50p GREY larger type 2-25pF 5 for 50p SOLID STATE RELAYS NEW 10A 250v AC Zero voltage switching Control voltage 8-28v DC £2.50 VARIAC 0 to 130v 6A new uncased £6.00 (£2) POLYESTER/POLYCARB CAPS
A1/216 24v 150w £2.25 H1 12v 55w (car spot) £1.25 MISCELLANEOUS NEW BRITISH TELECOM PLUG+LEAD £1.50 1.25" Panel Fuseholders 5/£1.00 5.25" floppy discs Verbatim DSDD 10/£20 (£1) MAINS ROCKER SWITCHES 6A SPST 5/£1 4700μF 63v ITT 10A RIPPLE £1 1000μ100V SPRAQUE 36 D £4.00(£1.50) STAINLESS STEEL HINGES 14.5" BY 1" OPEN £1.00 each 10/£7.00	TXAL225 8A 400V 5mA gate 2/£1.00 100/£35.00 25A 400V ex eqpt. tested £1.50 CONNECTORS (EX EOPT. price per pair) 'D' 9-way £1; 15-way £1.50; 25-way £2.00 37-way £2; 50-way £3.50; covers 50p ea NEW 25-way PCB SKT. STRAIGHT £1.00 D9 PCB PLUG 90 deg £1.50 0.1" double sided edge connector, 32-way ideal ZX81/SPECTRUM £1.50	TRIMMER CAPACITORS small GREY 1.5-6.4pF GREEN 2-22pF 5 for 50p GREY larger type 2-25pF 5 for 50p SOLID STATE RELAYS NEW 10A 250v AC Zero voltage shicking Control voltage 8-28v DC £2.50 VARIAC 0 to 130v 6A new uncased £6.00 (£2) POLYESTER/POLYCARB CAPS 10n/15n/22n/33/47n/68n 10mm rad 100/£3.00
A1/216 24v 150w £2.25 H1 12v 55w (car spot) £1.25 MISCELLANEOUS NEW BRITISH TELECOM PLUG+LEAD £1.50 1.25" Panel Fuseholders 5/£1.00 5.25" floppy discs Verbatim DSDD 10/£20 (£1) MAINS ROCKER SWITCHES 6A SPST 5/£1 4700μF 63v ITT 10A RIPPLE £1 1000μ100V SPRAQUE 36 D £4.00(£1.50) STAINLESS STEEL HINGES 14.5" BY 1" OPEN £1.00 each 10/£7.00 MAINS TRANSIENT SUPPRESSORS 245v 3/£1.00	TXAL225 8A 400V 5mA gate 2/£1.00 100/£35.00 25A 400V ex eqpt. tested £1.50 CONNECTORS (EX EOPT. price per pair) 'D' 9-way £1; 15-way £1.50; 25-way £2.00 37-way £2; 50-way £3.50; covers 50p ea NEW 25-way PCB SKT. STRAIGHT £1.00 D9 PCB PLUG 90 deg £1.50 0.1" double sided edge connector, 32-way ideal ZX81/SPECTRUM £1.50	TRIMMER CAPACITORS small GREY 1.5-6.4pF GREEN 2-22pF 5 for 50p GREY larger type 2-25pF 5 for 50p SOLID STATE RELAYS NEW 10A 250v AC Zero voltage switching Control voltage 8-28v DC 2.50 VARIAC 0 to 130v 6A new uncased 56.00 (£2) POLYESTER/POLYCARB CAPS 10n/15n/22n/33/47n/68n 10mm rad 100/€3.00 100N 250V radial 10mm 100/€3 1000/€3.00
A1/216 24v 150w £2.25 H1 12v 55w (car spot) £1.25 MISCELLANEOUS NEW BRITISH TELECOM PLUG+LEAD £1.50 1.25" Panel Fuseholders 5/£1.00 5.25" floppy discs Verbatim DSDD 10/£20 (£1) MAINS ROCKER SWITCHES 6A SPST 5/£1 4700μF 63v ITT 10A RIPPLE £1 1000μ100V SPRAQUE 36 D £4.00(£1.50) STAINLESS STEEL HINGES 14.5" BY 1" OPEN £1.00 each 10/£7.00 MAINS TRANSIENT SUPPRESSORS 245v 3/£1.00 TOK KEY SWITCH 2 POLE 3 KEYS – ideal for	TXAL225 8A 400V 5mA gate 2/£1.00 100/£35.00 25A 400V ex eqpt. tested £1.50 CONNECTORS (EX EOPT. price per pair) 'D' 9-way £1; 15-way £1.50; 25-way £2.00 37-way £2; 50-way £3.50; covers 50p ea NEW 25-way PCB SKT. STRAIGHT £1.00 D9 PCB PLUG 90 deg £1.50 0.1" double sided edge connector, 32-way ideal ZX81/SPECTRUM £1.50 0.1" d/sided pcb plug 24+25-way £1.50	TRIMMER CAPACITORS small GREY 1.5-6.4pF GREEN 2-22pF 5 for 50p GREY larger type 2-25pF 5 for 50p SOLID STATE RELAYS NEW 10A 250v AC Zero voltage switching Control voltage 8-28v DC £2.50 VARIAC 0 to 130v 6A new uncased £6.00 (£2) POLYESTER/POLYCARB CAPS 10n/15n/22n/33/47n/68n 10mm rad 100/£3.00 100N 250V radial 10mm 100/£3 1000/£25.00 105 P/Carb 15mm rad 100/£7.00 (£1)
A1/216 24v 150w £2.26 H1 12v 55w (car spot) £1.25 MISCELLANEOUS NEW BRITISH TELECOM PLUG+LEAD £1.50 1.25" Panel Fuseholders 5/£1.00 5.25" floppy discs Verbatim DSDD 10/£20 (£1) MAINS ROCKER SWITCHES 6A SPST 5/£1 4700μF 63v ITT 10A RIPPLE £1 1000μ100V SPRAQUE 36 D £4.00(£1.50) STAINLESS STEEL HINGES 14.5" BY 1" OPEN £1.00 each 10/£7.00 MAINS TRANSIENT SUPPRESSORS 245v 3/£1.00 TOK KEY SWITCH 2 POLE 3 KEYS — ideal for car/home alarms £3 £100+ £2.00	TXAL225 8A 400V 5mA gate 2/£1.00 100/£35.00 25A 400V ex eqpt. tested £1.50 CONNECTORS (EX EQPT. price per pair) 10 9-way £1; 15-way £1.50; 25-way £2.00 37-way £2; 50-way £3.50; covers 50p ea NEW 25-way PCB SKT. STRAIGHT £1.00 D9 PCB PLUG 90 deg £1.50 0.1" double sided edge connector, 32-way ideal ZX81/SPECTRUM £1.50 0.1" d/sided pcb plug 24+25-way £1.50 2 pole sub min. connectors ideal radio control RS	TRIMMER CAPACITORS small GREY 1.5-6.4pF GREEN 2-22pF 5 for 50p GREY larger type 2-25pF 5 for 50p SOLID STATE RELAYS NEW 10A 250v AC Zero voltage switching Control voltage 8-28v DC £2.50 VARIAC 0 to 130v 6A new uncased £6.00 (£2) POLYESTER/POLYCARB CAPS 10n/15n/22n/33/47n/68n 10mm rad 100/£3.00 100N 250V radial 10mm 100/£3 1000/£25.00 105 P/carb 15mm rad 100/£7.00 (£1) 2u2 150V rad 22mm 100/£7.00 (£1) 2u2 150V rad 22mm 100/£10.00 (£1.50) 4/70n 250v AC X rated rad 4/£1.00
A1/216 24v 150w £2.25 H1 12v 55w (car spot) £1.25 MISCELLANEOUS NEW BRITISH TELECOM PLUG+LEAD 5/51.00 1.25" Panel Fuseholders 5/51.00 5.25" floppy discs Verbatim DSDD 10/E20 (Σ1) MAINS ROCKER SWITCHES 6A SPST 5/Σ1 4700μ F 63v 11T 10A RIPPLE £1 1000μ100V SPRAQUE 36 D £4.00(Σ1.50) STAINLESS STEEL HINGES 14.5" BY 1" OPEN Σ1.00 each 10/E7.00 MAINS TRANSIENT SUPPRESSORS 245v 3/Σ1.00 TOK KEY SWITCH 2 POLE 3 KEYS – ideal for car/home alarms Σ3 Σ100+ £2.00 12v 1.2w small wire ended lamps fit AUDI/VW TR7	TXAL225 8A 400V 5mA gate 2/£1.00 100/£35.00 25A 400V ex eqpt. tested £1.50 CONNECTORS (EX EOPT. price per pair) 'D' 9-way £1; 15-way £1.50; 25-way £2.00 37-way £2; 50-way £3.50; covers 50p ea NEW 25-way PCB SKT. STRAIGHT £1.00 D9 PCB PLUG 90 deg £1.50 0.1" double sided edge connector, 32-way ideal ZX81/SPECTRUM £1.50 0.1" d/sided pcb plug 24+25-way £1.50	TRIMMER CAPACITORS small GREY 1.5-6.4pF GREEN 2-22pF 5 for 50p GREY larger type 2-25pF 5 for 50p SOLID STATE RELAYS NEW 10A 250v AC Zero voltage switching Control voltage 8-28v DC £2.50 VARIAC 0 to 130v 6A new uncased £6.00 (£2) POLYESTER/POLYCARB CAPS 10n/15n/22n/33/47n/68n 10mm rad 100/£3.00 100N 250V radial 10mm 100/£3 1000/£25.00 105 P/Carb 15mm rad 100/£7.00 (£1) 2u2 160v rad 22mm 100/£10.00 (£1.50) 470n 250v AC X rated rad 4/£1.00
A1/216 24v 150w £2.26 H1 12v 55w (car spot) £1.25 MISCELLANEOUS NEW BRITISH TELECOM PLUG+LEAD £1.50 1.25" Panel Fuseholders 5/£1.00 5.25" floppy discs Verbatim DSDD 10/£20 (£1) MAINS ROCKER SWITCHES 6A SPST 5/£1 4700μF 63v ITT 10A RIPPLE £1 1000μ100V SPRAQUE 36 D £4.00(£1.50) STAINLESS STEEL HINGES 14.5" BY 1" OPEN £1.00 each 10/£7.00 MAINS TRANSIENT SUPPRESSORS 245v 3/£1.00 TOK KEY SWITCH 2 POLE 3 KEYS - ideal for car/home alarms £3 £100+ £2.00 12v 1.2w small wire ended lamps fit AUDI/VW TR7 VOLVO SAAB 10/£1.00	TXAL225 8A 400V 5mA gate 2/£1.00 100/£35.00 25A 400V ex eqpt. tested £1.50 CONNECTORS (EX EQPT. price per pair) 10'9-way £1; 15-way £1.50; 25-way £2.00 37-way £2; 50-way £3.50; covers 50p ea NEW 25-way PCB SKT. STRAIGHT £1.00 D9 PCB PLUG 90 deg £1.50 0.1" double sided edge connector, 32-way ideal 7X81/SPECTRUM £1.50 0.1" d/sided pcb plug 24+25-way £1.50 2 pole sub min. connectors ideal radio control RS 466/472/488/343 5 pairs £2.00	TRIMMER CAPACITORS small GREY 1.5-6.4pF GREEN 2-22pF 5 for 50p GREY larger type 2-25pF 5 for 50p SOLID STATE RELAYS NEW 10A 250V AC Zero voltage switching Control voltage 8-28v DC £2.50 VARIAC 0 to 130V 6A new uncased £6.00 (£2) POLYESTER/POLYCARB CAPS 10n/15n/22n/33/47n/68n 10mm rad 100/£3.00 100N 250V radial 10mm 100/£3 1000/£25.00 105 P/carb 15mm rad 100/£7.00 (£1) 2u2 160V rad 22mm 100/£1.00 23n/47n 250V AC X rated rad 15mm 10/£1.00 33n/47n 250V AC X rated rad 15mm 10/£1.00 10n 250V AC X rated rad 15mm 10/£1.00
A1/216 24v 150w	TXAL225 8A 400V 5mA gate 2/£1.00 100/£35.00 25A 400V ex eqpt. tested £1.50 CONNECTORS (EX EQPT. price per pair) 10'9-way £1; 15-way £1.50; 25-way £2.00 37-way £2; 50-way £3.50; covers 50p ea NEW 25-way PCB SKT. STRAIGHT £1.00 D9 PCB PLUG 90 deg £1.50 0.1" double sided edge connector, 32-way ideal 7X81/SPECTRUM £1.50 0.1" d/sided pcb plug 24+25-way £1.50 2 pole sub min. connectors ideal radio control RS 466/472/488/343 5 pairs £2.00	TRIMMER CAPACITORS small GREY 1.5-6.4pF GREEN 2-22pF 5 for 50p GREY larger type 2-25pF 5 for 50p SOLID STATE RELAYS NEW 10A 250v AC Zero voltage switching Control voltage 8-28v DC £2.50 VARIAC 0 to 130v 6A new uncased £6.00 (£2) POLYESTER/POLYCARB CAPS 10n/15n/22n/33/47n/68n 10mm rad 100/£3.00 100N 250V radial 10mm 100/£3 1000/£25.00 105 P/Carb 15mm rad 100/£7.00 (£1) 2u2 160v rad 22mm 100/£10.00 (£1.50) 470n 250v AC X rated rad 4/£1.00
A1/216 24v 150w £2.28 H1 12v 55w (car spot) £1.25 MISCELLANEOUS NEW BRITISH TELECOM PLUG+LEAD	TXAL225 8A 400V 5mA gate 2/£1.00 100/£35.00 25A 400V ex eqpt. tested £1.50 CONNECTORS (EX EQPT. price per pair) 'D' 9-way £1; 15-way £1.50; 25-way £2.00 37-way £2; 50-way £3.50; covers 50p ea NEW 25-way PCB SKT. STRAIGHT £1.00 D9 PCB PLUG 90 deg £1.50 0.1" double sided edge connector, 32-way ideal ZX81/SPECTRUM £1.50 0.1" d/sided pcb plug 24+25-way £1.50 2 pole sub min. connectors ideal radio control RS 466/472/488/343 5 pairs £2.00	TRIMMER CAPACITORS small GREY 1.5-6.4pF GREEN 2-22pF 5 for 50p GREY larger type 2-25pF 5 for 50p SOLID STATE RELAYS NEW 10A 250v AC Zero voltage switching Control voltage 8-28v DC £2.50 VARIAC 0 to 130v 6A new uncased £6.00 (£2) POLYESTER/POLYCARB CAPS 100/157/22n/33/47n/68n 10mm rad 100/£3.00 100N 250V radial 10mm 100/£3 1000/£25.00 105 P/carb 15mm rad 100/£7.00 (£1) 222 180v rad 22mm 100/£1.00 105 V rad 22mm 100/£1.00 33n/47n 250v AC X rated rad 15mm 10/£1.00 310 250v AC X rated rad 15mm 10/£1.00 100 250v AC X rated rad 15mm 10/£1.00 100 250v AC X rated rad 15mm 10/£1.00
### A1/216 24v 150w ### £2.25 ### E2.25 ### E2.25 ### £2.50 ### E2.25 #### E2.25 #### E2.25 ### E2.25 #### E2.25 ##### E2.25 ##### E2.25 ###################################	TXAL225 8A 400V 5mA gate 2/£1.00 100/£35.00 25A 400V ex eqpt. tested £1.50 CONNECTORS (EX EQPT. price per pair) 'D' 9-way £1; 15-way £1.50; 25-way £2.00 37-way £2; 50-way £3.50; covers 50p ea NEW 25-way PCB SKT. STRAIGHT £1.00 D9 PCB PLUG 90 deg £1.50 0.1" double sided edge connector, 32-way ideal ZX81/SPECTRUM £1.50 0.1" d/sided pcb plug 24+25-way £1.50 2 pole sub min. connectors ideal radio control RS 466/472/488/343 5 pairs £2.00 IDC CONNECTORS 25 WAY 'D' PLG or SKT 37 'D' PLUG ea £2.00	TRIMMER CAPACITORS small GREY 1.5-6.4pF GREEN 2-22pF 5 for 50p GREY larger type 2-25pF 5 for 50p SOLID STATE RELAYS NEW 10A 250v AC Zero voltage switching Control voltage 8-28v DC £2.50 VARIAC 0 to 130v 6A new uncased £6.00 (£2) POLYESTER/POLYCARB CAPS 10n/15n/22n/33/47n/68n 10mm rad 100/£3.00 100N 250v radial 10mm 100/£3 1000/£25.00 1u5 P/carb 15mm rad 100/£7.00 (£1) 2u2 160v rad 22mm 100/£10.00 (£1.50) 470n 250v AC X rated rad 15mm 10/£1.00 100 1250v AC X rated rad 15mm 10/£1.00 100 1250v AC X rated rad 10mm 10/£1.00 100 1000 SPRAGUE axial 10/£1 100/£6.00 BEAD THERMISTORS GLASS BEAD NTC Res @ 20°C 800
A1/216 24v 150w	TXAL225 8A 400V 5mA gate 2/£1.00 100/£35.00 25A 400V ex eqpt. tested £1.50 CONNECTORS (EX EQPT. price per pair) 'D' 9-way £1; 15-way £1.50; 25-way £2.00 37-way £2; 50-way £3.50; covers 50p ea NEW 25-way PCB SKT. STRAIGHT £1.00 D9 PCB PLUG 90 deg £1.50 0.1" double sided edge connector, 32-way ideal ZX81/SPECTRUM £1.50 0.1" d/sided pcb plug 24+25-way £1.50 2 pole sub min. connectors ideal radio control RS 466/472/488/343 5 pairs £2.00 IDC CONNECTORS 25 WAY 'D' PLG or SKT 37 'D' PLUG ea £2.00 20-WAY SOCKET (BBC USER PORT) £1.00	TRIMMER CAPACITORS small GREY 1.5-6.4pF GREEN 2-22pF 5 for 50p GREY larger type 2-25pF 5 for 50p SOLID STATE RELAYS NEW 10A 250V AC Zero voltage switching Control voltage 8-28v DC £2.50 VARIAC 0 to 130V 6A new uncased £6.00 (£2) POLYESTER/POLYCARB CAPS 10n/15n/22n/33/47n/68n 10mm rad 100/£3.00 100N 250V radial 10mm 100/£3 1000/£25.00 1u5 P/carb 15mm rad 100/£7.00 (£1) 2u2 160V rad 22mm 100/£7.00 (£1) 2u2 160V rad 22mm 100/£1.00 33n/47n 250V AC X rated rad 15mm 10/£1.00 10n 250V AC X rated rad 15mm 10/£1.00 10n 250V AC X rated rad 15mm 10/£1.00 10n 250V AC X rated rad 10mm 10/£1.00 10n 600V SPRAGUE axial 10/£1 100/£6.00 BEAD THERMISTORS GLASS BEAD NTC Res @ 20°C 80p
### A1/216 24v 150w ### E2.28 ### 12v 55w (car spot) ### £1.25 ### MISCELLANEOUS* NEW BRITISH TELECOM PLUG+LEAD ### 5/51.00 1.25° Panel Fuseholders 5/61.00 5.25° floopy discs Verbatim DSDD 10/620 (£1) MAINS ROCKER SWITCHES 6A SPST 5/61 4700 ### 63v ITT 10A RIPPLE £1 1000 ### 100 *## 10	TXAL225 8A 400V 5mA gate 2/£1.00 100/£35.00 25A 400V ex eqpt. tested £1.50 CONNECTORS (EX EOPT. price per pair) 'D' 9-way £1; 15-way £1.50; 25-way £2.00 37-way £2; 50-way £3.50; covers 50p ea NEW 25-way PCB SKT. STRAIGHT £1.00 D9 PCB PLUG 90 deg £1.50 0.1" double sided edge connector, 32-way ideal ZX81/SPECTRUM £1.50 2 pole sub min. connectors ideal radio control RS 466/472/488/343 5 pairs £2.00 IDC CONNECTORS 25 WAY 'D' PLG or SKT 37 'D' PLUG ea £2.00 20-WAY SOCKET (BBC USER PORT) £1.50 26-WAY SOCKET (BBC USER PORT) £1.50 26-WAY SOCKET (BBC PRINTER) £1.50	TRIMMER CAPACITORS small GREY 1.5-6.4pF GREEN 2-22pF 5 for 50p GREY larger type 2-25pF 5 for 50p SOLID STATE RELAYS NEW 10A 250v AC Zero voltage switching Control voltage 8-28v DC £2.50 VARIAC 0 to 130v 6A new uncased £6.00 (£2) POLYESTER/POLYCARB CAPS 10n/15n/22n/33/47n/68n 10mm rad 100/£3.00 100N 250v radial 10mm 100/£3 1000/£25.00 1u5 P/carb 15mm rad 100/£7.00 (£1) 2u2 160v rad 22mm 100/£10.00 (£1.50) 470n 250v AC X rated rad 15mm 10/£1.00 100 1250v AC X rated rad 15mm 10/£1.00 100 1250v AC X rated rad 10mm 10/£1.00 100 1000 SPRAGUE axial 10/£1 100/£6.00 BEAD THERMISTORS GLASS BEAD NTC Res @ 20°C 800
### ### #############################	TXAL225 8A 400V 5mA gate 2/£1.00 100/£35.00 25A 400V ex eqpt. tested £1.50 CONNECTORS (EX EOPT. price per pair) 'D' 9-way £1; 15-way £1.50; 25-way £2.00 37-way £2; 50-way £3.50; covers 50p ea NEW 25-way PCB SKT. STRAIGHT £1.00 D9 PCB PLUG 90 deg £1.50 0.1" double sided edge connector, 32-way ideal ZX81/SPECTRUM £1.50 0.1" d/sided pcb plug 24+25-way £1.50 2 pole sub min. connectors ideal radio control RS 466/472/488/343 5 pairs £2.00 IDC CONNECTORS 25-WAY 'D' PLUG ea £2.00 20-WAY SOCKET (BBC USER PORT) £1.50 24-WAY SOCKET (BBC USER PORT) £1.50 34-WAY SOCKET (BBC DISC DRIVE) £2.00	TRIMMER CAPACITORS small GREY 1.5-6.4pF GREEN 2-22pF 5 for 50p GREY larger type 2-25pF 5 for 50p SOLID STATE RELAYS NEW 10A 250v AC Zero voltage switching Control voltage 8-28v DC £2.50 VARIAC 0 to 130v 6A new uncased £6.00 (£2) POLYESTER/POLYCARB CAPS 10n/15n/22n/33/47n/68n 10mm rad 100/£3.00 100N 250v radial 10mm 100/£3 1000/£25.00 1u5 P/carb 15mm rad 100/£7.00 (£1) 2u2 160v rad 22mm 100/£10.00 (£1.50) 470n 250v AC X rated rad 15mm 10/£1.00 33n/47n 250v AC X rated rad 15mm 10/£1.00 10n 680v SPRAGUE axial 10/£1 100/£80.00 BEAD THERMISTORS GLASS BEAD NTC Res @ 20°C 80p 250R 1K2 50K 220K 1M4 R53 THERMISTOR £2.00
A1/216 24v 150w	TXAL225 8A 400V 5mA gate 2/£1.00 100/£35.00 25A 400V ex eqpt. tested £1.50 CONNECTORS (EX EOPT. price per pair) 'D' 9-way £1; 15-way £1.50; 25-way £2.00 37-way £2; 50-way £3.50; covers 50p ea NEW 25-way PCB SKT. STRAIGHT £1.00 D9 PCB PLUG 90 deg £1.50 0.1" double sided edge connector, 32-way ideal ZX81/SPECTRUM £1.50 2 pole sub min. connectors ideal radio control RS 466/472/488/343 5 pairs £2.00 IDC CONNECTORS 25 WAY 'D' PLG or SKT 37 'D' PLUG ea £2.00 20-WAY SOCKET (BBC USER PORT) £1.50 26-WAY SOCKET (BBC USER PORT) £1.50 26-WAY SOCKET (BBC PRINTER) £1.50	TRIMMER CAPACITORS small GREY 1.5-6.4pF GREEN 2-22pF 5 for 50p GREY larger type 2-25pF 5 for 50p SOLID STATE RELAYS NEW 10A 250v AC Zero voltage switching Control voltage 8-28v DC £2.50 VARIAC 0 to 130v 6A new uncased £6.00 (£2) POLYESTER/POLYCARB CAPS 10n/15n/22n/33/47n/68n 10mm rad 100/€3.00 100N 250v radial 10mm 100/£3 1000/€25.00 105 P/carb 15mm rad 100/£7.00 (£1) 2u2 160v rad 22mm 100/£10.00 (£1.50) 470n 250v AC X rated rad 15mm 10/£1.00 100n 630v SPRAGUE axial 10/£1 100/£0.00 BEAD THERMISTORS GLASS BEAD NTC Res @ 20°C 80p 250R 1K2 50K 220K 1M4 R53 THERMISTOR £2.00 BEAD TANTALUM CAPS
A1/216 24v 150w	TXAL225 8A 400V 5mA gate 2/£1.00 100/£35.00 25A 400V ex eqpt. tested £1.50 CONNECTORS (EX EQPT. price per pair) 'D' 9-way £1; 15-way £1.50; 25-way £2.00 37-way £2; 50-way £3.50; covers 50p ea NEW 25-way PCB SKT. STRAIGHT £1.00 D9 PCB PLUG 90 deg £1.50 0.1" double sided edge connector, 32-way ideal ZX81/SPECTRUM £1.50 0.1" d/sided pcb plug 24+25-way £1.50 2 pole sub min. connectors ideal radio control RS 466/472/488/343 5 pairs £2.00 IDC CONNECTORS 25-WAY 'D' PLUG ea £2.00 20-WAY SOCKET (BBC USER PORT) £1.00 26-WAY SOCKET (BBC PRINTER) £1.50 34-WAY SOCKET (BBC DISC DRIVE) £2.00 40-WAY SOCKET (BBC DISC DRIVE) £2.00	TRIMMER CAPACITORS small GREY 1.5-6.4pF GREEN 2-22pF 5 for 50p GREY larger type 2-25pF 5 for 50p SOLID STATE RELAYS NEW 10A 250V AC Zero voltage switching Control voltage 8-28v DC £2.50 VARIACO to 130V 6A new uncased £6.00 (£2) POLYESTER/POLYCARB CAPS 1001/251/2021/303/47n/68n 10mm rad 1001/23.00 100N 250V radial 10mm 100/£3 1000/£25.00 1105 P/carb 15mm rad 1001/27.00 (£1) 202 160V rad 22mm 1001/25 100 (£1) 370 / 250V AC X rated rad 15mm 100/£1.00 (33n/47n 250V AC X rated rad 15mm 10/£1.00 10n 250V AC X rated rad 10mm 100/£1.00 (100 650V SPRAGUE axial 10/£1 100/£6.00 BEAD THERMISTORS GLASS BEAD NTC Res (20°C 80p 250R 1K2 50K 220K 1M4 853 THERMISTOR £2.00 BEAD TANTALUM CAPS 608 25V 47U 3V 68U 6V 12/£1 100/£6.00
### ### #############################	TXAL225 8A 400V 5mA gate 2/£1.00 100/£35.00 25A 400V ex eqpt. tested £1.50 CONNECTORS (EX EOPT. price per pair) 'D' 9-way £1; 15-way £1.50; 25-way £2.00 37-way £2; 50-way £3.50; covers 50p ea NEW 25-way PCB SKT. STRAIGHT £1.00 D9 PCB PLUG 90 deg £1.50 0.1" double sided edge connector, 32-way ideal ZX81/SPECTRUM £1.50 0.1" d/sided pcb plug 24+25-way £1.50 2 pole sub min. connectors ideal radio control RS 466/472/488/343 5 pairs £2.00 IDC CONNECTORS 25-WAY 'D' PLUG ea £2.00 20-WAY SOCKET (BBC USER PORT) £1.50 24-WAY SOCKET (BBC USER PORT) £1.50 34-WAY SOCKET (BBC DISC DRIVE) £2.00	TRIMMER CAPACITORS small GREY 1.5-6.4pF GREEN 2-22pF 5 for 50p GREY larger type 2-25pF 5 for 50p SOLID STATE RELAYS NEW 10A 250v AC Zero voltage switching Control voltage 8-28v DC £2.50 VARIAC 0 to 130v 6A new uncased £6.00 (£2) POLYESTER/POLYCARB CAPS 10n/15n/22n/33/47n/68n 10mm rad 100/€3.00 100N 250v radial 10mm 100/£3 1000/€25.00 105 P/carb 15mm rad 100/£7.00 (£1) 2u2 160v rad 22mm 100/£10.00 (£1.50) 470n 250v AC X rated rad 15mm 10/£1.00 100n 630v SPRAGUE axial 10/£1 100/£0.00 BEAD THERMISTORS GLASS BEAD NTC Res @ 20°C 80p 250R 1K2 50K 220K 1M4 R53 THERMISTOR £2.00 BEAD TANTALUM CAPS
A1/216 24v 150w	TXAL225 8A 400V 5mA gate 2/£1.00 100/£35.00 25A 400V ex eqpt. tested £1.50 CONNECTORS (EX EQPT. price per pair) 'D' 9-way £1; 15-way £1.50; 25-way £2.00 37-way £2; 50-way £3.50; covers 50p ea NEW 25-way PCB SKT. STRAIGHT £1.00 D9 PCB PLUG 90 deg £1.50 0.1" double sided edge connector, 32-way ideal ZX81/SPECTRUM £1.50 0.1" d/sided pcb plug 24+25-way £1.50 2 pole sub min. connectors ideal radio control RS 466/472/488/343 5 pairs £2.00 IDC CONNECTORS 25-WAY 'D' PLUG ea £2.00 20-WAY SOCKET (BBC USER PORT) £1.00 26-WAY SOCKET (BBC PRINTER) £1.50 34-WAY SOCKET (BBC DISC DRIVE) £2.00 40-WAY SOCKET (BBC DISC DRIVE) £2.00	TRIMMER CAPACITORS small GREY 1.5-6.4pF GREEN 2-22pF 5 for 50p GREY larger type 2-25pF 5 for 50p SOLID STATE RELAYS NEW 10A 250V AC Zero voltage switching Control voltage 8-28V DC £2.50 VARIAC 0 to 130V 6A new uncased £6.00 (£2) POLYESTER/POLYCARB CAPS 10n/15n/22n/33/47n/68n 10mm rad 100/£3.00 105 250V radial 10mm 100/£3 1000/£25.00 105 P/Carb 15mm rad 100/£7.00 (£1) 2u2 160V rad 22mm 100/£7.00 (£1.50) 470n 250V AC X rated rad 15mm 10/£1.00 033n/47n 250V AC X rated rad 15mm 10/£1.00 100n 680V SPRAGUE axial 10/£1 100/£6.00 BEAD THERMISTORS GLASS BEAD NTC Res @ 20°C 80p 250R 1K2 50K 220K 1M4 R53 THERMISTOR £2.00 BEAD TANTALUM CAPS 6u8 25V 47u 3V 68u 6V 12/£1 100/£6.00 2u2 20V 8/£1 100/£6.00
### ### #############################	TXAL225 8A 400V 5mA gate 2/£1.00 100/£35.00 25A 400V ex eqpt. tested £1.50 CONNECTORS (EX EOPT. price per pair) 'D' 9-way £1; 15-way £1.50; 25-way £2.00 37-way £2; 50-way £3.50; covers 50p ea NEW 25-way PCB SKT. STRAIGHT £1.00 D9 PCB PLUG 90 deg £1.50 0.1" double sided edge connector, 32-way ideal ZX81/SPECTRUM £1.50 0.1" d/sided pcb plug 24+25-way £1.50 2 pole sub min. connectors ideal radio control RS 466/472/488/343 5 pairs £2.00 IDC CONNECTORS 25 WAY 'D' PLG or SKT 37 'D' PLUG ea £2.00 20-WAY SOCKET (BBC USER PORT) £1.50 20-WAY SOCKET (BBC USER PORT) £1.50 34-WAY SOCKET (BBC DISC DRIVE) £2.00 40-WAY SOCKET (BBC DRIVE CABLES 34 IDC TO 34 WAY CARD EDGE	TRIMMER CAPACITORS small GREY 1.5-6.4pF GREEN 2-22pF 5 for 50p GREY larger type 2-25pF 5 for 50p SOLID STATE RELAYS NEW 10A 250v AC Zero voltage switching Control voltage 8-28v DC £2.50 VARIAC 0 to 130v 6A new uncased £6.00 (£2) POLYESTER/POLYCARB CAPS 10n/15n/22n/33/47n/68n 10mm rad 100/£3.00 100N 250v radial 10mm 100/£3 1000/£25.00 105 P/carb 15mm rad 100/£7.00 (£1) 2u2 160v rad 22mm 100/£10.00 (£1.50) 470n 250v AC X rated rad 15mm 10/£1.00 10n 250v AC X rated rad 15mm 10/£1.00 10n 250v AC X rated rad 10mm 10/£1.00 10n 680v SPRAGUE axial 10/£1 100/£6.00 BEAD THERMISTORS GLASS BEAD NTC Res @ 20°C 80p 250R 1K2 50K 20K 1M4 R53 THERMISTOR £2.00 MEAD TANTALUM CAPS 6u8 25v 47u 3v 68u 6v 12/£1 100/£6.00 2u2 2v0 8/£1 100/£8.00
### ### ### ### ### ### ### ### ### ##	TXAL225 8A 400V 5mA gate 2/£1.00 100/£35.00 25A 400V ex eqpt. tested £1.50 CONNECTORS (EX EQPT. price per pair) 10' 9-way £1:50-way £1.50; 25-way £2.00 37-way £2:50-way £3.50; covers 50p ea NEW 25-way PCB SKT. STRAIGHT £1.00 D9 PCB PLUG 90 deg £1.50 0.1" double sided edge connector, 32-way ideal ZX81/SPECTRUM £1.50 0.1" d/sided pcb plug 24+25-way £1.50 2 pole sub min. connectors ideal radio control RS 466/472/488/343 5 pairs £2.00 IDC CONNECTORS 25 WAY 1D' PLG or SKT 37 'D' PLUG ea £2.00 20-WAY SOCKET (BBC USER PORT) £1.00 26-WAY SOCKET (BBC DISC DRIVE) £2.00 40-WAY SOCKET (BBC DISC DRIVE) £2.00 MADE UP DISC DRIVE CABLES 34 IDC TO 34 WAY CARD EDGE	TRIMMER CAPACITORS small GREY 1.5-6.4pF GREEN 2-22pF 5 for 50p GREY larger type 2-25pF 5 for 50p SOLID STATE RELAYS NEW 10A 250V AC Zero voltage switching Control voltage 8-28v DC 2.00 VARIAC 0 to 130V 6A new uncased 56.00 (£2) POLYESTER/POLYCARB CAPS 10/157/22n/33/47n/68n 10mm rad 100/£3.00 100N 250V radial 10mm 100/£3 1000/£25.00 105 P/carb 15mm rad 100/£3 1000/£25.00 105 P/carb 15mm rad 100/£1.00 201 100 /250V AC X rated rad 15mm 10/£1.00 301 /470 250V AC X rated rad 15mm 10/£1.00 100 250V AC X rated rad 10mm 10/£1.00 100 250V AC X rated rad 10mm 10/£1.00 100 150V SPRAGUE axial 10/£1 100/£6.00 BEAD THERMISTORS GLASS BEAD NTC Res @ 20°C 80p 250R 1/82 50K 220K 1M4 R53 THERMISTOR £2.00 BEAD TANTALUM CAPS 608 25V 47U 3V 68U 6V 12/£1 100/£6.00 202 20V 8/£1 100/£8.00
A1/216 24v 150w	TXAL225 8A 400V 5mA gate 2/£1.00 100/£35.00 25A 400V ex eqpt. tested £1.50 CONNECTORS (EX EOPT. price per pair) 'D' 9-way £1; 15-way £1.50; 25-way £2.00 37-way £2; 50-way £3.50; covers 50p ea NEW 25-way PCB SKT. STRAIGHT £1.00 D9 PCB PLUG 90 deg £1.50 0.1" double sided edge connector, 32-way ideal ZX81/SPECTRUM £1.50 2 pole sub min. connectors ideal radio control RS 466/472/488/343 5 pairs £2.00 IDC CONNECTORS 25 WAY 'D' PLG or SKT 37 'D' PLUG ea £2.00 20-WAY SOCKET (BBC USER PORT) £1.50 34-WAY SOCKET (BBC DISC DRIVE) £2.00 40-WAY SOCKET (BBC DISC DRIVE) £2.00 MADE UP DISC DRIVE CABLES 34 IDC TO 34 WAY CARD EDGE SINGLE DRIVE £8	TRIMMER CAPACITORS small GREY 1.5-6.4pF GREEN 2-22pF 5 for 50p GREY larger type 2-25pF 5 for 50p SOLID STATE RELAYS NEW 10A 250v AC Zero voltage switching Control voltage 8-28v DC £2.50 VARIAC 0 to 130v 6A new uncased £6.00 (£2) POLYESTER/POLYCARB CAPS 10n/15n/22n/33/47n/68n 10mm rad 100/£3.00 100N 250V radial 10mm 100/£3 1000/£25.00 1u5 P/carb 15mm rad 100/£7.00 (£1) 2u2 160v rad 22mm 100/£7.00 (£1) 2u2 160v rad 22mm 100/£7.00 (£1) 000 33n/47n/250v AC X rated rad 15mm 10/£1.00 10n 250v AC X rated rad 15mm 10/£1.00 10n 250v AC X rated rad 10mm 100/£1.00 100n 600V SPRAGUE axial 10/£1 100/£6.00 BEAD THERMISTORS GLASS BEAD NTC Res @ 20'c 80p 250R 1K2 50K 220K 1M4 R53 THERMISTOR £2.00 BEAD TANTALUM CAPS 6u8 25V 47u 3V 68u 6V 12/£1 100/£6.00 2u2 20V 8/£1 100/£6.00 MONOLOTHIC CERAMIC CAPS 100N 50V 100/£6 10N 50V 100/£6.00
A1/216 24v 150w	TXAL225 8A 400V 5mA gate 2/£1.00 100/£35.00 25A 400V ex eqpt. tested £1.50 CONNECTORS (EX EOPT. price per pair) 'D' 9-way £1; 15-way £1.50; 25-way £2.00 37-way £2; 50-way £3.50; covers 50p ea NEW 25-way PCB SKT. STRAIGHT £1.00 D9 PCB PLUG 90 deg £1.50 0.1" double sided edge connector, 32-way ideal ZX81/SPECTRUM £1.50 2 pole sub min. connectors ideal radio control RS 466/472/488/343 5 pairs £2.00 IDC CONNECTORS 25 WAY 'D' PLG or SKT 37 'D' PLUG ea £2.00 20-WAY SOCKET (BBC USER PORT) £1.50 34-WAY SOCKET (BBC DISC DRIVE) £2.00 40-WAY SOCKET (BBC DRIVE £8 DOUBLE DRIVE £8	TRIMMER CAPACITORS small GREY 1.5-6.4pF GREEN 2-22pF 5 for 50p GREY larger type 2-25pF 5 for 50p SOLID STATE RELAYS NEW 10A 250V AC Zero voltage switching Control voltage 8-28v DC £2.50 VARIAC 0 to 130V 6A new uncased £6.00 (£2) POLYESTER/POLYCARB CAPS 10n/15n/22n/33/47n/68n 10mm rad 100/£3.00 100N 250V radial 10mm 100/£3 1000/£25.00 1u5 P/carb 15mm rad 100/£7.00 (£1) 2u2 180V rad 22mm 100/£1.00 470n 250V AC X rated rad 15mm 10/£1.00 10n 250V AC X rated rad 15mm 10/£1.00 10n 250V AC X rated rad 15mm 10/£1.00 10n 250V AC X rated rad 10mm 100/£6.00 BEAD THERMISTORS GLASS BEAD NTC Res @ 20'c 80p 250R 1K2 50K 220K 1M4 R53 THERMISTOR £2.00 BEAD TANTALUM CAPS 6u8 25V 47u 3V 68u 6V 12/£1 100/£6.00 202 20V 8/£1 100/£6.00 MONOLOTHIC CERAMIC CAPS 100N 50V 100/£6.00
### ### #############################	TXAL225 8A 400V 5mA gate 2/£1.00 100/£35.00 25A 400V ex eqpt. tested £1.50 CONNECTORS (EX EOPT. price per pair) 'D' 9-way £1; 15-way £1.50; 25-way £2.00 37-way £2; 50-way £3.50; covers 50p ea NEW 25-way PCB SKT. STRAIGHT £1.00 D9 PCB PLUG 90 deg £1.50 0.1" double sided edge connector, 32-way ideal ZX81/SPECTRUM £1.50 2 pole sub min. connectors ideal radio control RS 466/472/488/343 5 pairs £2.00 IDC CONNECTORS 25 WAY 'D' PLG or SKT 37 'D' PLUG ea £2.00 20-WAY SOCKET (BBC USER PORT) £1.50 34-WAY SOCKET (BBC DISC DRIVE) £2.00 40-WAY SOCKET (BBC DRIVE) £2.00 40-WAY SOCKET (BBC DISC DRIVE) £2.00 40-WAY SOCKET 6BC DRIVE £2.00 40-WA	TRIMMER CAPACITORS small GREY 1.5-6.4pF GREEN 2-22pF 5 for 50p GREY larger type 2-25pF 5 for 50p SOLID STATE RELAYS NEW 10A 250V AC Zero voltage switching Control voltage 8-28v DC £2.50 VARIAC 0 to 130V 6A new uncased £6.00 (£2) POLYESTER/POLYCARB CAPS 10n/15n/22n/33/47n/68n 10mm rad 100/£3.00 100N 250V radial 10mm 100/£3 1000/£25.00 1u5 P/carb 15mm rad 100/£7.00 (£1) 2u2 180V rad 22mm 100/£1.00 470n 250V AC X rated rad 15mm 10/£1.00 10n 250V AC X rated rad 15mm 10/£1.00 10n 250V AC X rated rad 15mm 10/£1.00 10n 250V AC X rated rad 10mm 100/£6.00 BEAD THERMISTORS GLASS BEAD NTC Res @ 20'c 80p 250R 1K2 50K 220K 1M4 R53 THERMISTOR £2.00 BEAD TANTALUM CAPS 6u8 25V 47u 3V 68u 6V 12/£1 100/£6.00 202 20V 8/£1 100/£6.00 MONOLOTHIC CERAMIC CAPS 100N 50V 100/£6.00
## A1/216 24v 150w ## E2.25 ## 12v 55w (car spot) ## £1.25 ## ## ## ## ## E2.25 ## ## E2.25	TXAL225 8A 400V 5mA gate 2/£1.00 100/£35.00 25A 400V ex eqpt. tested £1.50 CONNECTORS (EX EOPT. price per pair) 10 9-way £1; 15-way £1.50; 25-way £2.00 37-way £2; 50-way £3.50; covers 50p ea NEW 25-way PCB SKT. STRAIGHT £1.00 D9 PCB PLUG 90 deg £1.50 0.1" double sided edge connector, 32-way ideal ZX81/SPECTRUM £1.50 2 pole sub min. connectors ideal radio control RS 466/472/488/343 5 pairs £2.00 IDC CONNECTORS 25 WAY 'D' PLG or SKT 37' D' PLUG ea £2.00 26-WAY SOCKET (BBC USER PORT) £1.50 34-WAY SOCKET (BBC DISC DRIVE) £2.00 40-WAY SOCKET (BBC DRIVE £8 DOUBLE DRIVE £8 WIRE WOUND RESISTORS W21 or sim 2.5 W 10 OF ONE VALUE FOR £1.00 1R0 2R0 2R7 3R9 5R0 10R 12R 15R 18R 20R 27R 33R 36R	TRIMMER CAPACITORS small GREY 1.5-6.4pF GREEN 2-22pF 5 for 50p GREY larger type 2-25pF 5 for 50p SOLID STATE RELAYS NEW 10A 250V AC Zero voltage switching Control voltage 8-28v DC £2.50 VARIACO to 130V 6A new uncased £6.00 (£2) POLYESTER/POLYCARB CAPS 10n/15n/22n/33/47n/68n 10mm rad 100/£3.00 100N 250V radial 10mm 100/£3 1000/£25.00 1u5 P/carb 15mm rad 100/£7.00 (£1) 2u2 160V rad 22mm 100/£1.00 470n 250V AC X rated rad 15mm 10/£1.00 10n 250V AC X rated rad 10mm 10/£1.00 10n 250V AC X rated rad 10/£1 100/£6.00 BEAD THERMISTORS GLASS BEAD NTC Res @ 20'c 80p 250R 1K2 50K 220K 1M4 R53 THERMISTOR £2.00 BEAD TANTALUM CAPS 6u8 25V 47u 3V 68u 6V 12/£1 100/£6.00 2u2 2v0 8/£1 100/£8.00 100/£8.00 MONOLOTHIC CERAMIC CAPS 100N 50V 100/£6 10N 50V 100/£8.00 10N 50V 100/£7 1uF 50V 100/£8.00 10N 50V dil package 0.3" rad. £4/100 £30/1k STEPPER MOTOR 4 PHASE 2
A1/216 24v 150w	TXAL225 8A 400V 5mA gate 2/£1.00 100/£35.00 25A 400V ex eqpt. tested £1.50 CONNECTORS (EX EQPT. price per pair) 10' 9-way £1:50-way £1.50; 25-way £2.00 37-way £2:50-way £3.50; covers 50p ea NEW 25-way PCB SKT. STRAIGHT £1.00 D9 PCB PLUG 90 deg £1.50 0.1" double sided edge connector, 32-way ideal ZK81/SPECTRUM £1.50 0.1" d/sided pcb plug 24+25-way £1.50 2 pole sub min. connectors ideal radio control RS 466/472/488/343 5 pairs £2.00 IDC CONNECTORS 25 WAY 'D' PLG or SKT 37 'D' PLUG ea £2.00 20-WAY SOCKET (BBC USER PORT) £1.00 26-WAY SOCKET (BBC DISC DRIVE) £2.00 40-WAY SOCKET (BBC DISC DRIVE) £2.00 40-WAY SOCKET (BBC DISC DRIVE) £2.00 WADE UP DISC DRIVE CABLES 34 IDC TO 34 WAY CARD EDGE SINGLE DRIVE £6 DOUBLE DRIVE £8 WIRE WOUND RESISTORS W21078 180 R30 R30 R30 R47B 120R 180 R30 R30 R30 R47B 560 R680 R820 R 910R 1K	TRIMMER CAPACITORS small GREY 1.5-6.4pF GREEN 2-22pF 5 for 50p GREY larger type 2-25pF 5 for 50p SOLID STATE RELAYS NEW 10A 250V AC Zero voltage switching Control voltage 8-28v DC 2.2.50 VARIAC 0 to 130V 6A new uncased 56.00 (£2) POLYESTER/POLYCARB CAPS 10n/15n/22n/33/47n/68n 10mm rad 100/£3.00 100N 250V radial 10mm 100/£3 1000/£25.00 105 P/carb 15mm rad 100/£3 1000/£25.00 105 P/carb 15mm rad 100/£1.00 (£1).20 120 186V rad 22mm 100/£1.00 03n/47n 250V AC X rated rad 15mm 10/£1.00 10n 250V AC X rated rad 10mm 10/£1.00 10s 50V AC X rated rad 10mm 10/£1.00 10n 600V SPRAGUE axial 10/£1 100/£6.00 BEAD THERMISTORS GLASS BEAD NTC Res @ 20°C 80p 250R 1/£2 50K 220K 1M4 R53 THERMISTOR £2.00 BEAD TANTALUM CAPS 6u8 25V 47u 3V 68u 6V 12/£1 100/£6.00 2u2 20V 8/£1 100/£8.00 MONOLOTHIC CERAMIC CAPS 100N 50V 100/£6 10N 50V 100/£8.00 10N 50V 100/£7 1uF 50V 100/£8.00 10N 50V 100/£7 1uF 50V 100/£8.00 10N 50V dil package 0.3" rad. £4/100 £3.01/k STEPPER MOTOR 4 PHASE 2 9v WINDINGS
### A1/216 24v 150w ### E2.25 ### E	TXAL225 8A 400V 5mA gate 2/£1.00 100/£35.00 25A 400V ex eqpt. tested £1.50 CONNECTORS (EX EOPT. price per pair) 10 9-way £1; 15-way £1.50; 25-way £2.00 37-way £2; 50-way £3.50; covers 50p ea NEW 25-way PCB SKT. STRAIGHT £1.00 D9 PCB PLUG 90 deg £1.50 0.1" double sided edge connector, 32-way ideal ZX81/SPECTRUM £1.50 2 pole sub min. connectors ideal radio control RS 466/472/488/343 5 pairs £2.00 IDC CONNECTORS 25 WAY 'D' PLG or SKT 37' D' PLUG ea £2.00 26-WAY SOCKET (BBC USER PORT) £1.50 34-WAY SOCKET (BBC DISC DRIVE) £2.00 40-WAY SOCKET (BBC DRIVE £8 DOUBLE DRIVE £8 WIRE WOUND RESISTORS W21 or sim 2.5 W 10 OF ONE VALUE FOR £1.00 1R0 2R0 2R7 3R9 5R0 10R 12R 15R 18R 20R 27R 33R 36R	TRIMMER CAPACITORS small GREY 1.5-6.4pF GREEN 2-22pF 5 for 50p GREY larger type 2-25pF 5 for 50p SOLID STATE RELAYS NEW 10A 250V AC Zero voltage switching Control voltage 8-28v DC 2.2.50 VARIAC 0 to 130V 6A new uncased 56.00 (£2) POLYESTER/POLYCARB CAPS 10n/15n/22n/33/47n/68n 10mm rad 100/£3.00 100N 250V radial 10mm 100/£3 1000/£25.00 105 P/carb 15mm rad 100/£3 1000/£25.00 105 P/carb 15mm rad 100/£1.00 (£1).20 120 186V rad 22mm 100/£1.00 03n/47n 250V AC X rated rad 15mm 10/£1.00 10n 250V AC X rated rad 10mm 10/£1.00 10s 50V AC X rated rad 10mm 10/£1.00 10n 600V SPRAGUE axial 10/£1 100/£6.00 BEAD THERMISTORS GLASS BEAD NTC Res @ 20°C 80p 250R 1/£2 50K 220K 1M4 R53 THERMISTOR £2.00 BEAD TANTALUM CAPS 6u8 25V 47u 3V 68u 6V 12/£1 100/£6.00 2u2 20V 8/£1 100/£8.00 MONOLOTHIC CERAMIC CAPS 100N 50V 100/£6 10N 50V 100/£8.00 10N 50V 100/£7 1uF 50V 100/£8.00 10N 50V 100/£7 1uF 50V 100/£8.00 10N 50V dil package 0.3" rad. £4/100 £3.01/k STEPPER MOTOR 4 PHASE 2 9v WINDINGS
A1/216 24v 150w	TXAL225 8A 400V 5mA gate 2/£1.00 100/£35.00 25A 400V ex eqpt. tested £1.50 CONNECTORS (EX EQPT. price per pair) 10' 9-way £1:50-way £1.50; 25-way £2.00 37-way £2:50-way £3.50; covers 50p ea NEW 25-way PCB SKT. STRAIGHT £1.00 D9 PCB PLUG 90 deg £1.50 0.1" double sided edge connector, 32-way ideal ZK81/SPECTRUM £1.50 0.1" d/sided pcb plug 24+25-way £1.50 2 pole sub min. connectors ideal radio control RS 466/472/488/343 5 pairs £2.00 IDC CONNECTORS 25 WAY 'D' PLG or SKT 37 'D' PLUG ea £2.00 20-WAY SOCKET (BBC USER PORT) £1.00 26-WAY SOCKET (BBC DISC DRIVE) £2.00 40-WAY SOCKET (BBC DISC DRIVE) £2.00 40-WAY SOCKET (BBC DISC DRIVE) £2.00 WADE UP DISC DRIVE CABLES 34 IDC TO 34 WAY CARD EDGE SINGLE DRIVE £6 DOUBLE DRIVE £8 WIRE WOUND RESISTORS W21078 180 R30 R30 R30 R47B 120R 180 R30 R30 R30 R47B 560 R680 R820 R 910R 1K	TRIMMER CAPACITORS small GREY 1.5-6.4pF GREEN 2-22pF 5 for 50p GREY larger type 2-25pF 5 for 50p SOLID STATE RELAYS NEW 10A 250V AC Zero voltage switching Control voltage 8-28v DC £2.50 VARIACO to 130V 6A new uncased £6.00 (£2) POLYESTER/POLYCARB CAPS 10n/15n/22n/33/47n/68n 10mm rad 100/£3.00 100N 250V radial 10mm 100/£3 1000/£25.00 1u5 P/carb 15mm rad 100/£7.00 (£1) 2u2 160V rad 22mm 100/£1.00 470n 250V AC X rated rad 15mm 10/£1.00 10n 250V AC X rated rad 10mm 10/£1.00 10n 250V AC X rated rad 10/£1 100/£6.00 BEAD THERMISTORS GLASS BEAD NTC Res @ 20'c 80p 250R 1K2 50K 220K 1M4 R53 THERMISTOR £2.00 BEAD TANTALUM CAPS 6u8 25V 47u 3V 68u 6V 12/£1 100/£6.00 2u2 2v0 8/£1 100/£8.00 100/£8.00 MONOLOTHIC CERAMIC CAPS 100N 50V 100/£6 10N 50V 100/£8.00 10N 50V 100/£7 1uF 50V 100/£8.00 10N 50V dil package 0.3" rad. £4/100 £30/1k STEPPER MOTOR 4 PHASE 2

MIN ORDER £2.50 OFFICIAL ORDERS WELCOME UNIVERSITIES COLLEGES SCHOOLS GOVT DEPARTMENTS P&P AS SHOWN IN BRACKETS (HEAVY ITEMS) 65p OTHERWISE (LIGHT ITEMS) **ADD 15% VAT TO TOTAL**

ELECTRONIC COMPONENTS BOUGHT FOR CASH



KEYTRONICS

332 LEY STREET, ILFORD, ESSEX

Shop open Mon-Sat 10am-2pm

TELEPHONE: 01-553 1863

All the latest news, comment and developments on the amateur radio scene

SLOW-SCAN TRANSMISSIONS

It as planned thet slow-scan television pictures will be transmitted from shuttle flight 51-F, which is expected to be launched in July, and the equipment chosen for these transmissions is the Robot 1200C hige definition colour converter.

The 12000C colour system using time multiplex component colour, is black and white compatible so the transmissions will be receiable on standard slow-scan equipment


Further information is available from: Robot (UK) Ltd, Building 33, East Midlands Airport, Castle Donnington, Derby DE7 2SA.

LIFE AFTER TAU

With the sudden demise of TAU Systems Ltd we are pleased to announce the formation of ATUs UK of Cap Co Electronics Ltd formed by Tony Johnston (G40GP) and his delightful XYL, Helen. Tony, as you know, was the founder of TAU Systems, the inventor of the open wire clipon feeder spacer and the designer of the SPC3000 ATU.

Cap Co Electronics Ltd is now going to be producing the whole range of ATUs and associated components. Their latest design, the SPC300, is ideally suited for low power operation up to 300 watts PEP. It is the same design as its bigger brother. the SPC3000, it even uses the same coil size, but the much smaller capacitors and mainframe means that the unit now only measures 9 inches wide, 3 inches high and 9 inches deep; incredible for a unit which will tune 1 to 30MHz with no gaps.

They also have some new electro-mechanically remote tuned ATUs, designated LCA5000 and LCA500. These



Robot 1200C (not to scale)

units will be available as soon as possible and it is expected that a great deal of interest will come from commercial sources and the more serious amateur who wishes to tune the aerial at the aerial and not in the shack.

A new price structure on the whole range is now applicable and will be easily affordable by all radio amateurs, SWLs or serious DXers. For example the SPC3000 module will now be sensibly priced at around £99.00 and the new SPC300 module at about £75.00; a unique price for such a superb piece of engineering.

The whole range can be seen at most radio rallies around the country this year and all enquiries by individuals may be made by phoning Tony or Helen.

Further information available from: ATUs UK of Cap Co Electronics Ltd, 63 Hallcroft, Birch Green, Skelmersdale, Lancs WN8 6QB. Tel: (0695) 27948.

RADIO BOOKS

Interbooks is a new company formed by Interproduct Limited to deal solely with the importation and marketing of books for the amateur radio operator and short wave listener, and to supply them to the trade.

The company has the sole importation rights for Michiel Schaay's books which include 'Shortwave Facsimile Frequency Guide', 'Maritime Radio Handbook' and 'Embassy Radio Communications Workbook'.

New titles are being added all the time and their new free catalogue is now available on request.

Interbooks, Stanley, Perth PH1 4QQ. Tel: Stanley (073882) 575.

OBITUARY

It is with the utmost regret that we have to inform you of the death of Mr D F Jones GW3SSY.

Dave died on Wednesday 13 March 1985, aged 45 years. He was secretary of the Abergavenny and Nevill Hall Amateur Radio Club.

Dave was first licensed on 2 January 1964 as G3SSY and joined the RSGB on 5 November 1966. He was also a member of the G-QRP Club, the RAIBC, the International Short Wave League, the Sutton and Cheam Radio Society and the American Radio Relay League Inc.

Dave also ran instruction classes for the RAE and consistently achieved a high level of passes. It is probably this particular activity for which he will be most remembered.

Our condolences to Sue, his children and his family.

1985 RSGB NATIONAL CONVENTION

This year's RSGB National Convention was held on 13-14 April at the National Exhibition Centre in Birmingham. The facilities offered at the NEC, coupled with the hard work of the RSGB Exhibition Committee in ironing out some of last year's problems, resulted in a generally successful weekend for all concerned.

The number of people attending the show over the two days reached a record 11,000, this figure being almost seven percent up on last year.

There also appeared to be more seating and space between the trade stands than last year, although it must be said that - perhaps inevitably - there was still considerable congestion as the numerous 'punters' elbowed their way towards the bargains.

Indeed, the traders seem very pleased with the level of interest in their products, with many reporting a substantial increase on last year's sales.

Lowe Electronics sold out of the Trio TH41E 70cm handheld, but continued to take several additional orders for this recently introduced 'tinytalkie'.

The full range of amateur radio hardware was available, and between the main stall-holders and the table traders

there was certainly something of interest for all, no matter where their particular interest might lie.

Another trader who was kept very active at the show was R Withers Communications, who did particularly well with many recently introduced products. The new ARM Multi P6 mobile antenna sold extremely well, and the 10m modification board, first detailed in the March 1985 edition of *Radio and Electronics World*, sold out completely.

Overall perhaps there did not seem to be as many new products on show, or as many genuine 'once-in-a-lifetime special prices' on offer, but throughout the hall, particularly amongst the table traders, there were many bargains to be had and rarities to be snapped up.

The lecture programme was a full one, and as usual they

were very well attended. The subjects covered ranged from LF to VHF, from SWLing to moonbounce, and from low cost QRP to the latest developments in Packet Radio. It would appear that there was a talk, lecture, forum or workshop for almost everyone, no matter how much (or how little) experience they might have.

So once again, the annual bash at Birmingham' has justified its position as one of the highlights of the amateur radio social (and business) calendar. It is true that it faces more and more competition as the standard of other local and regional rallies and exhibitions seems to get better every year, but credit is still due to the RSGB for producing a thoroughly enjoyable and smooth running event within the stark and somewhat inhospitable confines of the NEC.



A happy man with a bargain and sore feet



Chinese Microway



Lots and lots and lots of people

TEMP CONTROLLED IRON

Greenwood Electronics has added an advanced new electronically controlled soldering iron, the 'Oryx Platinum 45', to its comprehensive range of soldering equipment.

Designed for use in the most demanding of production environments, the new iron incorporates a unique thick film cermet element and an ultra stable platinum resistance temperature sensor, together with miniaturised electronic control circuitry. The control circuit is built into the handle of the iron.

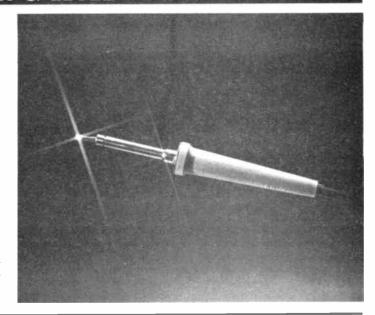
The Platinum 45 is available in 24V, 115V and 240V versions. Its tip temperature is

controllable to within ±2°C over the range 260°C to 420°C and nominal temperature is easily adjustable by the user.

The electronic control circuitry features zero point switching to ensure spike-free switching of the heating element and temperature overshoot is avoided by means of a special proportional control circuit.

The element is a high reliability cermet type rated at 45 watts and the iron is ergonomically designed and balanced for optimum operator comfort.

Further information is available from Greenwood Electronics, Portman Road, Reading, Berks RG3 1NE. Tel: (0734) 595844.



ROGUE IRON

Heron Electronics Limited, which imports the extensive range of personal stereo, portable audio and in-car entertainment products from Crown of Japan, wishes to advise the public that neither Crown of Japan, nor Heron electronics, has any connection whatsoever with the Taiwan manufactured automatic steam iron which carries a 'Crown' brand name and is currently under investigation, having been described as 'lethal' by the British Standards Institute.

'British Standards Institute officials have described the rogue iron as lethal', explained Ron Sulkin, managing director, who is furious that the high manufacturing standards of the products made by Crown of Japan may be implicated in this revelation and is currently taking legal advice.

'We intend to work closely with consumer organisations and other interested bodies to eliminate the import of these dangerous products, which can not only injure consumers but harm the reputation of our entire industry', said Sulkin.

Heron Electronics Limited, 1st Floor, Lawford House, 429 Harrow Road, London W10 4RE. Tel: 01-968 4488.

GREAT WESTERN STEAM

The Vale of the White Horse Amateur Radio Society will be operating its special event station, GB4GWR, again this year to mark the 150th anniversary of the Great

Western Railway.

The station will be active from 18 May to 2 June during the Great Western Steam 150 event at Didcot Railway Centre in South Oxfordshire. Minimum operating times will be 11am to 5pm daily on both HF and VHF. Special QSL cards will be sent via the bureau for all contacts.

For 30 minutes each day part of the station will become 'steam mobile' and operate from the footplate of one of the working locomotives. This will be on 2m FM (probably S22) using low power. QSL cards for these contacts will be signed by the driver and foreman. At other times talk-in will be available on S22.

A fact sheet containing up to the minute details of GB4GWR, a Great Western 150 award and Didcot Railway Centre can be obtained by sending an SAE to: John O'Hagen G4PFY, 32 Icknield Close, Didcot, Oxon OX11 7AU.

If you would like to help operate GB4GWR then please ring John on Didcot 812565.

MICROPATCH

ICS Electronics Ltd of Arundel, West Sussex have now upgraded their popular Micropatch combined terminal unit and software package for the CBM-64 and VIC-20 computers to incorporate AmTOR as standard.

For owners of these popular home computers, this represents the cheapest and most reliable way to get on the air with send / receive capability in all of the new data transmission modes: Amtor, RTTY, CW and ASCII.

The only additional items required to get on the air are a transceiver and a 12 volt power supply.

Both software and hardware are fully integrated into one package which plugs into the expansion port of the computer. The high quality terminal unit circuitry provides separate mark/space channel filtering together with a tuning indicator. Phase locked loop demodulation is not used.

The software is triple split screen, exceptionally user friendly, operates with tape, disc and printer.

The unit costs £191.35 including VAT and P & P.

ICS Electronics Ltd, PO Box 2, Arundel, West Sussex BN18 0NX

AERIAL TRAPS

New from the G2DYM stable, makers of the well-known anti-TVI trap dipoles, is a full range of aerial traps for 10, 15, 20, 40 and 80 metres.


Available in pairs for trap dipoles or singly for trap unipoles, the capacity is obtained by very accurately setting the aluminium tubes concentrically in epoxy resin cement. The formers are later

cast and machine threaded and the coils are wound with 1.5mm lacquered copper wire.

10, 15 and 20 metre traps are available at a price of £9 each, 40 metre traps cost £10 each and 80 metre traps are £12.50 each, all plus £1.00 P+P.

Special frequencies can be made to order.

G2DYM, Uplowman, Tiverton, Devon EX16 7PH.



CLUB NEWS

Goldon Jubilee Award

To celebrate its Golden Jubilee in 1985 the Ipswich Radio Club, in association with the Ipswich Borough Council and Arrow Electronics, will present a special award certificate signed by the President of the club and the Mayor of Ipswich for contacts made during 1985 with Ipswich Club members and stations in the County of Suffolk.

The rules are:

1. Only contacts made during 1985 will count for the award which will be presented for 50 points, 25 of which must be for Suffolk and Ipswich Radio Club contacts. Contact with a G station will count as 1 point, with a Suffolk station 2 points and with an Ipswich Radio Club member 3 points. Each contact with the

club station (G4IRC, G1IRC, or GB2IRC) will count as 5 points. Several special event stations using these callsigns will be on the air during 1985. Details will appear in the radio press.

2. Contact may be on any amateur band by any mode of transmission. The same station may count for contacts on more than one band, but only once on each band irrespective of mode.

Terrestrial repeater contacts will not count for the award. If applicants so wish, certificates will be endorsed for a single band and/or a single mode.

3. Contacts on bands above 1296MHz will count as double.

4. Applications for the award, enclosing a list of contacts confirmed by a club chairman or secretary or by a representative of a national

society (QSL cards are not required and should not be sent with the application) should be forwarded with six IRCs (or £1/\$2) to Alan Owen G4HMF, 102 Constable Road, Ipswich IP4 2XA, before the 31

March, 1986.

SWLs may also apply for the award by supplying a similar list of QSOs heard between the appropriate G stations and others in their own country.

GB2CV

The 6th Citroen World Meeting is being held at the Cheltenham Race Course, Prestbury Park, Gloucestershire during the period Saturday 27 July until Wednesday 31 July 1985.

This year it is the turn of the UK to stage this international event and the '2CV GB' club was asked to organise it on behalf of Citroen Cars (UK), naturally leading to the choice of GB2CV as the special event callsign.

Three local clubs, Gloucester ARS, Cheltenham ARA and Smiths Industries RS will jointly handle the arrangements for this special event station.

Conditions permitting, all HF, 2 metre and 70 centimetre bands will be activated. It is hoped to include RTTY, SSTV and ATV operations.

Special attractive QSL cards are being provided by Citroen.

For further information please contact: Roger G8UJG, tel: (0242 67) 2175.

The Datatalk Register

With the ever increasing interest in amateur data communications, particularly in RTTY, AMTOR and Packet Radio, it has become evident that there is a real need for speakers to give talks at radio clubs on these topics.

The BARTG has now set up the Datatalk Register, which contains details of speakers, their specialist topics, and the geographical areas they are able to cover.

Speakers wishing to be included on the register should write to lan at the address below.

For a copy of the register, club secretaries are invited to write (enclosing an sae please) to: Ian Wade G3NRW, 7 Daubeney Close, Harlington, Dunstable, Beds LU5 6NF.

Tyne-Wear Repeater Group

Both of the Tyne-Wear Group's repeaters, GB3TW (channel R5, QTHL ZO12J) and GB3NT (channel RB0, QTHL ZO03A) are now operational.

GB3TW has had a complete rebuild by G4DWM (RF section) and G8YWK (logic system), and has given excellent service over the past year, suffering only two minor component failures in that time.

GB3NT is also completely new, employing the same logic design as its VHF brother, and since its commissioning in October of last year it has proved itself to be reliable. The group is awaiting approval for the resiting of this repeater, the proposed site being considerably better in terms of coverage than the present location.

All amateur repeaters are paid for by the members of the various repeater groups as there is no outside funding – the RSGB, contrary to popular myth, provides no financial assistance. If you

want the repeaters to continue to operate please join a group to help support them.

Anyone wishing to join this group should send the subscription (£2 minimum) together with an sae to the secretary: D S Williams G6FGP, Braeheads, Chopwell, Newcastle-upon-Tyne NE17 7JD.

Copies of the group's newsletter are also available from the secretary in return for an sae.

Heineken to refresh 2m

Heineken lager has stepped in to help a local radio group set a world record by refreshing the parts no-one else can reach on the 2 metre VHF band.

The top selling lager is to sponsor the West Kent Amateur Radio Society's attempt to make the first ever direct transatlantic QSO on the 2 metre band

The group will be travelling to western Ireland in August to set up a temporary station 1500 feet up a Galway mountainside. They will transmit entirely over sea to the east coast of America and Canada, using high power to four stacked and bayed long Yagi antennae.

Schedules have already been arranged with several groups across the Atlantic. Transmission will be round the clock from 19-30 August. Modes of operation will be CW, Amtor and SSB. HF talkback will be set up to

assist the attempt.


For further information please contact: Roger Hodson, Bryant Jackson, Haygarth House, 28-31 High Street, London SW19 5BY. Tel: 01-947 6339.

Jersey island Award

An invitation is extended to all licensed radio amateurs and short wave listeners to participate in obtaining 'The Worked All Jersey Island Award' in either the VHF/UHF or HF catagories. The island of Jersey is divided into twelve parishes, all of which currently count for the Worked All Britain Award, and the objective to win the WAJIA is to establish a full contact with a licensed GJ callsign from each parish under specified rules and conditions.

The award will take the form of a parchment certificate, suitable for framing, and will depict the outline of the Island of Jersey, showing each parish and the Heraldic Arms of the Bailiwick. Where possible the certificate will be signed personally by the operator of the GJ stations worked. Gold or Silver seals will be attached for the appropriate single mode endorsements.

A rule sheet and details of how to claim the award are available from: Ken Kirk-Bayley GJ6OZB, Public Relations Committee member, Jersey Amateur Radio Society, PO Box 338, Jersey.



AMATEUR RADIO CALL BOOK

1985 EDITION



The latest version of this best-seller from the RSGB. An up-to-date and comprehensive guide to all Uk and Eire callsigns and all in one book. There are more than 53,000 callsigns listed in this expanded edition, and more efficient production techniques have allowed us to keep the cover price to a very acceptable level. The Call Book includes lists of RSGB affiliated societies, groups, and special callsigns, plus the latest RSGB repeaters list. Most addresses given are the locations of the stations, thereby giving the VHF/UHF enthusiast an easy reference for beam directions. The Call Book first appeared at the NEC Exhibition, and is now readily available and is priced at £6.92 inc.

COMING SOON! Amateur Radio Software

Written especially for the RSGB, this extremely useful new book will have immediate appeal to all amateurs who want to make use of their home computers. There are many programs, listings and full instructions on how to make the best of both worlds.

Author Dr John Morris CM4ANB says there is hardly an activity in amateur radio where a computer cannot be used. Many subjects covered include vhf contests, scoring, component values, propagation predictions, where to point your antenna for moonbounce or satellite working, cw, and much more besides! How to write your own programs, and use the software to its best advantage is what this book is all about.

OTHER RSGB PUBLICATIONS

0 : : : E1 : : 0 CD : 0 DE 0 A : 0 10	
NEW! Amateur radio operating manual	£6.15
NEW! Radio data reference book	£7.00
Radio Amateurs' Examination Manual	£3.84
1985 World Radio TV Handbook	19.81
VHF/UHF Manual	£10.58
A Guide to Amateur Radio	£3.91
Morse Code for Radio Amateurs	
How to pass the RAE	£3.42
Test Equipment for the Radio Amateur	€6.41

The RSGB is the national society representing all UK radio amateurs. Membership is open to all interested in the hobby, including listeners. The Society publishes a range of books, log books and maps for the radio amateur. A large selection of other radio and electronics books are also stocked, a full list is available on request. Contact the membership services section for more information about amateur radio, the RSGB an its publications. All publications sold by the RSGB are available at discounted prices to members.



RSGB Publications

Cranborne Road, Potters Bar. Hertforshire EN6 3JW

AUDIO MODULES AT THE LOWEST PRICES

Now Distributed by Riscomp

POWER AMPLIFIERS



£3.30 + V.A.T.

AL 1540 At 15W 80hm med um power module ncorporating over load protection. Operating voltage range 20 40V



£3.65 + V.A.T.

AL 2550 (AL60) Compact 25W 80hm module for domestic applications with a distortion figure of 06% operating voltage range 28 50V



£4.25 + V.A.T.

AL 5070 (AL120) Top class 50W 80hm module with self-contained heat sink and built in protection circuitry produces really 1st class sound with a distortion level at an incredible



£10.50 + V.A.T.



PRE-AMPLIFIERS & MIXERS



or second pick up selectable. Operates



MM 100G As MM 100 except inputs are for 2 guitar + microphone £10.95 + VAT

WYEN SUFFEL
3 woltages 45 55 & 65V providing a stabilisel
3 voltages 45 55 & 65V providing a stabilisel
tiput of up to 2A and providing a superior
riformance especially with the higher power
dido modules (Requires an appropriate
ansformer + reservoir capacitor)



£5.75 + V.A.T.






LIMITED Tel: (084 44) 6326

RISCOMP 51 POPPY ROAD, PRINCES RISBOROUGH BUCKS





In DX terms April opened with a bang and closed with a whimper. What is more, at the time of writing there is very little to look forward to during May and June. Time, perhaps, to get outside and repair and renovate the aerial system after the ravages of the winter snow and spring gales.

First of all, though, what was the bang? In late March (in time for the WPX SSB Contest) DJ6SI and DJ5RT appeared on the air from Uganda as 5X5BD and 5X5WR. They were relatively easy to work on 15, 20 and 40 metres, and even put in an appearance on the 30 metre band. What is more, it looks likely that this operation will be valid for DXCC purposes. QSL to their home calls.

Another good one was the operation from Christmas Island by VK9XB and VK9XG. These two put an excellent signal into Europe on 15, 20, 40 and 80 metres, and were heard (but not worked) in the UK on Top Band. QSL to their home calls, VK6IR and VK6DU respectively.

Navassa and Clipperton

Readers of this column will have followed the build-up to the Navassa Island expediwhich tion appeared belatedly on the bands using the callsign FO0XX. The group had intended to operate from Reville Gigedo (XF4) en route to Clipperton, but bad weather prevented a landing. The bad weather continued and, for a day or two, it looked as though they may even fail to land on Clipperton Island.

Eventually they did, and

were able to put several stations on the air.

What was particularly galling to European amateurs however was the way in which they always seemed intent on working the USA when the bands were open to Europe. A particular example was that on at least two mornings they had an excellent signal on 80 metre SSB, but only bothered to work a handful of European stations.

Only the SWLs came away satisfied. At the end of the day however most European amateurs who needed this one were able to manage a contact on 20 and/or 40.

The Navassa Island expedition, which was operational at about the same time as Clipperton, had also run into delay. In their case it was due to a damaged propellor on the boat which was taking them to the island. Once on the air the expedition seemed to get off to a slow start, but eventually amassed a very respectable number of contacts.

UK stations were able to work them on 15, 20, 30, 40, 80 and 160 metres. The official QSL route is to 6Y5NR, although GW3YDX has the logs for 6Y5FS/KP1 and is prepared to QSL Neville's contacts on receipt of an SAE.

Burundi

Later in April Ghis, ON5NT, showed us how an expedition should be run when he operated as 9U5JB from Burundi. Ghis is 9U5JB's QSL manager and went out as a guest operator. In this sense he had a head start over some expeditions in that Bull, 9U5JB, already had a good

station with an extensive aerial farm. Nevertheless, it reflects great credit on Ghis that he always seemed to be audible in Europe working the pile-ups on both CW and SSB. He made a particular effort on 80 and 40, and many UK stations were delighted to get a new one on these bands.

Bull is with the US diplomatic service, and Ghis conducted a similar guest operation during one of Bull's previous assignments in Benin when he held the call TYA11.

St Brandon and Revilla Gigedo

Now we come to the whimper. A group of Mexican amateurs put on a three-day operation from Revilla Gigedo towards the end of April but did not, as far as I am aware, work a single British station. Indeed, I know of only two contacts which they made with Europe as a whole.

Previous operations from the island by Mexican groups seem to have been characterised by a preponderance of Spanish language contacts with Latin American stations, and this recent operation seems to have been no exception.

For those who still need this one we can only keep our fingers crossed for a more serious DXpedition in a few years time when the sunspots start to return.

Another failure, albeit for a different reason, was a propsed operation from St Brandon (3B7) by SM0AGD and LA7XB. These two experienced operators got as far as Mauritius and appeared on

the bands.

However, they were unable to obtain permission to operate from any of the outlying islands. It apears that the authorities in Mauritius may be tightening up on the issuing of licences to foreigners because many foreign administrations fail to offer a reciprocal arrangement to Mauritian amateurs who wish to operate abroad.

Whatever the reason, it must be particularly frustrating to these two would-be DXpeditioners to travel several thousand miles only to be thwarted at the last hurdle.

Having read these various sagas, and if you have followed other expeditions over the years, you may sometimes wonder where the money comes from to finance DX operations from distant and exotic corners of the earth. In some cases the amateurs concerned are travelling on business and squeeze in some radio operation when time permits. In some cases wealthy amateurs finance their expedition activities from their own pockets. Others are less fortunate and, while prepared to make sacrifices of both time and money to put a 'rare country' on the air, cannot find the whole amount themselves. This is where DX foundations may be able to help.

DX foundations

One of the most well-known is the Northern California DX Foundation (NCDXF) which was founded in 1972 by K6KQN to assist radio and scientific events with funds and equipment and is sup-

DX DIARY

ported bv membership benefitting from those The Foundation events. received a substantial initial donation from W6BH and also draws income from its membership. worldwide According to their winter 1984 newsletter, there are 36 members in the UK out of a total membership of almost 3000.

The Foundation assists DXpeditions in various ways. It may help with the cost of transportation where no public transport is available (eg the last leg of the journey to a remote island), it may help with the cost of QSL cards, or it may help to provide equipment and ship this to operators in remote locations. In addition it maintains the world-wide chain of beacons on 14100KHz which I discussed in last month's column.

INDEXA

The International DX Association (INDEXA) was formed about 18 months ago to promote international goodwill through amateur radio by providing a worldwide network of private radio stations to assist hospitals, medical teams and the Red Cross, as well as other similar organisations.

Towards these ends INDEXA is prepared to help with equipment, QSL cards, training etc, in a similar way to NCDXF, but tends not to expeditions support remote islands. Rather, it is more interested in encouraging amateur radio in thirdworld countries in such a way that amateur radio is seen in a favourable light by the authorities. The directors of INDEXA read like a 'Who's Who' of some of the world's best known and respected DXers.

HIDXA

Heard Island DX The Association (HIDXA) was founded by Jim Smith, VK9NS/P29JŠ, after the Heard Island DXpedition in 1983. The association was formed to provide an alternative to the US based foundations and includes some wellknown DXers in its ranks. To date however it has received only limited support so that its activities have had to be kept to a very modest scale. Perhaps the strongest motivation behind the formation of HIDXA was the infamous race to Heard Island.

IDXF

This brings us to the International DX Foundation, based mainly in the eastern and mid-western states of the USA. The IDXF established great credibility in 1981 and by sponsoring 1982 and major, and organising successful. immensely DXpeditions to Desecheo and Navassa Islands in the Caribbean. These brought increased status and hence increased income to the IDXF, who then mounted an expedition to St Peter and Paul Rocks in the South Atlantic.

This expedition, unfortunately, ran into a host of problems. Many of these seemed to result from the fact that the group had worked on the underlying assumption that it would be just like going to another Caribbean Island. In practice they found the St Peter and Paul Rocks to be considerably less hospitable, which led to a number of logistical problems. There were also complaints about some of the operating practices adopted by the group. In consequence they came away looking for a major opportunity to restore their credibility with the DX fraternity.

Heard Island seemed to present such an opportunity and, as far as one can tell, most of the remaining resources of the IDXF were sunk into the trip despite the fact that Jim Smith was planning quite independently to operate from the island at the same time. Although the IDXF group reached, and operated from, Heard Island, little seems to have been heard of the IDXF since that time.

YASME

At rather the other end of the scale is the YASME Foundation, named after the boat used by Danny Weil, one of the earliest DXpedition operators and a founder of the Foundation.

YASME runs on-limited funds and tends to confine itself to low-key activities such as providing QSL support for expeditions (such as the recent effort from Clipperton Island). In particular, YASME has always handled the QSLs for Lloyd and Iris Colvin, who I have mentioned on several occasions in this column. In fact, the YASME Foundation has handled more than a quarter of a million

QSL cards for these two operators alone.

There may be other DX Foundations which I have not covered above. Even so, I hope I have been able to give you a flavour of what these organisations are and what they can achieve. Their activities are, of course, equally as relevant to the SWL as they are to the licensed amateur. You will have noticed that none of them are based in the UK, or indeed in Europe, It must come as no surprise that most of the money which flows into our hobby comes from the USA, but I sometimes feel it is a pity that there is no obvious means by which UK DXers can support one of their brethren who is off on an expedition.

Such help might be in the loan of equipment, the printing of QSLs, or something equally simple, but might make all the difference to whether a DXpedition is able to take place or not.

Sometimes one of the UK amateur radio dealers will provide some sort of sponsorship when British amateurs are involved in an expedition of either the HF or VHF variety, but this sort of direct commercial involvement is not always either available or desirable

HF mobile

On a somewhat more light hearted note, while writing the above I found myself looking back over recent issues of the NCDXF newsletter. In one of them appears an item about some Californian amateurs who operated mobile with two 1KW stations in a truck.

The main antenna was — wait for it — a 2 element triband and yagi, about 10 feet above the roof of the truck and power was from two generators secured to the truck's tailgate. It could only happen in California....

Contests

June gets off to a good start with the RSGB's National Field Day during the first weekend of the month. If you are taking part, I hope the weather is kind. The All Asia SSB contest is scheduled for the 15-16 June, to be followed a week later by the RSGB's Summer 1.8MHz Contest. Finally, can I give you advance warning of the IARU Radiosport Contest on 13-14

July which is always a popular event with SSB, CW and mixed-mode sections. This last one is administered on the IARU's behalf by the ARRL (the US equivalent to our RSGB).

CW at Birmingham

One of the popular features of the HF stand at the recent NEC exhibition was the Morse tape. Such tapes are a feature of several of the US conventions and simulate a CW pile-up in which 100 callsigns are heard over a five-minute period. Each callsign is sent at least twice, but often there are several calls being sent simultaneously. The idea is to see how many callsigns you can correctly identify.

G3KDB achieved the highest score, copying 57 calls out of the 100. It was interesting to note that a number of well-known CW operators were struggling while other less well-known amateurs put in some very creditable performances indeed.

A similar tape will be run at the HF Convention in September, so why not start getting some practice in by dusting off the Morse key and using it on the air? Otherwise these Class B licensees, armed with their letters of variation might just start putting some of us to shame.

Books

When the bands are quiet and there is little or no DX around, an enjoyable alternative is to read about DXing. Unfortunately there are very few books on the subject.

One possibility is The Complete DXer by W9KNI which is, I believe, available from the RSGB and other UK suppliers.

W9KNI deals almost exclusively with CW DXing but has an enjoyable narrative style and many of his hints and tips are equally applicable to the SSB DXer.

As a general guide to operating, the RSGB's Amateur Radio Operating Manual is, in my opinion, second to none. I would be interested to hear from readers about any other publications which they consider to be of particular interest to HF enthusiasts.

As usual, address all correspondence to me at: 105 Shiplake Bottom, Peppard Common, Henley RG9 5HJ.

FREE FINANCE*

HAMPSHIRE, DERBYSHIRE, LOTHIAN, STAFFORDSHIRE



FT290R "MULTIMODE PORTABLE"

Multimode 2M Transceiver **Dual VFOs** Microprocessor Control Selectable Synthesiser Steps Large LCD Display Ten Memory Channels '+' & '-' Repeater Function Nicads for Portable Available 2.5W / 0.5W RF Output $58(H) \times 150(W) \times 195(D) \text{ mm}$



FT726R "MULTI BANDER"

Synthesised Multimode Base Station 10W Output on HF, VHF & UHF, Possible Full Duplex! (Crossband, with Option) Continuous RF Power Control (0-10W) Dual VFOs - Crossband Operation Eleven Memories – Mode & Frequency LED Displays, Dual Meters (S. & P.O.) 8 Bit Microprocessor Control IF Shift / Width System $129(H) \times 334(W) \times 315(D) \text{ mm}$

FT730R UHF "MOBILES"

Synthesised FM Transceivers Full Microprocessor Control Dual VFO's

Ten Memory Channels c/w Priority Selectable Synthesiser Steps LCD Readout / Analogue 'S' Meter Switchable '+' & '-' Repeater Split Better than 0.25uV for 12dB Sinad Outputs - 10W FT730R $58(H) \times 150(W) \times 174(D) \text{ mm}$



FT730R UHF "MOBILES"

LEEDS SMC (Leeds) 257 Otley Road, Leeds 16, Yorkshire Leeds (0532) 782326 9-5-30 Mon-Sat SMC (Jack Tweedy) Ltd 102 High Street New Whitington, (0246) 453340

BUCKLEY SMC (TMP) Und 27, Pintold Lane Buckley, Clwyd Buckley (0244) 549563

STOKE SMC (Stoke) 76 High Street Talke Pris, Stoke Kidsgrove (07816) 72644 9-5 30 Mon-Sat

(SMC) Grimsby 247A Freeman Street Gnmsby, Lines Gnmsby (0472) 59388 9.30-5-30 Mon-Sat

1 Belmont Gardens St. Helier, Jersey 0244) 549563 Kidsgrove (07816) 72644 Grimsby (0472) 54388 Jersey (0534) 77057
5-Fri 9-5 30 Mon-Sat 9.30-5 30 Mon-Sat Closed Wed
Southampton Showroom open 9-5 30 pm Monday to Finday, 9-1 pm Saturday

SMC (Jersey)

FDINBURGH SMC Scotcomm 23 Morton Street Edinburgh EH15 2HN Tel 031-657 2430 10-5 Tues-Fn, 9-4 Sat N IRFLAND SMC N. Ireland 10 Ward Avenue Bangor

HQ & MAIL ORDER S.M. HOUSE, RUMBRIDGE ST, TOTTON, SOUTHAMPTON,



-2 YEAR GUARANTEE

YORKSHIRE, HUMBERSIDE, CO.DOWN, CLWYD, JERSEY



FT757 GX GEN. COV. HF

100W Multimode HF Transceiver **Fully Computer Compatible** Dual VFOs 100% Duty Cycle General Coverage Rx FM & CW Narrow as Standard Programmable Memory Scanning All Mode Squelch Triple Microprocessor Control Matching Automatic ATU (Opt) Full Break-in CW $93(H) \times 238(W) \times 238(D)$ mm



FRG8800

FT2700RH £520 INC

JUNE 1985



FREE FINANCE On many regular priced items SMC offers Free Finance (on invoice balances over £120). 20% down and the balance over 6 months or 50% down and the balance over a year. You pay no more than the cash price! details on eligible items on request.



FT270R £325 INC FT270RH £380 INC

SMC SERVICE

Free Securicor delivery on major equipment. Access and Barclaycard over the phone. Biggest branch agent and dealer network. Securicor 'B' Service contract at £5.00 Biggest stockist of amateur equipment. Same day despatch possible.

FT77 "SUPERB-VALUE HF"

100W Output Transceiver LSB / USB CW Modes Standard Large LED Display / 'S' Meter Optional CW Narrow Filter Optional FM (or AM Unit 2M or 70cms with Matching Transverter Matching Antenna Tuner Available Matching Scanner VFO/ Memories $95(H) \times 240(W) \times 300(D) \text{ mm}$







STOP PRESS

FRG9600

60-900 MHZ AM, NBFM, WBFM, SSB SCANNER.

> **FL7000 500W HF** SOLID STATE LINEAR

GUARANTEE

Importer warranty on Yaesu Musen products
Ably staffed and equipped Service Department.
Daily contact with the Yaesu Musen factory.
Tens of thousands of spares and test equipment,
Twenty-five years of professional experience.

2 Year warranty on regular priced Yaesu products.

STOCK CARRYING AGENT. JOHN DOYLE, TRANSWORLD COMMS, NEATH (0639) 52374 DAY (0639) 2942 EVE

Tel: (0703) 867333. Telex: 477351 SMCOMM G. SO4 4DP, ENGLAND.

*Communications Ltd.



NATIONAL FIELD DAYS Have you ever been impressed with the kill and operating technique of a are fun!

Have you ever been impressed with the skill and operating technique of a contest operator? Have you ever marvelled at the contest operator who returns home after a weekend contest as fresh as a daisy? No, of course you haven't. Still, I thought that it was time someone took the lid off the contest scene. Here, for your edification, is a complete contest survival kit. The advice is the product of years of research, and a mis-spent youth.

So where does the young tyro make a start in contest operating? Well, things usually start at the local club (if you can find one). The typical amateur radio club scene is as follows: it will meet in the back room of a pub which doesn't do too much mid-week business. You know the sort of place i mean; where they have bouncers on the door just to throw people in. Two guides stand at the door armed with machettes and Davy lamps. The machettes to cut their way through the dense tobacco fog, and the lamps to show you the way in. (Owning a pub, rule 1: never let the customer see what he is drinking).

Dante's QTH

Picture the scene. You pause in the doorway, squinting around the room (because of the tobacco fumes). On one side of the room are the younger members of the club, all talking animatedly, arms flailing like junior Magnus Pikes on amphetamines. On the other side are the older members, pipes in full flow, occasionally stabbing the air with the stem of a pipe for added emphasis and nodding sagely between jabs.

As you enter the room conversation dies away. You walk self-consciously to the bar and ask for a pint of bitter in a surprised voice (surprised because you thought that your voice had broken years ago). The barmaid rolls her eyes at you. You pick them up, dust them and roll them back. Ha ha ha. Sorry about that but I've been trying to fit in that line for yonks. Meanwhile, back in the club. Most young people frequently mistake age for wisdom, so you sit next to some old geezer who then spends the rest of the evening telling you how marvellous things were in the good old days, when men were men and you had the total freedom to work on one band CW only, two hours a week to no more than four (named) stations. Yes, things were certainly better then, weren't they?

As you fall into an alcohol and nicotine induced stupor, someone suddenly says, 'I see that NFD is coming up soon'. Now, as a newcomer to the contest scene, you may well wonder why half of the room has burst into tears and the other half are off running to the bar/toilet/back door, and old Albert, who stopped running anywhere hundreds of years ago, suddenly starts tapping his hearing aid. This is the beginning of the end for the new contest operator if he is not aware of what is likely to happen next. The reason that everybody has QSYd is because they all

... or so says

Kevin Fox G4MDQ,

who is, after all,

something of a lunatic.



You probably won't recognise these two from the front cover

know what is coming next. And sure enough, the next statement is, 'Could do with some help'.

Whatever you do, do not volunteer. Whatever you do now will directly influence the whole course of the rest of your life. But if you haven't read this contest survival kit it will already be too late. You will have volunteered yourself, and are consequently doomed to a lifetime of 'helping' at a contest station.

OK, it is understood that despite common sense and rational behaviour, you still want to go contest operating, so what will you need? Well let's just discuss one contest, NFD. What you need for that will do for all contests with minor adjustments.

But before we get down to details, what do you think that NFD stands for? I will give you a clue and tell you that it is held in June. No idea? Contrary to what you may have heard, NFD stands for National Fools Day. Or, if you are an old hand at contests you may know it better by its mnemonic: Normally Frozen and Drenched

Keep that in mind and never forget that you have to be back at work on the Monday, fresh and raring to go, so it's not much good coming back from a weekend contest dirty, tired and hungry. These are my recommended weekend requirements. The more inventive of you will doubtless be able to add to the list; and don't worry about weight; someone else will be humping it for you.

Supplies

You will need: blankets, woolly underwear, padded headphones, a special tent, tranquillisers, mountains of food (more about that later), toilet tissue (again, more later), and a silly hat. This list may surprise you. No mention of radio equipment? Allow me to explain. You will need the blankets and the woolly underwear because NFD is held in June and, as everyone knows, summer is suspended during the course of NFD. The padded headphones are to keep your ears warm during the night. The special tent is needed because you will have to make strategic curves in it when

NATIONAL FIELD DAYS ARE FUN!

you erect it, to avoid those brown pancakes the younger members of the team delight in using as Frisbees.

Never, never take your own transmitting gear to a contest station. Being new, you won't know the terrible shelacking that contest equipment is subject to, from pats of congratulation to thumps, bangs and kicks of frustration and being stamped on whilst working some choice DX. Oh no, someone has to take their equipment, just make certain it's not you.

Food is the one area where most newcomers make their biggest mistake. As everyone else will not be bringing any, guess who will be feeding them all weekend? Obviously, you cannot hoard away mountains of food from starving hams. I mean it wouldn't be cricket would it? So what you do is this. Make up a packet of sandwiches as follows: three kipper and custard, and one ham sandwich. Half eat the ham sandwich, then say in a loud voice, so that everyone can hear you, 'Lovely, kipper and custard sandwiches, my favourite'. I quarantee that the rest of your food will be as safe as houses all weekend. This little ruse has only backfired on me once, and it happened like this.

About a fortnight after a contest, I popped around to one of the team's house for a natter. I sat talking to him and his wife, and eventually she asked me if I wanted to stop for tea. By the way, this never fails; hang around for long enough and they feel obliged to invite you for tea. Of course I reluctantly agreed to stop. After much hustle and bustle in the galley, his wife appeared with a plate of sandwiches. Yep, you're right. Bloody kipper and custard. 'Well,' said my exfriend, 'you did say they were your favourite'. They both sat there with that look on their faces, the one you save for the village drunk when he sits next to you on the bus. With a supreme effort I ate the last sandwich, made my excuses and left, the journey home being punctuated with frequent technicolour yawns.

Lubrication

So much for food, what about drink? Of course, if you are going to be doing a lot of talking (and you will be), it stands to reason that your throat will get dry. Dry throats need lubrication. Tea and coffee are OK but their effects are neither long lasting nor cumulative. The best treatment for dry throats is a drop (or two) of 'falling over water'. I can say this after years of careful and meticulous research. I finally discovered the best type of falling over water is brandy.

It's no good turning up at a contest station clutching a bottle of three star brandy, because everyone else is just as aware as you are that brandy is the bee's knees for dry throats. No, what we are talking about here is camouflage. Whatever you do, do not disguise it in an empty liniment bottle. I did that once and some bright spark sprained his ankle tripping over a tent peg. I wept buckets as they rubbed my brandy all over his rotten ankle. Twenty minutes later, the

whole contest team was limping about, and my liniment bottle of brandy was empty. I never did discover whether my brandy was the cause.

Two-ply or not two-ply

You will need toilet tissue because in the words of Arthur Daley, 'It's a right little earner'. Within six hours of the contest station being set up, there will not be a dock leaf over an inch long for a radius of thirty miles. About five pence per sheet is right, but if you are a bit skint stick some paraffin into the beans and up the price to ten pence per sheet.

By the way, you will need a silly hat because everybody wears a silly hat on a contest station.

If you have a company car and company petrol you must keep this a secret. It's not only that you will be feeding the generator all weekend. No, the real problem is that seeing as it's your car it's up to you to get the petrol out of your car and into the generator. Consider the problems involved: take the case of Bill.

Bill, rather foolishly, always filled his company's car with company petrol before a contest and everyone knew this. Consequently, nobody ever brought any petrol for the generator. During the night the call would go round for more petrol, and Bill would volunteer his, never being one to stint where company petrol is concerned. Armed with a short length of rubber tubing, he stuffed one end into his petrol tank and began to make funny noises at the other end.

Go number 1: Bill turns green, spits out a mouthful of petrol onto the ground and gets a rollicking from the station manager for wasting petrol. The station manager tells Bill to spit it into the spare petrol can in future. 'If he's going to do it that way, at least get someone with a bigger mouth,' observes the station

comic. Go number 2: Bill sucks, turns green then red. Finally, to avoid another rollicking he swallows the petrol. Go number 3. Go number 4... Go number 37. Bill is now singing old Beatles' songs and wondering which of the three tubes is coming out of the five cars which he now sees, and which he should put into the seven mouths he feels sure he now has! Finally, Bill gets the petrol flowing into the spare can. The story would have had a happy ending, if only Bill didn't smoke.

By the way, make sure that your spare petrol can is a can and not an empty one gallon polythene bottle. I have lost count of the number of times our generator has been filled with cooking oil, vinegar and salad cream. However, it brings a whole new meaning to scrambled eggs!

Who does what?

The station manager will be making a list of who will operate and who will log and check log. Normal procedure is for all the club regulars to operate and all the newcomers to log etc. To avoid this, plead dyslexia. Tell them about the last time you check-logged a contest station. You remember? When the station made six hundred contacts, and at the end of the contest they found that they had actually only worked three stations two hundred times each! The next argument will be over operating times. The absolute worst times to operate are 0100 to 0600 hours and during the last three hours of a contest.

Avoid the 0100 to 0600 hours shift because there's never much around at this time during a VHF contest, and there's too damn much around during an HF contest. You will be so tired inventing excuses to avoid doing any work, you will be fagged out anyway. Tell the rest of the group about this rare tropical disease you have. The treatment for which

Spacious free car-parking at the NFD! Note the herbivorous onlookers standing aloof on dry ground .



NATIONAL FIELD DAYS ARE FUN!

requires you to be horizontal with your eves closed and practising deep breathing between the hours of 0100 to 0600


every night.

Avoid the last three hours of the contest because you will be making your getaway during this time. After arriving late (because you had to take the twins to trombone practice) and carefully avoiding all the work all weekend, it's pointless to spoil everything by stopping until the end to help clear away. Getaways deserve a whole article by themselves, but I will restrict myself to just a few hints and tips.

I should really be asking Cyril to write this part for you. I have seen all sorts of getaways in my contest life, but Cyril was the grand master of them all. Picture the scene: Sunday afternoon, the contest site looks like the aftermath of a nuclear test zone. Hams are falling about like tranquillised zombies. Suddenly, a car comes hurtling into the contest site, pulls up with a scream of brakes and a young man dashes from the car. He goes directly to old Cyril and says, 'Are you old Cyril. . . Dad?'

Yes, son, says Cyril, a man of few words. Young man-in-a-hurry continues in the same breathless urgency.

'Can you come home quick? A UFO has landed in the back garden and burst a water main, and it's flooded the whole house'.



'Not another UFO,' says old Cyril with asperity.

We are all so concerned at Cyril's misfortune, we pack his stuff into his car for him. We give him what petrol we have left, so he can save time by not stopping on the way back (so he tells us). We provide him with food and drink for the journey. Yes, as I said, Cyril was a master.

Obviously, it takes a master to get away with this; better to restrict yourself to things like, 'Gosh, is that the date? It's my wife's/mother's/son's birthday. Just got time to nip for a present'. If you are more adventurous you may try the old hospital dodge. Tell them you are going into hospital to have your wallet opened.

Finally, the actual operating itself. You either love contests, or you hate them. Consequently, not a few of the people you will contact will be anti-contest. They will moan about your monster signal stopping them from working anything on all bands from Top to ten gigs. Never admit that you are wrong. Tell them that you used to have a receiver like that but you had yours repaired. Here are a few examples of the situations you are likely to meet on the air during a contest.

Comment: 'Do you know your signal is two megs wide?' Reply: 'No, but you whistle a few bars and we will all join in the chorus'

Comment: 'Your signal has a loud buzzing noise on it'. Reply: 'Sorry about that OM, that's just the logger having a shave'. You get the picture?

There seems to be a popular misconception amongst contest operators that the faster you speak the more points you will score. The best way to talk is to disguise your voice as much as possible. Remember, it's not your callsign that's being used, so the only way people can get their revenge is to remember your voice. Unless you are a real masochist, never let them use your callsign. Remember, all the complaints will come direct to you.

So there you have it, the complete contest survival kit. Remember the first rule of a competent, caring and conscientious contest operator: if in doubt blame someone else!



AMATEUR RADIO HF PREFIX AWARD (TWO-WAY AND SWL)

To qualify for an award you have to have worked/heard and logged:

250 prefixes for the Bronze award 500 prefixes for the Silver award 1000 prefixes for the Gold award

The opening date is 1 January 1985 and further details are available in SWL (page 37)

AMATEUR RADIO MICROWAVE AWARD

To qualify for an award on one of these bands you have to fulfil each category

144MHz Bronze Silver Gold	Countries 7 14 21	Counties 20 35 50	Squares 20 40 60	Distance 500 Km 800 Km 1200 Km	
432 MHz Bronze Silver Gold	5 10 15	15 15 25	40 30 45	400 Km 600 Km 900 Km	
1296MHz Bronze Silver Gold	3 6 9	10 15 20	10 20 30	300 Km 500 Km 700 Km	

The opening date is 1 January 1985 and further details are available in On the Beam (page 44)

KEEP IN TUNE WITH AMATEUR RADIO AND THE AMATEUR RADIO AWARDS

Start working towards your chosen award now!

All winners will receive free certificates – and find their names in **Amateur Radio** Magazine (worth it for that alone).

All entries or queries should be sent to: Trevor Morgan GW40XB, Glen Ross GBMWR or Amateur Radio.

CENTRE ELECTRONICS SPECIALISTS IN THE SALE AND SERVICING OF VALVE TYPE RADIO EQUIPMENT

OFFER Brand new Eddystone Model 1590 (all solid state) general coverage receiver complete with full workshop manual one years works guarantee £790.00.

OTHER RECEIVERS FOR SALE include the following RACAL RA17 @ £175, RA17/L @ £195, RA117/E @ £250. EDDYSTONE MODELS 830/9 @ £155, 730/6 @ £145, 770U @ £115. Also a selection of Vintage Communication Receivers HRO's, AR88's, S27, 358X, S504 etc; LISTS OF OTHER RECEIVERS AND ITEMS ETC: AVAILABLE

ADMIRALTY B40 Single Side Band Adaptor Units £50 each including connector leads.

Large stocks of assorted vintage components (1920's - 60's) to clear Callers only

SPECIAL OFFER TWIN CORE COAX CABLE (100ohms) uses include Data Transfer, Inter connecting word processors, micro computers etc 12p per metre or £10 per 100 metre roll. (Free sample on request)

ALL PRICES INCLUDE PACKAGING AND DELIVERY

SPECIAL DOOR TO DOOR

DELIVERY SERVICE

CENTRE ELECTRONICS 345 STOCKFIELD ROAD, YARDLEY, BIRMINGHAM, W MIDLANDS

SHOP OPENING HOURS 10 – 5.30PM THURSDAYS, FRIDAYS, SATURDAYS ONLY. TELEPHONE ENQUIRIES 0676 32560 ANYTIME

NEWSAGENT ORDER FORM

For all two-way radio enthusiasts

To (name of newsagent)

Please order a copy of Amateur Radio for me every month

ADDRESS......

Newstrade distributors: Argus Press, Sales & Distribution Ltd, 12-18 Paul Street, London EC2A 4JS. (Tel: 01-247-8233)

ANGUS MCKENZIE months ago I reviewed the Advantage of the Microsity of the Indian of

Eighteen months ago I reviewed the Trio TW4000A dual-band FM mobile rig in Amateur Radio, and at the time I gave it a very warm recommendation. The Yaesu FT2700RH has now arrived and is very clearly highly competitive with the Trio rig, having almost identical facilities, but with a few major differences.

I prefer to write a review bearing competition in mind, and as will be seen later, a choice between the two rigs is not straightforward as they both have pros and cons.

The Yaesu FT2700RH is primarily intended for mobile use and it comes complete with a mobile mount and has a captive 13 volts dc lead with bullet connectors around 20cm from the back panel, the remainder of the lead being very long and supplied with inline fuses on both positive and negative leads.

The antenna interconnections are on sockets mounted on the ends of short coax leads coming out of the rear panel. Each of these again is around 20cm long, and whilst the 2m lead is fitted with an SO239, the 70cm one has an N-socket. This all makes for very easy installation and removal of the rig from the mobile mount. The rig is extremely small considering that it has a capability of operation of either band with a maximum power output specification of 25 watts.

Lightweight

The dimensions are 150mm wide, 50mm high and 168mm deep, the weight being around 1.5Kg. A bail stand can be clipped onto two screw-on protrusions either side of the front, and this allows the front of the rig to be raised well above table level when it is being used as a home station.

The loudspeaker is mounted underneath and so the sound bounces off the table and then forwards. One of the main differences between the rigs is that the Yaesu allows one to transmit on one band whilst simultaneously receiving on the other. This duplex mode is most effective when two stations are using it simultaneously, although one of the stations will have to either wear headphones, or use an extension speaker which is well separated from the microphone.

Full coverage

The frequency coverage is 144-146MHz and 430-440MHz, each band when selected having the usual facility of \pm the appropriate repeater shift, 600KHz for 144MHz and 1.6MHz for 430MHz bands. The simplex/repeater switch has three click positions — easier to use (but slightly stiff and small) than on the Trio which has a cyclic change button.

A button gives a true reverse repeater function when pushed which locks the rig in this mode until pushed again. Pushbuttons select several important func-



YAESU FT2700RH 2m/70cm DUAL-BAND FM MOBILE TRANSCEIVER

tions. Channel spacing can be set at 12.5 or 25KHz steps, these operating either from a step tuning knob on the front panel, or from up and down buttons on the microphone. The microphone also includes a normal PTT lever, and a speech enable button.

An optional extra is the voice frequency-readout board which can either give a readout when the frequency is changed by any means, or it can be commanded by pushing the button on the mic. A small switch underneath the front of the rig determines whether the speech readout is automatic or manual.

Other push-buttons on the front panel select display dim, high or low power output (nominally 25 or 3W), two-tone squelch functions which operate an optional FTS-8 tone squelch unit, memory write, priority enable, and up/down MHz buttons (these also control memory stepping when that mode is selected).

Two rocker type buttons, which can be pressed at either end to give two separate functions, control the choice of VFO A or B, VFO or memory operation, manual 1750Hz toneburst (tone is enabled for as long as the button is pushed together with Tx) and immediate access to a calling frequency. The 144MHz calling channel can be set as required by the user but a second call

channel on 433.4MHz is preset by Yaesu and we could find no way of changing it.

Two more single buttons select programmable memory scan (this can define the limits of scanning between memories 9 and 0) and duplex mode enable. In the duplex mode you set the required Rx and Tx frequencies on VFO A and B. You then select the duplex mode and you will receive on the selected VFO and transmit on the other one. Whilst you are transmitting, the tuning controls will vary the Tx frequency, but if you relax the PTT you can then alter the Rx frequency.

Priority

The priority channel facility allows you to keep a watch every six seconds on the selected memory channel when you are using the VFO mode. This is an extremely useful function as you can select the priority frequency by going round the memories.

There are ten memories into which you can write frequency and repeater shift or separate Tx frequency.

If repeater or Tx separate is entered, the repeater switches will then not operate. According to the instructions, you cannot enter the repeater switch status into memory unfortunately (but see later), and I consider this rather poor ergonomics.

Additional switches underneath the front of the rig select auto toneburst, but unfortunately this then becomes active on simplex and repeater shift which is quite annoying. Other switches select delay on/off when a station is found in a scan, and memory back-up on or off.

Speech defect

The accessory speech module, type FVS1, produces rather poor quality artificial speech, and several of the spoken words are totally wrong. 'VFO B' comes out as 'VFO V', and the decimal point word sounds rather like 'woink'. As normally supplied the reading speed is far too slow, which will almost drive you mad, but you have the option, if you cannot stand Japanese English, of having the readout in pure Japanese!

Although it is possible to change the board connections for a speed-up, the instructions are extremely vague about this. The board is also slightly fiddly to install. The readout also tells you if you have selected memory, giving the channel number and frequency. Entering a complete repeater into memory by the book method is rather laborious, and once a Tx frequency has been memorised, the position of the repeater switch will not affect the shift.

Alternative method

However, we experimented with entering a repeater shift by a non-recommended method which is far simpler. All you have to do, having selected the memory channel, is to return to VFO, select the repeater channel, then select repeater shift, press write whilst on Rx, then press PTT and write again, after which you will find that you have stored the repeater shift into memory. So what is wrong with the instructions?

I used this rig for several weeks before writing the review. There was a complication in that all the measurements were done on a sample kindly loaned by SMC which excluded the speech readout. After all the lab tests, when using the rig on air, the 144MHz PA went wrong, although the 430MHz one continued to function. The rig was sent back to SMC for them to rectify the fault, which turned out to be a poor internal connection.

In the meantime, Amcomm in Harrow kindly loaned me a second sample together with a speech board, and this sample was faultless. It is of course the luck of the draw and no retailer can ever guarantee that some silly fault will not suddenly rear its ugly head.

I am a little concerned that the FT2700RH gets very hot indeed, and this concerns not only the heatsink on the back but also the buttons on the front which get quite hot after a while, partly from the display lamps but also from the accumulated heat developed internally. I wonder if Yaesu have perhaps made the rig a little too small as the inclusion of a fan would have helped matters a lot.

The frequency display is a large LCD panel which also indicates many status functions. It is quite bright but a little

smaller than the Trio display, and the latter was slightly preferred by my colleagues.

On the front panel the usual Yaesu 8-pin mic socket is mounted, whilst the only additional facility on the rear panel is a 3.5mm jack socket for interconnecting an external speaker. Note that the TW4000A has a control socket on the rear which can be easily modified to give an external relay changeover, and Lowe Electronics can supply the appropriate components, whereas the Yaesu would have to be used with RF sensing accessories.

Subjective tests

There seemed to be quite a lot of gain in the mic amp and full deviation of average speech was reached when my colleague or I talked quite a few inches back from the mic. The mic quality was slightly coloured and perhaps very slightly thin.

Consonant sounds seemed to be slightly compressed particularly through repeaters, whereas the Trio rig seemed more intelligible through a repeater. Perhaps excessive HF output from the electret mic pushed the limiter too far.

Quality was thought good on simplex, both on Tx and Rx. The auto toneburst on/off switch under the front was particularly awkward to use and would have been better on the front panel.

We found one very irritating ergono-

mics problem with the MHz buttons. For example, if you were on 145.775MHz and wished to QSY down 1MHz and you accidently pressed MHz up instead of down, or you were below 145MHz and pressed down instead of up, you would suddenly find yourself at the edge of the band, having lost the KHz setting. It is so easy to push the double-ended rocker switch the wrong way, and you could have a dreadful problem if you did not take a mental note of your original frequency. The Trio TW-4000A MHz buttons retain the KHz setting.

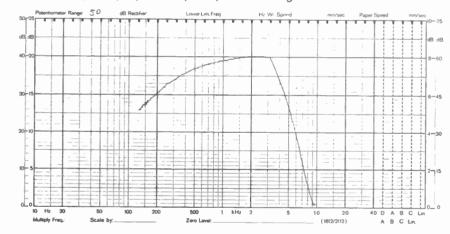
In general use the 12.5KHz selectivity was clearly not good enough and a rig advertised as having this spacing should have a narrower Rx filter. These criticisms though are just little niggles about a rig which is basically very sound and gave me a lot of pleasure to operate.

The receiver seemed very sensitive and absolutely no blocking problems were noted. I used the duplex mode very successfully, but of course one has to avoid harmonics, ie if you transmit on 145.4MHz then you will have to avoid receiving on 436.2MHz, possibly even plus or minus a channel.

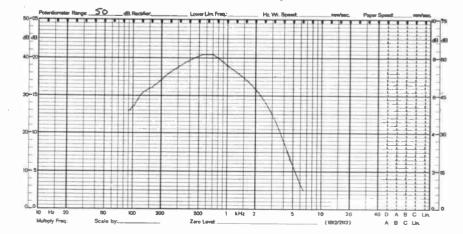
Laboratory tests

The RF sensitivity on both bands measured very well, 2m being slightly better than 70cm. The RFIM performance on the 2m section measured superbly well with an input intercept point at

FT2700RH Tx response (750µS de-emphasis). Below limiting



FT2700RH Tx response (750µS de-emphasis). Into limiting



+2dBm, as good as I have ever measured on an unmodified Japanese black box. On 70cm though the intercept point was rather poor at -19.5dBm, although this parameter is nowhere near so important on UHF as band occupancy is so much lower.

25KHz selectivity measurements were excellent, but I was very disappointed with the 12.5KHz selectivity which is important on 2m. The IF filter width should clearly be narrower. The S-meter gave a useful range of 19dB between S1 and 9, but the bargraph indications only showed odd numbered S-points, although even S-units were displayed but not numbered.

Limiting

FM limiting was reached on the weakest possible signal, so all readable signals should reproduce at similar audio levels dependent only on their deviation.

The discriminator and audio distortion measurements were very good and nearly twice as much power was available into 4 ohms as into 8 ohms, which could be very useful if you wanted to connect two 8 ohm speakers in parallel in a mobile installation.

So often I have felt that 2 watts or so is insufficient in a car and it has to be admitted that most mobile enthusiasts run their audio output stages into clipping most of the time when they are driving through traffic which I tend to find slightly oppressive. A 4 ohm loudspeaker, if you can find a sensitive one, will give a marked increase in audio power before distortion becomes apparent when used with this rig, but many other rigs give only marginally more power into the lower impedance because of audio current limiting.

The audio frequency response, measured with $750\mu S$ pre-emphasis, was just about ideal, showing a useful LF cut below 250Hz and steep HF cut above 3KHz, the response being very even at voice frequencies. The audio quality was considered excellent and the internal speaker of acceptable quality, being reasonably efficient. The use of an external speaker, however, which should be forward facing, is recommended as it will improve the clarity of consonant reproduction.

Capture ratio

Capture ratio measured well, showing that the rig will discriminate a stronger signal well against a weaker one in the background. Distortion at very low levels was quite low, for at the 12dB sinad point the quieting measurement was just 14dB. The frequency accuracy was excellent on both bands on Rx and no significant improvement could be made in sensitivity by slightly offsetting the signal generator frequency.

The power measurements on transmit showed that slightly more than the specified power was produced across the 2m band, whilst 29 watts was given on 70cm. We noted just under 10dB power



Frequency (Hz) FT2700RH FM received audio response (750 μ S pre-emphasis)

YAESU FT2700RH LABORATORY RESULTS

TAESU FIZ/UURH	LABURA	HORY	KESUL19	
Receiver tests on 2m				
Sensitivity Level required to give 12dB sinad, 1KHz mod, 3K	Hz deviation			
144.025MHz 144.950MHz		– 124.5dBm – 124.3dBm		
145.975MHz		-124.3dBm		
Selectivity				
On channel 1KHz mod, off channel 3KHz mod, bo ±25KHz	oth 3KHz deviation			
±12.5KHz		77/77dB 9.5/8.5dB		
Quieting at 12dB sinad point		14.0dB		
S-meter				
Levels required to give the following S-meter re-	adings	~117dBm		
\$3		-1170Bm -107dBm		
\$5 \$7		-104dBm -101dBm		
\$9		-1010Bm -98dBm		
Last LED		-94dBm		
Total harmonic distortion at 125mW into 8 ohms,	1KHz mod			
3KHz deviation 1KHz deviation		1.7% 1.4%		
Maximum audio autaut assure for 10% THO, NR	Mile destate	1.470		
Maximum audio output power for 10% THD: NB 5 8 ohms	INTE DEVIATION	2.3W		
4 ohms		4.2W		
Capture ratio		3.8dB		
Calculated intercept point Carriers +50/+100KHz				
Carriers +100/+200KHz		-4.6dBm +2.4dBm		
Receiver tests on 70cm				
Sensitivity				
Level required to give 12dB sinad product 432.025MHz		- 123.0dBm		
433.400MHz		-123.5dBm		
435.975MHz 439.975MHz		-123.5dBm -124dBm		
Calculated intercept point				
Carriers +50/+100KHz		-19.5dBm		
Carriers +100/+200KHz		-19.5dBm		
Transmitter teets	2m		70cm	
Power output High	25.6W		29.4W	
Low	2.4W		29.4W 2.95W	
Tx accuracy	+50Hz		+570Hz	
Repeater accuracy	within 10Hz		within 10Hz	
Repeater tone	within 1Hz		within 1Hz	
Repeater tone deviation	3.8KH2		3.6KHz	
Maximum speech deviation		both bands 5.7KH	·lz	
Normal speech deviation		both bands 5KHz		
Harmonics and sprogs		all below -65dB	on both bands	

reduction on the low power positions. On 2m the frequency accuracy was incredibly good, but a 570Hz error was noted on 70cm.


The repeater shifts were correct to within 10Hz, whilst the toneburst frequency was within 1Hz. We checked the average peak deviation of normal speech fairly close to the mic and obtained around 5KHz, although 5.7KHz could be produced by intense provocation, which frightened the cat.

The transmitted audio response seemed just about ideal for a mobile, 500Hz to 3KHz being virtually flat, and a steep LF cut was noted, although HF cut was not quite steep enough above 3KHz. The response into limiting was just about ideal. No harmonics or spurious problems were noted on the spectrum analyser above the noise floor of -65dB.

There is a safety power shut-down mode which cuts power down to around 3 watts if the PA gets excessively hot. This means that you will gently fade away, especially on the duplex mode if you go rabbiting on too long! We did not notice any drift problem on either band.

Summing up

I am most impressed with this excellent new rig from Yaesu, which includes some interesting innovations. Its very small size, with high output potential on both bands, is an asset but you will have



to allow for plenty of ventilation around the back in a mobile installation.

Most of the ergonomics are very well designed but I have to admit that I prefer to operate the Trio alternative, which has particularly fine ergonomics with far more facilities provided on the microphone. The Trio rig is larger and it does not get quite so hot; its speech is far superior and it offers immediate access to two of the memories. It is more awkward to install in the car though, as the antenna sockets are mounted on the rear panel. The one disadvantage with

the Trio is that it excludes 12.5KHz channelling on the 2m band.

Taking all into consideration, and the fact that both rigs are now around the same price, the choice is obviously going to be highly personal. I suggest that you plough all the way through both reviews before coming to your decision.

A fascinating and most important new rig then from Yaesu. Thanks to both SMC and Amcomm for loaning review samples, and to my colleague Jonathan G1LMS for all his help in the subjective and objective tests.

YAESU FT270RH HIGH POWER 2m FM MOBILE - TRANSCEIVER -



There have been comparatively few high power FM mobiles available up until fairly recently, and this rig is specified as giving 45W FM when supplied with 13.8 volts dc. It covers the band 144-146MHz, and includes minus and plus repeater shifts. Ten memories are incorporated together with two VFOs. The tuning knob rotates in click steps which can be set to be 12.5 or 25KHz spacings.

The microphone has up and down buttons which either step frequency channels or can put the rig into the scanning mode when held down. In the memory mode they can switch memory channels. Normal PTT is included, together with a speech readout enable button if the optional FVS1 speech board is fitted. The rig is very small, measuring 140mm wide by 40mm high and 162mm deep, the weight being 1.2Kg.

It is supplied with a removable bail stand which can raise the front about an inch to allow the audio to be heard from the speaker which is mounted underneath. The speaker is very small unfortunately, and thus produces a very thin sound quality, although it is very clear.

Controls

Front panel controls include switches for high/low power, simplex/repeater minus or plus shift, a reverse repeater function which locks on and off, step size, tone and tone set, both of which operate with the optional tone squelch board, priority enable, which allows monitoring once in every six seconds of the pre-selected memory channel when

the set is in the VFO mode, memory write and recall, and VFO A or B selection.

A rocker switch selects MHz up or down but there is a snag with this, for if you push it the wrong way the frequency is changed to either 144.0 or 146.0, and you immediately lose the KHz setting. This is rather infuriating if you absentmindedly push it the wrong way. The MHz button also selects up or down memory channels.

A program memory scan button enables a scanning mode between the frequencies stored in memories 9 and 0. A T call button switches the rig to Tx and applies a continuous 1750Hz tone.

Awkward

Underneath the front panel are four extremely small slide switches which are awkward to use. These select auto toneburst on or off (unfortunately when switched on the burst occurs on simplex as well), scan delay when a station is found, memory back-up off/on, and speech readout in automatic or manual mode. When the latter is switched to auto, the readout is given when the requency is changed as well as when the readout button is pushed on the mic, which does get rather tiresome after a while!

The speech board is the same as is used in the FT2700, and the speech quality is fairly dreadful (see FT2700 review). The frequency is displayed digitally on a small LCD together with status indications. It is quite easy to see at a moderate distance, and over quite a wide viewing angle.

A standard Yaesu 8-pin mic socket is mounted on the front panel. You can store transmit frequency in memory for repeater use, in which case the simplex/ repeater switch will not function.

The dc input lead is captive and fitted with bullet connectors around 20cm from



the back panel. The remainder of the lead incorporates fuses in both positive and negative wires, this lead being nearly 3m long, almost long enough for a bus! A 3.5mm jack socket is provided for plugging in an external speaker, and a heatsink almost completely covers the back, in which there is a fan which comes on when the rig attains rather a high temperature, normally after three minutes or so. This fan is rather noisy, the sound it produces being that of a hissy whirr. When you go back to Rx the fan continues to blow until the temperature is reduced fairly considerably.

The antenna socket, an SO239 is fitted on a 20cm long captive co-ax lead fitting into the rear panel. Thus the rig is very easy to install and remove in a mobile installation, a mobile mount being supplied together with the mic and bail stand when you buy the rig.

It is a pity that the push-buttons are not back illuminated, although fortunately the tuning knob escutcheon is.

Subjective comments

The fact that this rig is both very sensitive and can give a very high output power will make it an ideal one for mobile operators who have a healthy battery, for it takes around 8.5A when on Tx. Many repeaters are somewhat deaf, but this rig should allow you to get into such repeaters once you can hear them on the output. You will have an extra chance of getting a contact, especially with other stations who may be running linears.

The reproduced audio quality from the internal speaker was very limited in LF and even MF reproduction, although high frequencies were very clear. I found it a little tiring to listen to, but when I connected an external speaker the quality was far better—indeed excellent, but if anything, possibly too bassy, so you cannot win!

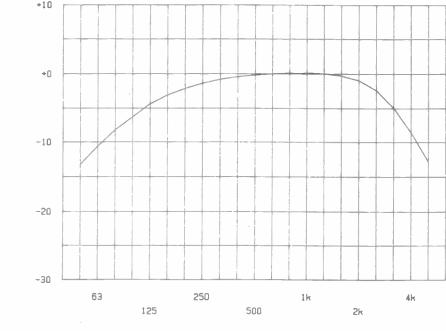
Tx quality

The transmitted quality was very good, although deviation was set a little too high.

I felt that the layout of controls was a little confusing and cramped, although this is the result of miniaturisation and the inclusion of two buttons for tone squelch operation with an optional board that is not likely to be used in the UK.

Occasionally when I turned the tuning knob it lost a channel, but this is fairly common with this type of control. All the facilities worked well and allow great flexibility in operation, but I cannot help wondering if many potential users would not prefer much simpler facilities at a lower price but with the same high power potential.

FT270RH FM received audio response (750µS pre-emphasis)



Frequency (Hz)

Although this rig is provided with 12.5KHz frequency stepping, the appalling adjacent channel selectivity will not allow a user to receive a fairly weak signal spaced only 12.5KHz away from a much stronger one, and quite clearly Yaesu should have installed a narrower IF filter. I feel this is an important point if the rig is going to be used around the London area, for example, in which 12.5KHz channelling is frequently used, especially below 144.875MHz.

When I used the rig on a very gainy vertically polarised antenna, there was absolutely no trace of any RF intermodulation distortion, and this is a highly significant improvement over earlier Yaesu rigs which nearly went crazy when one passed high power transmitters etc. What a difference between this rig and the FT227R, a well tried old war-horse.

Laboratory tests

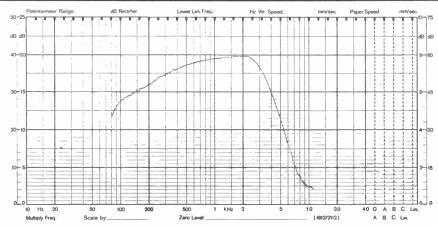
The RF sensitivity was extremely good, and as good as one needs for FM mobile. The RFIM measurements were all superb, and the input intercept point measures astonishingly well. 12.5KHz selectivity was extremely poor although it was excellent at rejecting 25KHz spaced stations, even if they were very strong. The S-meter, a series of seven lemons and three cherries, was very poor, showing only 12.5dB difference between one lemon and a fireworks display!

FM limiting was reached at an extremely low level input, which is fine, and very low level signals reproduced with low distortion as well as high level ones, rather inferring that the filter was too wide. The quieting performance closely followed that of the sinad measurement, again showing the same thing. Audio distortion was minimal, but the available power output is barely adequate for a mobile and there was not quite enough power increase into 4 ohms.

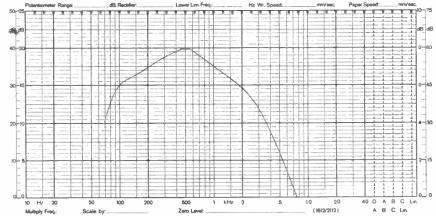
The received frequency response on the external speaker jack showed insufficient bass cut, which was not steep enough, the same slight criticism also applying to the high frequency end above 3KHz. Received frequency accuracy was excellent, and there was no apparent sensitivity improvement if we offset the signal generator frequency either way.

The maximum transmitted power was very marginally below the specified level, but I do not want to split hairs here. When low power was selected power output was reduced to just below 5 watts. Maximum FM deviation on normal speech peaks was slightly high, but when subjected to extreme provocation it actually went somewhat higher on a transient, but this test almost frightened my domestic pets! I have now recovered from a sore throat.

We checked for harmonic and spurious outputs, but noted none of these above the noise floor of my spectrum analyser. Frequency accuracy was excellent, and one cannot possibly grumble about just a



FT270RH Tx response (750µS de-emphasis). Below limiting



FT270RH Tx response (750µS de-emphasis). Into limiting

YAESU FT270RH LABORATORY RESULTS

TAESU FIZZUKH LABUKATUKT	RESULIS
Receiver tests	
Sensitivity	
Level required to give 12dB sinad, 1KHz mod, 3KHz deviation	101010
144.025MHz	124.5dBm 124.5dBm
144.950MHz	- 124.50Bm - 124.0dBm
145.975MHz	- 124,00Bm
Selectivity	
On channel 1KHz mod, off channel 3KHz mod, both 3KHz deviation	68/68dB
± 25KHz	6/6dB
± 12.5KHz	6/606
Quieting at 123B sinad point	12.6dB
S-meter .	
Level required to give following S-meter readings	44040
S1	-110dBm
S3	-105dBm
S5	-102dBm
S7	-100dBm
\$9	-97.5dBm
Last LCD	-96dBm
Total harmonic distortion at 125mW into 8 ohms, 1KHz mod	
3KHz deviation	1.2%
1KHz deviation	1.0%
Maximum audio output power for 10% THD	
8 ohms	2.2W
4 ohms	3.6W
Capture ratio	3.8dB
Calculated intercept point	
Carriers +50/+100KHz	0.0dBm
Carriers +100/+200KHz	-1.3dBm
Transmitter tests	i i
Power output high/low	44.3W/4.7W
Transmitted frequency accuracy	30Hz high
Repeater shift accuracy	within 10Hz
Toneburst frequency accuracy	within 1Hz
Toneburst deviation	4.7KHz
Speech deviations normal/provoked	5.7/7.1KHz
Harmonics and sprogs	all below -65dB ref full output
Size	(W) 140mm x (H) 40mm x (D) 162mm
Weight	Approx 1.2Kg

30Hz error. The repeater shift accuracy was within 10Hz and the 1750Hz tone was within 1Hz, its deviation being only slightly on the high side. The S-meter also gives an output power indication, red for high power and around three lemons for low power! During the tests the cooling fan came on after about three minutes of operation, and this became rather irritating.

Conclusion

I feel that this is quite a useful rig, although its price is rather high. The RH version is at present priced at £399 including VAT, but there is also the R version which costs £50 less and which gives 25 watts out, so £50 seems rather a lot for an extra 2.5dB, and if you are lucky, an extra lemon at the other end.

I have to be critical about the overwide IF filter but there is nothing else to moan about, and I would not be surprised if this becomes quite a popular rig which can



be warmly recommended in more senses than one! Just the rig to warm up your feet in the winter if your car is not already too hot with an overactive heater!

muTek SLNA144S

Many thanks to SMC for loaning the review sample, and to my colleague Jonathan (G1LMS) for helping me with all the measurements.

Some months ago I strongly recommended two muTek 2m pre-amps as the best on the market, and at the same time I gave a reasonably favourable review to the Microwave Modules product. muTek recently introduced the SLNA144S which now becomes my top recommendation for lower priced pre-amps, as it far outclasses the Microwave Modules one in most areas.

The muTek product is housed in a diecast box which is very well finished and supplied with BNC input and output sockets. It has three solder terminals for ±13 volts dc and a press to talk line, whilst on the side of the box is a switch to select immediate or delayed relay switching back to Rx from Tx.

An RF sensing circuit is included, and up to 100 watts can be passed through the unit on Tx without any harm occurring. It will transfer to Tx at an input level of around 100mW which is sensitive enough for most applications. The input noise figure is around 1dB, thus slightly better than that of the Microwave Modules model, and the gain peaks at around 15dB across the 2m band.

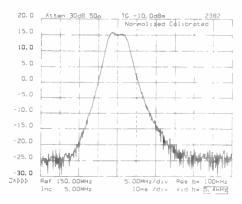
The gain plot shows gain in dBs versus frequency, and this plot clearly shows that the bandwidth is far narrower than that of almost all other pre-amps except for the other muTek models. The gain is in fact 20dB down from maximum at just under 14MHz bandwidth, thus showing excellent rejection of out of band signals as compared with most of its competition.

This performance is remarkable, for the unit costs just under £40, which is only a little more than the Microwave Modules unit. The only parameter that is marginally worse but still excellent is the input RF intercept point of -3dBm. muTek informed me that they are in the course of redesigning this model to improve this, and it should end up by being better by around 3dB.

The new version, which should be on sale in the summer, will also have a

2m Rx

PRE-AMP



Received gain plot of the SLNA144S

variable gain preset. The PTT facility, which is fitted to all units, will be a great asset to those using CW and SSB, and you would probably be able to use this model at the masthead if you applied suitable gasket sealant in between the lid and case and around the sockets etc. You would probably have to remove the switch for this application and jumper the appropriate internal connections.

The hold time is indeed almost instantaneous, or around 1 second. Note the RFIM plot which shows the products developed from two input carriers at -33dBm, the point at which the third



-37.9
-47.9
-57.9
-67.9
-67.9
-97.9
-107.9
-107.9
Ref 145.20500MHz 5.00Hz/d1. Res be 300 Hz
Inc 5.0GHz/d2 200ms d1v Vid be 170Hz

Two tone plot, carriers spaced 10KHz


order products are 60dB lower.

muTek also offers a 50MHz model with very similar specifications (£44.90) and a 70MHz version is available to special order at £39.90, again having a very narrow bandwidth.

Conclusions

I have no hesitation in recommending the muTek SLNA144S 2m pre-amp for all normal uses, and it is excellent value for money. Its most important feature is the narrow bandwidth, but all its facilities will be useful, allowing it to be very flexible.

ONSHITSUGAWARUI MULTIMODE DUAL BAND HANDITALKIE



Every now and then a reviewer is confronted with a rig that is highly innovative and this new one has some incredible facilities which I have never seen on a rig before. It covers both 2m and 70cm, having two dual band whips on the top which interconnect with dezifix B miniature coaxial connectors, well known to Rohde and Schwarz fans.

Although the rig transmits from 144 to 146MHz and 430 to 440MHz, it can receive from 50MHz to 500MHz in 1, 7.5 or 15KHz steps. FM, AM, USB, LSB, and CW are incorporated, and the rig even has the facility for transmitting on the opposite side band to that received, thus assisting higher band occupancy. This allows a listener, by tuning dead centre, to hear two transmissions at once.

One incredible facility, introduced after much thought, is the provision for spread spectrum transmissions on up to ten frequencies at once, thus providing a far greater possibility of getting a reply to a CQ call. The rig searches all the chosen Tx frequencies in the split second before Tx, and cuts out from Tx any frequencies that it sees occupied. After a spread spectrum CQ call, it scans extremely rapidly for the first transmission which comes up after a delay of 25mS. A small press button (CS, meaning continue search) can be depressed if it has landed on the wrong station.

The rig has got two separate mic sockets (12-pin DIN) each of which provide remote operation of most of the internal functions, the matrix of 24 push buttons on the rig being duplicated on the microphone. The twin mic provision is fascinating for it allows two amateurs to use the rig at once, either one on each band, with independent Tx and Rx, or both simultaneously on the same band on different frequencies.

An interesting point is that when the frequencies selected for the two operators are the same, USB is always selected on mic A whilst LSB is on mic B.

There is, of course, a problem if one amateur wants to transmit whilst the other is receiving on the same band, but this is overcome by either operator, as appropriate, pressing his or her QRX button, thus putting out a digitised speech, saying 'QRX please,' once every five seconds. This can be rather irritating to those on the other end, but I suppose they will soon get used to it as this rig will obviously become very popular.

Frequencies, mode, and repeater shift can be entered either on the rig itself or on the microphones, but I did find the up and down steps very inconvenient and the rig has clearly been designed for the US market with its nominal 15KHz steps. In order to achieve 25KHz channelling, you either have to accept a 2.5KHz error (stepping up three 7.5KHz channels is, of course, 2.5KHz out), or pushing the 1KHz steps to get to the next channel.

Slow step

Unfortunately, the step button was rather slow for it takes one second to shift one step and clearly the designer has got his idea for this by noting that many FM tuners in the latest music centres have the same irritating stepping feature. This therefore means that it takes 25 seconds to go up one of our channels, which is tiresome.

The rig has 57 memories, and each memory can, under ideal conditions, hold frequency, mode, repeater shift and toneburst on/off. Unfortunately, the manufacturers have had a problem with their software since memory 1, the priority channel, has to have repeater shift inserted for this to be provided on all the other odd memories, whilst the even ones do not take repeater shift at all. Programming the memories can be tedious as it is necessary to press ten buttons to store a frequency. This is all the more irritating as the memory can only hold frequencies for about 2.5 hours after which it needs reprogramming.

One memory, called zero zero, when accessed provides Tx on all repeater channels at once, but again the logic seems faulty for the toneburst comes on for three seconds in this function and cannot be stopped. I suppose this facility could be called a panic one but, of course, the power has to be split over many channels thus reducing the chances of getting into any one repeater.

The synthesiser employs a multi-stage microwave type vibrator in a three dimensional palladium ULSI to create the spread spectrum, and this modulates gate three of the tri-gate GaAsFET PA. The exact operation of the synthesiser device is secret, and the entire section of circuit is encapsulated and designed to destroy itself if any attempt is made to open it up.

One useful function is the power boost button which increases the output power from 3W to 30W for up to 10 seconds to assist one to be heard in an emergency. This, of course, drains a lot of power out of the batteries which are of a novel new design employing rare earth elements, including ytterbium and europium, the latter being in its bromide form which is highly magnetic. Again, this is a secret and I am unable to find out any details. However, this highly magnetic battery will actually give four hours transmitting time at one charge.

Burst charges

Unfortunately, the nominal charging time is 72 hours, although a burst charger costing 60 kilo yen is available as an extra (BUST 14A), which will charge the rig in 10 hours. The battery is built-in and can only be changed by the importers, but there is an accessory power socket requiring 32V dc. An external battery pack can be supplied for emergency use, but to keep the price down, it uses conventional lead acid batteries, although it is rather large: 1mFlg (millifurlong) cubed.

The two receivers are each supplied with sub-miniature 5-band graphic equalisers, but these require the tip of a ball-point pen for one to set the required Rx response.

Two built-in speakers are mounted on the left and right side cheeks respectively, each system employing a 5K micron tweeter and 20K micron woofer, using mercury doped molybdenum corrugated cones. I was most surprised to see that the audio output stage actually includes an electronic crossover with separate outputs for each tweeter and woofer to improve efficiency.

One novel feature is the provision of RF feedback from the antenna output socket back to the mic input stage. This is intended to improve the linearity of the audio, but unfortunately, if you get closer than 3mFlg from the dual band whip the feedback seems to change phase and become effective positive feedback. This severely affects the sound quality, so that you have to shout louder to be understood. Therefore it is advisable to

hold the rig well away from the body when you use the power burst mode which increases power to 30W for 10 seconds.

The built-in speech synthesiser as well as giving the QRX signal, can automatically give both the frequency readout and signal strength indication at the beginning of each transmitted over, which can be a great help to the station at the other end. Unfortunately, this is buried when toneburst is selected but, if you remember, you can always press the speech repeat button at the end of the toneburst. At the end of each over there is a pause of two seconds whilst the speech synthesiser gives out your callsign automatically, but unfortunately this facility cannot be turned off.

Minature fan

One or two further technical details may be of interest – the PA has a miniature fan behind it which gives a loud rushing noise when the power burst facility is used. This does assist the PA to keep cool but you have to be careful to avoid blocking up the air intake holes which are just behind the PTT button on the rig.

I am not sure whether the triplex facility was an accident or not, but two of us found that it was possible to transmit separately on one band whilst receiving on the other. This could be very useful for Raynet purposes and there appeared to be almost no blocking problem provided that one kept off harmonics from 2m to 70cm.

The unusual PA stage can also be used to drive a loudhailer accessory and up to two of these can be utilised at once, deriving their outputs from each separate microphone input circuit. This facility cannot be used at the same time as transmitting though, which could be a problem when using the rig at church fetes.

Laboratory tests

We were surprised to see that the input sensitivity was phenomenally good, the rig needing only $+1.5 \, \mathrm{dBf}$ (femto watts) at the input to achieve 1.2 Bel sinad on FM, whilst SSB was just a few Bels more sensitive. The RFIM performance was quite incredible, input signals as strong as $0.1 \mu \mathrm{HP}$ being required to cause intermodulation. The RF intercept point measured at around $10 \mu \mathrm{HP}$.

I have been asked by the Editor to use the latest British standard units, but I find this very confusing. You should be able to translate back to the old ones as 1μ HP (micro horsepower) is just under 7500ergs. Please note that 1 Bel is of course 10 decibels, the latter now being discouraged for future use.

Selectivity on SSB was excellent, the shape factor being 0.9, although its bandwidth of 0.001MHz is on the narrow side for European speech, the passband being centred at around 1.5KHz off the carrier frequency. FM selectivity was poor, but AM, using the SSB filter was most effective. The S-meter, unconven-

tionally, is calibrated in pico HP units. Fullscale deflection is 10mHP, which is just about right for reading your own transmitted power, the scaling being exponential so that the first indication represents a just receivable signal.

Synthesiser

Audio distortion was difficult to measure because of breakthrough from the synthesiser, which added a hash to the audio, but gave a distortion reading of 10% at all levels. However, putting in a cone filter to notch out, each notch being ±500Hz at 3dB points, gave a distortion reading of 0.01% explaining the potentially good quality in the absence of signal. Maximum audio output was 100 million ergs per second or 1/75HP. This is stepped up by 1 Bel for a maximum of five seconds when the rig is used as a megaphone driver.

The transmitter gave the same RF output power on both bands as was available from the receiver audio stage, since the final device was the same. I confirm that in the spread spectrum mode 10 carriers were indeed transmitted but levels were a little unstable, particularly when both microphones were used simultaneously. On SSB, again when two separate transmissions were being sent, mic 1 transmission seemed to have priority, mic 2 output only seeming to achieve peak power when no modulation was present on mic 1, the actual powers going up and down like a yo-yo.

It is thus rather awkward if one amateur is talking much more loudly than the other, and this would make the rig difficult to use under DX conditions. In the AM mode it is possible for the two mics to transmit the two AM sidebands simultaneously, thus allowing one station to hear both transmissions at the same time on an AM receiver.

Subjective trials

Myles Capstick G4RCE and I had immense fun trying out this rig, but my


overs always seemed to be longer than his so he had to mumble away to keep his contacts interested while I continued rabbitting. When we jointly went to receive, most of his contacts seemed to return it back to him sooner than mine, so he was continually having to use the auto QRX facility which resulted in him losing many QSOs because of inexperienced operators at the other end losing patience whilst they were waiting for us to commence transmitting at the same time.

This was really rather embarrassing, so in the end Myles agreed to go up to 70cm whilst I was on 2m. He found it was quite useful to access several repeaters at once, but it was very awkward when at one time stations came back on three repeaters, and the rig did not seem to know which one to go back to. Thus Myles seemed to be working three stations at once whilst I was on 2m. We tried sideband, and got into awful trouble with the RF feedback problem, so I had to agree to shout into the rig around 1mFlg away whilst he was talking into his microphone at about 5µFlg.

Quite a few stations erroneously informed us that we were spreading very badly on SSB, and it was only after we explained the spread spectrum mode that they realised we were in fact transmitting signals every 1KHz up the band over a bandwidth of 100KHz. This proved particularly useful in contest operation for we had so many contacts that hardly anybody else could manage anyl

Easy to carry

I found the weight (5000 carats) a little on the high side (but this did help the horsepower), however the rig is easy to carry around as two carrying straps and castors are provided. It is a fascinating concept to have two bands on the same transportable rig and I am pleased to see a fairly lightweight whip antenna acting as a double collinear array which provides far more gain than usual, although



the height (3m) will mean that the rig is awkward to use inside buildings.

Transmitted quality could be very good, but several stations commented that at times readability was extremely poor, the howling tone being almost as loud as the voice, revealing the RF feedback problem on SSB. However, FM quality was said to be up to BBC standard, ie flat from 500Hz to 2KHz. The slow charging rate from the battery charger supplied was a constant irritation but the external accessory battery pack did work well although it was extremely heavy, again two carrying handles and castors being provided.

We found that the fluorescent tip at the top of the whip was very useful when we were lost in the country, for it glowed a brilliant purple/blue, especially in the power boost mode when we were in the dark. When out on the moors, this allowed other amateurs and sheep to find us more readily, enabling them to assist us in finding the way out when we were lost.

The five band graphic gave a great deal of response variation, but it did seem an unnecessary gimmick, for surely three bands would have been sufficient! It was, however, more useful when receiving BBC radio 3 on 91.3MHz, although quality suffered slightly because of the 20KHz bandwidth of the IF filter.

It would have been useful if the

designer had put in feedback from the discriminator to the local oscillator to reduce wideband FM to a narrower bandwidth which would work through the filter, and they hope to introduce this facility in their next model, which is rumoured to include 23cm as well as 27MHz CB.

The importers, Thanlow, south of Eastleigh, near Birmingham, informed me that Onshitsugawarui's factory is in a new coral reef complex around 1000 furlongs east of Tokyo, and a ferry service operates once a week to this strange community.

Interesting uses

The rig was originally designed for use by the Japanese military for satellite communications, and the amateur radio version is, of course, a spin-off from this. It clearly has some interesting military uses, and I understand that frequency hopping versions are available instead of the spread spectrum mode. This could be particularly useful for those who do not want any QSOs at all, other than with other amateurs who also do not want the DTI to monitor their transmissions.

Special chips can be purchased in pairs with synchronised hopping characteristics, and the internal programming details are only held, on behalf of the manufacturers, by a Swiss bank to improve security. The price of 0.5M yen

clearly makes this a rather extravagant rig, and the UK price is increasing at the present time by around 1% per day because of currency problems.

The equipment is sold with a 1000 day guarantee which can be extended by an extra payment of 100,000 yen for an additional 5000 days. Unfortunately, neither the synthesiser nor the internal battery pack is guaranteed for more than 100 days, and at the moment spares are not available but have been promised by January 1986, just in time to allow QSOs via Halley's Comet.


Even so, I strongly recommend this rig for those who want a lot of fun, and it is hoped that it will not be subject to a DTI ban. Unfortunately, sales of the rig have already been banned by the FCC in the 'States, and in most central African countries, but so far only France has banned it in Europe.

Space precludes me from giving extensive details of one useful optional extra, an automatic speech translator from English into Japanese, for use with the satellite mode. An automatic translator from Japanese to English is at the moment under development, it is hoped it will be available in 1986. Each translator costs an additional 0.2M yen and are on 1000 days delivery, which, unfortunately, is just after the guarantee runs out.

The rig became available in this country on the first day of April.







:Complete range stocked:
:Full demonstration facilities:
:Mail/Phone orders on all items:
:Barclaycard, Access, Instant Credit:
Appliance guipment: Adopts AKD, AOR, Renchor, BNOS, Di

TRIO

Ancillary equipment: Adonis, AKD, AOR, Benchor, BNOS, Datong, Diawa, Drae, Hansen, Hinound, JIL, Kempro, Microwave Modules, Mutek, SEM, Snare, TAU Tolcyo Hypower, Tono, Toyo, Welz, Wood & Douglas Aerials by: G Whip, Hygain, Jaybean, Mini Products, Rexco, TET, Tonna

New complete range Wood & Douglas Kits

TAU Tuner SPC 3000



Cables, plugs, sockets, insulators, etc.
Opening hours: Tues-Sat 9.-5.30 (lunch 1-2)Closed Mondays

Tel: Axminster (0297) 34918

ELECTRONICS C•A•D'ANALYSER'

PERFORMANCE ANALYSIS OF LINEAR CIRCUITS using the BBC MODEL B AND SPECTRUM 48K micros.

Simulates Resistors, Capacitors, Inductors, Transformers, Bipolar and Field effect Transistors and Operational Amplifiers in any circuit configuration. Performs FREQUENCY RESPONSE ANALYSIS on Circuits with up to 30 Nodes and 100 Components for Phase and Gain, Loss, Input Impedance and Output Impedance.

Ideal for the analysis of ACTIVE and PASSIVE FILTERS, AUDIO, WIDEBAND and RF AMPLIFIERS, LINEAR INTEGRATED CIRCUITS etc., etc.

'ANALYSER' can greatly reduce or even eliminate the need to breadboard new designs.

USED BY INDUSTRIAL AND UNIVERSITY R & D DEPARTMENTS WORLD WIDE

Very easy to use. Prices from £20. Access or American Express welcome For further details write or phone:

NUMBER ONE SYSTEMS
Department AR, 9A Crown Street, St Ives
Huntingdon, Cambs UK, PE17 4EB
Tel: 0480 61778 Telex: 32339

There are other companies who will sell you a preamplifier for the amateur vhf bands, but, most of the products (even when they use modern devices) derive from the same tired old concepts which haven't really altered in twenty years!

At muTek we've developed one of the world's most advanced ranges of preamplifiers. This isn't advertising b.....t!! Instead of simply taking the easy way out, and ripping-off traditional amateur designs, we chose to apply our considerable 'high-tech' rf design abilities (which we sell separately through our associated consultancy company) to the design of preamplifiers. This has resulted in amplifiers such as the GFBA 144e ('the bees' knees' according to G3OSS in Amateur Radio, October 1984) with its unique use of non-dissipative negative feedback around a real GaAsfet, and the SBLA 144e, which employs a unique balanced mosfet circuit.



Because we haven't chosen to slavishly copy what's gone before, our designs take into account some of the deficiencies of typical vhf receivers. We've always, for instance, felt that the broadband characteristics of many competing 'designs' could result in a myriad of out of band strong signal problems. Our solution has been to put proper filtering in our designs: this has created problems for reviewers at times. In G3YGF's review (Radcom Nov 1981) of an earlier version of the SLNA 144s featured in this magazine, he found it necessary to choose a separate set of ordinates for our preamplifier when its frequency response was plotted against the competition!!

The excellence of our preamplifier range has also been noted by professional users. We're regularly asked to supply variants of the range for applications such as radio astronomy, satellite tracking, and other scientific applications.

Of course it's all very well to be able to design these devices, but what about making them in quantity? We can do it. When we quote a figure for an aspect of performance, we know what it means (unlike some people who quote noise factors in dB... can you have confidence in manufacturers who don't even use the correct units in their perforance claims?). We quote typical performance figures for our products, and these are what you get. We don't quote semiconductor device manufacturer's noise figures, neither do we make a guess at the intermodulation performance of our designs from compression point measurements. Other people do! ALL muTek preamplifiers are individually tested for noise figure using modern equipment. The more expensive ones are also tested for intermodulation performance. If they don't meet spec, they don't leave the door. It's as simple as that. It costs more, perhaps. It even leads to the occasional delivery delay. But we'd not be happy, you'd not be happy, and in the long term we'd not be able to continue...

Chris Bartram G4DGU

muTek limited

the rf technology company





Bradworthy, Holsworthy, Devon EX22 7TU (0409 24) 543

MPTU-1 RTTY/AMTOR Terminal Unit

From UK's leading radio software and hardware house comes the much praised MPTU-1 tone encoder/

decoder, now available in kit form for enjoyable home assembly. This phase lock loop circuit is 100% reliable and extremely sensitive.

MPTU-1 unboxed (MK50U) £34.50

With on-board PCB components, this includes integral power supply

MPTU-1 boxed (MK50B) £49.95

With case, pre-drilled front and back panels, switches, sockets, etc.

MPTU-1 ready assembled £69.70 including postage

All prices include VAT and are correct at the time of going to press

Trade enquiries welcome

Scarab Systems produce many other top-quality programs and equipment for the radio amateur. Use the coupon now for details.



39 Stafford Street, Gillingham, Kent ME7 5EN. Tel: (0634) 570441

POLICAL STRIPMS

١	'le	а	se	se	nd	me

- MPTU-1 unboxed (MK50U) £34 50 + 75ο postage
- MPTU-1 ready assembled £69 70 including postage
- MPTU-1 boxed (MK50B) £49 95+ £1 00 postage
- Free details of other equipment and programs

Lenclose a cheque postal order for Liwish to use my Accessi Visa Card No Name

LIT			Π		- 1
1.1		- 1			4.

Address

Telephone No

Signature

Lunderstand that if Lam not fully satisfied Lcan return the equipment within 21 days for full reimbursement 14 days delivery AR







Remember where you saw it firstthe compact IC-735 HF Transceiver.

Here are just a few details to whet your appetite. The IC-735 is shown here with the SM8 desk microphone and PS-55 power supply.

- 100 Watts
- FM Standard
- General coverage Rx
- Small, neat, compact radio New clear LCD Display
 - Memories, memory scan
 - ICOM reliability
 - See next month's ad for full specification.





A new exciting set is the ICOM IC 3200E FM Dual band transceiver (144-430-440 MHz) This is the smallest transceiver available

The IC 3200F employs a function key for low priority operations to simplify the front panel LCD display is easy to read in bright places, showing frequency. VFO A B memory channel duples mode and S RI meter information.

Other reatures include a 10 channel memory, able to store operating frequencies. Simplex or Duplex: A memory lock out function allows the memory, scan to skip programmed channels when not required. The IC 3200E has a built in duplexer and can operate on one antenna for both VHT and UHT. Options include IC PS45 DC power supply HS 15 mobile mic, SM6 and SM8 desk mics. SP 10 external speaker and UT 23 speech synthesizer. A great future is predicted for the IC 3200F.



IC-505,50MHz A New Dimension for the U.K.

At last, permits are now available in the U.K. for the 50MHz (FM) band. If you wish to use this less crowded amateur frequency the IC-505 SSB CW portable transceiver has already gained an excellent reputation world-wide

The IC-505 features microprocessor frequency control. dual VFO's and 6-channel memories with memory scan. LCD ensures clear visibility even in sunlight. The 505 accepts a standard dry-cell pack. rechargeable nicad battery pack (BP10) or 13 8V external power supply.

Standard accessory circuits such as split switch, noise blanker, squelch and CW break-in are incorporated in the 505.

Other accessories available include the EX-248 FM unit. BC-15 charger unit and the LC-10 carrying case.

All these features make the IC-505 a great transceiver that will enable you to operate on the 50MHz band, after all the rest of the world does!



You can get what you want just by picking up the telephone. Our mail-order dept offers you free, same-day despatch whenever possible, instant credit, interest-free H.P., telephone. Barclaycard and Access facility and a 24 hour answering service.

Please note that we now have a new retail branch at 95, Mortimer Street, Herne Bay, Kent Tel 369464 Give it a visit, BCNU

Authorised Icom dealers in the UK

Alexian Electronics Ltd. Edinburgh. 031-554-2591
Alyntronics, Newcastle. 0632-761002
Amateur Radio Exchange. London (Ealing). 01-992-5765
Amcomm. London (S. Harrow). 01-422-9585
Arrow Electronics Ltd., Chelmsford Essex. 0245-381673-26
Beamitle. Cardiff. 0222-486884
Booth Holding (Bath) Ltd., Bristol. 02217-2402
Bredhurst Electronics Ltd. W. Sussex. 0444-400786
Dressler (UK) Ltd., London (S. Harrow). 01-558-0854
D.W. Electronics. Widnes Cheshire. 051-420-2559
Hobbytronics, Knutsford Cheshire. 0565-4040. Until 10pm. daily.
Photo Acoustics Ltd., Buckinghamshire. 0908-610625
Radio Shack Ltd., London NW6, 01-624-7174
Scotcomms, Edinburgh. 031-657-2430
Tyrone Amateur Electronics, Co. Tyrone, N. Ireland. 0062-2043
Reg Ward & Co. Ltd., S. W. England. 0297-34918
Waters & Stanton Electronics, Hockley Essex. 0702-206835

Listed here are authorised dealers who can demonstrate ICOM equipment all year round. This list covers most areas of the U.K., but if you have difficulty finding a dealer near you, contact Thanet Electronics and we will be able to help you.

Cue Dee Antennas Special Offer!

CUE DEE antennas are designed to last for accordes – the best possible aluminium alloy for this purpose is used (SIS 4212-06)

possible aluminium alloy for this purpose is used (SIS 4212 06). The booms are made of 28mm tubing with 15mm wall with colour marks clearly indicating where to fit the elements. By using tubular boom, and a synthetic guy wire on the long yagis, the windload is reduced by a factor 0.66 compared to using square shaped material for boom and guying.

The driver element is made of 12mm tubing and features a


The driver element is made of 12mm tubing and features a PTFE (Teflon) insulated gamma match which is pre-tuned at the factory and made for 50 ohm feeder with a PL 259 type connector. No further adjustments or power consuming balun-needed. This matching system ensures a clean radiation pattern and transfers the power without losses.

The parasitic elements are made of 6mm solid rod and mounted to the boom with the aid of a CUE DEE element washer, boom to element part and a screw. This, together with our intelligible assembly manual, makes an extremely easy and solid assembly which assures the long life of a CUE DEE antenna.

2 metre Yagis.

4144A – 4 element, 8dBd gain £19.00. 10144 – 10 element, 11.4dBd gain £37.00. 15144 – 15 element, 14dBd gain £49.00. Order now while stocks last.

Soon to be announced . . R7000 VHF/UHF Receiver.



News and comment from Glen Ross G8MWR

Four metres

We do not often get any information about the activity on four metres and this tends to give the impression that there isn't any. A letter from G4VOZ helps to put the record straight with some very interesting points being raised. The first point is that Tuesday evenings are now the accepted activity period with most activity being between 1830 and 2130.

John points out that there is a lot of excommercial equipment around, from Pye and similar makers) that can be bought for a few pounds at junk sales and bring and buy stalls at the rallies, and that because they are virtually on the amateur band the amount of re-tweaking required is very little.

Propagation on this band supports all the usual modes and because of the low VHF frequency things like sporadic-E are much more common than on two metres for instance. John comments on the frequency with which eastern European broadcasting stations are heard via this mode at times in the year when one would not expect this type of propogation on the higher bands. There is also some interest in QRP operating which should gladden the heart of the reverend gentleman, with perhaps the best results being obtained by G4CMZ who has managed to raise 40 counties whilst only running 600 milliwatts.

Aerials for the band tend to be a bit on the large side if you go in for a beam, but John comments on the number of people who are using no more than a rotary dipole with the added advantage (?) that this lets you work in two directions at once (well at least you don't miss stations off the back of the beam!).

Ideal mode

Apparently most people ignore the band plan as far as CW operating is concerned and the usual thing is to use 70.2MHz for-all modes. There is a fair amount of activity on FM especially in the Nottingham and Derby areas and it would seem that this would be the ideal mode to make a start on. Given the previous remarks on the availability of surplus it would seem, with the exception of

10GHz, that this must be about the cheapest band to get started on.

Some of the stations who are known to be active include G4SEU at Nuneaton; G4WND, Tamworth; G4ISM, Towcester; G4OIG, Northampton; G8VN, Derby; G4OHJ, Redditch; G4UKM, High Wycombe and GW4BHK, Gwent. That gives you a few to make a start with but obviously there must be many more or G4CMZ could not have run up a forty county score. It seems that this is a band that deserves a lot more use than it is currently getting. How about a late new year resolution to give it a try?

In orbit

The latest edition of the UoSat Bulletin gives some interesting information on the new RS-9 and RS-10 units, both of which are currently undergoing extensive testing at Kaluga before being launched. RS-10 will have an uplink between 145.96 and 146MHz with the downlink between 29.46 and 29.50MHz. Two beacons will be carried, that on 29.457 running 250 milliwatts and the other on 29.503 which will prduce one watt. Another transponder using Mode K will use 21.26 to 21.30 as uplink and 29.46-29.50MHz for the downlink. To further delight or confuse you, there may also be a third transponder on board which will use the Mode K 21MHz uplink but with a downlink between 145.960 to 146MHz. This one will also have a beacon on 145.957MHz.

Confusion reigns

This whole thing of up and downlink frequencies is really getting out of hand, with some units having up links where others have downlinks, some reversing the procedure and others seeming to have the possibility of talking to themselves. You could try working someone who you are hearing on the 'downlink' from a satellite only to find that he is actually on the 'uplink' to another unit. There is also the possibility of getting into one unit and coming down from another one at some totally unsuspected frequency.

Here someone in his turn calls you and

is amazed because he does not get a reply, the reason being that because of the variety of frequencies involved he may not be able to get back to you through the satellite you are using, rather than the one he thinks you are using! This may read like a load of rubbish but this simply indicates the possible confusion that can occur. Someone, somewhere should not only have specified amateur satellite subbands but should also have come up with up and downlink bands. A subject like this is too big to be handled on a parochial basis and unless something is done soon, chaos will reign supreme.

Come here, there's more

Just when you thought we were out in the clear information comes of what the new Phase 3 satellite may carry. Have you got your database ready? It's the only way you are going to keep up with this stuff.

The news is that this unit may carry no less than four transponders, the first one being a Mode B unit similar to the existing one (up on 70, down on 2) but with the downlink offset from the current Oscar-10 so as to 'avoid confusion'! The second unit may combine uplinks on 2 metres and 24cms and have a bandwidth of around 800Hz, and to distinguish it from the rest this would be known as Mode JL. The third proposal comes from a West German group and is for a Mode L transponder dedicated to Packet Radio using 2400bps on the uplink with the downlink using 400bps both on FSK. We now come to the fourth unit and this one sounds quite simple by comparison with the others. It is for a 70cm up - 13cms (not 23cms) down unit with the ability to handle a single FM channel. The proposed bandwidth being around 20KHz.

Some changes have been made to the attitude of Oscar-10 and the results on the downlink have been significantly improved, signals seeming to be anything up to 10 or 12dB better than in the past. There has also been some changes in the orbit and the perigee now occurs in the northern hemisphere.

Due to this the maximum elevation has decreased making it a rather easier proposition for the person who cannot elevate the beam. Even so, the maximum elevation can still be around 40 degrees and if you want to make some serious use of the unit, and now that the signal strength has improved this is worth considering, then some form of elevation control should be installed.

Newsletters

At the recent VHF convention and around the clubs there has been a lot of talk about the RSGB VHF Newsletter. The main bone of contention seems to be not whether it is a worthwhile venture, Dave Butler is certainly doing a good job, but as to whether members should have to pay for something that ought to be available to them in Radcom. The official answer is that the two do not conflict, that the newsletter also contains circuit diagrams and the news in the letter arrives too late for inclusion in Radcom.

ON THE BEAM

Now these ideas need a little consideration. Firstly, surely it is not the function of a newsletter to contain technical information which should be included in *Radcom* for the benefit of all members, possibly in the 'Technical Topics' column. Secondly, the RSGB has a Sunday morning news service which could, and should, be used to carry information of expeditions and so forth that are taking place in the following week or two.

This news would be even more up to date than the newsletter and available to all. It would seem reasonable to assume that most special activities are planned many weeks in advance, and if that is the case then there is no reason why they should not be included in the usual news features in Radcom.

No one doubts the usefulness of the . newsletter, but the information would be of use to more people if it were in the right place. It is only fair to say that these remarks apply, by and large, to all the other newsletters that are produced under various guises.

Sporadics

By the time you read this the sporadic-E season should be well under way. The time is ripe to give a little guidance to newcomers to the mode. Please remember that this mode is 'sporadic', and because of this distant stations may only be available for a very short space of time. You will bring the wrath of the multitude down on your head if you insist on spelling out your name, the QTH and your 'working conditions'. The trick is to get in fast, pass the minimum amount of infomation clearly, so as to avoid repeats, and leave the frequency as rapidly as possible so that the maximum number of operators have the opportunity to get that new country into the logbook.

Contrary to widely held belief, sporadic-E operating does not depend on having vast amounts of power available. Patience and being in the right place at the right time are far more important, and if you get there before the pile up you're in

B Morse

What happened to it? The RSGB have issued around 6000 permits and there are less than 30,000 class B licensees of whom about half are active. This means that of the active ones, possibly one in three has a permit. Last month I said that if we did not indulge in some self-policing the result would be chaos. Perhaps it is different where you live but from the reports received so far the amount of activity does not seem to be very great.

What there is seems to be taking place on the FM simplex channels rather than

in the all-mode section, which is rather a pity.

We know that if you only have an FM rig then the keyed audio oscillator is probably your only answer, but with the vast quantities of multi-modes on the band then true CW in the all-mode section would make a lot more sense. There are even people using FM carriers in the CW end of the band and that really is not on.

Espana QRV

Whilst you are looking for that sporadic-E keep an ear open for some activity from Spain. Several stations have written to say that the following are likely to be active: EB4IM (ZA), EA7CHH and ED7GEL (YY), EA7APD and EA7BVD (XY), EA4CVS (XZ) plus EB5EHX and EA5EMM from ZZ square.

From Malta comes news that the 'Falcon' contest takes place again this year. Usually the winner gets a free holiday in Malta, so this one could be well worth winning.

Close down


That's it for this month. Thank you for your letters and comments; these are always welcome and should be sent to me at: 81 Ringwood Highway, Coventry CV2 2GT. As a new toy you can also send your information via Prestel on 203616941.

THE THREE PART

AMATEURS HANDBOOK

is available as a complete set for only £2.50 (including post and packing).

The Handbook is an informative guide to the world of the amateur radio enthusiast. It contains a multitude of useful facts and figures designed to benefit both the novice and the licensed amateur.



To: Radio & Electronics World Sovereign House Brentwood Essex CM14 4SE	PLEASE SUPPLY: 1 set of R&EW AMATEURS HANDBOOK
NAMEADDRESS	PAYMENT E2 — 50 Cheques should be made payable to Radio & Electronics World: Overseas payment by International Money Order, or credit card.
Postcode	Signature

-SHORT WAVE ----**— LISTENER**

TREVOR MORGAN GW40XB

February was a bit of a hectic month here. Mostly domestic and jobwise, but the mailbag was also quite heavy so my typing finger worked overtime!

First, from D Pye in the London area came a plea for help on aerials. He is one of the listeners with the problem of living in a maisonette or flat with no space for aerial farming.

Many ideas are tried by listeners, amongst which is the use of fine wire obtained from old transformers or magnets. This can be fed around the picture rail, or even hidden behind wallboards and if fed through an antenna tuning unit (ATU) can be loaded to operate very successfully on all bands with some quite surprising results.

Another method is to use one of the telescopic aerials available at rallies or the local radio shop. A small bracket is made so the aerial can be mounted on the balcony or a Quite long windowsill. telescopic aerials can be found, especially if ex-government ones can be tracked down. Some were available from army tanks and were over twenty feet long when extended!

Cheap beam

Want a cheap beam? The use of telescopic aerials placed a few feet apart will give you a very effective and cheap method of directing your aerial and is worth a try if space is a problem.

The other problem is of

earthing the receiver. Unfortunately, some of the newer buildings have PVC water piping which is not conducive to good earthing. If you are up

on the fifth floor, a run of wire down the outside wall would act more like an aerial than an earth and would probably pick up plenty of static and

other QRM.

Years ago, a company made an indoor aerial called the 'Joystick' and some fantastic claims were made for this aerial. How true they were one can only surmise but this firm also made an 'artificial

earth' system which consisted of a long length of multistrand wire and a tapped coil in a box with a switch to select the best tapping. The wire was laid out on the floor of the room under the carpet and the output from the coil fed to the earth connection of the receiver. You then tuned for least noise using the tapping selector. Crude, but it worked. I've still got one lying around the snack somewhere.

Fishing rod

Those of you living in multistory blocks can use the 'fishing rod vertical' which was an aerial that gave DX to many a Londoner some years ago. A flexible wire was wound onto a fishing reel (the old cheap centre pin type) with a few feet left hanging out at the core. The reel was attached to a fishing rod which was then put out of the window. Using an old plumb bob as a weight, the wire was lowered down to just out of reach of the local wags and the other end coupled up to the receiver. The blokes living in the skyscraper blocks had over a hundred feet of vertical suspended 12 feet from the outside wall of the

With short wave listening improvisation is the name of the game and you can try anything that will bring in a signal, but you do need a reasonable antenna tuner.

A letter from lan Thomson in East Sussex, a listener for over 30 years, reminded me of the old game of tuning up the old iron bedsprings for an aerial. In these days of interior sprung matresses, some of the fun of radio is lost . . . but I must admit I sleep better!

lan's fun came from tracking local shipping by listening to their transmissions and plotting their positions on a map...no doubt laid out on the aforementioned bedsprings! Nowadays lan has slightly better equipment than his old crystal set with an FRG7700 and its complementary accessories and an SR9 and AMR217B backing him up

on 2 metres and marine bands. A home-brew dipole replaced the bedsprings ... just as well as he now has a rotator which could present humorous comment other-

A class B licensee with his listening helping towards the class A, Graham Rigg up in Tyne & Wear (what's the betting he goes for G0RIG?) also uses the 7700 in its continental guise feeding an endfed wire or inverted L to choice against an earth system of 500 yards of buried wire (what, no ground rods?). Joking aside, Graham has a lot of fun chasing the DX on broadcast as well as the amateur bands.

Basil Woodcock writes from Leeds with comments on my remarks about the 'second class citizen' syndrome. Yes, Basil, there seem to be a lot of collectors of stamps, IRCs, etc and I have very often waited in vain for a QSL card after a 'please QSL direct' request and even follow up letters brought no response. This non-return of QSLs is not confined to listeners however and even licensed operators have difficulties on this score. Funny thing is that the return rate on CW is almost 100%.

J J Sales from Lancaster is using his listening to good effect and recently passed the RAE and the Morse test. Congratulations. J J uses the SRX30 and an endfed wire in a quad loop configuration. With only an 18ft square garden, this was the best way to get the wire in and it has proved its worth.

A letter on ISWL headed stationary comes from Mike Harvey in Devon. In answer to your question, yes, Mike, I will be covering some construction in a small way as effects the short wave listener. In fact next month we will have an antenna tuning unit for you to have a go at. Mike is using the Trio R1000 and an active antenna and is enjoying getting into the thick of things.

Which nicely brings us to the Amateur Radio Prefix Awards.

Once again we have to

congratulate Don Robertson from Caithness for a super entry for the Silver award for 500 prefixes worked. Well done Don! Some nice catches in the list including T12, VE7, VQ9, 4J5 and 8Q7.

lan Thompson from Rye submits his Bronze claim with over 70% on 80 metres! The list includes some choice bits like XO1, 4K1, 3C1, HH7,S79. TN8 and TL8.

Graham Rigg keeps his listening active with his Bronze claim offering A71, 8R1, 3X4, D44 and A22 for nice catches. JAs and South Americans abound in his lists.

SE Liddicoat in St Austell submits his Bronze list including nice ones from CX7. S79, 3C1, 5H3 and 9Y4.

Tez Watson of RAF Bruggen spends some of his off duty hours working the receiver to come up with his offering for the Bronze award. Tez offers CU1, J28, HN4, A92 and a good mixed grill to get the 250 prefixes. He is now G1FRG and DA4FH but due to lack of equipment is temporarily off so is keeping his BRS53635/DL in the frame.

Mike Harvey of Kingsbridge, Devon, comes up with a nice selection including DU1, YD5, 5T5, 5N8, and a mixed bag for his Bronze. A couple of queries are raised with O6 (Peru?) and PAD3 (Dutch special?) but it still leaves Mike with plenty to

JJ Sales submits his Bronze claim with some nice catches in VP2, CN2, 5B4, 4N4, HH7. JJ is putting his newly found CW expertise to good use for a mixed list.

I'm still getting a few queries about the alternative based stations and repeat that DL4ANB/EA4 counts as EA4. However, what you'd make of FG/W0RLX/FS is anyone's guess!

The bands have been as bad as anyone would expect at a time of low sunspot activity and in the latter part of winter. A bit of lifesaving on the part of the Soviet stations offering some special event callsigns

to work made up a few for the lists.

Eighty metres came up trumps for many listeners while fifteen and ten were in the doldrums, although when fifteen did rise there were some good catches to be had. Forty was as noisy as ever and the intrusion of broadcast stations into this very narrow band was the usual problem.

It's only a matter of how deep the trough is going to go before we reach the absolute rock bottom in sunspot activity. However, the seasonal changes should help a bit and twenty is already coming to life earlier in the mornings and staying around a bit longer.

Broadcast listening

It has been suggested by quite a few readers that we devote a small section of the column to broadcast listening as this is part and parcel of the short wave listeners' hobby. Well, if we have enough response, we'll open up a 'Broadcast Corner' within the column . . . if the Editor is the nice man we all think he is!

By the time you read this, the first list of the 'Information Exchange' will be out and issued to those readers who have sent in details. For new readers of Amateur Radio, the idea is to create a pool of listeners who are willing to help others with the same type of equipment by the exchange of ideas and information. The list is growing and the more on the list the better. The addresses of the participants are not included for security reasons and all mail is sent to me for distribution.

If you want to join the group, please send your details and a list of your receiver, antennae, accessories, etc, to me and you will be issued a number. Letters will be sent to me as, for instance, John 0456. This way I won't have to open the letters, just re-direct them to John at his address. Send your details to me at 1 Jersey Street, Hafod, Swansea SA1 2HF.

An interesting question was asked by Mike Harvey: 'what is a preselector?' Well, Mike, some receivers have a pre-

selector built in (SRX30, SSR1, ICF6700W for instance) but there are some that do not have this facility. At one time, the manufacturers made a preselector as an accessory and the Codar PR40 is still sought after by listeners.

Some receivers, especially older ones, are prone to second channel interference on the higher frequencies. If the receiver has an intermediate frequency of, say, 470KHz, the oscillator is working at a frequency 470KHz higher than that of the wanted transmission, and signals at an equal spacing higher up, ie 940KHz, can beat with the receiver oscillator to produce a signal which enters the 470KHz amplifier and interferes with the wanted signal.

Although there is usually sufficient selectivity on the lower bands (eighty and forty) to avoid the problem on the higher bands the receiver is unable to cope with the problem, resulting in whistles and interference.

This interference can be dealt with by raising the intermediate frequency or by increasing the second channel rejection ahead of the mixer stage. Changing the intermediate frequency would be difficult to say the least but the preselector results in a substantial increase in second channel rejection.

Some of the best results are obtained with receivers having no tuned RF stage and using a 455KHz intermediate frequency. These receivers suffer often from second channel interference from broadcast stations on the nineteen metre band intruding on the twenty metre amateur band.

Another month

So, there we are for another month. I daresay some of you are heading for your annual adventures abroad. If so, and you want to take your portable with you, please check with the necessary authorities in case there are regulations to be observed. If you do have problems the publishers may have a bit of a job delivering your magazine to your new QTH in Northern Siberia!

C M HOWES COMMUNICATIONS **FUN TO BUILD KITS BY MAIL ORDER**

139 Highview, Vigo Meopham, Kent DA13 OUT England Fairseat (0732) 823129

Get more fun out of amateur radio with one of our easy to build kits. How about building yourself a station around our CTX transmitter and DcRx receiver kits for portable and holiday use

summer?
All HOMES kits come complete with a good quality printed circuit board that is drilled and tinned and has the component locations screen printed on it for easy assembly. All board mounted components are included, as are full, clear, instructions. The kits are also available ready assembled. This is an important part of our quality control. Because we assemble this for sale ourselves, we are continually checking that there are no design or component problems with the kits. You can be confident that our designs will prove a success in your station

CTX80 QRP CW TRANSMITTER FOR 80 METERS.

CTX80 QRP CW TRANSMITTER FOR 80 METERS.

The CTX80 is proving to be very popular indeed. Read the review by G3VTT in the March 85 issue of Shortwave Magazine. This straightforward CW transmitter will run up to about 5W RF output (the power is adjustable) and features key-click suppression and a five element low-pass output filter. The CTX80 is crystal controlled (one crystal supplied), but can be driven by our CVF80 VFO for full band coverage. Easy to build and great fun to use. There are hundreds of stations equiped for QRP CW on 80 Meters, there is no lack of contacts to be had! We will be producing versions of the CTX for other bands when time permits. The CTX80 works on 12 to 14V DC.

CTX80 kR £12.95. Assembled PC8 module £18.95.

CVF80 VPO POR 80 METERS.

CYFBO YFO FOR 80 INSTERMS.
This is a fully featured VFO for use with our cTX80 transmitter or other homebrew equipment. Stable FET oscillator, dual independent buffered outputs, onboard voltage regulator, IRT (clarifier) control etc. The circuit includes 9 transistors and can drive both a CTX80 and DcRx80 receiver for transceive operation. Requires a 50pF tuning capacitor for full band coverage. We can supply a suitable device giving just under full band coverage (no chance of inadvertant out-of-band operation) at £1.50. Versions of the CVF for other bands will be available later in the

year... CVF80 kR £9.30. Assembled PCB module £14.90.

DoRx DIRECT CONVERSION RECEIVER.

This design was originally conceived to meet the needs of the newcomer to the hobby, it enables a simple, single band receiver, of surprisingly good peformance, to be built by a novice at a sensible price. The kit was reviewed in the May 84 issue of Shortwave Magazine by G3RJV and over the last few months since our CTX80 transmitter has been evaliable, more and more experienced amateurs have been building these receivers as part of a simple low cost QRP setup.

experienced anneutral nave been building tress receivers as part or a simple low cost QRF setup. It took careful design to produce a simple receiver that would work this well. Compete the DcRx with that expensive black box that sits in your shacks. Not quite as good of course, but I bet you can atill hear most of the stations you can receive on the other radio.

The DcRx is available for 20, 30, 80 or 160 Meters. It requires a 12 to 14V DC supply and will produce upto a watt of audio into a speaker or 'phones. Modes: SSB and CW. A case and two tuning capacitors are the ony major parts to add to finish your receiver. We have suitable capacitors for

all but the 160M version at £1.50 each.

DoRx Kit £14.80. Assembled PCS £19.90. PLEASE STATE WHICH BAND YOU REQUIRE.

APS AUTOMATIC SPEECH PROCESSOR.

AP3 AUTOMATIC SPIECH PROCESSOR.
The AP3 can add a really useful boost to your transmitted signal. The extra "punch" added to your modulation by the AP3 helps to cut through the noise and QRM, so enabling you to make contacts that are not possible without it. The AP3 was described in an article in the September 83 edition of "Ham Radio Today" by Dave G4KQH, and since then we have sold over a thousand units. The AP3 works from a 9 to 14V DC supply and automatically turns itself on and off from your microphones' normal PTT switch output. You simply select the amount of clipping you require (4 steps of approx. 6dB), and speak into the mic. The AP3 automatically compensates for changes in speech levels, so you can still work the DX even if you whisper! Ideal for multi-operator contests! The unit can be used with high or low impedance mics, and is very easy to build. Could an AP3 help your station make a bigger impact on the bands?

AP3 kR £15.90, Assembled PCS module £21.40.

CM2 QUALITY DESK/MOBILE MICROPHONE

CM2 QUALITY DESKNOBLE MICROPHONE.

The CM2 is a good quality microphone kit that consists of an electret condenser microphone capsule and a small electronics module that incorporates a Plessey "VOGAD" chip to give automatic control of modulation levels. The unit produces a nice clear audio signal for your transmitter, no matter whether you talk loudly or quietly, near or further away from the mic, the modulation level is maintained correctly for you, ideal for a deak microphone or for use in the car as a "hands free" unit. The CM2 can be remotely keyed by a foot or gear-stick switch if required. The unit will work on an 8 to 14V DC supply, drawing only about 30mA from a 9V battery, and then only in transmit mode. The electronics turn off automatically when switching back to receive, no separate on/off switch is required. The CM2 builds into a clean sounding microphone that you will be proud to use on the air. It is always nice to receive complimentary audio reports, especially when you can have the satisfaction of saying "I built it myself".

CM2 till £10.25. Assembled PCB module + mio. capsule £13.75.

ST2 CW SIDE-TONE or PRACTICE OSCILLATOR.

"The ST2 provides a nice sounding sine-wave note of approx 800Hz for monitoring your sending or Morse practice. It will produce up to 1W of output into an 8 Ohm speaker or 'phones. It can work by direct connection to your key, or by sensing the RF from your transmitter. Will work with HF QRP rigs of as little as half a watt!

ST2 KR 27.30. Assembled PCS module £10.80.



If you would like more information on any product, simply drop us a line, enclosing an SAE. We have an information sheet on each kit.

PLEASE ADD 60n PAP to your total order value

Delivery normally within 7 days.

73 from Dave, G4KQH Technical Manager.

THE 11m CB TO 10m AMATEUR BAND CONVERSION

FINAL PART

A look at how FM modulation can be added to an American AM rig

CONVERSION GUIDE

ROGER ALBAN GW3SPA -

BSc. C ENG. MIEE

FM modulator

FM modulation may be added to an American AM rig by firstly adding an additional capacitance diode to the VCO and driving it with a suitable FM modulator constructed on a separate PCB. The modulator consists of three items. Firstly a mic amplifier/limiter followed by a diode switching network to ensure that the VCO is not modulated during receive. This is followed by an active low pass filter to remove the unwanted products of using a limiter. The circuit uses a dual 747 operational amplifier, IC1a.

Figure 1 acts as the mic limiter with the output being fed to a 5Kohm potentiometer which presets the deviation level. The diode switch, D1, prevents audio reaching the capacitance diode during receive.

Diode switching

To understand how diode switching works, one has to consider, for example,

the circuit in Figure 2a. When the diode D1 is not conducting, 9.9V will appear across the 47Kohm resistor. For the diode to conduct voltage +V must exceed 9.9 volts as can be seen from the equivalent circuit shown in Figure 2b.

This method of audio switching is compact and is most useful for providing a relay where there is a lack of space, such as inside a CB rig.

After limiting the audio is passed through IC1b, which is an active low pass filter designed to remove the unwanted products of limiting.

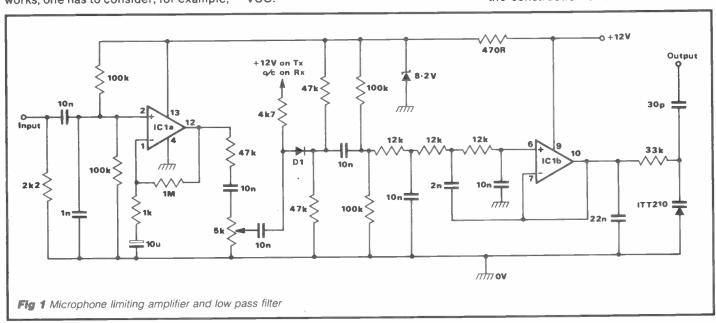
The FM modulation board can be inserted into an AM rig, such as the circuit diagram shown in Figure 8 (March issue), by disconnecting the microphone lead from point 2 on the main PCB and reconnecting it to the input of the modulation board. The capacitance diode, together with the 30pF dc blocking/coupling capacitor, should be connected across the tuned circuit of the VCO.

Care must be taken to ensure that the audio amplifier IC is not left unloaded during transmit as there is a possibility that the audio amplifier IC could be damaged if this is done. If you do not intend to keep the AM facility of the set D207 may be removed. The RF power amplifier should be permanently connected to point 17 on the PCB, the positive supply rail of the set.

Bill Sparks G8FRX (1) suggested that it was not necessary to remove the modulation transformer T201, but to change C225 from $47\mu F$ to $200\mu F$ and to bridge between C223 and C225. The author has decided to retain the AM facility and has included a switch that has been added to the front panel to switch between the modes of AM and FM using diode switching as described.

FM demodulation

To convert the receiver from AM to FM is quite a straightforward job involving the construction of another small PCB.



CB CONVERSIONS

There are two popular ways of achieving the demodulation of FM, the first of which is to use a ratio detector circuit and the second is to use an integrated circuit as a quadrature detector.

Figure 3 shows the diagram of the ratio detector circuit. Again, if the AM facility of the set is to be abandoned then L107 can be removed and replaced with the ratio detector. The advantage of using the ratio detector is that it has a particular application where the signal level is rapidly fluctuating, such as in mobile communications.

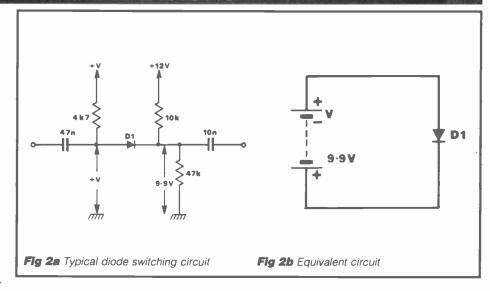
If you decide to retain the AM facility then a small coupling capacitor can be connected between the base of Tr104, Figure 8 (March issue), and the base of the ratio detector transistor. The author found a 10pF capacitor satisfactory and used a 2N918 transistor as a substitute for the 2SC373 used in the rig. The resulting audio from point A can again be diode switched or connected to point 24 on the PCB if the AM detector is to be abandoned.

The ratio detecting transformer used by the author is a Toko type WRHC1A516/7, obtained from Cirkit Holdings plc (2). The original squelch circuit of the set performed reasonably well and the ratio detector proved a simple way of converting the rig for AM use.

Motorola MC3357

Another method tried by the author was to use the popular Motorola MC3357 integrated circuit which comprises a mixer, limiter amplifier demodulator and squelch trigger circuit. Figure 4 shows the circuit that was used in conjunction with the diagram shown in Figure 8 (March issue).

The Motorola MC3357 is a low power FM IF circuit designed primarily for use in communication scanning receivers. The mixer-oscillator circuit combination converts the input frequency of 10.7MHz down to 455KHz, where after external bandpass filtering most of the amplification is done.



The 10.7MHz input is derived from the secondary side of the 10.7MHz ceramic filter CF1. This is taken to the MC3357 IC via miniature circuit cable to reduce the likelihood of unwanted interference. The oscillator input of 10.24MHz is taken from the secondary of L204 and the integrated circuit mixer is a double balanced type to reduce spurious responses. The input impedance at pin 16 on the MC3357 is set by a 3Kohm internal biasing resistor and has low capacitance allowing the circuit to be preceded by a crystal filter.

The collector output at pin 3 must be do connected to the positive supply. The 455KHz bandpass ceramic filter used is a Toko type CM2455A which has a minimum 6dB bandwidth of 4KHz centred at 455KHz. This ceramic filter was also obtained from Cirkit Holdings plc.

From the ceramic filter the signal is fed to the input of a five-stage limiter at pin 5. The output of the limiter at pin 7 drives a multiplier, both directly internally and externally through a quadrature coil to detect the FM. The output at pin 7 is also used to supply dc feedback to pin 5. The other side of the first limiter stage is

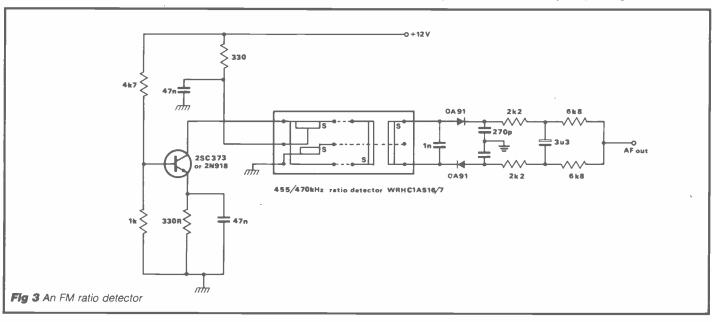
decoupled at pin 6. The recovered audio is partially filtered then buffered, giving an impedance of around 400ohms at pin 9.

The audio from pin 9 is given some deemphasis and can be taken to point 24 on the PCB of the set if the AM facility is not to be used, or can be diode-switched via the volume control. Pins 10 to 14 on the MC3357 IC are intended to provide a squelch control, although the author used the existing squelch circuit in the set.

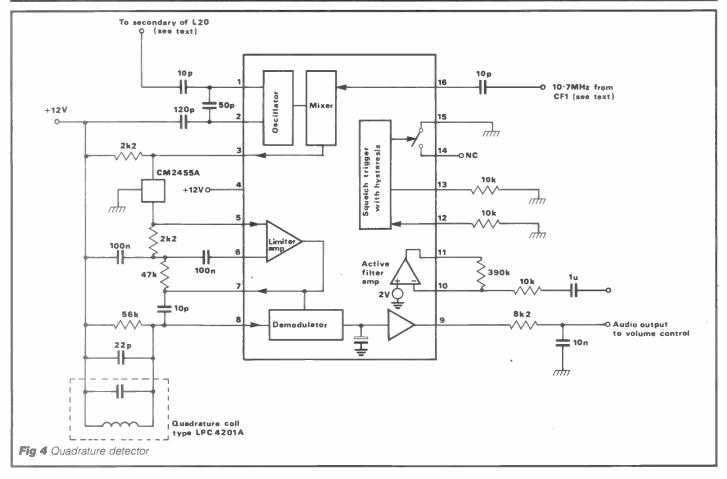
Receiver performance

The UK CB specification paid little attention to laying down standards for receiver performance, which does a disservice to the British consumer. Those of you who have already converted a UK CB to operate on 10 metres will already know that the performance of the receiver leaves a lot to be desired. The majority of UK rigs suffer from the effects of breakthrough and lack of channel selectivity (better known to the CB world as bleed-over).

A significant improvement can be achieved by replacing the 10.7MHz



CB CONVERSIONS



ceramic filter CF1 with a 2 pole crystal filter. Ideally an 8 pole crystal filter will give a bandwidth of 8KHz at 6dB but unfortunately has a price tag of around £15; the current going price of a new UK CB rig! A narrow filter at this place in the circuit removes some of the signals which cause severe blocking and intermodulation problems in the MC3375 mixer.

The first mixer in some UK CB rigs is a rather crude mixer with the two mixing frequencies being introduced onto the base of the mixing transistor. Figure 5a, taken from the LCL Economy UK CB rig, is an example. If the MPS9626 is exchanged for a 35K45 as shown in Figure 5b it should further improve the selectivity of the set.

The reader may be tempted to convert a UK CB set to 10m rather than mess about adding the FM modulator and demodulator board to the American CB rig. I think that the end result will be a set infinitely superior to the majority of the so-called FM sets on the market today.

For those of you who have a class A licence, and who are now contemplating using 10m FM, I can assure you that it is a good band to use locally and for working DX when the sun spot activity is high.

The lack of use of the 10m band by amateurs during this current period of low sun spot activity is placing the future use of this band in danger. It is up to local clubs to promote its use by arranging for talk-in stations to operate on this band and to arrange DF hunts etc, on 10m.

It was estimated that at the beginning

of legalisation of CB in this country there were tens of thousands of illegal American CB sets in circulation.

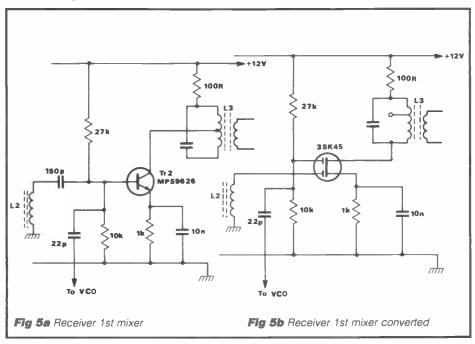
A large number of these sets are now on open display for sale in secondhand shops and should be purchased for a few shekels.

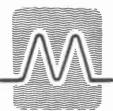
The price of the UK CB set has dropped in price from around £70 down to about £15 in the course of three years and this must represent an extremely cheap way of obtaining a transceiver which will operate on 10m.

In concluding this series I hope that you have pleasure and many hours of enjoyment using your converted rig on 10m.

References

- 1 Eleven to Ten by Bill Sparks G8FRX, Ham Radio Today, June 1983.
- 2 Cirkit Holdings plc, Park Lane, Broxbourne, Hertfordshire EN10 7NQ. Tel: (0992) 444111.





MICROWAVE MODULES L'

Microwave Modules Ltd. Is a full time professional organisation, established over 16 years ago in 1969, and currently employs over 30 full time, on site staff based in our two modern, purpose built factories. In addition, a similar number of 'Outworkers' are involved in assembly and mechanical operations

OUR EXTENSIVE RANGE . . .

Our product range now exceeds 50 Individual Roms in total and is the widest range available from any one manufacturing company. Our technical resources have enabled us to not only become the largest and most successful designer and manufacturer of R F Products, such as Linear Amplifiers and transverters, but also designers and manufacturers of Innovative microprocessor and digital products such as The Mersetalker, MMSI, and the RTTY to TV decoder, MM2001.

ALL BRITISH . . .

Every product in our range is designed and manufactured in the UK by our own employees, and wherever possible British Components are utilised.

GUARANTEED...

All Microwave Modules Products are Fully Guaranteed for 12 months. This includes all semi-conductors and PA Transistors. We have built our reputation around our customer service and back-up and it is second to one.

OUR RANGE OF LINEAR AMPLIFIERS...









MML 144/30-LS

MML 144/50-8

MML144/100-LS

MML144/200-8

	MPUT POWER	POWER	MODES OF OPERATION	Pre Amplifler		POWER	RF *	
PRODUCT				GAIN	HF	REQUIREMENTS	VOX	PRICE INC VAT
MML144/30-LS	1 or 3W	30W	SSB.			13 8V @ 4A	V	£82 90 (p&p £3 50)
MML144/50-S	10W	50W	FM,			13.8V @ 6A	V	£92 00 (p&p £3 50)
MML144/100-S	10W	100W	AM,	12dB	<1.5dB	13 8V @ 12A	V	£149.95 (pāp £4 00)
MML144 100-HS	25W	100W	CW.			13 8V @ 12A	V	£149.95 (pāp £4 00)
MML144/100-LS	1or 3W	100W				13 8V @ 14A	V	£169.95 (p&p £4 00)
MML144/200-S	3, 10 or 25W	200W				13.8V @ 30A	V	£299 00 (p&p £5 25)







MML432/30-L

MML432/50

MML432/100

	INPUT	оитрит	MCDES OF	MCDES OF PRE AMPLIFIER		POWER	RF*	
PRODUCT	POWER	POWER	OPERATION	QAIN	HF	REQUIREMENTS	VOX	PRICE Inc VAT
MML432/30-L	1 or 3W	30W	SSB,	12dB	2dB	13 8V @ 6A	V	£145 00 (p&p £4.00)
MML432/50	10W	50W	FM, ATV.	12dB	2dB	13 8V @ 8A	V	£129.95 (p&p £4.00)
MML432/100	10W	100W	CW.	-	_	13 8V @ 20A	V	£299 00 (p&p £5 25)

THE RE VOX CAN BE OVERRIDDEN AND HARDWIRED.

CONNECTORS . . .

144MHz Products — Our standard connector on these products is SO239. We use a high quality PTFE socket of superior quality, but we are able to supply the choice

of BNC or 'N' type at no extra charge. Please specify

432 MHz Products — The MML 432/30-L's fitted with BNC connectors, 'N' type available, please specify. The MML432/50 and MML432/100 both have BNC input sockets and 'N' type output sockets. If this is not to your preference please specify when ordering.

DATA SHEETS . . .

A full printed data sheet is available on each product, and is free on request.

CATALOGUE . . .

A copy of our latest catalogue can be obtained free of charge on request.

AVAILABILITY...

Our products-are normally available from stock, either direct from ourselves or any of our 75 UK outlets.



MICROWAVE MODULES (AR)

BROOKFIELD DRIVE, AINTREE, LIVERPOOL L9 7AN, ENGLAND Telephone: 051-523 4011, Telex. 628608 MICRO G CALLERS ARE WELCOME, PLEASE TELEPHONE FIRST

HOURS: MONDAY-FRIDAY 9-12.30, 1-5.00 E & O.E.

Last month's antenna theory should now give you some idea of how we can make practical antennae and how to match them to the transmitter. The topic of antennae is a very challenging one for the radio amateur because it is by no means true that only the best antennae work the best DX. A good aerial with a high gain, such as a multi-element beam, that can be rotated to the desired direction, will certainly make it easier for you to hear the DX and to get through the pile-up of stations chasing some rare DX. However, it does not follow that without such an antenna you will never work the DX

A well-designed antenna system, properly matched, high in the air and well clear of surrounding objects is something that all amateurs would like to have, yet how often is this possible? The truth is that for many amateurs, who do not live at the top of a hill and in the middle of a field, it becomes a case of making do with the chimney and a nearby tree or fence for stringing up the antenna.

Invariably, for the 'longer' bands of 40, 80 and 160m, the antenna ends up being bent in a number of places to get it to fit into the available space. As for getting it well up into the air, that's another problem in itself. Objects near to the antenna, such as your own house or the tree you are using to support the aerial, its height above the ground and even the aforementioned bends will all have some effect on it.

The impedance at the point where the transmission line or feeder is to be connected and the performance of the antenna will both be affected.

The challenge

It is because of the above problems, and many more, that the antenna presents such a challenge in our hobby. Some of course do not see it like that but simply go out and buy an antenna that has been recommended to them, put it up on the roof or on a mast at the bottom of the garden and away they go. They may not be interested in whether their antenna is working properly, they have obtained it to allow them to pursue their hobby as they wish and the fact that it does not bring in that much DX doesn't worry them at all. On the other hand, there can be little that is more satisfying than working all around the world on a piece of wire that was made, erected and matched by yourself.

Remembering what was said on propagation, it follows that when propagation conditions are extremely good even the simplest of aerials will bring in some good DX. The old saying though that if you can't hear them you can't work them holds very true and it is possible to get some idea of how well an antenna is performing by the reports you are given and by how well everyone else

Bill Mantovani G4ZVB casts his eye over the wires and comes up with some

PRACTICAL ANTENNAE

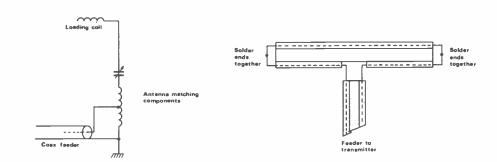


Fig 1 Marconi-type antenna for use at LF frequencies

on the band is managing to work the more distant stations.

It is probably true to say that few amateurs are ever truly satisfied with their antennae as they strive to put out a better signal, which is why you will come across so many different types of aerials in the textbooks. By the way, in case it is confusing you, the terms antenna and aerial both mean the same thing.

For the RAE we only need to cover the more common types of antenna, some of which you will already be familiar with if you are a regular reader of this magazine. Trevor Morgan GW4OXB has covered a number of the popular types of antenna over the months in his Short Wave Listener feature and all of these can be used for transmitting as well as receiving (yes, even the indoor ones), provided of course that they are correctly matched. For a bit of extra studying, look through your back issues at the various articles on antennae and in particular at Bill Sparks' excellent series on Aerials and Propagation.

Practical antennae

Right, let's begin our study of practical antennae with the simple dipole. The dipole is an antenna that is cut to be half a wavelength long at the desired operating frequency. Thus, a 20m dipole (for the 14MHz band) has a length of approximately 10m or 33ft; easy isn't it? If you make a note of the various amateur band wavelengths and halve them then you have the approximate dipole lengths for these bands. Dipole length often forms the basis for a typical RAE question.

Fig 2 Construction of a folded dipole from 300ohm feeder

A diagram of the half-wave dipole was given last month and *Fable 7.1* in the *RAE Manual* gives the approximate half-wave dipole lengths for the different bands.

Why choose an antenna that is half a wavelength long? In last month's introduction to antennae we saw that the ratio of voltage and current varies along the length of an antenna so that impedance at any point along this wire may be high or low depending on that ratio. As the output of a transmitter is generally of low impedance (50 to 70 ohm), it would be very convenient if we could find a low impedance point along our antenna wire where we could directly connect the transmitter output (using low impedance feeder of course) and so minimise any matching problems.

A full-wave antenna has a very high impedance at its centre point (though there are other points along the wire where the impedance is fairly low and may present a satisfactory match). The centre point of a half-wave piece of wire is ideal though because the impedance here is approximately 70 ohm (resistive). This means that we can take a simple dipole, connect it using, say, easily available 70 ohm co-ax cable to the output of a transmitter and achieve a satisfactory impedance match.

The above is only true however when the antenna is used at the frequency for which it is cut. A 20m dipole would no longer be a half-wave long if you were to try to use it on the 15m band and the impedance at the centre point would now be very much higher than our desired 70 ohm. Also, it would not be

resistive making matching a little less simple. Thus, if a dipole cut for one particular band is used at a different frequency, a mismatch condition will exist at the feed point and maximum power can no longer be delivered by the transmitter.

The only exception to this is the 40m dipole, whose third harmonic falls within the 15m band. In this case, the impedance at the centre point would be about 90 ohm, presenting a reasonable match with the 70 ohm co-ax. Other than this, a dipole is judged to be a single-band antenna, although it is quite acceptable to connect more than one dipole to the same feeder and so achieve a very simple means of multi-band operation.

The dipole is a commonly used antenna capable of giving quite acceptable performance even when erected in the confined space of a loft. It is however a balanced antenna, and feeding it with coaxial cable, which is unbalanced, is not strictly correct. Co-ax cable may be convenient, especially as the output of most transmitters is also unbalanced, so a simple solution is to use a balance-to-unbalance transformer or a balun at the feed point. This usually consists of very closely coupled windings around a ferrite core.

Another method is to substitute the coax for 75 ohm twin-feeder and use an ATU at the transmitter end to perform the unbalanced-to-balanced transformation as well as matching the antenna at the band edges.

Being cut for a specific frequency, usually to the centre of the band in question for both CW and SSB work, the antenna will no longer be the correct length for a perfect match as you tune to the ends of the band. The SWR will have risen and some means of re-matching the system is desired. Some antennae have a broader bandwidth than others, but unless you aim to confine your activities to within a few KHz of a certain frequency, the use of an ATU is probably desirable.

Going back briefly to the balun, whilst many amateurs do in fact use their antenna systems quite happily without employing baluns, it is good practice never to connect an unbalanced circuit directly to a balanced circuit as it avoids the possible generation of TVI due to this unbalanced situation.

Trap dipole

A variant of the simple dipole is the trap dipole, also known as the W3DZZ antenna after its originator. This consists of a similar configuration to the ordinary dipole, with two wires of specific length going out from a central feed point. The difference is that in each leg, a trap or parallel tuned circuit is inserted which effectively isolates the wire at the far end of the trap at a certain frequency, thus electrically shortening the antenna.

The trap dipole is a multi-band antenna and this is how it works. The inner section of the antenna is basically a 40m (7MHz) half-wave dipole. To its ends are

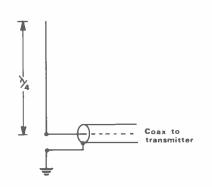


Fig 3 Quarter-wave vertical antenna

connected a trap which is resonant at 7.1MHz, plus a further length of wire to bring the whole electrical length of the antenna to that of an 80m (3.5MHz) half-wave dipole. When the antenna is operated at 40m, the traps isolate the outer wires allowing it to function as a half-wave dipole, but when used at 80m the traps no longer isolate the outer sections but electrically lengthen the antenna to an 80m half-wave dipole.

When the antenna is operated at frequencies above the resonant frequency of the traps the ends are again not isolated and the traps introduce some extra series capacitance into the system that allows the antenna to be operated at odd harmonics of its fundamental. Thus for the 20, 15 and 10m bands the trap dipole will function as a $3\lambda/2$, $5\lambda/2$ and $7\lambda/2$ antenna respectively.

The feed point impedance in all the above cases is sufficiently low to allow a satisfactory match into 75 ohm feeder for each band, but the use of an ATU is always advised to achieve a 'perfect' match. The antenna itself is a very popular one for general multi-band performance and the traps can be either bought or home-made.

Top Band too!

It can even be pressed into service on Top Band (160m) if desired by joining the feeders together at the transmitter end and operating the trap dipole against ground or a suitable counterpoise wire. In this case the configuration is known as a top-loaded Marconi-type antenna where, because of the large amount of space required by a resonant antenna for the lower frequency bands (ie 160m), a shorter length can be used and tuned against earth with additional loading provided at the top if the length is very short (less than $\lambda/4$). The Marconi-type antenna for use at LF frequencies is shown in Figure 1.

If a simple dipole is merely folded back on itself and the ends joined together so that the only break is at the feed point, the impedance at this point increases by a factor of four to about 300 ohm. The folded dipole as it is known is thus a suitable antenna for feeding with 300 ohm twin-feeder and can in fact be made entirely out of this feeder as shown in Figure 2.

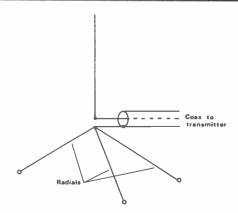


Fig 4 Ground-plane antenna using radials

Vertical antennae

A vertical antenna has a lower angle of radiation than a horizontal one and can be conveniently erected using just one single support. Disadvantages of the vertical antenna are that it has less gain than a comparable half-wave dipole and it is often difficult to achieve a good earth or ground plane around the base of the antenna, especially when it is mounted high in the air. Radiation is also omnidirectional.

The simplest form of vertical antenna is the quarter-wave vertical shown in Figure 3. This is just like a dipole turned on its end, with one of the legs removed and replaced by the ground. The impedance at what was the centre point but is now the bottom is still low (30-40 ohm), so it can be fed with 50 ohm feeder.

Unless the soil around the base of the antenna has good conductivity, earthing can present a problem, though a number of copper rods driven into the ground close to the base of the antenna and connected together will sometimes work. Another solution to the earthing problem is to create an artificial ground plane under the vertical antenna by burying wires or sheets of copper just below the surface. Alternatively, if the antenna is mounted on top of a mast, a ground plane can be created under it by using the masts own guy wires, suitably insulated at the appropriate points, as in Figure 4.

Just like the trap dipole, a vertical antenna can be fitted with traps to make it multi-band, but you should bear in mind that as you go up in frequency the radiating section of a trap vertical comes closer to the base as the outer sections are isolated. Therefore, this type of antenna really needs to be placed well clear of the ground if satisfactory performance is expected.

End-fed antennae

It is quite possible to lay out a single length of wire, strung from the highest point possible and take it straight to the transmitter through some form of ATU (Figure 5). Whilst the wire can be a random length, optimum results are obtained if resonant lengths are used.

A length of 132ft is particularly ideal as a multi-band, end-fed antenna as it can be used from 40m through to 10m. One

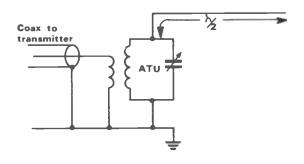


Fig 5 The end-fed antenna

problem with this type of antenna though is that it is prone to generating TVI, which the ATU can help to reduce or even eliminate altogether, particularly if care is exercised over the layout of the antenna and the way it is run into the shack.

Beam antennae

The performance of an antenna can be greatly improved by the addition of extra elements either side of the dipole. This configuration is known as a Yagi antenna and one of the more popular types is the three-element beam, as shown in Figure 6. This consists of a director in front and a reflector behind the radiating element, which serves to improve the directivity of the antenna (as shown in Figure 3c last month) and endows it with a higher gain over the simple dipole.

The addition of these extra elements serves to reduce the centre feed point impedance to about 20 ohm, so some form of matching is needed in order to feed it with 50 or 70 ohm feeder. This is achieved by the use of an impedance matching device, such as an appropriate transformer or even a simple quarter-wave stub. Alternatively, folding the radiator will raise the impedance by about four times, as already discussed, to approximately 80 ohm.

Traps can also be used on these beam antennae so that they can be operated on 20, 15 or 10m. The physical size of the elements limits the lowest frequency of a practical beam to 14MHz but it is not unknown for amateurs with a lot of space to be able to accommodate beams for frequencies as low as 3.5MHz, strung out between supporting masts or whatever. The smaller beams are the more common though and are usually mounted at the top of a tower with some means of rotating the beam towards the desired direction. More than just one single director may be used and the Yagi antenna is a very popular one for the VHF and UHF bands. It is possible to achieve quite high gain by stacking a number of Yagis in parallel.

The cubical quad

As its name suggests, the cubical quad (or simply quad) antenna is basically a square loop of wire, with each side approximately $\lambda/4$ in length (Figure 7a). It is one of the most popular of the loop

antennae and can be mounted horizontally as shown, with the feed point half-way along the base wire, or turned through ninety degrees so that a corner is uppermost, in which case it is fed at the bottom corner (Figure 7b).

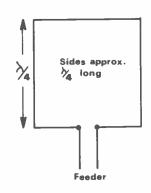
The performance is the same for both types of loop and the feed point impedance is suitable for connecting to 75 ohm feeder.

Like the dipole, parasitic elements can be added to the quad to turn it into a beam antenna, the more common configuration being the inclusion of just the reflector element to form the two-element quad.

A multi-band quad can be constructed by assembling the loops for the various bands on the same mounting (but not in the same vertical plane!). In this case 50 ohm feeder would be used as the presence of the various elements serves to reduce the feed point impedance, as is the case with the Yagi. The quad is adjusted for optimum performance by the use of tuning stubs on the reflectors, or more simply by making the reflector about 3 per cent greater than the radiator element.

A quad antenna can be quite easily made for the higher bands of 20, 15 and 10m by using bamboo spreaders (suitably insulated as wet bamboo is a very bad insulator) and quite thin wire. The two element quad has a better gain than the three element Yagi and also a better front-to-back ratio, which together with the smaller turning radius compared to

Fig 7a The loop or quad antenna



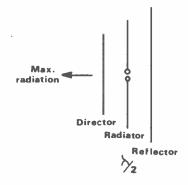


Fig 6 The three-element beam (Yagi)

the equivalent beam antenna makes the quad very popular with amateurs. The four element quad gives excellent gain and, like the Yagi, quad antenna can be stacked or used at VHF.

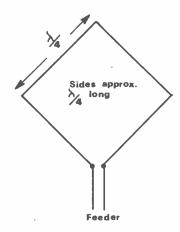
To finish with antennae, just a quick word about *loading*. Because of the lengths required, antennae for the bands above 20m can usually be easily accommodated, but longer antennae, such as for 40, 80m and, in particular, 160m, may present you with a bit of a problem. If the full length of wire cannot be laid out in the space available it is quite in order to make the antenna shorter and compensate for the reduction in length by the inclusion in the antenna of a small amount of inductance, as discussed for the Marconi-type antenna earlier.

The traps in the trap dipole do this as well, which is why the overall length of the antenna is a little shorter than that of a straightforward 80m dipole. Antennae for mobile use usually incorporate a loading coil to keep their overall length to within reasonable limits and the loading coil can be placed at the base, top or centre of the antenna.

Transmitter interference

This is one of the most important sections in the RAE syllabus, occupying as it does the first one hour paper, along with licensing conditions. We have already covered a number of the likely causes of transmitter interference over the past few months, so it suffices to give

Fig 7b A variation of the quad



just a brief resume now of these points. Do however read Chapter 8 in the RAE Manual carefully; it is quite self-explana-

tory if you do.

Transmitter interference can be divided into two sections: interference to a neighbour's domestic equipment (such as TV, radio or hi-fi) and interference to other amateurs or users of the frequency spectrum. Looking at the former very briefly, the interference can be due to the transmitter being at fault, being operated incorrectly, the receiving equipment responding to the amateur's transmission when it shouldn't be, or something close to the transmitting station is causing interference to be radiated when the transmitter is operated.

The latter could be caused by a rusty pipe or guttering close to the transmitting antenna and is generally referred to as the 'rusty bolt effect'. Whilst this type of interference is not strictly within the syllabus, the amateur has to know how the interference is being generated before he can deal with it. The more common type of interference is the generation of unwanted signals by the transmitter, or a signal which occupies too wide a bandwidth.

A summary of the possible causes of interference from the transmitter follows.

Frequency Instability

There are two common types of problems associated with frequency instability: drift and chirp.

Drift can be caused by variations in the voltage supply to the oscillator, components in the oscillator changing appreciably in value as the transmitter warms up or mechanical vibration or movement of the transmitter chassis affecting the oscillator and its components. To minimise drift the oscillator circuit should be constructed using components which are not greatly temperature sensitive, it should be supplied from a stabilised do source and the whole construction of the transmitter and oscillator should be mechanically stable.

Chirp is just what it says, the signal sounds very chirpy because either the power supply voltage is varying every time the key is pressed, causing the oscillator to shift frequency slightly, some of the output from the transmitter is feeding back into the oscillator to again cause a frequency shift, or the oscillator's stability is being affected by the load being placed on its output.

This can happen when keying the stage immediately after the oscillator, so it is advisable to use a buffer stage between the two to keep load variations to a minimum. A stabilised dc supply and proper screening of the oscillator help to overcome the first two problems.

Limiting the bandwidth

It is advisable not to make excessive use of the space available in the amateur bands by limiting the bandwidth of the transmission. This can be done without

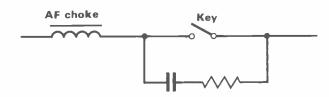


Fig 8 A typical key-click filter

severely affecting the information to be conveyed as follows.

CW: the sharp rise and fall of current when a continuous carrier wave is broken up into the dots and dashes of the Morse code can lead to the radiation of a type of interference known as *key clicks*; so called because it is audible as clicks on receivers tuned close to the carrier frequency.

. This interference can be received quite a distance away from the transmitter and is a result of the energy in the broken CW waveform generating high frequency sidebands. This energy (and thus the sidebands) is suppressed by slowing down the sharp rise and fall of the CW waveform by means of a key-click filter circuit.

A typical key-click filter is shown in Figure 8 and comprises an AF choke to slow down the rise of current when the key is closed, and a capacitor to slow the fall of current when the key is opened. It is necessary to fit a resistor in series with the capacitor to prevent the otherwise rapid discharge of the capacitor just as the key is being closed causing sparking at the contacts. It is preferable to perform keying at a low power point in a circuit as it makes the suppression of key clicks easier.

Speech – all the different modes of speech transmission may occupy too wide a bandwidth, resulting in *splatter* across adjacent transmissions unless precautions are taken.

For communication purposes we do not need to transmit frequencies above about 3KHz, so the audio stages of the transmitter must be *low-pass*, cutting off audio frequencies above 2.5 or 3KHz. The transmission bandwidth of an AM signal is thus about 5KHz and 2.5 to 3KHz for an SSB signal.

Over-modulation also causes interference, as we discussed earlier in the series, so the modulation level should be kept as close as possible to 100 per cent in an AM transmitter. For SSB, overdriving the linear power amplifier stage results in the generation of new, unwanted signals both inside the transmission bandwidth and outside, creating both splatter and distortion.

For the correct generation of a narrow-band FM transmission it is important that both the audio bandwidth and amplitude be restricted to a low level to avoid the sidebands which FM produces from being at too high a level. The modulation process generates sidebands well outside the transmission frequency, the levels of which depend greatly on the level of the modulation signal. Whilst these sideband levels are quite small, an

FM transmission should be kept well away from the edges of the amateur bands to prevent radiation outside of the band.

That is as far as we will take transmitter interference this month. In the July issue we will discuss how to prevent unwanted transmitter outputs such as spurious oscillations and harmonics. When planning the *Back to Basics* feature it had been my intention to try and cover one topic per month, but this has not been entirely possible as I felt that some points needed greater explanation than they receive in the *RAE Manual*.

I have based this on questions that often crop up from both newcomers to amateur radio and from amateurs who have already passed the RAE, so I hope to have cleared up some points for you as you go into the RAE exam.

And hope you did well . . .

By the time you read this month's issue, some of you will have just sat the May exam. With any luck you will be feeling quite confident of having passed, but if not don't despair – start studying (with Amateur Radio magazine of course) for another try in December.

When you do get through, you will realise how worthwhile it all was. Incidentally, the dates of forthcoming RAE examinations for 1985 are: 14 August, 16 October and 4 December. The 1986 dates are: 15 January, 19 March, 14 May, 9 July and 13 August.

Demand for sitting the RAE seems to be quite high, which is a very good sign indeed. Don't forget, you must apply well in advance to sit the exam. Your local college will be able to help you.

For those who missed the start of the Back to Basics series, here again is a list of useful addresses:

Radio Society of Great Britain, Cranborne Road, Potters Bar, Herts EN6 3JN. The City & Guilds of London Institute, Electrical & Telecommunications Branch, 76 Portland Place, London WfN 4AA – for RAE syllabus and sample papers.

Radio Amateur Licensing Unit, Post Office Headquarters, Chetwynd House, Chesterfield, Derbyshire S49 1PF – for the free publication How to become a radio amateur.

As well as concluding transmitter interference next month we shall also start looking at the chapter on measurements.

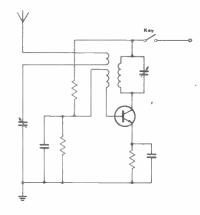
Acknowledgements and references
City and Guilds of London Institute.
Radio Amateurs' Examination Manual –
G L Benbow, G3HB (RSGB).

QUESTIONS & ANSWERS

RAE PRACTICE DEVISED BY R.E.G. PETRI G8CCJ

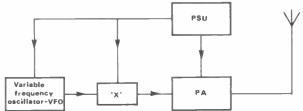
- Figure 1 shows the circuit diagram of a transmitter in its simplest form. What is the most likely effect of connecting or changing the antenna length?
 - a) The carrier frequency will shift, or be pulled
 - b) There will be a surge on the power supply
 - c) A hum will occur on the transmission
 - d) The transmitter will fail prematurely

Fig 1



- 2. Referring to Figure 2. In order to increase the output power of the simple transmitter a power amplifier stage is added, but this is likely to pull the oscillator stage when tuned. Box X will reduce oscillator pulling. What is box X?
 - a) Intermediate frequency amplifier
 - b) Image channel amplifier
 - c) Control amplifier
 - d) Buffer amplifier

Fig 2



3. Which of the output waveforms shown below represents the output of the transmitter shown in *Figure 2*?



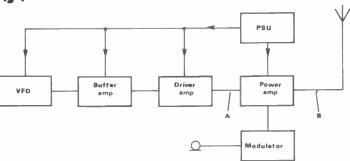
- 4. A carrier wave will not convey intelligence unless:
 - a) it is modulated by some means or other
 - b) high gain components are used in the transmitter
 - c) the oscillator gain is reduced below that necessary for oscillation
 - d) the transmitter bears the label CB27/81
- 5. Figure 3 shows the output signal of a typical:
 - a) high gain buffer amplifier
 - b) frequency modulated transmitter
 - c) on-off keyed CW transmitter
 - d) variable frequency oscillator (VFO)

Fia 3



- 6. Which stage of the transmitter shown in Figure 2 determines the carrier frequency stability?
 - a) The power supply unit (PSU)
 - b) The buffer amplifier
 - c) The variable frequency oscillator (VFO)
 - d) The power amplifier stage
- 7. What is one disadvantage of on-off keying the power supply to a CW transmitter?
 - a) It produces very soft output pulses
 - b) It causes less splatter interference
 - c) More charging current flows in the antenna
 - d) Sparking at the key contacts can cause local interference
- 8. What is the main disadvantage of keying the oscillator stage?
 - a) Only a low current is keyed
 - b) This method is only suitable for the HF band
 - c) The PA stage will not deliver its full power
 - d) Poor frequency stability which might also cause a chirp at the receiver
- 9. Referring to Figure 4, which stage is likely to draw the most current from the power supply?
 - a) The VFO
 - b) The buffer amplifier
 - c) The power amplifier
 - d) The driver amplifier
- 10. Referring to *Figure 4*, the block diagram shown is that of a typical:
 - a) amplitude modulated transmitter
 - b) frequency modulated transmitter
 - c) continuous wave (CW) telegraphy transmitter
 - d) single sideband (SSB) transmitter

Fig 4



- 11. When discussing amplitude modulated transmitters, the terms 'high level' and 'low level' modulation are used. At which stage would the transmitter shown in *Figure 4* be modulated for high level modulation?
 - a) The power amplifier (PA) stage
 - b) The buffer amplifier stage
 - c) The driver stage
 - d) The oscillator

QUESTIONS & ANSWERS

- 12. If 'low level' modulation were to be employed which stage of the transmitter shown in *Figure 4* would be modulated?
 - a) The PA stage, as shown
 - b) The driver stage
 - c) The VFO
 - d) The low voltage rail of the power supply
- 13. The modulator of an amplitude modulated transmitter is basically:
 - a) an audio power amplifier
 - b) a radio frequency power amplifier
 - c) an intermediate frequency amplifier
 - d) an image frequency amplifier
- 14. When the transmitter shown in Figure 4 is amplitude modulated, the output signal contains:
 - a) a carrier wave and two sidebands
 - b) a carrier wave and one sideband
 - c) a carrier wave with no sidebands
 - d) two sidebands only
- 15. Referring to Figure 4, which of the waveforms shown below would be observed on an oscilloscope connected to point A, when a 1KHz audio tone is applied to the modulator?

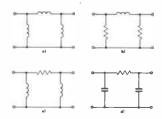




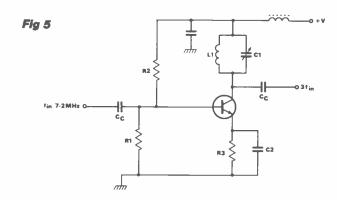




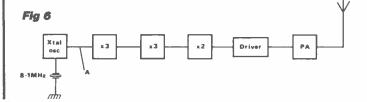
- 16. Referring to Figure 4 and the waveform diagrams shown above. What signal would be observed on an oscilloscope connected at point B when a 1KHz tone is applied to the modulator?
- 17. The upper sideband (USB) of a double sideband transmission is referred to as the erect sideband. What is the lower sideband?
 - a) The baseband
 - b) The base sideband
 - c) The inverted sideband
 - d) The introverted sideband
- 18. The bandwidth of an amplitude modulated transmission is dependent upon the highest modulating frequency. What is the typical range of audio speech frequencies suitable for amateur transmissions?
 - a) 10-100Hz
 - b) 30-300Hz
 - c) 300-3000Hz
 - d) 3000-30KHz
- 19. To restrict the bandwidth of a transmitter to that necessary for the transmission of intelligible speech only, an audio low pass filter (LPF) is fitted in the modulator or microphone circuit. Which one of the filter circuits shown below is suitable?



- 20. Figure 5 shows the circuit of a typical frequency multiplier stage. The stage is intended to provide a times three (x3) multiplication. From the information given on the diagram, calculate the frequency at which the tuned circuit needs to be resonant.
 - a) 3.6MHz
 - b) 7.2MHz
 - c) 14.4MHz
 - d) 21.6MHz



- 21. Referring to Figure 5, how can the tuned circuit L1, C1 of a practical frequency multiplier stage be prevented from radiating radio frequency energy to other parts of the circuit?
 - a) By reducing the number of turns on the inductor L1
 - b) By reducing the value of the capacitor C1
 - c) By enclosing the tuned circuit in a screening can and decoupling the power supply
 - d) By short circuiting the emitter resistor R3
- 22. A transmitter's variable frequency oscillator (VFO) is tuned to a frequency of 1.8MHz and is multiplied by three stages of frequency multiplication, x2, x2 and x3. What is the output frequency of the last multiplier?
 - a) 3.6MHz
 - b) 7.2MHz
 - c) 14.4MHz
 - d) 21.6MHz
- 23. The block diagram shown in Figure 6 is that of a basic frequency modulated VHF transmitter. To which stage will modulation normally be applied?
 - a) The crystal (xtal) oscillator
 - b) The second multiplier stage
 - c) The driver stage
 - d) The power amplifier stage
- 24. Referring to *Figure 6*, the crystal oscillator is running at 8.1MHz. What is the output frequency of the transmitter when the multiplier stages are correctly tuned?
 - a) 64.8MHz
 - b) 72.9MHz
 - c) 145.8MHz
 - d) 181.0MHz



QUESTIONS & ANSWERS

- 25. Your transmitter has the same line up and crystal frequency as that shown in *Figure 6*, but whilst tuning you mistuned the last x2 multiplier stage and it only gave a x1 multiplication. What was the output frequency of the multiplier chain?
 - a) 48.6MHz
 - b) 56.7MHz
 - c) 72.9MHz
 - d) 145.8MHz
- 26. The carrier frequency deviation of a frequency modulated transmitter is:
 - a) proportional to the driver supply voltage
 - b) inversely proportional to the antenna impedance
 - c) proportional to the instantaneous amplitude of the modulating signal
 - d) proportional to the modulating frequency
- 27. Referring to Figure 6, the transmitter is designed to have a maximum frequency deviation of ±5KHz measured at its output. What is the deviation measured at the input to the multiplier chain A?
 - a) ±5.000KHz
 - b) ±2.500KHz
 - c) ±0.555KHz
 - d) $\pm 0.277KHz$
- 28. Referring to Figure 6, all stages that follow the oscillator:
 - a) can be operated in class C
 - b) can be overdriven with no adverse effect
 - c) must be operated with very low supply voltages to avoid distortion
 - d) must operate with maximum positive feedback
- 29. The advantage of operating an amplifier in class C is that:
 - a) maximum efficiency is obtained
 - b) minimum efficiency is obtained
 - c) the transistors run cold
 - d) minimum distortion occurs
- 30. Figure 7 shows the frequency spectrum diagram representative of a DSB A3E transmission. Which components have to be removed to make the diagram represent an SSB J3E transmission?
 - a) Both upper and lower sidebands
 - b) Carrier wave only
 - c) Lower sideband
 - d) Carrier and either upper or lower sideband

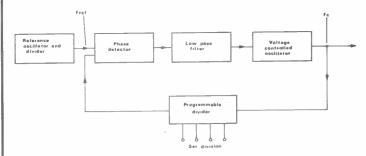
Flg 7



- 31. One advantage of using single sideband is that:
 - a) it uses more of the available frequency spectrum
 - b) it gives hi-fi reproduction
 - c) it occupies only half the frequency spectrum of a DSB transmission
 - d) it is better for amateur sub-aqua operation
- 32. A transmitter is operating J3E SSB suppressed carrier.
 Under conditions of no modulation the power supply current is 0.5A at 12V. What is the RF output power?
 - a) 60 watts
 - b) 6 watts
 - c) 0.6 watts
 - d) Zero

- 33. Of the three classes of bias, A, B and C, class A is the most linear:
 - a) but the least efficient
 - b) and also the most efficient
 - c) and is always biased beyond the collector current cut-off point
 - d) and is always biased at the collector current cut-off point
- 34. Frequency synthesisers, as shown in Figure 8 are becoming one of the most popular forms of carrier frequency generation. The reference frequency, F_{ref} usually determines the:
 - a) channel spacing, or carrier frequency step size
 - b) received image channel interference
 - c) level of harmonic distortion
 - d) feedback level of the PA stage

Fig 8



- 35. The synthesiser output frequency F_C is changed by:
 - a) adjusting the PA stage for maximum input current
 - b) adjusting the PA stage for minimum input current
 - c) altering the logic levels on the programmable divider
 - d) by a process of digital to analogue conversion between the VCO output and the PA stage

And now . . . the moment of truth. Just turn the magazine upside down to see how many you got right.

ANSWERS

 $\begin{array}{l} 1-a; \ 2-d; \ 3-c; \ 4-a; \ 5-c; \ 6-c; \ 7-d; \ 8-d; \ 9-c; \ 18-c; \ 8-d; \ 20-d; \ 21-c; \ 22-d; \ 23-a; \ 24-c; \ 25-c; \ 26-c; \ 26-c; \ 27-d; \ 28-a; \ 30-d; \ 31-c; \ 32-d. \end{array}$

That only leaves us to plug the book!

For more question and answer practice Ray Petri's book 'The Radio Amateurs' Q & A reference manual is available from:

W P Pubications,

11 Wayville Road, Dartford, Kent DA1 1RL.

Price £5.95 & £1.00 P&P.

The book contains 20 sections of multiple choice questions and answers which follows the RAE syllabus in roughly the same order that any recognised RAE course would progress, making it an ideal source of course homework.

The book is also available from your local emporium.

UnSAT 2 SAT

At last everything you need to receive and display UoSAT 2 data on your BBC computer. Our custom designed software is the first on the open market to decode the data and display it in an easily understood format on the screen. Each channel is identified and labelled with a full description. Using an inbuilt printer dump routine eliminates the need for a printer rom. Written by Tony Ferneyhough this new improved software is rapidly becoming the standard for schools and enthusiasts. A review of the previous version is featured in May R&EW. Proving our ability to lead the forefronts of RF Technology we have already sold over 2,000 of the receivers and pre amps that this system is based on. Tracking of the aerial and receiver is not needed for any of the satellite passes.


For the ultimate the optional data correlator designed by James Miller can be used. Using advanced correlation detection techniques and a matched filter this unit provides stable data under most signal conditions. The correlator is suitable for both UoSAT 1 and 2.

For satellites in education talk to the experts, Timestep Electronics.















All prices include VAT and postage and packing.

Allow up to 28 days for delivery.

Timestep Electronics Ltd Wickhambrook Newmarket Suffolk CB8 8QA Tel 0440 820040 Telex 817015 TIMEST G





all the regulars. . .

DX Diary On the Beam Back to Basics SWL Straight and Level Your letters and features covering the whole of **Amateur Radio**

- **ANGUS McKENZIE TESTS** Next month G3OSS reviews the Trio TS940 HF transceiver
- **BEGINNERS' WORKSHOP** Rev George Dobbs G3RJV examines circuit board techniques and demonstrates their use in a mini amp construction project

DON'T MISS THE JULY ISSUE On sale 27 June



Choice of 4 types all at the amazingly low price of £7.95

Last year a staggering 4 out of 10 sunglass wearers chose Reactolite Rapides.

This year, as an extra bonus, we are offering the readers of this magazine the opportunity to buy direct a massive saving of £5 on the normal retail price of £12.95.

All 4 models have beautifully designed frames and genuine, optically ground, Reactolite Rapide lenses - the fastest reacting photochromic glass in the world!

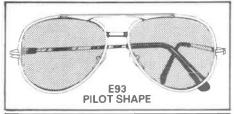
E93 Pilot Shape The 'cut-away' sporting look. Superbly designed and built incorporating soft, flexible nose pads for total comfort and optical total comfort and optical quality hinges (illustrated) Frames available in 3 colours

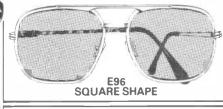
E96 Square Shape High quality specification as above but with a more classical shape.

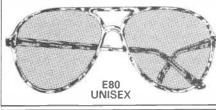
E80 Unisex Top of the fashion range with a beautifully sculptured 'tortoise shell' type plastic frame in brown and crystal.

E116 Clip-On Designed to fit

almost any type of glasses and incorporating an ingenious 'flip-up' action.









Crushproof case with every pair ordered

TO: Amateur Radio

Sunglasses Offer PO Box 211, **Brentwood Essex NP4 5DY**

Please send me the following pair(s) at £7.95 plus 65p P&P per pair.

REQUIRED

E93 in Gilt/Nickel/Black* frame

E96 in Gilt/Nickel/Black* frame

E80 in 'Tortoise Shell' frame

E116 in Gilt frame

*Please delete.

I enclose cheque/P.O. for £ made payable to Amateur Radio

Name

Address

Post Code

NO QUIBBLE MONEY BACK GUARANTEE!!

Allow up to 14 days for delivery.

Last month I finished off this column by offering to advise where I could on secondhand equipment. As a result a reader has written asking me to identify a receiver. His problem is that it has a few valves missing and he wishes to repair it so he needs to know what the receiver is, then get the handbook and identify the missing valves. He has sent me a photograph, which is unfortunately in colour and a bit out of focus so it cannot be reprinted here, but it has caused endless arguments amongst local amateurs as to what it is.

I thus appeal to our vast army of learned readers for help. Can anyone identify a Marconi produced receiver with external power supply, which uses miniature valves (ie not octals), looks like a CR100, except for a meter on the front panel, and covers 1 to 32MHz in four bands? It has provision for crystal control or external oscillator as well as the internal oscillator, and has switched passbands of 1, 3, 8 and 13KHz.

Judging by the superb condition of the receiver, I can understand the reader's desire to get it going, so please, if you recognise the above beast, write to me (c/o Amateur Radio) and help make another reader a happy man.

Tadpoles

No, not the sort that turn into frogs, but high band FM hand-portables. Vast quantities of these seem to be coming on to the secondhand market at very reasonable prices. At a surplus auction recently your scribe saw 500 go for £5,000 and this is probably the reason for them appearing on the amateur market at £20 to £45 each. A lot of amateurs appear shy of buying them since they are an unknown quantity, but they really are an excellent buy.

The rigs will cover approximately 125 to 180MHz so one that has, say, 171MHz marked on it will work on 2 metres. This wide operating frequency range is unusual and may well be the reason for them not being too popular; people think they will not go onto 2 and thus don't buy them. I have set up dozens for local amateurs and each one has given a healthy 3 watts out and a useful 20dB quieting for about 0.25µV.

Frequency control is obtained by crystals, one receive and one transmit for each channel. The transmitter works best with a X12 crystal, ie 12MHz for two, but the receiver seems quite unconcerned and I have set them up for people who have bought f-10.7 divide three, f+10.7 divide three, f-10.7 divide nine and f+10.7 divide nine. I would, however, suggest that you use the same multiplication for all the channels.

Setting them up is fairly easy. A little study of the board layout should soon reveal the signal paths and the receive side should present little problem. The transmit side sets up fairly quickly too, but it is often not realised how interdependant all the variable capacitors are, so once you have got it working retweak the capacitors all the way through a couple of times, looking for maximum power out consistent with minimal power drain.



Most of the rigs I have come across have come from the surplus source with Ni-cads fitted. Since the rig uses standard pencell-type batteries the odd duff cell can be cheaply replaced. Very few so far have actually required surgery to get going and those that do have been easy to work on, being very reminiscent of early two metre handhelds.

I feel that these rigs could become the standard cheap handheld for two, rather like the old Pye Pocketphone has on seventy.

Eddystone EC10

Several readers have recently written in asking about this set, which was one of the earliest all transistor short wave receivers available. It covers from about 550KHz to 30MHz and is an extremely good looking set. It may be battery or mains powered. The set itself runs on a nominal 12 volts and this can come from a car battery or from internal 8 x U2 cells. On the highest range, around the ten metre area, the receiver has a marked tendency to drift with varying supply voltages, so use a reasonable power source.

Performance of this receiver will not exactly set the world alight, but your scribe was once part of an NFD (National Field Day) team that came sixteenth overall using one when the main receiver blew up right at the start of the contest. So they do work, although sensitivity plummets above about 16MHz. Some variants have an audio filter in them which is fairly good on CW.

Talking of variants, a word of warning. There are an awful lot of EC10 lookalikes about, all of which were made by Eddystone. Some only go to about 20MHz and are the so-called 'Marine' version,

and some cover about the same and 88-105MHz but have no BFO (beat frequency oscillator) or filter for CW reception, so if you want one for general amateur use make sure it is an EC10 and not an EB10, EB35 or some such.

Although constructed like the proverbial brick-built little room and suffering few mechanical failures, there is the well-known AF117 problem on these otherwise reliable receivers. Although I have mentioned this several times in these columns I still get letters about it, so briefly the problem is that the hermetic seal on the early transistors was less than perfect and allows moisture and other contaminant's into the transistor case. This causes a growth which eventually shorts out one of the transistor electrodes to earth (usually the collector). The receiver normally becomes exceedingly dead when this happens, but fortunately a quick snip of all the 'screen' leads of the RF transistors will cure the problem.

For your information the transistor lead-outs are emitter, base, screen and collector, there being a large gap between screen and collector.

The other problem with these receivers is noisy resistors. The best way of finding these is to turn down the audio gain control. If the noise decreases the noisy resistor is in the RF/IF stages, but if it doesn't, it is in the audio stages. A walk round the appropriate area with a scope probe will normally pin-point the offending component. Alternatively a good dose of freezer on the resistors whilst the receiver is on will often do the trick—the noise will noticeably decrease when the appropriate resistor is frozen.

Price is almost invariably determined by condition. £30 is about the minimum,

SECONDHAND

and expect a well-used example in rough condition. £50 should get you a good one with mains and battery packs.

IC31/32P

I recently received a letter from an amateur saying that a relative abroad had offered him an Icom IC31. After scouring through back issues of various magazines he had found an IC32 mentioned in an advert and assumed that there had been a mistake in his relative's letter. After much correspondence he had written to me (his relative being a non-amateur) to try and sort out what it was.

More knowledgeable readers may


know that the IC32 was a very neat 70cm FM crystal controlled mobile rig. Although its sensitivity can now be beaten, and given the limitations of crystal control, these rigs are nevertheless rightly sought after as mobile repeater nattering boxes, normally changing hands around the £80 to £100 mark.

So what is the IC31? It is a base station version of the above. Although containing a mains power supply and a few gimmicks, such as variable power out on transmit and a front panel mounted mic gain control (in my book as useful as a chocolate soldering iron), the rig uses many of the modules of the IC32 and

performs about the same. It is much bigger than its mobile brother, but can be run on 12 volts if required.

Although not officially imported into this country I have seen the occasional one offered for sale (normally fetching about £100). If offered one I would suggest that you check carefully the channels fitted, as the rig may well contain European repeater crystals. These are not the same as ours and fitting it out with UK repeater channels would be an expensive pastime. Since the correspondent only had to pay carriage I advised him that he was definitely on to a good thing!

LOOK WHAT YOU GET EVERY MONTH IN





- **★ DX DIARY** Don Field G3XTT with all the news of rare DX, contests and DXpeditions
- ★ ON THE BEAM Glen Ross G8MWR with all the news and comment from bands above 50MHz
- ★ G3OSS TESTS Angus McKenzie the fairest, most comprehensive reviews available anywhere

MORE NEWS, MORE FEATURES, MORE FUN, MORE STYLE THAN ANY MAGAZINE AVAILABLE ON THE MARKET TODAY

Make sure of your copy by placing a regular order at your newsagents or by taking out a post free, inflation proof subscription, with early delivery to your door each month

AMATEUR RADIO SUBSCRIPTION ORDER FORM

To: Subscription Department • Amateur Radio •		PLEASE SUPPLY: (tick bez) for 12 leaves, all rates include P&P			
513 London Road • Thornton Heath • Surrey • CR4 6AR	Tel: 01-684 3157	Inland £13.20	Werld-Surface	Europo-Air	World-Air
NAME		PAYMENT		Cheques sh	ould be made payable to
ADDD599		ENCLOSED	: E -	Amateur Ra international	dio. Overseas payment by Money Order, or credit card
ADDRESS	************************				
	*************************	CREDIT CARD	PAYMENT	VISA	

Postcode	************	Signature		.****************	110000110100011000000110000

FREE CLASSIFIED AD

We are pleased to be able to offer you the opportunity to sell your unwanted

Simply complete the order form at the end of these ads, feel free to use an extra sheet of paper if there is not enough space. We will accept ads not on

Send to: Ameteur Redio Classified Ads, Sovereign House, Brentwood, Essex

Advertisements will be published in the first available issue on a first come first served basis. We reserve the right to edit or exclude any ad. Trade advertisements are not accepted.

FOR SALE

- Sony ICF2001 digital comms receiver, covers 150KHz to 30MHz AM/CW/SSB and 76 to 108MHz FM plus AC122 power adaptor, £85. Tel: Mike, Medway 571537.
- I Icom R70 1964 as new boxed £370. Tel: Waltham Cross 32787.
- Excellent receiver for short wave listener. Lafayette HA350, very good performance covers HF amateur bands, Good condition £55, I Watt GM4ZRR. Tel: (0224) 636828 after 4.30pm.
- Sex! Now I have your attention does anyone want a 31/2 in reflecting telescope complete with all the bits that make life easy! It's in mint condition (that doesn't mean it's got a hole in the middle!). Would exchange for 2m rig or even a FT290R? Please write and let me know what you have. I'm not fussy. All letters answered. Philip Hawkes, 62 Charlotte Gardens, Collier Row, Romford, Essex **RM5 2ED.**
- Trio TR530SP HF transceiver, £500. Six months old, D K Mathson, 2 St John's Rise, Restavon Park,
- Berrys Green, Biggin Hill, Kent TN16 3AT.

 Sony ICF2001 fully synth FM/AM/SSB comms receiver 0-30MHz 76-108MHz, power supply as new, boxed £85. Pair of Skyfon NV7 handhelds Tx/Rx, single ch. crystalled for 10 metres, unused £40, Tel: (0704) 69410.
- Datone D70 Morse tutor £35.8X/Y Jaybeam (2m) with co-ax £25. CBM64 cassette interface £5. Tomi tuna PCB and mains t/former £5. CD45 rotator £110. FT480RW/shop manual £8. Kaytone £5. SMGS2 antenna switch £5. Rama powered hand mic £10. FT102, FC102, SP102 with AM/FM/CW filters, new PA valves £750. Absolutely no offers, would consider BBC/B DFS chips and disc drive as Px. John Lee, G4WSQ, 56 Slinn Road, Christchurch, Dorset BH23 3AL. Tel: Christchurch 482074.
- Public address loudspeakers (three) for sale in wood acoustic enclosures 60in x 15in x 8in on stands, each with six Goodman 74/49 transformers and loudspeakers. £75 each. Tel: Portsmouth 263197 evenings.
- Datong active antenna AD370, outdoor, new, tested, not used. £40 or exchange for general coverage receiver 9R59 or similar. Tel: (0602) 289753.
- Marconi Atlanta general coverage Rx, Marconi Mercury 15KHz 4m double conversion, HRO Offers or exchange for 2m linear, rotator, WWII gear, Mr. DJ Skilton, 40 Mid Street, South Nutfield, Redhill, Surrey. Tel: Nutfield Ridge 2888.
- Butternut HF6V, American multiband vertical, brand new £85. Jaybeam quad eight, as new £35. Avanti PDLII, eleven metre quad beam, first class condition £45. Kenwood SP30 communication speaker, switched filters, brand new £30. AEA BT1 American handheld computerised Morse tutor, as new £45. Icom SM5 desk microphone, unused £25. All boxed with instructions, aerials, collect or carriage. Tel: 01-472 9058 evenings or weekends. ■ Eddystone EA12 160m - 10m. Some spare valves,
- used regularly, superb receiver £130 ono. KW204 160m - 10m. Some spare valves, £120 ono. Ideal separates combination for starter on HF. G4EUW. Tel: (020630) 3071.
- Complete radio shack. Trio R2000 plus VHF converter. Super star 360FM for 10mtr. ATU. CB radios. Portable B/W. Hitachi radio cassette TV combined. Speakers. Electronic components. 50ohms co-ax plugs. Sockets, horn speakers, power supplies, car home antennae, SWR 27megs and 1.8-30 filters. Hand microphones, maps, books, tape recorders, resistors, capacitors, frequency counters and lots more to see. Tel: (0202) 824890 evenings after 7pm.
- CB transceiver ST9 DX, FM, AM, LSB, USB, good condition £85. Stereo Hitachi cassette radio recorder, 4 bands new and boxed £150. Tel: 01-207

- Rare Collins UHF airband base station receiver. Covers 222.0 to 399.9MHz in 100KHz steps with no gaps. Frequency selection made easy by means of preset channels and rotary channel selector switch. Audio output 3 watts into 600Ω. Full range of remote control facilities available, in excellent condition and full working order with comprehensive maintenance manual. Just £99 + post including Discone antenna. Tel: (0482) 864313 after 4.30pm.
- Yaesu FT790R 70cm multimode. As new, forced sale. £240 ono. Tel: (0582) 62030. Weekends or 6pm
- Realistic DX150A 0.5KHz to 30MHz communications Rx. 4-band, mains or battery, £25. Cossor dualbeam CRO. £25. US Airforce BC453B Rx 190 to 550KHz (Q5'er) unused £20. Powerful horn-loaded loud speaker out-door type £25. 4-gang tuning capacitor for Marconi CR100 unused £5. 10p coinop 30A electric power meter variable tariff £20. Buyers collect. All prices ono. Carriage extra where items have to be sent. Leon Charlish, 7 Cranbourne Ave, Windsor SL4 4ES. Tel: Windsor
- FRG7 receiver, digital readout, 2.5 and 6KHz filters, FM, vgc with handbook, £130. MM2001 RTTY to TV converter, as new, £75, Global AT1000 ATU, as new, £20. Or sell the lot for £200. Buyer collects or pays postage. Steven Rake, 80 Cripps Ave, Tredegar, Gwent NP23PB.
- SX200 scanner with power supply, excellent condition £180 ono. Tel: (0443) 492973 (S Wales).
- Eumig 31XL sound/silent super 8 camera. Eumig super 8/standard 8 MkS 802D sound/silent projector. Kiron 80/200 zoom with Olympus OM1 body. All mint. Seagull 40 plus outboard, excellent. Acomms 27MHz 4ch radio control, unused. Exchange above, value for value for Icom 2m multimode base rig, Racal RA17, Eddystone 888 or WHY in multibanders with 2m module? Mint equipment only please. Icom Yaesu Trio preferred. Mr L R Williams, 37 Elm Drive, Brightlingsea, Essex. Tel: (020630) 4544.
- Hallicrafter SX28 receiver. Original unmodified condition £50. AVO signal generator, AM/FM 450KHz to 230MHz, excellent condition £40. Wanted, all types of valved receivers, age and condition not important, urgently require microwave parts especially for 10 and 14GHz. Glen Ross. Tel: (0203) 616941 (Coventry).
- Yaesu FR101D Rx with two and four metre internal converters fitted. AM, FM, CW and SSB filters. All 21 bands have crystals plus two extra crystals. Four fixed channel crystals fitted. Internal speaker. In excellent condition well worth £250 plus carriage. Tel: (0224) 643131 after 6pm.
- Hammurlund SP400SX complete with handbook, ex-Cunard, Queen Elizabeth, no mods, historic receiver \$200. Eddystone VHF receiver 770R coverage 19-165MHz £115. 'Call buoy' marine distress trans/rec unused (!) £125. Nicol, 5 Russell Hill, Purley, Surrey. Tel: 01-660 0794.
- Ham international Concorde 3, latest model, this mobile rig has everything, 2 months old, £190 ono. Golden Eagle 26-30MHz mobile linear amplifier, input 4-12W, output 150-250W, 2 months old - hardly used, £60 ono. Tel: Tim, Hull 802531, evenings only please.
- Complete ham station. Labgear LG300 Tx 150W, Eddystone 888A Rx, SWR meter, BC221 freq meter (mains operated), Tx/Rx switching unit, aerials, spare new 813 valve, complete set new valves for Rx, RSGB comm handbook, £150 ono. Gone QRT, G4AGY. G H Rippengill, 5 Bridge Farm Drive, Maghull, Liverpool L31 9AL. Tel: (051) 526 2782.
- Yaesu FRG7700 plus FRT7700 ATU mint condition in carton £240 ono. Eddystone 840C Eddystone EC10, £65 each, good condition. Wanted Eddystone 940 in good condition, will deliver and collect NE England, Tel: Sheffield 585937.

- Sell or swap complete 2m station, Trio 9000 multimode matching BO9, SP120, PS-20, mobile mount, 1/2 whip, Oscar type, gutter clip, base colinear 3 x %, rotator, beam, vgc. £475 or swap for FT77, Tentec Argosy or similar, WHY? Tel: Seaford (0323) 898515.
- Icom R71E receiver, virtually brand new, approx 10hrs use, with unused 12V dc adaptor £570. Dresslar active antennae, never yet used, £70, or exchange best Zeiss 10x50 (west) binoculars, balance in cash. Tel: 01-272 2465 any time.
- Dressler ARA30 active receiving antenna £45. Trio R1000 SP100 LS leads. Manuals 240/12V ex cond, £200. A Bradley, 2 Tenterden Close, Dorchester Road, Bransholme, Hull HU7 6BH.
- Communications receivers Trio, Lafayette, both complete with two metre converter, £65.00 ono each. Rotator AR1002, brand new, still boxed, £30.00. Buyer collects. Tel: John (0705) 261399.
- Exchange or sell reception set R107 ZA 3050 serial number 8406. Ideal 80 metre reception set would like Nato 2000 or very similar. Tom Howard, Brynhadford. Llanerchymedd, Gwynedd, Anglesey, North Wales. Tel: Llanerchymedd 762.
- VHF, UHF, FDK 750E and 430 expander 2m and 70cms mobile multimode FM SSB CW 1W & 10W, dual VFOs, repeater shifts, auto toneburst. Boxed, as new with handbook and mobile mount. Sold complete with diplexer and dual band mobile antenna £350. J Taylor G1EJE. Tel: Burntwood (05436) 72275.
- QTH with 60ft versatower. Bungalow with third bedroom as shack. Long garden OK for 1/2 wave top band. Double garage and 8ft x 24in heated greenhouse. QTHr OK. G4DYP. Tel: Burntwood (05436) 6139. Price £51,500, freehold. Chasetown, Staffs
- FDK 750E 2 metre multi-mode. £250 or will swap for FRG7700 or a good general coverage Rx. Ask for Rick, Tel: (0302) 26060.
- Radio-Electronics (American) March, April, May, June, July, November, December, 1983. Electronics and Wireless World January, April, July, August, September, October, November, 1983. Radio and Electronics World October 1982 to April 1985, excluding January February 1983. Ham Radio Today February, March, June, July, August, 1983, August 1984, April 1985. Television April, 1983 to April 1985 excluding May 1983. Offers per publication, not issue please. W M, PO Box 17, 23 Brentford, Middlesex TW8 9NF.
- Cabin cruiser less outboard for sale, or exchange 2m SSB transcvr, or 70cms transcvr. Boat has good grp hull, wood deck house need painting. Intruder alarm systems, assembled, tested, to clear£30 each unit or £25 each for six. P.G. Robins, G8BSK, 290 Priory Road, St Denys, Southampton SO2 1LS.
- One Trio JR310 receiver, good condition, £90.00 gets the 14, 7 and 3.5MHz bands. One SWL Lar omni-match ATU £30.00 and one Codar mains PR30 preselector good for 'dead' receivers ie receivers for less receiving, £10.00. Also one Revcone Discone £12.00. Tel: Wood, Clochen 378.
- G3WW seeks offers on aerial installation 56ft Western 3HD tower, 205BA hy-gain beam, Moseley 10/15 and 2x16 tonnas, Emoto heavy duty rotator, separate co-ax & Emoto 70ft feedlines to shack. Two 240 ac motors gearboxed raise/tiltover tower. Also 56ft x 4in dia, Ali mast in two sections guyed 2 x 3. Tel: (0354) 740255 QTHr.
- JVC PC-5L portable stereo hi-fi system. Includes radio-cassette, amplifier, tuner, cassette deck and speakers, can all be separated. 25 watts. Photo and aux terminals, twin telescopic antennae. FM MW LW SW, detailed manual included, cost £300, exchange for good hand-held scanner with airbands, ham and marine bands. Cannot deliver. Mr Scrase, 2 Queen's Rise, Ringwould, Deal, Kent CT14 8HJ. Tel: Deal 368284.

FREE CLASSIFIED ADS

- 2 metre FM Trio TR2300 with nicads, charger, mains power supply boxed £100. Eddystone RX770R, 19-165MHz good condition £100. Tower 3 section 65ft lattice hd £300. Contact Peter Eston Grange. Tel: (0642) 567249 10am-5pm, pref buyer collects.
- Icom ICR70 Rx, as new, only 5 months old £400. Also FRT7700 ATU £25. Scarab RTTY unit (MPTU1) including BBC Micro software £45. All 3 units still with boxes. Buyer to collect please. Tel: (0494) 40001 (evenings only).
- Dragon G4BMK RTTY transceiver, software with full instructions, only £6. Also 23 other Dragon games in good condition, all at less than half price. Good titles. Also 1 broken Dragon 32 for £20. Tel: Paul (0698) 285586 after 4.30pm.
- 600 valves, octal American, UX types, brits, 5 and 7 pin bases, pre-war and post war types. Sae for lists please. Have BL348M int pwr pack, mains. £50 or offers. AE Jeffrey, 42 Dennis Rd, Padstow, Cornwall PL28 8DF.
- RTTY free Creed 86R page printer plus tape punch in beautiful condition if you buy my American terminal unit (receive only). Full shift ranges, built in 2in monitor 'scope etc with circuit and loop supply unit. Yours for £45. Buyer collects. Also T20 ARC5, USA made 90 watt aircraft transmitter covers 80mtr band, great performer, yours for £25. Also RCA Nuvistors, new, plus bases £2 each. Nev Kirk G3JDK, 54 Allendale Road, Rotherham, Yorks S65 3BY. Tel: Wickersley 541606.
- IBM golf ball electric typewriter, as new, list price £840 with spare data golf balls and full box of 12 everlast ribbons. Will exchange for HF transceiver bands 1.8 to 30MHz inspection welcomed. 2nd hand Tx/Rx no obstacle, good working Tx/Rx is all that is required. R Haines, 24 Loyd Street, First Lane, Anlaby, North Humberside HU10 6UG. Tel: (0482) 658716.
- Realistic DX160 general coverage receiver, fitted connection for digital unit, £40. Onyce FC155 SWR/power/FS meter with digital frequency readout, £25. Mizuho KX2 antenna tuning unit £15. All in good condition with manuals and boxes. C Head, 34 Lyte Lane, West Charleton, Kingsbridge. Tel: (054 853) 500.
- Trio JR310 amateur receiver vgc £60. Would swap for Lowe SRX30 etc. I want general coverage Rx solid state. Prefer buyer to collect. Stan, 9 Park Square East, Jaywick, Clacton, Essex CO15 2NL.
 Swan 100MX, 80-10, SSB/CW transceiver. Drae
- Swan 100MX, 80-10, SSB/CW transceiver. Drae 24amp PSU, transmatch with Ezitune, junkers key, SWR bridge, wavemeter, dummy load, etc. Icom IC202, Packer W'meter, dummy load all in new to excellent condition, £375 ono. Will swap for a quality camera, scanning Rx or WHY. Tel: (0872) 70701 evenings.
- 'Panda Cub' Tx for buying or copy. Your price. Dennis GW2BLW, No9 Lon Cymru, Llandudno, Gwynedd LL30 1SJ.
- FT726R 2m, 70cm, sat, duplex, brand new, just two weeks old, unusual reason for selling it. Will consider part exchange for lap computer like NEC PC8201 plus cash or ring with a firm offer. Buyer to collect or arrange collection. Peter, tel: Witnesham 526, between 8am and 9pm.
- Cobra 148GTL, 360 channel, 27MHz, AM, FM, SSB, CW, as new, still boxed £100 ovno. Avanti Spitfire 27MHz, 3 element beam, never used £25. Tel: (0246) 410409 between 9am-4.30pm Mon-Fri.
- Tel: (0246) 410409 between 9am-4.30pm Mon-Fri.

 Wartime Admiralty radio working but needs some attention £60. Tel: (0622) 861998 evenings.
- AR88D new genuine S-meter £10. R444 VHF AM/FM S-meter etc, £45. Tuning units 36MHz to 12GHz, £35 ea. Also R5032A VHF Rx 100MHz to 156MHz. National HRO receiver, spare new HRO, 697 power unit, various laboratory test instruments. Bob Wright, 249 Sandy Lane, Hindley, Wigan WN2 4ER. Tel: (0942) 55948.
 80m QRP transceiver, VFO. Also 20m QRP
- 80m QRP transceiver, VFO. Also 20m QRP transceiver, VXO. Both CW. Homebrewed to good standard. £35 each. J Jocys, 28 Vaudrey Drive, Timperley, Altrincham, Cheshire WA15 6HQ. Tel: (061) 969 0619 -
- Robot 400 SSTV scan converter fitted professionally with interface, three memory boards, enabling frame, sequential colour as well as B/W transmit and receive, details for 4x3 aspect ratio and line sequential mods not yet fitted, £450 ono. Also Robot 800 computer communication board,

- self contained RTTY 45 to 100 bauds, ASC11 110 bauds, morse 0-99wpm, send and receive, also SSTV character generation, £250 ono. R I Clews G3CDK, 153 Boundary Rd, Wallington, Surrey SM6 0TE. Tel: 01-647 1866.
- 100 watt audio amp including transformer £35. 3A 12V Farnell PSU £15. Radcoms, Practical Wireless, component data books etc, inquire for details. Transformers 100V, 6.3V, 170V-200V etc, 240V-115V, 12V, plus large heat sinks. Various meters, boxes, also 50 x 35 x 20cm metal box£8, and 45 x 19 x 30cm £5, plus others. FM broadcast tuner head £3. Valves inquire for details. Buyer collects. Simon, 8 Ripon Row, Halton Lodge, Runcorn, Cheshire WA7 5YT. Tel: (85) 77075.
- Exchange photocopier complete with 64 rolls of paper, loads of ink and toner, with two machines for spares. Electronic organ Bomptemti old type. Would consider anything to do with amateur radio or WHY. Tel: John (0705) 261399.
- SB102 Tx/Rx P/S + spkr + mike, perfect clean working order £200 ono. AR88LF clean, undamaged, f/panel working £55. 24V-28V dc 10amp Gresham P/S, £15 as new. D C Brightman, 34 Caledonian Road, New Bradwell, Milton Keynes, Bucks. Tel: Milton Keynes 314095.
- Amateur Radio and Ham Radio Today. Every copy since day one, mint. Offers or swap for any ham gear WHY? Need 2m multi-mode. Cash adj. D M Seager, GW2BLW, 9 Loa Cymru, Llandudno, Gwynedd LL30 1\$J.
- 65ft three section lattice tower HD £300. Tel: (0642) 456327 weekdays 10-5pm.
- Yaesu FT290R in excellent cond. C/W hand mic, nicads, charger, auto power lead, £180 ono. Also J-Beam C5 2m antenna + 10m of UR67 co-ax, £20. Tel: Stone (Staffs) (0785) 816055.
- Yaesu FT102 HF Tx/Rx. Micro Modules transverter 2 metres, mint condition in original boxes. Fifty hours use since new 12 months ago. AM/FM board fitted, £650 ono. Can deliver 100 mile radius. Tel: (0946) 65475.
- Cobra 148GTL, 27MHz transceiver AM/FM USB LSB CW. Hardly used, still boxed. £100 ono. Plus Avanti Spitfire 27MHz, 3 element beam, never used, £25 ono. Will swop for any two metre equipment. Mr C Sawyer, 6 Purbeck Court, Sheffield. Tel: (0246) 410409 between 9-5.00.
- FRG7 MK1, immaculate, no mods, manual, ATU, digital clock, also 3 books, 1100 Q&A for RAE, amateur radio, Morse code. Buyer to collect, £160 cash ono. Tel: (0422) 53979.
- Tower 30ft heavy duty telescope with winch, ready for pick up near Bath, £190, as new. 30 watt linear MML144/30 1W or 3 watts in with pre-amp £40. Advanced Morse trainer MMS2 talk back group length one five fifty, words per minute 6 to 32 words numbers etc, £100. Tel: (0761) 415746.
- Reace UH-74 detachable head, 50MHz, 144MHz, 430MHz, VSWR and 10 watt max power meter, cost £29 only £15 ono. Also Heil EQ300 microphone equalizer, boost your audio, wired to suit Yaesu 8 pin. Cost £65 only £30 ono. Both as new, both \$100 pin. Both £40. Tel: 01-247 5007 day only
- surplus, both £40. Tel: 01-247 6097 day only.
 Signal generator VHF and UHF FM/AM GWO only £70.00 by Marconi. Pye pocket phones PF1 Tx and Rx complete with batts only £25.00. Pye PF70 three channel UHF portable with batt only £55.00. Pye PF6 vehicle adapter £25.00. Pye PF1 Rx, batts 9 volt, yellow ni-cads, five for £2.00. Assorted HC6U xtals 50p per bag. Write J Hamilton, £5 Thornham Close, Armthorpe, Doncaster, S Yorks.
- R600 comm receiver, ten months old, mint condition, hardly used, £230. AR22 pocket PLL Rm receiver, complete with charger and rubber duck antenna, 18 months old, £50. T M Clayton, 10 St Nicholas's, Bracon Ash, Norwich, Norfolk, NR14 8HG. Tel: Mulbarton 78120.
- Nato 2000 usual frequencies, £120. FT707 in good condition, PSU, ATU, £475. Tel: (0283) 221870.
 Metal fayre 16 ele cross yagi 70cms brand new £40 ono. 13cms, 2C39/7289 PA cavity all brass (per G3VVB) £50 (beautifully made). BBC B DFS ROM £10. BASIC I ROM £5. Teac 55E 200K s/sided 40/80 track disk drive (cased etc) £135 ono. Paul Chamberlain, 9 Goffs Close, Crawley, West Sussex RH11 8QB. Tel: (0293) 515201.
- Tandy CB handheld rig with extension pre-amp mike cost £127, my price £65. Amstrad 901 legal FM CB £15. CB SWR meter and extension speaker £5.

- Both power supply bremi new £10. 27MHz CB preamp 15dB gain £10. 44MHz crystals for two metres £1.50 each. Wanted: 934mHz CB rig, SWR meter, aerial, two metre handheld G146A AOR-22 FT-202 AR-240 or similar. Tel: 01-946 2967.
- Hewlett Packard 140A scope with 1400A diff amp and 1422 timebase plugins £150 ono. Would consider p/x for smaller D/B scope. Metrosound ST20 stereo amp £20 ono. ICE 680R multimeter £20 ono. Tel: (031333) 2610 after 6pm.
 Datong ASP processor £60. Yaesu SSB filter to
- Datong ASP processor £60. Yaesu SSB filter to suit 101, 901, 902, type XF8-9HS £10. QRO valve QV08/100 offers, base ant: 10-80m complete all coax etc £40. Crystals to suit Yaesu rigs for 11m £6. 3 band Rx with built in recorder £15. Any 70cms Txcvr? Have lots for px or swap, gen cov Rx VLF to 32MHz, govt spec, offers or swap. Martyn Bolt, 112 Leeds Road, Mirfield, West Yorks WF14 0JE. Tel: (0924) 495916.
- Kenwood Trio TW4000A 25 watts on 144/6 and 430/40H FM mobile, 12 months old. Only used at base on LP. Excellent dual band rig. Now gone multi-mode, so surplus to requirements. Save over £100 on today's price. £425 complete in original packing. G2ATK, 8 Holloway Drive, Pershore, Worcs. Tel: Pershore 553735.
- KW2000A transceiver complete with matching power unit and manual, good condition £100. To inspect and collect tel: (0532) 674766.
- Microwave Modules 432MHz, 10W in 50W out linear, £90. Part built LMW 23cm transverter £40 ono. CX5200 coaxial relay, £18 ono. All carriage extra. Andrew G6HEL. Tel: Milborne St Andrew 301.
- SWL station all equipment in mint condition and boxed. Comprises R2000 HF recvr £395. VHF converter £110. CWR610E RTTY decoder £160. 9in video monitor £70. KX3 ATU £40. SP230 speaker with audio filters £40. Plus HF5 vertical £50. VHF discone £20. Recvr is fitted with NB 500Hz CW filter. An ideal all mode SWL station. Only reason for sale, don't have time. Tel: (0436) 71262.
- Complete two metre station. Trio 9000 multimode, scanning mike, mobile mount, matching BO9, SP-120, PS-20. Mobile ½whip, gutter clip and cable. Base 3 x ½ colinear. Rotator with control box and cable. 8 ele yagi. Good condition, seen working, £475 no offers. Reason for sale, going all HF. GOAMH. Tel: (0323) 898515.

WANTED

- Can anyone provide young amateur with details or circuit diagram of micro/miniature, single channel, radio control transmitter 27MHz band. Limited range 200 metres only. Push button operation on/off. Power from miniature battery. As alternative, anyone wishing to provide same made up. Cash paid. John Day, 417 Alcester Road South, Kings Heath, Birmingham B14 6ES.
- Pye PF1 Tx/Rx Xtalled for RB14. Also PF1 Tx/Rx, nicads wanted, good price paid for PF1s in vgc. Also required: PF1 Tx/Rx Xtal for RB6 or RB10. Steve Balon G1HAW, 18 Knowsley Street, Leigh, Lancs WN7 4ER. Tel: Leigh 675445 after 7pm.
- Short wave Rx in gwo. FRG7 Trio 600 or WHY? Swap for 26in Ferguson Colorstar transistor TV, sliding doors, legs, gwo. Codar PR30 RF preselector, as new. Swap 2 metre ATU LAR SEM or sim, or 2 metre base ant. Mr Aldridge. Tel: 01-200 3825.
- Bug keys for use by dedicated CW operator and collector. Any semi-automatic keys by McElroy, Vibroplex etc. Any age, any condition. Top price paid for pre-war bugs. Philips PM3200 scope service manual or copy. G3TSS. Tel: (043) 471 3125. Cabinet for RA17L receiver. Also RA121 SSB
- Cabinet for RA17L receiver. Also RA121 SSB adaptor with CRT tuning indicator. Also interested in any other Racal equipment plus literature on Racal products. Mr Greetham, 10 Hillman House, Smithford Way, Coventry Tel: (0203) 26252.
- Exchange 8HP Mariner standard shaft outboard with remote control box. Only 10 hours use. Require good quality general coverage communications receiver or 2m transceiver. Cash adjustment if required. Chris Cole. Tel: Beaconsfield 77401 evenings.
- Instruction or operator's handbook or manual for a Griffin & George double beam oscilloscope, valve model. Or, if possible, the address of the manufacturer. All costs incurred I will reimburse. Tel: (0254) 74241.

FREE CLASSIFIED ADS

- 10m-90m multi-band vertical antenna, exchange for a Sharp 7100H direct drive turntable and a JVC T-X6L quartz synther tuner. Tel: (0443) 755876.
- Companion SSB 2m transceiver to Icom 210, in mint condition. See For Sale advertisement for swaps. Mr L R Williams, 37 Elm Drive, Brightlingsea, Essex. Tel: (020630) 4544.
- National Panasonic DR49 digital general coverage receiver. Also Yaesu YK901 keyboard. Tel: Colchester 394336.
- Eddystone 770R 19-165MHz or other VHF Rx, not scanner or old ex WD. Tel: Milton Keynes 314095. New mains lead for projector 9R-59DS wanted, or in exchange for Zenit-E with 50m and Pentacon 2.8/135, Konica C35 automatic 35mm 1-2.8, National PE1-405, computer flash, Leningrad meter. Also Beta II 35mm enlarger with F 50mm, 1.35, Gnome lens, red filter, all good condition. Will swap above for rig, FRG7 or Yaesu F50B. Also have a Eumig 501, going, needs new belt only, good condition, it will take super 8, singles, standards. Norman Beadsworth, 34 Heron Way, Clooney, Est Waterside, Londonderry, N Ireland. Tel: 46871 after 7pm.
- Exchange 88MHz toroidal inductors, some open, some encapsulated, for valve type RF chokes 2.5MHz 100mA or similar. Tel: Horringer (Suffolk) 441.
- Eddystone 888 circuit diagram and alignment instructions. Will pay postage. A N Sneath, 80 South Street, New Whittington, Chesterfield, Derbys S43 2AB.
- VLF receiver, age does not matter. Also 3 or 4 gang 500pF variable capacitors. Selling Codar preselector PR40, £8. Please write: Marris, 35 Kingswood House, Farnham Road, Slough, Berks SL2 1DA.
- Eddystone speed key and Eddystone S-meter in black crackle case. Buy or borrow service manual for Eddystone 888A Rx. Parker G3PKR, 21 Lundy Drive, Hayes, Middlesex UB3 4ES. Tel: (0895) 36372, 9-5.30.
- Icom IC240 FM tovr in good condition. Price and details to W G Jones GW4KJW, 24 Underhill

- Crescent, Abergavenny, Gwent NP7 6DF.
- Circuit diagram or manual for an Airmec 201A modulation meter. Your expenses paid. Also circuit diagram needed for an Airmec 301A millivoltmeter. If you can help, please contact GBRSZ. Tel: (0522) 792495, or write to: 2 Lintin Close, Heighington, Lincoln, Lincs LN4 1RW.
- Celestion speaker wanted: 30hm elliptical (3.5in x 7in) red transfer on back 'Celestion made in England', and has ridged lines radiating from centre of diaphragm. Pale bronze/yellow colour. Price negotiable. Please contact Mark, G4RGB QTHr, or tel: (0634) 30822.
- Fact or service sheets for DR48 commun receiver. National Panasonic or anything that will show how to use it correctly. Mr G Evason, 73 Hartshill Road, Oakengates, Telford, Shropshire.
- FT757GX, cash waiting. Will collect within reasonable distance. G1JRS. Tel: (0253) 57784 after 6pm.
- Datong D70 Morse tutor. Reasonable, for OAP hobby. Tel: Stubbington (Hants) 661495.
- New starter hoping to listen in, requires any info whatsoever on a B46 receiver. Ps it's not very well. P H Wilson, 15 South Parade, Weston Point, Runcorn, Cheshire WA7 4HZ. Tel: Runcorn 61341.
- FT902DM: have PS430 or Yaesu 2m xverter module to p/x if possible. Cassette unit for Commodore computer. Tel: (0625) 527250.
- Taylor valve tester model 45A. Could anyone supply me with handbook for the above, or details of circuit selector settings for valves please? Bryan Tel: Cheltenham 44004
- Plessey PR155 comm receiver. Details, price, tel: (0694) 723860.
- ATU for gen cov rec. G F Samson, 1 Bellever Close, Princetown, Devon PL20 6RT.
- KW2000B/E, must be in good condition. G0AXZ. Tel: Bardon Mill (Northumberland) 467.
- Drake transmitter model 2NT wanted. Must be in reasonable condition with xtals. Also need matching Drake VFO but will consider any stable commercial VFO. Dave Word G4YYW, 255 Overdale, Scarborough. Tel: (0723) 583446.

- 10 metre multimode (convertible CB rig considered). Also HF SSB gear, KW2000, G2DAF, homebrew or faulty equipment considered, providing complete and in good mechanical order. Also Triband Yagi 2 or 3 element VVM with RF probe 150MHz counter. Tel: Roger GW4BID. (065671) 8963 after 6pm.
- Exchange Tandy colour computer plus computer cassette recorder for Trio TR2300 FM 2 metre transceiver. Would consider Trio TR7800 with cash adjustment. D K Matheson, 2 St John's Rise, Restavon, Berrys Green, Biggin Hill, Kent TN16 3AT.
- Yaesu FT757 in May/June 1985. Will consider perfect, down to soiled, scratched, ex-demo or slightly defective example. Cash. May require ATU in exchange/cash adjustment, for 10 metre FM converted CB. G4YSS. Tel: (0723) 863137 evenings, weekends.
- Early radios of 1930s and 1940s, including transmitters and receivers. Also old books, trade catalogues and magazines. I am also interested in corresponding with people with similar interests in the UK. I have a special interest in early radios used in outback Australia. Barry Prior, 316 Camberwell Road. Camberwell. 3124 Australia.
- Reel to reel video tapes for Shibaden video tape recorder type SV-610. Also manual and circuit for SV-610. Also wanted: American WWII aircraft transmitter type BC375 or BC191. Tel: Wickersley 541606.
- Scrap or non-working AR88 chassis or any parts, valves for same. Urgently want genuine S-meter but any to fit will do. Also very urgent: details of how and where to connect S-meter to AR88. Also 2 metre co-linear and any converters, eg 2 metre 70cms 4 metre, 6 metre at any IF output. Please, someone must have broken or disused AR88 laying around. I will collect or pay delivery and costs and answer all letters. Reasonable price please for SWL. Above articles in any condition accepted. Phone and leave message: Barnsley 747191, or write: 1 Silkstone View, Platts Common, Barnsley, South Yorks.

FREE CLASSIFIED AD FORM

Send to: Amateur Radio Classified Ads · Sovereign House · Brentwood · Essex CM14 4SE								
Classification: (tick appropriate box) If you want to insert ads under more than one classification use separate sheets for second and subsequent ads								
For Sale Wanted								
USE BLOCK CAPITALS (One word per box) To avoid mistakes please write clearly and punctuate your ad								
Name/Address Postcode/Telephone								

USE SEPARATE SHEET FOR MORE WORDS

Ensure that you have included your name and address, and/or telephone number

CONDITIONS: Ads will be published in the first available issue on a first come first served basis. We reserve the right to edit or exclude any ad. Trade advertisements are not accepted



R J PRODUCTS

9 Somers Rd, Welham Green, Hatfield, Herts AL9 7PR 07072 69334

VIDEO RECORDER THEFT!!!

VALUGUARD

Although designed to protect Video Recorders, the VALU-GUARD can protect any valuable, ie computer, TV, Ham £27.50 Radios etc.

CAR THEFT!!!

IMOBILIZER

(Neg chassis Petrol engines only). This unit connects into the ignition system of a vehicle and will only allow it to start after a 'Personal' trigger has been operated. It also resets itself automatically after the ignition has been turned off for 20 seconds. £15.20

TRADE ENQUIRIES WELCOME ALL PRICES INCLUDE P&P SAE FOR DETAILS PROPS RT + VEL WAGSTAFFE

USED EQUIPMENT CENTRE

★ Buying/Selling? ★
RCQ Electronics for the Best Deal. T
Hornchurch 55733 or send SAE for current list, Tel:

RCQ Electronics, 65 Cecil Avenue, Hornchurch, Essex

PNP Communications Modular terminal units for

RTTY - MORSE - AMTOR

PL1 RTTY mod/demod£14.50k	£18.50a
MF1 Morse demod £12. 50k	£18.50a
FP1 Power supply/amp£11.50k	£14.50a

a = assembled PCB, k = kit of parts. Software available for — Dragon VIC20 CBM 64 BBC Amstrad CPC464 Acorn ATOM. Please ADD VAT at the current rate.

ACCESS & VISA welcome

62 Lawes Avenue, NEWHAVEN East Sussex BN9 9SB Telephone (0273) 514465 LARGE SAE for full Catalogue

MORSE TUTOR

£4.00 on cassette. £6.50 on microdrive or floppy disc for Sinclaire Spectrum QL/BBC. 4 to 18 words per minute, variable spacing, variable groups of random letters, numbers or mixed; Random sentences, own message, single characters and variable pitch. Feedback on screen, printer, or speech (Currah Microspeech 48K Spectrum only).

WD SOFTWARE (A.R) Hilltop, St. Mary, Jersey, C.Islands Telephone (0534) 81392

OSI Carde

Printed on white or colour gloss cards, printed to your own design.

Please send SAE for sample to:

Caswell Press
21 Homethorpe Ave, Redhill, Surrey
Tel: (Redhill) 71023

XXX ADULT VIDEO CLUB

For the genuine adult films. Available only from ourselves. Ring

0924-471811 (24hrs)

For the intimate details or write **ADULT VIDEO CLUB** P.O. Box 12, Batley, W. Yorks.

WANTED

Test equipment, receivers, valves, transmitters, components, cable and electronic scrap and quantity. Prompt service and cash.

M & B RADIO 86 Bishopsgate Street. Leeds LS1 4BB 0532 435649

USED AMATEUR EQUIPMENT?

I BUY, SELL & EXCHANGE! My low overheads mean the best Possible Deal for YOU!

Whether Buying or selling Phone Dave on HORNCHURCH (040 24) 57722 ANYTIME, or send SAE for latest list to:

GATNY ELECTRONICS

132 Albany Road, Hornchurch, Essex. RM12 4AQ. New Equipment Supplied at Competitive Prices! Marine Radio also Bought and Sold.

This method of advertising is available in multiples of a single column centimetres -(minimum 2cms). Copy can be changed every month.

RATES

per single column centimetre: 1 insertion £7.00, 3 — £6.60, 6 — £6.30, 12 — £5.60.



AMATEUR RADIO SMALL AD ORDER FO	RM
---------------------------------	-----------

AMATEUR RADIO SMALL AD ORDER FORM
TO: Amateur Radio · Sovereign House Brentwood · Essex CM14 4SE · England · (0277) 219876
PLEASE RESERVEcentimetres bycolumns
FOR A PERIOD OF 1 issue 3 issues 6 issues 12 issues
COPY enclosed to follow
PAYMENT ENCLOSED: (Add 15%VAT) £ — Amateur Radio. Overseas paymen by International Money Order
CHARGE TO MY ACCOUNT
COMPANY
ADDRESS
SIGNATURETELEPHONE
C P I



VHF/UHF ABSORPTION WAVEMETER 120-450 MHz. Extremely sensitive. Low-profile quires PP3 bettery £24.95



HIGH PERFORMANCE RF FILTERS

SLIMLINE, ATTRACTIVE APPEARANCE
Used by British Telecom, Thorn-EMI, ITT, Telefusion, Granada

Model RBF1-70cms Notch Filter (inner only)

CC.75

Model BB1 Braid Breeker

Also aveilable, 3 High Pass models and a "Radar Blip" filter for VCRs. Please send A6 or C4 stamped addressed envelope for filters data sheet and price list.

filters data sheet and price list.

All items are menufactured by AKD in UK and cerry a two year guarantee plus 14 dey money back promise (no reason required).

Items usually despatched within two days from receipt of order. Prices include VAT, postage & packing.

(Prop.) J.W. ARMSTRONG

ALSO AVAILABLE FROM MOST LEADING AMATEUR RADIO DEALERS

HEATHERLITE MOBILE MICS Made to help you drive safely

Reasonably priced to suit your rig, head/ neck band, electret mic, control box, variable mic gain, scanning buttons, plug fitted - superb quality. Priced from £20.50inc

FULLY GUARANTEED

Ring for Details - Heather G8SAV (0401) 50921

PROFESSIONAL POLICE, FIRE, PUBLIC-SERVICE: pocket size monitor receiver.

54-176MHz VHF plus 10m Amateur Band (11m-CB on request) + Aircraft, Excellent sensitivity, on request) + Aircraft, Excellent sensitivity, Integral VFO, Squelch provision, Whip Antenna etc. Tunes all your local 2-way VHF activity and more! Complete with accessories and frequen lists @ only £24.95 post paid. CWO - CO welcome. Satisfaction or money refunded.

D TAYLOR (Dept ARM6), 8 EMMERSON STREET, CROOK, CO. DURHAM. UK.

YOU ARE UNDER STARTERS ORDERS.

For the biggest Mobile Rally in the South of England on July 14th 10am to 5pm at the Brighton Race Ground. Huge 'Bring & Buy Stall', 20,000 sq ft under cover exhibition area, plus attractions for the XYL and children, restaurant facilities. The Rally which caters for the whole family. Talk In S22 and 3.5MHz. Admission £1 children free if accompanied by an adult. For further details ring

SERVICE MANUALS

For ANY Age, Make or Model of Electronic Equipment, Amateur Radio, Vintage Wireless, Test Equipment, Old Ministry Equipment, Audio, Televisions, Colour and Mono, Video Recorders, Radiograms etc..etc. Thousands stocked.

SAE enquiries and quote BY RETURN

MAURITRON TECHNICAL SERVICES,

Dept AR, 8 Cherry Tree Road, Chinnor, Oxon, OX9 4QY.

DW ELECTRONICS G3 XCF

Amateur Radio Supplies
71 Victoria Rd. Widnes

Open Mon-Sat 9:30-6 (closed 1:00pm Thurs) We supply Yaesu, ICOM, Tonna, Jaybeam, Microwave Modules, Datongs etc

NEXT ISSUE ON SALE Thursday 27th June

BOOTH HOLDINGS — BATH

For all radio requirements Open 9.30am 'til 9.00pm Tuesday until Sunday 24hr Ansaphone Service

Tel: 02217 2402

THE PERFECT COMPLEMENT TO AMATEUR RADIO

Packed with construction projects and the latest technology plus pages of readers' classified ads



Take out a POST- FREE (UK) sub while offer lasts

- Delivery to your door by publication date each month
- Inflation proof price guaranteed for 12 months

On sale NOW at your newsagent and at equipment dealers

RADIO & ELECTRONICS WORLD	SUBSCRIPTION ORDER FORM
To: Subscription Department • Radio & Electronics World • 513 London Road • Thornton Heath • Surrey • CR4 6AR. Tel: 01-684 3157	PLEASE SUPPLY: (tick box) for 12 issues, all rates include P & P Inland World-Surface Europe-Air World-Air £11.80 £13.10 £19.20 £25.90
NAME	PAYMENT ENCLOSED: Cheques should be made payable to Radio & Electronics World. Overseas payment by International Money Order, or credit card.
ADDRESS	CREDIT CARD PAYMENT
Postcode	Signature

ADVERTISERS INDEX

Centre Electronics20	Number One Systems 30
PM Components 4/5	Radio Society of Gt Britain 13
Dewsbury60	Rainbow
Edwardschild7	D = \A/
	Scarab Systems31 South Midlands Com 16/17
C M Howes 37	Technical Software7
Keytronics 8	Thanet Electronics 32/33 Timestep
Marco Trading59 Microwave Modules41	R Withers2/7
Mutek31	Wood & Douglas7

RADIO

ADVERTISING RATES & INFORMATION

DISPLAY AD RA		series rate	s for consecutive insertion	s	
dopth mm x width mm	ad space	1 issue	3 leeues	6 isoues	12 leeues
61 x 90 128 x 90 or 61 x 186 128 x 186 or 263 x 90 263 x 186 263 x 394	ls page l4 page l2 page l2 page 1 page double page	£66.00 £115.00 £225.00 £430.00	£62.00 £110.00 £210.00 £405.00 £780.00	£59.00 £105.00 £200.00 £385.00 £740.00	£53.00 £92.00 £180.00 £345.10 £680.00

COLOUR AD RATES	colour rates exclude cost of separations	series rates for consecutive insertions			
depth mm x width mm	ad space	1 issue	3 Issues	6 legues	12 lasues
128 x 186 or 263 x 90 263 x 186 263 x 394	1/2 page 1 page double page	£305.00 £590.00 £1,130.00	£290 00 £550 00 £1 070 00	£275.00 £530.00 £1.010.00	£245.00 £470.00 £900.00

Covers Bleed Facing Matter Outside back cover 20% extra, inside covers 10% extra 10% extra [Bleed area = 307 x 220] 15% extra **SPECIAL POSITIONS**

DEADLINES			*Dates affected by public holidays	
Issue	colour & mono proof ad	mono no prook & small ad	mono artwork	on sale thurs
Jul 85	30 May 85	5 Jun 85	7 Jun 85	.27 Jun 85
Aug 85	27 Jun 85	3 Jul 85	5 J ut 85	25 Jul 85
Aug 85 Sep 85 Oct 85	25 Jul 85	31 Jul 85	2Aug 85	22 Aug 85
Oct 85	29 Aug 85	4 Sept 85	6 Sept 85	26 Sept 85

CONDITIONS & INFORMATION

SERIES RATES

An ad of at least the minimum space must appear in consecutive issues to qualify for series rates. Previous copy will automatically be repeated if no further copy is received.

A 'hold ad' is acceptable for maintaining your series rate contract. This will automatically be inserted if no further copy is received.

Display Ad and Small Ad series rate contracts are not interchangeable.

If series rate contract is cancelled, the advertiser will be liable to pay the unearned series discount already taken.

Except for County Guides copy may be changed monthly.

No additional charges for typesetting or illustrations (except for colour separations).

For illustrations just send photograph or artwork. Colour Ad rates do not include the cost of

PATMENT
All single insertion ads are accepted on a pre-payment basis only, unless an account is held.
Accounts will be opened for series rate advertisers subject to satisfactory credit references.
Accounts are strictly net and must be settled by the publication date.
Overseas payments by international Money Order or credit card.

POR PURTHER INFORMATION CONTACT
Amateur Radio, Sovereign House, Brentwood, Essex CM14 4SE (0277) 219876

Commission to approved advertising agencies is

CONDITIONS

10% discount if advertising in both Ameteur Radio and Radio & Electronics World.

A voucher copy will be sent to Display and Colour advertisers only.

Ads accepted subject to our standard conditions, available on request.

TRA VISA TRANSISTORS 0.30 BC107 0.30 AorB 0.34 BC108 0.34 BC108 0.38 ABorC 0.26 BC113 0.40 BC114 0.28 BC115 BF224 BF224J BF240 0.20 0.16 0.20 0.20 0.44 0.68 VIDEO PROJECTION UNIT Price (£) Price (E) 0.60 0.82 0.63 0.66 0.87 0.40 0.72 4.75 0.44 0.47 BR103 BF241 1.76 0.38 0.42 0.86 0.86 0.92 0.34 0.34 Supplied complete with Projector, Tuner and Screen. BD237 BF244 BRY39 BF244 BF244A BF244C BF245A BF254 BF256 BF257 BF258 BRY56 BRY61 BSS17 BSS27 BSX19 BSX20 BSX59 2N3772 2N3773 0.32 BD238 BD241 0.50 PRICE: Normally over £2,500 BY199 BD241 BD244A BD244A BD375 BD410 BD434 BD436 BD437 BD438 BD439 BD507 BD507 BD508 OC72 OC200 OC202 ORP12 R2008B R2010B 0.82 0.88 2.48 2.20 0.85 1.50 1.52 2N19904 2N19904 2N19904 2N19294 2N191294 2N19129 2SC11729 AC142K 0.48 0.48 0.48 0.48 0.42 0.48 0.44 0.50 0.88 1.10 1.10 0.43 BC116 0.10 0.10 0.99 0.14 0.12 0.12 0.14 0.30 0.32 0.32 0.12 0.12 0.12 BY206 0.24 0.24 AC151 AC152 AC176 AC176K AC187 AC187K AC188 AC188K AC40 AD142 AD143 AD149 BY207 BC117 BY2104-000
BY2107-000
BY2107-000 BC118 BC119 BC125 BC140 BC141 BC142 BC143 BC147 A or B BC148 A or B BC149 0.25 0.26 0.30 0.26 0.30 0.88 0.24 0.22 0.47 0.23 1.18 0.42 0.80 0.30 0.40 0.30 0.40 0.30 0.40 0.30 Vert + Horiz BSX59 BSX76 BT100A/02 BT101/300 BT102/300 BT102/300 BT102/300 BT108 BT108 BT109 BT116 BT119 BT119 BT119 BT119 0.82 BF259 BF262 BF263 BF270 BF271 0.29 0.94 1.18 1.28 1.38 1.68 1.50 1.30 1.18 1.28 3.62 3.62 0.68 | BF259 0.78 | BF283 0.68 | BF270 0.68 | BF271 0.53 | BF273 0.54 | BF274 0.46 | BF323 0.56 | BF336 1.28 | BF335 2.10 | BF355 2.38 | BF355 2.10 | BF367 0.56 | BF450 100R to 1M 10p, 100 for £8.50 CERAMIC CAPACITORS R2010B SHG1 5 TAG1/100 TAG3/400 TIC44 TIC45 TIC46 0.40 1.40 1.78 All 50V All 50V:
1p to 10 of 4p each, 100 for £2.75

COPPER WESE

Tinned + Enamelled Copper Wire
2oz reels, 14 to 38 sug £1.00 per reel
ZENER DIODE
400 m/w 3v to 75v 8p each, 100 for £8.00
1 watt3v3 to 200v. 15p each, 100 for 0,30 0.08 0.10 0.08 0.10 0.09 0.10 0.10 0.30 0.30 0.30 0.12 0.12 0.14 BD509 BC548 BC549 1040 BD510 0.70 0.70 0.46 0.54 0.60 0.83 0.72 0.46 0.52 0.80 0.80 0.80 0.80 0.80 0.80 BD510 BD517 BD520 BD699 BD707 BDX18 BDX32 BF115 BF117 TIC106A TIP30A TIP31C AD161 0.12 0.18 0.15 0.12 0.12 0.27 0.15 0.17 BC550 BC550C BC557 BC558 BCX34 BCY70 BCY71 BCY72 BCZ10 BCZ11 BD124P BC130Y BD131 BC157 BC158 2.70 1.46 0.63 0.63 1.08 0.88 1.20 0.30 2.88 0.74 0.76 2.88 0.73 2.10 AD161/162 AF106 AF116 AF115 AF116 AF117 AF121 AF122 AF123 AF126 AF126 AF128 AF128 AF129 AF129 AF129 AF139 AF TIP32 TIP32C TIP33A TIP34A TIP41C BC159
BC160
BC161
BC168
BC168B
BC169C
BC170
BC171
A or B
BC177
BC178A
BC177
BC178A
BC177
BC178A
BC182
AB or C
BC1801
AB or C
BC181
AB or C
BC2121
AB or AB or C
BC2121
AB or B 3.02 1.30 0.90 1.15 BT121 BT138/600 C12.80 PUGES QB 20mm 100 MA to 6.3A: 6p each, 100 for £3.50. Slow Blow 20mm 100 ma to 200mA: 20p 100 for £15.00. 20mA to 800mA: 12p 100 for £7.50. 1A to 6.3A: 10p 100 for £6.00 BT151||560R BT151/300R BTY79/400R BU100A BU104 BU105 0.54 BF422 0.82 BF450 0.38 BF457 0.40 BF458 0.42 BF459 0.38 BFR39 0.16 BFR40 0.23 BFR41 TIP41G TIP42A TIP47 TIP110 TIP2955 TIP3055 TIS43 TIS88 0,18 1.68 1.46 0.80 0.68 0.34 0.34 0.36 0.36 0.38 0.38 1.80 0.51 0.65 1.65 0.45 BF119 BF120 BF123 BF125 BF127 BF152 BF154 BF159 BF160 BF167 BF177 BF178 BF177 BF178 BF179 BF180 BF181 BF182 BF183 BF184 2.80 2.30 1.20 1.56 1.80 1.75 1.25 1.80 1.38 0.10 0.10 0.08 0.08 0.12 BU105/02 LED.'s
Red:3mm +5mm 10p each, 100 for
C\$.00; Yellow:3mm +55mm 13p each,
100 for £10.00; Green:3mm +5mm 13p
each, 100 for £10.00
Prices include counting clips
SPECIAL OFFER
Containing over two thousand words.
Transmitters, Frequencies, Dials, Letters and Symbols etc. Three for £3.75. 0.16 BFR40 0.23 BFR41 0.40 BFR51 0.24 BFR62 0.23 BFR62 0.25 BFR62 0.25 BFT41 0.42 BFT43 0.30 BFW10 0.32 BFW10 0.32 BFW40 0.38 BFX29 0.38 BFX29 0.38 BFX30 BU124 BU126 BU133 BU204 BU205 .25 0.20 0.22 0.09 0.09 0.09 0.09 0.10 0.10 0.12 0.10 0.15 0.16 0.90 1.98 0.60 0.54 0.88 0.48 0.99 0.70 0.28 TIS90 TIS91 BD135 BD136 BD137 BD138 BD139 BD140 BD144 1.88 T1591 0.80 ZTX109 0.54 ZTX109 0.54 ZTX109 0.54 ZTX109 0.58 ZTX212 0.70 IN4004 0.70 IN4004 0.70 IN4004 0.28 IN4005 0.10 IN5402 0.10 IN5402 0.10 IN5402 0.10 IN5402 0.10 IN5403 0.06 ISS20 0.16 IN5403 0.06 ISS20 0.17 IN5403 0.18 IN5405 0.09 IN5405 0.18 IN5 0.28 0.12 0.12 0.28 0.05 0.05 0.06 0.07 0.07 0.08 0.12 0.15 1.30 1.70 1.55 1.63 2.05 1.75 1.65 1.80 3.70 BU206 0.38 BU208 0.38 BU208 0.79 BU208/ 0.76 BU208/ 0.28 BU407 0.30 BU407 0.36 BU407 0.24 BU420 0.24 BU420 0.26 BU410 0.26 BU410 0.27 BU410 0.28 BU410 0.28 BU410 0.28 BU410 0.28 BU410 0.28 BU410 0.29 BU410 0.21 BY127 BU208 BU208A BU208A BU208/02 BU326S BU407 BU407D BUX80 0.90 0.30 0.32 0.38 0.38 0.32 0.32 0.32 BD145 2SC2749 2SC2752 2SD234 2SD348 2SD986 2SJ50 2SK134 2SK135 3N126 3N211 3SK45 3SK48 3SK135 BD150A BD159 BD160 BD165 BD175 MULTIMETER SPECIAL Russian type U432-(420,000 O P V)
DC Volts 0 6 1,2,3,12,30,60,600,1200
AC Volts 3,61,560,150,300,600,900
DC Curr M/A 0,06,0,600,600,3000
AC Curr M/A 0,3,3,03,000,3000
DC Resistance 0,2,5,50,500,500K
level dB - 10 to - 12 3.70 MRP 1.78 OA47 2.80 OA90 1.98 OA91 0.48 OA95 0.10 OA20 0.12 OC26 0.10 OC26 0.16 OC28 0.28 OC29 0.44 OC35 BFX84 BFX85 BUY69/ BFX85 BFX86 BFX87 BFX89 BFY50 BFY51 BFY52 0.16 0.09 0.10 0.08 0.10 0.09 0.10 0.10 BF185 BF194 BF195 BF196 BF197 BF198 OA91 OA95 OA200 OA202 OC25 OC26 OC28 OC29 1.00 0.18 0.20 0.08 0.55 0.33 0.28 0.24 0.10 4.60 1,90 2.52 0.78 0.66 BD183 BA155 BA156 BA157 BA164 BB104B BB1056 BB105G 0.10 0.06 0.28 0.14 0.82 0.30 BD184 BD201 BD202 BD204 BD222 BD225 1.20 0,72 0.87 0.80 0.80 0.86 Supplied with rechargeable batte ies & leads Price £12.00 inc p/p VAT. BF199 BF200 0.11 BD232 0.45 BF222 BB110B 0.42 BC237 0.48 BFY90S NEW 1985 CATALOGUE AVAILABLE — Many prices reduced — range increased — 123 pages fully illustrated. Price 65p, per copy (free upon request with orders over £5) — includes 30p Credit Notes, special offer sheets, order form and pro-paid envelope. SEND NOW FOR YOUR COPY. VOLTAGE REGULATORS 8L05/12/15 0.30 1505/12/15 0.85 1905/12/15 0.65 LINEAR I.C.'s RESISTOR KITS
4W pack 10 each value E12 - 10R-1M
Total 610 resistors C-MOS MIN.D 4000 0.24 4001 0.24 4002 0.25 4007 0.25 4011 0.24 4012 0.24 4013 0.56 4014 0.60 4015 0.60 4016 0.40 4017 0.60 0.58 0.96 0.35 0.80 0.24 0.48 CONNECTORS 4036A 4038 4039A 4040 4042 4043 2.75 0.75 2.80 0.60 0.50 0.42 CA3011 1.80 PVC 78Lo5/12/1 7505/12/15 7905/12/15 LM317K TAPE 6 colours available £1.80 CA3012 1.75 37 25 4W pack 5 each value E12 10R-1M ONLY 2.75 PLUGS Way 95p £1.34 (Way 88p CA3014 2.38 way Way Total: 305 resistors 4024 Solder Lug £1.48 CA3018 1.10 1/2W pack 10 each value E12 2R2-2M2 4025 4027 4028 4029 4030 4031 Total 365 resistors

Total 365 resistors **ONLY 5.25** Right Angle CA3020 2.10 £1.98 £3.44 per 10 CA3028A 0.48 0.75 0.38 1.30 1.25 4044 4046 4049 4050 4051 0.50 0.60 0.38 0.36 0.70 BOCKETS DATA CABLE **ONLY 3.50** CA3035 2.55 11.00 Overall screened twisted pair £50.00 per 100 metres Solder Lug 90o £1,33 £2,46 CA3080E 1.80 Solid State £1.18 £1.78 £2.70 £4.18 Right Angle 50V Ceramic Kits - 5 each value CA 3085 1.20 3.50 COVERS 96p 96p 90p £1.00 0.68 4033 125 per kit CA3086 200 metres available. 4018 **0.80** 4034 4020 **0.88** 4035 4052 0.60 Zenner pack 400 ZM/W - sea value 55 CA3090AO 5.00 402C 0.88 4035 0.70

SOLDERING AIDS
Antex 15W iron 6.00
Antex 15W iron 5.00
Antex 25W iron 6.20
Antex bits 7.00
Antex bits 7.00
Antex bits 7.00
Desolder Tool 5.00
Desolder Tool 5.00
Spare nozzles 25W Kit-iron with 13A 0.70 4053 3.50 per k# 1.40 3.50 per kft IC SOCKETS 011 to 011 0.08 0.10 0.14 0.21 0.25 0.30 0.34 PLASTIC BOXES CA3030E TELECOM EQUIP 74LS **CA3140E** BTPlug & 3M lead 1.25 BTMaster Socket 2.86 BT Sec Skt 1.96 BT 4-core cable 1M LS00 LS01 28p 28p 1000 0.25 HA1336W 3x2¹/2x2" 4x3 1 ½ guarantee 0.65 8 pin 14 pin 16 pin 18 pin 22 pin 24 pin 28 pin 40 pin 0.32 200V LM324N 0.55 0.70 28p 28p 1.502 400V 0.40 410x4x110 0.65 0.83 LM339 0.15
BT approved 100M 600V 6x4x2½ 1.18 8½x5x3¼ 2.15 Colour Black, all boxes LS03 0.90 LM348 LS03 LS08 32p 28p 800V 0.55 78W, 1.65 1.45 LM380 Desolder Tool
Spare nozzies
25W Kit-iron with 13A
plug and stand
OMLY E7.20
18W Kit with 13A plug
only 7.10 2A 100V 0.52 12.00 LM381N brand ROTARY POTS LS09 28p 200V 0.55 with lids and screws LM382N 1.45 MULTIBLOCK LS10 28p 400V 0.25W Carbon Log & Lin 1K-2M2 0.99 LM386 Miblock 4-way Extension 8 LS11 28p Multiblock 4-way Extension Socket PVC body with internal cable grip fitted with 13A fuse and neon indicator. Max ROOV 0.67 SERVICE AIDS
ALL SERVISOL
PRODUCTS
Switch Cleaner 0.98
Circuit Freezer 1.14 control, details 1.45 LM387 0.70 LS12 25p 800V LM389N 10 3.00 Any 100 28.00 NI-CAD CHARGER Universal charger to 33p 58p 25p LS13 LS14 6A 100V 0.66 2.55 LM3914N total load 13A 250V. Length 101/2. Width 21/2. Write for 200V EXPORT TV's Price £3.90 each (P&P) 25p in addition to 35p normal charge). VEROBOARD 244x34 0.86 244x5 1.00 244x17 3.25 LM3915N 2.60 LS15 400V 0.74 2.10 0.35 charge PP3, AA, C, D **£5.00** M1232B 0.80 Foam Cleanser 0.98 LS20 600V 13A Mains Plugs 40p 10/£3.50 555 Aero Klene Silicone on 22" LS21 28n NOON C-mos555 0.88 Grease (Aerosol) 1.22 PLUGS & SOCKETS 10A 50V 2.20 LS22 33/4 x 17 1.06 Antistatic Spray 0.96 0.25 741
 Metal Co-ax Plug
 EACH 0.18
 10/1.80

 Plastic Co-ax Plug
 0.14
 10/1.20

 Single Junction Socket
 0.80
 10/1.00

 Plastic Phone
 0.15
 10/1.00

 FM Plugs
 0.20
 10/1.78
 Plastic Seal Excel Polish Fire Extinguisher 640g 33/4 × 5 1.15 LS30 30p 100V 2.24 SAS560S 1.85 394x5 394x17 494x1734 Pktof100pins LS32 200V 2.35 SA5570S 1.85 4.96 0.50 2.50 LS37 230 400V **SL901B** 5.20 AA 0-95.10 8.00 Attractive 600V 3.50 LS74 5.25 HPI12-30.4 Video Head Cleaner **SL917B** 8.50 Spot face cutter 0.20 LS122 LS138 70p 45p 25A 50V 2.06 Pin insertion tool 1.80 TA7205AP 1.50 2-35.4 8.75 4PL259 10/3.80 0.92 4PL259
Reducer
Ain Plastic-Mono Plug
Ain Metal Mono Plug
Smm Plug Metal
35 Plug Metal
2.5mm Chassis Socket 100V 2.25 Solda Mop (Std) 0.74 Vero wiring pen 0.15 10/1.28 2.12 TA7222P €1.95 Solda Mop (L/Gauge) 0.74 0.15 0.30 0.18 0.18 0.10 0.10 3.50 LS139 680 10/1.20 200V 2.40 TDA1004 2.90 10/1.20 10/2.30 10/1.40 10/80p 10/80p 10/1.20 10/1.75 75p 50p 400V 3.20 LS151 0.98 TL072 1.28 LS155 600V 3.96 TL 081 0.68 CHART RECORDERS

Brand new 3 channel pen recorders complete with charts spares kts. Full spec LS157 These very high quality British made two pin European adaptors are ideal for driving radios, cassette recorders. TV games, calculators etc. The adaptors fit in the UK shaver socket. EUROPEAN A DAPTORS TL084 580 LS158 35mm Chassis Socket LS160 TRANSFORMERS upon request – Once only bargain £40 + £10 p&p plus 15% VAT 700 LS161 10/2.70 LS162 72 10/1.26 pap prus 15% VAI

7/mary Secondary Current 1240v 45-0-45v 400m/a 50p
240v 6-0-6v 100m/a 58p
240v 6-0-6v 500m/a 65p
ostage & Packing 45p per transform
50 mer 1001 Current 200m/a 200m/a 400m/a 10/1.20 10/80p 10/1.28 10/1.28 100 EOB 80p 1.95 1.75 LS163
 EOB
 4.5V
 200m/a
 80p
 48p
 32p

 EM3
 6V
 200m/a
 £1.00
 80p
 85p

 EO6
 6V
 400m/a
 £1.80
 £1.28
 85p

 Postage & Packing
 45p per adaptor or £1.60 per 10. £450 per 100
 LS166 _S170 1.00 ORDERING: All components are brand new and to full specification. Please add 50p postage/packing (unless otherwise specified) to all orders then add 15% VAT to the total. MARCO TRADING (DEPT AR6) The Maltings, High Street VISA Either send cheque/cash/postal order or send/telephone your Access or Visa number. Official orders from schools, universities, colleges etc most welcome. (Do not forget to send for our 1985 catalogue - only 65p per copy. All orders despatched by return of mail NEW RETAIL 1000 sq.ft. shop now open Mon-Fri 9.00-5.00. Sat 9-12.00 Wem, Shropshire SY4 5EN Tel: 0939 32763 Telex: 35565

DEWSBURY



ELECTRONICS

IF IT'S TRIO T MUST BE **DEWSBURY**

A FULL RANGE ALWAYS IN STOCK FRG 8800 £559







TRIO R600 £299



NRD 515 £965



IC - R 71E £699

NEW PRODUCT NEWS

IF YOU'RE THINKING ABOUT C/W YOU MUST READ THIS!

- lambic Keyer * Dash/Dot Memory
- Keying Speed 1 55 wpm
- **Built In Side Tone Oscillator And**
- Speaker * Headphone Socket
- Variable Weight Control ★ Side
- Tone Volume And Pitch Control
- * Switchable Automatic/Semi Automatic Keying/Tune Control ★ Operation From Internal Batteries Or 9 — 15v. External Supply * Low Current Drain
- British Made **
- Selectable Positives or Negative

Kevina

5 YEAR GUARANTEE

Only £49.95 + £3.00 P&P To Include External Power Leads And Plugs.



(Now with CW option) From £425



STAR MASTER

Stockists of DAIWA — MET ANTENNAS — MUTEK — WOOD & DOUGLAS — TASCO TELEREADERS — MICROWAVE MODULES — ICs AMTOR — AEA PRODUCTS — DRAE

Dewsbury Electronics, 176 Lower High Street, Stourbridge, West Midlands. Telephone: Stourbridge (0384) 390063/371228 Telex: 337675 TELPES G

BARCLAYCARD VISA

Instant finance available subject to status. Written details on request.