AMATEUR WIRELESS, SEPTEMBER 7, 1929

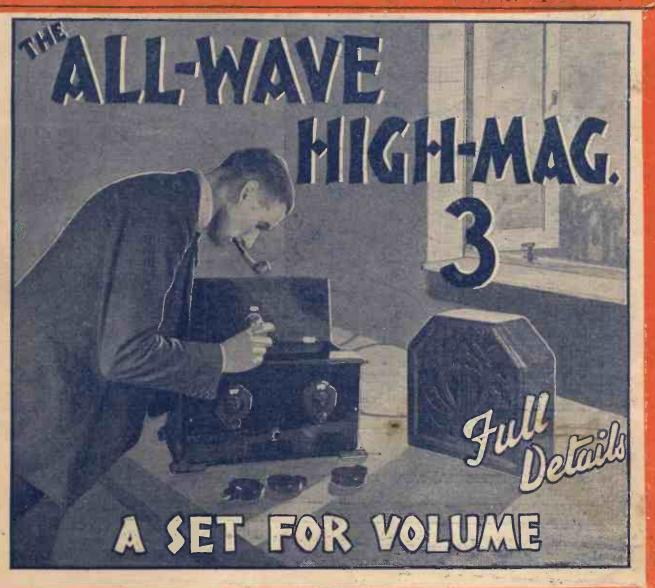
MAKING A SIMPLE BATTERY CHARGER

82 37

# Thursday 3<sup>d</sup> Th

Vol. XV. No. 378

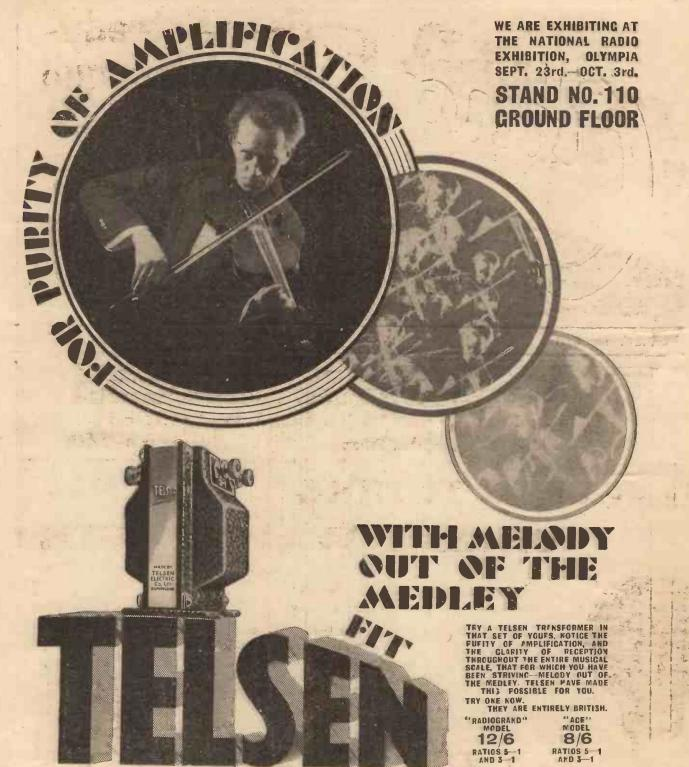
Saturday, September 7, 1929



Registered at the G.P.O. as Wewspaper

lous 2.66

A.I.



TRASSFORMERS

TELSEN ELECTRIC CO., LTD. HEAD OFFICES: MILLER STREET, BIRMINGHAM

ADCRAFT LTD.

the standards of



# SELECTIVE TUNING ON ANY WAVELENGTH!



CENTRE TAPPED
COIL

No. 25-75 - - 3/6 No. 100-300 - - 4/6 This is claimed for Lewcos Centre-tapped Coils Fit them to your set and judge by results.

A high standard of quality and skilled workmanship characterise all Lewcos Products and the Litz-wound Centre-tapped Coil gives perfect reception. H.F. Resistance is extraordinarily low and minimum self-capacity is ensured by scientifically spaced sections.

Write to-day for leaflet giving full particulars and diagrams.

ILE VCOS

THE LONDON ELECTRIC WIRE COMPANY AND SMITHS LIMITED

Church Road, Leyton, London, E.10

Phone: Walthamstow 2531. Grams: Lewcos, Phone, London,

Trade Counter and Cable Sales: 7 Playhouse Yard, Golden Lane, E.C.1



STAND NO. 64

These three vital features are built-in to the wonderful Cossor Screened Grid Valve

# INTERLOCKED CONSTRUCTION

is the secret!

Because of its Interlocked Construc-tion the Cossor Screened Grid. Valve is the most dependable and the most robust Screened Grid Valve made in Great Britain. Even the heaviest shock cannot upset its wonderful performance. Because of their Inter-locked Construction the elements of the Cossor Screened Grid Valve the Cossor Screened Grid Valve cannot vibrate or become loose. They are rigidly and permanently

braced together, top and hottom.
Even the hardest blow cannot disturb the perfect alignment of the elements. As a result, every Cossor Screened Grid Valve retains its characteristics throughout its long life. For any Screened Grid Receiver choose Cossor.
There is no adequate substitute for the Cossor system of Interlocked Construction.

Construction.

Made in 3 voltages for use with 2-, 4-, or 6-volt, Accumulators.

# Technical Data.

Cossor 220 S.G. (2 volts., 2 amps.) 410 S.G. (4 volts., 1 amps.) and 610 S.G. (6 volts., 1 amps.) Max Anade Volts 150, Impedance 200,000, Amplifectaton Fretor 200 Grid Bins 1.5 volts at max anade volts. Price (any type)

# COSSOF Screened Grid Value

A. C. Cossor, Ltd.; Highbury Grove, London, N. 3.

Get full details of this wonderful Cossor Valve— write for leaflet L10.

Cossor Screened Grid RITAIN SCREENED GRID VAL

(A) 9858

Please Mention "A.W." When Corresponding with Advertisers

Pages 251 and 252 are missing



T is six years since the Schneider Cup Race was last held in England, and no one can say how many years will elapse before this contest—the fastest in the world—will again take place off our shores. It may be taken for granted, then, that everyone who has a set will be sitting by it next Saturday afternoon (September 7), when, weather permitting, the race will take place.

# The B.B.C. Commentators

The B.B.C. have been fortunate in securing as commentators two officers of the Royal Air Force, Squadron-Leader Helmore and Flight-Lieut. Ragg, who are experts in all the phases of high-speed flying. Hence they may be relied upon to give us a sound and practical impression of the race. They themselves will have every opportunity to see what happens, since they will be immediately behind the judges and working in conjunction with them.

The starting and finishing line is opposite Ryde Pier, and the commentators will be on the roof of the Pier Pavilion, where they will have the best possible view of the competing machines. The race is over two hundred nautical miles which, in the present instance, are spread over seven laps of approximately 50 kilometres each. Hence each machine will be heard crossing the microphone eight times, providing it has no sort of trouble. Past experience, however, suggests that in all probability listeners will be told from time to time that so and so, of such a country, has retired. The cause of the trouble may or may not be given; in any case, it is hardly likely that complete details will be furnished on that head—there are so many jealously guarded secrets in connection with these machines.

Lest this forecast seems unduly pessimistic, in view of the far greater reliability of present-day aircraft it is as well to remember that only two machines, both British, completed the course in 1927. The truth is that, for one reason or another, it always happens that the delivery of the competing seaplanes is delayed until the last moment; this year, it will be remem-

bered, the first Britisher to be completed took the air exactly a month before the date of the race. This leaves but a very small margin for the elusive troubles which are almost bound to crop up before the machine has been perfected, and a model which may eventually prove a worldbeater has been known to fail in the Schneider Cup. For example, the Italian Macchi seaplanes failed in 1927, yet shortly afterwards, when a certain fault had been corrected, Bernardi broke the world's speed record on one of them.

# Interpreting the Broadcasts

For safety's sake, each competitor starts by himself, so those listeners who wish to follow the race for themselves will do well to provide themselves with pencil and paper. Each country is allowed a maximum of three machines, but at the moment of writing no one knows how many entrants there will be. The starting interval depends on the number and, as far as one can tell from various reports, there should be six or seven machines, starting at ten-minute intervals. So it by no means follows that the first man home is the winner.

Some extravagant predictions of speed have already been made; it is well to

recollect that the four turns per lap will do a great deal towards keeping the speed down, and if the winner averages 330 m.p.h. he will have added 50 m.p.h. to Webster's winning time in 1927. He would then take about six minutes to cover each lap. I mention this point because the chief sound the microphone will pick up will be a screech and a roar as each 'plane passes it, and to follow the race it will be necessary to realise that the second "roar" will be that of the first machine commencing its second lap, if the ten-minute starting interval is adhered to.

Immediately a "noise" has died away the commentators will inform us of the pilot's name, nationality, and time; but the whole thing will be taking place so rapidly that it will help considerably if the listener has a list ready and knows which pilot to expect next. If every machine flies according to expectations there will not be a great deal of overtaking, but they will often be close together as regards the time of passing the microphone.

What will the pilot of each machine be doing? He does not, as is sometimes said, fit his cockpit like a hand in a kid glove. His seat is comfortable, though his quarters are not exactly roomy, and,



Supermarine-Napier S.5. Winner of the International Schneider Trophy in 1927



BRITAIN'S SCHNEIDER TROPHY PILOTS

By courtesy of the Daily Mirror

Left to right: Flying-Officer H. R. D. Waghorn, Flying-Officer T. H. Moon, Flight-Lieut. D. D'Arcy Greig, Squad.-Leader Orlebar, Flight-Lieut. G. H. Stainforth and Flying-Officer Atcherley, who will pilot Britain's Schneider Trophy 'planes

for all his incredible speed, he will pro- still a dangerous task before him in the bably find his machine fairly easy to handle. landing. His landing speed is likely to be The preliminary roar, as he gathers speed in the neighbourhood of 100 m.p.h., and and "gets off," indicates one of his most should he make a mistake at such a speed anxious moments; the machine is not yet he might not live to explain what happroperly under control. There is always pened, In the high-wing monoplanes

THE SOLENT. MARCONIPHONE POSITIONS THUS:- - AND ISLE OF WIGHT

Map of the course showing the positions of the Marconiphone loud-speakers from which the running commentary will be heard

the chance of something going wrong during this period, but once he is in the air everything should be plain sailing. With throttle wide open he watches his course, keeps one eye open for any other machine which may be near, and at the same time automatically watches the dials on his dashboard. These show him the temperature of the water cooling his engine, the temperature and pressure of his oil, his air speed, and the rate at which his engine is turning over.

# The Pilot's Task

Everything has been rehearsed many times beforehand. He knows exactly what type of turn he will execute on each corner, and the course will be clearly marked out for him. Nevertheless, the strain will be severe, though he does not realise it until afterwards. If anything went wrong with engine, cooling or oil systems, he would not wait to investigate, but come down while there was yet a chance of safety, for at speeds of over 300 m.p.h., with every part of the machine and its engine undergoing terrific stresses, trouble develops with lightning rapidity. Fortunately, the race taking place over sheltered water, there is always a good landing ground beneath the pilot; in the event of a mishap he does not have to pick his ground,

Having completed his seven laps, he has

which were popular (not among pilots!) a few years ago, this landing was made almost blind, but this year all the British machines have a low wing—that is to say, instead of stretching away on either side of the pilot at almost eye level, and so almost obscuring his view, the wing is much lower, and enables him to see objects which are comparatively close.

The winner will be the country which puts up the best time, and listeners will know

the result sooner than spectators, as they will be given the official timing within a second or two of the completion of each machine-lap. Spectators, on the other hand, will either have to carry stop watches and attempt their own timing (I do not recommend this course, for the amateur timekeeper is never accurate).

# The Broadcast Route


The broadcast will proceed from the Pier Pavilion roof to the Ryde-Portsmouth submarine cable. At Portsmouth there will

be an automatic correction of weak frequencies. This will be tested and set the day before, during the usual try-out. From Portsmouth it will take the Brighton land-line, and at Brighton, after a second automatic correction, it will proceed to London for radiation. It is probable that Continental broadcasting stations will be served with the results. Negotiations are said to be proceeding to this end, and perhaps this event will set up a record in the number of countries listening-in to it.

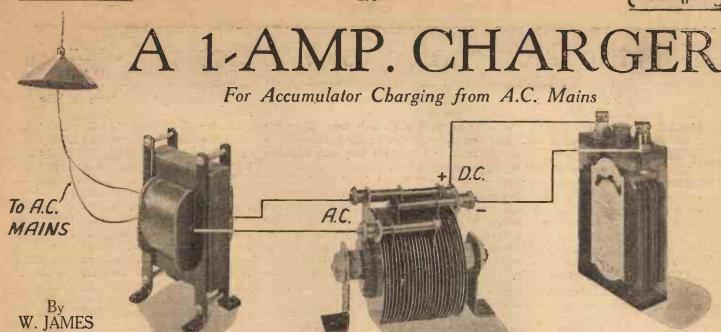
In this connection a peculiar fact strikes one. The speed of soundwaves is approximately 1,100 feet per second, whereas wireless waves travel with practically no loss of time. Consequently, listeners any where on earth will be able to hear the machines pass the microphone before the spectators standing a mile or so from the

The Boston Traveler, in co-operation with the Fox Film Corporation, has started making a movietone of Boston. This historic sound picture of the city will be stored in municipal vaults for future generations after it has been shown.

It is reported from Germany that the: Italian broadcasting station at Trieste istesting on 248 metres. A London amateuralso states that he picked up the call on two successive evenings between 10 and 11 p.m.

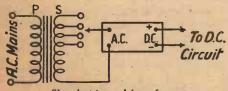


Another view of the Napier S.5.



THOSE having a small receiver such as one with three valves of the two-volt class are usually satisfied with a trickle charger of the half-ampere type. But those amateurs who use six-volt valves or power valves taking a fairly heavy current, or who run a moving-coil loud-speaker, find that a half-ampere charging unit is not quite able to supply the whole of the current required for charging or other purposes.

Some time ago a relatively inexpensive type of one-ampere rectifying unit was issued by the Westinghouse Company. It may be used in battery-charging apparatus, as shown in the heading, for supplying the filaments of valves through a filter or for



Showing tapped transformer

any other purpose where the current does not exceed 1-ampere and the voltage is suitable.

The unit listed as type A3, is of the lowvoltage pattern. It should be supplied with an input of from 12 to 14 volts A.C. when it will give the maximum output of 9 A transformer must, volts I ampere. therefore, be used to adapt the voltage of the mains. Thus, if the alternating current mains are of 200 volts, the primary winding of the transformer must be suited to this voltage and the current it will pass, whilst the secondary winding must supply from 12 to 14 volts according to the actual output required.

# The Transformer

A metal rectifier, type A3 may be purchased and so may a suitable transformer, be taken with the insulation. It is necessary

but as a number of amateurs would prefer to build their own transformer, I will describe one. An iron core is required. This may be of stalloy and No. 4 stampings will be suitable. Sufficient stampings to give a thickness of I inch will be needed, and the cost is about four shillings.

A bobbin or former to slip over the central limb of the core will be needed and a quantity of No. 30 guage enamelled wire for the primary and No. 22 for the secondary. A fairly large number of turns of wire is needed for the primary winding. Thus for 200-volt 50-cycle mains, 1,400 turns are needed; for 220 volts, 1,540 turns; and for 240 volts, 1,680 turns.

# Winding

Winding must be carefully carried out and an attempt made to layer wind. Further, a piece of thin paper ought to be laid over every few layers, for insulating purposes and in order to assist in winding

If the secondary winding is given 90 turns, the full cutput will be obtained, but as much depends upon the load, it is advisable to employ a tapped winding in order that the current may be regulated. Alternatively a 1-ampere adjustable resistance may be included in the load circuit, that is, between a D.C. terminal of the rectifier and the accumulator or other piece of apparatus being supplied with current.

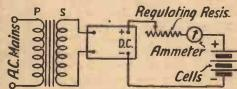
The 90-turn winding should therefore be tapped at the sixtieth, seventieth, and eightieth turns. This secondary winding ought to be carefully insulated from the primary and for this purpose several layers of Empire cloth or tape should be wrapped over the primary winding. At the same time, the coils must be well insulated from the core itself.

It is a surprisingly easy matter to build a small transformer, but care must always

to clamp the laminations in order to avoid movement which would result in damage to the windings, and also produce noise. A pair of clamps should therefore be fitted to each side of the transformer.

These clamps may have their bottom ends bent out to form feet for fixing, after they have been drilled.

I would suggest the use of an ammeter in the output circuit, when the unit is employed for battery charging, or when it is first being used with other apparatus. An inexpensive instrument is suitable as great accuracy is not needed. Its maximum reading should be over I ampere, as it is possible the output may exceed I ampere



The current in this case is regulated by a resistance

when the full secondary winding is used. This may be adjusted, however, to suit the load, by altering the tapping position or adjusting the regulating resistance.

# Charging Values

A two-volt accumulator may be charged if the resistance has sufficient value to limit the current to I-ampere. For this purpose, 7-ohms will be needed, but a roohm resistance is recommended and its carrying capacity must be 1-ampere.

The rectifier is not enclosed in a metal case and should, therefore, be protected if it is likely to be damaged. Its terminals are marked. Two of them are marked A.C. and should be joined to the secondary winding of the transformer. The other two terminals are marked D.C.+ and D.C.-.

(Continued at foot of next page)

# For the Newcomer to Wireless: COILS

HERE seem to be a great many different kinds of coils; basket, honeycomb, lattice, solenoid, binocular, toroidal and so on. Will you please tell me something about them and their virtues or drawbacks.

Their history is rather interesting. In the early days of wireless there was only one kind, the plain solenoid. It was quite common practice in those days to make a set which with one coil, either tapped or provided with a sliding contact, would tune from about 300 to about 3,000 metres.

Coils must have been pretty big.

They were. I still have my first somewhere. It is wound with enamelled wire on a millboard former about 4 inches in diameter and 12 inches in length. Hardly the thing for the modern portable, what?

Since you say that the solenoid was the original coil, I gather that the others were improvements upon it?

The solenoid seemed to be too bulky, so the basket, the lattice and the honeycomb coil were produced with a view to compactness,

What is the basket coil?

It was wound on a former consisting of a small cylindrical centre piece provided with an odd number of spokes. The turns were wound in and out of the

spokes, producing a coil which reminded medium-wave reception. one very much of basket work.

Are these coils good?

In some ways they are. They are exceedingly narrow, they occupy little space and they are very easy to make or cheap to buy.

And now for the drawbacks!

Unless they were stuck together with a heavy dressing of shellac they were apt to come to pieces rather easily. The basket winding reduced the self-capacity of the coil; but the presence of the shellac tended to cancel out this advantage. Then the H.F. resistance of the basket coil was always rather high.

Why is that?

Well, you see, you have to use rather fine wire if the diameter is not to be too great and you want a good deal of wire since the turns near the centre are of small diameter and have therefore a comparatively low inductance value.

What about lattice and honeycomb coils?

These are still quite widely used. They are probably the compactest coils going and they are very fairly efficient. The self capacity is higher than that of the solenoid coil and the resistance is also rather on the high side.

We seem to have come back to-day to the original solenoid.

That is so, at any rate for short and

What are the advantages of the solenoid?

If it is well designed the self-capacity when the turns are air spaced is very small indeed and by using wire of the best gauge for the purpose, or better still the Litzendraht cable, we can reduce the high-frequency resistance to a remarkably low figure.

It must, I suppose, have certain drawbacks, for everything in wireless seems to possess these.

Curiously enough there is really only one serious "crab" to the solenoid coil.

It has a comparatively large field, which means that if we do not use screening, interaction is liable to take place between solenoids, however carefully they are placed. On the other hand if we do use screening a good deal of energy is frittered away by setting up eddy currents in the screens.

And what about the so-called fieldless coils?

These have been designed to overcome the drawbacks of the solenoid. Owing to their small field they minimize interaction troubles and do not fritter away energy by setting up eddy currents. Fieldless coils are of the binocular or toroidal types; or they may be made by winding in solenoid fashion, the turns in each half going in opposite directions.

# "A 1-AMP. CHARGER"

(Continued from page 255)

When charging an accumulator the positive terminal of the battery must be joined either directly or through an adjustable resistance to the positive terminal of the unit. The two negative ends are, of course, joined together.

# Protection

A fuse ought to be joined in the circuit. It may take the form of a special fuse joined between one of the terminals of the primary winding and the main, or a flashlamp bulb of the small-current-capacity type may be used. Alternatively, a fuse could be included between one of the terminals of the secondary winding and the unit. This fuse will, of course, have to be of the heavy-current type, as it must carry at least one ampere.

In order to avoid the possibility of an electric shock, the terminals of the primary should be covered. It is an easy matter to make a small cover for them and to screw it down or better still, to employ safety connectors.

A 1-ampere unit may be used for supplying the current to a moving-coil loud-speaker. As a rule, there will be no

need to regulate the output from the unit, provided, of course, the field winding of the speaker is of the six-volt type. A hum may, or may not, be introduced when the supply is from a charger. One must, therefore, try the charger by itself and then, if necessary, join an electrolytic condenser across the loud-speaker field terminals, or alternatively to this, a small six-volt accumulator.

A 1-ampere unit is very useful and I have used one for some time. The output from the type A3 is limited by the manufacturers to 9 volts I ampere direct current. but I generally overrun mine, at my own risk, or course, and have had no trouble. Little heat is developed, but it is unwise totally to enclose the unit when its full output is being taken.

# FARADAY ELECTRO-MAGNETIC CENTENARY

RRANGEMENTS have been initiated A by the Royal Institution for the celebration of the centenary of Faraday's discovery of electromagnetic induction. Two committées are now at work. The first, consisting of representatives of the Royal Society, the British Association, and other

scientific societies, as well as the Royal Institution, is concerned with the purely scientific aspects of Faraday's work in relation to the proposed celebrations; the second committee, which has been called together by the Institution of Electrical Engineers, consists of representatives of the principal organisations of those industries which have risen in the past hundred years upon the scientific foundation of Faraday's discoveries, and is dealing with the industrial aspects of the celebrations.

The significance of the centenary is very widely appreciated and the celebrations are likely to arouse world-wide interest and support. The dates have now been fixed, and the proceedings will commence in London on Monday, September 21, 1931. Further, an intimation has been received from the British Association that their centenary meeting will be held in London during the week commencing September 23, 1931. These two centenaries, with important electrical conferences and other events which are to take place about the same time, will thus conjoin to make the year 1931 a memorable one in this and every country where the genius of Faraday has borne fruit.







of all the many Brown triumphs, of loud speakers which by means of entirely new principles of design, lift Radio reproduction on to a new and higher plane. Brown Duplex Loud Speakers re-create the living artiste. Their tone is purer, sweeter and more mellow than any you have ever heard. Their volume, too, is fuller and richer—yet without any trace of distortion. Every note is faithfully reproduced. Every instrument is true to life. See and hear these wonderful new Brown instruments at your Dealer's.

See and hear these wonderful new Brown instruments at your Dealer's. You'll agree too, that never before has such beautiful cabinet-work been seen in a loud speaker. In appear-ance and performance, Brown Du-plex Loud Speakers are years ahead.

IN THREE MODELS:

Design as illustrated.

Mahogany or Oak.

Model V15 - £12 10s. 0d.

Model V12 - £7 10s. 0d.

Model V10 - £5 10s. 0d. Also obtainable by easy pay-ments, ask your Dealer for particulars.

NATIONAL RADIO **EXHIBITION OLYMPIA** 

Sept. 23rd to Oct. 3rd, 1929 Stande: 213 - 214 - 215



(Incorporating the new "Vee" Movement)

Adut. S. G. Brown, Ltd., Western Ave., N. Acton, London, W.J.



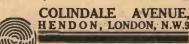




100 v. High-tension battery		each 14/6
60 v. ,, ,, -	-	8/6
100 v. Triple-capacity battery	- "	24/6
60 v. ,, ,, ,,		15/6
9 v. Grid-bias battery -	-	1/6
41 v. Pocket lamp battery -		-/5

Ask your dealer for a Nesper battery and you will be satisfied

DR. NESPER, LTD.



# **NEW VERNIER DIAL**

Walnut,

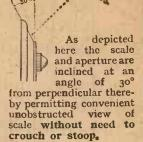
Mahogany



Brown

(Black supplied unless otherwise stipulated)

Centre Knob Nickel Plated





# SMALL-EXTREMELY ELEGANT-EFFICIENT

MECHANICALLY PERFECT POSITIVE BRASS CONTACT drive on SOLID BRASS SCALE ensuring smooth movement with absolutely NO BACKLASH, NO SLIP, ROBUST in Construction and TROUBLE-FREE

The DIAL you would Buy even at DOUBLE THE PRICE

CROWN WORKS, CRICKLEWOOD LANE, LONDON, N.W.



Iron core Centre tapped Suitable for Choke Output Units

Inductance Resistance Self-capacity Effective Range 300,000 microhenries 200 ohms 3.5 M.M.F. 10-2,000 metres

Price 6/6

# Talisman Coil

The wonderful efficiency of the Talisman Receiver is due to the special coil used. Mr. L. A. Chap-man designed a special Dual Range Coil and the Wearite "Talisman" Coil is made exactly to his specification.

Price 7/6

(Sole Manufacturers under Licence)

VISIT US AT OLYMPIA SEPT. 23-0GT. 3 STAND 221

Write for free lists

WRIGHT & WEAIRE, LTD. 740, High Road, TOTTENHAM, N.17

'Phones: 3847-3848

Advertisers Appreciate Mention of "A.W." with Your Order

# our Wavelengh!

# A Valve Comparison

T struck me the other day what a very interesting example the wireless valve is of the way in which the scientific research worker gradually eliminates waste of energy and gets the greatest possible amount of useful work out of any piece of apparatus. When broadcasting began the valve in general use required four volts on the filament and passed .7 ampere. This gives a total of 2.8 watts for the filament. Now, remember that the power put into the filament is completely useless from a wireless point of view. It serves merely to activate the filament so that it will emit electrons and enable a stream of current to pass between it and the plate. Now, filament current does two things: it produces both heat and light. Heat is useful, since it enables the filament to do its work; light is entirely useless. Science, therefore, set about the business of getting rid of the useless light, and so the dull emitter was born.

# A Wonderful Improvement

The 2.8 watts consumed by the filament allowed the bright valve to produce in useful work about I milliampere of plate current at 60 volts or .06 watt. That was the total amount of power available in those days for working the loud-speaker. Compare the most generally used type of output valve to-day. This has a 2-volt filament drawing 'I ampere; the power, therefore, is .2 watt, or one-fourteenth of that necessary in the bright valve. But with 150 volts on its plate such a valve may deliver 15 milliamperes of current. This comes to 2.25 watts, or 37 1/2 times as much useful power as was obtainable from the bright valve. It is interesting to note how the total watts, L.T. and H.T., have balanced up in the two types of valve. In the old bright emmiter we have 2.8 plus .06 or 2.86. The 2-volt dull-emitter gives us .2 plus 2.25 or 2.45. There is thus no great difference between the two totals, but in the one the greater amount of the power was useless, whilst in the other by far the biggest part is definitely useful.

# The Wireless Wastrel

Good though the results are which it produces, by far the most inefficient part of the wireless receiving set is the loudspeaker. We think it marvellous that from 10 to 20 milliamperes of current fed to it from the last valve can produce such enormous volume and such faithful reproduction of both speech and musical sounds. Actually not more than one-thousandth part of the energy passed to the loudspeaker does useful work in the way of

sandths at least of the energy applied to it is frittered away in heating up the wire of the windings in giving rise to eddy currents and in other small ways.

# Improvement Wanted

By far the most efficient piece of electrical apparatus known is the transformer. The efficiency figure is arrived at by comparing the output with the input watts. This in a first-rate transformer may be as high as 97 per cent. If we could obtain: even a distant approach to such efficiency in the loud-speaker, a tiny receiving set would be sufficient for reproduction at full volume of the broadcast programmes. I don't suppose that anything of the kind will ever be done; certainly it won't with magnetically-operated loud-speakers. In future years someone, of course, may devise an entirely new and far more efficient method for the electrical reproduction of audio-frequencies.

# Fortune's Frowns

Our stations do not suffer very much from breakdowns in the ordinary way, but there have been a few lately at odd times. 5GB had a "technical hitch" (a beautiful phrase, isn't it?) the other day, whilst 5XX was even more unfortunate and was off the air for quite a time. And misfortune has not been confined to this country: Those who are accustomed to tune in the excellent transmissions of Barcelona (EAJ13) will have been searching in vain for him of late, for he has had to close down for a period owing to what must be a super-hitch. Luckily, Barcelona has another station, the well-known EAJI, which has taken over the invalid's work. EAJI is coming in very well indeed at the present time. He and Madrid are amongst the most useful stations in summer, since they invariably put on good programmes late in the evening, when reception conditions are at their best. I wonder if it has occurred to readers that the main reason why we hear little of stations in Eastern Europe during the summer is that their time is from one to two hours ahead of ours, and often they have gone to bed before it gets dark enough in this country for good signal strength to be obtainable?

# Last-minute Changes

If there is one thing that does annoy me more than any other it is finding, when I have tuned in to hear some special item, that something quite different is taking place. On the whole, the B.B.C. is pretty good in this way, and it does not very often happen that one is disappointed by was found exceedingly difficult to duplicate

providing sound waves. Ninety-nine thou- a last-minute change that has not been announced in the printed programmes. I must say that I was rather put out the other night. Glancing at the evening paper, I saw that a very attractive concert was on. I therefore telephoned to some friends to come and hear it. When I switched on, the strains of jazz music came through, which was not in the least what we wanted to hear. Luckily, Nuremberg was coming in well at the time and providing a very welcome alternative with just the right kind of fare for the occasion. It is not the first time that Nuremberg has got me out of a similar difficulty. He is a marvellous station; being received in most parts of this country with a volume only slightly less than that of the local station, and sometimes he is so strong that one has to bring the volume control into play.

# Funny, Isn't It?

Whenever a new thing comes along there immediately arise prophets who foretell that it will be the death of something else. The motor-car, for instance, was to kill the push-bike, but after thirty years of cars the pedal cycle trade is still in a very flourishing condition. Broadcasting was to slay the gramophone; just the opposite has happened, for it has made the gramophone more popular than ever. Wireless showed people just how good the mechanical reproduction of music could be; the gramophone people improved their instruments to keep pace with the loud-speaker, and the dissemination of music by broadcasting has led to the sale of more records than all the advertising would ever have done: Nowadays we hear that the theatre is to be slain by the falking film. The old silent film was to have done it, but didn't somehow, and I have an idea that it will continue to flourish.

About a year ago I heard a prophecy that the battery eliminator and mains drive for receiving sets would kill the dry battery. But the sale of dry batteries continues to show a big increase, and there are no signs yet that their existence is seriously threatened. But the queerest case I know is that of the ordinary candle. It was to have been killed first by the paraffin lamp, then by gas, and lastly by electricity. Do you know that more candles are made and sold to-day than ever before?

# A New Accumulator

About two years ago now I told readers that a rather remarkable new accumulator was being developed. Startling results were produced as long ago-as that, but it

# On Your Wavelength! (continued)

them, for, owing to some factor then unknown, one batch of batteries might give results entirely different from those produced by another, though, so far as was known, the two were identical in their make-up. This difficulty has now been overcome, and the new accumulator has been found very successful for a variety of purposes. It is to be tried out presently on the Irish railways, for it is hoped that it will enable trains to be driven electrically at very small cost. With the huge amount of power available from the Shannon Electric Works, accumulators can be charged very easily and cheaply. Those of the lead-plate type could not be used economically owing to their enormous weight. The new accumulator, however, has weight for weight an efficiency many times greater, and it is quite possible that its coming may revolutionise electric traction. So far as I know, small batteries suitable-for wireless purposes have not yet been made—or, at any rate, are not yet on the market. They are sure to come

# A Novel H.T. Unit

along pretty soon.

One of the most interesting H.T. units that I have seen has just recently come on the market. It is an accumulator battery, but it makes use of cells with nickel and iron plates. These cells have an E.M.F. of only 1.5 volts, but their strong point is that you can charge them or discharge them at a very heavy rate without doing them the slightest harm. The battery in question is made up in 60-volt units, each consisting of forty cells arranged in ten groups of four. At the end of the containing box is a switch which can be moved to either of two positions. Turning it over to the first connects all the groups in series and provides a terminal voltage of 60. When the switch is moved to the other position the groups are in parallel and fully charged their voltage is six.

# A Novel System

Charging the unit is done in a very novel way. When the switch is turned to the parallel position it connects up the groups to the six-volt filament accumulator. Thus, if they are below their proper voltage they receive a charge from it, which automatically ceases when the E.M.F. of both batteries rises to 6 volts. The advantage of the system is that only the filament battery ever need visit the charging station, and since very little current from it is required to keep the H.T. accumulator up to the mark, it is more economical to work in this way than to pay for the charging of both sets of batteries. The modern dull-emitter draws so little from the accumulator that the small amount necessary for charging up

set is out of action.

# Adopting Baird's 30-hole Disc

The recent television activities in Germany have brought to light one very interesting fact. This is the adoption by the German Post Office of the Baird 30-hole disc, giving a 30-strip image; it may in one sense be regarded as an initial gesture on the part of this section of the Continent, to introduce commercial television. If we turn to the United States of America we find that little effort towards standardisation has been made. For example, the G.E.C. favour 24 holes, Jenkins employs twice that number, the Radio Corporation has signified its intention of putting machines on the market with 60 holes, while there are several independent experimenters who use a 36-hole

# Frequency Separation

Looked at from one aspect, we can say that the more holes there are in a scanning disc employed for televisors, the greater the detail; but, on the other hand, a limitation is set on this detail by the sidebands now allowed for ordinary broadcasting. As readers know, this waveband is 9 kilocycles, and it appears to me to be most extraordinary that, since there must be an optimum value in the number of holes to give the best results, this should prove to be attainable with exactly the number of holes used by Baird in his early experiments conducted in 1926. The Germans are particularly keen on the telecinema, as they desire to start with the simplest possible transmitting apparatus and introduce television proper at some future date.

# Tclevision at the German Exhibition

I have just garnered some interesting details concerning the German Wireless Exhibition now being held. The German Post Office-or, at least, that section of it which is devoting its energy to the development of television under the very able leadership of Dr. F. Banneitz-is sending out tele-cinema signals by wired wireless on a wavelength of 2,000 metres. Two line wires are laid round the exhibition, and any exhibitor desirous of doing so can tap off from this supply by means of a loosely coupled amplifier.

The Post Office has a very ambitious display, and in opposite corners of the section devoted to television has erected two special telephone booths so that two people can carry on a conversation with one another. The two people in telephonic communication will not only be able to hear each other's voices, however, but will see one another in addition. Actually, it is arranged to have a dual transmitter and

the H.T. battery is easily spared when the receiver in each booth, so that when one of the two persons is speaking he will be televised and his features seen by the person spoken to and vice versa. This experiment, while having already been demonstrated in America, redounds to the credit of the German Post Office, and is indicative of the enthusiasm with which a government department is taking up this wonderful science. Small wonder we are inclined to draw a contrasting picture of the official apathy at home.

::

# Automatic Synchronising

Reverting to the tele-cinema signals which are being transmitted, in addition a synchronising signal is being sent round the building, and exhibitors are permitted to tap this wire to obtain synchronising current for their machines. The Fernseher A.G., which, as no doubt readers will recall, consists of an amalgamation of interests between four powerful companies, namely, the Baird International Co., the Zeiss Optical Co., the Loewe Radio Co., and the Bosch Magneto Co., are exhibiting two different classes of receiver. One of these makes use of the synchronising signal provided, but the most interesting exhibit is the machine which has automatic synchronising.

Obviously, any machine which requires a separate synchronising signal is not a commercial proposition, and that is why this "star exhibit" of the Fernseher A.G. is sure to create enormous interest, for all the other companies exhibiting, including Telefunken, Mihaly, Karolus, etc., have to resort to the synchronising signal, since they have not so far produced anything which is automatic; that is, a machine which uses the actual television signals to hold the picture in synchronism with the transmitting station.

# Output Problems

I wonder what proportion of loudspeakers are given a proper chance of doing their best? What so often happens is this. A loud-speaker is bought and wired slap into the plate circuit of an output valve of a pattern which we will call A. It may or may not match the impedance of this valve. A little later on the owner is persuaded to try a different output valve, this time of make B, whose impedance is quite different. He may also purchase and use at various times C and D valves, again with different impedances. Very often none of them quite suits the loud-speaker, which therefore cannot reproduce as faithfully as it should. Or, if there is a filter circuit or an output transformer, how many people bother to see that it is suitable for use with a particular power valve and loud-speaker? It is most interesting to experiment with output circuits, output valves, and loud-speakers. THERMION.

# ADAPTING THE

"SIMPLEST" H.T. UNIT

# FOR SHIELDED VALVES AND ANODE BEND DETECTORS

By W. JAMES

The H.T. but the described on in No. 376

IN the high-tension mains unit described the week before last provision is made for three outputs—120 volts for the power stage of a set, 90 volts for the leaky-grid detector, and 60 volts for the high-frequency stage.

The particular set I had in mind when fixing the values of the parts in the mains unit was the "Dual-wave 3" (described in No. 376), and the voltage outputs are suitable for this set. Those having a different receiver may need other output voltages, and it may also be necessary to fit potentiometer arrangements. Everything depends upon the circuit of the receiver.

Thus, for example, when an anode-bend detector is used, the ordinary anode circuit resistance and condenser are not always satisfactory. This is because the normal (no-signal) current passing through the anode circuit is very small and may rise considerably during reception. If, therefore, we used a resistance of, say, 100,000 ohms to reduce the voltage applied to the detector from 120 to 90 volts when no signal was being received, there would probably be distortion. There would also be a little difficulty in setting the anode voltage at its correct value unless an adjustable resistance were fitted.

Better results are to be obtained by using a potentiometer as indicated in Fig. 1. This has two parts, RI and R2. Obviously, if they have equal resistances the voltage across one will equal that across the other.

If, now, the anode circuit of a valve is connected to H.T.+2. (Fig. 1) more current will flow through RI than R2, with the result the voltage across R2 will fall.

Allowance must be made for this, either by using an adjustable resistance at RI or by choosing such low values of resistance for RI and R2 that they pass a current which is much greater than that normally taken by the valve.

Let us suppose, for example, that the two resistances are of 20,000 ohms each and the total H.T. voltage is 120. Then the current flowing is 3 milliamperes,

which is considerable in comparison with the current flowing through an anodebend detector. An anode current of o.i milliampere will not, as a matter of fact, alter the voltage of the detector circuit by more than 2 volts.

For these reasons a potentiometer of the fixed or adjustable type is generally employed for an anode-bend detector stage. The potentiometer does, of course,

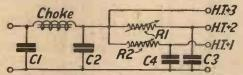


Fig. 2. Adjustable resistances at R1 and R2 for close regulation of voltages

load the rectifier and filter. In the above example the load was 3 milliamperes. This is not very much, however, and most units will stand it.

There is also some little difficulty in providing the correct voltage for the shield of an H.F. valve. It is found that the shield current varies from type to type and that valves of the same make may differ by material amounts. It is therefore not safe to specify a certain value of series resistance, as the actual shield voltage would probably only be correct in a few instances.

The effect of variations in the screen current may be reduced to negligible proportions, however, by employing a poten-

Metal Rect.
Type H.T.3, Choke
RI

OH.T.+2

TRANS.

C1

C2

R4

C4

C4

C4

C4

Fig. 1. Showing use of fixed potentiometers

tiometer as for an anode-bend detector. Here again one of the resistances may be of the adjustable pattern in order that the voltage may be accurately set.

The circuit Fig. I shows two fixed potentiometers, but they may be converted to the adjustable pattern by fitting variable resistances at RI and R3. Good average values for R2 and R4 would then be 20,000 ohms.

Fixed condensers c3 and c4 may be of 2 microfarads each, but should the detector be supplied with a low voltage, when R3 (H.T.+2 is for the detector) is also low, it may be necessary to increase the capacity of condenser c3 from 2 to 4 microfarads. This is because the filtering action of the resistance RI and condenser c3 is dependent upon their values and, when RI is small, c3 must be correspondingly greater.

A value of r microfarad at c4 is usually satisfactory, but a 2-microfarad condenser is often employed in order to make certain of satisfactory results.

Any number of resistances and condensers may be added to the condenser c2 of the main filter provided, of course, that the rectifier be not overloaded. In every instance the resistance must have such a value that the circuit voltage is correct and a fixed condenser must be used. Its capacity should, as a rule, be of 2 microfarads, but there may be occasions when the capacity should be more—such as 4 microfarads.

The mains unit of Fig. 1 is suitable for a three-valve set having a shielded valve H.F. stage and an anode-bend detector. Terminal H.T.+1 may be taken to the shield of the valve, and H.T.+2 to the anode-bend detector and H.T.+3 to the power valve and also the anode of the shielded valve. When the detector is of the leaky-grid type, resistance R2 is not required.

Resistances RI and R3 may be of the adjustable pattern, when R2 and R4 may be 20,000 ohms each. Assuming the voltage of H.T.+3 to be 120, as it is when the rectifier specified is employed, and that a screen voltage at H.T.+1 of 60 is required, it will be clear that resistance R3 should be a little smaller than R4, because the screen current passes through R3. Suitable values fcr R3 and R4 would be 20,000 and 25,000 ohms

respectively; but, as a matter of fact, there would be no harm in assuming the voltage across R4 to be proportional to its resistance as compared with R3, since the shield current is relatively small in comparison with the total current passing.

The output voltages cannot be measured with an ordinary voltmeter, although an exception to this rule may be made in the (Continued in 3rd col. of next page)



A Weekly Programme Criticism by Sydney A. Moseley

HE Sunday evening programmes, such as they are, become more and more irritating.

Take the recent service from Highbury. It was a good service. But by "special request," a church anthem was included, and the preacher with the American accent then began to talk and talk and talk. Up to one point I thought he was dramatic and appealing. But then he went on and on, encroaching upon other people's time. I thought he was never going to end. If he is one of those exchange speakers I have been recommending, then I will withdraw what I said, or exclaim: Send us people who can say what they have to say in the time allotted to them.'

Besides keeping millions of listeners waiting, there were people actually at Bournemouth in the Pavilion also held up. I think it was very good of the Bournemouth people to have exercised so much patience.

And, speaking generally, why is the oldtime error always made by speakers? The effect of a good speech is often reversed by its being five minutes too long. It is like a good joke being spoilt by reiteration and over-emphasis.

This overlapping on Sundays by the service impinges on the charity talk, which must affect the appeal because the listener is no longer in a receptive frame of mind. He is, in fact, irritated and is least of all ready for another moral talk.

By the way, newcomers to the microphone, like the Countess of Haig (although I am not certain whether she has appeared once before), should be told that it is not necessary to emphasise each word in order to get over the ether. It sounded as if she were dictating a message from a longdistance telephone. Her appeal, however, was simple and dignified, and moved one. I sincercly hope she got as much money as both she and the cause deserved.

To return, however, to the matter of delay. Finally, we had to wait until the provinces gave their local news, which probably dealt with Mrs. Smith falling down a flight of stairs and having to use embrocation. (Why London should have

to wait until this local gossip is sent over beats me.) So that when the main programme was reached the announcer hastily had to explain that he had no time to tell us what the programme was about. This surely is very bad management.

I contend that, since important national speakers and music of world-wide interest is interrupted on the minute for dance music, such long-winded preachers should be similarly switched off, which is not only logical, but common sense.

The talk by Mr. Harry Firman on "Peacocks, Pots, and Pants: Three London Fairs" revealed a good subject, lightly presented, but difficult to follow; the speaker did not possess the best microphone manner.

I thought that the much-advertised organ at the Brixton Astoria was too overpowering. This kind of super-organ may be all very well in a huge auditorium, but not for broadcasting.

With the "Proms." in full swing it is, oh, so difficult to turn to the ordinary programmes. The "Proms." are for the multitude, and I suppose that the B.B.C. gets fewer complaints regarding them than any other series. Therefore, with the Wagner



An Impression of Sutherland Felce

concert from 2LO and a play, One Day More, by Conrad, from 5GB, what was a man to do? In order to make the best of both worlds, I managed to hear a part of Conrad's play during the interval. It sounded quite good.

There will probably be two opinions about Wec Georgie Wood's week of broadcasting. I had seen him as well as heard him in one of his episcdes, and there is no doubt that his appearance helps to get him over the footlights. Inasmuch as I did see him, it is difficult to give a detached verdict, but I should think that he was a success. His elocution was perfect, although I should imagine he does not deceive many listeners with regard to his actual age.

It needs great moral courage to criticise Blackpool-what? All one can say is that the programme put over was quite Blackpoolian. I wondered, however, why Max Miller was described as "the quaint comedian" "in a special act." The only thing quaint about it was the announcement.

•

# "ADAPTING THE SIMPLEST H.T. UNIT"

(Continued from preceding page)

case of the power tapping, H.T.+3, when great accuracy is not required. It is never safe to take voltmeter readings when a resistance is included in the circuit, however, as at RI and R2 (Fig. 2). These resistances would drop the voltages by considerable amounts, depending upon the current passing.

An instrument having a resistance of as much as 1,000 ohms per volt would not be suitable for accurate measurements, because, even when the current flowing through the instrument is as little as 0.5 milliampere, the voltage lost in the resistance R3, assuming 20,000 ohms, would be 10 volts.

One could, of course, always measure the current flowing and make an allowance accordingly, but I expect the average reader will be content to measure the voltage of H.T.+3 when the unit is supplying its normal current to the set, using a good instrument for reasonable accuracy. The other voltages may then be estimated. Though no means has yet been discovered of entirely eliminating atmospheric interference, there are several ways in which its effect can be minimised as explained by R. W. Hallows in this article

THE first point to bear in mind is that, since the natural wavelength of the average atmospheric is a very long one, their effects upon reception become more and more marked as the wavelength to which the set is tuned is increased. Generally speaking, though, if atmospherics are about, they will be more troublesome on the long waves than on the ordinary broadcast band. Many a time, in fact, I have found that when Radio Paris and Königswusterhausen were badly interfered with, atmospherics were Kardly noticeable on wavelengths below 300 metres. There seems, too, to be at times an exceptional form of atmospheric with a comparatively short natural wavelength. When these are occurring interference is usually at its worst near the bottom of the medium waveband. When, therefore, atmospherics are noticed as the set is switched on, do not jump to the conclusion, unless they are particularly violent, that they are going to be a bother on all wavelengths. By trying round you may discover a band upon which comparatively little is heard of them.

# Damped Waves

The atmospheric is in one respect very like the spark signal in its nature, for both con-

sist of trains of damped waves. Both tend to make the aerial oscillate at its natural frequency by shock excitation. The higher and the more efficient the aerial, the greater is the effect of such excitation upon it, and the more noticeable is the interference caused. For this reason it is often a good idea when conducting DX work during a period of mild atmospherics to change over from the outdoor wire to an indoor aerial made by slinging a length of No. d.c.c. from small insu-18 lators round three sides of a

The change over from an outdoor to an indoor collector generally produces very interesting results. Little or nothing is heard of atmospherics, except those of the more violent kind. Signal strength suffers considerably, unless an additional stage of high-frequency amplification is employed; but, strange to say, there is usually very little reduction in the number of stations receivable. The year before last, at the height of summer, I was surprised in the early hours of one morning to find several of the American medium-wave stations coming over quite well. Atmospherics, however, were a nuisance, and I changed to the indoor aerial. This almost eliminated interference.

Another point about atmospherics is that they often come from definite areas of electrical disturbance, which means that distinct directional effects may be noticed. Here is a golden opportunity for the frame, which scores in two ways. Owing to its nature, it is less affected by atmospherics than most other forms of collector, and its directional properties often make it possible to dodge atmospheric interference successfully. Experimenting with a frame in such circumstances is exceedingly interesting. Try first of all for home or Continental stations lying as nearly as possible due north or south, Then work round towards the east and west position of the

frame by selecting stations with reference to the map. It will often be found that atmospherics are either not heard at all or are definitely less violent through a certain arc of rotation. Once this quiet spot has been found, one can make full use of all the stations whose transmissions come from directions within it.

# Atmospherics and Reaction

In "atmosphericky" weather never make more use of feaction than you can help. The tighter the coupling, the more are the tiny atmospherics amplified, which are nearly always present in warm weather. The use of a great deal of reaction inevitably makes for a noisy background. And make quite sure that any atmospherics that you do hear are the genuine article, and not noises due to defects in the set itself. Dame Nature supplies quite sufficient crackles and fizzes in summer time; we do not require in addition "battery-spherics," due to a run-down H.T. battery, or "dustospherics," caused by dirty vanes in the variable condensers.

Heterodyne and spark interference can also be dodged to a very great extent. Suppose, for example, that you particularly wish to hear a programme from some

station which you find completely jammed on tuning it in.
Often a main station has one or more relays which may be found quite free from interference.

# Heterodynes

It is not always realised that a slight heterodyne on a transmission which is coming through pretty strongly may often be dodged by a slight alteration in the tuning. Suppose, for example, that the interference is being caused by a transmission working on a wavelength below that of the desired station, then a very slight increase in the tuning of the receiving set will often get rid of whistle.



The first "sight and sound" studio. It is the television studio of the Baird Co., in their premises in Long Acre

my reprise



HREE or four years ago, no set was so popular as the combination consisting of a detector and two transformer-coupled low-frequency amplifiers; that its popularity has waned during the last year or so is a fact that can be attributed to a variety of causes. For one thing, high-frequency amplification, which was extremely inefficient at the time when the combination we are discussing was at the height of its popularity, has now reached a high degree of development. In a three-valve combination for general purposes it has become more logical to utilise the sequence of one high-frequency amplifier, a detector and one low-frequency amplifier. Among other reasons for the falling off in the popularity of the detector and two transformer-coupled low-frequency amplifier arrangement was the inherent distortion introduced by the presence of the transformers.

Gradual improvement in the design and

manufacture
of these lowfrequency transformers has been
taking place now for
several years and at the
present time no more appreciable.
distortion is introduced by using two
of these coupling devices than in using one.

The special circumstances under which the old popular combination will provide the most efficient combination of three valves is probably not generally appreciated by those fortunate listeners who dwell under the shadow of a big broadcasting station. We have in mind reception situations where there is no local broadcasting station within a twenty-mile radius and where three or four alternative signals can be tuned in at approximately equal strength, without the necessity for a high degree of selectivity. For listeners in such

situations who desire the maximum loud - speaker reproduct i o n, with the minimum of tuning complications, the combination of detector and two transformer-coupled low - frequency amplifying stages fulfils their needs completely.

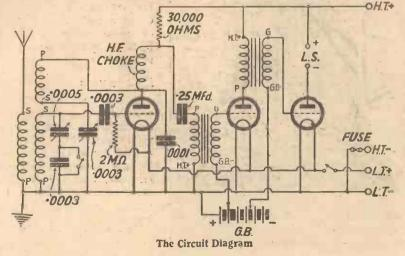
Arising out of this simplicity

with a combination of detector and low-frequency amplifier, is the possibility of arranging for a wavelength range covering all frequencies from the highest to the lowest in use. It is, in fact, practicable in such an arrangement to include facilities for the reception of the trans-Atlantic short-wave broadcasting as well as medium and long-wave Continental broadcasting.

of tuning, which usually goes hand in hand

# The Circuit

Before discussing the ways and means of this three-valve set, an examination of the theoretical circuit diagram will en-The first lowlighten most readers. frequency amplifier is not arranged in the simple way of three years ago, but is "resistance-fed." Let us explain what this As the actual low-frequency means. transformer used is the new Varley Ni-Core type, it cannot be directly connected in the anode circuit of the detector valve, because its primary, although having a high primary inductance, will only pass about 2 milliamperes. An excessive primary current would permanently destroy some



# HICH-MA

new resistance-feed transformer-coupling system which provides great volume with purity

of the valuable properties of the special alloy used for the core; for this reason some means has to be adopted to prevent any such possibility.

Instead of connecting the primary winding in series between the anode and the high-tension supply, we connect a 30,000-ohm resistance there and feed the low-

> frequency component of the rectified detec

British manufacturers in the direction of the perfect low-frequency transformer, which, incidentally, some of our leading firms seem now to have very nearly achieved.

# Short-wave Reception

Coming down to details in the circuic diagram, the necessary provision for ultrashort-wave reception has been made by the inclusion of a .0003-microfarad fixed condenser in series between the .0005-microfarad tuning condenser and coil; the fixed condenser can be shorted when normal broadcast reception is required.

> Three separate plug-in coils are used in conjunction with the variable condenser for tuning over the three separate wave-

> > length

in relation to one another, the variation of reaction being accomplished by means of the .0003-microfarad variable condenser

# LIST OF COMPONENTS

Ebonite panel, 16 in. by 8 in. (Becol, Raymond, Ebonart, Paxolin).

Two strips, one 3 in. by 2 in. and one 6 in. by 2 in. (Becol, Raymond, Ebonart, Paxolin).

.0005-mfd. variable condenser (Lotus, Lissen J.B., Burton, Igranic, Polar).

.coo3-mid. variable condenser (Lotus, Lissen J.B., Burton, Igranic, Polar).

Push-pull filament switch (Bulgin, Lissen, Ben-jamin, Wearite, Lotus).

Panel brackets (Ready-Radio, Bulgin).

I'wo slow-motion dials (Brownie, Vafley, Lotus,

Baseboard, 16 in. by 9 in. (Pickett, Clarion). Three valve holders (Godwinex, Wearite, W.B.,

.0003-mfd. fixed condenser, with series clip (T.C.C., Dubilier, Lissen, Graham-Farish). 2-megohm grid leak (Dubilier, Lissen, Graham-Farish).

.0001-mfd. fixed condenser (T.C.C., Dubilier, Lissen, Graham-Farish).

.0003-mfd. fixed condenser (T.C.C., Dubilier, Lissen, Graham-Farish).

.25-mfd. fixed condenser (T.C.C., Dubilier, Lissen, Graham-Farish).

30,000-ohm wire-wound resistance, with holder (Ferranti, Dubilier, Varley, Lissen, Ready-Radio). Three single coil holders (Lissen, Lotus, Igranic). Screen-grid high-frequency choke (Bulgin, Peto-

Low-frequency transformer (Varley "Ni-core" No.1, Igranic "J," Philips).

Low-frequency transformer (Varley "Heavy-Duty," Ferranti, Igranic, Lissen). Fuse carrier (Bulgin).

Eight terminals, marked: Aerial, Earth, L.T.+, L.T.-, H.T.+, H.T.-, L.S.+, L.S.- (Eelex, Belling-Lee, Igranic).

in series between the reaction coil and earth.

> chosen for two reasons. The absence of any considerable amount of high-frequency

Grid leak rectification has been


tor anode curren t through a .25 microfarad coupling condenser.

The second low-frequency transformer is one of the new Varley heavy-duty type, quite a different instrument from the one used in the first stage; for here the primary will pass 10milliamperes with safety and still retain its high primary inductance, so necessary to high amplification and even frequency response. Another virtue of this transformer is that the valve preceding it can be a small power valve, which will not be overloaded by strong signals, and will pass on unmutilated signals for their final amplification.

These two Varley transformers typify the enormous advances that have been made through the untiring research of

bands. involvi n g nine coil sizes altogether. Those with a large stock of plug-in coils will appreciate the flexibility offered by this

tuning system. The aerial is aperiodically coupled to the main tuning coil, to which is coupled the third coil for Reinartz reaction. All three coils are fixed coupled



# "THE ALL-WAVE HIGH-MAG. 3" (Continued from preceding page)

amplification means that unless the set is operated very close to a broadcasting station (which is not the particular function of this set) the incoming signal will not have a very large amplitude, and consequently will be more efficiently rectified by the grid-leak method than by the alternative method of anode bend. Another reason for deciding on grid-leak rectification in this set is the presence of the transformer coupling between the detector valve and first lowfrequency amplifying valve. To get the best results from the use of this transformer a medium-impedance valve is recommended and here again grid-leak rectification offers the better alternative.

It may be wondered why a coor-microfarad fixed condenser has been connected between the anode of the detector valve and earth when there is already a by-pass capacity to earth provided by the reaction condenser. The point is that the reaction condenser in the nature of things is constantly varying in capacity and on minimum adjustments does not provide

sufficient by-passing for the high-frequency current which flows in the anode circhit of the detector and which must not be allowed to pass into the low-frequency amplifying stages.

No special output circuit for the loudspeaker has been included as it was desired to keep down the cost within practical limits.

# Common H.T. Supply

The common source of high-tension supply works out very well in practice, for the maximum is only applied to the last two valves, the 30,000-ohm anoderesistance in the detector anode lead dropping the maximum to a sufficiently low working anode voltage for the detector valve. In the high-tension negative lead is arranged a fuse which will prevent damage to the battery and valves, should a wrong connection be made.

Those who see in this set something that meets their own particular requirements should consult the list of components necessary to assemble what has been very descriptively called the "All-wave Highmag. 3."

From the illustrations accompanying this article the general layout of the components should be sufficiently clear to render a detailed description unnecessary; there are one or two little pointers that will help. For example, the three single-coil holders mounted in line must be fitted in the exact pin-and-socket relationship to one another as is clearly shown by the reduced reproduction of the blueprint. If these coil holders are not so mounted and, of course, subsequently wired exactly as indicated, reaction may be found impossible, due to a reversal of current. The coil holders are mounted sufficiently distant from the front of the baseboard to allow for the largest size of tuning coil to be inserted without fouling the tuning condenser on the panel.

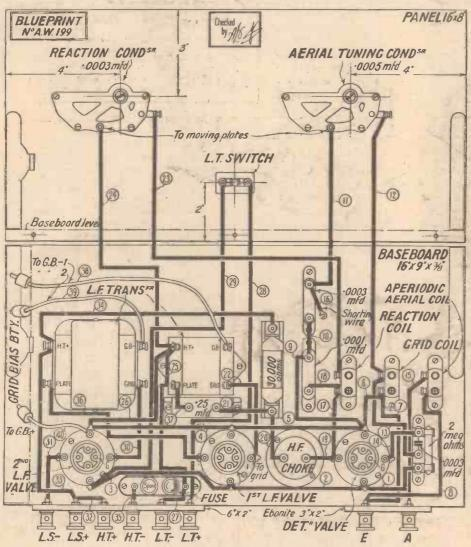
# Assembly

The exact sequence of assembly is not of great importance, but probably the most convenient way is to start by drilling the panel for the accommodation of the variable tuning condenser and variable reaction condenser and filament switch, not forgetting the panel brackets. The positions of the holes for these one-holefixed components and for the holes involved in the panel to baseboard fixing can be accurately determined by placing the fullsize blueprint (available from this office for is. post free), fair and square on the panel and pricking through with a needle. While the drilling tools are still handy, the terminal strips for the aerial-earth and battery and loud-speaker connections can also be drilled as shown. Work can now quickly proceed by the fitting of the panel components and the terminal strips and then both panel and strips can be mounted on the baseboard, leaving the careful dispositioning of the baseboard components to be done. Lastly comes the rather more arduous process—the wiring together of the components.

Here again work can be considerably facilitated by careful reference to the blue-print which is more explicit than words. Covered Glazite neatly bent at right angles so that all wires are either parallel with or vertical to the baseboard and panel looks neat in the original model and can be duplicated by an enthusiastic constructor.

The grid-bias battery leads, consisting of two negatives and one positive, are suitable lengths of rubber-covered flex, soldered to convenient wiring points in the receiver. This allows for the incorporation of the grid bias battery in the cabinet if desired.

Next week, we shall deal with the operation and maintenance of the "All-wave High-mag. 3" for the benefit of those who in the meantime have started on its construction.



The wiring diagram of the ' All-wave High-mag. 3." Blueprint available, price 1/-



Adot. of Tr.c General Electric Co., Wagnet 1. Com., Manysway, London, W. C.



# The Finger Test

THE most difficult faults to trace are usually those which have the effect of lowering the quality of the reproduction or of producing instability. I have a particular fault in mind which I had to deal with not very long ago. It was not a difficult one, but at the same time it might have puzzled those without a

few spare parts.

The set had one of its stages resistance-capacity coupled and the grid leak was disconnected. I discovered this almost immediately, because the output and the quality of the reproduction were not what they should have been; suspecting a break somewhere I had placed my fingers on different points. When I touched the end of the grid leak connected to the grid the signal strength improved immediately, and a new grid leak had the effect of restoring the set to normal.

I do not know what readers do first when a set is faulty, but I generally touch the grid terminal of the last valve holder first and, if there is a noise from the loudspeaker, assumes that this last valve is at all events working. Then I touch the grid of the preceding valve. If it happens to be the detector a buzz is usually heard when the grid terminal is touched. It is surprising how soon one becomes accustomed to spotting faults from the simplest of tests.

# Are the Valves to Blame?

When the shielded-grid high-frequency amplifying valve was first introduced we were led to believe that all our high-frequency troubles would disappear. But, as a matter of fact, I believe there are as many sets in use to-day that have an unstable or oscillating high-frequency stage with a shielded valve as there were a year or two ago, when neutralised high-frequency circuits were used.

This accounts, no doubt, for the fact that the shielded valve is not as popularwith amateurs as it might be. Much of the oscillation trouble is to be traced to unsatisfactory arrangements of the parts, and sometimes the coils are not quite right. Unfortunately, too, shielded valves vary rather widely in their electrical characteristics, with the result that whilst a receiver may function very well with a particular shielded valve, instability is experienced when another valve is fitted.

The second valve may have a lower value of impedance or it may be a better

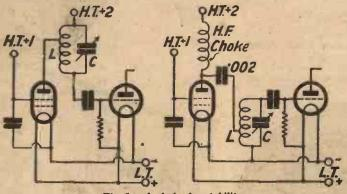


Fig. 1. A choke for stability

valve from the point of view of its mutual conductance. All one can do without modifying the coils is to find the best working voltages and, if necessary, stabilise the aerial circuit by fitting a grid leak across the aerial tuning condenser. This grid leak may have to be a low one, such as 100,000 ohms, but it would be

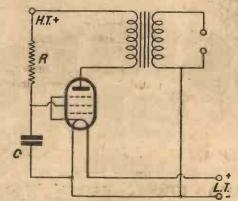


Fig. 2. Connections of pentode output stage

better to try in the first instance a leak of, say, ¼ megohm.

# A Choke for Stability

The tuned-anode circuit—or, rather, its

tapped variety—may prove rather troublesome in a four-valve receiver having two low-frequency stages unless suitable precautions are taken.

I have found a tendency for such a set to motor-boat, for instance, unless each anode circuit is fitted with a resistance condenser or anode-circuit filter. Complete

filtering will naturally prevent motor-boating and the distortion which arises long before the oscillations which we often hear as a squeal or as a popping noise have commenced.

Quite apart from other circuit reasons, however, the highfrequency choke and condenser circuit with the tapped-anode coil actually joined in the grid circuit is a most effective motorboat stopper, and rarely is it necessary to add further apparatus to the anode circuit. For this reason it should be more

widely used, as a proportion of sets are not too satisfactory because of a tendency to instability.

The owners, not having experience of numbers of receivers, may not be aware that their set is below normal. In Fig. 1 a coupling condenser of .902 microfarad is indicated. The tapped anode coil is marked L and its tuning condenser C,

# A Pentode Tip


When a pentode receiving valve is employed in a receiver, care must be taken that it is used with the correct grid bias and high tension. Do not overlook the fall in voltage over the choke or other part joined in its anode circuit, and when necessary connect a resistance condenser filter to the grid of the valve that is supplied with high-tension.

Owing to the fact that the voltage of this grid, which is sometimes termed the priming grid, must not be very much less than that of the anode, too a high a value of resistance in the filter cannot be used. The value of 10,000 ohms is, however, usually quite satisfactory and a 2-microfarad fixed condenser. The connections should be made as in Fig. 2, the resistance and condenser being marked R and C.

# BUILD YOUR OWN SUPER LOUD SPEAKER.

FOR 27/6

CHE UNITE THIS wonderful unit gives excellent reproduction over the whole range of musical frequencies. It is constructed on the balanced armature principle and has a powerful permanent magnet system with a step-up mechanism for driving the cone.



PRICE 15/-



SSEAMO THIS chassis has been produced for use in conjunction with the B.T.H. cone unit. A corrugated cone is used and not only does it vastly improve the response, but also prevents unpleasant paper rattle. It is supplied finished in our standard radio brown, ready drilled for baffle board mounting.

PRICE 12/6

Advt. of The EDISON SWAN ELECTRIC CO., LTD., Incorporating the Wiring Supplies, Lighting Engineering, Refriceration and Radio Business of the British Thomson Houston Co., Lld.

> Head Office and Showrooms Ediswan Radio Division: 1a, NEWMAN STREET, OXFORD STREET, W.1. SHOWROOMS IN ALL THE PRINCIPAL TOWNS.


PRODUCTS EDISWAN

# "A.W." TESTS OF APPARATUS Conducted by our Technical Editor, J. H. REYNER, B.Sc. (Hons.), A.M.I.E.E.

# Standard Wet H.T. Batteries

HE popularity of wet H.T. cells appears to fluctuate from time to time, but there is little doubt that the large-capacity H.T. type is most suitable for the purpose of supplying a high value of H.T. current which may be increased on occasions to 60 or 70 milliamps.

We have on previous occasions tested wet H.T. batteries made by the Standard



Standard wet H.T. battery

Wet Battery Co., of 184-188 Shaftesbury Avenue, W.C.1, and the tests have invariably proved satisfactory.

The makers have recently sent us for report a battery made up of their large "Standard" type No. 4 cells, which owing to their high capacity, will supply large high-tension currents suitable for working powerful amplifiers operating moving-coil speakers. The mall refinements which from experience have been incorporated in the lower-capacity cells are included. Leakage of the electrolyte from the glass containers is prevented by waxing the tops of the glass containers.

The positive carbon element forms a part of the inner "sac" electrode which has proved so efficient in all types of wet cell. Surrounding it there is the outer zinc electrode to which reference has already been made.

A battery consisting of these cells has now been in use for some months in our laboratories and is still showing full voltage. Apart from filling and keeping the electrolyte up to the correct level, no other attention has been necessary.

# Varley Pick-up Arm

HE design of tone arms for electrical pick-ups has engaged the attention of manufacturers for some time and as a result one sees many ingenious forms of this simple, but necessary accessory to the pick-The simple tone-arm, fitted to the normal gramophone may suffer from the disadvantage that it does not maintain

the playing of a record.

One of the most interesting and practical tone-arms available to the public is the Varley parallel-motion type, incorporating principles which make for low record wear. The main arm of this pick-up rotates between two ball-bearing joints and is in consequence particularly smooth in motion. The member to which the pick-up is attached is free to rotate in a vertical plane and can also move in a horizontal plane being actuated by a subsidiary arm in parallel with the main arm. This device automatically ensures that the tracking of the needle is correct throughout the playing of a record.

In addition to the features already outlined an automatically controlled stop is fitted which may be adjusted to suit various types of record: for example, in some records, the cutting only occupies a small portion of the surface and with some arms the automatic stop will not function at the



The Varley pick-up arm

correct position. With the Varley pick-up arm, however, by rotating a knob one can automatically set the stop to function at the correct position on the record.

This component which is finished in polished aluminium is a thoroughly sound engineering job. It is a Varley product of 103 Kingsway, W.C.2.

# Telsen Transformers

TOW that the principles of low-frequency transformer amplification are well understood it is generally accepted that the transformers employed should be designed to suit the conditions under which Thus, the type they are to operate. employed in the first stage following the detector valve should have a high-primary impedance, whereas in the second stage, when following a valve of lower impedance the value of primary impedance may be appreciably less.

We have recently tested two Telsen to participate in the demonstration.

the needle in its correct track throughout transformers, one having appreciably larger physical dimensions than the other. The more expensive type, which has a step-up ratio of 3 to 1 sells at 11s. 6d. and on test in our laboratories gave a primary inductance of 15.3 henries with 1 milliampere D.C. flowing through the windings and 13.4 henries with 10-milliamperes, indicating



The Telsen Transformer

that the transformer does not readily saturate. It is understood that this type may also be obtained with a step-up ratio of 5 to 1.

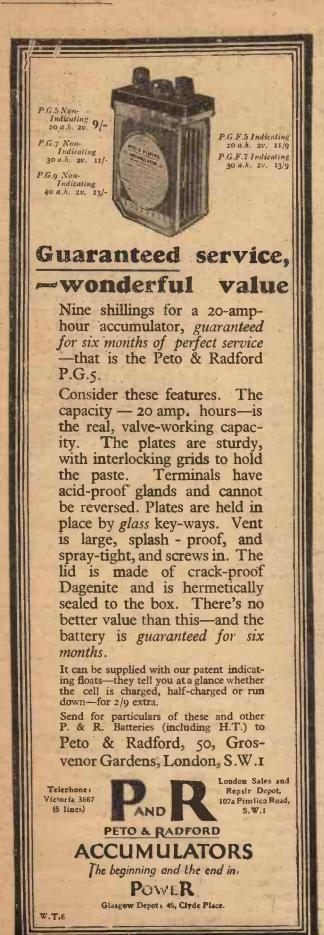
The smaller type which we tested had a step-up ratio of 3 to 1 and a primary inductance of approximately 9 henries with 3-milliamperes flowing through the winding; it is therefore quite suitable for use after moderately low-impedance valves and should make a good portable set component.

Both instruments are encased in iron shrouds and are fitted with four terminals with the notations marked clearly at the side. They may be recommended to readers.

On September 7 the B.B.C. is broadcasting through Belfast a running commentary on the Ulster Grand Prix Motor Cycle Race from the Antrim course.

Another B.B.C. SOS call for a Scottish fisherman has been answered. The call, which was to the skipper of a Buckie steam drifter on account of his wife's dangerous illness, was picked up at the herring fishing off the West Coast of Scotland and all speed was made for the nearest port.

Nine American Boy Scouts talked with their parents in Jackson, Michigan, from Paris recently, the conversations lasting forty minutes. Captain Sparks, who commanded the Jackson American Legion, was the donor of the call, which cost £150. Loud-speakers and microphones were installed at both ends to permit all present





# THE LOUD-SPEAKER MUST MATCH THE VALVES

In the general run of things considerable attention is paid to the earlier portions of the receiver. We design our tuning circuit or circuits with a view to simplicity, ease of control, selectivity, or whatever the particular requirement is, we arrange our detector to perform its functions efficiently, and we probably go to a certain amount of trouble to obtain satisfactory performance from the L.F. stage or stages. Then, when it comes to handling the output from the set, we connect a loud-speaker in the anode circuit of the last valve and hope for the best.

There certainly has been a tendency recently to utilise a choke-output circuit, the function of which is to isolate the high-tension battery from the audio-frequency currents, thus avoiding battery coupling to a considerable extent, while, in addition, the steady anode current on the last valve, which is inclined to be heavy, does not flow through the delicate windings of the loud-speaker. Even this precaution, however, is adopted more with a view to avoiding distortion in the amplifier itself rather than any attempt to make the last valve operate under its most satisfactory conditions.

The output transformer is another solution to the problem of avoiding backcoupling. Here the anode current in the last valve flows through the primary winding, while the audio-frequency currents are transferred to the secondary from which they flow through the loud-speaker winding. This particular method, however, has the advantage that it is possible to adjust the ratio of transformation either to give a step-up or a step-down, so that the effective anode impedance of the output valve can be adjusted within certain limits. In most practical cases a step-down ratio is required, and Messrs. Ferranti make a range of output transformers covering ratios from I-I to 66-I.

Any reader who has experimented at all seriously with moving-coil loud-speakers will be able to answer this question without hesitation. The matching of the loud-speaker to the valve has a most important effect upon the power output obtainable from the particular circuit. Let us consider the conditions a little more closely.

We apply to the grid of the last valve a certain alternating voltage and we obtain in the anode circuit a change, in current which, passing through the loud-speaker either directly or through the medium of

a transformer, produces an aural response, which is what we are requiring. For a given value of grid swing our object is clearly to obtain the greatest possible variation in the anode current operating through the particular loud-speaker. The loud-speaker is doing work, i.e., absorbing energy, and it therefore behaves largely as a resistance. It is indeed the product of the current and the voltage developed across this effective resistance that determines the power output from the loud-speaker.

# Proportionate Resistances

Now it must be obvious at once that the relative proportion of the loud-speaker and the valve resistance exercises considerable effect upon the power output. If the external anode impedance is very small, then the majority of the power developed in the anode circuit will be wasted inside the valve itself and only a small proportion will be developed externally. As we increase the external impedance, so the proportion of the power developed outside the valve increases; but, on the other hand, the total resistance of the circuit has increased so that our current is diminished.

The two effects work in opposite directions. At first, the increased proportion of power developed externally more than counteracts the reduced total current, and the power output in the loud-speaker increases. After a certain point, however, the falling off in the current begins to exercise its sway and our power commences to fall off again. Viewed from this angle, it is quite easy to work out the conditions

# WIRELESS WIT

HAROLD (showing grandmother his new set): "You know who invented wireless, don't you, Grannie? It was Marconi."

GRANNIE: "Harold, Harold! Don't be so disrespectful. You should say Mrs. Coni."

RECENTLY a man was discovered with his head jammed into the opening of a horn loud-speaker. At the hospital he explained that he was Scotch, that he was listening to a broadcast church service, and that he had heard somebody drop the collection plate.

"I BELIEVE in getting the best out of my radio," said the American as he produced a bottle of whisky from the battery compartment. What exactly is the effect of the loud-speaker impedance upon the performance of the set? Does it really make any appreciable difference, or is it simply an imaginary benefit? Our Technical Editor answers these questions below

for maximum power output with a given voltage swing on the grid. It is found that this is a maximum when the external anode impedance is equal to the resistance of the valve.

It is clear at once, therefore, that the effect of matching the loud-speaker to the valve is to increase the efficiency of the valve so that it gives a greater power output for a given input. In other words, on a given signal the set will give a greater volume of sound. There is, however another factor to be considered, and in the fulfilment of this second condition we obtain a slightly different criterion for the optimum position, although the need for matching the impedance remains equally vital.

We do not require the greatest possible output from the valve irrespective of other conditions. What is wanted is the best undistorted power output. Now, here we have to consider the limitations imposed in order that distortion shall not be present. Our grid swing cannot exceed a certain amount, for if we make the grid positive we run into grid current, while if we make the grid too much negative we commence to operate on the curved portion of the valve characteristic which introduces distortion again.

At first sight it appears that the limits set by these two conditions are definite and easily determined from the static characteristics. This is not the case, however, for when a valve is operating, the anode voltage is continually changing, due to the varying anode current passing through the external impedance. As a result of this, the voltage on the valve increases as the grid becomes more negative, and this has the effect of lengthening the straight portion of the curve. Our effective maximum grid swing without causing distortion is thus somewhat larger than is apparent from an examination of the static characteristic, and the extent of this increase is dependent upon the anode circuit. Where the anode circuit impedance is small, the increase is little or none, whereas if the anode circuit impedance is increased, so the effective grid swing may increase by 50 or 60 per cent., so that the anode impedance has a very definite effect upon the maximum input which can be applied to the valve without causing distortion.


Added to this, we have the effects already discussed of the proportion of the total power developed external to the valve, and

(Continued on page 274)

EVERY INFLECTION BROADCAST
TO PERFECTION WITH

For public address systems, wireless telephony and similar work, this microphone is ideal, as the carbon granules employed are specially selected and meshed.

The instrument is particularly sensitive and has an excellent frequency response curve. It may be used with any suitable amplifier by connecting it in series with a 4 volt battery capable of giving 20 milliamps and the primary of a 1:30 step-up transformer.



Price £6 - 0 - 0

SWA N R

The EDISON SWAN ELECTRIC CO., LTD., Head Office & Showrooms Ediswan Radio Division; la, Newman Street, Oxford Street, W.l. SHOWROOMS IN ALL THE PRINCIPAL TOWNS. Incorporating the Wiring Supplies, Lighting Engineering, Refrigeration and Radio Business of the British Thomson-Houston Co., Ltd.

### THE PANEL A REPUTATION

Registered

Trade Mark

The original BECOL Low Loss Former, made in sizes 1" up to 4" outside diameter in lengths up to 36 in. The former that re-mains r.gid when wound,

LOOK FOR TRADE MARK

BECOL Panels tested to 104,000 volts. Ground square to size and can be relied upon.

DO NOT BE PUT OFF WITH AN IMITATION.

Write for copy of BECOL Handbook on Wireless Circuits. Full data of windings and illustrations. Price 4d. Post Free.

THE BRITISH EBONITE CO., LTD., HANWELL, LONDON, W.7

# Amateur Wireless HANDBOOKS

each 2/6 net.

The Shielded Four-electrode Valve.

Loud-speaker Crystal Sets.

Wireless-controlled Mechanism for Amateurs.

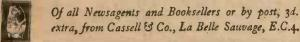
The Short-wave Handbook.

The Wireless Man's Work-

The Practical "Super-het" Book.

The Practical Wireless Data Book.

THE BOOK OF THE NEUTRODYNE, by J. H. Reyner, B.Sc. (Hons.), A.M.I.E.E. Price 1/6 net, or post free for 1/9









PRICES Standard Capacity. Standard Capacity.

"Wiray" 9-volt Grid
Blas Type 2/"Wirin" 60-volt H.T.
Type ... 10/6
"Wirup" 99-volt H.T.
Type ... 18/"Wisol" 108-volt H.T.
Type ... 20/Treble Capacity

Typo ... 20/-Treble Capacity. "Kelin' 60-volt H.T. Type ... 19/"Kolup" 99-volt H.T.
Type ... 32/6

TO THE FORE!

The first serviceable dry cell was made by Hellesens over forty years ago, in 1887. Since then Hellesens have made dry cells exclusively, noth-

ing else at all:
As a natural result, the Hellesens
Dry Battery is the best the world

Dry Battery is the best the world produces.

Expert and amateur alike agree that it is real economy to pay the slightly higher initial cost of a Hellesen, because it lasts so much longer. They will also tell you that it pays handsomely to buy a double- or treble-capacity Hellesen, since the increased capacity is much greater, in proportion, than the increased price.

(E.g.—Standard capacity 60-voit WIRIN costs 10/6: the 60-voit KOLIN, giving three times the capacity, costs only 19/-, a saving of 12/6.)

Ask your dealer, then, for a Hellesen, and be assured that you are getting the best and the most economical H.T. battery obtainable.



A. H. HUNT, LTD., CROYDON, SURREY

# PAYING THE PIPER

# JOTTINGS FROM MY LOG By JAY COOTE

In most European countries in which a broadcast tax is collected for the benefit of the transmitting studios, the listener is consulted in regard to the style of entertainment most likely to give him pleasure.

Since I have been staying on the Belgian coast, I have been given many opportunities of hearing the English broadcasts, and I can only endorse the opinions expressed by a number of foreign radio fans with whom I have come into contact, that although the actual transmissions are perfect, from the engineering point of view, the programmes are unsuited to the particular period of the year.

# Light Programmes Wanted

During the bright sunny days and warm evenings the greater part of Europe has recently enjoyed, light entertainments only will hold the fan to his wireless receiver. Little interest, if any, can be taken in technical or other talks, and of these, only the weather forecasts and news bulletins will hold the listener's attention.

Most Continental studios possessing the experience of previous years, have realised this fact, and many of them, taking into consideration the knowledge that the general public will listen attentively to orchestral and other performances taking place in the open, have made arrangements to devote many hours of the day to outside broadcasts.

Germany, perhaps, is the country most favoured with spas and watering resorts, and consequently finds no difficulty in giving its unseen audience a large variety of light popular entertainments from well-known kursaals and casinos.

# Continental Enterprise

Try for some of these stations even in the early morning, and you are sure to strike two or three at least, which can offer you performances by first-class orchestras. On Sundays, especially, you may pick up a number of these outside broadcasts. The early concert from Berlin is on the air at 6.30 a.m., admittedly it is an early one, but who wants to stay abed these fine days? Towards lunch time, the studio will take you over to one or other of the public squares for a military band performance and if light music is required for the evening hours you are safe in turning to Cologne (via Langenberg), to Hamburg, or even better still, to Frankfurt, which makes so much of its fashionable neighbour, Wiesbaden, during the summer season. Hilversum, as of yore, still connects us almost daily with the famous Scheveningen Kurhaus, and Brussels, which you may capture at times, on higher power, will switch you over, whenever the occasion is a worthy one, to the Ostend Kursaal. In its recent side resort, the B.B.C. showed the British

public the class of entertainment offered to visitors by these places of amusement.

Too little is made in Great Britain of the entertainments provided by our seaside resorts or inland hydros, and too much of the studios, for the period of the year. As regards light programmes we have much to learn from the Continent.


# "THE LOUD-SPEAKER MUST MATCH THE VALVES"

(Continued from page 272)

if we combine these two effects we can again work out the conditions for maximum undistorted power output from the valve. The optimum condition here is again quite definite, although different from that obtained in the previous case. It is that the external impedance should be twice the internal resistance of the valve.

hours you are safe in turning to Cologne (via Langenberg), to Hamburg, or even better still, to Frankfurt, which makes so much of its fashionable neighbour, Wiesbaden, during the summer season. Hilversum, as of yore, still connects us almost daily with the famous Scheveningen Kurhaus, and Brussels, which you may capture at times, on higher power, will switch you over, whenever the occasion is a worthy one, to the Ostend Kursaal. In its recent relays from that well-known Belgian seaside resort, the B.B.C. showed the British

# ILLUSTRATING ONE VERY GOOD REASON—





# FOR KEEPING A LOUD-SPEAKER EXTENSION OFF THE GROUND.



# EPHONY BROADCAST

(Broadcasting stations classified by country and in order of wavelengths)

Moteon	Kilos	Station and Power Call Sign (Kw.)		Kilo- cycles		ower Kw.)	Metres	Kilo- cycles	Station and Call Sign	Powe (Kw
metres							*332			
25 53	GREA	T BRITAIN Chelmsford	329 836	914	Grenoble (PTT) Petit Parisien	0.5	*385	905	Naples (Napo Genoa (IGE)	3.0
20.00	121/31	(5SW) 15.0	346	869	Strasbourg	0.3	*441	779	Rome (Roma)	3.0
*200	1,500	Leeds (2LS) 0.13	353		Algiers	2.0	453	662	Bolzano(IBZ)	0.3
•242	1,238	Belfast (2BE) 1.0 Newcastle (5NO) 1.0	368	815	Radio LL		*501	599	Milan (Milano	7.0
•261	1,148	Newcastle (5NO) 1.0	9003		(Paris)	0.5		YUG	OSLAVIA	
288.3	1,040	Swansca (5SX) 0.13 Stoke-on-Trent	*381	788	Radio Toulou.e	9.0	*367			m) 10
200.0	4,040	(6ST) 0.13	377	729	Radio Maroc Rabat)	2.0	*431	977	Zagreb (Agra Belgrade	2.5
288.5	1,040	Sheffield (6LF) 0.13	436	687	Radio Flandre	2.10	568	530	Sjubljana	
288.5	1,040	Plymouth (5PY) 0.13 Liverpool (6LV) 0.43			(Lille)	0.5			ATVIA	
288.5	I,040	Liverpool (6LV) 0A3	447	671	Paris (Ecole		*525		Riga	4.0
288.5	1,040	Hull (6KH) 0.2 Edinburgh	408	6.0		0.7			HUANIA	
200.0	2,040.	(2EH) 0.35	1,350	640	Tunis (Kashah)	5.0 0.6	*1,935	355	Kovno	7.0
. 288.5	1,040	Dundee (2DE) 0.13	1,444	207.5	Biffel Tower	8.0	_,,,,,,	-		
288.5	1,040	Bournemouth	1,725	374	Radio Paris	8.0	•283	1,058	ORWAY Notodden	0.7
000 5		(6BM) 1.0 Bradford (2LS) 0.13		GE	RMANY		<b>9</b> 365	820	Bergen	
*301	1,040	Bradford (2LS) 0.13	*218 *227	1,373		1.5	***************************************	56x	Frederiksstad	1.0
•310	995	Aberdeen (2BD) 1.0 Cardiff (5WA) 1.0	•234	1,319		4.0	447	671	Rjukan Tromsoe	1.0
•356	842	London (2LO) 2.0	*239	1,256		4.0	458	162	fromsoe	1.0
*377	797	Manchester	*246	1,220	Kiel	0.7	453 453	662	Aglesund Porsgrund	1.0
•399		(2ZY) 1.0	*246	3,220		0.7	*493	608	Oslo	1.5
°479	753 626	Glasgow (5SC) 1.0 Daventry (5GB) 17.0	*253 *259	1,184	Diesiau	4.0			OLAND	
1,554	193	Daventry Daventry	*270	1,112		1.5	•313		Cracow	1.5
.,	-93	(5XX) 25.0	*276	1,085		4.0	•335	959 896	Posen	1.5
	, A1	USTRIA	0283	1,058	Magdeburg	0.7	385	779	Wilno	1,5
*246	1,220	Linz 0.5	•283	1,058	Berlin (E.)	0.7	*408	734	Kattowitz	10.0
*283 *352	1,058	Innsbruck 0.5	•283	1,058		0.7	*1,411	212.5	Warsaw	10.0
*453	851 666	Graz 5.0 Klageniurt 0.5	*319 *325	941		0.75 6.0			UMANIA	
*517	581	Vienna 15.0	*339	923 887	Bremen	0.75	•391	761	Bucharest	2.0
		ELGIUM	*360	833	Stuttgart	4.0			USSIA	
235	1,276	Charleroy (LL) 0.25	*372	800	Hamburg	4.0	*351		Leningrad	10,0
250	1,203	Schaerbeek-	*390	770	Frankfurt	4.0	*427 *483	702.5		2.0
050		Brussels 0.5	*418 *453	716 662		4.0 0.75	*825	623.5 364	Moscow (PTT)	25.5
250 280	1,200	Ghent 0.5	*456	657		0.75	1 080	283	Tiflis	10.0
*509	3,07I 590	Liége 0.5 Brussels 1.0	*473	635	Langenberg z	5.0	1,000	300	Leningrad	20.0
		O-SLOVAKIA	*533	563	Munich	4.0	*1,304	230	Kharkov	
•263	1,139	Morava-Ostrava 10.0	*560 *560	536	Augsburg	0.5		8	SPAIN	
•279	1,076	Bratislava	570	536 527		0.7	251	1,193	Almeria (EA II	
•293		Kosice 2.0	•1,635	183.5	Zeesen 2	0.0	*949	950 860	Oviedo (EAJ1	9) 0.5
•342	878	Kosice 2.0 Brunn (Brno) 2.4	2,100	142	Norddeich 1	0.0	4948	800	Barcelona (EAJ	1) 8.0
*487	617	Brunn (Brno) 2.4 Prague (Praha) 5.0	2,290	131	111010101011111111111111111111111111111		*368	815	Seville (EAJ5)	0.5
		NMARK		GRAN	ND DUCHY	- 1	403	743	San Sebastian	
*281	Z,067	Copenhagen	1,220	246	Luxembourg	2	*101		(EAJ	8) 0.5
		(Kjobenhavn) 1.0			DLLAND		*424 458	707	Madrid (EA 17 Salamanca	3.0
1,153	260	Kalundborg 7.5 THONIA	31.4	9,554	Eindhoven (PCJ) 2	= 0	- ADO	662.	(EA I2	2) 0.55
•297	1,010	Reval (Tallian) 2.0	*300	1,000	Hulzen vla Hil-	0.0		C1	VEDEN	
		NLAND	1		versum aerial		231	1,301	Malmo	. 0.5
*221	7,355	Helsingfors 0.8			until 5.40 p.m.		*257	1,160	Hoerby	10.0
1,796	267	Lahti 40.0	44 050		B.S.T.)	5.0	270	1,112	Trollhattan	0.4
		RANCE	•1,070	880	Huizen via Hil- versum aerial		*322	932	Goeteborg	0,0
170	1,750	St. Quentin 0.25 Fécamp 0.5			after 5.40 p.m.		322 *436	932 689	Stockholm	0.5
212.8	1,410			i	B.S.T.)	5.0	*542	551	Sundsvall	1.0
220 230	1,364	Ste, Etienne 0.3	*1,070	280	Scheveningen-		•770	554 389	Ostersund	2.0
237	1,304	Juan-les-Pins 0.4 Bordeaux (Radio Sud-Ouest) 2.0	15			5.0	1,200	250	Boden	2.0
238	1,260	Bordeaux (Radio	*1,875	IO.3U a.II	n. to 5.40 p.m. B.S. Hilversum via	.1.)	•1,348	222.5	Motala	30.0
		Sud-Ouest) 2.0	1,010	200	Huizen aerial			SWIT	ZERLAND	
240	1,250	Radio Nimes 1.0			(AVRO)	5.0	*403	743	Berne	1.0
*255 *265	1,175	Toulouse (PTT) 1.0 Lille (PTT) 0.8		H	JNGARY		459		Zurich	0.0
268	1,130		550	545	Budapast 1	5.0	680 760	442 · 395	Lausanne	
•276	2,087	Rennes (PTT) 1.0	1000		ELAND		1,010	297	Basle	
*: 86		Montpelier	•1,200	250	Reykjavik	1.0	-,3-0		URKEY	
		(PTT) 1.5			FREE STATE	1	*1,200		Stamboul	5.0
292 *294	7,028	Radio Lyons 1.5 Limoges (PTT) 0.5	*225	1,337	Cork (1FS)	1.5	2,200	-3~	,,,	
304	986	Bordeaux (PTT) 0.5	•413	725	Dublin (2RN)	1,5	2.00			***
304	916				ITALY		All v	vaveleng	ths marked	with a
309	970	Radio Vitus 2.0	248	1,209	Trieste (testing)		asterisk	have b	een allotted at	corain,
*316	950	Marseilles (PTT) 0.5	* *274	1,094	Turiu (Torino)	7.0	to the 1	lan de f	. mP.	



Engineers whose judgment is unquestioned, know that they can place utmost reliance on parts that are stamped with our name.

See that you receive a copy of our new fully illustrated 56-page catalogue;

A. F. BULGIN & CO., 9-10-11 CURSITOR ST., CHANGERY LANE, LONDON, E.C.4





No chance of error or burnt-out valves here—the name engraved on both parts gives you the right connection every time. Even if you doin't see the name they are designed so that high voltage plugs will not fit into low voltage sockets. Essential for Mains Receivers, Battery Eliminators, and wherever foolproof connections are needed.

Panel Portion 3d,

9d.

Flex Portion 6d.

Ask your dea ar yor Belling-Lee Handbook "Rade Connections"

# FOR EVERY RADIO CONNECTION

Adet, of Belling & Lee, Lid, Queensway Works, Ponders End, Mdz. National Radio Exhibition, Olympia, Sept. 23-Oct 3, STANDS 263 264

# LETTERS TO **EDITOR**

The Editor does not necessarily agree with the views expressed by correspondents.

# Kolster-Brandes Sunday Transmissions

SIR,—You may have observed that, in addition to the fortnightly Sunday concerts which are broadcast from the Hilversum station under the direction of Mr. Hugo de Groot, we are now having another series of programmes transmitted from Radio Toulouse every alternate Sunday evening between the hours of 6 and 8 p.m.

This now provides for a Kolster-Brandes entertainment every Sunday evening from one or other of the stations. The Kolster-

Stand No. 57, Radio Exhibition, Olympia; also demonstrated at 7, Beacons-field Terrace Road, West Kensington (first road on left of main entrance to Olympia).



# ALL ABOUT THIS AMAZING PERMANENT HIGH-TENSION BATTERY THAT LASTS FOR YEARS

when you can instal the super and money-saving STAN-DARD Battery and secure permanent H.T. that lasts for years. Positively self-regenerative. Recharges itself overnight. Constant, non-varying flow of H.T. all the year round. Eliminates background, improves tone. All that is necessary to maintain the voltage is replenishment of the elements at long intervals, beyond which little or no attention is needed. The only form of permanent H.T. that really solves the problem. Over 100,000 in use. Fill in the Caupon NOW!

Mr. H. Barton Chapple, W.H.Sch., B.Sc. (Hons. Lond.), etc., etc., the well-known radio expert, says: "... was installed fourteen months ago... unhesitalingly recommend this particular battery as being of the highest grade and amply fulfilling the claims of its makers."

# A TOTAL

Popular Model 96-yolt Unibloc Battery, completely assembled as illustrated. Cash £2 3 1, or 7/6 down and five monthly payments of 7/6. No refs., no deposit. Any voltage battery supplied from 1 yolts upwards. Our latest No. 4 cell battery from 60-300 DOWN volts gives 60 milliamps, capacity.

4	TO The Standard Wet Battery Co. (Dept. W.C.), 184-188 Shaftesbury Avenue, London, W.C.2.
a	184-188 Shaftesbury Avenue, London, W.C.2.
	and without obligation. NAME
	NAME
8	ADDRESS.

Brandes Orchestra at Toulouse has been selected from the famous orchestra of the Capitol Theatre in Toulouse. It is from this theatre and with the aid of the same orchestra that Radio Toulouse transmits the excellent operatic programmes to which many of your readers have doubtless listened.

The September 8 transmission is from Hilversum.

KOLSTER-BRANDES, Ltd. (Sidcup).

# The Oscillation Fiend

SIR,—Being a regular reader of your popular paper, and also of "Thermion's" versatile weekly remarks, I would like to correct the said gentleman's idea that oscillation is dead; it has never even

In this district you are not worth considering if you cannot bring in on the loudspeaker about a dozen stations with a det. and one L.F. set, and H.F. valves are merely an encumberance to a set.

The local station (5NO) is, of course, only for paltry crystal sets, and anyone who trys to listen to 5GB between 6.30 and 8 p.m. is treated to the finest collection of Indian war-whoops one could wish to hear.

Appealing to the B.B.C. is hopeless, as it does not appear to have any means of locating oscillation. What this winter will bring I dread to think.

O. M. M. (Chester-le-Street).

# "The James Special 3"

SIR,—A friend of mine has on my recommendation just written for a back number (156) of AMATEUR WIRELESS for blueprint containing "The James (very.) Special 3." Between ourselves, I have constructed half a dozen of them and have not had one failure, and I know of another half-dozen friends that require same. Here are its good points in this swamped area, fifteen miles from 5GB and 5XX.

The special tapping on aerial coil makes use of wavetrap for cutting out 5GB needless. All other three-valvers need one. The volume is terrific on all long waves, English and Continental. Reaction is smooth.

I trust I have not wearied you with this letter, but I felt that I must let you know how pleased I am with this set. As a wireless fiend who has been twiddling for seven years, I may merely add that I have not altered my "James Special 3" since it came out.—F. (Wellingboro').

# Transmission Hours

SIR,—Although an ardent admirer of "Thermion's" excellent articles, I do occasionally think he gets a bit off track on certain subjects. I have in mind his reference to the unnecessarily late start of the daily programmes.

Now I beg to submit that, although 2LO does not start up until midday or after, the B.B.C. finds difficulty in filling its

twelve hours a day with tolerably decent material. Already we grumble at the eternal talks, and yet "Thermion" suggests starting up at 9 a.m. or 10 a.m. merely to give us more of them.

If radio is such a part of American domestic life as "Thermion" suggests, the cartoons which appear from time to time in the periodicals belie the facts, as in these Sadie is for ever asking Cyrus to "Switch off, for Heaven's sake; they're

advertising something."

Furthermore, has "Thermion" no sympathy for the unfortunate-DX fan residing in London?

One more grouse. I cannot see where the eternal "song plugging" about television is going to get us.

Apart from the uselessness of such a small picture as that at present obtainable, how is the man without a televisor going to fare when these programmes are going full swing? His ordinary broadcast set is going to bring in a lot of unintelligible speech and music connected with the matter being televised. This combined transmission will probably usurp the principle wavelengths and entirely exclude the possibility of distant reception. No, sir, I think it would be better to wait until television is a commercial possibility.

F. A. I. (London, W.C.).



In addition to their own extensive range, PETO SCOTT offer YOU Every Known Radio Receiver or Component—all on

# EASY TERMS

The following list is merely representative, and we ask you to fill in the coupon below or send us a list of your requirements.

EXIDE 120-volt H.T. ACCUMULATORS, with crates. Send only 6/11, balance in 11 monthly instalments of 6/11. LEADING MAKES OF H.T. ELIMINATORS from 4/7 down. Balance in 11 monthly instalments of 4.7. CELESTION C.12 LOUDSPEAKER. Send only 19/9 balance in 11 monthly instalments of 10/9.

# **OLYMPIA EXHIBITION**

Stands 42, 43 and 44
On these stands will be gathered together the cream of the exhibition for your inspection. See all the latest models SIDE BY SIDE.

Our new catalogue contains fully illustrated details of ALL the new season's apparatus. It will be a veritable guide to radio. Available September 21st. Reserve your copy NOW!

Mail Cinpon in unscaled envelope under %d.stamp.

# PETO SCOTT COD

Please send me your new 48 pp. lilustrated Catalogue

NAME ....

Pree Demonstrators at d Advice by Qualified Engineers at our Shops:

77 City Road, London, E.C.1

62, HIGH HOLBORN, LONDON, W.C.1.

4, MANCHESTER STREET, LIVERPOOL.

23, WHITELOW ROAD, CHORLTON-CUM-HARDY MANCHESTER.

RULES.—Please write distinctly and keep to the point. We reply promptly by post. Please give all necessary details. Ask one question at a time to ensure a prompt reply, and please put sketches, layouts, diagrams, etc., on separate sheets containing your name and address. See announcement below. Address Queries—Amateur Wireless Information Bureau, 58/61 Fetter Lane, London, E.C.4

Astatic Coils and Screening

Q.—In view of the fact that astatic coils are assumed to be fieldless and do not give rise to assumed to be fieldless and do not give rise to inductive coupling when two or more are arranged in a receiver can it be assumed from this that screening between the coils is unnecessary? I ask this because to omit the screening in my proposed new receiver will be a saving both in cost and space.—J.S. (Salisbury).

A.—Even though astatic coils are practically fieldless and reduce the possibility of coupling between themselves and other components there is always the possibility of coupling between

is always the possibility of coupling between the wires forming the wiring of the receiver id inductances, etc., in the receiver. For is reason it is always advisable to use screeng, at least between the grid and anode circuit omponents of a receiver, especially if a screen id H.F. valve is used. Even the loop in ne wire of the valve filament is liable to create nductive coupling into some components or ome part of the wiring of another circuit n the receiver and the use of a screen will sually reduce if not entirely eliminate such When excessive oscillation is experinced in a receiver and it is proved that excessive reaction is not the cause, it can often be traced to inadequate screening in the eceiver between the various circuits. The

importance of screening in receivers cannot be over emphasised owing to the super efficiency of present day high-amplification valves.-C.L.

# When Asking Technical Queries PLEASE write briefly and to the point

A Fee of One Shilling (postal order or postage stamps) must accompany each question and also a stamped addressed envelope and the coupon which will be found on the last page. Rough sketches and circuit diagrams can be provided for the usual query fee. Any drawings submitted should be sent on a separate sheet of paper, Wiring plans and layouts cannot be supplied. 

# Converting Set for Gramophone Reproduction.

Q.—Having rather an expensive receiver and wishing to make use of it for gramophone pick-up

work I should be glad if you would inform me how I can adapt my set without interfering how I can adapt my set without interfering with the panel arrangements to work in conjunction with my gramophone. I am not a mechanic nor am I handy with tools, so have no wish to spoil the outward appearance of my receiver. Can you suggest how I am to adapt my set for the work in question ?—S.F. (Kensington).

A.—There are a number of special adaptors now on the market which can be plugged into the detector valve-holder of the receiver. These adaptors are permanently connected to the gramophone pick-up so that when the

the gramophone pick-up so that when the normal detector valve is pulled out of its socket the pick-up is connected up in place of the detector valve. The detector valve is usually inserted in a suitable valve holder attached to the top of the gramo-radio adaptor so that the normal detector valve becomes the first L.F. amplifying valve when the gramo-phone pick-up is being used. We advise you to inspect some of these components during the forthcoming radio exhibition, or, failing this, inspect catalogues of the various manufacturers. Firms marketing such components are Burndept, Lissen, Igranic, S. G. Brown, Magnum, Grawor, Magnum, Edison Bell and possibly some others that do not occur to us at the moment.-C.A.



# **COULD YOU BUT SEE THEM**

Not a day, not a post, without letters of praise from satisfied users of the new

# TUNEWELL DUAL COILS

From Brighton, the following:—
"My Mullard S.G.P.3 circuit will not give complete satisfaction. I think the coils are at fault, would yours effect a cure!"

would yours effect a cure I"

The coils were sent and acknowledged as follows:—

"My set is now very satisfactory, your coils have given me plenty of volume and smooth reaction control on both wave bands.

"I am no longer troubled with uncontrollable oscillation. They are really wonderful and I have informed Messrs. Mullard of the great improvement they have made."

# WHAT THE EXPERTS SAY

WHAT THE EAPERTS SAY

Mr. S. W. Flood, the chief technical adviser to
the Scandinavian Broadcast Companies Official
Journal, has recently specified our coils and
ll.F. chokes in his 2.S.G. set and pentode circuit,
The "Europa."

He says: "They are without doubt the finest
DUAL-RANGE COILS I have ever tested:
They are wonder coils, and I am specifying them
for my new circuits to be published,"

for my new circuits to be published."

INSIST ON TUNEWELLS

Prices: DUAL COILS, complete with switches, panel mounting or 6-pin base fitting, 10/6 each (Aerial or Anode) for Mullard S.G.P.3, Clarion 3, Dominion 4, Broadcast Picture 4, etc. Special pins for converting panel-mounting type to 6-pin base type 1/- per dozen. Six-pin bases 2/- each. H.F. Chokes, 5/9 each. Dual Range Coils for Bantam 3, Mullard Master 3, Favourite 3, etc., 7/9 each; ditto. panel-mounting type with switches 10/6 each, Six-pin coils for 20/45 m. to 1,000/2,000 m. from 3/11 each. Two-pin coils all types, from 1/6 each.

each.

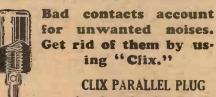
Valve holder fitting coils for Cossor, Lissen, etc.: Dual Range 10/6 each; separate types from 3/11 each.

SEND FOR LISTS

TURNER & CO., 54 Station Rd., New Southgate, N.11 Olympia: STAND No. 95



# The Cure for Clicks!



A resilient plug of great utility giving quick, firm and per-fect contact. Red and Black 2d.

**CLIX TERMINAL BRACKET** 

A ready means of converting permanent connections to the plug and socket system 1d.

**CLIX PARALLEL SOCKETS** Eor use with Parallel plugs or standard valve and coil sockets ld. & 11d.

CLIX 21 VARIETIES of perfect aids to contact are illus-trated in our New Folder "A.W."

LECTRO LINX, LTD. 254 Vauxhall Bridge Road, S.W.1

WILL BE STAND 261, OLYMPIA 



ROMENADE concerts from the Queen's Hall will be relayed by 2LO, 5XX, and other stations on the following dates: September 5, 7, 9, 11, 13, 17, 20, 23 and 26; from 5GB on September 6, 10, 12, 14, 16, 18, 21, 24, 25, and 27.

Listeners to 5GB on September 11 will hear a satire on suburban life entitled Squirrel's Cage, by Tyrone Guthrie; it is also to be given from 2LO and 5XX on the tollowing day. Squirrel's Cage was broadcast last March and met with great success.

2LO on September 10 will broadcast an "all-black" vaudeville programme, probably including the following artistes: Williams and Taylor, Jackson and Blake, Zaidec Jackson, and a coloured chorus.

The following colonies will be represented in a "Colonial" vaudeville programme from 2LO and 5XX on September 14: Australia (Albert Whelan), New Zealand (Keith Wilbur), South Africa (Kerslova and Noel Eadie), and also Canada.

On September 13 the 5GB studio will broadcast a "match-making medley" entitled Romance Unlimited, by Dorothy Eaves. Well-known broadcasting artistcs taking part in this programme are Alfred Butler, Phyliss Lones, John Rorke, Colleen Clifford, George Buck, Edith James, and Jack Venables.

Newcastle on September 12 is to broadcast a special Irish programme, sponsored by Alderman Sir John Fitzgerald, D.L., J.P., who has been both. Sheriff and Lord Mayor of Newcastle, and is one of the most prominent Irishmen in the north of England. Irish artistes taking part are Joan Vincent (soprano), D'Arcy Woolven (baritone), and Denis O'Neil (entertainer).

Winners at the Royal National Eisteddfod of Wales, Liverpool, 1929, are to broadcast a concert from Cardiff on September 14. They are Ethel Gomer Lewis (mezzo-soprano), Ben Jones (baritone), Edmund Hopkins (violin), the Penybont Quartet, and the Cory Silver Band (conducted by J. G. Dobbing).

To celebrate the anniversary of the birth of Antonin Dvorak on September 8, the North Regional Stations will broadcast a programme of this great composer's works. played by the Northern Wireless Orchestra under the direction of T. H. Morrison. Percy Bilsbury (tenor) will sing some gipsy and biblical songs by Dvorak.

Cardiff is to relay a concert given by the National Orchestra of Wales from the Pavilion, Llandaff Fields, on September 15. The soloists will be Gwladys Naish (scprano) and Melsa (violin).

Cafe an Lait, a condensed musical comedy by Charles Brewer, is down for broadcast from 5GB on September 16. The scene is a coffee stall "up West" and the artistes taking part are Cyril Lidington, Wynne Ajello, Alfred Butler, and Harold

Southport and Blackpool are to b represented in the "Famous Norther: Resorts" programmes from the Norti-Regional Stations on September 11. The former will supply a Municipal Band concert under the direction of Fred Royle and an entertainment by the famous Besses o' th' Barn.

Inverness is to provide a big broadcas' for all Scotland on September 19; on this date the first of the famous balls in connection with the Northern Meeting takes place. The first part of the programme will be a relay of some of the reel music from the ball and some Scottish dance music at its very best. The event is unique of its kind, and listeners will be given a very true impression of the atmosphere of this

The German authorities have decided to equip some 3,000 railway station waitingrooms and restaurants with wireless receivers in order to give passengers a broadcast service of news bulletins and musical entertainments. The installation will also be used for announcing the departure and arrival of trains.

The new broadcasting plant destined to the Ecole Supérieure station may be heard carrying out tests during the luncheon hour. Between 12.30 and 1.30 p.m. listeners may notice that the transmissions are frequently heard on higher power.

For the first time, on Saturday afternoon, August 24, an exclusive broadcast from England to Germany took place, when, by arrangement with the B.B.C., Frankfurt, Hamburg, and Stuttgart relayed a description of the England v. Germany athletic meeting from Stamford Bridge. The commentary was given by Dr. Laven, Sports Communicator of the Sudwestdeutsche Broadcasting Company, and relayed to Germany by telephone lines and submarine cable. This transmission was not broadcast to British listeners.

# BLUEPRINTS Copies of the "Wireless Magazine" and cf" Amatent Wireless "containing descriptions of all these sets can be obtained at 1s. 3d. and 4d. respectively, post free to "Amateur Wireless" sets and "W.M." to "Wireless Magazine" sets. All Post Free CRYSTAL SET (6d, each) .. AW185 A Daventry-Local Crystal Set ... ONE-VALVE SETS (1s, each) TWO-VALVE SETS (1s, each) THREE-VALVE SETS (13, each All-Britain Three (H.F., D., Trans) Bantam Three (D, RC, Trans) Listener's Three (H.F., D, Trans), price 4d., free with copy of "AW" The Binovave Three (D, RC, Trans) 1929 Favourite Three (D, RC, Trans) 1929 Favourite Three (D, RC, Trans) 1920 Favourite Three (D, RC, Trans) 1920 Favourite Three (B, D, Trans) 1920 Favourite Three (H.F., D, Trans) 1921 Favourite (H.F., D, Trans) 1922 Favourite (H.F., D, Trans) 1923 Favourite (H.F., D, Trans) 1924 Favourite (H.F., D, Trans) 1925 Favourite (H.F., D, Trans) 1926 Favourite (H.F., D, Trans) 1927 Favourite (H.F., D, Trans) 1928 Favourite (H.F., D, Trans) 1928 Favourite (H.F., D, Trans) 1929 Favourite (H.F., D, Trans) 1920 Favourite (H.F., D, Trans) 1920 Favourite (H.F., D, Trans) 1920 Favourite (H.F., D, Trans) 1921 Favourite (H.F., D, Trans) 1922 Favourite (H.F., D, Trans) 1923 Favourite (H.F., D, Trans) 1924 Favourite (H.F., D, Trans) 1925 Favourite (H.F., D, Trans) 1926 Favourite (H.F., D, Trans) 1927 Favourite (H.F., D, Trans) 1928 Favourite (H.F., D, Trans) 1928 Favourite (H.F., D, Trans) 1929 Favourite (H.F., D, Trans) 1929 Favourite (H.F., D, Trans) 1920 Favourite THREE-VALVE SETS (13, each) AW179 AW189 AW192 AW196 WM110 WM110 WM120 WM124 WM124 WM124 WM125 WM136 WM141 WM145 WM147 FOUR-VALVE SETS (18, 6d. each) Overseas Short-waver (HF, D, 2 Trans) Touchstone (HF, D, RC, Trans) Binowave Four (SG, D, RC, Trans) Standard-coil Four (HF, D, RC, Trans) The Drum Major (HF, D, RC, Trans) The Drum Major (HF, D, RC, Trans) Music Player (HF, D, RC, Trans) Arrow (SG, HF, D, Trans) . AW133 . WM109 . WM110 . WM122 . WM134 . WM137 . WM144 . WM154 FIVE-VALVE SETS (1s. 6d, each) Fidelity Five (HF, D, 2RC) All-wave Lodestone Five (HF, D, RC, Pushpull) WM130 WM146 SIX-VALVE SETS (1s, 6d, each) Short-wave Super-6 (Super-het, Trans) Eagle Six (3 HF, D, RC, Trans) AMPLIFIERS (1s, each) "A.W." Gramophone Amplifier (3RC) Searcher Unit (HF) Gramophone Amplifier (3 v.) Signal Booster (HF Unit) Auditrol Amplifier MISCELLANEOUS (15 each) H.T. Eliminator for A.C. (200 v. output) ... AW102 L.T. and H.T. Mains Unit (D.C.) ... AW123 Listener's Speaker, price 4d. free with copy of 'A.W.'? Arcadian Linen-diaphragm Loud-speaker (Full-size) AW 177A Size) C. Unit (HT) Short-wave Adaptor (1 v.) AW 183 High-tension Battery Charger AW 193 Scratch filter (6d.) Simplest H.T. Unit (1/-) Universal Short-wave Adaptor Universal Short-wave Adaptor WM 125 Lodestone Loud-speaker James H.T. Unit for D.C. Mains Short-wave Adaptor for Dominions Five Two Ampere Low-tension Unit A.C. Mains Amplifier A.C. Mains Unit for All-wave Lodestone Five PORTABLE SETS Arcadian Linen-diaphragm Loud-speaker (Full-

When ordering Blueprints please send Postal Order NOT STAMPS

PORTABLE SETS

Arcadian Portable (SG, D, 2 Trans) with
linen-diaphragm loud-speaker (half scale)
£5,5,0 Portable (D. Trans) ... AW181
Talisman Portable (SG, D, 2 Trans) ... AW184
Holiday Portable Three (D, RC, Trans)
Wayfarer Portable (Super-het) ... WM139
1020 Chummy (SG, D, Trans, RC) ... WM148
Picnic Portable (D, RC, Trans) ... WM148
Enchanter Portable (2HF, D, RC, Trans) ... WM150

AMATEUR WIRELESS 58-61 FETTER LANE

# RADIOGRAMS

(Continued)

Notwithstanding the fact that the cost of a licence in Germany is more than double that paid by the English listener, statistics show that the total number of registered licence-holders in Germany exceeds Great Britain by some 400,000. In ratio to population, however, whereas England shows 20 per cent., only 14 per cent. of the Germans are interested in broadcast programmes.

With the opening of its new television station on the outskirts of Washington, D.C., the Jenkins Television Company has announced that it will provide daily television transmission for wireless experimenters.

3LO, at Melbourne, Australia, during 1928 sent out 18,416 songs, which took up 55,248 minutes of its time. Classical, orchestral, and instrumental numbers occupied 36,000 minutes, and dance music took up 31,515 minutes.

Of the Continental stations, the only studios which have adopted the SOS broadcast in the event of accidents or sudden illness are Hilversum, Huizen, and

The Spanish Government has called for proposals for the reorganisation of the broadcasting system in that country. The scheme calls for eighteen transmitters, including one high-power station (about 20 kilowatts) at Madrid. The provincial stations (with the exception of Barcelona) will vary in power from 500 watts to 3 kilowatts. It is also suggested that a 40-kilowatt short-wave station should be erected in the Spanish capital. To provide an income for the broadcasting company, the listener's licence will be fixed at 4 pesetas per annum for a crystal set and 20 pesetas for valve receivers, with an additional tax of 5 per cent. on all wireless components.

According to statistics published by the International Telegraph Union, there are 958 official broadcasting stations in the world. This number does not take into account certain countries such as Russia, from which full details were not available, and does not include many short- and long-wave transmitters from which wireless telephony is broadcast.

Ekco Mains Units-Referring to our notes on page 218 of the August 24 issue it should be noted that the A.C. Model L.T.1 only supplies low-tension current from the mains, and not high-tension as well. The model C2A supplies both highand low-tension current from the mains. In our illustrations, the uppermost is Model C1A, also for high- and low-tension from the mains, while the lower picture shows the Model LTI, supplying lowtension only.

# RAYMOND'S

27 & 28a, LISLE ST., LONDON, W.C.2 Come to LEICESTER SQUARE TUBE. This address is at the back of Daly's Theatre Phones Gerrard 4637 and 2821

WE ARE OPEN ALL DAY SATURDAY ALL DAY THURSDAY ALL DAY EVERY DAY Hours 9 a.m. to 8p.m. Sat. 9 a.m. to 9 p.m. Sunday morning 11-1

CASH ORDERS OVER 25/-Quoted for at Special Prices Send Detailed List

Handsome Polished Oak Speaker CABINETS

13 x 13 x 6

12/11 Post

SPOT 25/-66K UNIT. LATEST MODEL

4 POLE ADJUSTABLE BALANCED ARMATURE

OR

TRIOTRON UNIT 22/6
CABINET: 12'Cone 22/6
Post 1/8 Nett. Cash.

CABINET, 35/11

The Lot Post 1/6, U.K

Splendid 3-VALVE LOUD-SPEAKER SETS READY TO

In Handsome Cabinet.

Receives London 5GB, 5XX, and many Conti-nental Stations. Many testimoni-NO COILS TO CHANGE.



CHANGE.

SWITCH ON—THAT'S ALL

MULLARD MASTER 3 STAR CIRCUIT

or BRITAIN'S FAV. 3 CIRCUIT

Above shows you Cabinet and Panel (but 2 S.M. Dials on Sets), Dual Range Colls, all parts on Baseboard, Battery Leads, 3 Dull Emitter Valves, Tested O.K. Tax Paid. Carr, and Packing, 3/6 Set.

With 3 MULLARD Valves, 84/- NETT. CASH

TALISMAN 2 EASY TERMS

KIT OF PARTS. A.W., Aug. 3rd on one of the control of the control

C.O.D. OVER 10/- (U.K.) SEND ORDER. PAY
POSTMAN. IF RAIL, NEAREST
STATION. PLEASE WRITE PLAINLY

CLARION S.G. 3

PLEASE WRITE PLAINLY

Reaction 48- 2 Daw range 28- 1

Colis, with Reaction (Yenewell)

Shoot and Color of the Color of

CO11.5—1 unewell Duat, (/9; James 3, 251r; Clarion Anode, 10/6; Aerial (Tunewell), 10/6; Wearita Talisman, 7/6. UNITS—Brown's "Vee" Unit, 25/-; Chassis, 15/-; Ormond 4-pole Unit 12/5; Watmed ditto, 18/6; £Chassis, 12/6; Biue Spot 66K ditto, 25/-; Triotron 4-pole, 17/6; Lissen Super Unit, 15/-; Do, Gramophone Unit, 13/-; Raymond Bal. Arm, 10/11; B.T.H. Pick-up Tone-Arm, 45/-; Cathedral Tone Cone Unit, 13/11.

CATALOGUE 1/- 144 pp. and Our Lists

KITS OF PARTS FOR ALL CIRCUITS
SETS, SPEAKERS, ELIMINATORS,
ANYTHING OVER 63
SEND DETAILED LIST
State what you can pay and we will endeayour to meet
your wishes on terms.

RAYMOND'S ADVERTISEMENT

# CHIEF EVENTS OF THE WEEK

# LONDON AND DAVENTRY (5XX)

O Queen's Hall promenade concert—Wagner,
A vaudeville programme,
Running commentary of the St. Leger:
Squirrel's Cage, a play.
Queen's Hall promenade concert—Beethoven Sept.

## DAVENTRY EXPERIMENTAL (5GB)

A vaudeville programme.
Queen's Hall promenade concert—Haydn and
Mozart.
Squirrel's Cage, a play.
A symphony concert.
"Romance Unlimited," a match-making medley by Dorothy Eaves.

## MANCHESTER

Sept. 11 A concert from Blackpool.

## ABERDEEN

Sept. 10 The Grenadier, a play by George Reston Malloch.

## BELFAST

Sept. 13 Samson and Delilah, an opera by Ferdinand Lemaire.

As a result of observations taken in the north of Scotland during the holiday season, the B.B.C. is led to the conclusion that the vogue of the portable set appears to be steadily increasing on the beach or with picnic parties.







# BROADCASTING IN GERMANY

280

# Double Programmes at Last

NUMBER of welcome changes and improvements have been made in the Berlin broadcasting programmes since the new manager, Dr. Flesch, has taken charge.

The most outstanding novelty is the adoption of a new plan according to which double programmes are transmitted regularly from Berlin. In fact, whereas the Königswuster-hausen transmitter formerly was content with duplicating the Witzleben evening programmes, it now sends out an entirely independent programme, so that wireless listeners in Berlin even with simple crystal sets have two programmes to choose from. Moreover, even those thousands of listeners in other parts of Germany and abroad who have been in the habit of receiving the "Deutschland" transmitter with relatively simple sets side by side with their local transmitters will be benefited by henceforth receiving another programme arranged on quite independent lines.

A novel feature that was notable from the very first days of August is that Königswustervery first days of August is that Königswuster-hausen now repeats some particularly important broadcasts on the day following their transmission from Witzleben, thus enabling them to be even better appreciated with a keener understanding of their musical or literary value. In fact, this is a case of overcoming one difficulty experienced in wireless, viz., the question as to how to get over the exclusive broadcasting of "first nights" and nothing beyond. nothing beyond.

Other new developments of Berlin programmes comprise the transmission of artistic gramophone records, now a regular feature of afternoon programmes; also the orchestra of the Berlin broadcasting house is being resorted to more often than previously in its full strength to entertain listeners. Talks will no longer follow on one another without any break throughout the late afternoon, but will be made more attractive by half an hour's musical interlude. The Press Review has been resumed. Still-picture broadcasting has likewise been extended by the addition of one or two transmissions daily.

Amateur Wireless and Radiovision." Price Inreepence. Published on Thursdays and bearing the date of Saturday immediately following. Post free to any part of the world: 3 months, 4s. 6d.; 6 months, 8s. 9d.; 12 months, 17s. 6d. Postal Orders, Post Office Orders, or Cheques should be made payable to "Bernard Jones Publications, Ltd." Threepence. Published on Thursdays and bear-

General Correspondence is to be brief and written on one side of the paper only. All sketches and drawings to be on separate sheets. sketches and drawings to be on separate sheets. Contributions are always welcome, will be promptly considered, and if used will be paid for. Queries should be addressed to the Editor, and the conditions printed at the head of "Our Information Bureau" should be closely observed, Communications should be addressed, according to their nature, to 'The Editor, The Advertisement Manager, or The Publisher, "Amateur Wireless," 58-61 Fetter Lane, London, E.C.4.

# PREPAID ADVERTISEMENTS

Advertisements under this head are charged THREEPENCE PER WORD, minimum charge THREE SHILLINGS.

THREEPENGE PER WORD, minimum charge
THREE SHILLINGS.

DEPOSIT SYSTEM

As the Fublishers cannot accept responsibility for the bona fides of advertisers in this publication, they have introduced a system of deposit which it is recommended should be adopted by readers when dealing with persons with whom they are unacquainted. It is here explained. Intending purchasers should forward to the Publishers the amount of the purchase money of the article advertised. This will be acknowledged to both the Depositor and the Yendor, whose names and addresses must necessarily be given. The deposit is retained until advice is received of the completion of the purchase, or of the article having been returned to and accepted by the Vendor. In addition to the amount of the Deposit, a Fee of 6d. for sums of £1 and under, and 1s. for amounts in excess of £1, to cover postage, etc., must be remitted at the same time. In cases of persons not resident within the United Kingdom, double fices are charged.

The amount of the Deposit and Fee must be remitted by Postal Order or Registered Letter (Cheques cannot be accepted), addressed to "Amateur Wireless," Advertisement Department.

"ADVERTISEMENT DEPARTMENT, 58/61 FETTER LANE, LONDON, E.C.4-'AMATEUR WIRELESS,"

PATENTS,—Trade Marks, Advire Handbook free.—B. T. King, Regit. Patent Agent, 146 Queen Victoria Street, London.

DECORATE YOUR LOUD-SPEAKER YOURSELF. Trans era giving painted effects on Pabric, Wood, Metal, etc. Sample and catalogue 1/r. A.W. Axon Ltd., Jersey, England.

RARN MONEY AT HOME by becoming a proficient Showcard Writer. We train you by post and sell your work through our specialized Sales Department. Show Card Service, Ltd., Hitchin.

# THE LITTLE CELLS THAT SATISFY

Leyton Primary H.T. Battery, PI Porous Pot Calls, S1 & S2 Sac Calls. All complete for assembly.

1-cell, 6-cell, 12-cell, 30-cell.
P1 6\forall d. 3/3 \( \) 5/3 \( \) 12/"Easeful" Filler: \( \) 2-pint 1/-; Pint 1/6. Port 3d extra Send 14d. stamp for booklet giving fall particulars to-THE LEYTON BATTERY Co.,

# INQUER SAVE YOUR ACCUMULATORS

305 CHURCH ROAD - LEYTON -

Singuers tell you the exact state of your accumulators and warn you when they need recharging; you can't fool a Singuer I Just drop them in and leave them to it. They last for ever.

Iney last for ever.

1/- per carton from most dealers or 1/3 post free from actual makers:

FIDDIAN BAWTREE & CO., Oakhill Road, Sutton.



# STARTLING DEVELOPMENT

In Electrical Reproduction of Gramo-phone Records shortly to be announced by the firm known as the "Fioneers of All-electric Sets."
"THE 'NOVOTONE' IS COMING"

# "WIRELESS MAGAZINE"

The Big British Wireless Monthly



SUPPLY UNITS
HIGH TENSION

For Mulfi-Valve Receivers
Guaranteed silent. No valves.
No expensive replacements:
Components from

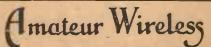
47/6

7 DAYS' FREE 1RIAL AGAINST CASH
THE TULSEMERE MANFG. CO., Dalton Street, West Norwood, S.E.27.

FOR A.C. MAINS
LOW TENSION
Incorporating Westinghouse Metal
Rectifier.
2, 4 or 6 volts at an amp:
No renewals. No attention,
Complete Units from
47/6

'Phone: Streatham 6731;





COUPON Available until Saturday, **SEPTEMBER 14, 1929** 





# STILL BLUE SPOT 66K

Blue Spot 66K is still acclaimed as the finest loudspeaker unit produced.

But be sure that the unit you buy is a genuine Blue Spot, any unit offered to you in a plain box as a Blue Spot Unit is not a Blue Spot, and will not give Blue Spot results. Be sure you get the genuine Blue Spot Unit with the 12 months guarantee, retailed in a specially designed carton as illustrated above, clearly marked with the price 25/- and the Blue Spot trade mark.

Insist on the genuine article—the unit that has given a new meaning to faithful reproduction.

# F. A. HUGHES & CO., LIMITED, 204-6 Gt. Portland St., London, W.1

Telephone: Museum 8630 (4 lines)

Distributors for Northern England, Scotland and North Wales: H. C. RAWSON (SHEFFIELD & LONDON) LTD., 100 LONDON ROAD SHEFFIELD. (Telephone: Sheffield 26006.) 185 PRINCES STREET, MANCHESTER. (Telephone: Manchester City 3329.)

# THE SHOW SECRETS REVEALED

# Thursday 5 Thursday 5 Thursday 5 Thursday 5 Thursday 5 Thursday 5 Thursday 5

Vol. XV. No. 379

Saturday, September 14, 1929



Registered at the G.P.O. as a Newspaper



"Re-creates
Adv.: S. G. Brown, Ltd., Western Ave., N. Aoton, London W.3.

the Living

Artistes"

(A) 205



# "Girder-built" Plates

Oldham "Faithful Service" Accumulators give more programme hours on every re-charge. This is because their Triple "Girderbuilt" plates have three times the active service of mass type plates. Oldham Triple Plates are immensely strong—they are built like battleships—braced and strengthened to an almost indestructible rigidity. They will not buckle. Even when unused for long periods they resist sulphation to a remarkable degree.

Oldham Triple plates — made under the famous Special Activation Process—save you money. They cut down the

expense of frequent re-charging. They give longer service and more listening. Your dealer stocks Oldham Accumulators. Ask him to show you one to-day.

O.V.D.

I.V.D.

U.V.D.

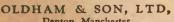
2-volt 10 amp. hrs. (actual) 2-volt 20 amp. hrs. (actual), specially recommended for the Cossor Melody Maker 2-volt 40 amp. hrs. (actual)

5/6

9/-

14

All fitted with free all-metal carriers.



Denton, Manchester.
Telephone Denton 301 (4 lines)

London Office:
40 Wicklow Street, King's Cross, W.C.1
Telephone Terminus 4446 (3 lines)
Glasgow Depot: 200 St. Vincent Street
Telephone Central 4015

Birmingham Depot: - 62 Moor Street Telephone - - - Central 3131





"Faithful Service"
ACCUMULATORS

(CA) 233



A NEW thrill awaits you when you try the wonderful New Cossor. It gives results that you never thought possible. Such exquisite sweetness of tone—such amazing range—such colossal volume. Whether your Set is old or up-to-date, you need the wonderful New Cossor. Go to your Wireless Dealer to-day—ask him to demonstrate this sensational Cossor Valve. Hearing is believing—you'll understand then the reason why manufacturers of Receiving Sets throughout the country are standardising on the New Cossor this Season.

Your Wireless Dealer will give you free of charge a 32-page book-let explaining all the technical advantages of the new Cossor filament—the new construction—and the new process.

Cossor

-sold in 10,000 Wireless Shops

A. C. Cossor Lid., Highbury Grove. London N.S.

(A) 137

SEPTEMBER 14, 1929

# mateur Wireles

The Leading Radio Weekly for the Constructor, Listener and Experimenter

= Editor: BERNARD E. JONES ==

Technical Editor: J. H. REYNER, B.Sc., A.M.I.E.E.

Research Consultant: W. JAMES

Assistant Editor: H. CORBISHLEY

#### That Show Feeling—Thunder and Lightning!—Multi-lingual Mark!— King's English Again-Alive After 6,000 Volts-The Coming Regional

That Show Feeling—Are you getting the "urge" to visit the Radio Show? If so, don't resist it, because the Exhibition this year promises to be better than ever. If you go, take the Show Issues of AMATEUR WIRELESS as a guide to show you the positions of the stands and the good things to see. If you live too far from Olympia, then make sure of your Show Issues and in the comfort of your own armchair tour Olympia in spirit, if not in flesh.

Thunder and Lightning! -- Some serious storms have occurred in various parts of England during the last fortnight, and houses have been struck and damaged by lightning. In no cases, however, was the damage attributed to the presence of a wireless set and, for once, the daily Press refrained from splashing big headings about the "radio risk." As a matter of fact, the question was gone into very thoroughly in a recent issue of AMATEUR WIRELESS (No. 377), and there need be no misunderstanding on the subject of lightning and radio risks.

Multi-lingual Mark!-Mark Hambourg is taking the star part in a new talkie dealing with the life of Beethoven and four separate versions are made in English, French, German, and Russian. Mark please the poets if no one else.

Hambourg has therefore had to do a lot of language learning. But is this achievement as great as that of the announcer of PCJ, whereat the broadcasts to the chief countries of Europe are made by one man in the separate languages?

King's English Again - The B.B.C. pronunciation cranks have been at it again and a new guide for announcers has been issued, including a number of commonly-used words. They had a bit of trouble over "ass" which they were not sure whether to pronounce long as "pass" and "grass," or short as "lass." And, an ass being a stupid thing, and "ass" being a stupid word they had half a mind to let it follow its own course and

#### NEXT WEEK'S ISSUE

Will be a

#### COMPLETE GUIDE THE SHOW

with plans and a stand-to-stand review. If you intend making a visit the issue will be indispensable for reference. If you cannot attend, "A.W." will tell you

about all that is new in radio.
In addition this Greatly Enlarged Special Show Issue will be full of interesting constructional and general articles. Constructional details of two new sets, which are sure to be very popular, will be included:

The Knife-edge Three, by J. H. Reyner, a receiver specially designed for giving a high degree of selectivity, and

The Clarion All-electric Three, a receiver designed by the "A.W."
Technical Staff. It is the ever-popular "Clarion Three" modified to operate from A.C. mains.

still be pronounced differently by people in the north and south of England! But the standard pronunciation has been fixed to rhyme with "lass," which will

Danananananananananan

Broadcast Hoots-As the "Proms." are being broadcast, the following has a radio interest: "I thought the Promenade Concerts at the Queen's Hall were safe . . . but erosion has begun. Even that stronghold of sanity is toppling. There is a motor-horn in the orchestra."—"Beachcomber" in the Daily Express.

Alive After 6,000 Volts-Mostamateurs jump a few feet if they accidentally get a short from the mains when tinkering with eliminators! This voltage is seldom in excess of 250 and quite an unpleasant kick can be obtained. And yet a Norwich boy is still-alive after coming in contact with 6,000-volt cables. He was badly burned, but the current did not prove fatal. It will be interesting to know just what is the highest voltage which can safely be withstood.

The Coming Regional-As the date draws near when Brookmans Park will be putting up a dual programme, anxiety is increasing on the part of some owners of old sets as to the degree of selectivity which will be required in order to bring in the alternatives free of mutual interference. A number of selectivity tips have already been given in AMATEUR WIRELESS, and some special receivers have been designed,

such as Mr. Reyner's "Knife-edgo Three" for next week's issue. It is more than probable that many amateurs will have to make some alterations in order to cope with the new situation.

Deafening Millions-Mr. S. C. H. Davis, that well-known personality in the motoring world, who flew in a "Moth" to broadcast T.T. car race results from Glasgow, has met the microphone more than once. He says "on that earlier occasion, the particular example I used had near it a notice something like this: 'If you sneeze you will deafen millions.' Ever since I have had a great desire to get in one good sneeze the

moment I see the instrument.'

PRINCIPAL CONTENTS PAGE 283 Current Topics ... The Show Secrets Revealed 284 285 Experiments with Loud-speakers Gramophone Amplifiers and Surface Noise ... 286 Receiving without L.T. Batteries 287 My Wireless Den 288 On Your Wavelength 293 The Berlin Radio Exhibition ... 295 For the Newcomer 296 Some Unusual Valves 297 Without Fear or Favour
Operating the "All-wave High-mag. 3 299 300 New Long-life Valves
"A.W." Tests of Apparatus 302

304 306

Improving Moving-coil Sensitivity

Dananananon Jainanan

Our Information Bureau



HE question which is on the lips of every radio "fan" is this: When Olympia opens its doors for the Radio Exhibition on Monday week, what progress will be revealed and what will the manufacturers offer for the coming season?

It is not at first sight obvious in what directions developments have taken place, because last year we had pentodes and indirectly-heated A.C. valves as newcomers and these brought in their train greater popularity for three-valvers employing the new five-electrode valve in the last stage, and for all mains-operated receivers.

Now, without going into detail, it may safely be predicted that a review of the stands will show how manufacturers have directed their efforts towards producing really portable portables, and to the perfection of super radio-gramophones, operating in many cases entirely from A.C. mains.

In many cases you will find that it is possible to buy a set which can, with but slight alteration, be made mains or battery operated. Largely this is due to our newcomers for this year, the directly-heated

A.C. mains valves. Directly-heated valves are so simple to work and install that they bring all-mains-operation well within the scope of manufacturers of guite cheap

Everyone seems to be turning towards the mains for "juice," and rightly, too. Manufacturers of mains units, both for H.T. and L.T., will reap the benefit of their perseverance; most of the units offered employ dry metal rectifiers, and are, therefore, entirely trouble-free.

Moving-coil loud-speakers are enjoying increasing popularity and on one or two stands it will be noticeable that attention has been turned towards bettering the permanent magnet type of moving-coil

Of course, it needs careful design in order to get a satisfactory flux density at the poles as great as that with an accumulatorsupplied or mains-supplied pot. But many makers seem to be tackling the problem from the right direction and hence the reason for more than ever a number of moving-coils.

As you will gather at the Exhibition, however, other types of loud-speaker are by no means "dead as the dodo." At least two prominent makers have done great things with cone units of the balanced-armature types and you can quite take it for granted that if you have a good diaphragmassembly, then there will be no lack of a good unit to fit to it.

Reverting once again to valves and battery problems, it is common knowledge that changes are taking place behind the scenes with the valve manufacturers. Large sums of money are being spent and new plant being put down for the manufacture of new valves. The laboratories have been at work during the past year and while there is no possibility of the cost of valves coming down (despite rumours heard in some quarters), the quality is better than ever. British valves certainly lead the world, a fact of which we ought to be very proud. The laboratory work has been connected chiefly with that crucial element in the valve—the filament.

(Continued on page 312)



SOME REPRESENTATIVE SHOW FEATURES

(1) Philips all-electric receiver; (2) Westinghouse multi-volt power transformer for H.T. and L.T.; (3) Mullard filament transformer; (4) Varley heavy-duty push-pull input transformer; (5) G.E.C. cabinet speaker; (6) Exide unspillable battery; (7) Ferranti moving-coil speaker; (8) R.I. three-valve all-electric set; (9) G.E.C. three-valve A.C. set



#### Thermion on What Can be Done with Old Horn and Cone Instruments

VERY loud-speaker that comes into Every loud-speaker that my hands is liable in the course of its career to suffer more changes in its shape and general make-up than is the most devoted feminine patron of the beauty parlour; for I am one of those who can never handle any wireless component without experiencing a desire to effect improvements in it. Sometimes the experiments are successful; sometimes matters are neither better nor worse as a result of them; sometimes they do not produce the desired effects. But the experimenter enjoys his pudding, if I may so put it, quite as much in the cooking as in the eating.

#### Improvement Possible

Loud-speakers of all kinds form the subject of a very great number of experiments of mine, and in many cases I can claim to have produced very marked and definite improvements in their performances. This is particularly true in the case of some of the older models, whose driving units were infinitely better from an acoustic point of view than the parts which they drove.

Let me expound this saying. The driving part in the ordinary horn loud-speaker is an enlarged telephone receiver with its magnets, wire-wound bobbins, and diaphragm. The driven part here is the air which fills the pressure chamber (the cavity between the upper side of the diaphragm and the top of the case enclosing the movement) and the horn. The horn itself does not, or should not, vibrate; it is the air in the two places mentioned which is acted upon by the diaphragm and caused to set up sound waves that travel to the ears of listeners.

What actually happens is this. The diameter of the pressure chamber is comparatively large, being as big as, or slightly bigger than, that of the diaphragm. The only outlet is the small neck at the top over which the horn fits. The effect produced is not unlike that observable with

a garden syringe fitted with a single-jet nozzle. Quite a moderate pressure upon the handle causes water to squirt out for many yards; since the diameter of the piston (which corresponds to the loud-speaker's diaphragm) is much greater than that of the orifice, the syringe acts as a kind of hydraulic transformer with a step-up ratio. In the same way there is a pneumatic step-up between the pressure chamber and the horn of the kind of loud-speaker under discussion.

#### Horns and Tone

Everyone knows that unless the horn is at least 16 ft. in length it is a matter of impossibility for it to produce real bass notes; but not everyone realises that the quality obtainable from a horn loud-speaker depends enormously upon the shape and size of the pressure chamber and the shape of the horn. I have had in operation now for several years an instrument which my friends agree is the very

#### HAVE YOU NOTICED

—how much better, from the point of view of quality, the gramophone transmissions are than the ordinary studio music from Radio-Paris? This is no doubt due to the pick-up and amplifier going straight to the transmitter, instead of via an intermediary, the microphone, which, although being of a well-known make, is not up to British standard.

—how the German studio dance bands differ from those we are used to in England? It would seem that they are ordinary orchestras adapted for the time being for syncopated music.

—that the B.B.C. has decided that Marseilles should be pronounced "Marsales," and yet Calais "Cal-eh"?

best horn speaker of moderate size that they have ever heard.

Though the makers would not recognise it in its present form, it is, in fact, one of the original Amplion Junior speakers, very much altered as the result of numerous experiments. Perhaps you remember that particular model? It reclined in a semihorizontal position, the reproducing unit being attached to a small conical horn some 10 in. in length. In its present form it is so mounted that the diaphragm is horizontal instead of being almost vertical, and the shape of the pressure chamber has been considerably altered. The horn, which is 34 in. in length, is made of very thick papier mâché and its shape is truly exponential. The driving mechanism must be at least eight years old. Its magnets have been gingered up at intervals, but it has been otherwise untouched. You will appreciate now what I meant when I said that many of the old driving units were better acoustically than their driven parts.

#### Cone-speaker Modifications

But the average reader will probably be more interested in experimenting with speakers of the cone type, and for a very good reason: pressure chambers and horns are difficult to make, whilst anyone can turn out reasonably good cones of different sizes, shapes, and weights. And experiments with some of the older cone-type instruments are very well worth while. The driving units of many of these are beautiful pieces of work, electrically and mechanically. They are, in fact, capable of far better reproduction than is often possible with their existing free or fixededged cones of large size. Even if the cone after long service retains its original shape, improvements can be made; and there must be thousands of such speakers in the country the quality of whose reproduction has fallen off since the diaphragms have become dented, cracked, warped, or even torn in course of time.

(Continued at foot of next page)



NUMBER of amateurs appear to regard a considerable amount of extraneous noise as inseparable from the electrical amplification of graniophone records. It is true that needle scratch cannot entirely be avoided with the present method of reproduction, but careful elimination of those factors that are within the control of the operator will demonstrate to the listener that the irreducible minimum is practically inaudible. It should never be necessary to rely upon increased volume to drown surface noise, for although the latter may be less easily detected in the more powerful output, and may indeed become inaudible as scratch, it must inevitably affect the quality of the repro-

#### Capacity Effects

In a long experience of gramophone amplification and pick-ups, it has been found that a large proportion of the sound associated with needle scratch may often be traced to the amplifying circuit. Modern practice prescribes the intervention of a transformer between the pick-up and the grid-circuit of the first valve, and it is absolutely essential in the first place that the transformer should be efficiently earthed.

But there is a further source of trouble in the lead between the grid terminal and the corresponding side of the transformer output. This lead, owing to the exigencies of spacing, switching devices, and a desire for symmetry of lay-out, is often of inordinate length. A long wire carrying currents destined for subsequent amplification is always prone to give distressing evidence of capacity effects, and a curious feature of this particular instance is that the resultant hiss appears to impose itself upon the least suspicion of needle scratch.

#### A Simple Remedy

To such a wandering lead may frequently be traced a sound that only manifests itself when the needle is placed in contact with the moving record. An infallible cure for this trouble is to substitute for the more orthodox lead between grid and transformer a length of lead-covered wire of about 16-gauge, such as that used for house wiring. The outer sheath, when earthed, will be found an effective preventative of capacity effects. A warning must here be issued against the indiscriminate use of fixed condensers at various points in the amplifying circuit. Practically any extraneous noise, which is immediately curable by by-passing a proportion of the high frequencies, will probably be found to proceed from stray capacity owing to incorrect spacing of leads or components. attempt to damp out these frequencies

will necessarily affect the reproduction of the higher harmonics.

#### The Pick-up Circuit

But there is one position in which the use of a condenser may be found to be definitely beneficial. The volume in many amplifiers is controlled by a resistance placed in parallel or series, either with the input or the output of the transformer. A condenser of any value up to 5 microfarad may, with advantage, be shunted across the terminals of this resistance, which is apt to develop a field affecting components in its vicinity.

The large number of pick-ups now available will be found to vary considerably, not only in their tonal characteristics, but also in the amount of surface scratch which they transmit. It is possible that this depends largely on the proportionate damping fore and aft as compared with that applied to the side of the needle holder. This is a matter in which the average amateur is scarcely qualified to experiment, and in the case of a reputable pick-up, it is advisable to let well alone. It will often found, however, that considerable improvement as regards surface noise may be effected by earthing one terminal of the pick-up. This may be easily achieved by connecting one input terminal to the earthed J. D. WOOD. case of the transformer.

#### "Experiments with Loud-speakers"

(Continued from preceding page)

Deformations of the diaphragm have inevitably an evil effect upon reproduction. If you possess an old loud-speaker of this kind whose results are nowadays disappointing do not regard it as a hopeless case. Make sure first of all that the magnets are up to the mark, and if they are not send them for re-magnetisation, which can be done at absurdly small cost. It is as well at the same time to ask the makers to make any adjustments in the driving unit that may be necessary.

The main reasons why old-fashioned cone speakers fall short in the quality of reproduction are these. The large diaphragm is necessarily rather heavy, and it therefore possesses considerable inertia. Its large surface means that any movement

meets with a great deal of resistance from the air which it must displace. Now, if two notes are played at a broadcasting station, one very high up in the scale and the other low down, the diaphragm must make a far bigger movement in the case of the second to reproduce with equal intensity.

We can see at once how it is that the big diaphragm, comparatively good though its performance may be, is handicapped in its task of bringing out the deep notes. And there is a further evil influence. Sound waves set up in the air by the movements of the diaphragm travel round from the front of it to the back. If they arrive there at the right moment they may succeed in increasing the amplitude of vibration; on the other hand, if they are just a little out of step they may help to reduce it:

It follows that so long as these circulating

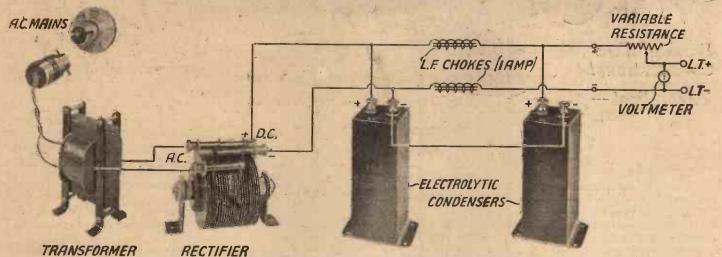
waves, as they are called, are allowed to have their way, a free-edged or fixed-edged diaphragm must always unduly accent certain musical frequencies and suppress others or reproduce them imperfectly.

The key to the problem is to make the cone as small and as light as is reasonably possible on the lines of the moving-coil speaker.

With a good balanced-armature driving unit we can approach very nearly the quality of the moving-coil instrument. We cannot perhaps quite equal it, but at the same time reproduction of a quality which was previously undreamt of with this kind of drive can be obtained. In the second part of this article the possibilities of the balanced-armature drive and methods of converting old loud-speakers incorporating it to the free-edged cone and baftle board type will be described in detail.

# RECEIVING WITHOUT L.T. BATTERIES

W. James explains how to run ORDINARY Valves from Mains



Above is shown the schematic layout of the simple apparatus necessary for running ordinary valves from A.C. Mains

RDINARY receiving valves must be supplied with a current that is nearly perfectly steady and without fluctuations. An accumulator is, therefore, quite an ideal source of filament current from the point of view of the operation of valves; but, unfortunately, an accumulator will supply a current for only a limited period, depending, of course, upon its capacity and the number and types of valves connected

When a trickle charger is available this unit may be employed for charging during those periods when the receiver is not being used.

#### Rectification

A suitable trickle charger is easily constructed, is reliable, and should last for years. The battery will, however, need a little attention from time to time. Distilled water will have to be added and the terminals kept clean. Some experimenters, therefore, prefer to dispense entirely with the filament accumulator and to employ a unit which, by itself, will not only convert the alternating current obtained from the mains supply into direct current; but will also smooth the output current so that it is entirely suitable for the filaments of ordinary receiving valves, and, of course, for other purposes.

The "1-amp. Charger" described in last week's issue will form an excellent alternating-to-direct-current converter for such a filament power unit. Its output is, however, not a steady direct current, but a number of pulses of current. Thus, if the frequency of the supply is 50 periods per second there will be 100 pulses of current per second, as the rectifier is of the fullwave pattern.

manner is quite suitable for accumulator

charging, but it would not do for filament heating, because the temperature of the filaments of the valves would vary in unison with the current. This would cause the anode current to fluctuate and a hum would be heard from the loud-speaker.

#### Apparatus Required

We have, therefore, to connect to the converter a smoothing system which will level the current, as it were, and allow only a steady and unvarying current to pass to the filaments of the valves.

Now let us see what apparatus is needed for smoothing. Obviously, ordinary choking coils are perfectly useless for this purpose. For one thing, their resistance is much too high, considering the amount of the current which is needed. This, by the way, is usually .1 ampere for an ordinary valve and .2 or .3 for a shielded or a power valve in the 2-volt series. Sometimes a valve having a greater filament consumption is employed. An ordinary three-valve receiver may therefore pass a current of about 1/2 ampere or a little more. This is well within the full-load capacity of the r-ampere unit recommended.

The second reason why an ordinary choking coil is not suitable is that it would not carry the current without seriously overheating. A rather special choking coil must therefore be used. It must have a low resistance and be able to carry a current of about 1 ampere continuously. Several types are manufactured having a resistance of approximately 1/2 ohm and an inductance of .03 or .04 henry.

These choking coils are not very expensive. They have to be carefully designed, however, in order that the inductance shall be sufficient when a relatively heavy cur-A current which is varying in this rent is passing. One feature of a suitable design is an air gap in the iron core, which

is adjusted by the manufacturers.

The smoothing apparatus must also include condensers. Once again, ordinary condensers of a few microfarads capacity would be useless. The condensers of a lowvoltage filter must have a large capacity, or the smoothing will not be sufficient for our purpose. A special pattern is therefore used. They are not of the ordinary paper type, but of the electrolytic pattern and are characterised by their enormous capacity for their small size.

An electrolytic condenser for low-voltage circuits having a capacity of 1,500 or 2,000 microfarads is, for example, no larger than a standard 4-microfarad condenser of the usual paper type as used in hightension mains units.

There are two points to be noted in connection with electrolytic condensers, the first being its terminal indications. One of its terminals must be connected to the positive side of a circuit and its other goes, of course, to the negative.

#### **Connections**

The second point is its maximum working voltage, which must not be exceeded or the condenser may break down, Having a pair of suitable chokes and condensers, we may connect them as indicated in the figure. Notice that a choking coil is joined in each lead, whilst one of the condensers is connected across the output from the rectifier. The second condenser is joined from one side of the rectifier to a choke.

This completes the smoothing system, but our unit is not yet finished, for we should find, were we to experiment with different valves, that the voltage across the terminals of the receiver varies according to the number of valves. Thus, with only one valve the voltage might be 7,

(Continued in 3rd col. of next page)



#### Screening and Stability

REMEMBER, some time during the war, seeing and trying a captured German amplifier having transformers of huge dimensions and wired with lead-covered cables.

The amplifier was a powerful one, having three transformer-coupled stages, with various switches for controlling the circuit and one for adapting the primary coil of the first transformer to suit the input circuit. It was quite stable. All metal parts and the lead coverings were connected together and to earth. This had a deal to do with the amplifier's stability. Were ordinary wires used and arranged to look pretty there would have been howls and squeals, I am sure, for I have lately experimented with a powerful amplifier.

It is surprising how carefully the parts and wiring must be arranged when wrong couplings have to be avoided. To earth the cases of transformers and other parts is by no means always the correct thing to do; on the contrary, this sometimes introduces difficulties. One must, therefore, be prepared to look elsewhere for the cause of instability and, when necessary, thoroughly shield the various parts and stages of the amplifier.

#### Screen-grid Values as Detectors

Shielded or screen-grid valves were designed for high-frequency amplification, the shield being for the purpose of lowering the capacity of the normal grid to the anode to such a small amount that stability could be obtained.

Did you know that a valve of this type works quite well as a leaky-grid detector? I have lately tried one or two and, provided a large choking coil was used for the ancde circuit impedance, the results were good.

Choke coupling is suggested for the reason that the anode impedance of shielded valves is high and not much voltage is lost over a good choke. An ordinary transformer is not very suitable, whilst a recistance coupling is unsatisfactory with normal voltages.

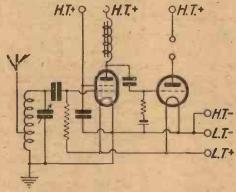
There seems not much point in using a shielded valve for detection, but those who

experiment will possibly obtain curious results by altering the voltages of shield and anode.

#### Cheap Components

The lowering of the prices asked for valve holders appears, I regret to say, to have resulted in certain instances in a reduction in the quality of the product to the point where it ceases to represent reasonable value.

Time after time I find loose or unsatisfactory contacts. Sometimes it is the screw which holds one of the contacts that becomes loose, or maybe the contact itself



Using a screen-grid valve as a detector

is a poor fit. Whatever the reason for faults, however, one thing is certain: amateurs who discover defective parts after a set has been built are apt to remember, and do not make the same mistake twice.

It is foolish of manufacturers so to reduce the quality of an article that it is unsatisfactory. The reduced price is no compensation.

#### Microphonic Valves

A howling valve in a receiver is a nuisance, and sometimes only the addition of rubber bands round the bulb, a metal cap, a covering of cotton wool, or the use of another expedient will prevent, more or less, the setting up of ringing or howling during reception.

I have found, however, on more than one occasion that attention to the pins of the valve has definitely cured the trouble.

Sometimes all that is necessary is that one of the pins be bent out a little. But it may be necessary to make certain that all contacts are firm.

## RECEIVING WITHOUT L.T. BATTERIES

(Continued from preceding page)

and 6 volts with four valves.

A regulator must, therefore, be joined in the circuit, and also a voltmeter. The regulator may be an adjustable resistance capable of carrying a current of 1 ampere continuously, and its value should be 5 to 10 ohms. A second resistance, but having a much lower value, may be included in circuit with it for the purpose of fine adjustment. The voltmeter should be a reasonably accurate one, but need not be expensive.

I suggest that a fixed resistance be joined across the output terminals, in order that the voltage may be regulated by adjustment of the variable resistance included in the unit. This fixed resistance may represent approximately the valves in the receiver to be tested. If they are of a 6-volt type and the current is, say, ½ ampere, the resistance may be 12 ohms. The voltage should be set for safety to, say, 4 volts, and then, when the valves are joined, the voltage may be increased to its correct value.

One could, of course, make a point of always putting the whole of the adjustable resistance in circuit before switching on and then regulating the voltage, but the important point to remember is that the voltage will always tend to increase as the current is reduced. More resistance must, therefore, be included when the load is small than when it is large.

When once the unit has been adjusted for a particular receiver there is no need to alter it, as a rule, although one may find that as the various parts warm up a little after use the output voltage falls off by a small amount. It is usually unnecessary to compensate for this, excepting when 2-volt valves are used, and even then it will not be necessary unless the current is fairly heavy.



Here's the new Varley Pick-up—better in every way than last year's model—and costing little more than half the price.

The Varley system of Compound Mass Suspension has been retained; it is, indeed, the only way to deal successfully with high and low frequencies alike. On this principle the mass factor is divided into two parts, one of which deals with the higher audible frequencies and one with the lower. Each mass component is suspended in a special way, one superimposed on the other, with the resonance of the one kept well below and the resonance of the other well above the audible frequency band.

With the new Varley Pick-up there is no such thing as "chatter" or "blasting," and the possibility of distortion is entirely eliminated. Wear on the record is reduced to an absolute minimum.

Such is the efficiency and precision of the Varley Pick-up that there is no need to resort to fibre needles—in fact, the use of steel needles is definitely recommended. Ensure correct alignment and perfect "tracking" by using the Varley Automatic Pick-up Arm (£1:15s.) with our Compound Mass Suspension Pick-up.



STANDS 154 and 159

National Radio Exhibition, Olympia September 23—October 3, 1929

Advertisement of Oliver Pell Control Ltd., Kingsway House, 103, Kingsway, London, W.C.2. Telephone: Holborn 5303.





CONE SPEAKER UNIT L.S.71

Complete with working drawings and 13/6



CONE SPEAKER E.B. 71. 50/-

HIGH VACUUM RESISTANCES 1/6 The Loewe Radio Co. Ltd. HIGH VACUUM CONDENSERS 1/3 & 1/6 4 Fountayne Rd., Tottenham, N.15

## A Two-valver for all Wavebands

The "Ether Ranger" receives on wavebands between 20 and 2,000 and is a thoroughly efficient two-valver. The cubinet contains all batteries and spare coils. One tuning control. For all details read the "Wireless Magazine," now on sale.

#### OTHER SETS DESCRIBED IN THIS ISSUE

The FANFARE THREE, a simple set for Radio or Record Reproduction. The STAY-PUT TWO, an all-electric Receiver, designed by J. H. Reyner, B.Sc., A.M.I.E.E. The ARROW FOUR, utilises a new and efficient H.F. combination.



#### The 60 Features include:

Getting Your Grid Bias from the Mains, by W. James—Fifty Loud-speaker Stations on a Four-valver!—A Beginner's Guide to Wireles Symbols—Why I have Designed a New Type of Tuning Coil, by W. James—My U.S. Radio Diary, compiled during a recent Tour, by Alan S. Hunter—Our New Service for Listeners—Teaching Music by Radio, by Dr. Alfred Gradenwitz—Hearing Light and Seeing Sound—Records for Your Radio Gramophone—The Last "Proms" to be run by the B.B.C.?: Special Article by a Savoy Hill Official—Full-size Blueprints at half-price during the currency of this issue.

September issue is now on sale everywhere.

Get a copy TO-DAY, 1/-

# COMPONENTS

#### IMPROVED TYPE H.F. CHOKE

Iron core Centre tapped Suitable for Choke Output Units

Inductance 300,000 microhenries 200 ohms Resistance Self-capacity 3.5 M.M.F. Effective Range 10-2,000 metres

Price 6/6

#### **Talisman Coil**

The wonderful efficiency of the Talisman Receiver is due to the special coil used. Mr. L. A. Chapman designed a special Dual Range Coil and the Wearite "Talisman" Coil is made exactly to his specification.

Price 7/6

(Sole Manufacturers under Licence)

New A.C. Valve Socket Vertical Type

Write for Free Lists :

WRIGHT & WEAIRE, LTD. 740, High Road, TOTTENHAM, N.17

'Phones: 3847-3848







1929 PRICES
Standard Capacity.
"Wiray" 9-volt Grid
Bias Type 2/"Wirin" 60-volt H.T.
Type 18/"Wirup" 90-volt H.T.
Type 20/"Wicel" 108-volt H.T.
Type 20/Type 120/Type 1

Type 20/Trekie Capacity.

"Kclin" CO-volt H.T.
Type 19/"Kclup" 99-volt H.T.
Type 32/6
Your Dealer stocks them.

**MILES PER GALLON!** 

In these days of groaning taxation, one of the first questions you ask about a car is
"How much per mile is it
going to cost me?" And you
find that it is not necessarily
the cheapest car that costs least to run.

Apply the same rule to your H.T. Battery and you will find the same result.

Therearemany H.T. Batteries cheaper than the Hellesen in first cost, but there is none from which you get so many milliampere-hours' service per penny of cost.

It pays you every time to get a Hellesen, particularly if you get a Treble Capacity, which costs less than twice the price of a Standard Capacity.



A. H. HUNT, LTD., CROYDON, SURREY



MANUFACTURERS' ASSOCIATION



292

Loud Speakers A range of that "Re-create the Living Artiste"

HEN you hear one of these new Brown Duplex Loud Speakers you can imagine that the artistes are in your very room: there can be no higher praise of a loud speaker than that!

Hear a symphony concert reproduced by a Brown Duplex Loud Speaker. Notice how

you can pick out every instrument, clearly and distinctly . . . . the violins rising and falling, the rich notes of the 'cellos, the piping of the flutes and the rolling of the drums. Wonderfully Also obtainable ask your Deale realistic! High notes

as true-to-life as the low notes. A tone that is sweeter and mellower than you have ever heard before. A volume that is simply magnificent. The whole performance of this latest and greatest Brown triumph is one that you will never cease to praise.

IN THREE MODELS: Mahogany or Oak. Design as illustrated: Model V15 £12 10 0 Model V12 £7 10 0 Model V10 £5 10 0

Also obtainable by easy payments, ask your Dealer for particulars.

Ask your Wireless Dealer to let you see and hear these wonderful new instru-ments to-day. You will agree that they are as beautiful in appearance as in perform-

See them at the NATIONAL **RADIO EXHIBITION** Olympia, Sept. 23 — Oct. 3 **STANDS** 213 - 214215



Advt. S. G. Brown, Ltd., Western Ave., N. Acton, London, W.J.



## w. Wavelengh! -

#### An Interesting Visitor

NE of the most interesting Americans that I have ever met is Dr. C. F. Burgess, head of the big U.S.A. company of that name, who is at present taking a holiday in this country. Dr. Burgess is one of the most modest men that I have ever come across and any information about his own doings has almost to be dragged out of him. He tells me that radio is still making enormous strides in the United States and, despite the huge number of receiving sets in use, there are no signs that the saturation point has been reached.

Broadcasting plays perhaps an even more important part in the life of the American man and woman than it does with ourselves. One reason for this is that the big stations, which give practically continuous programmes from early morning to late at night, have ample time to devote to special business and home features without in any way trespassing upon normal entertainment hours. We shall, I think, in time see the same kind of development over here; but we cannot do so so long as the B.B.C. tries to crowd education, women's talks, children's talks, topical talks, musical training, and all that kind of thing into the comparatively few hours that are now available for broadcasting.

#### The Wireless Man's Home

We wireless folk undoubtedly take up a good deal of space in the home with all the gear that we accumulate as time goes on. Lately I have found myself faced with a new problem. I have been, and still am, conducting a long series of comparative tests with loud-speakers. Now, naturally, you cannot make your tests without having the loud-speakers, and tests are not very valuable unless you make them cover a big variety of instruments. At the moment of writing I have only nine working, and it is astonishing how much room nine loudspeakers seem to want. The little fellows with horns or fixed cones, or those contained in small cabinets, will fit in almost anywhere; but when you come to the ones that want baffle boards, then you have to do a bit of manœuvring. Since my own den became rather congested I have had to overflow into the dining-room, and Mrs. Thermion has begun to register protests against the presence there of three baffleboard loud-speakers.

#### Points of View

I think they look very jolly, but she says they get in the way of carpet sweepers and things. I say "Why bother about carpet sweepers?" and she says "Why bother about loud-speakers?" The worst

more have arrived, and they will have to go into the dining-room, too! I have not yet dared to break the news. My own solution would be to put most of the dining-room furniture temporarily into the bathroom, but I have some misgivings in putting this forward. I am consoled by the thought that many other experimenters have been found a nuisance by their

#### Interesting Work

To be serious, though, comparing loudspeakers is one of the most interesting jobs that I have done for a long time. Frankly, I have come up against some real surprises, not the least of which is that there are several balanced-armature driven loudspeakers to-day which are very nearly, if not quite, in the same class as the movingcoil instrument. Much as I like the movingcoil speaker if it has plenty of space in which to let itself go, I do not greatly care about it, as a rule, in living-rooms of average size. If you tone it down it seems to lose quite a bit of its rich quality. It occurred to me some time ago that the balanced-armature drive was capable of very fine things, and nowadays some wonderful units of this kind are being turned out.

Another very absorbing point brought out is the importance of matching the output of the receiving set to whatever kind of speaker is employed with it. With the best valve and the best speaker going, you may get horrible results if the filter circuit or the output transformer are not of the right values. Alternatively, even a mediocre loud-speaker can be made to do much better than it ordinarily would by paying very careful attention to the output arrangements.

#### A Big Improvement

Not a few of the older balanced-armature units were disappointing in their performances because they would not stand up to anything like a respectable volume of sound. The reason was that the spaces between the pole pieces of the permanent magnet and the armature were very small, so that any comparatively large movement was apt to cause chattering due to the armature coming into contact with them. One old unit that I took to pieces the other day for examination has a heavy armature (which seemed certain to mean a loss of bass owing to its inertia) and such a small clearance that it took a very long while to adjust it properly after it had been put together again. Worst of all, the adjusting arrangements were very primitive.

Now, in the best modern units a much

of it is that I have just heard that two lighter armature is generally employed with an air gap of respectable size. Adjustment is an easy matter, since a knob is provided, by turning which the armature can be exactly balanced up with the greatest ease. There will be many of these units on view at the coming exhibition, and I strongly recommend readers who think that they want something better than they now have in the way of loudspeakers to spend a bit of time examining

#### Wireless Geography

In my young days there used to be a book which we either read ourselves or had read to us, which was written to show how much of the world was laid under tribute by our dinner tables. Somebody really ought to write a book nowadays on the same lines to show how many countries contribute to the wireless receiving set. When you come to think of it, there are an immense number of them. Could the reader say off-hand just where the following ingredients of his receiving apparatus come from: Rubber, sulphur (these two go to make ebonite), zinc, aluminium, copper, tin, lead (in accumulator plates), tungsten, thoria (in the dull-emitter filament), manganese, sal-ammoniac (both in the dry battery), nickel, molybdenum (both used in valve plates), magnesium (used for gettering valves), and iron? Best soft iron used either by itself or as a component of stalloy for armatures, diaphragms, and transformer cores comes from a foreign

#### The Transportable

When the portable set first swam into our ken its designers had, I think, in mind the idea that it would be mainly used for reception out of doors. They therefore turned out sets of the smallest possible weight and so shaped that they were not difficult to carry. I may be wrong, but my own impression is that the great majority of portable sets are not nowadays purchased for any such purpose. People buy them for two main reasons. The first is that they have no visible wires and batteries and need no outside aerial. The second is that they can be used in any room of the house. This being so, would not makers be justified in ceasing to bother so much as they do about weight or size? An extra pound or two on the weight very often means a tremendous increase in the quality and in the service life of the batteries.

#### Does Weight Matter?

Personally, if I were a manufacturer I should be inclined to go one better and to turn out a transportable set intended

• •

#### On Your Wavelength! (continued)

for mains working. Instead of batteries I should have an eliminator built into it. There would be one visible wire—or, rather, one pair of wires. These would be connected to a standard plug which could be pushed into a wall socket in a room. I have an idea that a transportable set built on these lines would meet with very great success. It would be easy and cheap to run, and there is really no reason whatever why first-rate quality should not be obtainable from it.

#### What Has Happened?

I used to recommend any of my nonwireless friends who maintained that the loud-speaker could never reproduce real music to pay a visit to the Science Museum at South Kensington, where the B.B.C. demonstration set is installed. And a very wonderful receiver it was in conjunction with its Rice-Kellogg loud-speaker. You will notice that I write "I used to recommend . . ." At the moment I am rather wondering just what has happened. When I went round to South Kensington the other day I received quite a shock. Two loud-speakers were in use; not together, but first one and then the other. These were a Rice-Kellogg-the original one, I believe—and an instrument with an immense horn. The moving-coil was used first of all, and I could hardly believe my ears. It seemed reedy on the upper registers and boomy down below. Certainly, it wasn't in the least natural.

#### A Difference

I much looked forward to hearing the huge horn, for one has always understood that the size and shape of the trumpet plays such an immense part in the performances of this kind of loud-speaker. They turned on the horn. There was a distinctly metallic sound about it. On speech it turned single "s's" into quad-ruples and double "s's" into the kind of noise that an empty soda syphon makes when you press its lever. Why does reproduction here not sound so good to-day as it did a year or two ago? Is it that our ears have been educated up to expect much more than they did from the loud-speaker? Is it that the loud-speakers want an overhaul? Is it that the receiving set is not now up to date? Frankly, I don't know, but I would like to hear what any reader who has been lately to South Kensington thinks of these two speakers. There was a third there, but it was not in use, and I could not find out to what particular type it belonged.

#### Some Amplification!

During the past few weeks I have been trying out some of the newest types of screen-grid valves, and I must say that I am delighted with their performances. The

great point about them is that, owing to their astonishingly low plate-grid capacity, one does not need to use the parallel feed circuit; they can, in fact, be employed with efficient transformer coupling. The difference this makes to the amount of mag, on the H.F. side has to be experienced to be believed. I know that now I have to use only a touch of reaction on most foreign stations instead of bringing the reaction condenser to perhaps 50 or 60 degrees, as was the case with the older S.G. valves and the parallel-feed circuit. Quite a number of foreign stations come through without any reaction at all, though I have only one H.F. stage, and powerful fellows like Nuremberg and Toulouse actually require a little volume control on good nights,

#### Did You Know?

By the way, you all know how very much better reception is in the winter time and how it falls off during the summer months. Various theories have been propounded to account for this fact, and wonderful pictures are drawn of Heaviside layers and other curious effects of this nature. In view of the high calibre of wireless technicians in general it is rather surprising that no one has stumbled on the real reason. With all modesty I lay claim to having discovered this, and I feel sure our readers will agree that it must be the correct solution in view of its astounding simplicity. It is simply that large numbers of electrons are having their annual holiday during the summer-time, so that it stands to reason that the electrical processes in the upper atmosphere cannot be carried out with the same activity as usual. I give this idea quite freely to the world, and I have no doubt that it will start the pundits off in all sorts of directions.

#### The Gramophone

The radio-gramophone is rapidly becoming a standard article, judging by advance information of the radio manufacturers' plans for the coming season. The number of queries we are receiving concerning "all-electric" gramophones is increasing weekly, and I intend to devote more attention to this "department" than heretofore. Several people have asked me if the electric turntable is really worth while, considering how reliable a really good spring gramophone motor is. The answer to this question is that a really good electric turntable is worth while, with the "rider" that A.C.-driven gramophone motors are more steady than those driven by D.C.

#### Steadiness

The chief requirement of a gramophone motor is that it shall drive steadily, with ample reserve power so that heavy modulation on the record will not slow up theturntable momentarily. Looking at the matter more from an idealist's point of view than from that of the practical man, I would say that the weight-drive used by many gramophone companies in recording give the most constant drive, followed closely by three-phase synchronous A.C. motors, used in many talking film and gramophone recording systems. Next in order of merit I would place A.C. motors, preferably of the synchronous type, driven from single-phase A.C. mains, such as are available in many of our homes. After these would come the best double-spring clockwork motors, D.C.-driven motors, and, finally, the single-spring cheap gramophone motor. Steadiness of drive insures that a constant note will not have that annoying tremolo effect and that there will be no tendency for the music to flatten in pitch towards the end of a record.

#### Luxury

I think people are inclined to turn down the spring-driven motor solely because of the winding up. After all, there is not much effort required to wind a good gramophone spring, and one winding should play two or three records. But if this small "labour-saving" luxury can be acquired at the same time as additional steadiness of speed, then it is all to the good. I have heard expensive electric gramophones giving most horrible vibrato effects, due to badly adjusted D.C. motors in such cases as these the good old clockwork motor must be substituted and handle winding regarded as an act of self-sacrifice in the cause of better quality!

#### Three Speeds

The electric gramophone turntable of the future should, in my opinion, be capable of turning at three speeds, namely, 80, 78, and 33\frac{1}{3} revolutions per minute. The first two speeds will deal with the principle makes of records, while the 331 speed will make the motor capable of driving Vitaphone and other talking-picture records. There is no doubt that many of these eleven-minute-playing records will shortly be available to the public. These long-playing records are amusing for their novelty, with the speech and effects that synchronise with a reel of film, but many of the all-music records have a greater value than that of mere novelty. I have in my possession several Vitaphone records and have succeeded in-making my gramophone run fairly well at 331 r.p.m. The result on the loud-speaker is quite good, orchestral, singing, and dancing "numbers" coming through especially well. Apart from second-hand cinema records, it is highly probably that the gramophone companies will issue standard 331 records. THERMION

## THE BERLIN RADIO EXHIBITION

A Critical Survey by an "A.W." Correspondent

HE exhibits at this year's annual exhibition of the German Radio Industry were arranged in three halls of the permanent Exhibition Ground. Two halls were devoted to apparatus and the remaining one to the work of the German Post Office in technical matters.

Taking the latter exhibit first, it included, as well as a complete record of German broadcasting, a display of "The Enemies of the Listener." This comprised a selection of all kinds of apparatus which


vacuum cleaners, electric bells, and violetray apparatus, together with a chart showing the suggested cure for any interference experienced from that source. Demonstrations were given of the efficacy of the cure.



Another part of this exhibit was devoted to television, in which research has been financed by the Post Office. Several types of apparatus, including the systems of Baird, Karolus, and Mihaly, were on view and frequent demonstrations were given, the results being extraordinarily good. Two telephone booths were fitted with the apparatus developed by the Post Office itself, and visitors were allowed to converse and watch one another's faces on the televisor screen.

Throughout the exhibition the large conference hall was used as a studio by the Witzleben station, and as the whole of the transmitter was on view, including the 420-ft. Broadcasting Tower in the exhibition grounds, visitors were able to see the whole process of broadcasting, from microphone to aerial.

The outstanding feature of the new receiving apparatus was the very great popularity of all-mains sets and of movingcoil loud-speakers. Mains sets were exhibited by the dozen, having anything from



A general view of the Berlin Exhibition taken from the Broadcasting Tower

can interfere with a receiving set, such as two to six valves. All these receivers were of all-metal construction, although some were ornamented on the outside with Trolite mouldings, and in the case of large radio-gramophones the metal chassis might be fitted in a wooden cabinet. Prices ranged from £10 to £15 for three-valve sets and from £12 to £20 for four-valvers.

A typical example was the Kaston model, exhibited by Koch & Sterzel, of Dresden. This had an H.F. stage, an anode-bend detector, and two resistance-capacitycoupled L.F. stages, the last valve being a screened-grid output valve—a valve not used in England. Complete with valves, this set cost £16. Some sets of similar type were even cheaper. German designers have been clearly influenced by modern American practice in the construction of these sets and wiring in most cases was carried out with copper strip rivetted to the components. The resulting sets were surprisingly compact, and one all-mains three, the Telefunken, was in a metal case less than 8 in. each way.

#### Self-contained Sets

Another type of receiver much in evidence was the self-contained set, either battery or mains driven. This must not be confused with the transportable or portable as we know it. Rather, it is a cabinet loudspeaker with a set built in at the back of

the case.

Portable sets are still novelty in Germany, although two of those exhibited were excellent examples of this type of set, one being a screen-grid four and the other a six-valve superhet.

The cheapest type of set exhibited was that represented in England by the Loewe receiver. These sets consist of a one-piece hollow moulding of Trolite with the valves and coils mounted on top and the other components fitted inside. In the case of the Loewe and two others, multiple valves are used, but in all other makes three ordinary valves are supplied. Some of these sets measure less than 6 in. square, and they all cost about £2 or less, complete with valves and a set of coils.

Loud-speakers fall into two classes: cabinet cone types, fitted with 4-pole

movements, and moving-coil instruments. The condenser type of speaker, at one time very common in Germany, has fallen into disfavour and was represented by only two types. The exponential horn, so popular in America and for "talkie" work, was exhibited at one stand only.

The number of 4-pole loud-speaker movements available, two or three of which are well known in this country, was seemingly endless, and it was very difficult to detect much difference between them. Some of the speakers using this type of unit were 3 ft. or 4 ft. square and amazingly sensitive, giving great volume when working from a pick-up followed by a two-stage amplifier. The most expensive of these speakers, almost capable of public-address work, cost about £9 and the small home

(Continued at foot of next page)



The Funkturm (broadcasting tower) which has a cafe at the top



A television demonstration at the Exhibition

## For the Newcomer to Wireless: THE IDEAL AND THE ACTUAL

AM rather puzzled over the screengrid valve, which as you know I have been using for some weeks now.

What is the problem?

The amplification factor is stated to be about two hundred, but I am sure that I don't get ten times the magnification that a three-electrode valve with an amplification factor of twenty used to provide.

You certainly will not be able to do

Then will you please tell me why?

You know that in the three-electrode valve there must always be a small amount of capacity between grid and plate.

Yes. And in modern circuits this is neutralized by various means, isn't it?

That is so; and just because you are able to neutralize this capacity you can make the fullest use of the valve's amplification factor.

How exactly?

If you connect the plate and grid of the three-electrode valve to unneutralized circuits of very high efficiency, the valve will oscillate before resonance is reached owing to the feed-back through the tiny condenser which exists between grid and plate. Neutralising cancels out the capacity—doesn't it?—and enables the circuits to be sharply tuned without their oscillating.

That's it, and when you tune both the grid and plate of a valve sharply with "low-loss" circuits the magnification obtained will very nearly reach the figure of the amplification factor. And you can go a step further.

How do you mean?

By means of a well-designed step-up transformer in the plate circuit it is possible to obtain an amplification of as much as forty per stage from a neutralized three-electrode valve.

And what about the screen-grid?

The purpose of the screen is to wipe out the capacity between control grid and plate; but it does not quite succeed and there is always a tiny amount of capacity left.

Can't we neutralize this?

It could be done but it would demand the use of rather complicated and tricky circuits. Most people are content to put up with the little capacity that there is and to use straightforward circuits.

What is the result of this?

We can't employ genuinely "lowloss" circuits in connection with both plate and grid of the S.G. valve. If we tried them we should find that the valve would oscillate.

Then I suppose we must compromise, as we so often seem to do in wireless?

The nail on the head! The great advantage of the screen-grid valve is that with quite simple circuits it gives far more amplification than the average triode, and that with complete stability.

What is the average amplification actually obtained from the screen-grid valve in broadcast reception?

Between thirty and forty on the medium band and rather more on the long waves, but it is very interesting to experiment with the S.G. valve to see how far you can go in the way of lowloss whilst still retaining stability.

How do you mean exactly?

Well, with effective screening you can use one fairly "low-loss" circuit with the valve and then you can go on to see just-how far you can cut down losses in the second without upsetting stability. And don't forget that if you use the parallel-feed method in the plate circuit the high-frequency choke is all-important. It must be of first-rate make and in every way suitable for the purpose.

### "THE BERLIN RADIO EXHIBITION"

(Continued from preceding page)

models about £2. The smaller speakers were mostly cased in Trolite mouldings, and special white porcelain finished models were available in the Telefunken range for use in hospitals and sick rooms.

#### Loud-speakers

Almost unknown a year ago, the movingcoil loud-speaker is now the fashion in Germany and there were well over a hundred types on view, most of which could be heard in the demonstration rooms attached to each stand. Probably because resistance-capacity amplifiers with high value anode resistances were used almost exclusively, the reproduction appeared to be lacking in the upper part of the scale, and with most of the instruments there was considerable resonance in the bass. Examination of many of the speakers showed that all of them, except the A.E.G., which is the standard Rice-Kellogg design, were fitted with the same centering device, a very heavy type. This may have accounted for all the speakers showing signs of resonance at about the same place in the musical scale.

Electrical gramophone reproduction has acquired a similar popularity to that of the moving-coil speaker, and every valve

set in the exhibition was adapted for working with a pick-up. Almost all the manufacturers exhibited a new pick-up, costing about £1, and many showed electric motors and other components for building radio gramophones. Complete combination instruments, many with dual turntables and pick-ups for restaurant or hotel work, were available at prices between £20 and £50.

#### German Valves

Valves formed a very interesting comparison with the many types we have on the home market. With the exception of three 2-volt valves and one or two special types, all battery valves had 4-volt filaments. In addition to the usual ranges there were eight screen-grid valves, two double-stage H.F. valves, three pentodes, and several double-grid valves designed to function on anode voltages of 20 volts or less. These types had their counterparts in a very full range of mains valves, both directly- and indirectly-heated patterns being available, fitted with the standard 5-pin base. There were also two special H.F. triode valves with the anode connected to a terminal on top of the bulb, as in a screen-grid valve.

Rectifier valves were exhibited for all improvements in the design of a values of anode voltage and rectified current, and in nearly every case these valves were of the glow-discharge type. Metal tries will then have to follow Grectifiers are not yet in general use, except lead in mass-production methods.

for exciting pot windings of moving-coil speakers.

Among components there was an almost complete absence of intervalve transformers; resistance coupling, with gridleak type anode resistances, and high-impedance valves, was used in the great majority of amplifiers.

High-tension batteries, which have always been a speciality of German manufacturers, were much in evidence, and there was an interesting demonstration of the construction of each component cell of a battery by means of automatic machinery.

#### Mess Production

Considering the exhibits as a whole, the apparatus, especially the complete sets, showed a very high standard of workmanship, and the finish of most of the sets and speakers could not be improved. German designers have been handicapped by the need for producing cheap sets, and so in the past they have devoted more attention to ingenious methods of construction and simplicity of operation than they have to purity of reproduction. With the advent of the moving-coil speaker, no doubt, improvements in the design of amplifiers will raise the standard of purity of reproduction, and manufacturers in other countries will then have to follow Germany's

## SOME UNUSUAL VALVE

Possibly many listeners will be surprised to know that there are many types of value other than those used for wireless purposes. In this article MORTON BARR describes some outstanding examples.

> damp the movements, so that they respond only to the applied sound waves.

> Fixed to the outside of the bulb is an ordinary mouthpiece as shown. Under normal conditions the foot of the pivoted grid is held steady by the magnet, and a current of definite value flows through the primary winding of the output transformer.

> Under the influence of speech or music applied to the mouthpiece, the grid is set into vibration so that it intercepts or cuts off more or less of the electron stream accord-

> > ing to the strength of the applied air waves.

Owing to the amplifying property of the valve, the volume of sound obtained from a loud-speaker con-

nected to the secondary of the output transformer is much greater than that applied to the input, though further stages of valve amplification can be used if necessary.

T is difficult in these days of intensive valve development to discover any really new principle, but the tribute of ingenuity can at least be paid to an ingenious type of valve microphone recently protected by two Scotsmen, Messrs. A. F. and D. A. Pollock, of Jedburgh.

In the ordinary way, a "microphonic" valve is a source of downright annoyance to the listener, because it is prone to produce sustained "noises" when subjected to any mechanical vibration from outside. The slightest jar-sometimes the mere act of walking across the room—is often sufficient to cause such a valve to give trouble.

#### "Microphonic" Valves

The usual cause is some imperfection in the mounting of the electrodes, especially the grid. If this is loosely held, or is too springy, it tends to swing slightly to and fro under any small shock. The resulting displacement is sufficient to set up a rhythmic variation in the electron stream between plate and filament.

Taking advantage, apparently, of the old adage, that "it's an ill-wind that blows nobody good," Messrs. Pollock have deliberately emphasised the "shaky grid" action, and have thereby produced a new type of microphone.

#### A Valve Microphone

Instead of being firmly held in position between the filament and plate, the grid is loosely pivoted inside the bulb so that it can swing to and fro. As shown in the diagram it consists of an L-shaped plate, pivoted at the point P. The lower foot of the plate extends into the path of the electron stream between the filament (which is shown in section) and the plate.

In order to prevent the grid from swinging too freely and so producing undesired "noise," a permanent bar magnet is mounted just outside the bulb. This

#### A Self-steering Valve

A somewhat similar idea has previously been suggested elsewhere for a different, but equally ingenious, purpose. As before, the action depends upon the use of a moving grid, but in this instance the grid is actually a magnetised compass needle, pivoted inside an elongated glass bulb. In use, the

- Grid bias Pivoted grid Output Transformer Filament Bar magnet Mouthpiece +H.T.

Arrangement of the "Microphonic" valve intended to be used as a microphone

compass grid, which naturally sets north and south, is arranged to lie accurately along the central axis of the bulb. In this position, it is aligned over a single-wire heated filament.

Two plates or anodes are situated above the moving grid, one being displaced slightly to the right or east, and the other to the left or west. So long as the compass grid remains centred above the filament, the effective current passing through the valve will be shared equally between the two plate circuits.

The whole arrangement is then fitted

exercises a restraining force which serves to to a submarine, aeroplane, or other vessel which is to be steered automatically along a definite course. So long as this course is maintained, nothing happens; but if the vessel yaws to one side or other, the compass grid will swing to left or right, and so divert a greater proportion of the electron stream to one particular plate. A relay in the external circuit of this plate thereuponcomes into action and operates the steering gear so as to restore the vessel to its original

#### Modern Valve Tendencies

Turning for a moment to the ordinary type of valve as used for broadcasting, it is an interesting matter to speculate in what direction the next outstanding development will take place.

Within the last year or so the most important improvements have related to the introduction of the screening-grid for radiofrequency application, and the development of the two-grid or pentode type for low-frequency amplification. Side by side with this tendency is the appearance of double-filament or indirectly-heated valves and filaments of low heat-inertia for using unrectified A.C. current taken directly from the electric mains.

#### The Battery Problem

The outstanding problem that still remains to be solved-upon which many

inventors are still racking their brains -is how to lessen still further the supply of electric power necessary to energise the valve in operation.

The use of lowconsumption and indirectly-heated filaments, together with continued improvements in the construction and design of mains-eliminator units, have undoubt-

edly gone far to minimize the battery problem. Whether the ideal "cold" valve, taking no filament current, and a comparatively small H.T. voltage, will ever be achieved remains to be seen. All that can be said is that it is not impossible.

#### The Grid-glow Tube

Some very extraordinary results have already been secured, for instance, with the so-called grid-glow tube. This is an electron discharge tube, in which no heated filament is used, but requires a high-tension

(Continued in third column of next page)

## TANTALUM AS AN A.C. RECTIFIER

By W. W. WHIFFEN

CONSIDERING the important advantages tantalum has as a rectifier, it is surprising that it is not more generally used. For eliminators it is extremely useful as it has a very rapid cut-off, which reduces the amount of smoothing necessary. Its life is practically everlasting and when renewals are required the cost is only a fraction of that of the valve. Running costs are also lower as no energy is wasted in filament heating.

Against these advantages is the natural disinclination to have anything to do with acids or chemicals. The Noden valve is a chemical rectifier with electrodes of lead and aluminium in a solution of ammonium phosphate, and although generally satisfactory in results continued time and attention are required to keep it in good order. It is certain that those who have been satisfied with the Noden valve will be more than pleased with the tantalum rectifier. It has every advantage over the former except one. The exception is that tantalum possesses a much lower breakdown voltage.

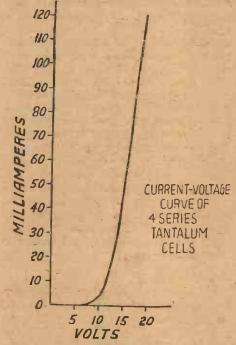
#### Breakdown Voltages

An aluminium cell of good design and construction will withstand a back-pressure of 100 to 120 volts. One authority on tantalum places its breakdown voltage at 27, but the writer considers this very much under-estimated. On a D.C. test, actual breakdown was not obtainable until 60 volts was reached. On an A.C. voltage the breakdown would be lower. An ample factor of safety is provided in fixing the breakdown voltage at 40. As the internal resistance at any current value required is very much lower than the aluminium cell, the volume of the electrolyte can be decreased very considerably. Instead of the usual 1- or 2-lb. jam jar, small pots of 1- or 2-oz. capacity can be used.

#### Current Density

Apart from the question of cooling, tantalum has a current density 100 times greater than aluminium, and can, therefore, have 1/100th part of its area. A safe basis for calculating current-carrying capacity to area is to allow 1 ampere per square centimetre of metal, which includes both sides. In English measurement this is equivalent to approximately 6.5 amperes per square inch. Thus, although tantalum is expensive to buy, only a very small quantity is wanted for amateur requirements. As an illustration of its long life, the writer constructed a trickle charger designed to supply 1/2 ampere to a low-tension accumulator. This has been in constant use for over two years and at present shows no signs of deterioration, although frequently it has been forced up to an output of 11/2 amperes for normal charging.

Before such satisfactory results could be obtained, however, considerable experiment was necessary to obtain a reliable means of mounting the rare metal. Despite every care, the sulphuric acid in time found its way through bitumen sealing compound, celluloid and numerous other materials to



attack the metal to which the tantalum was fixed and to stop the rectifying action. This trouble was particularly noticed in high-tension chargers. There is a certain amount of local heat generated during rectification, and one theory for the unexpected difficulty of making an acid-tight sealing round the tantalum and its



Baby tunes in! The radio nursemaid has come into being, and a set installed in a pram keeps the occupant quiet!

connecting wire, is that during slight expansion of the metal when warmed up, the surrounding medium is forced out slightly. Upon contraction when the charger is not in use, a tiny aperture is obtained up which the acid creeps by capillary attraction.

Celluloid has been found repeatedly to be unsatisfactory in connection with tantalum chargers.

#### Internal Resistance

With a view to ascertaining their in ternal resistance, four rectifying cells for a high-tension charger were wired in series with a moving-coil milliammeter and a large-capacity high-tension accumulator. As the conductivity of the cells was required and not the breakdown voltage, positive of accumulator was connected to the outside lead electrode and the outside tantalum via the milliammeter to the negative of the H.T. battery. Until a pressure of 8 volts was applied no meter deflection was observed. At this figure one milliampere was registered, and 3 m.a. at 10 volts. At 12 volts the output rose rapidly to 12 m.a. The internal resistance of the cells continued to decrease rapidly until at 20 volts the meter was showing .8 ampere. These results are shown graphically. It will be seen from the graph that the tanfalum cell when passing current in any quantity becomes an efficient rectifier. In addition it is entirely silent in operation, free from smell and perfectly clean. A tantalum charger or eliminator, designed with the avoidance of the pitfalls outlined and within its voltage and current limitations will give lasting satisfaction and amply repay the constructor for the time and labour spent upon it.

#### "SOME UNUSUAL VALVES"

(Continued from preceding page)

supply of considerable voltage.

This H.T. voltage is applied across two cold electrodes, one being in the form of a metal cylinder, and the other a vertical wire. Between the two is interposed a fine grid wire which ends in a point very close to the anode.

The action of the grid-glow tube depends upon the so-called "short-path" principle. If the distance between the grid "point" and the anode is made less than the free path of travel of the molecules of rarefied gas inside the bulb, the response of the device is extraordinarily sensitive.

It has been calculated that a discharge tube of this type is capable of magnifying a voltage stimulus applied to the grid more than one hundred million times. At present, such tubes are mainly used as ultra-sensitive relays for detecting and testing minute voltage variations.



#### A Weekly Programme Criticism by Sydney A. Moseley

A CLEVER surprise idea was somewhat spoilt in the handling when "a mystery play" was announced the other evening.

We were told that "the artistes were not called upon until that afternoon, nor was the play written by then." It was a surprise, in fact, to author, artistes, and producer.

When the show was under way it turned out to be the most trivial of mystery plays

An impression of Miss Florence Marks

and might well have passed muster as a parody on thousands of this sort of penny dreadful. I wager that a good many listeners switched off, as I nearly did; in which case they lost the whole point of the surprise. It turned out to be a one-man show by the ever-brilliant Bransby Williams. He it was who wrote the "masterpiece" and took all the parts; thus providing a real surprise.

As I say, it was a pity that we were not told beforehand that all the parts were being taken by one man, so that one

might have enjoyed trying to detect a similarity in tone, etc.

I am sorry to see that an ex-announcer is criticising slight errors of pronunciation by a new announcer. This is hardly worthy of him. The new announcer isn't doing at all badly, although one was sorry for the departing announcer.

I was greeted in the house on my return home with: "There was some horrible 'Foundation of Music' playing to-day!" It turned out to be the modern pianoforte sonatas! And perhaps it was just as well that I was detained in the City.

I heard part of the Zepp. transmission in the drawing-room at Savoy Hill. No doubt they have a super-super-super receiver there, for it sounded excellent. Miles better than anything I have heard from across the "herring pond."

I don't know that I cared very much for the play by Pirandello; which shows, of course, that I do not belong to the coterie of highbrows who make a fuss of this kind of play.

Vernon Bartlett steered very carefully through the difficult channels of the Palestine dispute. I was interested to see what would happen in his survey of a question of such an inflammable nature. But beyond a legal reference to the dispute, which is open to question, it was done perfectly.

Dr. Thomas Gann's talk on "In Search of a Treasure Temple in Central America" was interestingly simple—and simply interesting. The more pioneers the B.B.C. gets to the microphone, the better.

Florrie Ford was a vocal ghost of the past, although, if my recollection of her is right, you could scarcely call her a ghost physically. It was an interesting experiment, and must have been a revelation to the younger generation as to the manner in which some of us elders enjoyed ourselves in the long ago.

Sandy Rowan was bright and fresh, as usual, during the vaudeville hour. A song I have not heard before, "We're all Scotch, every one of us," went with a lilt, while his jokes appear to be as fresh as his personality. But why does he say "trew blew" for "true blue"? Isn't this a mixture of Scotch and American. Oh, Sandy!

As a rule, the *compere* (which I believe is French for something or other) is a bore. But Claude Hulbert and Enid Trevor were not so bad. Many of the vaudeville hours are spoilt by the stupidities of introducers.

+

.

My young adviser on dance-music matters, "Harold," pops up again after a long silence with a kind word for Philip Brown's hard-working Dominoes Dance Band. "Although I have said none too complimentary things about this little band before," he writes, "I must say that they seem better each time I hear them. They have improved beyond expectation."

"Harold" suggests that the band is far too small for broadcasting purposes and would make the nucleus of a very good band if only the B.B.C. would encourage it to increase the personnel.

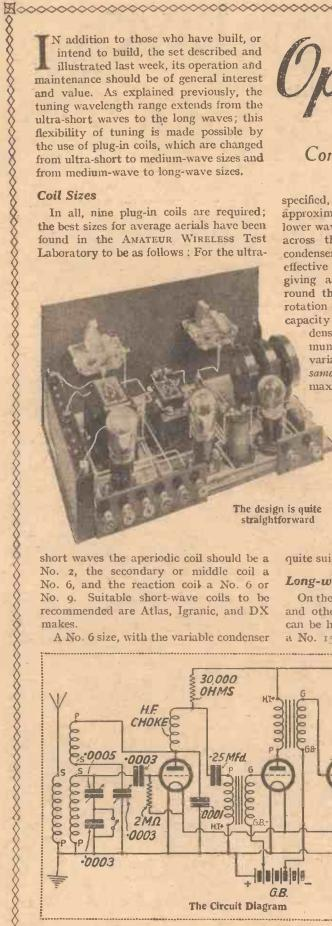


Charles Keys-seen through Lissenden's eyes

N addition to those who have built, or intend to build, the set described and illustrated last week, its operation and maintenance should be of general interest and value. As explained previously, the tuning wavelength range extends from the ultra-short waves to the long waves; this flexibility of tuning is made possible by the use of plug-in coils, which are changed from ultra-short to medium-wave sizes and from medium-wave to long-wave sizes.

#### Coil Sizes

In all, nine plug-in coils are required; the best sizes for average aerials have been found in the AMATEUR WIRELESS Test Laboratory to be as follows: For the ultra-



short waves the aperiodic coil should be a No. 2, the secondary or middle coil a No. 6, and the reaction coil a No. 6 or No. 9. Suitable short-wave coils to be recommended are Atlas, Igranic, and DX

A No. 6 size, with the variable condenser

OHT+ 30000 OHMS H.F. L.S. CHOKE :0005 .0003 25 MFd FUSE -THOO 2MA 0003 0003 G.B. The Circuit Diagram

# Operating The A |-\

Constructional details of this set, which has been express Below are instructions on its

specified, will give a wavelength range of approximately 30 to 80 metres. For the lower waves in this band the shorting strap across the .0003-microfarad series fixed condenser should be opened, so that the effective maximum is reduced, thereby giving a greater separation of stations round the dial. Instead of the complete rotation of the dial covering a variation of capacity between the minimum of the con-

> denser and a .0005-microfarad maximum, this rotation will only cover a variation of capacity between the same minimum and a greatly reduced maximum.

For medium waves-on what is generally termed the broadcast band—the aperiodic coil is not critical, sizes of No. 30 and No. 40 giving a fair compromise between maximum selectivity and maximum signal strength. The secondary coil should be a No. 60 size, as this will cover all wavelengths between 250 and 550 metres. Reaction is not critical, a No. 40 being quite suitable.

#### Long-wave Coils

**B>>>>>** 

On the long waves, where Daventry 5XX and other high-power long-wave stations can be heard, the aperiodic coil should be a No. 150, the secondary a No. 250, and

the reaction a No. 60 or No. 75.

#### Suitable Valves

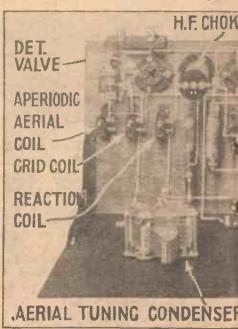
The choice of valves for this set is rather important, as actual tests have very strikingly proved. For those who desire to get really good quality reproduction (and who

does not?) we recommend the following: The detector to be a valve of about 20,000 ohms impedance, the first low-frequency valve not more than 5,000 ohms impedance, and the second low-frequency valve not more than 3,000 ohms impedance. Excellent quality was obtained with a PM1HF as detector (22,550 ohms), a PM2 as first low-frequency valve (4,400 ohms), and an Osram P240 as second lowfrequency valve (2,500 ohms).

The impedances of the first two valves have been chosen with reference to the impedances of the transformers that follow them; the last valve is chosen to suit the loud-speaker, which in one test, to take an average condition, was one of the linendiaphragm types driven by a Bluespot unit. If the impedances of the first two valves differ greatly from those recommended, such troubles as motor-boating and distortion will inevitably develop.

#### H.T. Consumption

With these valves the measured H.T. anode-current consumption was 16 milliamps., the maximum voltage from a nominally rated 120-volt battery being 106 volts at this load. For economy of



The special features of the set

# AVE HIGH-MAG

sly designed for volume, were given in last week's issue. maintenance and operation

working the super-capacity type of dry battery is strongly advised, because with a power valve in the first amplifying stage and a super-power valve in the second amplifying stage, the current drain is far too heavy for the standard-capacity

The grid-bias values with the above valves and high-tension battery are as follows: 9 volts for G.B.-1 and 15 volts for G.B.-2. A reduction of either of these values will send up the anode-current consumption in a particularly wasteful way; hence the importance of following the

values given.

Operation of the "All-wave Highmag. 3" is simple enough for even a novice, though the technique of simultaneously tuning and adjusting the reaction can only be learned, by experience. With coils, valves, and batteries fixed up, the operation of the set consists in setting the reaction-condenser dial on the right at zero, pulling out the filament switch knob, and then slowly turning the tuning condenser on the left until the nearest transmitting station is tuned in. This steady signal will prove useful in the preliminary adjustments of grid bias, etc., after which

FUSE **VALVES** F. HEAVY TRANSFR. F RESIST. TRANSFR 'REACTION CONDSR

are indicated in this photograph

the real business of "finding the wavelengths" can be undertaken. Although not primarily designed for long-distance reception, the set will always have a number of stations at its command, because of its wide wavelength range. The ultra-short waves will provide the most interesting long-distance reception; American shortwave stations and Continental amateurs provide plenty of telephony.

It is on the short waves that the greatest adeptness in tuning is necessary. The set is in its most sensitive condition when just short of the point of oscillation; the art lies in tuning the set when in this condi-

tion, and the difficulty lies in the fact that this condition changes for every point of tuning.

The simplest process is to vary tuning and reaction in sympathy; start by allowing the set to oscillate, then adjust the reaction dial to a point just below that at which oscillation sets in. Turn the tuning-condenser dial a few degrees to the right

and left of the setting at which oscillation was obtained; then see how much more or less reaction-dial setting is required to start oscillation. It will be found that less reaction is required on the lower settings of the tuning dial than on the higher


The point to bear in mind is that on short

waves the sensitivity is definitely reduced if the set is allowed to oscillate. Of course, oscillation will sometimes have to be resorted to when a weak distant station is being picked up, but as soon as the dial setting is located

reduce oscillation to the predetermined point. A great number of quite strong signals on the short-wave band can be entirely missed by over-oscillation. When receiving C.W. morse signals allow the set to oscillate gently; too much oscillation will reduce the strength of this type of signal.

#### Medium-wave Coils

On the medium-wavelength band the chief concern will be selectivity; here the use of the aperiodic aerial-tuning coil will be appreciated. If a rather large aerial is involved and selectivity is perhaps inadequate with the coil specified, try a smaller size-No. 25, for example. If selectivity



is not the main object, but instead of this maximum signal strength from a certain station is desired, a greater volume of sound can be obtained by taking the aerial lead to the centre terminal of the grid condenser, thereby connecting the aerial direct to the secondary coil; a smaller size may then be required for the secondary.

#### LIST OF COMPONENTS

Ebonite panel, 16 in. by 8 in. (Becol, Raymond, Ebenurt).

Two strips, one 3 in, by 2 in, and one 6 in, by 2 in. (Becol, Raymond, Ebonart, Paxolin).

.0005-mfd. variable condenser (Lotus, Lissen, J.B., Burton, Igranic, Polar).

.0003-mfd. variable condenser (Lotus, Lissen, J.B., Burton, Igranic, Polar).

Push-pull filament switch (Bulgin, Lissen, Benjamin, Wearite, Lotus).

Panel brackets (Ready-Radio, Bulgin). Two slow-motion dials (Brownie, Varley, Lotus, Lissen).

Baseboard, 16 in. by 9 in. (Pickett, Clarion).

Three valve holders (Godwinex, Wearite, W.B., Lotus).

.0003-mfd. fixed condenser, with series clip (T.C.C., Dubilier).

2-megohm grid leak (Dubilier, Lissen, Graham-Farish).

..ooo1-mfd. fixed condenser (T.C.C., Dubilier, Lissen, Graham-Farish).

.0003-mfd. fixed condenser (T.C.C., Dubilier, Lissen, Graham-Farish).

.25-mfd. fixed condenser (T.C.C., Dubilier, Lissen, Graham-Farish).

30,000-ohm wire-wound resistance, with holder (Ferranti, Dubilier, Varley, Lissen, Ready-Radio).

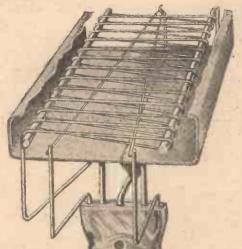
Three single coil holders (Lissen, Lotus, Igranic).

Screen-grid high-frequency choke (Bulgin, Peto-Scott).

Low-frequency transformer (Varley " Nicore" No. 1, Igranic " J," Philips).

Low-frequency transformer (Varley "Heavy-Duty," Ferranti, Igranic, Lissen). Fuse carrier (Bulgin).

Eight terminals, marked:—Aerial, Earth, T.+, L.T.—, H.T.+ H.T.—, L.S.+, S.— (Eelex, Belling-Lee, Igranic).



The internal elements of the new valve

WHEN a valve manufacturer who has had a great amount of success with his valves over a period of years (with both ordinary private users and receiver manufacturers) decides to introduce an entirely new series, we may be certain they really represent an advance over existing types.

Cossor valves, as issued during the past year or two, are much too well known to need description here. Everyone knows of their remarkable characteristics as expressed in terms of electrical efficiency and long life.

But now the Cossor people are issuing even better ones. The valves have been entirely redesigned. They have a new type filament, providing an emission that is even greater than that from the older valves. The construction is new and, in fact, the whole process of manufacture has been revised.

#### **Microphonics**

One of the troubles in the past with all makes of valves has been that high-impedance types, as often used for detection, have tended to be microphonic. It has been difficult sometimes to receive without valve noises being troublesome. The whole subject of valve noises was, therefore, investigated by the research and development sections of the Cossor company, who succeeded not only in discovering the reason for microphonic noises, but, and this is more important, in finding how to manufacture valves that would remain perfectly silent throughout their life, even when used under the most unfavourable conditions.

Microphonic noises are due, to an extent, to the construction of the filament and its supports. Attention to these factors has resulted in the production of a different filament and a new style of mounting it in association with the other electrodes, with the happy result that the new valves are not only silent, but their filaments provide a greater emission and have even longer lives.

#### Seven Types

We have received samples of seven types

## NEW LONG-LIFE

#### A Recent Filament Development

having 2-volt filaments for test. They are rated as follows:

VALVES

A full test report of the new valves will be given in an early issue, when it will be

Type.	Filament Current,	Impedance.	Amplification Factor.	Remarks.	
210 H.F. 210 L.F. 210 R.C. 220 P. 230 X.P. 220 S.G. 230 P.T.	.I ampere .I ,, .I ,, .2 ,, .3 ,, .2 ,, .3 ,,	20,000 ohms 12,000 ,, 50,000 ,, 4,000 ,, 2,000 ,, 200,000 ,,	20 10 36 8 4 200 40	H.F., det., L.F. First L.F. Res. cap. Normal power Extra power Screen-grid Pentode	

These valves have been tried in various receivers in order to obtain an idea of their sensitivity, quietness, and freedom from howling, and their ability to magnify with the minimum of distortion.

They have proved without exception to be excellent. The 210 R.C. makes a splendid detector valve when the coupling is of the resistance type, or a transformer when there is only one L.F. stage; the magnification would be too great were a transformer coupling used with two low-frequency stages.

We were also particularly struck with the 230 X.P., which handles powerful signals without the least trace of valve distortion.

In a receiver having an ordinary high-frequency stage we tried one of the new 210 H.F. type, and here again there was a distinct improvement in the sensitivity and selectivity, whilst the receiver was much more easily stabilised. This may be attributed to the improved characteristics of the valve and to its relatively low electrode capacity. Cossor valves have a skeleton type base which results in the capacity being less than when a solid base is used.

Type 220 S.G., which is a shielded valve having very good characteristics, was tested in a portable receiver, in which it provided greater magnification than other types tried, with freedom from howling and instability. All the electrodes of this type are firmly locked together, a form of construction which ensures that the valve will not suffer should it accidentally be knocked.

#### Small H.T. Consumption

A point of great importance to those who use dry batteries for high tension is the amount of the anode current which passes when the valves have their correct grid bias. Tests of the new valves show a saving in anode current as compared with the old types, which were not extravagant valves by any means.

seen from the actual figures obtained in the laboratory that the manufacturers are working to close limits. They are to be con-



Cossor new process valve note the new label on the bulb

gratulated upon having produced a fine range of new valves. We understand that 4- and 6-volt types are about to be issued in the new improved form.

Meteorological reports and weather fore-casts are broadcast daily from the observatory situated on the summit of the Pic du Midi de Bigorre, in France. A correspondent reports having picked up these transmissions at about 5.15 p.m. B.S.T. on a wavelength of 253 to 258 metres. The power of the transmitter is only 150 watts, but the announcement in French, "Ici Poste de l'Observatoire du Pic du Midi de Bigorre," was clearly heard.



## Extra Quality Without Extra Cost in OSRAM VAIVES

BECAUSE OF TENACIOUS COATING

A GOOD Filament

"TENACIOUS COATING"

Reproduction from an untouched microphotograph showing the coating typical of all OSRAM VALVES. Notice the absolute evenness of the coating. There are no gaps, the coating clings, so that the full benefit of the coating is maintained. The secret is the startling discovery of the scientific process of "TENACIOUS COATING."



MADE IN ENGLAND Sold by with the all Wireless ENACIOUS COATING Dealers

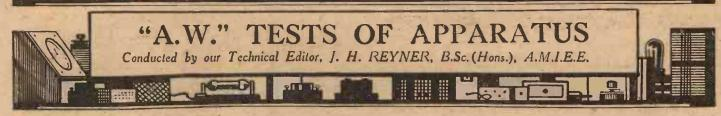
WRITE for "OSRAM WIRELESS GUIDE" (1929 Edition) Sent Post Free

A BAD Filament WITHOUT "TENACIOUS COATING"

This reproduction shows part of the filament of a badly coated valve before use, showing a serious gap in the coating. A gap such as this starts the valve off in its life with a poor performance. The valve then prematurely fails.

Advt. of The General Electric Co., Ltd., Magnet House, Kingsway, London, W.C.2

Mention of "Amateur Wireless" to Advertisers will Ensure Prompt Attention



#### Trix Value Holder

THE new Bob Brown anti-microphonic valve holder marketed by Messrs. E. J. Lever (Trix), Ltd., of 8-9 Clerkenwell Green, E.C., is an interesting example of modern production. Here we have a small and compact valve holder of the vibratory type produced at a price nearly a third of what we used to pay only a year or two ago.

The valve holder is in two portions, a centre moulding holding the valve sockets and an outer shell to which the centre portion is anchored by four springs which serve to make the connections between the valve sockets and the terminals. The centre moulding is provided with a groove so that the valve may be rotated until the pins automatically find their correct slots while the contacts are recessed to a depth of nearly one-eighth of an inch so that accidental contact is practically impossible.

The construction of the springs themselves showed evidence of thought, for there is a great tendency for phosphorbronze springs to break off at the point where the spring turns into the valve socket. To avoid this, the stamping has been specially shaped so that there is no



Trix Valve Holder

sharp bend at this point and we imagine that this should overcome the difficulty to a large extent.

Throughout the job gives evidence of careful thought and it should prove an attractive and satisfactory line in use.

#### New Mazda Valves

A FTER inspecting the characteristics of the new Mazda valves, one cannot help wondering if there is any limit to the efficiency that can be obtained from the modern valve. The super-Mazda 240 power-valve for example, has a mutual conductance approaching a figure of 4, whereas only two years ago a figure of 1 was considered quite satisfactory.

The two-volt valves in the new range include an H210 which has an A.C. resistance, as measured in our laboratory, of

66,500 and an amplification factor of 40. This valve is the latest type of resistance-coupled amplifier, but owing to the much lower value of impedance it can also be utilized in choke-coupled and even transformer-coupled amplifiers.

The next in the series, the H.L.210, is a general-purpose valve with an A.C resistance of 22,000 ohms and an amplification factor of 23. As a high-frequency or detector valve or even a first stage low-frequency valve in portables, it should prove most satisfactory.

Then we come to the L210 with an A.C. resistance of 10,500 ohms and an amplification factor of 16, this being an excellent valve for anode-bend rectification as well as first stage L.F. amplification.

The power-valves have exceptionally fine characteristics: firstly the P220 has an A.C. resistance of 4,500 and an amplification factor of 10.8 and secondly the P.240 has a resistance of 2,000 and the astounding figure of 9 for an amplification factor. There is little need to comment on these figures as they speak for themselves.

A valve of some importance is the new Mazda 2-volt screen-grid. The figures here depend of course on the conditions under which measurements are made. We obtained an A.C. resistance of 134,000 with an amplification factor of 200, giving a mutual conductance of 1.49 which is a good figure. In addition the internal capacity of the valve is extremely low, being .005mmF only. This means that the maximum amplification obtainable before instability occurs is greatly increased.

Finally we have a Mazda Pentode 220. Here the makers have been satisfied with a fairly efficient valve. The resistance is 53,000 and the amplification 54. The makers have attempted to strengthen up the electrodes and design them in such a manner as to overcome to some extent the vulnerable qualities of this particular class of valve.


The agreement between our figures and the rated values is fairly close, while there is no doubt that the efficiency of the new Mazda range is beyond question.

#### Pioneer Switch

THE number of push-pull switches on the market is not by any means small and it would seem as if there could be little new in this direction. Our first impression of the Pioneer battery switch was that it was just "another push-pull switch," but closer inspection revealed that this was not a fair statement, various points being revealed which made the component of undoubted merit.

The springs are of nickel silver and are shaped at the top to conform with the plunger. The other end of the spring is finished off in the form of a soldering tag giving a one-piece contact. At the same time terminals are provided for convenience.

When this switch is in the off position the springs rest in a grooved portion on the plunger, the diameter being less than the diameter of the contact portion. Thus, the springs are not perpetually strained, but are at rest when the switch is not in use and under tension when the switch is making contact. This is a useful property and should do much to avoid the noises



Pioneer Switch

which occur in push-pull battery switches after they have been in use some time.

The action is definite without being harsh and the whole switch is of a workmanlike construction. The particular sample we tested was a three-point switch of the type often used in modern circuits, but a similar battery switch is made having two contacts only.

The prices are very reasonable in view of the quality of the articles. The makers are The Pioneer Manufacturing Co., of Cromwell House, Fulwood Place, W.C.I.

FUSSY LANDLORD: "You say you have no piano, no gramophone, and only a crystal set? You seem to be the quiet tenant I have been looking for."

FLAT-HUNTER (sarcastically): "I think I ought to tell you my catswhisker sometimes squeaks a bit !"

#### NEXT WEEK

## A COMPLETE GUIDE TO THE SHOW

SPECIALLY ENLARGED ISSUE.

### THE High Frequency Choke



FIT your receiver with a Watmel H.F. choke and obtain greater stability, range, selectivity and purity of tone. It makes an allround improvement to the performance of your set, and has been fitted with outstanding success to the Cossor Melody Maker. Of all good Radio Dealers or direct from us in case of difficulty 5/-

Have you had your copy of this blueprint and assembly chart? It tells you both how to build a really modern, inexpensive three-valve receiver (1929 Imperial 3) and also how you can bring many old-fashioned sets up to date by incorporating a few Watmel components.



THE WATMEL WIRELESS Co., Ltd. Imperial Works, High St., Edgware, Middx.







LOKVANE-locked vanes! Sturdy, rigid vanes which always remain accurately spaced and give you constant precision tuning. In addition, double self-aligning bearings which still further eliminate all risk of inaccuracies and give smooth movement with no chance of slip or backlash.

Bring your present set up-to-date and make your new set a credit to you by fitting Igranic Lokvane Condensers.

Prices:-00015 mfd. 8/6; '0003 mfd. 9/6; 0005 mfd. 10/6





EDISWAN GLASS-ENCLOSED

Mention of "Amateur Wireless" to Advertisers will Ensure Prompt Attention

IN the article which appeared the week before last the general principles of the magnetic system used in a moving-coil loud-speaker were discussed, and it was shown that the magnetic circuit was made up of two portions. The first of these was the iron or magnetic material of the magnet

system, while the second was the air gap in which the coil vibrated. The object of the designer is to obtain the greatest possible field in the air gap as the sensitivity of the loud-speaker depends essentially upon the strength of the field, other things being equal.

It was shown that one of the methods of improving the sensitivity is to reduce the gap, since the reluctance or magnetic resistance of air is much greater than that of iron, but that we are limited by practical considerations, and a gap of about in. is the smallest permissible. In order to improve the sensitivity still more it is necessary, therefore, to investigate the iron circuit to see if any increase in the field strength can be obtained from this direction.

#### Increasing Field Strength

At first sight it would appear as if this would not be possible, for even under the best conditions the reluctance of the air gap is between two and three times that of the iron, and the only method of obtaining increased field strength seems to be to increase the number of turns or the current flowing round the magnetising winding, or both. There are, unfortunately, two factors which come into operation as soon as this simple solution is applied to the problem. It is the appreciation and satisfactory disposal of these problems which results in a

The first factor is that iron does not behave in a uniform manner and its magnetic reluctance increases rapidly after a certain point is reached. This effect is known as saturation" and has a certain physical meaning. The atoms of the iron are made up of tiny belts of electrons rotating in orbits of their own, and the application of an external magnetising force tends to turn all the atoms in one particular direction, so that the tiny magnetic fields produced by the electrons all add up together and produce a resultant appreciable magnetic effect. As we increase the magnetising force the magnetic effect increases until we reach a point where the majority of the atoms have already taken up their appropriate positions. Beyond this point it is clear that the increase in the magnetic field with increased magnetising force will

Saturation in Moving-Coil Pots By J. H. REYNER, B.Sc., A.M.I.E.E.

> not be anything like as rapid because the some current which the loud-speaker shall iron is becoming saturated.

It is this effect which gives rise to the well-known magnetisation curves such as are shown in Fig. 1. Here the saturation effect is quite marked, there being a distinct bend over in the curve. The point

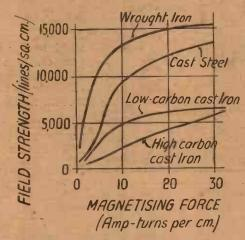


Fig. 1: Typical magnetisation curves

which is of interest, however, is the difference between the various forms of magnetic material. Cast iron, for example, is poor, whereas cast steel is distinctly better, and wrought iron is even better still. Thus, with the materials shown, a given magnetising force applied to the iron circuit produces the greatest magnetising effect with wrought iron.

The first essential in a good design, therefore, is to use good quality iron or steel, so that for a given magnetising force



Fig. 2. Leakage Paths of moving-coil speakers

we get the greatest possible magnetic effect. The design then simplifies itself into one of mechanical considerations. We are able to apply a certain voltage across the speaker winding. This may be 6 volts, 100 volts, or 200 volts, according to the circumstances, and we have in our minds

take. This determines the resistance of the winding, and consequently the size of wire which can be used.

#### Limitation of Turns

Consequently, with a given size of pot, the number of turns which can be put on is determined at the outset, and the best design is the one in which the greatest possible use is made of the iron circuit. Increasing the size of the pot enables more turns to be put on, but it also increases the total length of the iron circuit which counteracts to some extent the effect of the increased current. A further important point is that of the leakage, for a great percentage of the magnetic field does not flow across the gap at all, but leaks across from the sides of the pot to the centre, as indicated in Fig. 2.

Because of this the design is largely empirical. It depends upon practical experience to a great extent, theory being used to assist the design, and data collected from experience to determine the percentage of leakage and such like. It is no uncommon thing for half the original field strength to be lost in leakage in this manner.

#### Measuring Field Strength

The measurement of the field strength obtained with the various experimental models is, of course, a matter of distinct interest, as it is necessary to see how far the actual results tally with the theoretical. There are various ways in which this may be done, one of the simplest being known as the "search coil" method. For this purpose a small coil having a suitable number of turns is made up on a former which just fits inside the gap, and leads are taken from this coil to an instrument known as a "ballistic galvanometer." This is an instrument which has what may be termed a sluggish movement. If it is set swinging it will take a long time over each swing. It is, as it were, slow off the mark, and that is the feature which is utilised.

If the search coil is suddenly withdrawn from the gap a voltage is induced in the coil, depending upon the number of turns and the field strength in the gap, and this sends a sudden pulse of current through

(Continued on page 308)



All the latest

RAPIO LAVEATIONS

AND DEVELOPMENTS

in the AEX

RAM MUSIC MAGNET



MADE IN

ENGLAND

Last Autumn the "OSRAM MUSIC MAGNET" was placed on the market to fill the demand for a really reliable constructor's 3-valve receiver at the lowest price, and proved the best set of the year. The success was amazing.

This year the NEW "OSRAM MUSIC MAGNET" possesses a number of noteworthy improvements, including a handsome polished heavy oak home constructor's cabinet, which makes it even better value than ever.

It is a product of The General Electric Co., Ltd., evolved and manufactured in the one organization. The reputation of the G.E.C. is behind it. THIS IS YOUR GUARANTEE.

## OSPAIN MUSIC MAGNET

Evolved in the G.E.C. Research Laboratories. Approved by leading experts.

Bought by thousands of Constructors—now improved and made the easiest set to assemble,

Sold by all Wireless Dealers components, polished heavy-oak home constructor's Cabinet and full-size Instruction Chart.

## MAGNETS

- 1. Single Tuning Control
- 2. No changing of coils
- 3. No soldering
- 4. The simplest to assemble
- 5. Widest possible choice of stations
- 6. No aerial oscillation

## Write for Instruction Chart SENT POST FREE

This will tell you how to assemble the "OSRAM MUSIC MAGNET." Gives details of stations received in areas up and down the country where stations have hitherto been difficult or impossible to tune in. Send a POST CARD TO-DAY.

### "IMPROVING MOVING-COIL SENSITIVITY"

(Continued from page 306)

the galvanometer. If the galvanometer is ballistic this current will have come and gone before the galvanometer has had time to move. The moving system, therefore, has received a sudden shock which will cause it to give a certain deflection, and it is possible, by noting this deflection, to work out the actual quantity currents which passed in the sudden pulse. Since this current was produced as a direct result of the magnetic field in the gap, we can work backwards and find what that field is.

In practice, therefore, the method is very simple. The search coil is inserted in position and connected to the galvanometer. It is suddenly removed, and the pointer on the galvanometer swings over to a certain figure and then slowly comes back to rest. From the calibration of the galvanometer and the indication obtained it is possible to determine exactly the field strength of the gap, and by this means a very quick and easy method of comparison is obtained for various forms of magnetic system.

The order of magnetic field obtained in the air gap of a moving-coil speaker is between 5,000 and 10,000 lines of force per square centimetre. To reach the latter figure necessitates a very good design and a very small air gap, but if this strength of field can be attained, then the sensitivity of the speaker is comparable with a good cone speaker. If, on the other hand, the gap is made larger and, as is very often the case, the iron circuit is not too well designed, the field strength is more likely to be of the order of 5,000 lines per square centimetre, or even less, and in such cases the sensitivity is poor.

Obviously, although one may be prepared to sacrifice a certain sensitivity for quality, there is a limit to this when the power output necessary from the amplifier to obtain satisfactory volume begins to exceed the safe distortionless output, and for this reason it is best to give due attention to the sensitivity question.

A Complete
Guide to the
Show
and Two Fine
Receivers

#### SECRET WIRELESS

ONE system for rendering wireless telephone messages unintelligible to an unauthorised listener consists in splitting up the applied speech-currents into two separate bands by means of filter circuits inserted in the microphone leads. One band covers frequencies between 500 and 900 cycles, whilst the other extends from 900 to about 1,500. The two speech bands are then applied to separate modulators, and are radiated on carrier-waves at different frequencies.

At the receiving end, before the transmitted speech can be understood, it is necessary to rectify each carrier-wave separately along suitable filter channels, and afterwards to re-combine the speech components in a common receiver. M. A. L.

#### PLATE RESISTANCE

THE term "internal impedance" is very often used loosely when "plate resistance" is meant. The former expression is open to two objections. In the first place every valve has two internal circuits, viz (a) from plate to filament and (b) from grid to filament, and these have very different values. In the second place the nature of the path traversed by the electron stream is a pure resistance, not an impedance, since it has a practically constant value at all frequencies.

B. A. R.



## The Set-

for the home constructor with a true appreciation of quality in radio reproduction.

The full-size free constructional chart makes assembly simple, and satisfaction certain. Ask your dealer, or write direct for a copy.

The Ferranti Screened-Grid 3 possesses inherently good selectivity and besides the local station, 5XX and 5GB, it will give good reception of a number of continental programmes, according to the situation of the listener.

Easy construction, easy control. No soldering.

NO COIL CHANGING


FERRANTI LTD. HOLLINWOOD LANCASHIRE

FERRANTI SCREENED GRID THREE:

## BUILD YOUR OWN SUPER LOUD SPEAKER.

FOR 27/6

AIE UNIT THIS wonderful unit gives excellent reproduction over the whole range of musical frequencies. It is constructed on the balanced armature principle and has a powerful permanent magnet system with a step-up mechanism for driving the cone.



PRICE 15/-



SSEAMON THIS chassis has been produced for use in conjunction with the B.T.H. cone unit. A corrugated cone is used and not only does it vastly improve the response, but aiso prevents unpleasant paper rattle. It is supplied finished in our standard radio brown; ready drilled for baffle board mounting.

PRICE 12/6

The EDISON SWAN ELECTRIC CO., LTD., Incorporating the Wiving Supplies, Lighting Engineering, Repriseration and Radio Business of the British Thomson Houston Co., Ltd.

Head Office and Showrooms Ediswan Radio Division: la, NEWMAN STREET, OXFORD STREET, W.1. SHOWROOMS IN ALL THE PRINCIPAL TOWNS.

EDISWAN RADIO PRODUCTS



RULES.—Please write distinctly and keep to the point. We reply promptly by post. Please give all necessary details. Ask one question at a time to ensure a prompt reply, and please put sketches, layouts, diagrams, etc., on separate sheets containing your name and address. See announcement below. Address Queries—Amateur Wireless Information Bureau, 58/61 Fetter Lane, London, E.C.4

#### What Value Grid-leak?

Q .- I have been informed that I shall get greater sensitivity from my receiver by replacing the present 2-megohm grid-leak with one having a value of, say, 3 megohms or even 5 megohms. Can you advise me in this respect?—F. S.

A.—The value of the grid leak is governed by the type of valve used and the value of the grid condenser. A value of 2 megohms, for the grid leak, is usually employed with a grid condenser having a capacity of .0003-micro-farads. These values have been found to be farads. These values have been found to be satisfactory for most present-day valves used as cumulative grid rectifiers. Increasing the resistance of the grid leak does not, as is popularly supposed, increase the sensitivity of the detector valve, but, in most cases, such an increase in grid leak resistance will improve the stability of reception. The best method of improving the sensitivity of a grid-leak detector valve is to introduce a potentiometer across the filament terminals of the valve and to take the end of the leak which normally connects to end of the leak, which normally connects to positive L.T. to the sliding contact of the potentiometer. Where the introduction of a potentiometer on the panel would upset the balance of the panel layout, a fixed-tapped potentiometer such as the Lewcos or Polar

could be used. These can be screwed to the baseboard inside the receiver and perform similar duties to the usual variable type potentiometers.—C. A.

#### When Asking Technical Queries PLEASE write briefly and to the point

A Fee of One Shilling (postal order or postage stamps) must accompany each question and also a stamped addressed envelope and the coupon which will be found on the last page.
Rough sketches and circuit diagrams can be provided for the usual query fcc.
Any drawings submitted should be sent on a separate sheet of paper. Wiring eplans and layouts cannot be supplied. 

#### Testing Battery-eliminator Voltages

Q.—I have recently installed a battery eliminator for H.T. only and although this works

extremely well I thought I would make sure of things by testing across the different points with a voltmeter. You may imagine my surprise when I found that the maximum voltage being delivered to my set at the power terminals was only 50 volts and that to the detector valve was only 25 volts! In view of this and the fact that my set works quite well I should think that if the worns quite weil I should think that if the eliminator were giving the proper voltages I should get even better results. Can you assist me to trace the lost volts, so to speak, so that I can still further improve my reception.—D. A. (London).

A .- Your "lost volts" are only mythical. Actually you are getting the necessary voltages applied to your receiver but it appears that applied to your receiver but it appears that you are testing your eliminator voltages with a low-resistance voltmeter which gives a totally inaccurate reading. To be sure of reasonable accuracy in your voltage tests you should use a high-resistance voltmeter. One having a resistance of 1,000 ohms per volt is suggested. Such an instrument, although practically a laboratory instrument can now be obtained for a very reasonable figure from Messis. Ferranti. a very reasonable figure from Messrs. Ferranti, Ltd., and you are advised to use one of these voltmeters for any further tests you may conduct. Your present instrument may consume quite a large amount of current.—L. C.

## The type H.T.3

#### WESTINGHOUSE (#)

#### METAL RECTIFIER

specified for "Amateur Wireless"
"SIMPLEST H.T. ELIMINATOR YET"

### COSTS ONLY

Obtainable from the makers, or through any dealer.

The Westinghouse Brake & Saxby Signal Co., 87, York Road - King's Cross London, N.1



"The All-Metal Way-1930" will be out in a da or t 10. 32 pages of valuable eliminator information and circuits. from our Stand 13/14 at the Radio Show ne..t week, or send 2d. stamp with your name and address.



### three-halfpenny Stamps

will bring you full instructions for Making your own Loud Speaker!
You can yourself build up the hest and latest type of Balanced-Armature speaker, fit it into a handsome cabinet, and achieve results which you might not obtain otherwise by spending even three times the amount on a factory article.
Full details of the parts required, how to assemble them (a very easy, yet interesting job) and complete illustrations are included in the Broadsheet which we will send you on request.
Simply give us your name and address and include two 1½ d. stamps to cover postage, etc.



Watmel Wireless Co. Ltd., Imperial Works, High Street, Edgware, Mddlx., Telephone: Edgware 0323.

"The Shielded Four-Electrode Valve"


••••••••••

Theory and Practice. With Numerous Circuits.

By CAPT. H. J. ROUND, M.I.E.E.

Get a copy from any Bookseller or Bookstall, 2/6

••••<del>•</del>••••••••••••••••



VISIT OUR STANDS Nos. 181 & 182 AT THE NATIONAL RADIO EXHIBITION, NEW HALL, OLYMPIA, SEPT. 23 to OCT. 3

## RESISTANCES



If unobtainable from your dealer, write direct to us giving his name and address.

Dubilier Condenser Co. (1925)
Ltd.; Ducon Works, Victoria Road, N. Acton, London, W.3.

10 250, R

STANDS NO

(NEW HALL)

EXHIBITING the latest productions of Graham Farish Ltd., specialists in accessories and manufacturers of the wellknown range of components bearing their name. Several new Graham Farish lines will be on view and it will be well worth your while to pay this Stand a visit—whatever else you miss.



Advt. of Graham Farish, Ltd., Masons Hill, Bromley, Kent.

Mention of "Amateur Wireless" to Advertisers will Ensure Prompt Attention

#### "The SHOW SECRETS REVEALED"

(Continued from page 284)

So far as portables are concerned, two former snags, namely excessive weight, and lack of economy, are being rapidly killed and you will find important steps in this direction from a brief tour of the Exhibition.

It is being realised that home constructors want to make their own H.T. and L.T. eliminators and many prominent manufacturers are marketing power resistances, chokes, transformers, and so on, which are just what is wanted for the home construction of mains units.

#### Wide Range of Components

Generally the whole range of component parts available to the amateur is being rapidly increased and it is a safe prediction that the lot of the home constructor will be a very happy one in the coming season.

For those, too, who wish to purchase ready-made receivers, everything has been done to make operation and maintenance as simple as possible. It is an open secret that in many cases "one-control" is rendered possible by the use of a number of aperiodic H.F. stages (a scheme which can be very efficient if properly designed), and with most radio gramophones mains operation is a sine qua non. Even with ordinary sets, provision is made in ninetynine cases out of a hundred for the use of an electric pick-up. Gramo-radio has certainly come to stay.

Short-wave gadgets are not so much in evidence, perhaps as in former years and probably at the Show, they will be swamped out by the increased number of clever devices for ordinary broadcast reception.

#### MORE RADIOGRAMS

Half the cost of operating station WAPI (Birmingham, U.S.A.) is shared by the city each month.

The police department of San Francisco has issued special police badges to five local broadcasting stations to be divided among their staff members. The passes will be used to admit them beyond police lines at fires, wrecks, road accidents, etc., to obtain information for broadcasting.

The most beautiful feminine radio staff artiste in the United States will be picked when the sixth annual Radio World's Fair takes place in New York, September 23 to 28.

#### NEXT WEEK

A GREATLY ENLARGED
IŞSUE

COMPLETE GUIDE TO THE SHOW

USUAL PRICE, 3d.

#### RADIO IN FRANCE

In his annual report to the Department of Overseas Trade, Mr. J. R. Cahill, our Commercial Councillor in Paris, gives an interesting account of the progress of the radio industry in France. Upwards of 30,000 people are now constantly engaged in the manufacture of wireless sets and components. Although French exports of radio appliances exceed their net imports, it is satisfactory to note that a great number of British products are sold over there, among which loud-speakers are especially in evidence.

M. B.


### STARCHED LINEN FOR CONES

A FIELD of useful experiment is provided in employing starched linen for the cone material. The ideal cone material would have practically no weight, no resonance, and yet be capable of moving a good deal of air almost instantaneously.

Paper of any kind has its advantages and disadvantages, as also have the special fabric cones now obtainable. Starched linen offers itself as a possible substitute; various grades of cloth down to thin silk may be tried either thinly or thickly starched, and an inch or two of the material, left unstiffened round the circumference of the cone, may be employed as a very efficient and supple suspension for the actual cone from the baffle board.

# BEAUTY · TONE AND HARMONY · · · · · THATS





The most critical listener with the most sensitive ear—this speaker was designed to please him.

Nor was appearance an afterthought. This speaker is finished in a rich brown colour and has a decorative grille backed with gold gauze.

This is the speaker to suit your pocket—you will know that you have an instrument which will satisfy you.

## B.T.H. CONE SPEAKERS

EDISWAN RADIO PRODUCTS

THE EDISON SWAN ELECTRIC CO., LTD.,

Incorporating the Wiring Supplies, Lighting Engineering, Refrigeration and Radio
Business of the British Thomson-Houston Co., Ltd.,

HEAD OFFICE & WEST END SHOWROOMS. EDISWAN RADIO DIVISION:

1a, NEWMAN STREET, OXFORD STREET, W.1.

SHOWROOMS & TRADE COUNTERS IN ALL THE PRINCIPAL TOWNS.

W.18a Price £3.0.0



# Everything depends on the speaker!

Why should the performance of a set be held in the balance by a "built - down - to - a price" Loud Speaker.

The Wates Star Unit has been deliberately built to provide a unit superior to the glut of "Built-down-toa-price" speakers, to which the majority of modern sets has been entrusted.

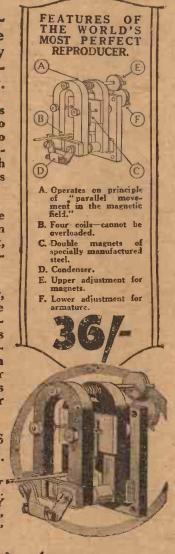
This unit is such an advance in fine quality reproduction that no one, on hearing it, would for one moment consider any other speaker.

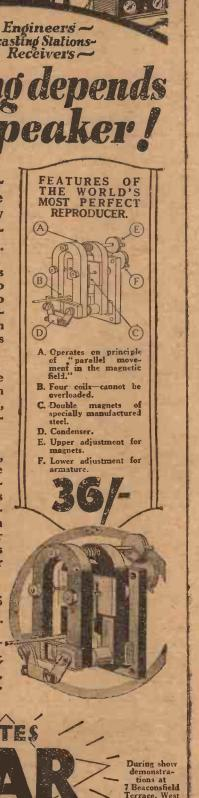
Its cost is a little higher, because it is built from the finest quality materials, incorporates many innovations and has real precision con-struction, which linked with its amazing superior performance, justifies this increased cost over and over again.

YOUR SET IS ONLY AS GOOD AS ITS SPEAKER.

Before purchasing any speaker unit hear the Wates Star first. Or write to SHAFTESBURY RADIO CO. (DEPT. A.W.), 184-188, Shaftesbury Avenue, London, W.C.2.

STAND 57 Radio Exhibition,









The beginning and the end in

POWER

This announcement is issued by

THE NATIONAL ACCUMULATOR CO., LTD.

M.S.

W.T.5

## TERS TO THE EDITO



The Capehart Automatic Gramophone

SIR,—In a recent issue of your journal you described the Capehart automatic gramophone, which in America is sold under the trade name Orchestrope.

We regret to say that we have been

H. & B.

The Name that implies HONEST and BETTER

All-Wave High-mag. 3

("A.W.," Sept. 7).

Complete Kif, ready for assembling, exactly as used by "A.W." Panel drilled. Complete with three Lewcos Coils, Wire, Baseboard, and Screws.

Any part sold separately. Cash price, 25 3s. Three Mullard, Cossor, or Marconi Valves, 33/6 extra. Cabinet in Oak, 17/- extra.

This kit can be obtained on our gradual payment system, 18/6 down and 10 monthly payments of 9/6.

NO REFERENCES REQUIRED Wearite Dual Range Binowave Coils in stock, 25/pair, post free.
Wearite Talisman Coils, 7/6, post free.

#### **Buy Your Radio Goods** the H. & B. way

B.T.H. Super Cone Unit and Chassis. Cash price 27/6, or 5/- down and 4 monthly payments of 6/3. Ultra Air Chrome Speaker, size 14 in. by 14 in. Cash price, 52/-, or 11/- down and 4 monthly pay-

Ultra Air Chrome Speaker, size 14 in. by 14 in. Cash price, 52/-, or 11/- down and 4 monthly payments of 11/-.

B.T.H. Electric Pick-up and Tone Arm. 6/- down and 7 monthly payments of 6/-.

EKCO D.C. Model IV20 S.G., 0-120, 120/150, 20 m/a. 5/- down and 5 monthly payments of 10/-.

EKCO A.C. Model 3720, S.G. 60, 120/150, 20 m/a. 10/- down and 8 monthly payments of 9/8.

Regentone Eliminator A.C. Model WIB. S.G., 0-120, 0-120, fixed 130/150. 10/- down and 11 monthly payments of 9/-.

Brown's "Vee" Unit and Chassis. 8/7 down and 4 monthly payments of 8/7.

Blue Spot Power Chassis and 66K Unit. 5/- down and 5 monthly payments of 8/-.

All Radio Goods supplied on our Gradual Payment.

All Radio Goods supplied on our Gradual Payment System. No references required. Carriage Paid on all orders. Satisfaction Guaranteed.

#### H. & B. RADIO CO. 34, 36, 38 Beak Street, Regent Street London, W.1

Gerrard 2834.

advised that the trade name Orchestrope has been registered by M. P. A. Wireless, Ltd., 62 Conduit Street, London, W.I, who called our attention to the fact that they are the proprietors of this registered trade name and have asked us to see that equal prominence is given to a notice to the effect that they are the registered proprietors of the name and that the name was used by us in ignorance of their rights in the matter.

In future the machine will be described as the Capehart automatic gramophone.

THE ROTHERMEL CORPORATION, LTD. (London, W.).

#### Coil Comparison

IR,—I have seen it stated recently I that, under the regional scheme interchangeable plug-in coils might come into favour again. It would be interesting to learn the opinion of those who are able to speak of the merits of the two types of coil mostly used to-day, i.e., the ordinary plug-in kind and the solenoid or singlelayer wound. I have tried both, and must confess that, in spite of being dubbed "old-fashioned," I have a decided preference for the interchangeable plug-in variety. There is a certain flexibility in the use of these for meeting wavelength requirements that seems to be lacking in the solenoid. For example, a single-layer wound coil may be rated to cover, say, 250 to 550 metres with a certain condenser. The probability is that, when you come to try it out, your minimum is higher and your maximum lower than you anticipated, owing perhaps to the idiosyncrasies of your aerial-earth system, or other factors, so that certain stations are out of

On the other hand, if ordinary plug-in

coils are used it is a very simple matter to change your inductance if a station is backward at coming forward, or not quite good enough with the coil in circuit. This is what I mean by the greater flexibility of the latter type. In other words, with a solenoid coil you are tied to a definite range of wavelengths which may or may not include the broadcast band, whilst with the plug-in type your range is limited only by the number of coils in your possession.

I have made up two sets with solenoid coils (six-pin type), one employing a screen-grid valve, but with neither was I able to tune in 5GB (which is a rather difficult station to get up here) and comparatively few stations on the lower range of wavelengths compared with what I could get with the plug-in coils. I have now reverted to the latter, and can not only receive 5GB on the loud-speaker, but more than twice the number of foreign stations I used to get with the solenoids. I may have been unfortunate in my experience with them, but I am certainly not surprised that so many old-stagers still prefer to remain "old-fashioned" by using the good old plug-ins.

A. W. (Manchester).

#### A Curious Trouble

SIR,—I wonder if any of your readers have ever had a similar experience to one I had recently? I have just finished building a three-valver utilising swingingcoil reaction and using an old ebonite panel, all the components being mounted on this (underneath), except the coils, which are mounted on the top of the cabinet on the outside.

I was desirous, when finished, of covering the holes left in the panel; so I cut a piece of three-ply to size and left holes for the terminals, tuning dial, and switch.

I stained and polished it and fixed it to my ebonite panel. A test when my set was first assembled revealed excellent results, but with the three-ply panel covering was decidedly a failure, there being what I should describe as a low-frequency howl. and although there was no mechanical contact with the wooden panel, when

#### DOUBLE THE VOLUME of your LOUD-SPEAKER

Fit a P.R. Moulded Paper Cone to your speaker and you will be positively amazed at the difference, Double the volume and much greater purity in tone. All the notes come out in their correct value, No resonance—no "drumming"—just pure and real music.

GUARANTEE

aming"—just pure and real music.
The P.R. Cone is the only one which correctly reproduces the human voice as well as instrumental music. That is why it will improve any cone speaker, no matter the make or price. It in, diameter, correctly proportioned, ready to fit, complete with washers and screws. Can be adjusted instantly. No cutting, sticking or wash leather required.

Send C.O.D. if desired.

Telephone City 3788. P.R. PRODUCTS, Dept. H, P.R. House, 14, Newgate Street, London, E.C.4. Opposite Post Office Tube.



## NEW LIST OF

for all purposes

Fill in and post the coupon to-day.

**OLYMPIA** STAND 270-271 (GALLERY)

To CARRINGTON MFG. CO., LTD., Camco Works Sanderstead Road, South Croydon

Telephone: Croydon 0623 (2 lines) NAME..... ADDRESS.....



BROWNIE are now producing 2,000 Dominion Vernier Dials a day. That is why it is possible to offer this high-grade dial at the wonderful price of 3/6.

The mechanism is a special non-backlash design with a reduction ratio which makes fine tuning easy without becoming tedious.

Obtainable from all wireless dealers in beautifully finished plain black or lovely grained mahogany bakelite.

## NELSON SE. WORKS





ANY RADIO MATERIALS specified or advertised in this or other publication supplied at the prices quoted therein. SPECIAL CASH PRICES will be given whenever possible, whatever the value of the order

Antiphonic Baseboard Valve RECOMMENDED NEW LINES
Antiphonic Baseboard Valve Ferranti AF5 Transformer 25/Holder, 9d. All Brass, 0001 Reaction Condenser, 3/6. Doubleaction. Slow-motion Diall 3/0005 Ball-bearing Lox, Variable
Condenser, 3/-. Double-scale
Condenser, 3/-. Double-scale
Formo New Vernier Dial' 3/Voltmeter, 0 to 6 and to 120 Bulis Short-wave Choke 3/volts, 6/-. 18 ft. Lond-speaker Unit, Brownie Dominion Dials 3/unequalled value; 5/6.
We pay all postage op orders over See Competition in 4 Wilderse

unequalled value; 5/8.

We pay all postage on orders over
5/6-in value, so you purchase at
most layourable prices from anotensite stock atough our premises
able terms, as though our premises
were in your neighbourhood.

WIRELESS
GUIDE

New Exhibition
Edition shortly to be distributed send your name and address for registration to entire your setting FREE
SHEED. Shop hours as requested.

NEW, WHOLE-SHEED. Shop hours as requested.

SALE DEPT.

OPERED. Shop hours as requested and setting with the first ID.

SHEED Shop hours as requested on the short setting free son Bell, Ever Ready, Ferranti, Geophone, Hellesen, Isranic, Geophone, Helle



Always the Centre of Radio Activities

#### "LETTERS TO THE EDITOR"

(Continued from preceding page)

touched it seemed to be alive and increased considerably the howl.

However, on removing it results were normal, and to ascertain whether or not it was the wooden cover I again affixed it, with the same mystifying results, and, of course, had to remove it.

M. (Warrington).

Manchester listeners on September 20 will hear a one-act comedy, The Rest Cure, by Gertrude Jennings, produced by D. E. Ormerod.

The North Regional programme on September 15, which will also be broadcast by 2LO and 5XX, comprises a concert by the Eccles Borough Band, conducted by James Dow, and the Tudor Singers, under the direction of Dr. J. E. Wallace.

On September 22 Aberdeen and all Scottish stations will broadcast a Roman Catholic service. The address will be given by the Rev. Bernard Grimley, D.D., and the choral part of the service will be rendered by the Boys' Choir of Nazareth House, Aberdeen.

The Hawk's Feather, a new Scots play by Neil M. Gunn, is to be presented by the Aberdeen Radio Players and broadcast by that station on September 24.

Listeners to Glasgow on September 24 will hear a community drama entitled The Kirn, by Gilbert Pitt. This play has been produced in Scotland and met with great success. It is the first radio presentation, and will be produced by the author, with the original cast—The Garrick Players.

The Instalment Age
TEACHER: "Tommy, if your father could save a pound a week for four weeks, what would he have then?"

TOMMY: "Please, miss, a radio set, a gramophone, and a Rolls-Royce."

Leyton Batteries. The address of the Leyton Battery Co., which was omitted from a test report in a recent issue, is 305, Church Road, Leyton, E.10.

"Amateur Wireless and Radiovision." Price "Amateur Wireless and Radiovision." Price Threepence. Published on Thursdays and bearing the date of Saturday immediately following. Post free to any part of the world: 3 months, 4s. 6d.; 6 months, 8s. 9d.; 12 months, 17s. 6d. Postal Orders, Post Office Orders, or Cheques should be made payable to "Bernard Jones Publications, Ltd:"

General Correspondence is to be brief and written on one side of the paper only.

written on one side of the paper only. All sketches and drawings to be on separate sheets. Contributions are always welcome, will be promptly considered, and if used will be paid for. Queries should be addressed to the Editor, and the conditions printed at the head of "Our Information Bureau" should be closely observed. Communications should be addressed, according to their nature; to The Editor, The Advertisement Manager, or The Publisher, "Amateur Wireless," 58-61 Fetter Lane, London, E.C.4!



#### At Home! At Once!

MEN! Here is the chance of a lifetime! MEN! Here is the chance of a lifetime! A GOLDEN opportunity in every sense of the word. It is an opportunity for you to participate in the BIG PROFITS now being made in the Electrical and Wireless Industry—a business which has enlarged enormously of late years but which has not yet reached a tenth of the size to which it will eventually attain. My new and improved patents are in increasing demand everywhere because they are such a vast improvement upon all others; this Lean prove to you by Certified Tests.

### A Genuine Spare-Time Business!

With my improved and Patented Process the work is so easy that the whole of the family—including the children—can help. Even though you have no knowledge of Wireless or Electricity you can commence at once to turn your spare time into CASH and earn anything up to

## 300 a Year!

No expensive "plant" or machinery and no special skill is required! I will supply you with all details entirely free of charge. Your kitchen or any small outbuilding can be your workroom. Nobody can eneroach upon your business, because it is protected under Royal Letters Patent.

### WE GUARANTEE

your profits—only a limited number are allowed to manufacture, so your market can never be overcrowded. It necessary, we arrange to purchase all your stocks. Thus you are positively certain of profit? This is not a "dying" industry, but a rapidly growing one. It has been established over a decade and is competing suscessfully against big combines. It offers a tremendous opportunity.



Send at once for Phili Free Particulars: Don't hesitate
—this is a Straightforward, Gemine, Honest Proposi-tion. Commence to carn easy, Extra £££'s NOW and become an independent Master Man.

#### SEND THIS FORM NOW!

#### "Amateur Wireless" COUPON

To Mr. V. ENGLAND-RIGHARDS,
The England-Richards Co., Ltd.,
1212, King's Lynn, Norfolk.
Sir.—Please send me at once, and FREB,
full details as to how I can Make Money at
Home in my spare time. L'enclose 2d, stamp

for postage:
Print your name and address boildly in capital letters on a plain sheet of paper and pin this oupon to iti.
Amateur Wireles," 14/9/29.





DEFERRED TERMS. NO DEPOSIT.

No. 3 cell, 7d. No. 4 cell, 9\pm d. Spare Cartridge Spare Cartridge Spare Cartridge 7d. No. 1 and 2 cells are manufactured as previously, complete with all accessories.

**ELECTRADIX** 

ELECTRICAL BARGAINS

Send stamped addressed envelope for August Bargain Sale List.

ELECTRADIX HOUSE 218 Upper Thames Street, E.C.4

#### OUR BLUEPRINT SERVICE

Constructors of receivers described in this Journal should make full use of our Blueprint Service and avoid all risk of failure.



the Amateur Motor Cycle Road Race from the grand stand, Douglas, Isle of Man, on September 16.

2LO will relay a popular concert from the Kingsway Hall on September 22. This will include a performance by the Band of the Welsh Guards, and vocal solos by Harry Brindle (bass) and Thelma Tuson (soprano), also Leonard Henry (enter-

The 5GB vaudeville programme on September 17 includes a short play entitled Dining Out, by Austin Melford, given by Vera Ashe and Partner, Other artistes taking part in the programme are Tommy Handley, James Donovan, and Philip Brown's Dominoes Dance Band.

A concert entirely dedicated to Spain will be given by the London studio on September 18.

Two short plays, entitled The Pot of Broth, by W. B. Yeats, the well-known Irish playwright, and Between the Soup and the Savoury, by Gertrude Jennings, whose comedy, These Pretty Things, is now showing in London, are to be broadcast from 5GB on September 20.

Dorothy Ord-Bell, a native of Newcastle, will give a song recital from that station on September 16. This talented artiste has frequently broadcast from London and provincial stations.

Popular artistes taking part in a programme from Newcastle on September 19 are Constance Astington (soprano), Hughes Macklin (tenor), Herbert Cameron (baritone), and Catcheside Warrington (Tyneside entertainer).

On September 21 a concert by the Eastbourne Municipal Orchestra, conducted by Captain H. G. Amers, will be relayed from the Festival Hall at the North-East Coast Exhibition. The soloist will be Frederick Stevenson (baritone).

Winners at the Royal National Eisteddfod of Wales at Liverpool, 1929, are to give another concert from the Cardiff station on September 22. The Rhondda Ladies' Choir, conducted by Mr. James Davies, will take part in the programme.

Cardiff listeners on September 23 will hear a "Round the World" programme to be given by John Stean's Carlton Celebrity Orchestra. Thirty-eight instruments can be played by the members of this

2LO, .5XX, and other stations will orchestra, which can present, as required, broadcast an eye-witness account of a tango band, a dance band, an entire Hawaiian combination, or a concert

> The National Orchestra of Wales will give its first performance at Swansea in the Patti Pavilion on September 24. This will be relayed by Cardiff and Swansea. Megan Thomas (soprano) and Parry Jones (tenor) are the soloists.

> Cardiff on September 26 relays an All-Welsh Concert from the Pavilion, Carnarvon. The Carnarvon Choral Society will be heard.

> Belfast listeners on September 27 will be given a concert of the works of Brahms, which will include two of this composer's best known choral works, the "Contralto Rhapsody" and "Song of Destiny."



In addition to their own extensive range, PETO SCOTT offer YOU Every Known Radio Receiver or Component—all on

#### EASY TERMS

The following list is merely representative, and we ask you to fill in the coupon below or send us a list of your requirements.

EXIDE 120-volt H.T. ACCUMULATORS, with crates, Send only 6/11, balance in 11 monthly instalments of 6/11. LEADING MAKES OF H.T. ELIMINATORS from 4/7 down. Balance in 11 monthly instalments of 4/7. CELESTION C.12 LOUDSPEAKER.. Send only 10/9 balance in 11 monthly instalments of 10/9.

#### **OLYMPIA EXHIBITION** Stands 42, 43 and 44

On these stands will be gathered together the cream of the exhibition for your in-spection. See all the latest models SIDE BY SIDE.

Our new catalogue contains fully illustrated details of ALL the new season's apparatus. It will be a veritable guide to radio. Available September 21st. Reserve your copy NOW I

Maii Coupon in unsealed envelope under %d. stamp.

DITT	FO	CI	707		CO
PE'		31			I TE
				L A	LID.
-		10	W		

Free Demonstrations and Advice by Qualified Engineers at our Shops:—
77 City Road, London, E.C.1
62, HIGH HOLBORN, LONDON, W.C.1.
4, MANCHESTER STREET, LIVERPOOL.
33, WHITELOW ROAD, CHORLTON-CUM-HARDY MANCHESTER.

# RADIOGRAMS

(Continued)

Radio Belgique may be heard testing on Saturdays and Sundays during the morning and late evening hours on 339 metres, a wavelength which may eventually be adopted by the Brussels high-power transmitter.

A small private transmitter at Antwerphas started to broadcast concerts on Sundays, Wednesdays, and Thursdays on 246 metres. The call is: "Ici Station Belge à Anvers 4ED."

Arlon, capital of the Belgian province of Luxembourg, now possesses a small broadcasting station working three times weekly on 312 metres.

F8BP, the experimental station of the French wireless association Le Journal des Huit, has increased its wavelength from 47 to 55 metres.

Eiffel Tower, Paris, has resumed its experiments in short-wave telephony; the wavelength has been reduced to 31.5 metres.

From September r a radio telephony service was opened between the s.s. Leviathan and Berlin on short waves.

The Bavarian stations have abandoned their old interval signal and between items now broadcast a short carillon of bells G, E, F, A, B, C.

The full plans regarding the new Centenary Algiers: (North Africa) high-power broadcasting transmitter show that the station, which is now nearing completion, at Eucalyptus will have an energy of 12 kilowatts minimum in the aerial. It is of an ultra-modern type and will be brought into operation on October 1 next. Although the wavelength has not yet been definitely fixed, it is expected that tests will shortly be made on 364 metres.

The transatlantic telephone service is now available to and from (1) all places in the Isle of Man, (2) Northern Ireland (Belfast only), and (3) the Irish Free State (Dublin only). Extensions in Northern Ireland beyond Belfast and in the Irish Free State beyond Dublin will be made as soon as circumstances permit.

Plans of the Universal Wireless Communication Co., U.S.A., call for the erection of two new radio stations just outside Memphis, Tenn., one a transmitting station and the other a receiving station. These will give Memphis direct connection with points in Europe and South America.


Eighty per cent. of the radio sets in the Canadian west are in the rural districts.

After fulfilling a Glasgow engagement, Rona Valdez, the popular soprano, left immediately for the Continent, where she is to figure in broadcast concerts in Italy and Germany.

# Next Week

"THE KNIFE-EDGE THREE"

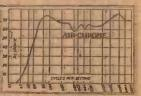
—A Reyner
Set
AND
"THE
CLARION
ALLELECTRIC
THREE"



Outside and inside a prominent German broadcaster—Nurnberg.

The giant aerial probably largely accounts for the good reception
of this station in this country





The Remarkable Performance: Curve of the Ultra. Air Chrome Speaker,

# The Double Diaphragm is a Patented Principle incorporated in the Ultra Air Chrome Speaker

The remarkably faithful musical reproduction given by the Ultra Air Chrome Speaker is the result of extensive scientific research.

The relative sizes and disposition of the two diaphragms are accurately determined to give a uniform frequency response well beyond the limits of audibility. The driving unit is of true balanced-armature type.

# CHASSIS PRICES

Type L 12" × 10" × 34" 42/Type K 14" × 14" × 54" 52/\*Type F 18" × 23" × 54" 84/Type J 24" × 24" × 54" 105/\* Type F 1s that need by Mr. Perry W. Harris in

The Ultra Air Chrome Speaker is also available in attractive cabinet designs

Visit Stand 106 and Demonstration Room F at the Exhibition



Ultra Electric Limited,, 661-663; Harrow Road' N.W.10
Telephone Willesden 1616-71

# **COULD YOU BUT SEE THEM**

Not a day, not a post, without letters of praise from satisfied users of the new

# TUNEWELL DUAL COILS

From Brighton, the following:—
"My Mullard S.G.P.3 circuit will not give complete satisfaction. I think the coils are at fault, would yours effect a cure?"

The coils were sent and acknowledged as

The coils were sent and account follows:

"My set is now very satisfactory, your coils have given me plenty of volume and smooth reaction control on both wave bands.

"I am no longer troubled with uncontrollable oscillation. They are really vonderful and I have informed Messrs. Mullard of the great improvement they have made."

# WHAT THE EXPERTS SAY

WHAT THE EXPERTS SAY

Mr. S. W. Flood, the chief technical adviser to the Scandinavian Broadcast Companies Official Journal, has recently specified our coils and H.F. chokes in his 2.S.G. set and pentode circuit, The "Europa."

He says: "They are without doubt the finest DUAL-RANGE COILS I have ever tested. They are wonder coils, and I am specifying them for my new circuits to be published."

INSIST ON TUNEWELLS

Prices: DUAL COILS, complete with switches, panel mounting or 6-pin base fitting, 10/6 each (Aerial or Anode) for Mullard S.G.P.3, Clarion 3, Dominion 4, Broadcast Picture 4, etc. Special pins for converting panel-mounting type to 6-pin base type 1/- per dozen. Six-pin bases 2/- each. H.P. Chokes, 5/9 each. Dual Range Coils for Bantam 3, Mullard Master 3, Favourite 3, etc., 7/9 each; ditto. panel-mounting type with switches 10/6 each, Six-pin coils for 20/45 m. to 1,000/2,000 m. from 3/11 cach. Two-pin coils all types, from 1/6 each.

each.
Valve holder fitting coils for Cossor, Lissen, etc.: Dual Range 10/6 each; separate types from 3/11 each.

# SEND FOR LISTS

TURNER & CO., 54 Station Rd., New Southgate, N.11 Olympia: STAND No. 95



The Cure for Clicks! Bad contacts account for unwanted noises. Get rid of them by using "Clix."



**CLIX-LOX** WANDER PLUG

Adjustable to fit any socket, A turn of the insulator locks it. Special short insulator. Red, Black and Green.

**CLIX PIN** TERMINAL.

**CLIX RING** 

TERMINALS. An Ideal fitment for permaent contact. Red 2d.

> **CLIX HOOK** TERMINAL.

Ideal for speedy connection and sure contact Land coated for L.T., Nickel plated for 2d. H.T. Red & Rlack 2d.

**CLIX 21 VARIETIES** of perfect aids to contact are illustrated in our New Folder "A.W." Free on Request.



ALLERANDERLAKEN ER ER FEREN BERTANKER DER FORMEN FORKALLDER FORDERE ER FORKER ER FORMER FOR FORMEN FOR FREIDRE LECTRO LINX, Ltd, 254, Vauxhall Bridge, S.W.1

# BROADCAST TELEPHONY

318

. (Broadcasting st	(Broadcasting stations classified by country and in order of wavelengths)							
Kilo- Station and Power   Metres cycles Call Sign (Kw.)	Metres c	Kilo-	Station and I	Power (Kw.)	Metres	Kilo- cycles	Station and Call Sign	Power (Kw.)
GREAT BRITAIN	309	0.70	Radio Vitus	2.1	•332	905	Naples (Napoli)	
Of to an are Chalanteed	*316	950	Marseilles (PTT) Grenoble (PTT)	0.5	*385	779	Genoa (IGE) Rome (Roma)	
(5SW) 15.0	\$26.5	918.9	Grenoble (PTT)	1.5	*441		Rome (Roma)	3.0
•200 z,500 Leeds (2LS) 0.13	₹45		Potit Parisien	0.5	453	662	Bolzano(IBZ)	. 0.3
*242 1,238 Belfast (2BE) 1.0 *261 1,148 Newcastle (5NO) 1.0	846 253	869	Strasbourg	2.0	*501	599	Milan (Milano)	7.0
288.5 1,040 Swansea (5SX) 0.13	868	815	Radio LL	2.0		YUG	DSLAVIA	
288.5 1.040 Stoke-on-1 rent			(Paris)	0.5	*3(8	973	Zagreb (Agram	1.25
681) 013 1	•381	788	Radio Toulouse	9.0	*431.7	694.8	Belgrade	. 2.0
288.5 7,040 Sheffield (6LF) 0.13	411	729	Radio Maroc Rabat)	2.0	566	, 530	Sjubljana	2.5
288.5 1,040 Sheffield (6LF) 0.13 288.5 1,040 Plymouth (5PY) 0.13 288.5 1,040 Liverpool (6LV) 0.13	436	687	Radio Flandre	2.0			ATVIA	1
288.5 1,040 Hull (8KH) 0.2			(Lille)	0.5	*525	572	Riga	. 4.0
288.5 1.040 Edinburga	447	67I	Paris (Ecole	0.01		LIT	HUANIA	
(2EH) 0.35 288.5 1,040 Dundee (2DE) 0.13	400	1.0	Sup. PTT) Lyons (PTT)	0.7	*1,935	255	Kovno	. 7.3
988 5 rose Housenemouth	468 1,350	640	Tunis (Kasbah)	5.0 0.6			ORWAY	
(6BM) 1.0	1,461		Eiffel Tower	8.0	*283	1,058	Notodden	. 0.7
288.5 1,040 Bradford (2LS) 0.13	*1,725	374	Radio Paris	8.0	*365	830	Bergen	1.0
*301 995 Aberdeen (2BD) 1.0 *310 968 Cardiff (5WA) 1.0			ERMANY		447	56F 67F	Frederiksstad Rinkan	1.0
*310 968 Cardiff (5WA) 1.0 *356 842 London (2LO) 2.0	*218 *227	1,373	Flensburg		403	662	Tromsoe	1.0
\$877 gog Manchester		1,319	Cologne	4.0	453	(63	Aalesund	. 1.0
(2ZY) 1.0	*239	1,256	Nurnoerg	4.0	453	662	Rjukan Tromsoe Aalesund Porsgrund	. 1.0
309 753 Glasgow (5SC) 1.0	•246	Z,220	Kiel	0.7	*493	608	USIO	1.3
		1,220	LASSEL	. U.4			OLAND	
*1,554 193 Daventry (5XX) 25.0		I,I84 I,I57	Breslau Leipzig	. 2.0	*313	959	Cracow	1.5
AUSTRIA		I,112	Kaiserslautern	1.5	*335 385	896 779	Posen	1.5
*246 r,220 Linz 0.5	*276	1,085	Koenigsberg	. 4.0	*408	734	Wilno Kattowitz	. 10.0
*283 7.058 Innsbruck 0.5		Z,058	Magdeburg	. 0.7	*1,411	212.5	Warsaw	10.0
*352 85r Graz 5.0 *453 666 Klagenturt 0.5 *517 58r Vienna 15.0 BELGIUM		1,058	Berlin (E.)	. 0.7		RO	UMANIA	
*517 581 Vienna 15.0	*319	1,058 94I	Stettin	0.75	•391	761	Bucharest	2.0
BELGIUM	*325	923	Gleiwitz	6.0			RUSSIÁ	
116 1,391 Charleroy (LL) 0.25	1 *333	887	Bremen	. 0.75	•351	855.	Leningrad	10.0
246 1,219 Antwerp (Anvers) 4ED 0.4	*360 *372	833	Stuttgart	4.0	*427	702.5	Kharkov (NK)	O) 5.0
250 z,202 Schaerbeek-	*390	770	Hamburg Frankfurt	4.0	*483	D21.	Moscow (PTT)	2.0
Brussels 0.5	*418	716	Berlin	. 4.0	1 060	364	Tiflis	11.0
250 7,200 Ghent 0.5	*453	716 662	Danzig Aachen Langenberg	. 0.75	1,000	300	Leningrad	20.0
280 r,o7r Liége 0.5 312 o6r 4 Arlon 0.25	*456	657	Aachen	. 0.75	*1,304	230	Kharkov	5.0
	*473 *533	635 563	Munich	4.0			SPAIN	
CZECHO-SLOVAKIA	•560	536	Augsburg	. 0.5	251	1,193	Almeria (EAJI	8) 1.0
*263 1,139 Morava-Ostrava 10.0	560	536	nanover	. U.	314	950 860	Oviedo (EAJ19 Barcelona	9) 0.5
•279 r,076 Bratislava (Feriby) 12.5	*1,635	527	Freiburg	. 0.7	313	000	(EAJ	1) 8.0
*293 z,022 Kosice 2.0	2,100	142	5 Zeesen		*368	815	Seville (EAJ5)	0.5
*342 878 Brunn (Brno) 2.4	2,290	232		. 10.0	403	743	San Sebastian	
487 617 Prague (Praha) 5.0			ND DUCHY		*424	707	Madrid (EAJ7	3.0
•281 1,067 Copenhagen	1,220	246	Luxembourg .	2	453	662	Salamanca	
(Kjobenhavn) 1.0	31.4		OLLAND		200		(EAJ2	2) 0.55
1,153 260 Kalundborg 7.5	31.9	y,334	Eindhoven (PCI	25.0	-	S	WEDEN	
ESTHONIA	1 293	1,0:4	Huizen via Hi	1-	231	1,30E	Malmo	0.5
*297 1,010 Reval (Tallinn) 2.0 FINLAND			Wersum perio	2	*257	1,160	Hoerby Trollhattan	10.0
*221 1,355 Helsingfors 0.8			(until 5.40 p.n B.S.T.)	5.0	270 *322	1,112	Goeteborg	6.0
*1,796 167 Lahti 40.0	*1,071	280	Huizen via Hi		322	932	Falun	0.5
FRANCE	-,		versum aeri:	al	•436	689	Stockholm	1.5
170 1,750 St. Quentin 0.25			(after 5.40 p.n	n.	*512	554	Sundsvall Ostersund	1.0
211.3 r,420 Béziers 0.1 220 r,364 Fécamp 0.5	*1,070	a 2 a	B.S. I.)	5.0	*770 1,200	389	Ostersund	2.0
220 1,364 Fécamp 0.5 230 1,364 Ste. Etienne 0.3	1,010	280	Scheveningen-	n 5.0	*1,315	250	Boden Motala	
237 1,205 Juan-ies-Pins 0.4	(from 1	0.30 a.	m. to 5.40 p.m. B	.S.T.)			TZERLAND	
238 1,260 Bordeaux (Radio Sud-Ouest) 2.0	*1,875	<b>Z</b> 60	Hilversum vi	a	*403		Berne	1.0
1 940 rara Radio Nimes 10			Huizen acris	al 5.0	*459	743 653	ZUFICE	., 0.0
240 1,250 Radio Nimes 1.0 255 1,175 Toulouse (PTT) 1.0		H	UNGARY	5.0	680	442	Lausanne	0.6
265 1,130 Lille (PTT) 0.8	550	545	Budapast	. 15.0	1,010	395	Geneva Basle	0.5
268 1,121 Casablanca 2,5		1	GELAND		1,010	297		0.23
1 217.5 1,081.4 Rennes (P11) 1.0	*1,200		Reykjavik FREE STATE	. 1.0	*1,200	250	Stamboul	. 50
(PTT) 1.5	*225	1,337	Cork (1FS)	. 1.5	1,200	230	otamoun	0.0
202 1,028 Radio Lyons 1.5	*413	725	Dublin (2RN)	1.5	1	100		
*294 1,020 Limeges (PTT) 0.5 304 986 Bordeaux (PTT) 0.5	248	Z,200	Triesto (testino	1	All	wavelen,	gths marked ween allotted ac	cording
304 946 Agen 0.3		1,094	Trieste (testing	7.0	to the	Plan de	Prague.	Cording
		1-74	(					

# CHIEF EVENTS OF THE WEEK

# LONDON AND DAVENTRY (5XX)

Sept. 16 A Ketelbey programme.

17 Queen's Hall promenade concert-Tchai-

10 A vaudeville programme.

20 Queen's Hall promenade concert-Beethoven

# DAVENTRY EXPERIMENTAL (5GB)

Sept. 16 Cafe au Lait, a condensed musical comedy, by Charles Brewer.

18 Queen's Hall promenade concert.

21 Queen's Hall promenade concert.

# CARDIFF

Sept. 15 A concert by victors at the Royal National Eisteddfod of Wales, Liverpool 1929.

Authority has been granted by the Polish Posts and Telegraphs to the Polskie Raadjo Company to reorganise the broadcasting system in that country. It is proposed to reconstruct the Warsaw transmitter in order to obtain a power of some 70 kilowatts in the aerial and to erect further stations at Thorn, Lemberg, and Lodz.

A broadcast as a "send-off" to the holidays is the somewhat novel policy adopted by the Glasgow station in connection with "the Crawford Chaotics." The latter are a band of merry amateur mirthmakers who go to the little upland holiday resort of Crawford for a September holiday

# BLUEPRINTS Copies of the "Wireless Magazine" and of "Amateut Wireless" containing descriptions of all these sets can be obtained at 1s., 3d. and '3d. respectively, post free. to "Wireless Magazine" sets. All Post Free CRYSTAL SET (6d; each) - AW185 A Daventry-Local Crystal Set ... ONE-VALVE SETS (1s, each). TWO-VALVE SETS (1s; each). TWO-VALVE SETS (18, 18 East th. West Short-wave Two (D, Trans) Beginner's Two (D, Trans) 1920 Favourite Two (D, Trans) 1920 Favourite Two (D, Trans) Loud-speaker America Two Talisman Two (D. Trans) Hyper-selective Two (D, Trans) Meteor Two (D, Trans) Meteor Two (D, Trans) Meteor Two (D, Trans) Twindlex (Reflex) Continental Two (All-AC, D, Trans) Stay-put Two (All-AC, D, Trans) Ether Ranger (D, Trans) - AW159 - AW171 - AW186 - AW199 - AW194 - AW198 - WM107 - WM113 - WM135 - WM135 - WM143 - WM155 - WM155 THREE-VALVE SETS (1s, each) FOUR-VALVE SETS (1s, 6d. each) Overseas Short-waver (HF, D, 2 Trans). Touchstone (HF, D, RC, Trans) Binowave Four (SG, D, RC, Trans) Standard-coil Four (HF, D, 2RC) Dominions Four (2SG, D, Trans) The Drum Major (HF, D, RC, Trans) Music Player (HF, D, RC, Trans) Arrow (SG, HF, D, Trans) . AWi33 . WMi09 . WMi19 . WMi19 . WMi34 . WMi37 . WMi44 . WMi54 FIVE-VALVE SETS (1s, 6d, each) Fidelity Five (HF, D, 2RC) All-wave Lodestone Five (HF, D, RC, Pushpull) WM146 SIX-VALVE SETS (1s, 6d, each) Short-wave Super-6' (Super-het, Trans) ... AW671 Eagle Six (3 HF, D, RC, Trans) ... WM106 AMPLIFIERS (1s, each) "A.W." Gramophone Amplifier (3RC) Searcher Unit (HF) Gramophone Amplifier (3 v.) Signal Booster (HF Unit) Auditrol Amplifier MISCELLANEOUS: (1s, each) H.T. Eliminator for A.C. (200 v. output) . AW102 L.T. and H.T. Mains Unit (D.C.) . AW123 Listener's Speaker, price 4d. free with copy of "A.W." Arcadian Linen-diaphragm Loud-speaker (Full-size) Arcadian Linen-diaphragm Loud-speaker (Füll-size) AW 177A D.C. Unit (HT) Short-wave Adaptor (t v.) AW 178 Short-wave Adaptor (t v.) Mains-Unit for S 8 Valves Scratch filter (6d.) Simplest.H.T. Unit (1/-) Universal Short-wave Adaptor WM 125 Liodestone Loud-speaker Liodestone Loud-speaker Short-wave Adaptor for Dominions Five WM 126 Two Amper Low-tension Unit A.C. Mains Amplifier A.C. Mains Amplifier A.C. Mains Amplifier WM 149 A.C. Mains Amplifier WM 151

PORTABLE SETS.

Arcadian Portable (SG, D, 2 Trans) with linen-diaphragm loud-speaker (half scale) AW1771 1/6 (5.5.0-Portable (D. Trans) AW181 1/6 AW184 1/6 AW184

When ordering Blueprints please send Postel Order NOT STAMPS

AMATEUR WIRELESS 58-61 FETTER LANE

# REALISM FROM RECORDS

T the invitation of Gambrell Radio. Ltd., of Buckingham House, Buckingham Street, W.C.2, members of the staff of AMATEUR WIRELESS were able to attend an interesting Press demonstration of the McLachlan tone compensator, to be marketed by this firm under the name Novotone. This instrument, it is claimed, imparts to the electrical reproduction of gramophone records a realism making it comparable to the original music.

It was to substantiate these claims, explained Dr. McLachlan himself, that the Press had been invited to the demonstration. He explained that notes under a frequency of 250 cycles are not recorded on the gramophone record at anything like their true proportion as originally played. Apart from this root cause of unrealistic reproduction, caused by lack of bass notes, the average electrical pick-up is more efficient, it was stated, on the middle register, with a falling off in efficiency at the top and bottom registers.

Added to this was the imperfection of the amplifier; the cumulative effect of these faults was to be heard in the vast difference in the original music and that reproduced on the record. All these faults, it was claimed, could be compensated by the use of the Novotone, designed to supply the electrical equivalent of the deficiencies:

In making up for the loss of high and low notes, Dr. McLachlan explained, the Novotone raised the whole sound output to a much higher level, making the general volume of sound some four times greater than that obtained without the Novotone.

# Volume and Quality

Nine different gramophone records were then played through a high-quality amplifier and moving-coil loud-speaker, the Novotone being switched in and out of circuit during the playing of each record. The increase in volume was very appreciable when the Novotone was switched in, so much so that the difference in actual quality was not an easy matter to determine. Bass notes came up considerably when the overall volume was increased by the insertion of the Novotone; top notes were appreciably enriched.

Without question the overall volume and quality of the reproduction with the Novotone is exceptionally pleasing to the ear, much more so than without it. Probably the most impressive part of the demonstration was the exceptionally realistic reproduction of the drums and cymbals: at the end of the Parsifal record.

We congratulate Dr. McLachlan on his latest contribution to the much desired perfection of electrical reproduction, and we look forward to making a laboratory test of the Novotone in the near future. Its price has been fixed at £5, and readers should make a point of inquiring about it at the forthcoming Radio Exhibition.

# Advance Notes on the Radio Exhibition RAYMOND'S

27 & 28a, LISLE ST., LONDON, W.C.2 Come to LEICESTER SQUARE TUBE. This address is at the back of Daly's Theatre. Phones: Gerrard 4637 and 2821

WE ARE OPEN ALL DAY SATURDAY ALL DAY THURSDAY ALL DAY EVERY DAY Hours 9 a.m. to 8p.m Sat. 9 a.m. to 9 p.m. Sunday morning 11-1

CASH ORDERS OVER 25/-Quoted for at **Special Prices** Send Detailed List

Handsome Polished Oak Speaker CABINETS

13 x 13 x 6



12/11 Post

BLUE 25/-66K UNIT. LATEST MODEL

4 POLE ADJUSTABLE BALANCED ARMATURE

TRIOTRON UNIT 22/6 Nett. Cash.

BLUE SPOT, CABINET, CHASSIS, CONE. The Lot Post 1/6, U.K.

Splendid 3-VALVE LOUD-SPEAKER SETS

READY TO In Handsome

Cabinet. Receives London
5GB, 5XX, and
many Continental Stations.
Many testimoni-

NO COILS TO CHANGE.

SWITCH ON-THAT'S ALL

SWITCH ON—THAT'S ALL
MULLARD MASTER 3. STAR. CIRCUIT
OF BRITAIN'S FAV. 3. CIRCUIT
Above shows you drainet and Panel (but 2.8.M. Dials on Sets), Dual Range Coils, all parts on Baseboard, Battery Leads, 3 Dull'Emitter Valves, Tested, O.K. Tax Paid; Carr, and Packing; 3/0 Set.
With 3 MULLARD Valves, 84/- NETT. GASH

TALISMAN 2 EASY TERMS

KATOF PARTS. A.W., Ang. 3rd. 10003. S.M. Condenser, 10002. Researching. 2. Springs V.H., 20002. and Series Cibp. 2. Springs V.H. T. Battery in American Type Cabinet, Post Prec. Complete Ready to use in American Type Cabinet, Power and Detector Valves, Rested, Tax Paid. 70 Series 2/6.

C.O.D. OVER 10/- (U.K.) SEND ORDER, PAY POSTMAN. IF RAIL, NEAREST STATION. PLEASE WRITE PLAINLY

CLARION S.G.3 CLARION S.G.3

POIRT, OCCOS, NO. 3, at 5/y ... ODDI
Reaction 4/m. 2 Dual range C.T.

Colls, with Reaction (Tunewell),
Anode, 10/6; Aerial, 10/8; 3

Spring V.H.; att 1/3. Formoniemer, 4/y - 2/m. Imdd, 2/8. Jl

Pixed T.O.C., 1/9; 3-mex, 2/m.

5/6. H.P., Lotus or Telsen Raddegrand, 2/8. ... ome and Sories City.

1427 Ebonite Famel. Screen, 8/y8.

Terminals, Push-pull Switch,
Plex, Plags, Wire 2 S.M. Dials.

The Lot 70, - extra.

Nett Cash. Poat Free U.K;

The Clarion S.G. 3, with The Glarion S.G. 3, with Mandsome American Type-OAK CABINET, S.G., H.P. and Power Valves, large capacity.H.T. Battery, L.T. ditto, Oak Cone Speaker, Aerial Equipment.

THIS IS A SET OF PARTS NOT MADE.

12 MONTHLY PAYMENTS OF

The Lot 70, - C.O.D. 2/extra.

Nett Cash. Post Free U. St.

COILS—Tunewell Dual, 7/9; Jámes 3; 25/-; Clarion
Anode, 10/6; Aerial (Tunewell), 10/6; Wearite Talisman, 9/6.
UNITS—Brown's "Vee! Unit, 25/-; Chassis, 15/-; Ormond 4-pole Unit, 12/6; Watrnel ditto, 18/6; Chassis, 12/6;
Blue Spot 66K ditto, 25/-; Triotron 4-pole, 17/6; Lissen
Super Unit, 15/-; Do. Gramophone Unit, 13/-; Raymond
Bal. Arm., 10/11; B.T.H. Pick-up Tone-Arm, 45/-;
Cathedral Tone Cone Unit, 13/11.

CATALOGUE 1/- 144 pp. and Our Lists refunded first 10/2 order

KITS OF PARTS FOR ALL CIRCUITS
SETS, SPEAKERS, ELIMINATORS, EASY TERMS
ANYTHING OVER \$5 ON SEND DETAILED LIST.
To save time please make out exact list of your requirements. Easy payments not to exceed twelve months.

RAYMOND'S ADVERTISEMENT

# "Amateur Wireless" HANDBOOKS

each 2/6 net.

The Shielded Four-electrode Valve Loud-speaker Crystal Sets. Wireless-controlled Mechanism for Amateurs.

The Wireless Man's Workshop. The Practical "Super-het" Book. The Short-wave Handbook.

The Practical Wireless Data Book.

# each 1/6 net.

The Book of the Neutrodyne. Wireless Telephony Explained. Crystal Receiving Sets and How to Make Them.

Wireless Component Parts and How to Make Them.

Wireless Telegraphy and Tele-phony and How to Make the Apparatus.



of all Newsagents and Booksellers, or by post, 3d. extra, from Cassell & Co., Ltd., La Belle Sauvage, London, E.C.4.



TAYLEX WET H.T. BATTERIES

New Trices; Jars 1/3, Sacs 1/2; Zincs 104, Sample das, 18 Voits complete with bands and electrolyte 4/1, post 91, 5ample unit 6d. 1lius, booklet free, Bargain list free AMPLIFIERS, 30/-. 3 VALVS ALL-STATION SET 25, A. TAYLOR, 57 Studley Road, Stockwell, LONDON



# STARTLING DEVELOPMENT

in Electrical Reproduction of Gramo-phone Records shortly to be announced by the firm known as the 'Ploneers of All-electric Sets."
"THE 'NOVOTONE' IS COMING"

The Neutrodyne from A to Z

"The Book of the Neutrodyne"

By J. H. REYNER 1/6 net

Cassell & Co. Ltd., La Pelle Sauvage, E.C.4

"A.W." Solves Your Wireless Problems

# "SCRATCH" AND STATIC

320

There is an interesting produced by a tween the "scratch" produced by a THERE is an interesting parallel begramophone record, especially when used with a pick-up, and atmospheric "static" as heard on a wireless set, Both are extraneous noises, and both are due to irregularities or a lack of uniformity in the medium concerned.

Static arises from a state of discontinuity in the electric content of the ether, and to the resulting movements of the electric charges as they seek to find a common potential level. Scratch, on the other hand, is due to a lack of homogeneity in the material on which the gramophone record is engraved. In reproduction the needle finds out these minute irregularities and B. A. R. emphasises them.

HE: "I've got a 'orrible 'eadache listening to 'er and 'er 'ouse'old 'ints."

SHE: "What you want is a couple of aspirates."

# **FADING**

FADING is a recognised bugbear in all long-distance signalling, but it is particularly troublesome in the case of transatlantic picture transmission, where uniform signal strength is essential in order to maintain correct light-and-shade values. In practice radio engineers regard fading as a variable "attenuation factor" which cannot be prevented in itself. They therefore seek to counteract it by systematically varying the sensitivity of the receiving valves in exact step with the ether fluctuations.

In practice a special "control" wave is sent out with the picture signals, but at a different frequency, and this is utilised to continually adjust the grid bias of the first receiving valve. In this way the valve amplification factor is automatically varied to offset the effect of fading experienced by the wave en route.

# **ELECTRONS AND WAVES**

THE new "wave theory" of the electron I is mainly due to the ingenious speculation of Louis de Broglie, the famous French physicist. La Planck, in his quantum theory, had shown that, under certain circumstances, light and X-rays behave as if they were particles, i.e., they deliver their energy in definite "packets" or pulses, and not in a perfectly continuous manner.

In these circumstances de Broglie asked himself, why should not particles under certain circumstances behave as waves? Although the reasoning may not appear convincing, subsequent experiments made by Davisson in America, Thomson in Scotland, Rupp in Germany, and Rose in England, have shown it to be fully justified -so far as this is possible in the realm of molecular physics. M. A. L.

# PREPAID ADVERTISEMENTS

Advertisements under this head are charged THREEPENCE PER WORD, minimum charge THREE SHILLINGS.

THREE SHILLINGS.

DEPOSIT SYSTEM

As the Publishers cannot accept responsibility for the bona fides of advertisers in this publication, they have introduced a system of deposit which it is recommended should be adopted by readers when dealing with persons with whom they are unacquainted. It is here explained. Intending purchasers should forward to the Publishers the amount of the purchase money of the article advertised. This will be acknowledged to both the Depositor and the Vendor, whose names and addresses must necessarily be given. The deposit is retained until advice is received of the completion of the purchase, or of the article having been returned to and accepted by the Vendor. In addition to the amount of the Deposit, a Fee of 6d, for sums of £1 and under, and 1s. for amounts in excess of £1, to cover postage, etc., must be remitted at the same time. In cases of persons not resident within the United Kingdom, double fees are charged.

The amount of the Deposit and Fee must be remitted by Postal Order or Registered Letter (Cheques cannot be accepted), addressed to

"Amateur Wireless," Advertisement Department, 58/61 Fetter Lane, London, E.C.4-

RARN MONEY AT HOME by becoming a proficient Showcard Writer. We train you by post and sell your work through our specialized Sales Department. Show Card Service, Ltd., Hitchin.

ENGINEERS—IMPORTANT NOTICE.—Results now to hand show that 86 per cent. of our candidates pass their Exams, at the first attempt, a remarkable record unapproached by any other organisation and showing why we can guarantee "No pass—no fee." If 86 out of every 100 ordinary men can succeed, why should you remain in the ranks? Now is the time to "get busy" and juvestigate. Our handbook. "Engineering Opportunities," explains the most simple and successful home-study methods of passing A.M. I.Mech. E. A.M.I.C.E., A.M.I.A.E., A.M.I. Struct.E., A.M.I.E.E., G. & O., G.P.O., Matric, etc. Exams, The book outlines courses in all branches of Civil, Mech., Elec., Motor, and Wireless Engineering, and includes a brilliant foreword by Prot. A. M. Low, in which he shows clearly the chances you are missing. Send for this Free Handbook now (state subject or Exam.)—British institute of Engineering Technology, 109 Shakespeare House, 29-21 Oxford Street, London, W.1.

LINEN SPEAKER. Drilled Bolt with tapped Extension for Blue Spot. No Soldering, 2/6. Bramball, 53 Branston St., Birmingham.

MAGNET POTS—for 7/6, 5in, diameter, very limited stock, less than half cost price, cannot repeat.—Goodman, Engineer, Frognal Avenue, Wealdstone, Middlesex,

# NO RUBBISH SUPPLIED

Master 3 Type coils B.B.C. 3/3, 4/9. Titan type 9/6 S.G.P. B.B.C. pair 6/-, 7/9. Dual 5/9. Six-pin bases 1/3, with switch 3/3. Formers 1/9, 2/3. R.C. Units 3/6. Four-pin Coscor type coils 6/9 pair. S.L.F. Condensers 6005, 3/3, 3/6, Mid Log, ball bearings 3/6. S.M. dials 2/3. Reaction 2/9. Alumn. panels 2/4. Cone Chassis 6/6. P.P. switches 9d. Phones pair 6/6. H.F. Chokea 1/6, 2/-, 3/- Cembined 3/3. Engraved term 2/6 doz. All wave tuners 7/11. Valve Holders B/B 9d. Volt Meters 5/6. Cleartron Valves 3/-. Stamp for List. Everything Wireless. £1 orders post paid. Get our coupon, it saves you Money.

Manufacturing Agents:

# F. SANDERS

Church Street, ILFRACOMBE

# INQUER SAVE YOUR ACCUMULATORS

Singuers tell you the exact state of your accumulators and warn you when they need recharging; you can't fool a Singuer! Just drop them in and leave them to it. They last for ever.

1/- per carton from most dealers or 1/3 post free from actual makers:
FIDDIAN BAWTREE & CO., Oakhill Road, Sutton.

STARTLING OFFER IN CRYSTAL SETS

The W.C.R.S. Crystal Set in Revine Case, with hid and fastener, making it absolutely dustproof. Nickel-Plated fittings, Detector complete with crystal and Cats-Whisker. Variometer Tuning. Will take two pairs of Phones, Every one tested and guaranteed. Special Price, 8/8 Post Free. Fully guaranteed Headphones for above set, 8/8 Post Free. Fully guaranteed Headphones for above set, 8/8 Post Free. Send: NOW FOR NEW BARGAIN LIST, POST FREE Send: Co.D. it desired. Phone: Terminus 6777.

WEST CENTRAL RADIO SUPPLIES 259, Gray's Inn Rd., King's X. London, W.C.1

REPAIRS

Any make of L.E. Transformer, Lond-speaker or Headphones repaired and dispatched within 48 HOURS—TWELVE MONTHS' GUARANTEE with each repair. 4/- Post Free.

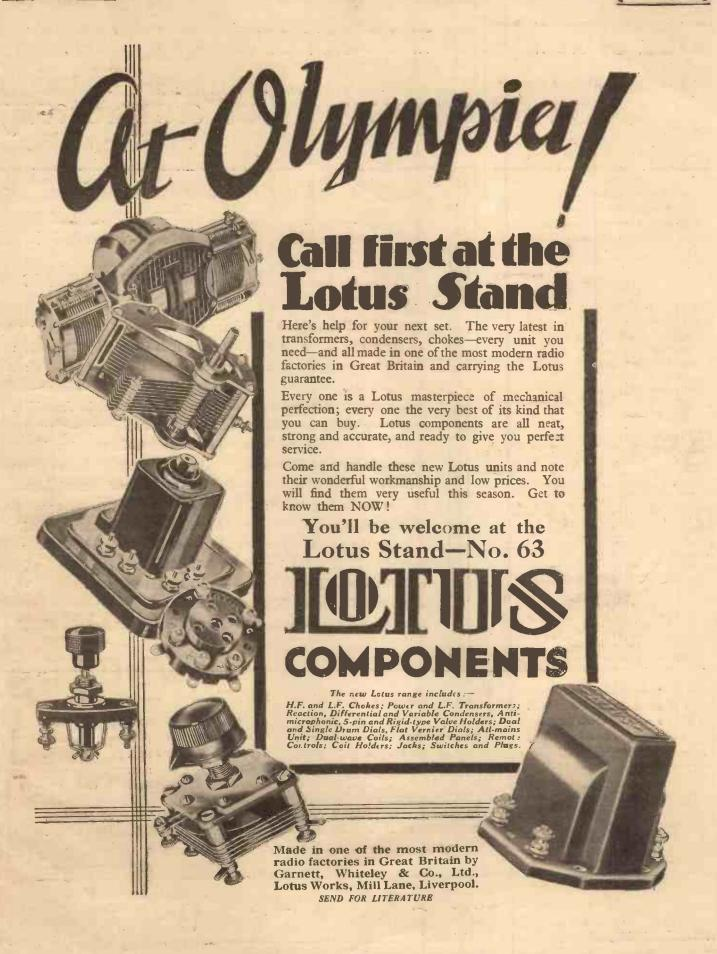
Terms to Trads

TRANSFORMER REPAIR CO.

"Service" Dept. 214- High Street, Colliers Wood, London S.W.19



COUPON Available until Saturday, SEPTEMBER 21, 1929



1、上海的人

# Screen grid receivers

# can be improved this simple way



# Equip your set with these new CROSS-MESH screen grid valves

TODAY all experienced wireless owners know the much greater range given by a screen grid H.F. stage. But it is only by fitting the new Marconi screen grid valves that you can obtain the best possible results from your set.

The unique cross-mesh construction of the screen in these Marconi valves—specially designed for the very highest efficiency—gives greatly improved screening and lowers the inter-electrode capacity. No other screen grid valve produces so high a gain per stage, such stable, easy control.

Made by skilled engineers — designers of the great transmitting valves used in the leading stations of the world — each Marconi valve you buy is fully tested, thoroughly reliable, with a long life of first-class service before it.

Enjoy the power and range that Marconi screen grid valves can give your set. Types S.215 for 2 volts, S.410 for 4 volts and S.610 for 6 volts cost 22/6 each. Type S Point 8 for A.C. mains operation costs 25/- Ask any dealer for them. If you do not know of a dealer near you, write to the Marconiphone Co. Ltd., 210-212 Tottenham Court Road, London, W. 1.

The special cross-mesh construction of the new Marconi screen grid valves gives you greatly improved screening and easier control

# SPECIFICATIONS

	S.215	S.410	S.610	S Point 8
Filament volts .	2.0 max.	4.0 max.	6.0 max.	0.8 max.
Filament current .	. 0.15 amp.	0.1 amp.	0.1 amp.	0.8 amp.
Anode volts	. 100-150 max.	100-150 max.	150 max.	100-150 max.
Screen grid volts .	. 60.90 max.	60.90 max.	60.90 max.	60.90 max.
*Amplification facto	r170	180	210	160
*Impedance	. 200,000 ohms.	200,000 ohms.	200,000 ohms.	200,000 ohms.
*Normal slope	85 Ma/v.	. 9 Ma/v.	1.05 Ma/v.	0.8 Ma/v.

\*At Anode Volts 120, Screen Grid Volts 80, Grid Volts 0 to -1

# MARCONI Screen Grid VALVES

See the Marconiphone stands at Olympia, Nos. 79 to 84

# ALL THE LATEST & BEST IN RADIO

# Thursday 3d Thursd

Vol. XV. No. 380

Saturday, September 21, 1929




Registered at the G.P.O. as A. A. sooper




@ 263 V.





The Westminster Singers



BY THE

THERE is now a loud speaker that does not cheat you of half the broadcast! In its reproduction the tenor is no longer missing. It gives you notes you've never heard before. It reveals instruments that have hitherto been silent. In short, it gives you the broadcast in your home as it is played in the studio. It is the new Brown Duplex Loud Speaker.

Because it incorporates entirely new feafures in design—

Because it incorporates entirely new features in design—the wonderful "Vee" Movement and the Duplex Cone—this latest Brown triumph sets a new standard in Radio reproduction. Its tone is sweeter and more mellow. Its volume is richer and more magnificent. Its appearance is finer and more handsome. Ask any Wireless Dealer,

IN THREE MODELS:
Design as illustrated. Mahogany or Oak.
Od. V12 £7 10s. 0d. V15 £12 10s. 0d. V10 £5 10s. 0d. Also obtainable by easy payments, ask your Dealer for particulars.

See them at the NATIONAL RADIO EXHIBITION Olympia—Sept. 23 to Oct. 3, Stands 213-4-5



Adrt. S. G. Brown, Ltd., Western Ave., N. Acton, London, W.3





"ORMOND"

ADJUSTABLE
4-POLE
LOUD SPEAKER
UNIT

VISIT OUR STANDS AT QLYMPIA, Numbers 118 and 121 (Demonstration Room M in the Gallery).

Punch-Purity-Power

PROVED superior in every test impressed upon it the Ormond 4 pole adjustable loud speaker unit is a triumph of radio efficiency—especially the efficiency of Ormond Radio.

Only the finest materials and the best British workmanship are put into this Ormond Component. The result is a perfection of working hitherto unknown in a Loud Speaker Unit of such low price.

Your dealer will supply you to-day with the Ormond 4 pole Adjustable Loud Speaker Unit — none other offers such supreme advantages.

Cat. No. R/450. In attractive Walnut finish.

126

THE ORMOND ENGINEERING CO., LTD.

Ormond House, Rosebery Avenue, LONDON, E.C.1

Telephone: Clerkenwell 5334-5-6.

Telegrams: "Ormondengi Smith."

To Ensure. Speedv Delivery, Mention "A.W." to. Advertisers

A.2.



TELSEN ELECTRIC CO., LTD. HEAD OFFICES: MILLER STREET, BIRMINGHAM



# New Life for Old Sets.

MILLION owners of Wireless Sets will welcome this New Cossor Valve which gives such sensational results. For when they fit the New Cossor their Receivers will perform even better than when they were new. Such exquisite sweetness of tone that is a revelation. Such colossal volume that the artiste seems almost to be in the room. Such range that stations hundreds of miles away come in with incredible ease.

These are the results that anyone can expect when his Set is fitted throughout with these wonderful New Cossor Valves. But don't take our word for it. Ask your Wireless Dealer. He is demonstrating them daily in all the Sets he is selling.

An interesting 32-page booklet telling you all about the new Cossor filament—the new construction and the new high vacuum process. Ask your dealer for a copy.

COSSOI"

-it's a wonderful valve!

(A) 369

TO A CONTRACTOR AND A C **SEPTEMBER 21, 1929** 

# mateur Wireles and Radiovision

The Leading Radio Weekly for the Constructor, Listener and Experimenter

== Editor: BERNARD E. JONES ===

Technical Editor: J. H. REYNER, B.Sc., A.M.I.E.E. :: Research Consultant: W. JAMES :: Assistant Editor: H. CUKBISHLET J Technical Editor: J. H. REYNER, B.Sc., A.M.I.E.E.

Assistant Editor: H. CORBISHLEY

# America Follows Us-Scotland Yard and "A.W."-PCJ's Nightingale-Regional Sets for the Blind-A Great Achievement-The Show!-Television at Last!

America Follows Us-From what little the general public knows of the radio side of Scotland Yard's Flying Squad, it is generally deduced that the whole organisation is run on rather "American" lines. Well, this is wrong, because the Chicago Police Department has studied our radio section and intends to follow our lead. Chicago is having a 5-kilowattcentralstation and 150 radio-equipped cars. Some of the cars will carry machine guns and tear bombs, but then Chicago wouldn't be complete without that, would it!

Scotland Yard and "Amateur Wireless ''-Apropos of Scotland Yard's radio we are now able to disclose a piece of very interesting secret history. A trusted member of the Amateur Wireless Staff was recently allowed to see the whole of the inner workings of Scotland Yard Radio Section, with its powerful transmitter and radio-equipped Flying Squad cars. It was hoped to present our readers with a glimpse into these interesting things. But for the time being the Commissioner has said "No," so the Yard's inner history must remain unpublished until a change of mind

PCJ's Nightingale!—One of the PCJ studio staff had a curious experience in

the early hours recently. A regular transmission having just finished, he opened the studio window to admit fresh air, and heard the full-throated song of a nightingale singing not far away. Taking in the situation immediately, he ran to the microphone and announced in six different languages that PCJ was about to broadcast the bird's song. The microphone was silently wheeled to the window, and for some time five continents heard the bird's song.

Regional Sets for the Blind-The National Institute for the Blind, following a questionnaire addressed to nearly 2,000 blind listeners in the London area, has devised a scheme by which the special needs of the blind will be met when the regional

# OUR SECOND SPECIAL SHOW NUMBER NEXT WEEK

will be another bumper issue, full of interest for those who are going to the Radio Exhibition, and for those who will just have to be content to read all about it in "A.W." Of special interest will be

# A Critical Survey of the Exhibits

explaining most items of particular merit. The receiver to be described will be

# The Music-lover's Gramo-radio

which is a "super" receiver and gramophone, cheaper to make up than any commercial instrument.

Make sure of your copy of this

# BUMPER SHOW ISSUE

scheme comes into operation, The Institute, in co-operation with the B.B.C., has designed a crystal set capable of receiving either of the alternative programmes without disturbance by the other. The

Institute intends, if funds permit, to exchange each existing crystal set for one of the new and more selective kind.

Television at Last!—Arrangements have at long last been concluded, and the experimental broadcasting of Baird television will begin on September 30, through 2LO, from 11 to 11.30 daily, except Saturdays and Sundays. This is just what amateurs have asked for, and a few weeks should see some startling practical developments in amateur-constructed television outfits.

A Great Achievement-A late note on the Schneider Trophy race broadcast can be excused, owing to the entire success of the event. It is unnecessary to say anything about reception in this country, because nearly every listener must have taken advantage of the broadcast, and it is good to know that some thirty American broadcasting stations linked up for a relay of the event, and reception was quite good for most of the programme. A relay was also conducted at Sydney, Australia, and, of course, in Rome great interest centred on the doings of the Italian team. Loudspeakers were installed in all the prominent public squares and parks.

Radio Honoured—The Prime Minister

is honouring radio by giving a short talk on the National Radio Exhibition on Saturday next, September 21. Mr. Ramsay Mac-Donald is always a good broadcaster, and no listener should miss this special event.

The Show!-The eighth Radio Exhibition opens next Monday morning. If you are within convenient reach of Olympia, do make a point of seeing the Exhibition. And, if you go, don't miss our stands, Nos. 19 and 20. Come to us for free technical advice. And you can't fail to be interested in the AMATEUR WIRELESS and Wireless Magazine receivers which will be on You can make them up

## PRINCIPAL CONTENTS PAGE 325 Current Topics Brookmans Park—and What it Means to You The Clarion All-electric Three 326 327 Safety First with Battery Eliminators 329 You Will be Interested In-330 The National Radio Exhibition—Complete Guide to the Show On Your Wavelength 343 W. James on the Best Set 345 Some Exhibition Pictures 351 Without Fear or Favour 353 354 The Knife-edge Three Making Sure of Good Results 365 Experiments with Loud-speakers 373 My Wireless Den 378 § Broadcast Telephony

WHAT is this new Regional Scheme? Will it still be possible to have a choice of programmes? Will old sets still work, or won't they be selective enough? And where is Brookmans Park, anyway?

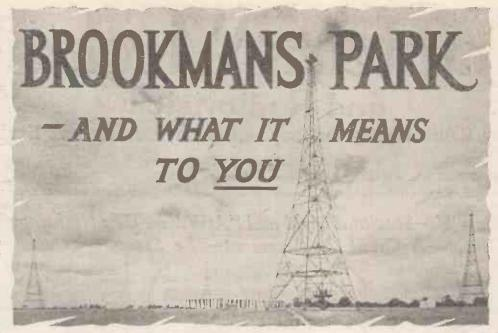
These are questions which everyone is asking. Brookmans Park is going to make such a difference to reception in the South of England; and, in addition, this new twinwavelength station is an experiment upon the success or

otherwise of which depends the extension of the regional scheme.

And now let me make the details clear. Brookmans Park station is on the north side of London at the side of the Great North Road and is about thirteen miles from Charing Cross. When the station is complete it will consist of two transmitters in one, putting out alternative programmes.

But for the time being we are concerned not with the alternatives, but with the changes that may happen when the present Oxford Street 2LO transmitter closes down entirely. The B.B.C.'s conservative estimate for the present transmitter is thirty miles, whereas the service range for really reliable reception from Brookmans Park is up to eighty to a hundred miles.

Ninety-nine listeners out of a hundred will find that they will get better reception from the new station than from the present one. But it is inevitable that a few should suffer, and tests have shown that in the following districts the received signal strength will be appreciably weaker: Paddington, Bayswater, Mayfair, Marylebone, Kingston, Chelsea, Balham, Battersea,



Southwark, Holborn, Westminster, Lambeth, the City, and Clapham.

Signal strength should, however, be amply great enough to give good crystal reception, and valve users will certainly not have much about which to grumble.

# The Question of Selectivity

Certainly when the twin-wavelength transmitter is in full swing you will need very good selectivity in order to get the alternatives, but the degree of selectivity required will not be greater than that already possessed by most good receivers. Circuits employing a detector followed by one or more stages of L.F. amplification may need a loose-coupled circuit, or a wavetrap, in order to get that "knifeedge" feeling. Sets with one H.F. stage, however, should not be much of a bother, and the insertion of a small condenser in the aerial lead, or an alteration to the tuning coil in order to give an aperiodic-coupling effect, will in most cases be found to make a complete cure.

Not for some time, though, will you have to trouble about this. Brookmans Park is at present testing on 356.3 metres after the close of the ordinary London

programme, and on and after Monday, September 30, the last section of the London programme (usually dance music) will be transmitted from the new station every night for two or three weeks, excluding Sundays. Probably not until December, or even early in the New Year, will the two transmissions be put out.

What is the station itself like? It is, of

course, the best thing the B.B.C. has ever owned. Park Brookmans estate consists of thirty acres of field, practically flat. The building is squarish, modern in style, and faces the Great North Road. There are two giant masts supporting the aerial.

A large part of the building is taken up by the generators, there are three giants, one for each transmitter and one to spare, each capable of an output of 160 kilowatts at

10,000 volts direct current. Then there are fifteen other generators for auxiliary jobs. One, for instance, supplies the 3,000 volts negative applied to the grid of the main amplifiers. The L.T. current consumed is 2,600 amps. Huge 300-h.p. crude-oil Diesel engines supply the drive for the main generators.

The main transmitting-room does not differ in appearance from other B.B.C. transmitters, except on the score of hugeness. Amateur Wireless made a detailed tour of the station a few days ago, and further technical details will be given next week.

The B.B.C. is well aware that it is going to receive a number of complaints about the drop in signal strength noticed in the areas I have mentioned. This will certainly be a problem. It is therefore interesting to note that Mr. Reyner has for some time been making a number of tests with receivers, and for this he has made his own "Brookmans Park."


He has rigged up a complete screened oscillator on the same system as is employed in the broadcasting transmitters. The apparatus was adjusted to be capable of variations in strength from the weakest signals to the strongest. It has thus been possible to estimate to a fair degree of T approximation the order of signal strengthol likely to be experienced from a regional of transmitter at various distances.

It will be clear that it has been of considerable value to AMATEUR WIRELESS designers to have had advance information as to the exact effect of the regional scheme.

KENNETH ULLYETT.

# NEXT WEEK:

OF A COMPLETE
GRAMO-RADIO OUTFIT



The foot of one of the masts of the new transmitter

# Designed by J. SIEGER H.T. supply precludes its use in cases

NE of the early wireless snags was the battery problem. Valves took as much as .75-amp. each (there were no

where charging stations are all too remote. Lastly, one can obtain current from the mains, and few houses nowadays are not within easy reach of the electric-light mains,

It is found that by far the greater number of H.T. supplies are of the A.C. variety. In most districts where new mains supplies are being put in the current is

> alternating. It follows therefore that a designer when faced with the need to produce an all-mains receiver must logically first consider the needs of those who wish to operate the set

from alternating-current mains.

And now to come to this particular receiver. It should need no introduction, for the "Clarion Screen-grid Three," first published in "A.W." No. 352, in the early

part of this year, is one of the best receivers which "A.W." has ever done


of this set that they made arrangements for blueprints to be sent gratis and post free to every reader making application to the Radio Department of that well-known London stores.

The popularity achieved by this receiver convinced its designers that when it was required to bring forward a very attractive three valver, designed to work from alternating-current mains, they could do no better than use the basic circuit of the welltried "Clarion" and fit to it the necessary apparatus for converting the electric-light mains current. This is just what has been

In this present receiver, then, you have the "Clarion Three," with its circuit modified only as necessitated by the addition of mains drive, and with the addition, of course, of the necessary rectifiers and smoothing apparatus.

Doubtless there are a number of points upon which you will be curious on examining the photograph and meeting the receiver for the first time.

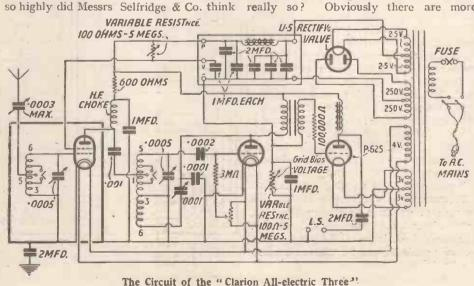
Most probably you will ask: just how does this new "Clarion" work from the mains, and what batteries does it save? The set looks larger and much more complicated than the original "Clarion"; is this really so? Obviously there are more



power valves) and a good three-valve set consumed perhaps 21/2 amp. of filament and it attained almost immediate popujuice. H.T., true, was not so bad, for the larity. It will be remembered, too, that valves of those days did not necessitate more than 60 to 80 volts anode potential and this was easily supplied by a small row of flash lamp batteries.

But this is past history. Valves developed. The dull emitter came into being and the demand on the L.T accumulator fell to a negligible quantity. Conversely, the H.T. problem increased and became increasingly difficult of solution. Nowadays valves take only about .1-amp. on the filaments, but require an anode potential of at least 120-volts to give good results, and the number of milliamps, consumed is considerable.

This is where the problem lies to-day. The use of very big H.T. batteries is the only economical way satisfactorily to cope with big anode current demands, and big H.T. batteries are expensive. An H.T. accumulator can be used, but it is obvious that the bulk and weight of this type of



# "THE CLARION ALL-ELECTRIC THREE" (Continued from preceding page)

components; and is the expense entailed by them justified by the economy in running? Finally, the original receiver was one of the easiest sets to construct that "A.W." has ever published. Could the same be truthfully said of this new "Clarion"?

# No Batteries Whatever

At the outset let it be said that this new "Clarion" works entirely from the mains and no H.T. battery, L.T. accumulator or grid bias batteries are necessary. advantages of this are obvious. Attached to the receiver is a long length of flex with a plug. It is necessary only just to place this into a convenient electric light point in order to produce immediately an ample and live flow of H.T., L.T., and G.B. The mains supply is as safe as the Bank of England and never again will you be troubled with batteries which run down at awkward moments and make big demands upon the purse, so far as H.T. renewals are concerned.

The set is certainly larger, owing to the addition of the mains components, but it would not be fair to say that it is more complicated. There are more components and there are more connections to make, but that is all. All the problems have been solved by the "A.W." Technical Staff and this finished design represents almost the apex of reliability.

To this end and with the object of enabling the most satisfactory results to be obtained, the attempt has not particularly been made to cut down the cost or to reduce the number of components below the sensible level. In next week's issue, when the construction will be most fully dealt with, it will be made obvious that in building up this receiver no more than the usual skill, patience and knowledge are required.

Most wise constructors probably examine the circuit diagram of a receiver before laying out the components. It is a wise plan and in this instance, although the theoretical circuit diagram may look complicated, it is actually quite straightforward.

At this stage it would be a good plan to examine the circuit diagram of this set and to see just how the mains drive for H.T., L.T., and G.B. is obtained. To the right is a mains transformer, the primary of which is connected through a fuse and a double-pole switch to the mains supply. There are a number of secondaries to cope with the various current needs, and these are arranged in the following manner. A five-volt centre-tap winding supplies the L.T. current to a rectifying valve, the purpose of which is to change the H.T. current from A.C. to pulsating D.C. current. The anode juice is supplied by a 250-volt centre-cap winding, and double-wave rectification is employed.

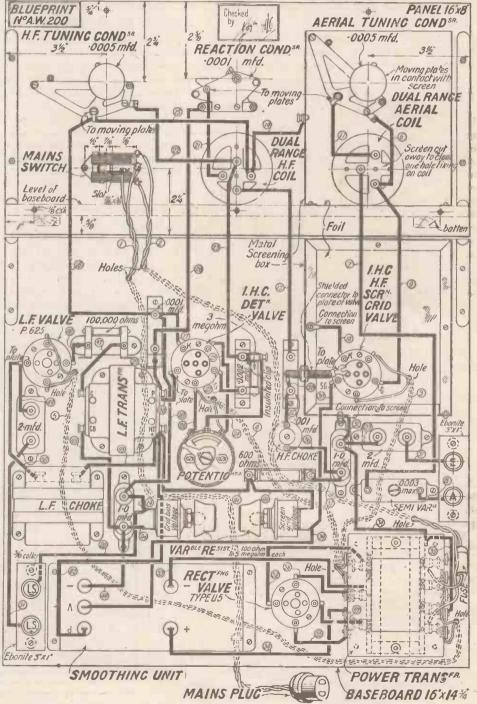
There is a 4-volt winding which supplies

raw A.C. to the heater elements of the indirectly-heated A.C. valves. Valves of this type are used in the screen-grid and detector stages. It is particularly interesting to note that the power valve is an ordinary battery type valve, of the P625 variety, which is fed with raw A.C. from a separate 6-volt secondary. It is found that with a valve of this type taking a fairly heavy current at 6 volts, there is no noticeable hum on supplying unrectified A.C. to the filament. The reason, of course, is simply that the physical characteristics of the heavy

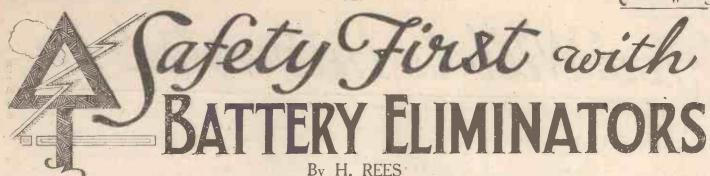
filament incorporated in a valve of this type, result in the temperature being reasonably constant, despite the A.C. fluctuations. Moreover, as this valve is in the last stage such slight ripple as might arise is amplified only by that stage and not by any subsequent valves.

• Having dealt thus fairly fully with the L.T. supply it remains only to be noted that the output from the H.T. rectifying valve passes through a unit-type smoother in the one box of which is included the necessary

(Continued at foot of next page)



The Wiring Diagram of the "Clarion All-electric Three." Blueprint available, price 1/6



HERE are many listeners who shun liable to be touched? Is there a possibility it is possible to receive a shock to earth mains units as they would fire. "The mains are very dangerous." This and similar remarks is what one frequently hears when suggesting an eliminator.

Perhaps this attitude is all to the good, for the mains are certainly dangerous to play with. But there is no reason whatever why an eliminator cannot be made as safe and sound as, say, a vacuum cleaner, an electric iron, or kettle.

It all reduces to a question of the designs of the set and eliminator. If the set has been designed for the mains, and the designer's instructions are carefully followed, there will be little to worry about. But to purchase, say, a D.C. eliminator and simply plug it on to any set is to ask for trouble. The result of such procedure would probably be a blowing of fuses or a few severe shocks, with the consequent conclusion that eliminators are exceedingly dangerous.

Before connecting any type of mains unit to your set you should ask: Has the set been built so as to make mains operation safe? Are there any bare "live" parts

of shorts or leakages which might lead to fire or other damage? This article is an attempt to help you in answering these

The first point, of course, you will have to settle, before buying any eliminator is whether the supply is A.C. or D.C. An important advantage of A.C. units is that they incorporate double-wound transformers which effectively separate the set from the mains. It is true that where these step up the supply voltage the consequences of a shock would be far more serious than with D.C. But, since the output side is insulated from earth, the actual liability to serious shocks is decidedly

# Possibility of Shock

It is not possible to effect a true stepdown of D.C. in any simple and economical manner. What is usually done is to dissipate energy in resistances, thus producing an absorption rather than a true voltage step down. The low-voltage side is thus not really insulated from the mains, and so

at full voltage.

From the standpoint of safety, then, A.C. units are superior to D.C., but there is no reason why the latter cannot be made equally safe with a little attention to details. I will confine the rest of this article to a consideration of D.C. units, as there are a few snags here which are not applicable to A.C.

These snags centre around the fact that one of the mains is usually earthed. This is true of A.C. mains also, but as the transformer separates the set from the mains it is not of much consequence with an eliminator of this type.

Now the majority of large D.C. systems are what is termed 3-wire, and small installations are connected between two "outer" cables, and a middle wire called "the neutral." It is this middle wire that is earthed at the supply station. What is more important, the polarity of the neutral, in a given installation, depends to which "side" of the system the installation is connected. If it is between the

(Continued at foot of next page)

# "THE CLARION ALL-ELECTRIC THREE "

(Continued from page 328)

choke and condensers. It will be understood, of course, that the reason for the provision of a rectifying valve of the thermionic variety in place of a metal rectifier, is simply that the overall cost is slightly lower. For instance, the same type of transformer is necessitated in both cases, a metal rectifier is slightly more expensive than a valve rectifier, and finally more efficient smoothing is needed, generally speaking; with metal rectifiers.

The circuit is still, of course, of the "S.G. H.F., det., and one L.F." species.

# List of Components

Cabinet (Clarion).

Ebonite panel, 16 in. by 8 in. (Becol, Raymond, Resiston, Paxolin).

Two strips, 3 in. by 1 in. (Bécol, Raymond, Resiston, Paxolin).

Baseboard, 16 in. by 15 in. (Clarion, Pickett).

Panel brackets (Bulgin, Ready Radio).

Two .0005-mfd. variable condensers with slow-motion movement (J.B., Igranic, Burton, Lissen, Formo).

.0001-mfd. reaction condenser (Cyldon, J.B., Lissen, Peto-Scott).

"Clarion" aerial and anode coil (Tune-

Double-pole mains switch (Bulgin).

Three anti-microphonic valve holders (Lotus, Benjamin, Lissen, Igranic, Burton). 5-pin A.C. valve holder (Wearite, W.B.,

Aluminium screening-box, 5 in. wide by 6 in. high by 6 in. deep (Parex).

.0002-mfd. fixed condenser with series clip (Dubilier, Lissen, T.C.C., Graham-Farish)

.ooi-mfd. fixed condenser (Dubilier, Lissen, T.C.C., Graham-Farish).

.0001-mfd. fixed condenser (Dubilier, Lissen, T.C.C., Graham-Farish).

Two 2-mfd. fixed condensers (Dubilier, Lissen, T.C.C., Graham-Farish).

Two 1-mfd. fixed condensers (Dubilier, Lissen, T.C.C, Graham-Farish).

3-Megohm grid leak (Ediswan, Dubilier, Lissen, Graham-Farish).

600-ohm resistance with holder (Ready. Radio, Varley, Dubilier, Lissen).

Pre-set condenser (Formodenser, type J,

400-ohm baseboard-mounting potentiometer (Igranic-Pacent, Lissen).

S.G. high-frequency choke (Peto-Scott, Lissen, Burndept, Wearite, Varley, Parex). transformer Low-frequency (Lissen "Super," Varley, Igranic, R.I.).

100,000-ohm resistance with holder (Lissen, Varley, Dubilier, Graham-Farish). Output choke (Ferranti B.2).

Two universal-range Clarostats (Claude Lyons, Rothermel).

Special multi-volt power transformer (Varley).

Filter unit (Regentone No. 1).

Three yards of lighting flex (Lewcos), Adaptor or mains plug (G.E.C.), Glazite.

Four terminals marked Aerial, Earth, L.S.+, L.S.- (Belling-Lee, Eelex, Igranic). Two dial indicators (Bulgin No. 3), Screen-grid valve connector (Bulgin), Flexible-lead fuse holder (Belling-Lee).

In next week's issue a very full description will be given of the construction of this set. In the meantime it must be emphasised again that the construction is well within the capabilities of any amateur. The wiring is really very simple and to prevent any possibility of error a blueprint has been prepared which can be obtained, price 1/6, from the Blueprint Department, AMATEUR WIRELESS, 58-61 Fetter Lane, London, E.C.4.

# ni Will be Interester

The "All-mains S.G.P. Three" receiver on Messrs. E. K. Cole's stand; also the new Ekco H.T. and L.T. eliminators.

The new metal rectifiers marketed by the Westinghouse Brake and Saxby Signal Co.,

Benjamin anti-microphonic valve holders, over 3,000,000 of which have been sold.

A range of wet H.T. batteries for H.T. on the S andard Wet Battery Co.'s stand; also the nandy Wates pocket test meters.

An interesting mains-drive four-valve re-ceiver which Gambrell Radio, Ltd., are show-

A new Lotus development—complete re-ceivers. Note particularly an all-mains transportable set.

Lewcos coils for practically every set, dîs-played by the London Electric Wire Co. and Smiths, Ltd.

Handy Electron indoor aerial pins and Electron wire

Ferranti's new moving-coil loud-speakers; also their all-mains receivers and gadgets for the home constructor.

The new Marconi five-valve portable on the Marconi stand, this is designated the Model 55. See also the new range of Marconi ordinary and transportable receivers.

A special two-valver on the G.E.C. stand, which is fitted with single dial tuning; also the Gecophone mains-operated receivers.

Osram valves, of course!

Tunewell coils, as have featured in many prominent Amateur Wireless receivers, on the stand of Turner & Co.

Inexpensive H.T. and L.T. supply units, mains chokes, and Parmeco transformers on

Partridge & Mee's stand.

Colvern's dual-range, interchangeable and

six-pin coils for all sets.

The "super" range of portable receivers made by L. McMichael, Ltd. The home-

assembled "Screened Dimic Three" will interest home constructors

An interesting new balanced - armature speaker unit manufactured by the Watmel Wireless Co.

Orphean loud-speakers of all types and to

suit all pockets.

Handy drum-dial condensers and microdials and other Utility gadgets, made by Wilkins & Wright, Ltd.

In addition to the range of Ormond condensers and portable sets, a new four-pole adjustable loud-speaker unit.

C.A.V. H.T. accumulators and jelly-filled L.T. accumulators, the latter just the thing for

your portable set.

The new R.I. receivers and components on the stand of Radio Instruments, Ltd.

Ever Ready batteries and accumulators;

particularly the super-power Ever Ready H.T. batteries.

Graham-Farish all-wave H.F. chokes, new components specially designed to work equally well on both the long and the short waves

The new Mazda radio valves on the stand of Edison Swan Electric Co., Ltd.

The much discussed Elkon metallic rectifiers marketed by the Igranic Electric Co., Ltd.

Exide batteries, particularly the new W.Y.10

for multi-valve sets.

The new "Z" type Celestion loud-speaker units; also the familiar Celestion models, which a price reduction has made even more attrac-

Dubilier condensers, fixed and variable, which have featured so much in AMATEUR Wireless sets, also some very satisfactory A.C. and D.C. eliminators.

The whole range of Lissen gadgets for the home constructor; and don't miss the new Lissen valves and complete portable receivers.

American-type cabinets made by W. & T. Locke, Ltd.

Trix all-electric radio-gramophone, shown for the first time; also the Trix Portette one-valve portable.

The new range of Brown loud-speakers, including the new units for the home constructor

Wearite coils and switches and A.C. mains components

Mainten H.T. units, all-metal cabinets, and loud-speakers.

The giant T.C.C. condenser, as used by the B.B.C. at the new Brookman's Park station.

"Radiolegs," an ingenious form of metal stand made by Belling & Lee, Ltd., for condensers. verting a table receiver into a pedestal set at a trifling cost.

Interesting Bulgin and Competa parts for the convenience of those who make their own

The well-known R.D. 40 permanent detector on the Jewel Ren Co.'s stand.

Jackson Bros. well-known J.B. condense. of all types.

The new A.C. mains-operated Philips multivalve set.

Formedensers, made by Arthur Preen & Co., which find many uses in a set.

The Regentone complete A.C. mains receiver.

The new range of Cyldon Junilog condensers on the stand of Sydney S. Bird & Sons. The whole range of Six-Sixty valves

Siemen's dry batteries for every purpose; also the new Crystacel glass-cell L.T. accumu-

Novel copper and aluminium screens on the stand of E. Paroussi.

The new range of Cossor valves, having an entirely new form of construction.



# "SAFETY FIRST WITH BATTERY **ELIMINATORS** ''

(Continued from preceding page)

+ outer main and neutral, the neutral is clearly negative, and the opposite holds true if the installation is across the outer and neutral. This is an important point to bear in mind, for some have the idea that the live main is always positive. In a long street half the houses would be on the + side (- neutral), the other half on the - side (+ neutral).

Consider now the bearing of all this on a D.C. mains unit. Taking first the cutput side of the unit, it is well known that -H.T. must be joined to the filament side of the set, and since -L.T. is generally in direct connection with earth, it is clear that the negative side of the eliminator will be earthed. As long as the negative main of the supply happens to be the ncutral, all well and good. But if it is the "live side," the result of switching on the eliminator would be a dead short to earth

via the set, and possibly a blowing of valves if -H.T. is joined to +L.T. To be sure whether or not it will be a dead short depends, of course, on the climinator connections, i.e., whether there are chokes or resistances in the negative main

The first point to attend to, then, is the prevention of this state of affairs. What is required is to insulate the filament circuits of the set from earth. This is easily accomplished by putting a 2-microfarad fixed condenser in the earth lead. As the neutral is sometimes a few volts above (or below) earth, this condenser should always be included irrespective of the polarity of

But what is the result of insulating the filament circuits from earth in this way? Assuming still the negative line main connected to the filament side, it is clear that everything connected to the filament leads, will be at a high voltage to earth. L.T. batteries, grid batteries, coils, and variable condensers will be therefore "alive."

Hence the need for the utmost care in. the design of the set. Bare filament

switches, bare terminals on the panel, etc., are things to avoid like wild fire.

If the mains are of opposite polarity to that just considered the danger zone will be removed to the anode side.

# Safety First Do's and Don'ts

I will conclude with a few "Do's and Dont's," for which you should now be in a position to see the reason :-

I. Treat the set as if both the anode and filament circuits are to be at a high voltage to earth, and insulate all bare parts accordingly.

2. Remember to put a fixed condenser in the earth lead or use a loose-coupled tuning arrangement.

3. Don't be tempted to use headphones without a telephone transformer.

4. Avoid earthing switches.

5. Think well before you put in new

6. Don't touch the wiring, the loudspeaker, the accumulator, or change the ccils until the eliminator is switched "cff."



known Low-frequency Transformers were wound by VARLEY.

This valuable experience has been enhanced by the success of our researches in the use of nickel iron, and NICORE I and NICORE II—two new L.F. Intervalve Transformers—incorporate the latest alloys of the nickel iron class.

The exceptional performance of these Transformers is shown by the excellent frequency response curves obtained, and the use of this nickel iron alloy, with its large permeability, makes possible a marked reduction in overall dimensions which is a distinct advantage in many cases where space is confined.

Both these Transformers are housed in attractive bakelite cases and provided with nickel-plated terminals, also soldering tags.

As nickel iron alloys are much more expensive than ordinary stalloy, any reduction in the amount used naturally affects production costs appreciably, and NICORE II has been designed to give the very best performance possible at the price by slightly reducing its dimensions. As a matter of fact, its performance compares very favourably with many considerably higher-priced transformers of other makes.

e and

NICORE I. Ratio 4 to 1 £1:0:0

NICORE II. Ratio 4 to 1 15/-

STANDS 154 and 159 National Radio Exhibition, Olympia, Sept. 23-Oct. 3 1929 RADIO

Advertisement of Oliver Pell Control Ltd., Kingsway House, 103, Kingsway, London, W.C.2. Telephone: Holborn 5303.




# THE NEW BURNDEPT SCREENED PORTABLE

The Wandering Minstrel widens his range and offers a better instrument at a lower price—the result of true economy and ripe experience. Four valves including screened grid—drum control calibrated direct into wave lengths—single switch for 225-530 and 900-2100 metres. Complete in suit case of imitation crocodile finished blue.

Priced at 19 gns. including royalty.

# THE NEW BURNDEPT TRIO



# THE NEW BURNDEPT A.C. SCREENED SEVEN

The very summit of radio perfection -in reception, reproduction and operation. Seven valves including 2 screened grid and 2 super power valves. Rotational frame aerial and a superb loud speaker in the one cabinet. All current from the mains. 100-240 volts, 40-100 cycles. Single switch covers 200 to 530 and 1050 to 1900 metres.

Price complete in bak 36 gns., in mahogany 37 gns. including royalty.



TRIUMPHS

Combined self-contained Radio Gramophone, with all power from the mains for both radio and the electrically driven gramophone. The radio set is identical with the A.C. Screened Seven. The gramophone uses the new patent Burndept "Needle Armature" pick-up.

Prices complete, including royalty, 50 gns. oak. [1 gns. mahogany,

MAINS PORTABLE AND

See the new Burndept models at the RADIO EXHIBITION STANDS NO. 144-147.

Write for specifications and hire - purchase terms to:-

BURNDEPT WIRELESS (1928) LTD., 17 Eastnor House, Blackheath, S.E.3

333



On Monday next Olympia opens its doors to the eighth Radio Exhibition since the inception of broadcasting, and the third to be held under the auspices of the Radio Manufacturers' Association. It will be better and larger than ever, for developments have gone ahead quickly during the past year and at the Exhibition you will see what the manufacturers have to offer for the forthcoming season.

This issue contains a Complete Guide to the Show, and with its aid, you will have no trouble in making a most interesting stand-to-stand tour.

Don't miss the AMATEUR WIRELESS Stands (Nos. 19 and 20); where a hearty invitation is extended to all readers to obtain free technical advice and to see some of the most popular AMATEUR WIRELESS and Wireless Magazine receivers.

Stand i. J. Dyson & Co. (Works), Ltd., 5 Godwin Street, Bradford. A full range of Godwinex receivers

and components is displayed on this

Stand 2. The Radielle Co., Ltd., 18a Haverstock Hill, Chalk Farm,

London, N.W.3.

The Radielle Co. make battery chargers and power units for A.C. and D.C. mains. If you are interested in changing over from battery to mains operation, you should inspect the Radielle range, wherein you are bound to find a unit to suit your requirements. Power transformers are also displayed and will be found useful to the analysis up their own units. by those making up their own mains

Stands 3 and 4. Catesbys, Ltd., Tottenham Court Road, W.1.

Stand 5. Odhams Press, Ltd., Long Acre, W.C.2.



Epoch permanent-magnet loud-speaker

Stand 6. Yagerphone Ltd., 28 Charlotte Street, E.C.2.

Stand 7. Will Day, Ltd., 19 Lisle Street, Wardour Street, W.C.

All gramo-radio enthusiasts will visit this stand, because the principal exhibit is the Musikon triple-turn-table electric gramophone, with complete equipment for supplying a small halfor the largest cinema. There will be, too, the usual range of accessories, such as transformers, accumulators and so on. ing in a screened-grid four portable and a pedestal model radio-gramophone for mains operation. The portable set has a very convincing specification and merits inspection of every amateur who intends to buy a portable for the next outdoor radio season.

Stands 13 and 14. The Westinghouse Brake and Saxby Signal Co., Ltd., 82, York Road, King's Cross, London, N.1.

Owing to the successful advance of

Stands 16, 17, and 18. Regent Radio Supply Co., 21 Bartlett's Buildings, Holborn Circus, London, E.C.4. H.T. units of all types are prominently displayed here and they should not be missed by listeners who intend scrapping H.T. batteries or accumulators in favour of mains units. In addition, too, are handy components for those who want to make their own mains units, such as mains transformers, chokes, and transformers, chokes, and e resistances. The Regentone mains transformers, enough, variable resistances. The Regentone A.C. mains receiver is on view and merits inspection by those who want to purchase a receiver capable of operating entirely from the mains,

Stands 19 and 20. Bernard Jones

Publications, Ltd., 58-61 Fetter Lane, London, E.C.4. Here is the home of AMATEUR WIRELESS and the WIRELESS (Continued in fourth column of next page)

# ALL THE LATEST AND BEST IN RADIO

Stands 8, 9, 10 and 11. E. K. Cole.

Stands 8, 9, 10 and 11. E. K. Cole, Ltd., London Road, Leigh-on-Sea. This company's new season's receivers are fitted with improved cabinets and an additional S.G. tapping is provided on the Ekco power-supply units, excepting in the 10 milliamp range. Westinghouse metal rectification is employed in most A.C. models and numerous other refinements have been made. The Ekco-Electric S.G.P.3 set, using the latest type of screened-grid valve, in conjunction with a steep-slope detector valve and a pentode power valve will be well worthy of inspection. It combines high amplification with pure reproduction and is suitable for use with D.C. and A.C. mains, provision being made for the mains, provision being made for the stackment of a gramophone pick-up. Several other-good sets and a number of units, including rectifiers, trickle chargers, etc., are also to be on view.

Stand 12. Royal Radio Co., 4 Dorset Mews North, Upper Gloucester Place, London, N.W.L. — The Royal Radio Co. are specialis-

metal rectification during last season, metal rectification during last season, two new Westinghouse ranges are being introduced in this category. The new units are the H.T.3 and H.T.4. The former is intended for use in an H.T. battery eliminator, and should be employed with a transformer giving a secondary voltage of 135. The latter is for use either, with an H.T. eliminator or with an H.T. 135. The latter is for use either with an H.T. eliminator or with an H.T. charger. A four-circuit universal charging set is also to be shown, together with the company's wide range of units of various types.

Stands 15 and 65. William Dibben and Sons, Ltd., St. Mary's Road

Southampton.

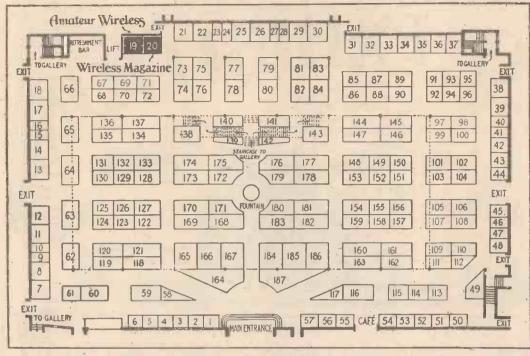
Monarch and Cromwell receivers have several important improve-ments this season, so these well-known "straight-threes" should be even more popular than usual. Loud-speakers, a new radio gramo-phone, a screen-grid portable four, a Monarch-set similar to the type T, but arranged S.G. detector and power, and an all-mains receiver in the same



G.E.C. screened-grid A.C. mains portable

# COMPLETE GUIDE TO SHOW

# LIST OF EXHIBITORS



PLAN OF GROUND FLOOR OF NATIONAL RADIO EXHIBITION, NEW HALL, OLYMPIA, LONDON, W.

MAGAZINE. Don't on any account miss our stand, which will be of the greatest interest to you because here are to be found some of the actual receivers described.

Stand 21. The British Ebonite Co

Stand 21. The British Ebonite Co., Ltd., Nightingale Road, Hanwell, London, W.7.

Eleven different types of Becol low-loss formers, ranging in size from 1 in. to 4 ins. outside diameter, will be on view. Ebonite sheet in mat, polished and mahogany grained, panels, rods, tubes and mouldings of various sizes and description will complete the exhibit. complete the exhibit.

Stand 22. Cleartron (1927), Ltd., 21 Cumberland Street, Birmingham.

The new types of coated filament valves recently produced by this concern will be on view and amateurs will not that it has been possible to will note that it has been possible to increase the efficiency and lower the filament consumption of these new valves. The whole range is very comprehensive and embraces H.F., L.F., R.C., power, super-power and screened-grid valves, all in two, four, and six-volt types.

Stand 23. A. Baker, 89 Selhurst Road, London, S.E. 25.
A number of loud-speakers of various types are on show here; including the popular amateur type moving-coil loud-speakers, in connection with which the name Selhurst is very well known.

(Continued in 1st col: at foot of page)

# The List below and the Plans will enable you to find any Exhibitor

Nome Aconic Radio, Ltd	Stand No.
Acordo Rodos, Tad	22
Amalgamated Press Itd	948 940
Amaigamateu recas Mu	10 00
Anther Proper (Person ) Ital	10, 50
Africa treen (Forme) Ltd	004
Assistica Cail Window S. Floor	m'-m!
Atsianta Automatic Coil Winder & Elec Equipment Co., Ltd. B. & J. Wircless Co.	ODA.
Equipment Co., Ltd.	000
B. & J. Wireless Co	23
Bakelite, Ltd. Beaver Electrical Supply Co.	255
Dance Flattical Capala Co	0.000
Beaver Electrical Supply Co Bedford Electrical & Radio Co.,	TAA 607
Bediord Electrical of Radio Co.,	263, 264
Belling & Lee, Ltd	200, 204
Bernard Jones Publications, Ltd.	19, 20
Bernard Jones Fublications, Ltd.	19, 20
Bird & Sons, Ltd., ayuney B.	100 707
Bird & Sons, Ltd., Sydney S. Bowyer-Lowe Co., Ltd., The	130, 131
British Econite to., Ltd.	
British General Manniacturing	Co.,
Ltd British Radio Gramophone Co.,	Ltd.
Briush Radio Gramophone Co.,	LIJ.
Deltick Whomas Handen Co.	156, 157
British Thomson-Houston Co.,	Ltd. 150, 151
P P 744	130, 131
Brown Bros., Ltd.	014 015
Brown Bros., Ltd. Brown, Ltd., S. G 213, Brownie Wireless Co. of Great Br	214, 213
Brownie Wireless Co. of Gicat Br.	- 149
Dulain & Co & F	908 909
Bullibana Ted	200, 200
Ltd. Bulgin & Co., A. F.  Bullphone, Ltd. Burndept Wireless (1928), Ltd.	00
144, 145,	146 147
Burne-Tones & Co Ltd	105
Burgovne Wireless Ltd	£0 51
Burton C F & H	38 37
farr neton Mann'actoring Co.	Ltd
Burne-Jones & Co., Ltd. Burgoyne Wireless, Ltd. Burton, C. F. & H. Carrington Manufacturing Co., Cateslys Ltd. Celestion, Ltd. Chloride Electrical Storage Co., Ltd.	270, 271
Cateslys Ltd	3. 4
Celestion, Ltd	180, 183
Chloride Electrical Storage Co., Lid	. 172 175
City & General Radio Co., Ltl.	256
Cleartren (1927), Ltd	22
	1010

nerow	anu	THE	-
Name Climax Radio Ele Cole, Ltd., E. K. Colvern, Ltd. Columbia Gramo		Sta	nd No.
Office on Redic El	half alaba.		01 00
Chimax Radio Ele	ectric, Ltd.	0.0	91, 92
Cole, Lta., E. K.	* * *	8, 9,	10, 11
Colvern, Ltd	h V		. 98
Colvern, Ltd. Columbia Gramo Cooks Wireless C	prone Cc., L	TG.	99, 90
Cooks Wireless C	io., Lt1.		223
Cossor, Ltd., A.	J 78,	138, 17	3, 174
Cooks Wireless C Cossor, Ltd., A. ( D.X. Coils, Ltd. Danipad Rubber Day, Ltd., Will De la Rue Co., L Dew & Co. A. J			262
Danipad Rubber	Co., Ltd.		219
Day, Ltd., Will			7
De la Rue Co., L	td., Thos.		260
Dew & Co., A. J Dithen & Sons,	,	26,	
Dithen & Sons,	Ltd., Wm.		15, 65
Donotone (Regd.	.) Loud Spea	tker. T	he
		26	8, 269
Dubilier Conden	ser Co. (19	25), Lt	1, 182 278
		18	1, 182
Dulcetto-Polypho	on, Ltd.		278
Dunbam, C. S			47, 49
Dunbam, C. S Dyson & Co. (W	orks), Ltd.,	J.	1
Eagle Engineering	ig Co., Ltd.		1 77 2, <b>27</b> 3
Eastick & Sons,	J. J	27	2, 273
East London Rul	bber Co.	27	4, 275
Econasign Co., L	td		238
Edison Bell, Ltd.			116
Edison Swan Ele	c. Co., Ltd.	14	9, 153
Ellison & Hillma	8.0		29, 39
Epoch Radio Ma:		Co.	218
Ever Ready Co. (	G R.), Ltd	12	9 .142
Faik Stadelmann	& Co., Ltd.		279
Fellows Manufac	furing Co.	LLR.	39. 33
Ferranti, Ltd			32, 33 71, 76
Flinders (Wholes			. 289
Fuller Accumula	ter Co. (1326	% Little.	. 70
Gamage, Ltd., A.	W	* *	258
			62
Garnett, Whitele	y & Co., Ltd		. 63
General Electric	Co., Ltd.	85, 86,	
			89. 90
Goldsman, J. L.			280
Graham & Co., 1	R. F		. 280
Graham Amplion	Ltd.	16	4. 187
	,	-	-,

Name	Stanl	No.
Graham Farish, Ltd	140.	141
Gramo-Radio Ampliflers Ltd		
The Gripso Co Grosvenor Battery Co., Ltd		227
Grosvenor Battery Co., Ltd	168,	237
Halcyon Wireless Co., Ltd	168,	171
Hardyson Radio, Ltl		153
Harlie Bros		277
Haleyon Wireless Co., Ltd. Hardyson Radio, Ltd. Harlie Bros. Hart Accumulator Co., Ltd.		28)
	turing	
Co., Lti. Hart Collins, Ltl. Henderson & Co., Ltd., W. J.		233
Hart Collins, Ltl		4.9
Henderson & Co., Ltd., W. J.		201
Hotday Bros., Ltd. Houghton-Butcher (G.B.). Ltd.	252,	253
Houghton-Butcher (U.B.), Ltd.	0.044	oar
242, 24	3, 244,	243
Hunt, Ltd., A. H		203
Huntly, Norman Igranic Electric Co., Ltd. Ilifie & Sons, Ltd. Inc. Radio Society of Great Brit	101	200
Igranic Electric Co., Ltd	101,	102
Time & Sons, Ltu	00	, 05
Inc. Radio Society of Great Brit	ain	200
Itonia Gramophone, Ltd J. R. Wireless Co		988
Yeakson Pros		07
J. R. Wireless Co. Jackson Bros. Jewel Pen Co., Ltd. Junit Manufacturing Co., Ltd. "K.N." Electrical Products, Ltd.		987
Innit Manufacturing Co T.td		207
Junit Manufacturing Co., Ltd. "R.N." Electrical Products, Ltd. Kalisky (Aldgate), Ltd., S. Kolster-Brandes, Ltd., 176, 17		254
Kalisky (Aldgate) Ltd. S	24	25
Kolster-Brandes, Ltd. 176, 17	7, 178	172
Langham Radio, Ltd		59
Lectro-Linx, Ltd. Lever (Trix), Ltd., E. J.		281
Lever (Trix), Ltd., E. J.	211,	212
Lissen, Ltd 18	4, 185,	185
Lithanode Co., Ltd	202,	232
Lock, Ltd., W. & T	202,	203
Lock, Atkinson Wireless		257
Loewe Radio Co., Ltl	293,	291
London Electric Stores, Ltd	293,	234
London Electric Wire Co. & S	mitns,	64
Ltd London Metal Warehouses, Ltd.		0.44
London Radio Manufacturing Co	Tid	110
Pourou wario wanniacturing Co	., Ltd.	112

	Name	Stanl	N
	M.P.A., Wireless, Ltd McMichael, Ltd., L. Mainten Manufacturing Co Ltd.		16
	McMichael, Ltd., L	101,	10
	Mainten Manufacturing Co., Ltd.		22
	Manufacturers Accessories Co. (1)	928).	
	Ltd. Marconiphone Co., Ltd. 7), 80,81,		23
	Marconiphone Co., Ltd. 7), 80,81,	82, 8	3,8
۰	Metro-Vick Supplies	148,	15
	Metro-Vick Supplies Mic Wireless Co. Montague Radio Inventions &	De	Ð
	Montague Radio Inventions & velopment Co	DU-	- 8
	Mullard Wireless Service Co., Ltd.	12, 00	, 0
	58, 117, 134, 135,	138.	13
	New London Electron Works, Ltd		6
	Odhams Press, Ltd., Proprietors of	fibe	
	"Broadcaster and Wireless Retai	iler 33	
	Oldham & Son, Ltd Ormond Eng. Co., Ltd	68	. 7
			12
	Ormond Eng. Co., Ltd. Pandona, Ltd. Paronssi, E. Parrs Advertising, Ltd.		22
	Paronssi, E. Parrs Advertising, Ltd.	A .	20
	Parrs Advertising, Ltd Partridge & Mee, Ltd.		20
	Partridge Wilson & Co.		98
	Perfectavox. Ltd.		11
	Perfectavox, Ltd Peto & Radford		10
	Peto Scott Co., Ltd 4	2, 43,	. 4
		169,	
	Prowse & Co., Ltd., Keith		22
	Prowse & Co., Ltl., Keith Pye Radio, Ltd. Ready Radio, Ltd. Radielle Co., Ltd.	160,	16
	Ready Radio, Ltd		9
	Radielle Co., Ltd.	C	00
	Radio Gramophone Development Radio Instruments, Ltd. 122, Radio Service (London). Ltd.	193	19
	Radio Service (London), Ltd.	120,	20
	Radio Service (London). Ltd. Redfern's Rubber Works, Ltd. Regent Radio Supply Co 1		4
	Regent Radio Supply Co 1	6, 17,	, 1
	Mees. Mace Manniacturing Co., Li	III	10
	Reproduction, Ltd		5
	Rolls-Caydon Sales		16
	Reproduction, Ltd. Rolls-Caydon Sales Booke Bros., Ltd. Royal Radio Co.		11
	Cal Fel Wireless Supply Co 144		97
	Royal Radio Co. Sel-Ezi Wireless Supply Co., Ltd. Selectors, Ltd.	102.	10
		2000	0

	Name Stand No	3
5	Selfridge & Co., Ltl 208, 299, 21: Sells Ltd	d
1	Sells Ltd	8
3	Sells, Ltd	1
	Six-Sixty Radio Co. (The Electron Co., Ltd.)	
3	Standard Wet Battery Co	3
4	Standard Wet Battery Co.       5         Stratton & Co. Ltd.       10         Sun Electrical Co. Ltd.       250, 25         Swift, Levick & Sons, Ltd.       24         Sylvex, Ltd.       23	7
3	Stration & Co., Ltd	3
3	Swift Laviel & Sons Ltd 94	â
1	Sylvex. Ltd 23	í
	Switt, Levick & Sons, Ltd. 23 Symphony Gramophone & Radio Co., Ltd. 199, 18 Telegraph Confenser Co., Ltd. 29 Television Press, Ltd. 24 Telsen Electric Co., Ltd. 1 Telsen Electric Co., Ltd. 25 Tracker Publishing Co., Ltd. 25 Tracker Publishing Co., Ltd. 25 Tranhonic Radio, Ltd. 28 Tranhonic Radio, Ltd. 18	٦
7	Ltd 129, 13	2
7	Telegraph Condenser Co., Ltd 24	3
	Television Press. Ltd 24	1
9	Telsen Electric Co., Ltd 11	0
,	Tonex Co., The	5
	Traileborg Fhonite Works Ltd	ķ
	Tranhonic Radio Ltd 16	Ġ
í	Truphonic Radio, Ltd 16 Tulsemers Manufacturing Co. 27	9
3	Tuesde f. Co	4
3	Turner & Co	g
l	William Committee & Dadi- Go	u
3	Universal Gramophone & Radio Co., Ltd	è
	Vandervell & Co Ltd C A 19	5
2	Verlay (Oliver Pall Control) 154 15	
2	Walten Co Tid	7
3	Voltron Co., Ltd	6
3	Ward of Goldstone, Mrd	4
3	Watmel Wireless Co., Ltd	i
	Webb Conlenser Co	
1	Westinghouse Brake & Saxby Signal	4
í	Co., Ltd	3
6	Whittingham Smith & Co 11	ä
	Wilkins & Wright, Ltd.       11         Williams & Moffat, Ltd.       22         Wingrove & Rogers, Ltd.       128, 13         Wireless Magazine       10, 2	5
3	Williams & Moffat, Ltd 22	9
1	Wingrove & Rogers, Ltd 128, 13	3
	Wireless Magazine 13.2 Wright & Wesire, Ltd 22	U
1	Yagerphone, Ltd.	A
		9

Stands 24 and 25. S. Kalisky

Stands 24 and 25. S. Kalisky (Aldgate), Ltd., 75 Aldgate High Street, London, E.C.3.

Here will be found a large number of component parts of interest to all constructors. A certain amount of clearing lines at reduced prices will also be of interest.

Stands 26, 27, and 28. A. J. Dew and Co., Ltd., 33 and 34, Rathbone Place, Oxford Street, London, W.1.
Although Messrs. Dew cater only for wholesalers, amateurs should find much to interest them in the complete range of receivers and accessories to be seen on these stands. Practically everything of interest to the radio trader is shown.

Stands 29 and 30. Messrs. Ellison nd Hillman, 123 and 125, Albion Street. Leeds.

Particular attention will be given to portable and all-electric mains operated receivers, in addition to a good show of loud-speakers and components, by certain prominent

Stand 31. The Benjamin Electric Ltd., Tariff Road, Tottenham, London, N.17.

The well-known Benjamin anti-microphonic valve holder with one piece springs, over three million of which have been sold, will be on view here. Earth-plates, battery switches and other types of efficient valve-

holder will also be -featured. special component will be the ball-bearing turntable for use with portable sets, the hinged and folding legs enabling the set to remain at the level on uneven ground. The legs can be folded up when not required.

Stands 32 and 33. The Fellows Manufacturing Co., Ltd., Park Royal,

Manufacturing Co., Ltd., Park Royal, London, N.W.10.

The Fellows exhibit will make a feature of a range of new Little Giant receivers. There will be two 5-valve portables, cabinet and horn loud-speakers, H.T. and L.T. eliminators, L.T. home-chargers, all-mains receivers and several new screened-orid sets.

Stands 34 and 35. Brown Bros. Ltd., Great Eastern Street, London, E.C.2.

Accumulator charging apparatus, receivers, mains units, and loud-speakers form the main exhibits on

Brown Bros. stands, which, it should be noted, are primarily for traders. Stands 36 and 37. C. F., & H. Burton, Progress Works, Bernard Burton, Progre Street, Walsall.

Stands 38 and 39. Iliffe & Sons, Ltd., Dorset House, Tudor Street, London, E.C.4.

Stands 40, 41, and 100, Universal Gramophone & Radio Co., Ltd., Ryland Road, Kentlsh Town, N.W.5. The Truvox range of radio gramo-

# COMPLETE GUIDE TO SHOW

# STAND Nos. 42-63

phones and loud-speakers will be on show on these stands. In addition, there is a demonstration room in the main gallery and special demonstra-tions at the Truvox West End show-

Stands 42, 43 and 44. Peto Scott Co., Ltd., 77 City Road, London,

On these stands will be found an On these stands will be found an excellent display of components and receivers marketed by this well-known concern. Messrs. Peto Scott specialise in the construction of receivers for all purposes, and the interest of all visitors should be centred on this display.


Stand 45. Bedford Electrical and Radio Co., Ltd., 22 Campbell Road, Bedford.

Stand 46. Redfern's Rubber Works
Ltd., Hyde, Cheshire.
Redfern's make ebonite for practically every radio need, and on this stand are to be found panels, coil formers of all kinds, ebonite battery boxes and handy gadgets such as rubber accumulator trays and loudspeaker mats. If you are a DX enthusiast you will be interested in the new Ebonart low-loss coil formers.

Stands 47 and 48. Messrs. C. S. Dunham, Elm Works, Elm Park, London, S.W.2.
Up-to-date receivers will form the

Up-to-date receivers will form the bulk of this exhibit. Last year's Simplicity Two, with many improvements, and an all-mains model of the same type will doubtless cause favourable comment. These can be supplied, fitted up in oak pedestal cabinets with a special cone-type speaker and will be shown arranged in this manner. There will also be the Homing Three, with single-dial control as with the above sets, a pair of excellent portables, a main's unit and a charger, incorporating the and a charger, incorporating the Westinghouse dry metal rectifier.

Stand 49. Hart Collins, Ltd., 38a, Bessborough Street, S.W.1.

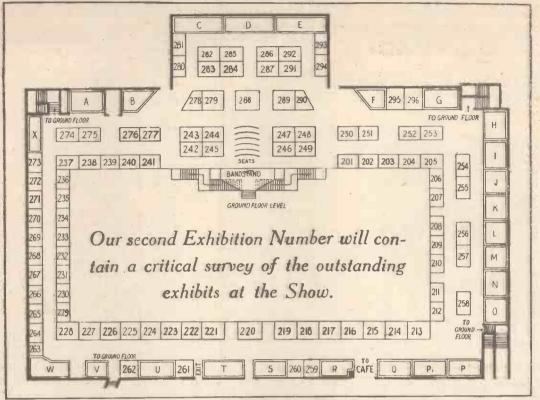


Stands 50 and 51. Burgoyne Wireless, Ltd., 34a, York Road, King's Cross, London, N.1.

"Will be showing a four-valve portable screen-grid model, using a pentode in the last stage, fitted with independent reaction and volume controls, a four-valve A.C. all-mains transportable, employing indirectly-heated valves, a straight five-valver, utilising a pentode in the last stage, and a Burgoyne speaker, already on the market. the market.

Stands 52, 53 and 54. Montague Radio Inventions and Development Co., Ltd., 117-119, Regent Street, London, W.1.

Incorporating the Montague quassi-constant reaction circuit, the Beet-hoven Standard Q.C.R. portable, of the attache-case type, using five valves will attract considerable attention.



THE GALLERY PLAN OF THE NATIONAL RADIO EXHIBITION

Stand 55. Reproduction, Ltd., 5, 6 and 7, Dysart Street Wilson Street, London, E.C.2.

The Rhapsody-Twin portable radio gramophone of new design will be prominently staged on this stand. A comprehensive range of normal-type Rhapsody-Twin radio gramophones, comprising battery and all-mains operated models, will be displayed in addition to the above.

was hitherto composed of two electrodes, is now supplied as one com-plete component which has simply to

plete component which has simply to be placed in the jar. The Star loud-speaker unit and the Wates test meters should also attract notice. Stands 58, 117, 134, 135, 136 and 137. Mullard Wireless Service Co., Ltd., Mullard House, Charing Cross Road, London, W.C.2.

Mullard, formerly only famous for

loud-speakers of all types and to suit all requirements. Bullphone units earned a good name for themselves many years ago and this reputation is reflected in the high quality of the present exhibits.

present exhibits.
Stand 61. Trader Publishing Co.,
Ltd., St. Bride's House, Salisbury
Square, London, E.C.
Stand 62. Gambrell Radio Ltd.,
Buckingham House, Buckingham
Street, Strand, W.C.2.
The remarkable Gambrell All-

# VISIT "A.W.'S" STANDS (Nos. 19 and 20)

Stand 56. Messrs. The Mic Wireless Co., White Horse Place, Market Street, Wellingborough.

Zampa new and improved moving-coil speakers, cone chassis, linen-diaphragm speakers, acri.il men-diaphragm speakers, aerial tuners and radio-grainophone amplifiers for A.C. mains operation will form the bulk of this exhibit.

Stand 57. The Standard Wet Battery Co., 184-188 Shaftesbury Avenue, London, W.C.2.

It is sometimes considered that the normal type of wet hattery is trouble.

normal type of wet battery is trouble-some to handle, owing to the pos-sibility of spilling its fluid and the messiness of the acid when the battery has to be taken to pieces for reconditioning. With a view to overcoming these difficulties, the Standard cartridge cell has been introduced and will be featured on this stand. Simpler assembly is allowed by the new method and the cartridge, which

Lithanode Unspillable Accumulator


RHES

valves, now manufacture many other useful accessories. A visit to these stands shows, in addition to the whole stands shows, in addition to the whole range of Mullard valves, components such as the Mullard loud-speakers, L.F. transformers, H.T. supply units, R.C.C. units, grid leaks, condensers, and so on. The Mullard demonstrates and so on. The Muliara demonstration room is an asset to those who want to hear good reproduction.

Stand 59. Langham Radio, Ltd., Exhibition Works, Wembley, Middle-

Langham sets will include the dual-wave Popular Five, with single tuning control, the Langham Blue, with terminals for gramophone pickup, and a long-range screened-grid four portable and transportable. A number of high-class radio gramo-phones will also be exhibited.

Stand 60. Bullphone, Ltd., 38 Holywell Lane, E.C.2. Here are to be found Bullphone



Westinghouse Rectifying Unit



C.A.V. H.T. Accumulator

electric Four is to be shown here. This set, which combines good selectivity and volume, is contained in an artistic mahogany cabinet. It is fitted with volume control and is easily adaptable for reproducing gramophone records. It can be equipped for use with both A.C. and D.C. mains

D.C. mains. Stand 63. Garnett Whiteley & Co.,

Ltd., Mill Lane, Old Swan, Liverpool.
Lotus sets and components are so
well known that this stand is sure to be popular. A number of high-performance 3-valvers, including an all-mains transportable set which can be obtained in oak, walnut or mahog-any, will attract special attention in the display of receivers. So far as components are concerned the list is so varied and comprehensive that it is difficult to do it justice in the


# COMPLETE GUIDE TO SHOW

# STAND Nos. 64-97

space available. Particular mention, however, may be made of the various types of condenser—logarithmic, differential and reaction—and of the excellent range of plugs, switches, antimicrophonic valve holders, dual-wave coils, control dials, etc.

Stand 64. The London Electric Wire Company and Smiths, Ltd., 7, Playhouse Yard, Golden Lane, Lon-don, E.C.1. Reductions in the company's

prices for certain components are



An example of a Carrington Cabinet

announced. There will be featured the whole range of coils and components as marketed during last season, except that the number of Q coils will be limited to three types, namely QAT, QSP and QSG. The first is a recent pattern of dual-wave coil and is suitable for various types of circuit. It may be used as a lain agrial coil omitting reaction, as plain, aerial coil omitting reaction, as a magnetic reaction on a Reinartz aerial coil, or as a tuned anode coil for S.G. circuits. There are also to be two interesting absorption wavetraps and a varied display of accessories of other kinds.

Stand 66. Whiteley, Boneham and Co., Ltd., Nottingham Road, Mans-field, Notts.

The initials W and B are connected chiefly, in amateurs' minds, with valve holders and loud-speakers. In the first-mentioned component, developments have produced the W.B. five-pin valve holder for A.C. valves. The W.B. cone loud-speaker unit is incorporated in the cabinet loud-speakers, also displayed, but the unit may be purchased separately by those who want to make their own instruments. The range of cabinet loud-speakers is very complete and mention must be given to the Lodestone loud-speaker design by our Research Consultant, Mr. W. Lames, and made to his specification. In the first-mentioned component, James, and made to his specification.

Stand 67. The New London Elec-tron Works, Ltd., East Ham, London, E.6.

Introducing a new line, namely Electron indoor-aerial insulator pins, this display is also featuring a 50-ft. aerial for experimental purposes, as recommended by the B.B.C. for use in conjunction with Brookmans Park.

Stands 68 and 70. Oldham & Son,

Ltd Denton.

A very full range of H T. and L.T. accumulators is on show here and no amateur should have any trouble amateur should have any trouble in choosing a battery to suit his requirements. Oldham accumulators incorporate several novel features which make for longevity and easy maintenance. Recently, too, Oldham have introduced mains chargers for accumulators, so that amateurs can keep their accumulators always in tip-top condition. Stands 69 and 71. Siemens Bros., and Co., Ltd., Woolwich, S.E.18. As might be expected, batteries to

As might be expected, batteries to suit every need can be found on these two stands. There are H.T. batteries, of every type, L.T. dry batteries for those who cannot conveniently use accumulators, handy little grid bias batteries which can be fixed in the receiver itself, super-power batteries and Leclanche cells for every phase of radio power supply. Crystacel L.T. accumulators of the glass cell type will be included, which can be obtained in the dry-charged state. Two high-class testing instruments will be shown and these should not be missed by those who are fitting out. will be shown and these should not be missed by those who are fitting out their radio laboratory. All set users will be interested in a booklet which is being given entitled "Inside Knowledge." This deals with the technicalities of dry batteries in which field Messrs. Siemens are, of course, acknowledged experts.

Stand 72. Arthur Preen & Co., (Formo), Ltd., Crown Works, Cricklewood Lane, London, N.W.2.

wood Lane, London, N.W.2.
Formo components are, of course, formo components are, of course, familiar to all amateurs, and here are to be seen some of the best known, including the handy Formodenser (which figures largely in "A.W." receivers), the Formo transformer, log condenser and anti-microphonic valve holder. There is no doubt but that comething in the Formor reases will condenser and anti-microphonic valve holder. There is no doubt but that something in the Formo range will interest every constructor.

Stand 73. Aeonic Radio, Ltd., 90 Regent Street, W.1.

Aeonic is a name which one always associates with portable receivers and a large number of partables are on show at this stand.

show at this stand.

Stand 75. Fuller Accumulator Co. (1926), Ltd., Woodland Works, Chadwell Heath, Essex.

Accumulators for all purposes and in connection with the power supply, for every part of a receiving set are to be found on this stand.

Stand 77. The Eagle Engineering
Co., Ltd., Eagle Works, Warwick.
Warwick Junior portable receivers
are to be shown in two models, one
being a 4-yalve model using a pentode
valve in the output stage and the
other a five-valver employing 2 L.F. valves. The Warwick radio gramo-phone, incorporating the above type of set, and the new dual-wave Warwick,

Stands 78, 138, 173, and 174.

A. C. Cossor, Ltd., Cossor House,
Highbury Grove, N.5.
Cossors having recently introduced
a new series of valves there is, as
might be expected, a gigantic display
of the whole range on these four
stands. The Cossor range includes a
valve for every purpose and for valve for every purpose and for every type of set, and the keenest attention should be paid to the latest products of this immense concern.

Stands 79, 80, 81, 82, 83, 84. The Marconiphone Co., Ltd., 210-212, Tottenham Court Road, London, W.1. Apparatus shown in this imposing display will comprise receivers, loud-

speakers, mains units, valves, bat-teries, accumulators, transformers and public-address apparatus. The receivers will include Model 82, an eight-valve frame-aerial super-het, with dual wavelength range, single tuning dial and remote control of volume. Model 35 is an excellent

valver, with a switch for dual range a six-valve long range and an eight valve Supersonic heterodyne model valve Supersonic heterodyne model. The Gecophone all-electric display shows a two-valver and a three-valver, both being suitable for 20-260 volt A.C. mains. Several excelent screened sets and portables will likewise be featured. Loud-speakers, transformers, Osram valves, condensers, and a complete range of standard components will make the company's stands a centre of attraction pany's stands a centre of attraction.



Ferranti Ciaema Amplifier

Stands 91 and 92. Climax Radio Electric, Ltd., Haverstock Works, Parkhill Road, N.W.3.

Many Climax components are to be found here, including the popular Climax H.F., L.F., and power chokes, wire-wound resistances and other components for making mains climinators. Complete mains eliminators are also to be found, together with earth tubes, loud-speakers, lightning arrestors and other well-known Climax accessories.

Stand 93. Ready Radio, Ltd., 159 Borough High Street, London, S.E.I. Ready Radio make a number of

Ready Radio make a number of components which appeal to all listeners and the display on this stand will therefore be of great interest.

Stands 94 and 96. Columbia Gramophone Co., Ltd., 92 Clerkenwell Road, London, E.C.1.

Interest at this stand centres on the Columbia five-valve portable and the radio table model 304. This latter is a luxurious all-mains receiver incorporating three screenedreceiver, incorporating three screenedgrid valves. As might therefore be supposed, it is capable of putting up a most satisfactory performance. It desired, it can work from either A.C. or D.C. mains, though batteries can be provided if no mains supply is available.

Stand 95. Turner & Co., 54, Station Road, New Southgate, London,

Tunewell dual coils for use with the Threwen dual cons for use with the Clarion S.G.3 circuit will be of spenal interest to Amateur Wireless reade so There will also be coils of this per for the Broadcast Picture 4 and the DX2, among other circuits. Tunewell two-pin plug-in coils are well-known for their sturdy construction and for the good results they give—a full range of these will be shown. Coil formers and bases, chokes, etc., will complete an attractive stand.

Stand 97. Jackson Bros., 72 St.
Thomas Street, S.E.1.
J. B. condensers need no introduction and on the J B. stand it is possible to find a condenser to suit every need. There are condensers for broadcast sets with slow-motion and

SHOW GUIDE CONTINUED ON PAGE 352

# THE A.W. SETS DESCRIBED IN THIS ISSUE ARE ON VIEW ON STAND Nos. 19 and 20

Stands 74 and 76. Ferranti, Ltd., Hollinwood, Lancashire.

Numerous new lines characterise the display on these stands. Prominthe display on these stands. Prominent among these may be mentioned two new moving-coil speakers, Types SA1 and SD1. The first is for use on A.C. supplies of 200-250 volts and incorporates a valve rectifier, the second, being for use on D.C. mains, does not include the rectifier. Improvements and additions have been made to the range of Ferranti transformers, eliminators, condensers. been made to the range of Ferranti transformers, eliminators, condensers, chokes, etc., and these will be displayed together with the new Ferranti anode feed units. The lastmentioned have been designed to simplify the well-known Ferranti anode-feed system and have been designed in two types. The first consists of a resistance and clip on a moulded base embodying the requisite 2 mfd. condenser; the second is provided with three resistances and condensers. The new Ferranti allmains receiver, Model 31, using a similar circuit to that of the Ferranti S.G.3, and the S.G.3 in kit form S.G.3, and the S.G.3 in kit form will also be on view together with other interesting products.



A Reed Type Celestion Speaker

instrument with a screened-grid instrument with a screened-grid valve detector and a transformer-coupled L.F. stage. It is fitted in a mahogany cabinet with a sloping front and its controls are mounted on an antique copper escutcheon, which prevents any possibility of hand capacity effects. The set is of the dual-wave type and can be operated either from batteries or A.C. mains. Among other sets shown will be a six valve frame-aerial receiver, Model 61, a moderately priced portable five-valver, Model 55, and a high-performance three-valver, Model 39, using one S.G. stage, detector and pentode or power valve.

stands 85, 86, 87, 88, 89, and 90. The General Electric Co., Ltd., Magnet House, Kingsway, London, W.C.2.
One of the fullest displays in the exhibition will make a feature of several new receivers, both battery and all-electric types having received their mead of attention. The Gecophone two-valver, for use with batteries, is fitted with single dial tuning and can be adapted for gramophone amplification. In this class are to be included a screened-grid three-



The Varley Resistance capacity Coupler



# FVER READY

REGD. TRADE MARK

# BRITAIN'S BEST BATTERIES

WHETHER your first consideration be simplicity, convenience, efficiency or cost, you will find that Ever Ready Dry Batteries are unequalled by any other source of current supply. The complete range of sizes and capacities, covering every standard requirement, enables you to ensure the utmost economy in working.

All Radio Enthusiasts must see

# STANDS Nos. 139—142

NATIONAL RADIO EXHIBITION OLYMPIA SEPT. 23-OCT. 3



perpendendarionacionischemischemischementer en perpendenden perpenden en et et et et et et et en en en en en e 

# Now See the Complete BOWYER-LOWE Range for 1929-1930

New models! Improved sets! Greater values! Receivers and components for every purpose, widely comprehensive in price, all backed by the Bowyer-Lowe reputation for highest technical efficiency.

Ask your Wireless Dealer about the Bowyer-Lowe range of Sets and Components, or write to Headquarters for illustrated literature.

STAND NO. 130 & 131.



£10 including values & royalties.


# THE PENTOVOX 3.

The finest set of its kind on the market, yet lowest in price. Using a screened grid H.F. valve and a Pentode amplifying valve, it is notable for purity, selectivity and volume. Wavelength ranges are 250/500 metres and 1,000,2,000 metres. Now improved in detall and appearance but reduced in price. List No. 362 £10 including valves and royalties.



# **GRAMOPHONE PICKUP**

A scientific instrument giving an entirely new beauty to records. Absolute fidelity of reproduction obtained, the design being fested to give bass and treble their true values. List No. 365, Special Track-arm for Pick-up, 10/-.



# PORTABLE 5.

The latest addition to the Bowyer-Lowe range, this. set establishes a new standard among portables. A wonderfully efficient production at a moderate price. List No. 363, £16. 16s. including valves & royalties.





A combination of the famous Bowyer-Lowe Screened Vox Populi 3 and an Electrical Reproducing Gramophone. Gives perfect reproduction of radio and gramophone music. Prolongs life of records. List No. 374, Battery Model, £39 Mains Model D.C. ... £56 Mains Model A.C. ... £56 Including valves and royalties.



## PENTOVOX.2

A two-valve receiver using the Pentode valve. Wavelength ranges are 250/500 metres and 1,000/2,000 metres. No. change of coils. List No. 329, £6. Ss. Including valves and royalty.



# JUNIOR CONE REPRODUCER

A thoroughly efficient speaker, giving clear and faithful repro-duction, and selling at a very attractive price.

List No. 375 ... 35/-

All Bowyer-Lowe Sets and Loud Speakers can now be obtained on generous hire purchase



London Showrooms:

ASTOR HOUSE, ALDWYCH, W.C. 2 Head Office & Works:

Radio Works, Letchworth, Herts.

, p. 1911 paracipa 

L.4920 60 volt



he little extra

The latest development in Radio! The NEW H.C. Cell—the product of an entirely new manufacturing process-reaches the peak of perfection in battery achievement. It gives added purity and maintains a smooth-and effortless power for an abnormally long period. Fitted with super grip screw terminals for perfect contact.


means a big saving in the long run



# L.4922 18/6 100 volt 18 WITH GRID BIAS **TAPPING** IRELESS L.4921 SUPER CELL TYPE L.4903 BATTERIES 66 volt ...... 21/-GRID BIAS BATTERIES L.6095 ... 6 volt ... 1/6 L.6096 ... 9 volt ... 1/3 L.4908 ... 16½ volt ... 3/6 Write for folder No. L.5237.

See them at Olympia, G.E.C. Stand Nos. 85-90.

The CLARION CLARION **ALL-MAINS 3** 



HIS cabinet is specified for the Clarion All-Mains Three described in this issue.

Although it is designed specially for this receiver, it is suitable for any All-Mains model of similar type, since it provides ample space for the complete receiver and mains unit in the one cabinet.

This Clarion Cabinet, like all Clarion products, is solidly made throughout by skilled cabinet-makers; only thoroughly seasoned timber is used, and all joints are properly tongued and grooved.

This Clarion Cabinet is available either made up or finished ready for assembly.

If your dealer cannot supply, send us your order and the cabinet will be despatched per return, C.O.D.

# CLARIC

(B. Sewell, Jnr.)

MANSFORD ST., LONDON, E.2

Telephone: Bishopsgate 6371

ESTABLISHED OVER

FIFTY

YEARS.


THE NATIONAL RADIO

EXHIBITION

OLYMPIA (NEW)

CENT 22 OCT 2 11 ALL 10 10 11 ADMISSION 1/6 DAILY TUESDAY SEPT. 24 & OCT. 1 UP TO 5 P.M. 2/6 DRGANISED BY THE RADIO MANUFACTURERS' ASSOCIATION

# BOTH LOOK ALIKE BUTONE RUNS LONGER



SUPERIOR (Single Capacity)

. 9 v. - 1/6 66 v. (with G.B. Tappings) 7/11
63 v. - 7/6 99 v. - 11/9
66 v. - 7/1 108 v. - 12/9

SUPREME (Treble Capacity)

50 v. \( \sim \frac{13}{6} \)

63 v. \( \sim \frac{14}{3} \)

# BUBILIER BATTERY

DUBILIER CONDENSER CO. (1925), LTD., Ducon Works, Victoria Road, North Acton, London, W.3. Two clocks—both similar to look at, both fulfilling the same purpose. But one is an eight-day timepiece whilst the other will run for only 30 hours.

The New Dubilier H.T. Battery is not merely another battery just as good as others, but one that has definitely a longer working life.

Dubilier realised the need for a longerlived battery. After months of research and experiment they have produced one.

You can read about it in the booklet—
"A Bit about a Battery"—which you can get free on request. You can best prove its claims by using one in your set now.

Visit us at STANDS Nos. 181 and 182, Radio Exhibition, New Hall, Olympia.

В.



BUILD YOURSELF-



Gets Concerts from all Europe!

Works from your

Build it yourself in an evening!

A real Musical

Instrument!



 $-\Delta$ YOU'LL SET PROUD BE OWN! TO



T last the standard of home-built Receivers nas been raised to that of factory-built Sets-by the makers of the World's finest loud speaker.

Look at this wonderful new Brown Receiver. A handsome Set—in rich mahogany or oak cabinet—it gives you concerts from all Europe! Amazingly selective—cuts out local station at will—the ideal Set for the new B.B.C. Regional Scheme which will put old Sets out-of-date. It is self - contained too - batteries,

accumulator and loud speaker contained in the cabinet. Or - if you prefer it - you can build it without the loud speaker - and either model can be made to work from your electric light. Finally, its tone is purer and its volume is greater than any previous home-built Set. And you can build it yourself—even if you have never made a Set before!

Now—read on below, decide which model you will build and hear it at your Dealer's.

## Models - Battery or Electric Mains Use.

Types "A." and "A.M." - As illustrated - with Types "A." and "A.M." — As illustrated — with Brown Loud Speaker tested and assembled in cabinet. Type "A" has space for batteries and accumulator. complete kit of parts, less valves, batteries and accumulator, but including coils for 200-550 metres, price £12. Type "A.M.," as type "A." but for A.C. or D.C. Mains operation, price £20.

Types "B" and "B.M."—Similar to types "A" and "A.M." but without loud speaker. Kit of parts for type "B," less valves, batteries and accumulator, but including coils for 200-550 metres, price £9. Type "B.M.," as type "B" but for A.C. or D.C. Mains operation, price £17.

Extra coils for 900-2,000 metres, 17/- extra.

# FREE!

The four models of the wonder-ful Brown Receiver are more fully described in an illustrated Folder which you can obtain free from your Dealer or direct from—

S. G. Brown, Ltd., Western Avenue, N. Acton, London, W.3



You can pay as you listen!

Any of the four types of the Brown Receiver can be obtained on easy monthly payments. Ask your Wireless Dealer for Folder giving full details of our "pay as you listen" system.

522 (CA)

spc

# On Your Wavelevek!

Winter Joys

FOR obvious reasons, the approach of the long winter evenings does not have the same depressing effect on the wireless man as it does on the ordinary man in the street. For the same reasons, the wireless manufacturer permits himself to smile at this time of the year. And the smile grows broader than ever at the commencement of the period of the Radio Exhibition, particularly if he has something new and startling to show in receiving sets and components. Well, what is going to be the "rage" of this year's Exhibition?

# One Dial

The one-dial, one-switch set is going to be "the thing." Hitherto, the complication of the high- and low-wave tuning range has retarded the progress of one-dial receivers in this country, but I hear of several sets of this type which will be "featured" (horrible word!) at the Exhibition. In America, one-dial sets are the rule rather than the exception, largely owing to the fact that the broadcasting wavelengths are limited to between 200 and 600 metres. Secondly, I anticipate the more general use of the moving-coil loud-speaker, which will be cheaper and more reliable than ever. Elaborate cabinets for moving-coil loudspeakers will be seen, too, but these I do not regard in the light of a step forward. The square "fire screen" type of baffle board may be a little inconvenient, but it is certainly free from that unpleasant "boxy' effect frequently heard when a moving-coil loud-speaker is mounted inside a cabinet.

# Portable Sets

It is extraordinary the way portable sets have "caught on." There are many excellent portable sets now available, and from time to time AMATEUR WIRELESS has published details of tried and tested portables for the amateur to construct. But never has it been guaranteed that the portable will "reach out" and give as good quality as the orthodox type. It stands to reason that the limited amount of space available is insufficient for large batteries or movingcoil loud-speaker. Moving-coil loudspeakers are out of the question for portable work, anyway. Just imagine attempting some portable set reception on the top of Snowdon, carrying with one a movingcoil loud-speaker, portable set with heavycurrent filament valves, high-capacity L.T. accumulators, and 400 volts of accumulator H.T.

# Television—Cause for Congratulation

The recent announcement that at long last the B.B.C. and the Baird Television Development Co., Ltd., have come to terms concerning the broadcasting of television is a matter for mutual congratulation on both

sides. It may be remembered that the Baird Company some time ago declined an offer of three one-quarter-hour periods a week without guarantee of continuity of broadcast, but as a result of the mediation brought to bear by the Post Office this offer was substantially increased to five half-hour periods per week. Obviously, this is really all too short a time to satisfy the desires of the large proportion of listeners who now wish to become acquainted with the art of "seeing-in."

However, we must be thankful for small mercies, and in any case this step marks a turning point in the history of television as far as this country is concerned. Germany is already turning her hand to production, so it will be interesting to see which country ultimately takes the lead in the commercialisation of television. Not only readymade receivers will be in demand, but home constructors, alive to the fresh opportunities now afforded for their display of skill in making up the machines, will seek fordetails.

# Progress in America

In America there are a large number of television experimenters, but up to the present most of the results are desultory. Parts for the home constructor have been on sale in the U.S.A. as in other countries, but a "pukka" commercial machine has not been available to the public, and undoubtedly this fact hinges on the all-important question of automatic synchronising.

# Talking Films—What Next?

The agreement between the B.B.C. and the Baird Company has followed quickly in the wake of the tele-talkies demonstrations which have been going on for the past three or four weeks at the Baird Company's In many laboratories in Long Acre. quarters it has been held that the entertainment value of a silent film is not very high, and in consequence Baird rapidly developed a transmission of picture and speech combined on one film. Both voice and picture depend for their "transformation" upon the photo-electric cell, but whereas the former was worked direct through the medium of the narrow speech strip running down the edge of the film, the latter called into play the familiar scanning disc to break it up into light spots to be handled adequately by the cell.

# NEXT WEEK:

A
CRITICAL SURVEY
OF THE
EXHIBITS

# Real Television

George Robey as the blushing bride is the film featured at the demonstrations. It may be recalled that Mr. Baird in his earlier experiments tried the silent film alone, but after achieving success in that direction he turned his energies and inventive genius into real television channels, being convinced that although film work was easier, the televising of a living subject had greater potential value, and undoubtedly he was correct in his diagnosis. However, the mere idea of a choice between television proper, tele-talkies, silent films, colour television. stereoscopic television, daylight television. noctovision, and phonovision opens up an avenue of delight to those who have felt they were heading for a cul-de-sac as far as ordinary listening was concerned.

# Does the Pentode Pay?

In a recent issue of AMATEUR WIRELESS I was taken to task by a correspondent who maintains that there is no very great saving in having one pentode L.F. stage against two fitted with three-electrode valves of the more generally seen type. "According to my reckoning," he says, "a two-valve pentode set cost only sixpence less than a three-valve set giving the same volume." I take it that he means in the one case a set incorporating a valve rectifier and a pentode and in the other a detector valve followed by two L.F. stages.

# Comparisons

Here is my reckoning for the two. In both, the aerial, grid, and reaction coils. with their condensers, will cost the same and there will be no difference in the price of the detector valve, including the coupling of the first L.F. valve. In the pentode set we require, therefore, one valve holder at, say, 2s., one resistor at 1s. 6d., and one valve at 22s. 6d.; total, £1 63. Now for the two L.F. stages. A pair of valve holders of the same class comes to 4s., a pair of resistors to 3s., a first-stage L.F. valve at 10s. 6d., a super-power valve in the last holder 15s.; total, so far, fi 12s. 6d. We must have a super-power valve, since this is the only triode type which will handle the same volume as the pentode.

But we have not yet finished with the expense. In a two-stage L.F. set there must be a coupling of some kind between the first and second L.F. valves. If we allow as little as 135. 6d. for this, the saving on the pentode works out at a whole Fisher, which is certainly not to be despised in these days. Either set will require a filter circuit or an output transformer, and this will cost no more for the pentode than for the tricde outfit. There will be a small economy in running costs, since the two filaments of the pentode set will

# On Your Wavelength! (continued)

the other and slightly less H.T. current will be consumed by the former than by the latter.

# The Next Point

Our correspondent, too, is clearly not a believer in putting all one's eggs into one basket. "If the pentode burns out," says he, "the cost of replacement is 25s. against 15s." True, but placing your hand upon your heart, dear reader, just how often have you known a valve come to an end by burning out? I don't want to exaggerate, but I must have had many hun dreds of valves through my hands in the course of a long and exciting wireless career. I can remember an old brightemitter or two burning out, but such a thing has never happened to me or to anybody else I know with dull-emitters. By burning out I mean, of course, the giving way of the filament in the ordinary course of operation, and not a firework display due to a short-circuit or a wrong connection made in a moment of madness. That sort of burning out has been known to occur, but it becomes absolutely impossible if one connects the batteries negative to negative and fits safety fuses in the H.T. leads.

# - and Another

And there is one little point that this correspondent has, I think, overlooked. If

he is referring to a burnout of that kind it would affect the pentode and one other valve in the one case (costing 10s. 6d. plus 22s. 6d. equals 33s.), and in the second case three triode valves (costing 15s. plus 10s. 6d. plus 10s. 6d. equals 36s.). On the whole, I think the odds are quite distinctly in favour of the pentode combination.

Safety First

Talking of fuses reminds me that I have used safeguards of this kind for some time now and that (here I touch wood firmly) I have

never had an accident with my valves since they were installed. In these days of screening the provision of suitable fuses is, I think, an absolute necessity. In the set we have large areas of metal all connected to L.T.-, and there are a thousand and one opportunities of causing a short that may damage the batteries even if it does not injure the valves. Here is my own simple system, which works admirably. First of all the L.T. battery. I remove one of the lead connecting strips between cells and put in its place a piece of fuse wire guaranteed to blow at 2 amps.

take rather less current than the three of This allows a good margin for ordinary working, and even a direct short will do no damage to the accumulator. Every now and then the fuse wire should be renewed, but if it is kept well vaselined it does not seem to suffer much from corro-

# H.T. Fuses

High-tension-battery fusing is done with flashlamps, one being used in the H.T. negative lead and one in each positive lead. The best, kind of bulb to use is one designed for low voltage-say, 2.5 or 3, and intended for a current of about .2 ampere. The resistance of the filaments of these bulbs is not excessive and its presence certainly makes no difference to the working of the set if decoupling resistances are used. A filament designed for .2 ampere generally blows instantly when current reaches about double that amount and valves suffer no damage.

# A Convincing Test

Once or twice, to convince doubting friends, I have put a brand new valve into a holder and have deliberately blown a fuse by making a short. Curves of the valve taken before and after this treatment showed no difference whatever. An ammeter placed in circuit with the valve filament shows that the overload when a short-circuit is made never reaches any serious figure and that the fuse blows so

most afternoons during the week 2LO and 5XX are silent from two o'clock until four, whilst 5GB does not open up until 3.30 p.m. And this, too, during the holiday month, when people like to use portable sets out of doors on fine days and indoors on wet ones. Why there should be these gaps during the afternoons I do not understand, and I am quite sure that it is not to the general advantage that they should exist. A good deal of shopping must be done between 2 and 4 p.m., and it is pretty hard lines on the retailer who cannot give a demonstration of his wares. We ought, I think, to press for a better service and to see that we get it.

# The Advertising Question

Foreigners hold that we Britishers are about the most inconsistent people on the face of the earth Though, of course, we stoutly deny the allegation, there is, between you and me, quite a lot in it. I mean to say that we are proud of boasting that no advertising is ever allowed to form any part of our programmes. It would never do-would it?-to have anyone providing free programmes so that his products might be advertised. You agree with me that it is simply not done? Now we come to the delightful inconsistency. On a good many occasions during the week we are treated to canned programmes of gramophone records and always the announcer is most careful to give, in addition

> to the title of the record; its number and the name of the company that manufactures it.

> Am I wrong in supposing that the records are sent in free "review," just as books are to newspapers? Would it be wrong again to suggest that the gramophone company could receive no better publicity than that obtained from the broadcasting of their records? Myself, I have not the slightest objection to a reasonable amount of advertising if it leads to better programmes.

# Big Gift Number of IRELESS MAGAZINE

The October Issue, 1/-, on sale on September 20th, will contain

A FULL-SIZE BLUEPRINT of the "A.B.C. Two," the components for which cost under 55/-:

A BROADCAST IDENTI-FIER AND STATION LOG: printed in two colours on white card.

112 pages, including 12-page supplement in colours-45 Features-3 other sets described.

GET A COPY BEFORE YOUR NEWSAGENT HAS SOLD OUT

quickly that insufficient time elapses for any real harm to be done. It costs only a shilling or two to provide both L.T. and H.T. batteries with fusing arrangements, and the cost is well worth while, in view of the excellent insurance that it offers.

# Shorter and Shorter Hours?

Recently I commented on the poor showing that our home stations make with regard to the number of hours' service given during the day when compared with those in the United States. Matters are even worse at the moment of writing. On

# A Suggestion

Now, obviously, every company using the microphone in this way will want to put on the best possible programme, and the result is that some of the very finest items over there are provided in this way. I think myself that if the same kind of system were introduced over here it would go very well. A first-rate programme with stars of the first magnitude for one hour a week could be provided at far less cost than a whole page advertisement in a big THERMION.

# PACAGO DE SER DE a de la compación de la compac

Is there a Best Set? This a question that every listener asks and below W. JAMES indicates what is the best type of receiver for your requirements.

SHOULD not like to say how many. types of sets there are in use to-day. There must be several hundreds, and I suppose that when their owners first

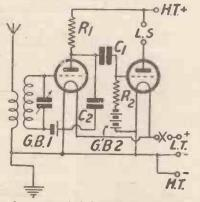
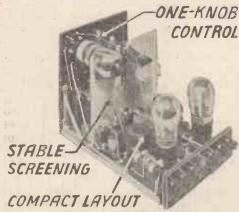


Fig. 1a. A good circuit for the local station

obtained them they considered them the best for their own particular purposes.

It is therefore quite impossible in a few words to describe more than a few receivers that might be reckoned the best in their own class. What I shall do, however, is to describe a few sets for certain purposes.

There is, to commence with, the listener who lives within a few miles of a broadcast-



The "Listener's Three," a particularly compact set (described in A.W. No. 347)

ing station who wishes to hear that station very well with a simple receiver, and not to bother with distant stations. The best set for this listener would have an anode-bend detector and a power valve with a resistance coupling, the circuit arrangements being shown in Fig. 1a.

ing station there would be ample strength for the anode-bend detector which would, best quality of reproduction is desired with therefore, rectify almost without distortion. the minimum of trouble. One may also claim that with a good resistance coupling there is very little distortion, with the result that the quality of the reproduction from this little twovalve receiver would be very fine. Ample high-tension and a good loud-speaker should be used. There is only one knob for tuning and a switch in the filament circuit.

# A Local-station Set

The circuit of Fig. 1a shows a detector grid battery, GBI, which must be adjusted to suit the high-tension, as well as the usual grid battery for the power valve, marked GB2. There is also an anode circuit condenser C2 of .0003 microfarad, a resistance RI of 100,000 ohms, a grid condenser CI of .005 microfarad and a grid leak of I megohm.

## LIST OF BLUEPRINTS OF A.W. AND W.M. SETS APPEARS ON PAGE

A modification which will give greater strength is indicated in Fig. 1b. I should call this a local-station receiver, and it will give excellent quality with the minimum CONTROL of tuning. Resistance Rt may be of 30,000 ohms, condenser C1 of .o1 microfarad, condenser C2 of .0003 microfarad and transformer T may have a ratio of about 4 to 1.

These two receivers may be run from high-tension dry batteries as their current consumption is small. I would naturally like to see them used with 160 or more volts, but this may not always be possible. They could, of course, be supplied with hightension from a mains unit and there is no reason why, with special valves, the whole set should not be run from the mains.

If I had to run a moving-coil or other good loud-speaker at ample volume and lived say 10 miles or so from a main station I would use a three-valve receiver of the type indicated in Fig. 2. This set has two resistance coupled stages with anode

As the listener is not far from a broadcast- filters and an anode-bend detector. It is an excellent local-station set when the

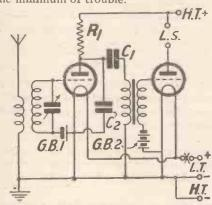



Fig. 1b. Another local-station circuit giving excellent quality

Three extra large capacity dry batteries should be used for high-tension or better still, a well-made mains unit giving the desired voltage. Reaction could be added to bring up the strength of a second station and a dual-range coil could be used. Notice that a potentiometer is employed as a volume control. The parts may have the following values: C.oor, CI.I, C2.I, C3 .0003 microfarad, R I megohm, RI 100,000 ohms, R2 50,000 ohms, R3 500,000 ohms, R4 20,000 ohms, R5 10,000 ohms. The various grid batteries should be chosen to suit the valves.



# "W. JAMES ON THE BEST SET" (Continued from preceding page)


push-pull stage would have to be fitted instead of the last stage indicated in the at least 160 volts.

OH.T.+ R5 R4 H.F. 180 V. CHOKE. 2MFQ R3 OL.T+ G.B. L.F. DET. G.B. 2

Fig. 2.—A suitable 3-valve circuit for working a moving-coil speaker

The tuning coils indicated in Figs. 1 and 2 should be well made in order to obtain reasonable selectivity. I should prefer Litz-wire coils and small primary windings.

All three receivers could be converted into sets capable of bringing in with good volume and quality of reproduction, two or three other stations by the addition of a single high-frequency stage. This stage would have to be tuned in order to provide adequate selectivity for the magnification.



The "Brookman's Three" an Ultra-Selective H.F. set described in the October issue of the "Wireless Magazine"

None of the three receivers is intended for long-distance work, but simply to provide good quality of reproduction.

If I wanted to listen to the distant stations as well as the local one and still put quality of reproduction first. I should use a set wired as indicated in Fig. 3. This shows two high-frequency stages, an anode- low-frequency stage is Fig. 3—A set incorporating this circuit would give good quality and bend detector and a single power stage. not very suitable for

If very powerful signals were required, a There is no reaction. Every valve is biased negatively, and the high-tension should be

This set will tune very well, and the three

condensers should be fitted with geared dials. One could gang the second and third, but it would hardly be safe to gang the three, when good coils are used. Resistance R is employed as a volume control. It is joined to the filaments of both shielded valves. Their shields are shown fitted with the usual stopping resistances RI and condensers C.

Complete shielding

maybe needed in order to

ensure perfect stability. A set of this description must not oscillate, and it will not do so when the parts are carefully arranged. Here again, special coils fitted with switches may be employed in order to cover both wavelength ranges.

The best set for distant stations and quite good quality of reproduction for ordinary purposes would have only one high-frequency stage, a leakygrid detector and a single power stage. Such a set, built with good parts, would bring in a number of stations, adequate selectivity and be easily tuned. This type of set

is very popular just now, but different designs result in widely different results.

Good high-frequency transformers must be used, and an aerial of moderate dimensions. I would naturally prefer to supply the filament current, grid bias and high-

tension from the household supply of electricity, for then a good power valve with, say, 180 volts high-tension could be used. Sufficient dry batteries to provide such a high voltage as this might be too expensive, but the best results cannot be obtained unless there is plenty of hightension.

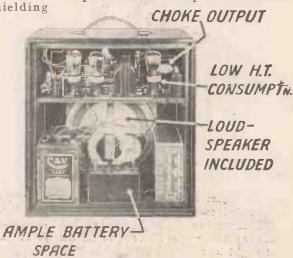
None of the diagrams show how an electric sound-box for playing gramophone records may be fitted and, indeed, a set having only one

this purpose. But when there are two stages, as in Fig. 2, very good results may be obtained, although one must remember that in order to improve upon a good gramophone it is necessary to employ as a minimum 180 volts of high-tension and a push-pull output stage.

I would prefer for my own use a more powerful amplifier for wireless and the gramophone, but this is only possible when a mains supply is available and the equipment is, of course, rather expensive

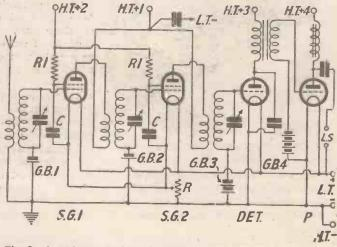
# Blueprint Service

For every published description of an AMATEUR WIRELESS receiver, there is available a full-size blueprint, giving panel and baseboard dimensions and layouts. These blueprints are most helpful to the home



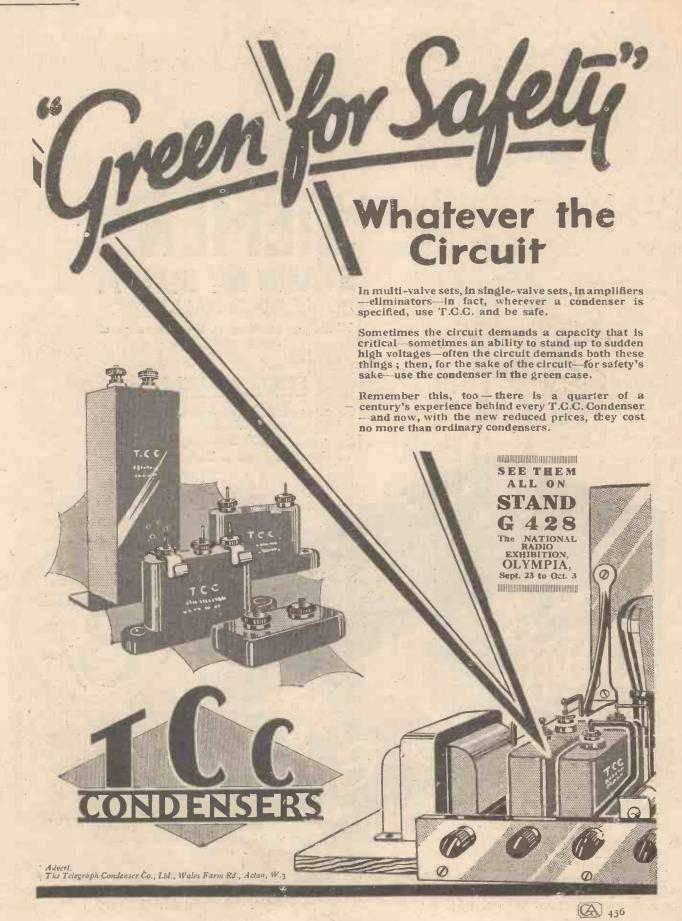
The "Holiday Portable"—an inexpensive and efficient portable. Described in "A. W." No. 365

constructor, and as a complement to the detailed descriptions. They can be obtained from the AMATEUR WIRELESS Stands. 19 and 20, at the Radio Exhibition, or from the AMATEUR WIRELESS Blueprint Department, 58-61 Fetter Lane, London, E.C.4.



bring in distant stations





# One or More



# Components

### SPECIFIED

In every NOTABLE CIRCUIT PUBLISHED during past year.


COMPACTNESS. For

and RELIABILITY UNEOUALLED. **EFFICIENCY** 

"1930" LOG (mid-line) CONDENSER




"1930" DUAL GANG CONDENSER



.00035 .00025 .00015

NOTE. .00015 Double spacing for Ultra **Short Wave** 





15/6 .0005

FORMO Patented INTERNAL NOISELESS "PIGTAIL" is incorporated in ALL FORMO CONDENSERS,

23/4

As mechanically and electrically perfect as the Formo Condensers of last season of which we had to treble anticipated production to meet demand.

The patented features are obtainable only in FORMO CONDENSERS. The method of construction is such that the amount of solid dielectric is reduced to negligible quantity.

The "Pigtail" passes through a central hole practically the full length of the spindle, and is securely fastened to the end bearing, which is integral with the Rotor Terminal. The means employed completely overcomes the noises associated with the generally used clock spring and similar loose external devices. The terminals are placed conveniently accessible. All brass parts are plated.

Small, Elegant, but robust condensers of perfect design and workmanship and of highest efficiency.

The patented constructional features of this Gang Condenser (obtainable only in Formo condensers) permittindividual adjustment of each condenser, thus enabling us to perfectly balance one condenser with another at all positions of the condenser movement, without destroying the flogarithmic curve. The usually employed method of balancing condensers is by a small auxiliary condenser. This method, however, corrects errors in one position of the condenser only, and as a result, the curve of the condenser is destroyed. By the Formo method, the gang when balanced in any one position remains correctly balanced over the whole scale.

### The Finest VERNIER DIAL

obtainable.

BLACK, BROWN.

MAHOGANY WALNUT.


MECHANICALLY PERFECT. POSITIVE BRASS CONTACT drive on SOLID BRASS SCALE ensuring smooth movement, with absolutely NO BACK-LASH. ROBUST in Construction and Trouble Free. SMALL. EXTREMELY ELEGANT. EFFICIENT. 3%

TUNING WITHOUT IRRITATING UNCOM-FORTABLE CROUCH OR STOOP.

As pictorially shown the scale and aperture are in-clined at an angle of 30° from perpendicular thereby permitting convenient un-obstructed view of scale without need to crouch or stoop.

Black, Brown Mahogany, Walnut (Black supplied unles: otherwise stipulated). (Centre knob nickel plated)

SHROUDED L.F. TRANSFORMER



FORMO-DENSOR

TWO RANGE TUNER

COMBINATION L.F. UNIT



The finest article of its kind on the market.

10001

Max, to Min. Price

:000005

First Grade BAKELITE including BASE PLATE Practically DUSTPROOF

.0003 £.,000025 .001 .0002 Price 1/3 :002 :001 H

Ref.



Price 10/6



"TRANSFORMER-CHOKE" -25/-"TWO STAGE" 30/-(Send for full details)



The First Shrouded
Transformer on the marke. Ratio 1-3 Price 8/6

- 2/-:3/-SEND FOR THE FORMO CO., CROWN WORKS, CRICKLEWOOD LANE, LONDON, N.W.2

2/-

2/-

2/-



AGAIN at Olympia

With the With the Salatolo U

# A BAD Filament WITHOUT "TENACIOUS COATING"

Reproduction from an untouched microphotograph showing part of the filament of a badly coated valve before use, showing a serious gap in the coating. A gap such as this starts the valve off in its life with a poor performance. The valve then prematurely fails.

See
OSRAM VALVES
at the
NATIONAL RADIO
EXHIBITION,
G.E.C.
STAND Nos.
85-90

A GOOD Filament

#### "TENACIOUS COATING"

This reproduction shows the coating typical of all OSRAM VALVES. Notice the absolute evenness of the coating. There are no gaps, the coating clings, so that the full benefit of the coating is maintained. The secret is the startling discovery of the scientific process of "TENACIOUS COATING."

MADE IN ENGLAND.

SOLD BY ALL WIRELESS DEALERS

IF you are unable to visit Olympia, write for "OSRAM WIRELESS GUIDE" (1929 Edition) SENT POST FREE

COATIN

Advt. of The General Electric Co., Ltd., Magnet House, Kingsway, London, W.C. 2

Don't Forget to Say That You Saw it in "A.W."

# HOUT FEAR OR FAVO

#### A Weekly Programme Criticism by Sydney A. Moseley

F course, cheers for the Schneider Cup Lost Pearls, "the farcical comedy," which affair was put together in a most palatable relay, which was done perfectly and thrilled the whole multitude of listeners. It is on such occasions as these that many who forget to pay their licence fees remember to fork up.

The Gershom Parkington Quintet con-



Lissenden's idea of Miss Babs Valerie

tinues to discourse music which, besides being refined and popular, is rendered in a ruly classic manner.

A recent programme of theirs included Ponchinelli's "Dance of the Hours," Liszt's "Liebestraume," Debussy's "Profigal Son," and Rachmaninoff's "Vocalise." If anyone asked me who, in my opinion, had the power to pacify our millions of varied listeners, I should refer them to the "Parkington Boys."

What a welcome they gave Solomon at the Promenade Concert. Few listeners will forget his brilliance in the "Concerto No. 1 in B-flat Minor," by Tchaikowsky.

It seems easy for Tommy Handley to get out of his element. This happened in

was silly and inconsequential. The music form. was so-so, and, as I have said, Handley was not the Thomas we know.

It's a funny thing. I mean, this A. J. Alan business. People who heard him for the very first time when he talked about the "19" Club say he is marvellous. On the other hand, those who heard him before, say he was dry. Personally, I could find little to write home about in this latest effusion of his. No doubt, it was because I'd heard him before. One soon gets used to his careful "care-free' manner, and then the paucity of real laughs becomes boring I think Alan reads better than he

Why take the trouble to S.B. a talk on "'Bird Migration" from Aberdeen at ten o'clock at night? There was a certain interest in Professor J. Arthur Thomson's talk, but why-oh, why-give us this sort of thing when we want an hour's good entertainment before turning in? I hate the idea of giving Professor Thomson the bird, for their habits (I mean the birds) are always interesting. But not at ten o'clock at night.

Gloria Swanson's surprise item was a surprise, inasmuch as we don't often have film stars singing to us across the ether!

But now we know that she can singand a film in which she sings is now on show. What a boost the film was given!

What is Greenhorn's idea in niding his identity? He has nothing to lose in revealing himself. Indeed, much to gain. This occurred to me some time ago, but I am not certain whether I said it before. I hope not. If I have, so much the better.

A first performance in England of "Flivver Ten Million" was described as a "joyous epic." Don't you believe it.

I liked Derek McCulloch's plantation programme, "Down in the Canebrake." The melodies were well chosen and the whole

I can see no reason for the artistes' names being kept dark. Each singer was good and every instrumentalist-particularly the banjoist-was tip-top. I rather fancy I could trace the identities of most of those concerned. But, anyhow, why this undeserved obscurity?

There is always something to enjoy in a programme which gives us extracts from the good old musical comedies-if only the memories which some of the tunes call up

Birmingham went one better in giving us a programme of the new and old together. To find such selections as The



An impression of Ernest Jones

Arcadians and The Desert Song coupled together was quite pleasing.

Listened in one lunch hour to the Piccadilly Hotel Orchestra, and could hardly hear what seemed an excellent repertoire because of the noisy diners. At the conclusion of a good selection I heard one solitary clap.

NE of the greatest calls this coming season is undoubtedly going to be for selectivity. When the new London transmitter starts operations many people who have hitherto been untroubled with the problem of selectivity will find themselves in the happy position of receiving too much signal strength. It has been suggested that residents within five miles or so of Brookman's Park will be able to light their houses from the signals from 2LO, but I do not think we need fear this just yet! The fact remains, however, that greater selectivity will be required than has been necessary in the past, and although the problem will affect London listeners only at the outset, the whole country will ultimately be subject to similar conditions.

#### Specially Selective

The present set is an attempt to provide a good all-round receiver suitable for use in various parts of the country. It has been designed to give good and efficient results under average conditions, while special provision is made for London listeners in the arrangement for obtaining special selectivity.

Sharp tuning can be obtained in a variety of ways, all of which depend upon the use of additional tuned circuits in some form or another. One method is to use an H.F. stage with efficient tuning arrangements. The second method is to use a coupled-circuit system similar to that employed in the "Hyper-selective Two," which was described in these columns a short time back. In the present receiver the extra "tune" takes the form of a wavetrap which can be cut in or out as required.

This enables us to build a very simple

and straightforward receiver -- a reference to the photograph and diagrams will illustrate this pointwhile the flexibility of the arrangement is good. For the receiver portion the straightforward detector, R.C. and trans for mer

arrangement has been employed, the only point of difference being that a relatively low value of anode resistance is used in order to obtain a high value of H.T. on the anode of the detector valve. This is necessary in order to prevent overloading of the detector on a fairly strong signal. Otherwise, the arrangement is conventional.

For the tuning coil, one of the new "Q" coils has been employed. These coils retain the properties of the older form of "Q" coil in that they tune to both wave bands in the most efficient manner and are astatic on the short-wave band, but

they have been reduced in diameter and size of base, the while efficiency has been materially improved. In addition, the



WHAT THIS REC

Ebonite

Resistar

Selectivity is not just a matter of cutting out other stations as well. On the standard Lond it was possible to receive Stuttgart (360 met from London which was working at the same artificial signal equivalent to the London Reg miles showed that this could be tuned out of of 50 metres only.

switching arrangement has been made distinctly simpler, so that the coil is in every way a vast improvement. Coils

The H.F. transformer coils, both for

OH.T+2 00027 OH.T.+/ MAX. 100,000 strips, 2 ir Resiston, l CHOKE 0003 meter (Li .0003-m Graham-E z-megol Graham-I -00035 (Lissen, 68.-2 0005 G.B.+ G.B-1

-0H.T.+3

which is known as the "QAT" coil. This coil has a coupled aerial winding which has been very carefully proportioned to give good results on both wavebands without any trace of short-wave interference; and it has the advantage of being distinctly more selective than the average types of

ordinary and screen-grid valves remain as before, but a further simplification has been effected in the matter of the aerial coil. In place of the various forms of aerial coil which were necessary with the eld type of coil it has been found possible to replace all of them by one simple coil,

Comparatively few components are required



EIVER WILL DO

panel, 16 in. by 8 in. and two by 2 in. (Becol, Raymond, Paxolin).

fd. variable condenser Burton, Cyldon, J.B., Lotus),

nfd. variable condenser issen, Cyldon, Lotus, Burton,

ns panel-mounting potentio-ssen, Igranic). terial coil (Wearite, Lewcos).

nti-microphonic valve holders & B., Lissen, Benjamin).

d. fixed condenser with (Dubilier, T.C.C., Lissen,

hm grid leak (Dubilier, Lissen,

nce-capacity coupling unit ,000 ohm anode resistance Dubilier, Graham-Farish).

equency choke (Lewcos. dio, Lissen, Peto-Scott).

Dub Parish).

a station. It must be possible to receive lon transmission, at a distance of 12 miles, res) at good strength without interference e time on 356 metres. A test made on the cional transmitter at a distance of 15 to 20 and a weak station tuned in at a separation

Thus, in itself, the tuning coil used for the circuit constitutes an aid to selectivity and in many cases this will be found to be sufficient without the use of any wave-trap. It is, indeed, the most selective, simple

LIST OF COMPONENTS (Camco, Pickett, Clarion).

Push-pull filament switch (Bulgin, Lissen, Benjamin, Trix).

Panel brackets (Ready-Radio, Bulgin).

Paxolin tube, 3 in. long and 2 in. diameter (Wearite, Atlas).

3 yards thin flex (Lewcoflex).

7. wander plugs marked H.T.—, H.T.+1, H.T.+2, H.T.+3, G.B.+, G.B.—1, G.B.—2 (Belling-Lee).

2' spade terminals, one red and one black (Clix, Belling-Lee).

Low-frequency transformer (Igranic, type J, ratio 6-1, Philips).

Four terminals marked Aerial, Earth, L.S.+, L.S.- (Belling-Lee, Eelex, Igranic).

1 oz. No. 30 D.S.C. wire (Lewcos). Baseboard, 16 in, by 10 in. (Pickett,

Pre-set condenser, .00027-microfarad maximum (Igranic, Formo).

Connecting wire (Glazite),

receiver that I have handled, particularly having regard to the fact that a dual-range coil is employed.

The reaction winding, by the way, is entirely separate on this new aerial coil, so that the reaction condenser may be arranged with its moving plates at earth potential, thereby avoiding any hand effects. Reaction will be found to be fairly uniform and quite smooth if the circuit is arranged as shown in the diagram given.

#### An Optional Wave-trap

For the benefit of readers who require the greater order of selectivity, more par-

ticularly London readers who wish to prepared for the regional scheme, the wave-trap may be added. This is mounted at the back of the baseboard in the rear of the tuning coil itself. The wave-trapitself is simple of construction and is arranged

to be brought into use by connecting flex leads to the various terminals. It is then a simple matter to find which particular setting suits the local conditions-when the receiver may be left with this adjustment for all normal working. The wavetrap itself is simple in construction, its principal feature being that it is astatic. The properties of the wavetrap may often be marred to a large extent, if the set is being used close to a local station, by direct pick-up on the coils themselves. Moreover, interaction may take place between the wavetrap coil and the tuning

> circuit, which again militates against the satisfactory operation of the device.

> In the present instance, pick-up is reduced to a considerable extent by the fact that, first of all, the "Q"


coil itself is astatic on the short-wave bands, with which we are dealing, while in the second case the wave-trap has been made astatic. This, coupled with the correct positio ning

of the coil as shown in the diagrams, results in a negligible interaction between the two and an equally negligible pick-up on the local station either on the wavetrap or on the tuning coil. This will apply, as far as can be ascertained from preliminary tests, even when Brookman's Park commences operation.

#### Selectivity Tests

Some details of the nature of these tests may be of interest. The idea of Brookman's Park has created a certain scare in some quarters and varying opinions were expressed as to what the signal strength really would be like. I felt that some definite information on the subject was highly desirable, and for this reason I arranged an artificial transmitter capable of supplying to another aerial a signal strength equivalent to that from Brookman's Park at varying distances, ranging from ten miles upwards. Elstree, by the way, is a little under ten miles; so that we. ourselves, were rather anxious to discover the relative seriousness of the new trans-

This oscillator had to be completely screened, all batteries and accessories being inside the case, so that the only outlet for high-frequency energy was via the coupling coil, which could be calibrated. In this way it is possible to control the signal strength at will and duplicate the conditions existing at any distance from ten to one hundred miles or more away from the regional transmitter. A dummy aerial was used, because the strength was so large that had it been coupled to an ordinary





#### "THE KNIFE-EDGE THREE" (Continued from preceding page)

aerial it would have caused serious interference with neighbouring receivers,


Actually the signal was applied to the dummy aerial consisting of a condenser and resistance, a 20-ohm effective resistance being assumed as representing average conditions, and the earth side of this aerial system was connected to earth: Under these conditions London could be tuned in on the set at a strength comparable with that obtained from a good foreign station on an outside aerial, the pick-up, of course, being on the earth lead. The artificial regional transmitter was connected up and set in operation on a wavelength of 395 metres. A 30 per cent. modulation was arranged by means of a gramophone amplifier and the strength obtained with the plain aerial system was shattering. This was under conditions corresponding to ten miles away. The detector overloaded so badly that two

tuning points were obtained, this being the well-known effect of a strong signal on the grid detector. The signal also extended all over the dial.

The wavetrap was then brought into

operation and tuned to the regional transmission. It was not possible to eliminate the signal completely, but it was possible to reduce it to a value which did not cause serious overloading, even when the

receiver was fully tuned in. On altering the setting of the tuning condenser the regional station could now be tuned out with a fair amount of ease, and the test consisted in seeing how easily London



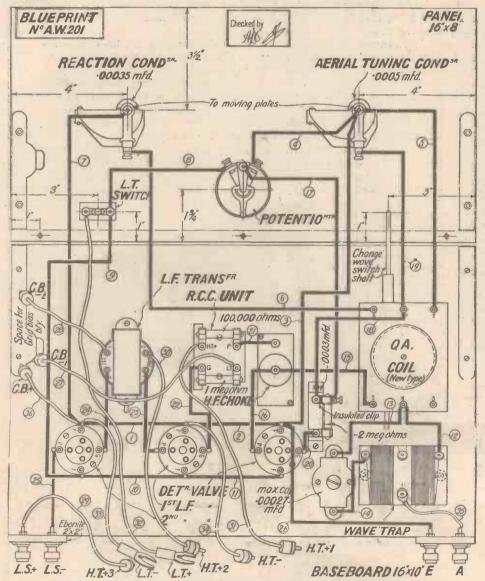
could be tuned in on 356 metres.

It was found that with the strength of the regional transmitter adjusted to correspond to a distance of fifteen to twenty miles London could be tuned in on the earth lead, as already described, without any interference. There was a faint background of the regional transmission when London stopped modulating, but that was all. It therefore appeared that the receiver would be capable of tuning out the regional transmission in something under 15 metres and receiving a distant station without difficulty. By the time these notes appear in print, of course, London will be carrying out experimental transmission after its usual programme, so that it will be possible to test under actual conditions, but the information obtained from these preliminary tests has enabled me to feel confident that the receiver will meet the needs of the majority of listeners.

#### Construction

The construction of the receiver is straightforward and, if desired, no soldered joints need be used at all. From the photographs and diagrams given the layout will be seen with complete clearness. A full-size blueprint showing the exact position of the parts and the wiring hav be obtained, if desired, price is., post free. There is no need to make any comments on the construction. Care must be taken to see that the "Q" coil is placed the correct way round, i.e., with the terminals 1, 2, and 6 towards the front of the baseboard. while it will be necessary to cut the extension rod on the switch to a suitable length so that it just projects through the panel. The operating knob can be screwed on to complete the assembly of this component.

Details of the construction of the wavetrap, together with operating notes on the receiver, will be given in next week's issue.



The wiring diagram of the "Knife-edge Three." Blueprint available, price 1/-



10/6

H.L.210 General Purpose 10/6

L.210 L.F. Amplifier 1st stage 10/6

P.220 Power Valve 12/6

All other types available shortly

# SPENT A **FORTUNE**

ON THESE VALVES -AND YOU'LL FIND THE MONEY HAS NOT BEEN SPENT IN VAIN

## COMPLETE GUIDE TO SHOW

# STAND Nos. 122-164

(Continued from page 352) sells at very reasonable prices. Jelly-acid filled accumulators for portables and a full display of the various kinds of battery marketed by the company will be staged.

Stands 122, 123, and 124. Radio Instruments, Ltd., 12 Hyde Street, New Oxford Street, London, W.C.I. Transportable all-electric 3-valve screened-grid receivers will be a

prominent feature on this stand. the A.C. model, indirectly heated Cosmos valves (screened-grid, detector and power valve) are used, whilst, in the D.C. model, ordinary valves



G.E.C. 2-valve A.C. Set

(screened-grid, detector and pentode) (screened-grid, detector and pentode) are employed. This type of set has given very good results under test. An all-electric or battery-operated 2-valver, with single-dial tuning, is also to be shown. Transformers, battery eliminators, chókes, tuners, testing sets's reactive anode units, P.M.' detectors', slow-motion dials, astatic fieldless coils and many other accessories to interest radio constructors and experimenters will be features. tors and experimenters will be fea tured.

Stand 125. Burne-Jones & Co., td., 296 Borough High Street, Lon-

Prominence will be given to Magnagram all-electric reproducers, the Universal Three receiver, portable and mains sets, a short-wave convertor and a full range of components.



C.A.V. Mass-plate Cell

Stands 126 and 127 S. A. Lamplugh, Ltd., Birmingham. Ltd., King's Road, Tyseley,

Silver Ghost receivers and radio gramophones are to be the basis of this display. The Chassirad range of sets will attract those who are interested in purchasing either a straight detector and L.F. or normal screen-grid 3-valver, to be mounted in cabinets to suit their particular tastes. Stand 128 and 133. Wingrove and Rogers, Ltd., 188-9 Strand, W.C.2. Polar components are shown to

advantage on these stands, and there will be found something to interest the home constructor and set user

Stand 129 and 132. The Symphony Gramophone & Radio Co., Ltd., Axtell House, Warwick Street, Regent Street, W.1.

Stands 130 and 131. The Bowyer-Lowe Co., Ltd., Radio Works, Letch-

worth, Herts.
This concern has made a number of interesting additions to their well-known range of sets and components for the coming season. Don't miss seeing the Pentovox Two and the Pentovox Three, two very popu-



Epoch 1-2 amp. Trickle Charger

Stands 139 and 142. Ready Company (Great Britain) Ltd., Hercules Place, Holloway, London,

There is sure to be much of interest on these two stands. The exhibits will comprise a very full range of batteries and accumulators for radio use, covering almost every size and type suitable for the purpose. Stands' 140' and 141. Graham Farish, Ltd., 17 Masons Hill, Bromley,

A feature here will be a new H.F. choke arranged to give a nearly equal impedance on both short and equal impedance on both short and long waves. This component, which can be fitted into the standard grid leak and anode resistance holder, incorporates an uneven form of winding divided into sections of a graduated number of turns. A good graduated number of turns. A good graduated number of turns, a vernier dial gramophone pick-up, a vernier dial for use with the new Graham-Fárish Microficient Bakelite dielectric con-denser, and several other interesting types shown of condenser are also to be

Stand 143. Brownie Wireless Co. (Gt. Britain), Ltd., Nelson Street Works, London, N.W.1.

All the Brownie gadgets are to be found here, including the Dominion vernier dial which is fitted to so many receivers nowadays. There is bound to be something in the Brownie range which will be of use to you. Stands 144, 145, 146 and 147. Burndept Wireless (1928) Ltd., Black-barth London E. 2

heath, London, S.E.3.

Designed to give more than adequate selectivity for the requirements of the regional scheme, the imposing Burndept sets should make an attrac Burndept sets should make an attractive array. New lines will include the new Burndept portable; fitted with a recently developed type of speaker, and the Burndept A. C. Screened Seven, with single main control and containing frame aerial and loud-speaker. and loud-speaker.

Stands 148 and 152. Metro-Vick Supplies, Ltd., 155 Charing ross Road, London, W.C.

On this stand will be found an excellent range of the well-known Metro-Vick components which will be of great interest to constructors and to those in need of complete receivers.

Stands 149 and 153. Edison Swan Electric Co., Ltd., 123-5 Queen Victoria Street, London, E.C.4.
As at last year's exhibition, many new products distinguish the Ediswan display. There will be a new range of Mazda Radio Valves and an exhibit of Mazda Radio Valves and an exhibit of accumulators and dry batteries which should prove of special interest. In the section dealing with sound reproducers will be a new cone unit and a pick-up equipped with an adaptor for use with standard-type gramophones. For the field excitation of moving-coil loud-speakers the latest Ediswan rectifier unit is to be introduced. Four receivers are to be shown, three of these being entirely new designs and the other the B.T.H. 4-valve set, which is a modification of the 1928 5-stage receiver. Of the new sets, the first is an A.C. mains model transportable type, the second a 3-valve A.C. all-mains pattern and the third a 3-valve all-mains model for use with b.C. Many accessories will also be shown. accumulators and dry batteries shown.

Stands 150 and 151, British Thompson-Houston Co., Ltd., Crown House, Aldwych, W.C.2.

Don't miss this display of the full range of B.T.H. receivers and components. If you are seeking complete receivers then stop here and weigh up the advantages of the B.T.H. jobs and don't overlook the very well-known moving-coil loudspeakers and gramo-radio accessories.

Stands 154 and 159. Varley (Oliver Pell Control, Ltd.), Kingsway House, 103 Kingsway, London, W.C. Varley have recently introduced a

Nariey have recently introduced a number of new components of outstanding interest and undoubtedly all visitors will find something to attract them in the Varley-range of components. The name Varley is very well known in connection with high-grade wire-wound components all descriptions, and such handy accessories as wire-wound resistances and transformers and chokes of all types figure largely in the display.

Stand 155. Sydney S. Bird & Sons, Ltd., Cyldon Works, Sarnesfield Road, Enfield Town, Middlesex. Cyldon condensers have featured very largely in "A.W." receivers and therefore need no introduction. There are condensers for every, purpose in a set from the ordinary square-law type, up to the very convincing looking Synchratune triple condensers with thumb control. Transmitting with thumb control. Transmitting and short-wave condensers are bound to be of interest to the more technical enthusiast.

Stands 156 and 157. The British Radio Gramophone Co., Ltd., 77 City Road, London, E.C.1.

As its name implies, this company

As its name implies, this company will be showing a range of up-to-date radio gramophones. Electric gramophones and radio receivers will also be exhibited. The Craigwell range is composed of high quality sets and is well worthy of inspection, the Model 120 Radiogram de Luxe being a notable combination of gramophone and receiver. phone and receiver.

Stand 158. Hardyson Radio, Ltd.,

13 Market Street, Huddersfield.

A 3-valve all-mains receiver, specially adapted to radio gramophore reproduction, is incorporated in the

Standard radio gramophone, which will be shown here.


Stands 160 and 163. Pye Radio, Ltd., Paris House, Oxford Circus, London, W.1.

Apart from the excellent range of

Pye components the name is fast becoming famous in connection with a number of receivers, portable and otherwise. The whole Pye range is otherwise. on show here.


Stands 161 and 162. Igranic Electric Co., Ltd., 147 Queen Victoria Street, London, E.C.4.

New products shown will include



Varley Improved Pick-up

the Igranic Pentoformer, Igranic-Elkon metallic rectifiers, dual-wave the Igramic Pentolomier, sprand-Elkon metallic rectifiers, dual-wave inductance coils, special H.T. supply units and the latest type of battery charges. These will doubtless create charges. These will doubtless create a large amount of interest among constructors. The display of new receivers will contain the Igranic A.C.3 in both table and console form; radio gramophone incorporating the same model and two forms of the Igranic Neutrosonic Seven all-mains receiver, one being complete with an electrical-reproducing gramophone. There will also be the Igranic Neutrosonic short-wave set in a table cabinet and the company's wellknown standard range.



Stands 164 and 187. Graham Amplion, Ltd., 26 Savile Row, Regent Street, London, W.1. Apart from the well-known Amp-


lion range of loud-speakers, including the recently-introduced Lion instrument, Amplions are showing a number of complete receivers, which, bearing in mind the good standing of the name attached to them merit careful inspection.

> SHOW GUIDE CONTINUED ON **PAGE 360**


# BUILD YOUR OWN SUPER LOUD SPEAKER.

FOR 27/6

THIS wonderful unit gives excellent reproduction over the whole range of musical frequencies. It is constructed on the balanced armature principle and has a powerful permanent magnet system with a step-up mechanism for driving the cone.



PRICE 15/-



SSEMBLI THIS chassis has been produced for use in conjunction with the B.T.H. cone unit. A corrugated cone is used and not only does it vastly improve the response, but also prevents unpleasant paper rattle. It is supplied finished in our standard radio brown, ready drilled for baffle board mounting.

PRICE 12/6

The EDISON SWAN ELECTRIC CO., LTD., Incorporating the Wiring Supplies. Lighting Engineering, Refrireration and Radio Business of the British Thomson Houston Co., Ltd.

Head Office and Showrooms Ediswan Radio Division: 1a, NEWMAN STREET, OXFORD STREET, W.1. SHOWROOMS IN ALL THE PRINCIPAL TOWNS.

EDISWAN PRODUCTS

W.15.

## COMPLETE GUIDE TO SHOW

# STAND Nos. 165-222

(Continued from page 358)
Stand 165. M.P.A. Wireless,
Ltd., 62 Conduit Street, London, W.1.

Apart from complete receivers, mains operated and otherwise, the M.P.A. exhibits include loudmains operated and otherwise, the M.P.A., exhibits include loud-speakers of several types, including a permanent magnet moving-coil in-strument. The complete receivers range from an all-electric two up to an all-A.C. home-radio gramophone.

Stand 166. Rolls-Caydon Sales, Rolls-Caydon House, 77 Rochester Row, Victoria Street, S.W.

Portable sets are, of course, the prominent feature of the Rolls-Caydon stand. Suitcase type sets, such as the Regional and Phantom Regional, will interest those who like to take their radio with them while take their radio with them while to take their radio with them while there are other sets more of the transportable type, such as the Super Ranger Screened Four. It is interesting to note that loud-speakers specially manufactured by Celestion, Ltd., to match Rolls-Caydon receivers will be displayed.

Stand 167. Truphonic Radio, Ltd., Truphonic House, Hanover Park, Peckham, London, S.E.

Stands 168 and 171. The Haleyon Wireless Co., Ltd., 313-319 Regent Street, W.1.

Halcyon portable sets are very well known and form the major exhibit on these stands. There will also be a number of other receivers, including a screen-grid four and a de luxe cabinet five.

Stands 169 and 170. Philips Lamps Ltd., 145, Charing Cross Road, W.C.2. Philips make a very wide range of receivers and they have some good things in hand for the coming season which are to be seen on their stands Apart from the smaller components, such as H.T. chargers and loud-speakers, there are some very interesting mains operated sets which deserve the attention of all visitors to the Chart. Philips sets one very to the Show. Philips sets are very novel and attractive in appearance and the fact that it is possible to buy a receiver which, for instance, operates entirely from A.C. mains (H.T., L.T. and G.B.) makes the Philips range particularly attractive.

Philips' range particularly attractive.

Stands 172 and 175. The Chloride Electrical Storage Co., Ltd., 217-229, Shaftesbury Avenue, London, W.C.2.

Exide were to the fore, as it were, when unspillable accumulators came into public favour, and an even wider range of products of this type is to be displayed than last year. The new Exide battery, type W.Y.10, is especially adapted for multi-valve sets and is likewise suitable for public-address and sound-projector systems. Talking-picture installations can also be operated from this type of battery. Low-tension batteries have naturally also received due attention from this maker. due attention from this maker.

Stands 176, 177, 178, and 179. Kolster-Brandes, Ltd., Cray Works,

Kolster-Brandes, Ltd., Cray works, Sidcup, Kent.

The Kolster-Brandes range is comprehensive enough to meet the requirements of most amateurs and on the large number of stands the full range is exhibited. There are complete set, rediogrampones loudplete sets, radio-gramophones, loud-speakers, and all necessary com-ponents, the technical points of which deserve merit by all amateurs.

Stands 180 and 183. Celestion, Ltd., London Road, Kingston-on-

Thames, Surrey.

For the third year in succession the popular Celestion C.10, C.12, C.14 and C.24 speakers are still to be offered to the public, moreover, a

price reduction renders this range specially attractive. The Z-type instruments are fitted with a most sensitive electro-magnetic unit, which whillst not departing from recognised principles, embodies a number of improvements enabling very good results to be obtained when employed in connection with the established Celestion reinforced diaphragm.

Stands 181 and 182. The Dubilier Condenser Co. (1925) Ltd., Victoria Road, North Acton, London, W.3
The Dubilier exhibit will mainly comprise a range of receivers, mica

and paper dielectric fixed condensers

Stands 202 and 203. W. & T. Lock, Ltd., St. Peter's Works, Bath. Showing a full trange of Kabilok cabinets in oak and mahogany.

Stand 204. Radio Service (London) Ltd., 105, Torriano Avenue, Camden Road, London, N.W.5.
No goods will be actually exhibited for sale here, inasmuch as the com-

pany's business is mainly concerned with an efficient hire service con-nected with high and low-tension accumulators.

Stand 205. Sel-Ezi Wireless Supply Co., Ltd., 6 Greek Street, London, W.



M.P.A. Loud-speaker



G.E.C. L.F. Transformer

and high-tension batteries. The sets shown will include portables, a radiogramophone, and several all-mains 3T A.C. or D.C., with self-contained loud-speaker and frame aerial in a transportable cabinet being of special merit. The last-mentioned can also be used with an external aerial. The and high-tension batteries. The sets be used with an external aerial. The condenser range will show a number of excellent variable instruments and the miscellaneous components will include H.F. chokes, H.T. eliminators for A.C. or D.C. mains and antiinterference units.

Stands 184, 185 and 186. Ltd., Worple Road, Isleworth, Middle-

Since the last exhibition, the Lissen Popular portable 5-valver has been introduced. As in the case of the company's higher-priced portable, this receiver has a very low highthis receiver has a very low high-tension consumption, and it will be prominently featured in the display, There will be a complete range of 2-volt valves; battery eliminators, both A.C. and D.C.; accumulators, with both glass and celluloid con-tainers, and among the new com-ponents will be the Lissen anti-microphonic valve holder, heavy-duty out-put ohoke, gramophone pick-up, o-70,000 ohm wire-wound resistance, o-70,000 ohm wire-wound resistance, a 1 megohm volume control, a portable set turntable, together with grid leaks and push-pull switches, now fitted with terminals. Lissen synthetic mouldings and a range of standard sets, grainophones and comportents will complete this comprehensive exhibit. hensive exhibit.

Stand 201. W. J. Henderson and Co., Ltd., 351, Fulham Road, London, S.W.10.

A portable 2-valver, Type U, weighing 101 lbs. and incorporating a Mullard speaker. Another portable, Type W, using a screened-grid valve, and radio gramophone operated from the mains. The range of eliminators will include one supplying H.T., grid bias and L.T. up to 0.6 amps. from D.C. mains. D.C. mains.

Stand 206. E. Paroussi, 10 Featherstone Buildings, High Holborn, London, W.C.1.

The excellent copper and aluminium screens and coils made by Paroussi are well displayed on this stand. A novel design of wave selector is also of great interest, particularly in view of the increasing need for selectivity. Parex coils are available for practically every re-ceiver and a full range is shown.

Stand 207. Junit Manufacturing Co., Ltd., 2 Ravenscourt Square, W.6.
Junit, once known only for very ingenious self-soldering wire, are now ingenious self-soldering wire, are now responsible for some handy gadgets such as universal valve holders, terminal strips and multi-contact switches. These are all to be seen on this stand together, of course, with Junit wire and soldering outfits. The wire carries its own supply of solder in a groove along its length.

Stands 208, 209, and 210. Selfridge and Co., Ltd., Oxford Street, London,

On these stands is to be found an excellent range of receivers, including Gecophone and British Brunswick products, which will interest every enthusiast. The aim of the company will be to enable visitors to make choice of a receiver suited to their requirements.

Stands 211 and 212. Eric J. Lever (Trix) Ltd., 8-9 Clerkenwell Green, London, E.C.1.
For the first time, the Trix model A all-electric radio gramophone is to be shown. This is an entirely new product and works from A.C. mains with the indirector that are indirector to the shown. three indirectly-heated valves, two of these being used for gramo-phone amplification. The loudspeaker is of a special exponential horn type. Several portables and a good 3-valve A.C. mains set will also assist in attracting the passer-by. The Trix Portette one-valve portable for use with headphones is likewise interesting. The exhibits include interesting. The exhibits include eliminators, chokes, valve-holders,

condensers, grid leaks, lightning arresters, lead in tubes coils, switches and a variegated range of other highclass accessories.

class accessories.

Stands 213, 214, and 215. S. G.
Brown, Ltd., Western Avenue, North
Acton, London, W.3.

One of the most comprehensive
series of receivers, speakers, phones,
etc., in the Show will be staged on
this stand. First, Type A and A.M.,
are supplied in kit form. They are
screened-grid 3-valvers, the former
being for battery and the latter for
A.C. mains operation. Types B
and BM are to the same design,
but do not incorporate loud-speakers.
Moving-coil speakers will be featured.
The new Duplex series is claimed to
give remarkable results and sells at give remarkable results and sells at give remarkable results and sells at very reasonable prices considering the quality of the workmanship employed. The well-known Mascot type and the popular HQ horn speaker will also be on view. The Duckling, introduced last season, is the lowest-priced speaker in the Brown range and gives very good results.

Stand 216. Sells, Ltd., 168 Fleet Street, London, E.C.4.

Stand 217. Voltron Co., Ltd., 3
Queensway, Ponders End, Middlesex.
Voltron components include L.F.
transformers, variable condensers,
wire-wound R.C. units, wire-wound
resistances, reaction condensers and
thumb control dials. Make a point
of seeing the Voltron range of seeing the Voltron range.

Stand 218. Epoch Radio Manufacturing Co., Ltd., 25 Laurence Pountney Lane, London, E.C.4. Moving-coil loud-speakers, trickle-

chargers, mains transformers and chokes and scratch filter units can be seen here. Probably the most interesting among the loud-speaker range is a permanent-magnet moving-coil speaker at a remarkably low price.

Stand 219. Danipad Rubber Co., Ltd., 5 and 7 Market Street, London, E.C.2.

Stand 220. The Automatic Coll Winder & Electric Equipment Co., Ltd., Winder House, Rochester Row,

London, S.W.1.
Interest on this stand is centred on machines, soil winding machines, automatic coil winding machines, which wind at speeds up to 3,000 r.p.m. Slektun coils will be shown, which are wound in a special manner, and, which incorporate several novel features.

Stand 221. Wright & Weaire, Ltd., 740 High Road, Tottenham, London, N.17. Anti-capacity switches will be an

Anti-capacity switches will be an important part of this range. These include a recent type, namely the rotary, which lends itself to many combinations, including gramo-radio work. The established heavy and light types are also to be shown. Others are the push-pull wavechange switch, the series parallel pattern and one embodying a condenser for aerial tuning. Coils of many kinds, A.C. mains components, including five-pin valve holders, H.F. and L.F. chokes, transformers, etc., Paxolin parts and other up-to-date accessories will command attention. attention.

Stand 222. London Metal Warehouses, Ltd., Hill Street, Blackfriars Road, London, S.E.1.
Plain and enamelled copper aerial

SHOW GUIDE CONTINUED ON **PAGE 362** 



# COMPLETE GUIDE TO SHOW

STANDNos.223-26


(Continued from page 360)

wire, insulated terminals, the Lunmet indoor expanding aerial, screws, nuts, stamped parts, etc., will be the main items on this stand.

Stand 223. Cook's Wireless Co., Ltd., C.W.C. Works, Ipswich, Suffolk.

This concern is adopting the conventional course of marketing table-model receivers suitable for operation.

model receivers suitable for operation on A.C. or D.C. mains. One of the receivers upon which great attention will centre is a radio-gramophone.



Bowver-Lowe Five-valve Portable

Stand 224. Parr's Advertising, Ltd., Craven House, Kingsway, W.C.2. Stand 225. Pandona, Ltd., 87-89 Edmund Street, Birmingham.

Pandona receivers are of interest, particularly the Pandona portable, which will make an appeal to a large number of listeners. The portable receiver is shown to advantage on this stand.

Stand 226. Mainten Manufacturing Co., Ltd., 126 Portland Road, Hove, Sussex. Six A.C. and six D.C. battery



M.P.A. Electric Two

eliminators form one of the main features here. One particular model, the DCM6.SG is suitable for screenedgrid receivers and delivers 17 milli-amperes, the screen-grid tapping amperes, the screen-grid tapping being variable and the remaining two tappings being at 60 and 120 volts at 1 milliampere and 9 milliamperes respectively. The prices of these eliminators are very attractive in view of the high Mainten standard of production. An excellent loud-speaker, a range of metal cabinets, a Mainten all-mains three-valver, and other special exhibits are also to be Stand 228. Keith Prowse & Co., Ltd., 159 New Bond Street, London, W.1.

Stand 229. Williams & Mostat, Ltd., Ladypool Road, Sparkbrook, Birmingham.

The Simplicon range of accessories includes many handy parts, such as geared condensers, Duplex condensers, reaction condensers, and drum and vernier controls of all kinds. "Simplicon" stands for simplified control, and this idea is well carried out by the condensers shown on the stand the condensers shown on the stand.

Stand 230. Messrs. R. F. Graham

Stand 230. Messrs. R. F. Graham and Co., 45 and 47 Cambridge Road, Kingston-on-Thames.

Numerous types of Norbex valve holders, including the new L.O.E.T. pattern, which is anti-microphonic and avoids the need for soldering, will be displayed among other useful components, such as Norbex plugs, valve pins, safety caps, bushes, nuts, and screws. and screws.

Stand 231. Sylvex, Ltd., 144 Theobalds Road, London, W.C.1.

Sylverex radio crystals and permanent detectors, together with cone materials, of artistic design, and tinsel fabric for cabinet speakers, will constitute this exhibit.

Stand 232. The Lithanode Co., Ltd., 190 Queens Road, Battersea, London, S.W.8.

Some fifteen or twenty unspillable portable accumulators displayed on this stand should interest all set users. For the first time, too, Lithanode batteries will be shown with glass containers. Prominently displayed will be a high-capacity battery for power work.

Stand 233. B. & J. Wireless Co., 2-4 Athelstane Mews, Stroud Green Road, London, N.4.

Stand 234. Atalanta, 1-3 Brixton Road, London, S.W.9.

Atalanta manufacture some very handy tools for wireless constructional work. The Atalanta screwdriver is particularly useful for the manipulation of nuts in places difficult of access. There are chucks for cult of access. There are chucks for holding small taps and reamers, drilling jigs, and a complete Atalanta handy tool set, comprising screwdrivers, box spanners, soldering iron, places, and so on the state of the pliers, and so on.

Stand 235. Norman Huntly, 35 Clerkenwell Green, London, E.C.1. The most prominent Norma exhibit

is the Norma five portable set, which sells at a competitive price, despite a very comprehensive equipment. The Norma screened-grid three is a some what different type of receiver, which is also capable of very satisfactory operation. Norma components in-clude condensers, H.F. chokes, switches, and terminals.

Stand 236. Manufacturers Accessories Co. (1928). Ltd., 85 Great Eastern Street, London, E.C.2.
A five-valve portable set is the chief exhibit on this stand, while the

component shown will include Relio-mac H.T. and grid-bias batterics, and Maco cabinets and mains transformers and chokes.

Stand 237. The Grosvenor Battery Co., Ltd., 2 and 3 White Street, Moorgate, London, E.C.2.

This company is showing a standard range of high-tension to constructors of portable sets, batteries specially designed for this class of receiver being prominently displayed. displayed.

Stand 238. The Econasign Co., Ltd., 137 Victoria Street, London, S.W.1.

Economical advertising outfits of much use to wireless traders. There will be improvements on last year's products.
Stand 239. Hart Bros. Electrical

Manufacturing Co., Ltd., Queensway, Ponders End, Middlesex. As specialists in the manufacture of

electrical wires and cables, the com-pany are showing a full range of Harbros flex, battery cords, winding wires, etc., for radio use. The Easy-fix flex will be a good line here.

Stand 240. Swift Levick & Sons Ltd., Clarence Street Works; Sheffield,

Permanent magnets, cast, bent and stamped in cobalt and Tungsten steels will be displayed here. There will also be balanced-armature speaker magnets and fittings of this type for moving-coil units.

Stand 241. Television Press, Ltd., 26 Charing Cross Road, W.C.2.

Stands 242, 243, 244, and 245. Houghton-Butcher, Ltd., Ensign House, 88-89 High Holborn, London, W.C.1.

Houghtons are wholesalers and these stands are, therefore, primarily of interest to the trade. It is Houghtons endeavour to make their stands a rendezvous for radio dealers and amateurs will be interested in the display of a limited number of new lines which will be most popular in the coming season.

Stands 246 and 249. Amalgamated Press, Ltd., Fleetway House, Farring-don Street, E.C.4.

Stand 247. Gramo-Radio Amplifiers, Ltd., 1a New London Street, E.C.3.

Stand 248. The Telegraph Condenser Co., Ltd., Wales Farm Road, North Acton, London, W.3.

Fixed condensers are specially detailed on this stand. These will comprise paper and mica types for radio reception and transmission purposes, besides high-frequency models as supplied to certain government departments. High-voltage smoothing condensers will be tested here as high as 80,000 volts D.C. together with a condenser of the type together with a condenser of the type used by the B.B.C. for Brookmans Park. Two patterns of electrolytic condenser, one being intended for working up to 40 volts D.C., sub-divided block condensers of various types and sizes in all voltages will also be displayed.

Stands 250 and 251. The Sun Electrical Co., Ltd., 118 and 120 Charing Cross Road, London, W.C.2 As wholesalers, the company will be displaying receivers and com-ponents by prominent British manu-facturers. We understand that this

facturers. We understand that this exhibit, although naturally of interest, is mainly intended for the trade, and that only new lines will be shown.

Stands 252 and 253. Hobday Bros., Ltd., 21-27 Great Eastern Street, London, E.C.2.

These stands are of primary

interest to retailers, but doubtless in the range of components exhibited many amateurs will find great interest.

Stand 254. K.N. Electrical Products, Ltd., 5 Singer Street, Finsbury, London, E.C.2.

The three items of major interest on the "K.N." stand are the receivers on the K.N." stand are the receivers for all-mains operation, portable sets and "K.N." loud-speakers. Of interest to constructors is the "K.N." electric soldering iron which is a very handy gadget when constructing a new receiver.

Stand 255. Bakelite, Ltd., 68 Victoria Street, London, S.W.!. On this stand will be found a

selection of components made by many of the well-known radio manufacturers on which bakelite materials have been used. Bakelite laminated sheet for radio panels, and Bakelite moulded parts, together with a general display show in a convincing manner the increasing number of uses to which Bakelite can

Stand 256. City & General Radio Go., Ltd., 46 Watling Street, E.C.4.



Kolster-Brandes Cabinet Speaker

Stand 257. Lock-Atkinson Wire-less, 95 Gt. Titchfield Street, W.1.

Stand 258. A. W. Gamage, Ltd,, Holborn, London, E.C.1.
There will also be a complete range of sets, and a display of portables.

Stand 259. A. H. Hunt, Ltd., Tunstall Road, Croydon. In place of an actual display, a



Falkstadelmann Ascot Portable Four

trade office is to be established for the duration of the Show, where business will be conducted in con-nection with Hellesen dry batteries, Polymet components, and other accessories.

Stand 260. Thos. De la Rue & Co., Ltd., 90 Shernhall Street, Waltham-stow, E.17.

SHOW G IDE CONTINUED ON **PAGE 364** 

# "EKCO-LECTRIFY" YOUR RADIO!

VISIT US AT THE NATIONAL RADIO EXHIBITION, OLYMPIA. STANDS 8:9:10:11

The "EKCO-LECTRIC" Sets listed below work direct from the mains. No batteries. No accumulators. No mess. As convenient and simple to use as a table lamp. Switch on—that's all! You can also electrify your present set with an "EKCO" All-Power Unit—eliminating accumulators, batteries, and grid-bias. Or eliminate H.T. batteries with an "EKCO" H.T. Unit, and L.T. accumulators with an "EKCO" L.T. Unit. No alteration whatsoever to set, wiring, or valves. Ask your dealer for the new "EKCO" booklet and particulars of Easy Payments.

"EKCO-LECTRIC" RECEIVERS	REM	ARKS	PRICE C	OMPLETE A.C.
Model P2 Detector and Pentode Valves	Cabinets of	Cabinets of finest grade		£12-17-6
Model SGP3 Screen Grid, Detector and Pentode Valves		d Walnut	£21- 0-0	£21- 0-0
Model Current VOLTAGE TAPPINGS				
ALL-POWER UNITS				
T. 1. A Milli- H.T. G.B. Up D.C. Up to .6 amp. Completely Electrify your Radio Set with no alteration whatsoever to Set,		£9-15-0	£17-15-0	
C 2. A 20 S.G.: Up to D.C. 2-6 volts from .2 amp. min. to .35 amp. max. A.C. 2-6 volts from .2 amp. min. to .35 amp. max. A.C. 2-6 volts from .2 amp. min. to .5 amp. max.	Wiring or Valves. West- inghouse Rectifier in all A.C. Models.		£5-17-6	£10-17-6
H.T. UNITS				
1 F. 10   120.	For 1 to 3 Valve Sets, or those not requiring more than 10 m/a., Westinghouse Rectifier in A.C. Models		17-6	
2 F. 10 10 60 and 120.			£1- 9-6	
2 A. 10 60 and 120.				£3-10-0
3 F. 20   S.G.: 60: 120/150.	For 1 to 5 ValveSets, or those not re-		£1-17-6	£3-19-6
1 V. 20 20 S.G: 0-120: 120/150.	house Rectifier	quiring more than 20 m/a., Westing- house Rectifier in A.C. Models		£4-12-6
4 T. 60   S.G: 0-120: 120/150: POWER.	For Multi-Valve Sets or those not requir-	Valve Rectifier in A.C. Model : Philips 505	£3-15-0	£7- 5-0
5 T. 60 60 S.G: 0-120: 0-120: 120/150: POWER.	ing more than 60 m/s.	Westinghouse Recti- fier in A.C. Model	£4-15-0	£10-10-0
RECTIFIER UNITS REMA	ARKS			
R. 20   20   For attaching to D.C. Units	Valve Rectifier :	Philips 373 or 505		£3- 7-6
R. 60 60 for use on A.C. Mains.				£5- 0-0
L.T. UNIT				
L.T. 1   2-8 Volts from .3 amp. min. to 1 amp. max.	Westinghou	use Rectifier		£8-15-0
TRICKLE CHARGER				T=10.
T. 500   Charges 2, 4 or 6 volt ac. from A.C. mains at ½-amp.	Westinghou	use Rectifier	,5 ;	£2-12-6
ISOLATING TRANSFORMER				
I. Tr   For isolating Loud-speaker or 'Phones from set wh	ere a Power Sup	ply Unit is in use.	15s.	0d.



"EKCO-LECTRIC" RECEIVER. Model P2.

A.C. or D.C. £12 17 6

FKCO'
PLUG IN-THAT'S ALL

"EKCO-LECTRIC" RADIO RECEIVERS AND POWER SUPPLY UNITS



"EKCO" H.T. UNIT. A.C. Model 4T60.

£7 5 0 complete

Announcement of E. K. COLE, LTD., DEPT. K, "EKCO" WORKS, LEIGH-ON-SEA

# COMPLETE GUIDE TO SHOW

STAND Nos. 261-296

(Continued from page 362)
Stand 261. Lectro Linx, Ltd. 254
Vauxhall Bridge Road, London, S.W.1.
The Linx All-in plug and socket is
the main new feature here. All its

metal parts are completely insulated and the fitting is ideal for metal mounting. The well-known Clix valve pin and wiring device are incorporpin and wiring device are incorpor-ated, and a point is that no spade or other contact end is required. There is also a new Clix show-case for the benefit of traders and the full range of Clix specialities will be shown, including pin and spade ter-minals, the Clix multi-plug, bushes, connectors, and accumulator knobs.



Kolster Brandes Electric Gramophone

Stand 262. D. X. Coils, Ltd., 542 Kingsland Road, London, E.8. Messrs. D. X. Coils are showing, as their name implies, a number of very efficient coils of various types.

Stands 263 and 264. Belling & Lee, Ltd., Queensway Works, Ponders End.
Here are to be found a full range of
Belling & Lee terminals and connectors of all types. Belling & Lee
terminals are used extensively in the construction of receivers described in "A.W." and undoubtedly interested constructors will all the time gather at the Belling-Lee stand to inspect the various types of non-rotatable head terminals and to learn of the practical advantages of other Belling and Lee constructional gadgets.

Stand 265. The Tonex Co., Tonex Works, Walker Street, Blackpool,

Many of the components in the Tonex range are on show here, including the Tonex Tonatuna, an autocoupled dual-range tuner.



Hart H.T. Accumulator bank

Stand 266. The J. R. Wireless Co., 6 and 8 Rosebery Avenue, Clerken-well, London, E.C.1.

Here are to be found a number of components in the Sovereign range. Dual-range coils, wavetraps, six-pin bases, rheostats and H.F. chokes are the most prominent Sovereign components.

Stand 267. Jewel Pen Co., Ltd., 21 and 22 Great Sutton Street, London,

A number of very handy Jewel Pen gadgets can be seen on this stand including the well-known R.D. 40 Permanent Detector. Other useful components include lead-in tubes, switches, H.F. chokes, coils and coil bases.

Stands 268 and 269. Donotone (Regd.) Loud-speakers, 40 Furnival Street, London, E.C.4. Donotone loud-speakers of all types are to be seen here and the attendants

will be pleased to explain the technical features of this unique type of loud-speaker.

Stands 270 and 271. Carringto Manufacturing Co., Ltd., Came Works, Sanderstead Road, Croydon. Carrington

Camco cabinets are used in con-junction with so many receivers that they need no introduction. If you are in need of a very well-made cabinet for your set then stop to inspect the Camco products.

Stands 272 and 273. Messrs. J.

Stands 272 and 273. Messrs. J. J. Eastick & Sons, Eelex House, 118 Bunhill Row, London, E.C.1.
Ingenious in design, the new Eelex insulated plug and socket will be one of the best things in its class. Our drawing shows the construction of this useful and low-priced little fitting. A full range of the popular Eelex products will be shown, in addition to accessories of many types. addition to accessories of many types.

Stands 274 and 275. East London Rubber Co., 29 Holywell Lane, London, E.C.2.
This concern is exhibiting a full

range of up-to-date complete receivers and components.

Stand 276. The Tulsemere Manufacturing Co., 1-7 Dalton Street, West Norwood, S.E.27.

The Tannoy H.T. mains unit does not follow the practice of the normal thermionic rectifier and therefore requires no filament-heating current, no valve replacement and no critical control. This eliminator will be on control. This eliminator will be on view together with an L.T. supply unit and a comprehensive array of components, containing chokes, condensers, potential divider panels, etc. An interesting combined H.T. and L.T. mains unit will also be shown.

Stand 277. Messrs. Harlie Bros., Balham Road, Lower Edmonton, London, N.9.

Featuring the new Volustat variable resistance of the graphite-mica type, the display will include a complete range of the firm's well-known standard components and a number of improved fittings. The Volustat is made in three ranges, namely universal, 50 to 500,000 ohms, medium resistance, 2,000 ohms to 2 megohms.

Stand 278. Dulcetto Polyphon, Ltd., 2 and 3 Newman Street, Oxford Street, London, W.1. This display will be mainly devoted to showing up-to-date lines by various

makers, the company being factors as well as manufacturers. There will likewise be a number of Dulcetto

Stand 279. Falk, Stadleman & Co.3 Ltd., 83-93 Farringdon Road, London, E.C.1.

Efescaphone sets have received reinforcements in the shape of several new models for both battery and mains operation, whilst the established existing models have been improved in constructional details and appearance. Two portables will be shown, one being a screened-grid four and the other a

five-valver, v which can obtained in transportable form. H.T. battery eliminators, A.C. all-mains units and the new Paravox cone speakers will also be prominent.

Stand 280. J. L. Goldsman, 4 Gt. Queen Street, London, W.C.

Stand 281. Trelleborg Ebonite Works, Ltd., Union Place, Wells-Street, London, W.1. Many of Britain's radio manu-facturers use Trelleborg ebonite

facturers use Trelleborg ebonite specialities and a full display of these products will be made. A good range of components, such as tubes and formers, will be on view and will include examples of machined work.

Stand 282. Flinders (Wholesale), Ltd., East Stockwell Street, Col-chester, Essex. This stand has been taken mainly so as to give retailers in the Eastern Counties a meeting place.

Stand 283. Partridge, Wilson and Co., Loughborough Road, Leicester.
The latest lines here will be the Davenset starter charger and the Davenset all-mains transformer choke

conversion kit for altering receivers from battery to all-mains operation.
The Davenset transportable fivevalver incorporates a Celestion
speaker, Mullard valves, and two
Mullard Permacore transformers. It has smooth reaction control, provided by a differential reaction condenser. The well-known Grippleshell eaves brackets will again be on view.

Stand 284. Webb Condenser Co., 42 Hatton Garden, E.C.1.

Stand 285. The Incorporated Radio Society of Great Britain, 53 Victoria Street, London, S.W.1.

Street, London, S.W.1.

Stand 286. Itonia Gramophones,
Ltd., 58 City Road, London, E.C.4.

The Autocrat Portable Five, which
embodies the Air Chrome speaker,
will be shown here. It is fitted with
a local station rejector. A number of
interesting developments will be
noticeable in the range of radio
gramophones and a section of the
stand will be devoted to the Air
Chrome speaker and various accessories.

287. Stand Beaver Electrical Supply Co., 5 Gt. Chapel Street, W.1.

Stand 288. Six-Sixty Radio Co., Ltd., 122 Charing Cross Road, W.C.2. There are Six-Sixty valves for every purpose in a receiver, and the full range is to be found on this stand, together with other Six-Sixty acces-sories, such as cone type loud-speakers and turntables for portable sets. Those who make up their own sets. Those who make up their own loud-speakers will be interested in the special paper marketed by Six-Sixty, which is specially made for cone diaphragms.

Stand 289. The Hart Accumulator Co., Ltd., Marshgate Lane, Stratford, London, E.15.
Glass-container type L.T. accumu-

lators continue in public favour and these will be well demonstrated here. The company's RME products of this type are assembled in moulded pressed glass boxes with sealed glass lids. Vaseline cups are provided to prevent corrosion of the terminals. Unspillable accumulators for use with portable sets are also to be shown, together with the MEZ models assembled in ebonite containers for tropical work.

Stand 290. Ward & Goldstone, Ltd., Frederick Road, Pendleton, Manchester.

It is not possible in a short note to catalogue, the complete numbers of lines exhibited on this stand. Ward

and Goldstone make radio gadgets of condensers, coils, wire, quick-grip condensers, Volex H.T. batteries and H.T. chargers are to be counted in

Stand 291. The Loewe Radio Co.,

Ltd., 4 Fountayne Road, Tottenham, London, N.15.

Here will be shown the Loewe local receiver, type O.E.333, the company's Multiple valves, types 3NF and 2HF, and the efficient



New Amplion Receiver

loud-speaker, type E.B.71. The Loewe Multiple valves contain, as it were, three complete valve systems together with the necessary coupling They operate reaction.

Stand 292. Radio Gramophone Development Co., 322 Broad Street, Birmingham.

A range of R.G.D. radio-gramo-phones, operating from the mains are prominent on this stand. These receivers cover all needs and are designed to work with almost any mains supply.

Stands 293 and 294. London Electric Stores, Ltd., 9 St. Martin's Street, Leicester Square, London,

W.C.2.

This company, being mainly concerned with the wholesale side, each year makes its stand as representa-tive as possible of the products of established makers with a view chiefly to attracting retailers.

Stands 295 and 296. A. F. Bulgin and Co., 9-11 Cursitor Street, Chancery

Lane, London, E.C.4.

Prominent among the displays of components and accessories will be the Bulgin range. An interesting product is the Bulgin automatic indicating control, this being a relay



G.E.C. Short-wave Set

which combines the duties of a remote control and signalling device. It can be operated from any distance by means of Bulgin wall jacks, opening and closing the L.T. circuit of the set by a telephone plug fitted to the loud-speaker. There are to be many new lines, including the Bulgin Multi-coil which covers all wave-lengths from 250 to 2,250 metres, the centre-tapped connection being maintained on both high and low wavelengths. This is specially designed for use with S.G. valve circuits.



#### MODEL 2.20

Qak		***	£7	15	0
Mahogany	***		£8	5	0
Walnut	***	78 4 4	£9	0	0
(to	special	order o	nly).		
Size, 191/3	in. by	18 in.	by 8	15/8	in.
Resistance					IS-
tances	to orde	r, at 5/	- exti	a).	



MODEL Z.25

Oak		244	£15	0	0
Mahogany	***	***	£15	15	0
Walnut	***	***	£16		0
		order o			
Size, 24 in					
Resistance,					is-
tances to	o orde	r. at 5	/- ext	ra).	



"CELESTROLA" MOVING-COIL SPEAKER

6 volt D.C. complete,
Oak, £24 0 0. Mahogany, £25 0 0
110 and 220 volt A.C., complete.
Oak, £25 10 0. Mahogany, £26 10 0
110 and 220 volt D.C., complete.
Oak, £24 12 6. Mahogany, £25 12 6
Size, 24 in. by 40 in. by 11½ in
(Without Cabinet Stand, £1 5 0 off the above prices).



## incomparably superior

We claim of the new Celestion that every detail of tone is re-created flawlessly. The proof of our claim is in your hearing. So confident are we of the outstanding merit of all Celestion models, that we ask you, unhesitatingly, to call at any radio dealer's and hear for yourself a Comparative Demonstration of Celestion and other makes. Every reputable radio dealer stocks and demonstrates Celestion—a sure indication of its acceptance in all radio circles. An interesting and beautifully illustrated booklet on Loud-speaker Reproduction awaits your postcard.

# CELESTION

The Very Soul of Music LOUD-SPEAKERS

London Showrooms: 106, VICTORIA ST., S.W.1 Telephone; Victoria 3955 Write to CELESTION, Ltd.;

Department J,

KINGSTON-ON-THAMES

Visit us at Olympia, Sept. 23rd to Oct. 3rd.

**Stands 180 and 183** 

Mention of "Amateur Wireless" to Advertisers will Ensure Prompt Attention

# MAKING SURE OF GOOD RESULTS

How simple additions and alterations to a set can increase the pleasure to be obtained from it



HERE is no doubt but that many listeners do not realise how much of the pleasure of radio they are missing: and in a number of cases just a little time or a few shillings spent in improvement would result in greatly increased pleasure in listening.

Take, for the sake of example, the case of a friend of mine who invited me to listen to his two-valver recently: most folk are justly proud of their own receivers, and it does not behove anyone to criticise, or to suggest improvements. But in this particular instance I was invited to do what I. could to improve reception-for the setowner felt that he was not getting the

Well, I turned on the "juice" and pre-

pared to criticise. Nothing happened. Examination showed that the L.T. accumulator was run down, and there was no spare. My own reserve 2-volt cell was soon fitted, but the first moral was obvious. The accumulator fitted to the two-valver on which I was called to adjudicate lasted only for about a week and a half at each

A Silent Set

So, for the remaining days of the fortnight, while the cell was on charge, the set was "as dead as a door nail." Often these "silent periods" coincided with some item which it was particularly desired to receive, and the resulting disappointment on the part of the whole family more than outweighed the advantages of the times when the set was working, and there were no items deemed worth receiving!

And to think that for a few shillings spent on a spare cell, of a capacity sufficient to last only over a couple of days, all this disappointment could be avoided. A large or expensive cell would not be necessary: indeed, a large cell would be a disadvantage for an accumulator is never at its best if not

given a reasonable amount of work, and a big L.T., if used as a spare, would be doing hardly any work at all for most of its time.

To cut a long story short, the set itself was examined when a new accumulator had been wired up, and the somewhat startling discovery was made that-in these days of regional schemes and alternative programmes—only one B.B.C. station was reccivable, together with a few faint squeaks from foreigners. This was because plug-in coils of an obsolete type were used, and the variable condenser used did not enable the wavelength range of one coil to overlap that of another.

The set was being worked in the London district, with the result that 2LO and 5GB should have been receivable on the mediumwaveband without the need for coilchanging. But in this instance 5GB came in the gap between two of the mediumwave coils, and the only indication of its presence was a faint whisper-almost inaudible—at the "all-in" setting of the tuning condenser. There was no long-wave coil, and so 5XX and Radio Paris were not available.

In addition to these troubles,



or LAMP

Ask for leaflet on improved methods.

FLUXITE LTD., Rotherhithe, S.E.1.

DON'T SAY "COMPONENTS" DEMAND "KEYSTONE" AND

GET THE BEST

KEYSTONE S.G. H.F. CHOKE

Specified in the "Electric Clarion Three" (Described in this issue)

Also used in many other well-known sets.

Specially designed for S.G. sets. Covers 20 to 2,000 Metres; negligible self-capacity; high inductance; one-hole fixing.

PRICE 5/-

Other Keystone Components include :-

Standard Wave Trap 12/6, H.F. Coupling Unit 10/6, Midget Reaction Condensers from 4/-, Drum Drive 5/-, Universal Tuning Coil complete with base and switch 12/6.

Fully illustrated folder on request.

S.G. H.F. Choke.

ASK YOUR DEALER FOR "KEYSTONE"


The BRITISH RADIO GRAMOPHONE CO., LTD.

77 CITY ROAD, LONDON, E.C.1 Telephone: Clerkenwell 5884

# LOOK OUT



Burton TWIN DRUM DRIVE CONDENSERS





SEE THE

Burton MID-LOG CONDENSERS METAL END PLATES

BurTon EMPIRE 3 VALVE SETS!



BUTTON SINGLE and BINOCULAR H.F. CHOKES

STAND Nos. 5, 36 and

The New BurTon Components include H.F. Chokes, Transformers, Drum Drive Condensers, Battery Switches and a New Range of Metal End Plate Condensers along with Valve Holders, S.L.F. Condensers, Bakelite End Plates, Reaction Condensers, Vernier Dials, Terminals, Baseboard Resistors, Panel Rheostats, Multiple Contact Switches, etc.

BurTon TRANSFORMERS

BurTon BASEBOARD CONDENSERS

Make your way to the BurTon Stand first. See the wonderful BurTon Empire 3 - Valve Sets (Battery and All Mains Models) Built by BurTon



BURTON S.L.F.CONDENSERS BAKELITE END PLATES

C. F. & H. BurTon, Progress Works, WALSALL, ENGLAND

Burton PANEL MOUNTING REACTION CONDENSERS

#### "MAKING SUPE OF GOOD RESULTS"

(Continued from page 366)

coil holder was of the type which would strike horror into the heart of an engineer! It wobbled, altered its setting and did not allow of anything like fine adjustment. So there was no possibility of the foreign stations, faintly received, being resolved into pleasing sound.

#### Fitting a Dual Coil

To effect a cure it would be necessary to scrap the moving coil-holder, and to put in its place a dual-range coil (which would tune-in 2LO, 5GB, and other medium-wave stations, and the long-wavers, such as 5 XX), and an accompanying reaction condenser and H.F. choke. This, with a slight modification, to the circuit, would enable semi-Reinartz reaction to be provided, which would overcome all the bugbears of "floppy" reaction, and enable faint distant stations to be tuned in with precision.

The cost of such a conversion need be only in the nature of a few shillings. Dualrange coils of very good efficiency are now available at ridiculously low prices, and the total cost of this component, together with a reaction condenser and H.F. choke need not be great.

Attention was next turned to the valves. These were, more or less, O.K., and had been fitted according to the specification given with the constructional article with the aid the power valve was of the "super" type taking (by measurement) 9 milliamps. This would have been excusable, and, indeed, an excellent figure had everything else been in keeping.

But the presence of a dubious-looking inter-valve transformer of cheap Continental make, coupled with the fact that the H.T. was provided by a 99-volt smallcapacity dry battery, made the use of this large-consumption power valve simply a wasteful extravagance.

So much distortion was always present owing to the faulty characteristics of the transformer, and owing to the insufficient H.T. supply, that a small-grid-swing power valve, or even an ordinary lowimpedance L.F. valve could have been used, with a consequent cheapening of running costs.

In the interests of good results, it would 

Gwing to the Complete Show Guide occupying a large amount of space in this issue it has been necessary to curtail some of the "A.W." regular features and "A.W." Tests of Apparatus and Information Bureau have been omitted.

**医过程时时时时时时时时时时时时时时时时时时时时时时时时时** 

of which the receiver had been built. But have been worth while investing in a really good inter-valve coupler, when a large H.T. battery would be needed adequately to supply the H.T. for the second valve. True, this would have meant a fair expense, probably 25s. for the transformer and 3d. a volt for H.T.; but the increased pleasure to be had from the set, and the greater economy over a long period of working would have made it well worth while.

#### Bad "A" and "E"

In this particular instance, too, the aerial and earth arrangements were defective. The former was badly insulated and consisted of a length of insulated steel wire-not at all ideal for the job. A similar length of enamelled "seven-twenty-two's" hung up on porcelain bobbin-insulators proved to be more than twice as efficient; and the cost—4s. 9d. all told!

The earth connection was made to a gas pipe, because this was near; but the total run of the gas-pipe to earth was far longer than to a more distant water-pipe : and as the gas-pipe was found to have composition joints it is doubtful if it made a proper connection with earth, anyway. minutes spent in unwinding the earth wire from the gas-pipe and in making a proper clip connection to the water-pipe, resulted in greatly improved selectivity.

It is, indeed, strange, that owing to simple faults such as these, people miss the best that is to be had from radio!

KU



The phenomenal success of the British General Tuning Unit during the past year and increased production in all directions have enabled us to reduce considerably overhead charges and to make a big reduction in the cost to the public. And besides being cheaper it is better. reversible moulded dial is now marked with white filled degrees and figures. Owners of last year's model who desire one of the new dials can obtain same for 1/-. And remember that this new A.T.U. gives you all wave lengths between 220-2,000 metres on one dial.

STAND NO. 107 RADIO EXHIBITION

From all Dealers of Repute or direct from

BRITISH GENERAL MANUFACTURING COMPANY LIMITED . . . London, S.E. 4 Brockley Works,



The Dr. Nesper A.C. Trickle Charger does not contain any fluid. No valves are used. It does not become heated or give off smell.

> Ask your dealer to show you the latest improvement in accumulator charging.



COLINDALE AVENUE. LONDON, N.W.9.

# POSITION



# NON-SPILLABLE

It is only natural that the C.A.V. Jelly Acid Battery should have its imitators. It is a compliment that reflects the marvellous success of a battery already standardised in many popular portable sets, and which is invariably recommended in the constructional articles of the Wireless Press.

The preparation of the special C.A.V. Jelly Acid, remains the secret of our chemists, however, and is not to be found in any other battery. Its use in conjunction with the special container provides a battery which is the lightest and most compact obtainable. It gives maximum capacity in any position, and is absolutely unspillable.

It is the battery for your portable set.

Our latest Radio Battery Catalogue No.P. will gladly be forwarded on application.

AVandervell & Coltra acton, London, W.3.

We are introducing this Season an entirely new and original range of H.T. Accumulators. Do not commit yourself until you have inspected these at the Radio Exhibition. We shall be showing a full range of this new H.T., suitable for all classes of Receivers, also the ever popular C.A.V. L.T. types in celluloid and glass.

The Original Jelly acid Baltery.

We are exhibiting at

The National Radio

Exhibition

OLYMPIA (NEW )

Stand No. 120



The Perfect Battery for all Portables





Price £3.0.0

The most critical listener with the most sensitive ear-this speaker was designed to please him.

Nor was appearance an afterthought. This speaker is finished in a rich brown colour and has a decorative grille backed with gold gauze.

This is the speaker to suit your pocket—you will know that you have an instrument which will satisfy you.

EDISWAN

ADVERT. OF THE EDISON SWAN ELECTRIC CO., LTD.,

Incorporating the Wiring Supplies, Lighting Engineering, Refrigeration and Radio
Business of the British Thomson-Houston Co., Ltd.,

HEAD OFFICE & WEST END SHOWROOMS, EDISWAN RADIO DIVISION: 18, NEWMAN STREET, OXFORD STREET, W.1. SHOWROOMS & TRADE COUNTERS IN ALL THE PRINCIPAL TOWNS

# For the Newcomer to Wireless: RECTIFICATION

WHAT exactly is meant by rectification?

You are referring, I suppose, to ordinary wireless reception?

Yes, that's what I want to know about.

You know that wireless waves as received by the aerial move up and down an enormous number of times in each second.

Yes, I have heard that their vibrations are pretty rapid.

When you are listening to London, waves flash through the ether and cause your aerial to vibrate no less than 842,000 times every second; but that is a comparatively low frequency for wireless.

Low!

Yes. If you happen to tune in Radio Malabar on the short waves the wavelength is 17 metres and the frequency of vibrations is 17,647,000 every second.

Phew !

To enable the wireless set, whether crystal or valve, to produce sounds, the diaphragm of the telephones or loud-speaker must vibrate in order to set up sound waves.

Yes, I follow that.

You will appreciate that no diaphragm could possibly vibrate 842,000 times a second—still less something over seventeen million times.

I suppose it would become red hot if

Quite possibly it would. In any case one wouldn't hear anything.

Why is that?

The shrillest note that the human ear can detect is one with a frequency less than 30,000 a second. In the wireless set it is necessary to convert these enormously rapid radio-frequency vibrations into audio-frequency vibrations.

That is done by rectification?

Yes. In both the crystal and the valve set we have appliances—the crystal and the valve—which will pass current only in one direction.

Please explain.

In the valve, current can pass only from the filament to the plate. In the crystal detector it can pass either from catwhisker to crystal cup or from cup to catwhisker, according to the crystal used. No reversal of current is crdinarily possible.

What is the effect of that?

Each wave consists of a crest or push, followed by a trough or pull.

I follow that.

Whatever detecting device is used only the crests or the troughs can be effective. In other words, one-half of each complete wave is strained out.

What happens then?

In the crystal set the uni-directional impulses are marshalled either by the fixed condenser wired across the telephones or by the invisible but still present condenser provided by the phone leads.

And in the valve set?

Hundreds, or possibly thousands, of impulses arriving upon the grid serve to build up a small rise or fall in the plate current. The net effect is that, though the grid potential varies at radio frequency, the plate current changes at audio frequency.

Am I right in taking it, then, that rectification results in the conversion of impulses far too rapid for the ear to detect into something that it can hear?

You have put it in a nutshell; that's exactly what takes place in any wireless

Telephones HOLBORN 1072 and 2072



P.G.F.5 Indicating 20 a.h. 2v. 11/9

P.G.F.7 Indicating 30 a.h. 2v. 13/9

# BELLING-LEE

## PRODUCTS for 1929-30

And now the Belling-Lee products for the coming season-all of them the result of years of experience in making the "little things that mean so much "-products for which there is a real need in modern sets.

Belling-Lee components are essential in constructing mainsoperated sets-sets where high voltages make anything but insulated terminals and plugs positively dangerous. Lookout for the future advertisements where each product will be dealt with more fullylook out for the Belling-Lee product that your set needs.







FUSE. Complete with Adaptor, 1/-Spare Fuse, 6d.

SPADE

TERMINAL,

TERMINALS Type 'B' .. 6d: Type 'M' .. 4½d: Type 'R' .. 3d.

PLUG AND SOCKET, (Panel portion, 3d.) (Flex portion, 6d.)

Ask your Dealer for Belling-Lee's Handbook-" Radio Connections."

FOR EVERY RADIO CONNECTION



Advl. of Belline & Lee, Ltd., Queensway Works, Ponders End, Middlesex



## Buy a guaranteed Accumulator

Every P&R Accumulator is sold with a six months' guarantee. Yet P & R's cost no more than ordinary batteries.

Consider the Peto & Radford P.G.5. It is a 2-volt battery of 20-ampere hours actual capacity—price 9/-. It embodies these features. Plates are sturdy and held in place by glass key-ways in the box. Paste is kept in by interlocking grids. Terminals have acidproof glands and cannot be reversed. The lid is of crackproof Dagenite, hermetically sealed at the edges. And, as we said above, it is guaranteed for six months.

This same battery is made with indicating floats-our patent, which tells you whether the cell is charged, half charged or run down-for only 2/9 extra.

Send for particulars of these and other P AND R Batteries (H.T. included) to:—
Peto & Radford, 93, Great Portland Street, London, W.I.

Telephane: Langham 1473

Glasgow Depot, 45 Clyde Place

AND

Repair Depot, 107a Pimlico Road.

PETO & RADFORD

**ACCUMULATORS** 

The beginning and the end in

W.T.4

POWER

This announcement is issued by THE NATIONAL ACCUMULATOR CO., LTD.

# OLYMPIA

The Radio Exhibition at Olympia will reveal nothing more astonishing than the Lewcos new developments. A combination of the finest materials and skilled workmanship, backed by scientific research, guarantees every Lewcos component to give superior reception. LEWCOS RECEPTION IS PERFECT RECEPTION.





The New Lewcos Dual Binocular Coil for the 1930 "Monodial"

Price 17/6

Lewcos 3-valve Kit Assembly.





The New Lewcos L.F. Transformer.

Price 30/-

he bass;

The London Electric Wire Company & Smiths Limited

CHURCH ROAD, LEYTON, LONDON E.10

Trade Counter and Cable Sales-7, PLAYHOUSE YARD, GOLDEN LANE,

Actual models of LEWCOS New Developments will be on view at Stand 64.



The LEWCOS Kit Assembly, illustrated above, will also be on view at Olympia.

# EXPERIMENTS WITH LOUD-SPEAKERS

#### Thermion on Converting Old Cone-type Instruments

IN the preceding article a general statement was made that a balanced-armature drive employed with a light floating cone and a baffle board might give results almost as good as those obtainable from a moving-coil loud-speaker. This statement requires a certain amount of qualification. Unless a moving-coil instrument is of firstrate make and design, its results may be distinctly disappointing. Reproduction from a really good moving-coil speaker is so excellent that it is difficult to tell with one's eyes shut whether one's own piano is being played or the music is coming from a studio many miles away. But many moving-coil loud-speakers have one distinct drawback: unless the volume from them is rather great they lose their natural

#### Volume Required

Now, in the average house with its rooms of moderate size what has been called "realistic volume" is, to say the least of it, somewhat trying. What the wireless loud-speaker ought to do in ordinary circumstances is to give, as it were, a miniature of the actual performance in the studio: everything must be reduced in proportion. The right moving-coil loud-speaker used with the right receiving set can do this, and, though it may sound heresy to say so, I maintain that the balanced-armature unit can do very nearly, if not quite, as well.

One of the great points about the moving-coil speaker is that it brings out the bass; but one can have too much bass—far more than there should be for proper musical balance. It is no good sacrificing, as often happens with mediocre moving-coil units, the brilliance of the treble and middle registers to the undue booming of the bass. And it must be borne in mind that the B.B.C. in its wisdom is apt to accentuate the bass when transmitting so as to help out the average loud-speaker.

The balanced-armature unit is handicapped in its reproduction of the bass by

the weight of the armature and the rod which connects it to the driven cone. Still, if given a fair chance, it can do wonders with notes near the bottom of the scale.

And now for the practical part of the problem of converting an old-fashioned large-diaphragm cone speaker to the more modern floating cone and baffle-board type. Provide the drive with a small and very light cone, and obviously inertia will play a much less important part in making reproduction fall short of perfection. The lighter the driven parts and the less their resistance to air, the more we are likely to hear of the bass. Remove, therefore, the old large and rather heavy diaphragm of the fixed-edge or free-edge type and discard it altogether.

We are left with the driving unit, mounted upon the frame of the loud-speaker, and its connecting pin. A suitable free-edged cone is one with an angle of about 45 degrees and a greatest diameter of some 6½ in. It is suspended freely in an aperture cut in a piece of thin wood by a ring of fabric or thin leather. The apex of the cone is provided with a small nipple with a setscrew to enable it to be fixed to the connecting rod.

How are we to mount the small piece of wood containing the aperture in which the cone floats? There are several simple and satisfactory ways of accomplishing this. In the majority of cases it is best to retain the metal frame of the loud-speaker, leaving the driving unit in position. The frame supporting the floating cone may, be mounted by means of wooden battens acting as distance pieces. In the case of many types of speaker it will be a very easy business to accomplish this.

The second method, which I have found very good, is to make use of Meccano perforated strips for the purpose. The ring on the frame which supported originally the large diaphragm will contain, in most cases, screw holes diametrically opposite one another. Fix Meccano strips to these and bend them downwards until they are at a suitable angle. Then with a pair of pliers bend down the free ends of the strips, cut off any unneeded portions, and fix the wooden frame by means of a couple of 4B.A. countersunk screws and nuts.

lighter the driven parts and the less their resistance to air, the more we are likely to wooden battens or Meccano strips are hear of the bass. Remove, therefore, the used, to see that the floating cone is proold large and rather heavy diaphragm of perly centred. Before the setscrew in the the fixed-edge or free-edge type and nipple is tightened up it must be absolutely discard it altogether.

(Continued on next page)



A Schneider Trophy Scene: mechanics on the pontoon with a portable listen to the report of the lap times

free to move on the connecting rod of the driving unit. A good way of seeing that the cone is free is to leave the setscrew quite loose and to blow gently into the cone. Quite a light blow should produce a considerable movement.

Alternatively, converters of old loudspeakers may employ one of the many floating cone chassis now on the market, fixing it to the original frame of the speaker either directly or by means of distance pieces. Again, there is little difficulty about the job if one tackles it with a certain amount of care.

There remains lastly the provision of a suitable baffle board. This should normally not be less than 24 in. square, and if space permits 36 in. square is better. The aperture, which, of course, should be in the middle of the board, should be slightly larger than the greatest diameter of the floating cone. A cheap and very effective baffle board may be made from 3/8-in. five-ply wood with mahogany veneer, which can be obtained at a cost of about ninepence per square foot. Fix this vertically to a baseboard of whitewood by means of small angle brackets. The loudspeaker frame is fixed to the baseboard by means of a couple of screws, pieces of wood being used, if necessary, as props to bring it to the height required to centre the floating cone in the aperture cut in the baffle.

### LETTERS TO

The Editor does not necessarily agree with the views expressed by correspondents.

#### Oscillation

SIR,—With reference to Ontake of the "Oscillation Fiend," I should "IR.—With reference to O.M.M.'s letter like to confirm his remarks.

On Sunday nights in particular, as soon as 5NO closes down, one is treated to the finest selection of bird impersonations it is possible to find, making distant reception possible only through a background of who-o-o-ps that would certainly convince "Thermion" that Ham-handed Henry and Oscillating Oswald are still very much alive. Mr. Moseley objects, quite rightly, to delay in the programme, but when he remarks, "Why London should have to wait until this local gossip is sent over beats me," I am afraid he is getting off the rails somewhat.

Why shouldn't London wait any more than should the provinces? And perhaps the "local gossip," which annoys Mr. Moseley, is of more consequence to the local listener than the rest of the news bulletin put together. Mr. Moseley should remember that London listeners are not the only pebbles on the beach.

I. J. C. (Gateshead).

\*0005 -

12/6

#### Accumulator H.T. Batteries

IR,—Referring to "Thermion's" advice as to not being "flabby" and failing to report to makers when their goods do not afford that service they claim. I have done as he advised and the makers took some interest in my letters. I even had a visit from their London agents, who also took some pains to remedy matters.

My everlasting cause for complaint is my accumulator H.T. battery, which is supposed to give 5,000 m/a hours' service.

My milliammeter (dead beat) in circuit shows my consumption is 8 milliamps -say, 10 for convenience. I use the set less than 3 hours daily—anyway, say 3. Now, allowing 20 per cent. loss, I should get 4,000 m/a hours; on this last figure I should get 4,000 ÷ 30, or 133 days' theoretical service, using 10 milliamps. for 3 hours a day.

I have not had 42 days' service from the battery at any time!

This brings me to that wretched thing called a hydrometer. With this wonderful instrument it takes me an hour and a quarter to get a rough reading of my 80 cells. (Think of that in 1929!) I once asked a service agent what was the reading of my cells on gassing. The agent was so shocked that he said: "Good Lord, we haven't time for that. E. E. H. (Gorleston). We regret that it has been necessary to hold over a large amount of correspondence.]

Wonderful Discovery!

Wireless enthusiasts are daily discovering the advantages of placing Polar Condensers behind their Panels. Place them behind your panel and recapture the old thrill of exploring the ether in search of new stations — and discovering them!

THE NEW POLAR DRUM CONTROL CONDENSER

has many points of interest and advantage which will appeal not only to those who are already confirmed users of Polar Condensers, but to those who have not yet experienced the pleasure of handling a really superior condenser.

This new Polar Condenser has both Quick and Slow Motion control. The scale, o-100, is clearly marked and gives definite hair-line readings,

which are easily read.
The condenser is secured to the panel by two screws. These screws pass through and hold the neatly designed Bakelite escutcheon, thus

entirely insulating the condenser from the panel and cutting out all possibility of shocks through the screws.

Dead true fixing. Very robust mounting.

Drums and Escutcheons are supplied in either Black, Walnut or Mahogany finish.

#### PRICES:

Complete with Escutcheon and Fixing Screws.

.0005 15/-.00035 14/9 .0003 14/6

SEE THEM ON STANDS

**128 & 1**33

**OLYMPIA** 



·06025 - 10/6 ·06015 - 1C/3 .00035 -12/3 .00015 5/9 \*0003 - 12/-.0001 5/6 1000 The full range of Polar Condensers is illustrated and described in our New Catalogue

\*60025

WINGROVE & ROGERS. 188-189, STRAND, LONDON, W.C.2





WE ARE AT **OLYMPIA** STAND 93

# The Ready Radio Review & Buyers Guide

PAY US A VISIT

M.B.

No. A.W.1

#### IT PAYS TO BUY EFFICIENCY

SEPTEMBER 1929

#### THE CLARION ALL-ELECTRIC

This receiver embodies the unique features of the CLARION 3 together with equipment for COMPLETE

Ŋ	IAINS DRIVE.				
			S:		
1	Cabinet, 16 by 8 by 15 in.	1	15	0	
1	Resiston panel		8	0 .	
2	Strips			4	
2	Ready Radio panel brackets		0	6	
2	J.B 0005 slow-motion con-				
	densers	1	13	0	
1	Cyldon .0001 reaction con-		_		
	denser		5	0	
2	Tunewell "Clarion" coils 1 aerial and 1 anode	1	1	0	
1	Bulgin double pole mains	-	-	v	
	switch		3	6	
3	Lotus valve holders		3	9	
	Lotus A.C. valve holder		1	3	
	Ready Radio screening box		6	6	
1	,		2	8	
1			~	6	
	Dubilier .0001 condenser		2		
	Dubilier 2-mfd. condensers		7	0	
				-	
55	Dubilier 1-mfd. condenser		5	0	
	Tolonhone No				Ī
	I alanhana Na				

		Ediswan 3 meg. leak	-10	1	6	
	1	Ready 600-ohm wire wound resistance and holder		2	9	
	1	Formodenser type J		2	0	
	1	Igranic 400-ohm potentio- meter		2	6	
	1	Peto-Scott S.G. H.F. choke		5	6	
	1	Lissen "Super" transformer		19	0	
	1	Lissen 100,000-ohm resist-		5	6	
	1	Ferranti B2 output choke	1	1	0	
	1	retraint be output choke	1	Т	U	
	2	Universal Clarostats	1	1	0	
	1	Varley Multi-volt -power transformer	g	10	0	
Ĩ.	40		-	10		
	1	Regentone No. 1 filter com-	1	10	0	
	4,	Belling-Lee terminals (marked)		2	0	
	1	Bulgin S.G. valve connec-		1	0	
				1	V	
	1	Belling-Lee flexible lead fuse holders		1	6	
	1	Adaptor or mains plug; 2				
	100	dial indicators; 20ft. Glaz- ite; screws, nuts, bolts, etc.		3	5	
	4	Mains valves (Det., 15/-;				
1		S.G., 25/-; Super Power, 15/-; and U8, 22/6	3	14	6	
-		Inclusive Total £19	•	7.	6	
				_	_	

#### KNIFE-EDGE THREE

A receiver which overcomes "REGIONAL" DIFFICULTIES

REGIONAL DIFFICULTI	CO	
1 Cabinet and baseboard 1	s. 5	d.
1 Resiston panel	8	0
2 Strips	0	6
1 Formo .0005 condenser	4	6
1 Formo .00035 condenser	.4	6
1 Lissen 400-ohm p/m-poten-		
tiometer  1 Wearite "Q" coil (aerial)	2	8
1 Wearite "Q" coil (aerial)	15	0
3 Lotus valve holders 1 Dubilier .0003 condenser	3	9
1 Dubille Control 1	20 02	
1 Lissen R.C.C. unit	4	0
1 Lewcos H.F. choke	7	9
1 Igranic type I transformer	17	6
1 Push-pull switch	1	3
4 Belling-Lee insulated ter-		
minals	2	0
2 Ready Radio panel brackets	2	11
1 Paxolin tube, 3in. by 2in 1 oz. Lewcos No. 30 d.s.c. wire		10
1 Igranic .00027 max, preset:	2	6
7 Wander plugs, marked; 2	-	
spade tags; 3 yds. flex;		
20ft. Glazite	4	0
3 Valves as specified 1:	13	6
(BO3: 17 (:1-1:) 000	e e	-
TOTAL (including válves) £7	5	6
Any parts can be supplied separ	rate	ely
Any components for these receiver	S-C	an
be supplied separately if desired	1.	

#### SERVICE AND SATISFACTION

We have customers all over the world who have taken advantage of the Ready Radio Service. We receive every day testimonials and letters of appreciation: It pays to advertise good products and it pays to tell you about ourselves because we know it will pay you to avail yourself of our service.

#### TO HOME CUSTOMERS

Your goods are dispatched post free in sealed cartons or carriage paid by rail: A nominal charge of 2/- is made on crates, and this amount is credited if the case is returned within 7 days. Note.—You can, if you desire, avail yourself of the C.O.D. system.

#### TO OVERSEAS CJSTOMERS

All your goods are very carefully packed for export and insured, all charges

#### WRITE, WIRE or' PHONE

If you require any goods not shown in our lists, send your order and they will be dispatched promptly at list prices C.O.D.

Telephone No. Hop 5555 Private Exchange

### READY RADIO

159. BOROUGH HIGH STREET, LONDON BRIDGE, S.E.1.

(Three Minutes from London Bridge Stations)

Telegrams: Ready Hop 5555 London

To Ensure Speedy Delivery, Mention "A.W." to Advertisers



Specially made to improve your Set!



FOR ALL REQUIREMENTS AND BETTER RECEPTION

Type	Volts	Amps.	Use in Set	Price
B.A.9	2	0.05	General Purpose	5/6
B.C.9	2	0.1	Power Valve	6/6
B.D.9	2	0.2	Super Power Valve	8/~

Ask Your Local Dealer or Write Dept. "A.W."

THE CONCERTONE RADIO & ELECTRICAL CO., LTD.

329, HIGH HOLBORN, W.C.2

'Phone: Hol, 8667



1929 PRICES
Standard Capacity.
"Wiray" 9-volt Grid
Blus Type 2/"Wirin" 60-volt 11-T
Type 10/6
"Wirup" 99-volt 11-T
Type 20/Treble Capacity.
"Kotin" 60-volt H.T.
Type 19/"Kolup" 99-volt H.T.
Type 32/6
"Kolup" 99-volt H.T.
Type 32/6
Your Dealer stocks them. 1929 PRICES

#### MILES PER GALLON!

In these days of groaning taxation, one of the first questions you ask about a car is "How much per mile is it going to cost me?" And you find that it is not necessarily the cheapest car that costs least to run.

Apply the same rule to your H.T. Battery and you will find the same result.

Therearemany H.T. Batteries cheaper than the Hellesen in first cost, but there is none from which you get so many milliampere-hours' service per penny of cost.

It pays you every time to get a Hellesen, particularly if you get a Treble Capacity, which costs less than twice the price of a Standard Capacity.



A. H. HUNT, LTD., CROYDON, SURREY

# COMPONENTS

#### IMPROVED TYPE H.F. CHOKE

Centre tapped Iron core Suitable for Choke Output Units

Inductance Resistance Self-capacity Effective Range 10-2,000 metres

300,000 microhenries 200 ohins 3.5 M.M.F.

Price 6/6

#### TALISMAN COIL

The wonderful efficiency of the Talisman Receiver is due to the special coil used. Mr. L. A. Chapman designed a special Dual Range Coil and the Wearite "Talisman" Coil is made exactly to his specification.

Price 7/6

(Sole Manufacturers under Licence) New A.C. Valve Socket - - -Vertical Type

Write for Free Lists:


WRIGHT & WEAIRE, LTD. 740, High Road, TOTTENHAM, N.17

\*Phones: 3847-3848

VISIT US AT OLYMPIA Sept. 23-Oct. 3 STAND 221

1/3

# THE LITTLE TRANSFORMER WITH THE GREAT CURVE



Type "J"

PRICE 17/6
BUT WORTH MORE

Specified in the

"KNIFE EDGE THREE"

WE ARE EXHIBITING AT

STANDS Nos. 161, 162



Write to Dept, D130



# SEE! AND HEAR!

THE NEW Wonder

BULLPHONE CONE UNIT


Duplex Reed, 4 pole, three impedances available.



Adjustable tone, in a dustproof bakelite case.



Hearing is Believing!



DUAL COIL

> 12/6 EACH

Suitable for any and every circuit.

SEE OUR COMPONENTS ON

STAND 60

BULLPHONE LTD.,

38 HOLYWELL LANE, E.C.2

Phone: Bishopsgate 9180



### Weekly Tips-Constructional and Theoretical by W. JAMES

#### Choosing a Transformer

MANY intervalve transformers have a ratio of 3 to 1. In other words, there are three times as many turns of wire in the secondary winding as in the primary.

Under favourable conditions the voltage generated in the secondary is three times that in the primary, which accounts for the saying that a transformer steps up the voltage. One might, therefore, ask why not a ratio of say six to one or even more, in order that still greater voltage may be developed.

Unfortunately, there is a limit to the ratio which may usefully be employed with a given valve. Much depends upon the type of valve and more especially upon its anode impedance. As a general rule, the lower the anode impedance of a valve, the greater the step-up ratio that may be employed for identical quality of reproduction. Thus, a transformer having a ratio of six or eight to one might be employed with every satisfaction, after a valve of 4,000 or 5,000 ohms impedance, but the ratio would have to be restricted to about 3 to 1 for a valve of from 10,000 to 20,000 ohms.

The size of the core and its magnetic properties are of vital importance. Ratio by itself is valueless, but ratio and the impedance of the primary winding at various frequencies, are factors which enable one to form a fair opinion of the worth of a transformer. A further important factor is the actual value of the inductance of the primary under various working conditions.

It is therefore apparent that a transformer is really a complicated piece of apparatus as regards its electrical properties, and that ratio by itself does not mean a great deal. Most manufacturers who issue a transformer having a ratio of 3 to 1 have designed their product to suit valves of moderate impedance, however, and usually a curve is given with the object of showing the results to be expected from a combination of a transformer and a particular valve.

#### Those Long Aerials!

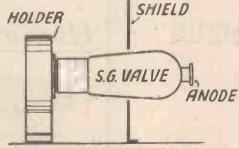
I have recently had an opportunity of testing a number of receivers with particular reference to their selectivity and magnification. I have been particularly struck by one point, and it is this.

Much depends upon the size of the aerial and its construction and also upon the earth. It is well-known that the apparent selectivity of a set increases as the aerial is reduced in length, and I have found that several sets which magnified very well have put up excellent performances when used with a small aerial, but were not sufficiently selective when connected to what is known as a standard aerial. Such an aerial would be 100 ft. in overall length.

For the new conditions, a total length of 60 ft. is generally ample, and indeed those who are troubled by a powerful station may find an aerial of 40 ft. the best.

#### S.G. Valve Mounting

The shielded valve was designed with the object of allowing stable highfrequency amplification to be obtained, but not very long after this type was issued it was found the anode-grid capacity was still sufficient to set a limit to the magnification. As a result, if precautions



Method of mounting screen-grid valve in order to obtain the most efficient shielding

are not taken, high-frequency amplifiers will oscillate and, therefore, be difficult to tune, and provide unsatisfactory results.

It would appear that the latest valves are rather better than earlier samples.

#\*\*\*\*\*\*\*\*\*\*\*\*\*\*\*\*\*

#### **NEXT WEEK:**

HOW TO MAKE AN UP-TO-DATE MOVING-COIL SPEAKER Better results are therefore to be expected. Practical tests indicate that more magnification may be obtained with greater stability. With improved valves, however, circuit couplings must be still further minimised, and the question arises as to whether it has become essential to shield the high-frequency valve itself.

This question is easily answered by tests which have shown that the method of mounting the valve in a screen is worth while. The simple upright screen having a hole in it which is a fairly good fit round the bulb of the valve, seems satisfactory. Suitable valve holders are now available, and there are no difficulties in fitting or removing the valve. See the accompanying sketch. A simple screen of this type effectually separates the anode and grid circuits, provided care is taken, and allows one to obtain the maximum results.

#### Test Your G.B.

Most amateurs know why a grid battery is employed in a receiver. One important reason for its inclusion is that the anode current is reduced to a value which allows the maximum volume, or magnification as the case may be, to be obtained.

Thus, as an example, a well-known make of power valve passes a current of 20 milliamperes when no grid bias is used and of about one half of this amount when the bias is 9 volts negative. This difference is a considerable one because the usual high tension battery will not last very long when it is supplying 20 milliamperes, whilst it will have a normal life when the current is about 10 milliamperes.

Having this point in mind you may well imagine how surprised I was when testing a new set to find the current was something like 35 milliamperes. A test something like 35 milliamperes. A test something like 35 milliamperes. The grid bias battery was wrongly marked. The end which was marked positive should have been negative.

A mistake of this description is serious. Had I not noticed there was something wrong, the high-tension battery would have discharged itself in a week or two and the power valve would probably have suffered. It is therefore, a good plan to test a grid battery before it is used in a set, and those who are without a voltmeter ought to make a point of having a new battery testel at the time it is purchased.

A Daventry-Local Crystal Set

BLUEPRINTS

Copies of the "Wireless Magexine" and ot "Amateut Wireless" contain no descriptions of all these sets can be obtained at 1s, 3d, and 4d. respectively, post free. "Amateur Wireless " sets and " W.M." All Post Free

A \$17. O ..

#### CRYSTAL SET (6d, each)

	0.3	stat Det		0 0	PA WALLO	3
ONE-	VAL	VE S	SETS	(15,	each)	
Reinartz One			• •		WM127	

#### TWO-VALVE SETS (1s. each)

This to West Dilotte wave I WO (D. I	1411121	7.0	23 34 1 24
1929 Favourite Two (D, Trans)		47.0	AW136
Loud-speaker America Two			COLWA
Talisman Two (D. Trans)			AWIGH
Hyper-selective Two (D, Pentode)			AW198
Metcor 'I'wo (D, 'Trans)			WM114
Clipper 'I'wo (D, Trans)			WM135
Continental Two (D, Trans)			WM143
Stay-put Two (All-AC, D, Trans)			WM155
Ether Ranger (D. Trans)			WM156
ABC Two (D, Trans)			WM160

#### THREE-VALVE SETS (1s, cach)

All-Britain Three (H.F., D, Trans) AW158
Bantam Three (D. RC, Trans) AW162
Listener's Three (HF, D, Trans), price 4d., free
with copy of "AW" AW169
1929 Favourite Three (D, RC, Trans) AW179
Local and Continental Three (HF, D, Trans
or D, RC, Trans) AW189
Broadcast Three (SG, D, Trans) AW192
James dual-range Three (HF. D. Trans) AW196
All-wave High-mag, Three (HF, D, Trans) AW199
Clarion All-electric Three (SG, D, Trans) AW200
Knife-edge Three (D, RC, Trans) AW201
All-wave Screen-grid Three (HF, D, Trans) WMIIO
Standard Coil Three (HF, D, Trans) WM117
Wide-world Short-waver (SG, D, Trans) WM120
The Q3 (D, RC, Trans) WM124
Lodestone Three (HF, D, Trans) WM129
Simple Screen Three (HF, D, Trans) WM131
Dynamic Three (AC-SG, D, Trans) WM136
At Home Three (D, 2RC) WM141
Short-Wave Link (D. RC, Trans) WM142
Binowaye S.G. Three (SG, D, Trans) WM152
Fanfare (D, 2 Trans) WM157
Brookman's Three (SG, D, Trans) WM161
FOUR-VALVE SETS (1s. 6d. each)

FOUR-VALVE SETS (1s, 6d. each)
Overseas Short-waver (HF, D, 2 Trans) AW133
Touchstone (HF, D, RC, Trans) WM109
Binowave Four (SG, D, RC, Trans) WM119
Standard-coil Four (HF, D, 2RC) WM122
Dominions Four (2SG, D, Trans) WM134
Short-wave Adaptor for Dominions Four WM140
The Drum Major (HF, D, RC, Trans) WM137
Music Player (HF, D. RC, Trans) WM144
Arrow (SG, HF, D. Trans) WM154
1930 Monodial (2SG, D, Trans) WM158
All-electric Four (All AC-SG, D, RC, Trans) WM162

#### FIVE-VALVE SETS (1s. 6d. each)

Fidelity Five (HF, D, 2RC)
All-wave Lodestone Five (HF, D, RC, Pushpull)
WM146

#### SIX-VALVE SETS (1s. 6d. each)

0111 01120 0 0 0 0 0 0 0 0 0 0 0 0 0 0 0	
Short-wave Super-6 (Super-het, Trans)	AW671
Eagle Six (3 HF, D, RC, Trans)	WM105

#### AMPLIEIEDS /1s cach)

Airti Militario ita, cuon	1	
"A.W." Gramophone Amplifier (3RC)		
Searcher Unit (HF)		AW176
Gramophone Amplifier (3 v.)		AW187
Signal Booster (HF Unit)		WMIZS
Auditrol Amplifier		WM132

#### MISCELLANEOUS /10 mich

MISCELLAITEOUS (15, Cach)	1
H.T. Eliminator for A.C. (200 v. output) :.	AW102
	AW123
Arcadian Linen-diaphragm Loud-speaker (Full-	
size)	AW177A
D.C. ddnit (HT)	AW 178
Short-wave Adaptor (1 v.)	AW183
	AW191
	AW193
	AW195
	AW197
	WM1125
	WM126
	WM1133
	WM147
A.C. Mains Amplifier	WM149
A.C Mains Unit for All-wave Lodestone Five	
H.T. Unit for A.C. Mains	WM159

#### PORTARIE SETS

· · · · · · · · · · · · · · · · · · ·	
Arcadian Portable (SG, D, z Trans) with	
linen-diaphragm loud-speaker (half scale) AW177	1/6
f.s.s.o Portable (D. Trans) AW181	1/6
Talisman Portable (SG, D, 2 Trans) AW184	1/6
Holiday Portable Three (D. RC, Trans) AW188	1/-
Wayfarer Portable (Super-het) WM139	1/6
1929 Chummy (SG, D, Trans, RC) WM145	1/6
Picnic Portable (D, RC, Trans) WM148	1/-
Enchanter Portable (2HF, D, RC, Trans) WM150	1/6

When ordering Blueprints please send Postal Order NOT STAMPS

AMATEUR WIRELESS



In addition to their own extensive range, PETO SCOTT offer YOU every known Radio Receiver or Component—all on

# SERVICE AFTER SALES

The following list is merely representative, and we ask you to fill in the coupon below or send us a list of your requirements.

#### H.T. ELIMINATORS, ETC.

REGENTONE W.lb S.G. (A.C. Mains), for S.G. and Pentode sets. Send only 9 & Balance in 11 monthly installments of 9/2. EECO 37:20 (A.C. Mains), also for S.G. and Pentode sets. Send only 7'4. Balance in 11 monthly installments of 7'4. ALL LEADING MAKES OF ELIMINATORS, from 4/7 first

DEADING BANKS OF ELIBITATIONS, from \$77 in the payment.

CLDRAM AUTO POWER UNIT, comprising special 120-voit Acc., with A.C. Makin Charger, all in metal case. Uses Westinghouse Metal Rectitler. Send only 10/10. Balance in 11 monthly instalments of 10/10.

MAINS OMMPONENTS AND VALVES of every description are

available on easy terms. Full details in our catalogue. For example: WESTINGHOUSE METAL REOTIFIER, Type H.T.I., with Regentone Power Transformer, type W.R.I. Send only 9,2. Balance in 11 monthly instalments of 9,2.

#### LOUD-SPEAKERS

CELESTION 6.12, in oak. Send only 10/4. Balance in 11 monthly instalments of 10,4. In mahogany, 10/9.

CELESTION Z.20, In oak, Send only 14/3. Balance in 11 monthly instalments of 14/3. In mahogany, 15/2. E.T.E. JUNIOR B.K. UNIT (for G-volt acc. or D.C. mains). Send only 11/7. Balance in 11 monthly instalments of 11/7. Send only 13/6. Balance in 11 monthly instalments of 11/7. Balance in 11 monthly instalments of 13/6. Balance in 11 monthly instalments of 21/6. Balance in 11 monthly instalments of 11/8. Ac. and D.C. models available. PETER GRASSMAN MOVING-COIL UNIT (for 6-volt acc. or D.C. Mains). Send only 9/6. Balance in 11 monthly instalments of 18/6. Can decomposite of 1/6. Balance in 11 monthly instalments of 16/6. Send only 15/2. Balance in 11 monthly instalments of 16/6. ULTERA AIR ORROME. ULIZ Cabinet Model. Send only 9/7. Balance in 11 monthly instalments of 1/4. Uli Cabinet Model. Send only 9/8. Balance in 11 monthly instalments of 9/6. Solinet Models and all Classis also available. ELUE SPOT 66/8. UNIT, with SQUIRE MODEL 101 CONE ELT.

BLUE SPOT 66.K UNIT, with SQUIRE MODEL 101 CONE KIT. Send only 5/11. Balance in 11 monthly instalments of 5/11.

# **OLYMPIA EXHIBITION**

STANDS 42, 43 and 44
On these stands we have gathered together the cream of the Exhibition for your inspection. See all the latest models SIDE BY SIDE.

#### CONSTRUCTORS' KITS

NEW OSRAM MUSIO MAGNET. Send only 12/4. Balance in 11 monthly instalments of 12/4. Valves Extra. ALL-ELECTRIO CLARION (described in this issue). Kit Including polished mahogany Cabinet, Panel, and all components and Valves. Send only 33/5. Balance in 11 monthly instalments of 33/5.

of 33/5.

S.G. BROWN, MODEL B. Three-valve accened grid set.
Complete kit and Cabinet. Send only 18,-, Balance in
10 monthly instalments of 18.

McMIOHAEL SCREENED THREE. Complete kit of components, excluding Cabinet, Valres, etc. Send only 16/3.

Rainnce in 11 monthly instalments of 18-3.

BOWER-LOWE, UNIVERSAL SHORT-WAYE KIT, including
Coils, for 10 to 5,000 metres and Valves. Send only 46/1.

Balance in 11 monthly instalments of 25,6.

#### COMPLETED RECEIVERS

KOLSTER-BRANDES K.B.102 S.G. and Pentode 3-valve set. Valves and Royalty included. Send only 17/11. Balance in 11 monthly instalments of 17/11.

PHLIPS, TYPE 2514, S.G. and Pentode set for A.C. Mains, Complete except loud-speaker. Send only £1 10s. Balance in 11 monthly instalments of 37/2.

EKOO S.G.P. THEEE for A.C. or D.C. Mains. Complete except loud-speaker. Send only £4 8. Balance in 11 monthly instalments of 33/8.

PETO-SCOTT RADIOGRAMOPHONE, for A.C. Mains, comprising Philips 2-valve Receiver, Garrard Motor, B.T.H. Pick-up.

and Tone Arm, and latest Air-Chrome Speaker, all fitted in a beautiful Oak console Cabinet, with ample room for record astorage. Send only £5 5s. Balance in 11 monthly instalments of 42/-.

BRITISH RADIO GRAMOPHONE OO.'s "CRAIGWEIL," MODEL 12. Three-valve self-contained Receiver absolutely complete. Send only 42/-. Balance in 11 monthly instalments of 21/-.

MARCONI 55 PORTABLE RECEIVER. Send only 30/-.

Balance in 12 monthly instalments of 30/6.

#### MISCELLANEOUS

MISCELLANEOUS
FERRANT ELIMINATOR ETT, for home construction, using Westinghouse Metal Rectifier; output, 200 v., 100 m/n, for A.C. mains. Send only 40/s. Balance in 11 monthly instainments of 22/8.
STANDARD WETE E.T. 144-VOLT BATTERY, 10,000 m/n. Absolutely complete. Send only 7.2. Balance in 11 monthly instalments of 7/2. All parts for these batteries available. EXIDE 120-VOLT H.T. ACCUMULATOR, Type W.I. in crates. Send only 6 11. Balance in 11 monthly instalments of 6/11.
MEASURING INSTRUMENTS of all flyeps by the leading makers. See Catalogue for full details.
THE ADAPTAGEAM converts your existing radio receiver to a modern Radio Gramophone. Perfectly simple: Takes proceedically any set. Garraf Motor, B.T.H. Pick-up, balanced armature Loud-speaker. All fitted in a landsome polished Oak Cabinet. Send only 39/6. Balance in 11 monthly installments of 22/s.

OUR NEW SEASON'S CATALOGUE contains 48 large pages, profusely illustrated and with detailed descriptions of the 1929/30 products of ALL THE LEADING MAKERS. Receivers, Components Radio Gramophones, Pick-ups, etc., all are dealt with; in fact you will find the new Easy Way Catalogue A VERITABLE GUIDE TO RADIO, Get your copy now.

Free Demonstrations and Advice by Qualified Engineers at our Shops:

77, City Road, London, E.C.1.

62, High Holborn, London, W.C.1.

4. Manchester Street, Liverpool.

33, Whitelow Road, Chorlton-cum-Hardy, Manchester.

Mail coupon in unscaled envelope under 1d, stamp. 

#### COUPON.

Please send me your New 48-page Illustrated Catalogue.

ADDRESS....

# MAINS COMPONENTS MAINS RECEIVERS All of them the outcome of 5 years' specialized experience in Mains Work. All of them covered by our 12 months' guarantee which includes the Westinghouse Metal Rectifier, incorporated in all our A.C. Models. Our new ART BOOKLET contains much interesting information on "Radio from the Mains." Write to-day for free copy



REGENT RADIO SUPPLY CO 21, Bartlett's Bldgs, Holborn Circus London, E.C.4. %elephone, Central 9661

#### AT HOME WITH "EXIDE"

"THERE is no finality about accumulators. There may be an epochmaking invention some day. Exide are on the look-out for it all the time and through their organisation in all countries. There is no sign of it yet."

In these words Mr. D. P. Dunne, director of the Chloride Electrical Storage Co., Ltd., summed up the policy of Britain's largest accumulator makers on the occasion of a special Press visit to the Exide works at Clifton Junction on September 10, at which AMATEUR WIRELESS was represented by the Editor and a member of his staff.

This factory, which covers an area of 37 acres and gives employment to 2,000 people, is one of the three largest in the world devoted exclusively to the manufacture of accumulators. It is safe to say that nobody who has been over it will ever misuse an accumulator again!

No praise can be too high for the splendid Exide organisation, which is probably the best of any works in the country. Extraordinary care is taken to prevent any chance of lead poisoning; in fact there has not been a single case of this dread disease since the end of 1927.

#### A Man's Job!

Every man handling lead oxides (women are not employed on this work at all) has to take a compulsory bath before changing into his own clothes; special working clothes are provided by the company, and twenty minutes of works time are allowed for bathing and changing. Compulsory mouth-washing and teeth-cleaning are also the order of the day in this department.

The most spectacular process is the testing of ebonite accumulator cases for pinhole faults that would cause trouble were they put into use.

Each case is placed upside down on a metal block and is wiped all over with a kind of metal "brush." A high voltage is applied between the brush and the turntable; consequently a spark takes place at any pin-hole and clearly visible to the operator. Quite a large spark is obtained from a hole so small as to be invisible in the ordinary way.

Wireless batteries are made at Clifton Junction in all sizes and types. All work involving the use of celluloid is isolated from the rest of the works and automatically-closing fireproof doors are provided.

At every stage in the manufacture stringent tests are applied. No faulty battery can possibly get out of the Exide works. During the war the output averaged 100 tons of submarine accumulators per week, and the company is proud of a lefter of thanks from the Admiralty stating that not a single instance of failure regarding the batteries was recorded.

There is just one other point that deserves particular mention: if you work for the Exide people for twenty-five years, you will receive a long-service gift of floo!



WHITELEY BONEHAM & Co., Ltd.

Nottingham Road, Mansfield, Notts.

Telephone: Mansfield 762 Telephone: "Whitebow, Mansfield."

London Office:

21 Bartlett's Buildings, Holborn Circus, E.C.4

National Radio Exhibition, Sept. 23rd—Oct. 3rd, 1929




Again selected in this week's issue by the "Amateur Wireless'' Technical Staff, for inclusion in their special EXHIBITION CIRCUIT

#### CLARION ALL-MAINS 3



PRICE 10/6EACH



ANODE

DUAL RANGE



Above coils for 6-pin base mounting—from 7/9 each. Panel mounting, 10/6

Clarion 3, Dominion 4, Mullard S.G.P.3, Cossor 3, Lissen 3, etc. Colls, Dual Range, 10/6 each.

Bantam 3, Favourite 2 and 3, Mullard's 3, and 3 Star, DUAL COILS for baseboard fitting as illustrated.

PRICE 8/3 EACH

NO 6-PIN BASE REOUIRED.

2-pin coils from 1/6 each. Complete Wavetraps, 10/6 each.

# STAND 95—Olympia Exhibiti

TURNER & CO. 54 Station Rd., London, N.11

# M.P.A. (OMPONENTS -BEST IN RADIO!

#### MADE TO A STANDARD THAT SETS A STANDARD!

#### M.P.A. ELIMINATORS

Wide research and experience are behind these new components Every Eliminator is tested to over 1,000 volts A.C. for breakdown and complies in every way with I.E.E. regulations.
UNIVERSAL MODEL A.C.—For input voltages from 200-250 volts. Supplies H.T., in 6 tappings from 200/60 volts, output at 200 volts 50 m.a., L.T. (A.C. 4 v.—4 amps.). Grid Bias in 20 one-volt steps. (Exclusive of Marconi Royallies).

GENERAL PURPOSE MODEL A.C.—For input voltages from 200-250 volts. Supplies H.T. in 6 tappings from 200/66 volts—output at 200 volts, 50 m.a. L.T. for ordinary (D.C.) valves variable 2/6 volts, and Grid Bias, 20 one-volt steps.

Price \$16.16.0 (Exclusive of Marconi Royallies).

POWER MODEL A.C.—For Public Address Systems and Power Amplifiers. For input voltages from 200-250 volts. Supplies H.T. 400 volts and six for 200/60 volts. Output at 400 volts, no m.a. Output at 200 volts, 45 m.a. L.T., A.C. valves, 4 volt, 6 volt; and Grid Bias, 20 one-volt steps and one variable supply to 150 volts. (Exclusive of Marconi Royallies).

Price \$23.0.0

#### M.P.A. CHOKES

Power Smoothing Choke (Type SM/500).

EXCEPTIONAL EFFICIENCY! FIRST-CLASS WORKMANSHIP!
Carrying capacity 500 milliamps, suitable for smoothing in power amplifiers. Tested to over 1,000 volts for breakdown. Complies in all respects with I.E.E. regulations.

M.P.A. Chokes, L.F.
M.P.A. CHOKES, L.F.—Maximum inductance at full load No increase in temperature. Comply with I.E. regulations. Tested to over 1,000 volts A.C. for breakdown.

volts A.C. for breakdown.		
"A" Series: Carrying Capacity	"B" Series:	Carrying Capacity
30 Henries 170 m.a.		
50 Henries 90 m.a.	50 Henries	
150 Henries 55 m.a.	150 Henries	12 m.a.
Price 37/6		Price 25/-

#### M.P.A. MAINS TRANSFORMERS

High efficiency with first-class workmanship. Tested to over 1,000 volts A.C. for breakdown. Comply with I.E.E. Regulations in every respect. Blueprint of suggested circuit supplied with each transformer. AMT/50.—Primary tapped for all A.C. voltages. Secondary 200+200 volts full wave. 45 milliamps output. Filament-heating, 2 volts+2 volts—3 amps. output. 2.5 volts+2.5 volts, 2 amps output. Price 65/-

AMT/100.—Primary tapped for all A.C. voltages. Secondary 400+400 volts full wave, 100 milliamps output. 200+200, 45 m.a. For G.B. or intermediate or both. Filament 4 volts, 2 volts, 2.5 volts, 2.5 volts—3 amps. at 4. 3 amps. at 2. 2 amps at 2.5. Price 105/-

#### M.P.A. CHANGE OVER SWITCHES

M.P.A. POTENTIAL DIVIDER

For H.T. and G.B. supply. Another product of the M.P.A. Research Laboratory. 20,000 ohms resistance for Grid Bias and 2,000 ohms (heavy duty) for H.T. supply. 8 values H.T., 20 tappings G.B. in one-volt steps. Carrying 50 m.a. on H.T. tappings. Price 7/6



THEM ON SEE STAND and demonstration 1 6 5 room "O" Gallery

All the best dealers stock M.P.A. Products M.P.A. WIRELESSLId., Pepi 19, Radio Works, High Rd., Chiswick, W.4

# BROADCAST TELEPHONY

		-	
	Kilo-		ower
Metres o	cycles	Call Sign (	Kv)
		T BRITAIN	
25.53	11,751	Chelmsford (5SW):	LE Ó
*200		Lecds (2LS)	
	7,500	Belfast (2BE)	
	1,238	Newcastle (5NO)	
	1,040	Swansea (5SX)	0.13
	1,040	Stoke-on-Trent	
	-,-,-	(6ST)	0.13
288.5	7.040	Sheffield (6LF)	0.13
288.5	1,040	Plymouth (5PY)	0.13
288.5	1,040	Liverpool (6LV)	0.13
288.5	1,040	Hull (6KH)	0.2
288.5	1,040	Edinburgh	
		(2EH)	0.35
288.5	I,040	Dundee (2DE)	0.13
288.5	1,040	Bournemouth	
000 #		(6BM)	1.0
288.5	1,040	Bradford (2LS)	0.13
*301	995	Aberdeen (2BD)	1.0
*310	968	Cardiff (5WA)	1.0
*356 *377	842	London (2LO) Manchester	2.0
-011	797	(2ZY)	1.0
*393	753	Glasgow (5SC)	1.0
*479	626	Daventry (5GB)	
*1,554	193	Daventry	
	- 33	(5XX)	25.0
	A	USTRIA	
*246	1,220	Linz	0.5
*283	1,058	lansbruck	0.5
*352	.85I	Graz	5.0
*453	666	Klagenturt	0.5
*517-	581	Vienna	15.0
630		ELGIUM	0.05
516	1,391	Charleroy (LL)	0.25
246	1,219	Antwerp	0.4
946 1	1,218.	(Anvers) 4ED	0.4
210.1	2,220.	Brussels	0.5
250	I,200	Ghent	0.5
280	1,071	Liége	0.5
312		4 Arlon	0.25
*509	590	Brussels	
		ENMARK	
*281	3,067	Copenhagen	
	,,,,,	(Kjobenhavn)	1.0
1,153	260	Kalundborg	7.5

	(Broadcasting stations classified by co								
		Kilo-	Station and P	ower					
1	Metres	cycle3		Kw.)					
			RANCE						
	170	1,750 .	St. Quentin	0.25					
	211.3	I,420	Béziers	0.1					
	220	1,304	Fécamp	0.5					
	230	1,304	Ste. Etienne	0.3					
	231	1,301	Nimes	1.0					
	237	I 265	Juan-les-Pins	0.1					
	238	2,260	Bordeaux (Radio						
		-,	Sud-Ouest)	2.0					
	240	1,250	Radio Nîmes	1.0					
	*255	1,175	Toulouse (PTT)	1.0					
	*265	1,130	Lille (PTT)	0.8					
	268	I,IZI	Casablanca	2.5					
	*272	1,103	Rennes (PTT)	1.0					
	*2 86	,	Montpelier						
			(PTT)	1.5					
	292	1,028	Radio Lyons	1.5					
	*294	2,020	Limoges (PTT)	0.5					
	304	986	Bordeaux (PTT)	0.5					
	304	986	Agen	0.3					
	309	970	Radio Vitus	20					
	*316	950	Marseilles (PTT)	0.5					
	326.5		Grenoble (PTT)	1.5					
	245	859.6		0.5					
	348	869	Strasbourg	0.3					
	264	824	Algiers	2.0					
	368	815	Radio LL	0.7					
	8001	. 00	(Paris)	0.5					
	*381	288	Radio Toulous	9.0					
	41.1	739	Radio Maroc	0.0					
	490	600	(Rabat)	2.0					
	436	687	Radio Flandre	0.5					
	447	600	(Lille) Paris (Ecole	0.5					
	221	671	Sup. PTT)	0.7					
	468	640	Lyons (PTT)	5.0					
	1,350	222	Tunis (Kasbah)	0.6					
	1,464	205.3		8.0					
	*1.7:5	174	Radio Paris	8.0					
	1,100	*/*	2000010 0 00110 111	0.0					
		GI	ERMANY						
	*218	I,373	Flensburg	1.5					
	*227	1,319	Cologne	4.0					
	*234	1,283	Muenster	4.0					
	.*239	1,256	Nurnberg	4.0					
	*246	1,220	Kiel	0.7					
	*246	1,220	Cassel	0.7					
	*253	1,184	Gleiwitz	6.0					

ntry and	l in orde	r of wavelength	5)
	Kilo-	Station and	Power
Metres	cycles	Call Sign	(Kw.)
*259	1,157	Leipzig	. 4.0
*270	1,112	Kaiserslautern	
*276	1,085	Koenigsberg	. 4.0
*283	1,058	Magdeburg .	. 0.7
*283	1,058	Berlin (E.)	. 0.7
*283	1,058	Stettin	
*319	941	Dresden	
*330	923 887	Breslau	
*360	833	Stattgart	4.0
*372	806	Hamburg	
*390	770	Frankfurt	
*418	716	Berlin	
·453	662	Danzig	0.75
*458	657	Aachen	0.75
*473	635	Langenberg .	25.0
*533	563	Munich	
*560	536	Augsburg	
*560 570	536	Hanover	
*1,635	527 183.		20.0
2,100	142	i	
2,290	131		10.0
,	_	,	
04.4		OLLAND	
31.4	9,554	Eindhoven	1) 25.0
•293	1,004		
- 400	1,004	versum aeri	
		(until 5 40 p.	
		B.S.T.)	5.0
*1,071	280	Huizen via H	fil-
		versum aer	
		(after 5.40 p.	m.
00 000	- 0	B.S.T.)	5.0
*1,070	280	Scheveningen-	
		Mari	n KA
(from	10.30 a	Have	n 5.0
(from		m. to 5.40 p.m.	B.S.T.)
(from *1,875	10.30 a.	m. to 5.40 p.m.	B.S.T.)
(from *1,875		m. to 5.40 p.m.	B.S.T.)
(from *1,875	100	m. to 5.40 p.m. 1 Hilversum v Huizen aer (AVRO)	B.S.T.) ria fal 6.0
*1,875	IRISH	m. to 5.40 p.m. 1 Hilversum v Huizen aer (AVRO)	B.S.T.) ria ial 6.0
*1,875	IRISH	m. to 5.40 p.m. Have m. to 5.40 p.m. Hilversum thuizen aer (AVRO)  FREE STATE Cork (1FS)	B.S.T.) ria ial 6.0
*1,875	IRISH	Have to 5.40 p.m. Hilversum Huizen aer (AVRO)  FREE STATE Cork (1FS) Dublin (2RN)	B.S.T.) ria ial 6.0
*1,875 *225 *413	IRISH 1,337 725	Have to 5.40 p.m. Hilversum v Huizen aer (AVRO)  FREE STATI Cork (1FS) Dublin (2RN)  ITALY	B.S.T.) ria fial 6.0 6.1.5
*1,875 *225 *413	IRISH 1,337 725 1,209	Have to 5.40 p.m Hilversum value acr (AVRO)  FREE STATE Cork (1FS) Dublin (2RN)  ITALY Trieste (testin	B.S.T.) ria ial 5.0 1.5 1.5
*1,875 *225 *413	IRISH 1,337 725	Have to 5.40 p.m. Hilversum v Huizen aer (AVRO)  FREE STATI Cork (1FS) Dublin (2RN)  ITALY	B.S.T.) ria ial 5.0 1.5 1.5

		Kilo-		ower
	Metres	cycles	Call Sign (	Kw.)
	*332	905	Naples (Napoli) -	1.5
	*385	779	Genoa (IGE)	3.0
	*441	680	Rome (Roma)	3.0
	453	162	Bolzano(IBZ)	0:3
	*501	599	Milan (Milano)	7.0
		N	ORWAY	
	240	1,250	Rjukan	1.0
	. *283	1,058	Notodden	0.7
	*365	820	Bergen	1.0
	*394	761	Frederiksstad	1.0
	453	162	Tromsoe	1.0
	453	662	Aalesund	1.0
	453	(62	Porsgrund	1.0
0	*493	-608	Oslo	1.5
			SPAIN	
	251	1,107	Almeria (EAJ18)	1.0
	314	0.6	Oviedo (EAJ19)	0.5
	*349	860	Barcelona	
	0.0		(EAJ1)	8.0
	*368	815	Seville (EA 15)	0.5
	368	815	San Sebastian	
		-,-5	(EAJ8)	0.5
	*424	707	Madrid (EAJ7)	3.0
	453	662	Salamanca	
			(EAJ22)	0.55
		S	WEDEN	
	2:11	1.301	Malmo	0.5
	*257	1,160	Hoerby	10.0
	270	1,172	Trollhattan	0.4
	*322	032	Goeteborg	6.0
	322	932	Falun	0.5
	°436	689	Stockholm	1.5
	*542	554	Sundsvall	1.0
	*770	389	Ostersund	2.0
	1,200	250	Boden	2.0
	*1,348	222	5 Motala	30.0
		SWI	TZERLAND	
	*403	7.43	Berne	1.0
	*459	653	Zurich	0.6
	680	443	Lausanne	0.6
	760	395	Geneva	0.5
	1,010	297	Basle	0.25
	6.11	1	and the second control of the second	h 0.5
	All	wavelen	gths marked wit	h an
	asterisi	Plan de	been allotted acco	идиня
	to the	E-turi ac	a rugne.	

CONTROL DE LA CO FOUR VOLTS TWO VOLTS Universal .075 amp. 5/6
Resistron .075 amp. 5/6
Super H.F. .075 amp. 5/6
Hyper.Power .1 amp. 5/6
Pentodion .15 amp. 18/6 Universal 1 amp. 5 6 Resistron 1 amp. 5 6 Super H.F. 18 amp. 9 6 Super Power 3 amp. 9 6 Hyper-Power 3 amp. 18 6 Pentodion 3 amp. 5/6 UNIVERSAL Made in one of the From your dealer or direct world's largest valve IMPEX ELECTRICAL Best Way to All Stations factories and sold at prices far below those LTD. of any other. DEPT. J., 538 HIGH RD. Every valve guaranteed. LEYTONSTONE WRITE FOR DARIO FOLDERI LONDON - - E.11

# CLIX VARIETIES

and every one a sure aid to perfect contact

CLIX-LOX WANDER PLUG

Adjustable to fit any socket. A turn of the insulator locks it. Special short insulator. Red, Green Black and 21d.

CLIX POWER PLUG The combination of Plug, Socket and Safety Bush makes a perfect method of contact for Battery Elimin-

ators, chargers, etc.
Price complete,
Power Plug, Red
and Black
21d.



With one locknut .. 2d CLIX

TERMINAL CLIX BRACKET COIL PIN boon to home constructors

A ready means of converting per-manent connections to the plug and socket 1d. system ..



2d.


The Cure for Clicks! by using "Clix." Bad contacts account for un-

CLIX "ALL-IN" PLUG & SOCKET Ideal for use when complete Insulation is essential. Better than a screw terminal and cheaper. Black. Price .. 8d. complete

Flex Portion, 4d.
Panel Portion, 4d.
Both Portions Engraved



TERMINAL. Ideal for speedy connection and sure contact. Lead coated for L.T., Nickel-plated for H.T. Red and Black ... 2d. TERMINAL. Fits all sizes of crew terminals screw terminals.
Lead coated for
L.T., Nickelplated for H.T.
Red and
Black ... 2d.



CLIX CONNECTOR

A completely insulated wire link. A neat and sure method of connection in extension work. Red and Black . . . . . . . . . . . . . . . . . . 4½d.

STAND 261 OLYMPIA

LECTRO LINX LTD. 254 VAUXHALL BRIDGE RD., S.W.1

## arvellous

REYNER'S KNIFE-EDGE THREE

(The set you will eventually build).

H. & B. Kit contains all the exact parts as used by Mr. Reyner in his set. Panel drilled, Wire, and Screws included. Full-size Blueprint free with all kits. Packed in carton, ready for immediate dispatch. dispatch.

Cash Price - £4:5:0
Cabinet, 17/6 extra. Valves 33/6 extra.
Remember—Immediate Delivery.
Write for Detailed List. Any parts sold separately.

A.C. ALL-ELECTRIC CLARION 3

Have you A.C. mains? If so, build this All-electric Receiver. No batteries. No accumulator troubles.

H. & B. Kit contains only specified parts and is complete to the last screw. Panel drilled, Wire included. Full-size Blueprint included in every kit. Cabinet in Oak included.

Cash Price - £12 15 0

Carriage Paid. Packed ready for you. Valves extra-

If you want to build a Two, don't hesitate,

**BUILD THE TALISMAN 2** 

With our kit of specified parts. Contains all you need. Panel drilled, Baseboard, Wire, and Screws included. Full-size Blueprint with every kit.

Cash Price 67/-

Cabinet, 12/6 extra. Two Mullard Valves; 23/-

1930 COSSOR. 1930 MULLARD KITS For best deliveries, Order immediately.

Buy your Radio Requirements the H. & B. Way Remember, there are many easy

ways, But only ONE H. & B. Way

REYNER'S KNIFE-EDGE THREE

Kit exactly as advertised above.

17/6 down and 8 monthly payments of 10/-.

Kit with Cabinet and Valves, 30/- down and 10 monthly payments of 12/2.

TALISMAN TWO

Kit exactly as advertised above, 10/- down and 6 monthly payments of 10/-.
Kit with Cabinet and two Mullard Valves, 18/- down and 9 monthly payments of 10/-

Osram Music Magnet.

New Kit with Cabinet and three Osram Valves:
Full instructions. No soldering. Cash Price £9
Carriage Paid. Immediate Delivery.

Or 25/- down and 10 monthly payments of 17/-

Of 25/- down and 10 monthly payments of 17/Oldham A.C. L.T. Auto Power Unit.
Gives adequate filament current for the largest sets.
No alteration to wiring. No special valves.
2 volt, Cash Price 45/-, or 5/- down and 5 monthly
payments of 8/10.
4 volt, Cash Price 58/6, or 8/6 down and 6 monthly
payments of 8/10.
6 volt, Cash Price 65/6, or 10/- down and 6 monthly
payments of 10/-.

Ekco D.C. Eliminator, Model IV20. S.G. 0-120, 120/150, 20 m/a. 5/- down and 5 monthly payments-of 10/-.

Ekco A.C. Eliminator, Model 3F20. S.G. 60, 120/150, 20 m/a. 10/- down and 8 monthly payments of 9/8.

Blue Spot 66K Unit and Power Chassis. 5/- down and 5 monthly payments of 8/-.

Brown's Vee Unit and Chassis.
8/7 down and 4 monthly payments of 8/7.
Ultra Air Chrome Speaker, 14 by 14.
Cash Price 52/-, or 11/- down and 4 monthly payments of 11/-.

Cash Price 52/ ments of 11/-.

B.T.H. Super Cone Unit and Chassis.

Cash Price 27/6, or 5/- down and 4 monthly payments of 6/3.

Valves on terms. Any make supplied. Write, stating requirements. Our terms are the Lowest in the trade. No References Required. Carriage Paid on all orders.

# H&BRAD

34, 36, 38, BEAK STREET, REGENT ST., LONDON, W.I

GERRARD 2834



#### Hear it on your set-FREE!

First the horn, then the cone and the moving coil-and now, latest and greatest development in loud speaker practice, the Puravox "1930"! The Puravox patent spider diaphragm and piston motion drive enables everyone from two-valve set owner to multi-valve set enthusiast to enjoy magnificent reproduction with a far greater and purer range of tone at the cost of-32/6

#### 7 DAYS FREE TRIAL

Go to your dealer, ask himfor a Puravox "1936." Fit it to your set. Keep it for 7 days. If you cannot pick out orchestral parts you have never caught before, if the low organ notes are no clearer, if reproduction in general is not infinitely better than on your old loud speaker bring back the Puravox and your money will be refunded in full. Ish't that fair?

"1930"

#### CONE LOUD SPEAKER

Open Cone Model 32/6. Cabinet: Oak: 47/6 and 62/6, Mahogany 57/6 (as illustrated) and 85/-

#### SEND FOR FREE CATALOGUE

To falk stadelmann co. Ltd., gi farringdon road, london, e.c. i Please send me complete list of Puravox Loud Speakers.

If contemplating a new Wireless Set get particulars of the Efescaphone

# Faithfully reproduces the double bass, drums and piccoloit gives a uniform frequency response



10 60 30 40 30 20	Acapanae	7	1			ALE	CH	ROM	E	
10	1			T	CYCL	S ACA	SECO	up qu		

The Remarkable Performance Curve of the Ultra Air Chrome Speaker.

Naturalness of tonal values is an inherent merit and an established triumph of the Ultra Air Chrome Speaker, as it is highly and accurately responsive to the tone-forming harmonics which lie in the upper register of the musical scale.

#### CHASSIS PRICES

OVERALL DIMENSIONS

Type	L :	12" X	10"×	34"	42/-
Type	K 1	14"X	14"X	51"	52/-
*Type	$\mathbf{F}_{-1}$	18"×	23"X	51"	84/-
Type	J 2	4"X	24"X	64" 1	05/-
* Type 1	is tha	t used b	Mr. Po	ren W. II	arris in
the Wirele					

The Ultra Air Chrome Speaker is also available in attractive cabinet designs

Visit Stand 106 and Demonstration Room F at the Exhibition



LL the concerts of the 1929-30 season A LL the concerts of the symphony concerts to be given by the B.B.C. at Queen's Hall are to be broadcast; the opening night is fixed for October 12. In all, twenty-three concerts will be given, and the conductors will include Sir Henry Wood, Sir Landon Ronald, Hermann Scherchen, Franz von Hoesslin, and Ernest Ansermet. Well-known soloists will perform during the season and many novelties will be heard.

Massenet's opera Thais will be the first of the new series to be broadcast, on September 23, through 5GB. It is based on a novel by Anatole France. The cast includes Kate Winter, Evelyn Arden, Leonard Gowings, Dennis Noble, and other well-known radio stars. Filson Young will be the narrator. A second performance will be given for the benefit of 2LO and 5XX listeners on September 25. During October, November, and December, Aida (Verdi), Louise (Charpentier), and Koenigskinder (Humperdinck) will be presented over the microphone for the first time.

A running commentary on the England v. Germany Water Polo International will be relayed from the Pitfield Street Baths, Shoreditch, on September 28. In view of its interest to their nationals, it is possible that arrangements may be made to broadcast a description through the German stations.

A particularly strong vaudeville programme has been arranged for broadcast from the 2LO studio on September 19. The numbers include Julian Rose, Ann Penn (impersonations), Peter Bernard (comedy songs), and Lou Abelardo (guitar). Tommy Handley will also be heard on the same evening.

Radio entertainers in the United States engaged for chain broadcasts are paid from £7 to £150 for one performance, with the average being at about £16. Stage and opera stars receive as high as £2,000.

There's nothing to beat it at any price



BEAR it but ONCE. Conviction is forced upon you by the amazing refinement of reproduction—the glory of golden melody, the clarity of the spoken voice. The Wates Star is seriously acknowledged by experts, and all those who have heard it, as a truly sensational advance over any reproducing instrument yet produced—trespective of price!

The cost is higher because of exclusive innovations and expensive improvements in design and material, but the RESULTS we are convinced are the deciding factor, and we ask every listener considering the purchase of a loud-speaker to HEAR the Wates Star First!



Write to : THE SHAFTESBURY RADIO CO., Dept. A.W. 184'188, Shaftesbury Avenue, London, W.C.2

"A.W." Solves Your Wireless Problems

# PRODUCTS

Used and Recommended by the Technical Dept. of this Paper THE CLARION ALL-ELECTRIC

Parex Screening Box, as specified, 6 x 5 x 6, 5/6-H.F. Choke, 3/6



PAREX WAVE SEI

ENTIRELY SCREENED 12/6 INDISPENSABLE FOR CUTTING OUT THE LOCAL STATION

IMPROVES SELECTIVITY 100%

10 FEATHERSTONE BUILDINGS LONDON, W.C.1 Phone: Chancery 7010



## Startling Development



#### THE NOVOTONE

has solved the vexed problem of reproducing in their true portion every note over the whole musical scale when gramophone records are electrically reproduced.

The losses in recording are fully compensated for THE NOVOTONE as also are the recognised Tosses due to electrical pick-ups and amplifiers. THE NOVOTONE, without the aid of valves or other apparatus, results in:

or other apparatus, results in:

1. A full-bodied and true reproduction of bass notes.

2. An appreciable strengthening of the higher notes.

3. A large increase in general amplification.

4. A brilliance and virility of reproduction which is absolutely astounding.

This startling development in the electrical reproduction of gramophone records has already been acclaimed as the greatest contribution to realism from records ever attained.

Price £5 Complete

The Novotone is easily placed A special Folder "N" has been in the circuit of all gramophone prepared so that all interested record electrical reproducing an now have full details by applying for a copy.

SEE IT ON STAND 62, OLYMPIA

GAMBRELL RADIO LTD 6, BUCKINGHAM ST., STRAND, W.C.2

# Me BRITISH FIRM of a Century's Standing

Antiphonic Baseboard Valve
Bolder, 94. All Brass, 2001 Reaction Condenser, 3/6. Doublecation Slow-motion Dial, 3/0005 Bail-bearing Log Variable
Wave Unit 11/26
Condenser, 3/6. Double-scale Connenser, 3/6. Double-scale Conneron Neutralised Aerial 23/7
Voltancter, 0 to 6 and 0 to 120 Titan Coil Utt.
Cord, 1,6. Cone Speaker Unit, Lissen H.T. Battery 60-v. 7/13
ANY RADIO MATERIALS specified or auvertised in this or ouner publication supplied at the prices quoted therein. SPECIAL CASH
PRICES will be given whenever possible, whatever the value of the order
WIRELESS
GUIDE
New Exhibition shortly to be distributed Send your name and eddress for our name and eddress for ergistration to ensure your getting. FREE
GUIDE
SPECIAL VAIUE SI RECOMMENDED NEW LINES
RELIABILITY
WIRELESS
GUIDE
RELIABILITY
WIRELESS
GUIDE
RELIABILITY
BERGOMMENDED NEW LINES
Ready Radio Selectivity Unit 20/touchurst Ultra Short
12/6
Stonehurst Ultra Short
12/6
Stonehurst Ultra Short
12/6
Wevertic Iron Core II. 20/Voltan Coil Utt.
1. Lissen H.T. Battery 60-v. 7/13
Lissen H.T. Battery 100-v. 12/11
BATTERIAL SPECIAL CASH
PRICES GUIDE
SPECIAL CASH
PRICES GUIDE
RELIABILITY
WIRELESS
GUIDE
RELIABILITY
BERGOMMENDED
REL

NEW WHOLE-SALE DEPT.
OPENED, Shop hours as regulations. No Sunday Trading.

We pay all postage on orders over ORDERS FOR ABROAD—
5/8 in value, so you purchase at
most favourable prices from an extensive stock upon equally favourable terms, at though our premises
were in your neighbourhood.

- pauss, order, waste, voc.

Special care given to packing and
to urrent disputch. Postage extra
to urrent disputch. Postage extra
to urrent disputch in "Wirela".

World." Affiscellansous Columns.



Always the Centre of Radio Activities



#### "POPULAR" TRANSFORMER

When planning your new set ensure perfect amplification by including a Brownie "Popular" Transformer as recommended by Amateur Wire-less for use in a number of their special circuits. The core iron and the windings, which are the very finest obtainable, are assembled in the famous Brownie Factory; while all the delicate parts are protected by an attractive moulded casing which seals the whole transformer against any atmospheric interference. Send P.C. to Dert. 23 at address below for free booklet. "Wireless without Worry."

BROWNIE WIRELESS CO. (G.B.) LTD: Nelson St. Works, Mornington Crescent. LONDON, N.W.1

WE'RE IN ON THE GROUND FLOOR

# AT OLYMPIA ON STAND Nº 7

RADIO EXHIBITION

Do not fail to pay us a visit and see the wonderful "Musikon" Electric Gramophone as used in Cinemas, Talking Pictures, and Dance Halls.

Inspect the "Mogen" generator for High and Low Frequency currents. Electrical Gramophone Motors and all the leading components and accessories.

### For Everything in Radio



19 LISLE STREET, LEICESTER SQUARE, LONDON, V.C.2.
Selenhome: (2)Lauest Webait 1991 and 19922 Telegicinus 37thes, Westquid, London

#### PANELS FOR ALL CIRCUITS

Registered



TRADE MARK

Trade Mark

**B**ECOL panels are incorporated in all Amateur Wireless Receivers on show at the Olympia Radio Exhibition. Visit the Stand. Also Stand No. 21.

DO NOT BE PUT OFF WITH AN IMITATION.


Write for copy of BECOL Handbook on Wireless Circuits. Full data of windings and illustrations. Price 4d. Post Free.

Sole Makers:
THE BRITISH EBONITE CO., LTD., HANWELL, LONDON, W.7

# 5/- BRINGS THIS SPEAKER TO YOU

SEND FOR ONE FOR ONE WEEK'S TRIAL.

Test it at your leisure against ANY Speaker at ANY price. We know it is the equal of any.



Talking won't convince you, but hearing it on your set will. If you are not fully satisfied, pack it up and return it to us within a week, and your money and postage will be refunded.

If you decide to keep it—remember your judgment is final—remit the balance 30/- or if you prefer it, 2/6 a week for fourteen weeks. C.O.D. 5/6.

Remember P.R. Speakers are all British Made. SPECIFICATION. Full balanced electro-magnetic armature and powerful cobalt steel permanent magnets. The special P.R. paper Cone is perfectly free to move and floats against the baffle; the cabinet is of oak heavily reinforced by a special frame designed to prevent sympathetic resonance. The whole is finished in highly french-polished natural oak, and measures

 $13\frac{1}{2}'' \times 13^{\frac{1}{2}} \times 6''$  with 11" cone.

GUARANTEE—Money refunded without question if not satisfied, and returned within seven days.

P.R. PRODUCTS, M, P.R. House, Newgate Street, London, E.C.4.

# HEAYBERD and WESTINGHOUSE POWER TRANSFORMERS RECTIFIERS

Trans. No. Rectified Output. Rectifier Prices. Trans, Prices. Rect., No W.I H.T.I 200 v. 100 ma. 75/-17/6 W.3 A.3 6 v. 1 amp. 23/6 12/6 9 v. W.5 A.3 23/3 .I amp. 15/-2 amps. W.9 A.4 9 v. 39/6 20/-

Send for full details with diagrams, free on request, explaining how easy it is to build your own Eliminator or Charger with metal or valve rectifiers using Heayberd components.

120 v. 20 ma.

189 v. 30 ma.

F. C. HEAYBERD & CO.

10 Finsbury Street, E.C.2 'Phone; Clerkenwell 7216
(One minute from Moorgate Station)

THERE'S A CHEAP TICKET
by LMS to

RADIO EXHIBITION

FOR A

(LONDON)

FEW DAYS, A WEEK OR LONGER

(DAY TRIPS ALSO, FROM CERTAIN TOWNS)

Ask at your nearest LMS Station for full particulars

# WIRELESS MAGAZINE

21/-

37/6

15/-

The Big British Wireless Monthly

1/-

W.10

W.10

H.T.3

H.T.4.

### ZAMPA ANNOUNCES

- A greatly improved Zampa Moving-coil Loud-speaker. 6 volt.; for D.C. and A.C.
- A new chassis for double cone loud-speaker.

This entirely new design in Cone Chassis incorporates a double cone, 14 in. in diameter. It will be supplied in beautiful oxidised copper & nickel oxidised finishes.

- The improved Zampa Tuning Unit which will fully cover the requirements of the new regional scheme.
- An excellent A.C. Eliminator at a very popular price.

ALL THE ABOVE WILL BE DISPLAYED FOR THE FIRST TIME AT OLYMPIA,

### STAND No. 56

### MIC WIRELESS CO

WHITE HORSE PLACE, MARKET ST. WELLINGBOROUGH

### SUPER-MICROPHONES

Kew, lighly sensitive, made on the labest principle, a vast imprevement over all other types; will pick up whispered words from a distance of several yards, also over a distance, through Loud-speaker or Readphones. Splendid instruments for making Detectaphone, Deaf-aid, Loud-speaking Telephone, Announcements through Loud-speaker, Amolifer for Crystal or Velve Sets, Esectric Sound Detector, Experiments. No other Microphone of black enamelled and fitted with a 3-ft. slik lexible con- 8/6.

SPECIAL MICROPHONE TRANSFORMER for connecting Super-microphone to Radio Meadphones, Loudspeaker, Valve Set. or Valve Amplifier.

SMALL 10 OHMS EARPIECE
for use with Super-microphone as a highly efficient DEAF AID, of Detectaphone, etc.; thin 3-ft. silk connecting cord fitted. 6/=
Full Directions for use of Super-microphone for many purpones and Diagrams of connections free.

FREDK. ADOLPH, Actual Maker, Phone: 27, Fitzroy Street, London, W.1. MUSEUM 8329



"Amateur Wireless and Radiovision." Price Threepence. Published on Thursdays and bearing the date of Saturday immediately following. Post free to any part of the world: 3 months, 4s. 6d.; 6 months, 8s. 9d.; 12 months, 17s. 6d. Postal Orders, Post Office Orders, or Cheques should be made payable to "Bernard Jones Publications, Ltd."

General Correspondence is to be brief and written on one side of the paper only. All sketches and drawings to be on separate sheets. Contributions are always welcome, will be promptly considered, and if used will be paid for. Queries should be addressed to the Editor, and the conditions printed at the head of "Our Information Bureau" should be closely observed. Communications should be addressed, according to their nature, to The Editor, The Advertisement Manager, or The Publisher, "Amateur Wireless," 58-61 Fetter Lane, London, E.C.4.

### RAYMOND'S Splendid 3-VALVE LOUD-SPEAKER SETS

27 & 28a, LISLE ST., LONDON, W.C.2 Come to LEICESTER SQUARE TUBE. address is at the back of Daly's tre. Phones: Gerrard 4637 and 2821

OPEN ARE ALL DAY SATURDAY ALL DAY THURSDAY ALL DAY EVERY DAY Hours 9 a.m. to 8p.m Sat. 9 a.m. to 9 p.m. Sunday morning 11-1 PLEASE NOTE

KITS OF PARTS FOR ALL PLEASE SEND DETAILED LIST OF REQUIREMENTS

Cash Quotations for 25/-(with reservations) CALL OR POST.

### H.T. BATTERIES 1/- P. and Post. (20/- free)

SIEMENS

60-v., 8/s; 100-v., 13/-; Power, 60-v., 13/6; 100-v. 22/6.

### PERTRIX

60-v., 8/-; 100-v., 13/-; 120-v., 15/6; G.B., 1/6. Special Portable Size, 9x5x3 100-v., 13/-. Very highly recommended.

### EVER READY

60-v., 7/-; 66-v., 7/6; 99-v 11/6; 120-v., 14/-; Pop. Power, 65-v., 13/6; 105-v., P., 24/-; 120-v., P., 27/6.

### CARMALITE

60-v., 5/9; 100-v., 9/4 Fully guaranteed.

### HELLESEN

60-v., 10/6; 99-v., 18/-

### TRIOTRON VALVES

H.F., Det. R.C., 5/2 each; Power, 6/9. 2-v. or 4-v. Post 4d. (3 post free). SUNDRIES Postage under 10/-, please. Wearife H.T.3 30/-Output Choke 21/-Output Choke
Heavy Duty do. 10/Loading Coil 7/6
H.F. Choke 6/6
Aerial Tuner 15/Tunewell Dual Range 7/9

Tunewell Dual Range 7/9 Coil, 6-pin ... Condensers, R.I. Chokes, Transformers, and all usual products, Lewcos Coils, Chokes, etc., Ekco Mains Units, Amplion Speakers, Brown Speakers, and all components, phones, etc., Ferranti L.F. Transformers, Chokes, Anode Resistances, Cossor, Mullard, Osram, Ediswan, Marconi Valves, Cleartron Screened Grid, 12/6. Octron ditto. 12/6 (2 voits), etc., etc., etc. Grid, 12/6. Octron ditto 12/6 (2 volts), etc., etc., etc.

### HANDSOME DAK LOUD SPEAKER CABINETS

12/11 Post 1/3

13 x 13 x 6

LATEST BLUE SPOT UNIT 66K. 4 pole.

12 months guarantee.

25/-

CABINET, CHASSIS, CONE & BLUE SPOT 35/11 The Lot Carr.

### CLARION S.G.

**EASY TERMS** HASI IERMS
The Clarlon S.G. 3, with
Handsome American Type
OAK CABINET, S.G., H.F.,
and Power Valves, large
capacity H.T. Battery, L.T.
ditto, Oak Cone Speaker,
Aerial Equipment
(Amplion Guinea Cone if (Amplion Quinea Cone if desired, supplied.)

THIS IS A SET OF PARTS NOT MADE UP. Blueprint included. 12 MONTHLY PAYMENTS OF 13/6

SET OF PARTS 2 Folar OOS, No. 3, at 5/8. MOD. Reaction 4/s. 2 Dual range C. F. Colis, with Reaction (Tunewell Anode, 10/6; Aerial, \*10/6. Sprung V. H. at 1/3. Formodenser, \*1/\*,\* 2/s., 1 mid., 2/s. O' Fixed T. C.C., 1/9. 3-mex, 1/-8.0. H.F. Choke, 5/s. H.F. Choke, 5/s. H.F. Choke, 5/s. H.F. Choke, 5/s. Dual Series Cit. 14x7 Ebomite Panel. Screen, 8|x6. 8 Terminals, Push-pull Switch, Flex., Plugs, Wire 2 S.M. Dials.

### The Lot 70/-Nett Cash, Post Free II Ki

ASY TERMS OVER £5 ON Kits of Parts, Sets, etc. Eliminators, Speakers, Save Time Please MAKE OUT A LIST OF GOODS YOU REQUIRE **EASY TERMS** 

### The Best TALISMAN 2

SPECIAL EASY TERMS

Kit of Parts with special Wearite Dual Talisman Coil (push pull panel), Slow Motion Tuning, Panel, Baseboard, all necessary wire Terminals, Flex, Plugs, Blueprint, Power and Det. Valves. Latest Dario or Triotron. Very Easy to assemble.

First Payment. 6 further monthly 10/- cach (If Cahinet required, add 2/- month).

### READY TO

In Handsome Cabinet.

Receives London 5GB, 5XX, and many Conti-nental- Stations. Many testimoni-

NO COILS TO CHANGE.

SWITCH ON-THAT'S ALL MULLARD MASTER 3 STAR CIRCUIT (simplified)

Jack Hobbs, Esq. (Musical Comedy Star) says:

"Please supply me with another set. are SIMPLY They WONDERFUL."

Complete in Cabinet, as shown, hinged lid, with 3 Dull Emitter Valves, S.M. Tuning. All parts on Baseboard. Varlous Panel 65/Packing and earringe, 3/6 (passenger, 5/-), U.K. Not C.O.D. C.O.D. With Mullard Valves, 84/-

### THIS SEASON'S MODELS WOUNTERSAL GRESISTRON SUPER H.F. POWER TWO WOLLS 6

TWO VOLTS
Universal, .1 amp. 5/6
Resistron, 1. amp. 5/6
Super H.F., .18 amp. 5/6 Super-power, .15 .amp. ... Hyper-power, .3 7/6

amp. ... 9/6 Pentodion, .3 amp. 18 6

FOUR VOLT
Universal, .075 amp. 5/6
Resistron, .075 amp. 5/6
Super H.F., .075
amp. ... 5/6 amp, ... 5/6 Super-power, 1 amp. 7/6 Hyper-power, .15 amp. ... 9/6 Pentodion, .15 amp. 18/6

Postage, 3d. per Valve (3 " REE)

THE NEW S.G. OSRAM MUSIC MAGNET

Complete with polished Oak Cabinet, 3 Osram Valves (Streened Orid), Kit of Parts

Single tuning control. No coil changing. No soldering Child can assemble Widest range stations. No aerial oscillation

Full-size Instruction Chart Approved by Experts.

monthly payments of

Above is guaranteed to be exactly as supplied by G.E.C. Customers who are flat or householders, send for form if Easy Terms required. No References.

### KNIFE-EDGE THREE

First Selection
Formo .0005, .00035,
Lissen 400 olms, Wearite
'Q' Coll, 15/-, 3 Lotus
valve holders, .0003 S/P
Dubllier, 2 meg. do., .1
Lissen R.C. Unit, Lewcos
Choke 7/6, Igranic 6-1
LF. 17/6, Bulgin P.P.
Switch, 4 B.L. Terminals,
P.L. Brackets, Igranic
Pre-sec.

De Luxe .0005, .00035, Ormond 400 ohms, "Q" Aerial (any good make in stock) 15/-, 3 Sprung Valve Holders, T.C.C., .0003 S/P 2 meg. leak, s Lissen R.C. Unit, F.P. 1 Switch, H.F. Choke (any good make about 5/-), 1 Igranic 6-1 17/6, 4 Engraved Terminals. Brackets. Formodenser graved -Brackets,

### Total £3-13-9

For an Extra 1/- you can Buy with above Kit of Buy Parts

Ebonite Panel 16 by 8, 2 Strips, Tube, Wire, Flex, Plugs, Spades, 16 by 10 Baseboard, 2 4-in.

Formodenser Total £2-19-6

For an Extra 2/6 you can Buy with above Kit of Parts Ebonite Panel 16 by 8, Z Strips, Tube, Wire, Flex, Plugs, Spades, 16 by 10 Daseboard, 2 4-in.

This Offer is for Cash only. Carriage-Paid U.K. 3 Valves for above 33/6 Cabinets stocked, various prices

WATES TEST METER, 8/8, Readings: 0-150 volts 0-6 volts; 0-30 milliamps; resistance, 5.000 ohms.

CLARION ALL-ELECTRIC

(Sept. 21, 1929).

PRINCIPAL ITEMS 2 Yet (A.W. 3/8/29). but full list of parts. désired.

> Valves, Gabinets, etc., stocked.

J.B., .0005 S.M. ... Peto-Scott S.G. Choke 14/ 5/6 .0001 Cyldon
Lissen Super L.F.
Ferranti B2 Output
100,000 ohms an
Holder 19/-13/6

Holder
Universal Clariostats
Varley, Multi Volt
Power Transformer
Filter Kompact, No. 1
Tunewell Clarion Coils,
Aerial or Anode ...

50/-30/-10/6

### ELECTRADIX

The Rolls-Royce of Radio is the 50 Range



### IIIX-ONEMETEK

The Kigh-Grade Radio Tester

Low Price: High Value Wor:h £10

INSTRUMENT 55/-

MULTIPLIERS 6/6 COMPLETE RADIO OUTFIT

£4.10.0

PANATROPE Mains Gramo-Radio Power Amplifier. Trans-coupled, consisting 3-valve amplifier by the B.T.H. Co., with transformers and resistance for H.T. and L.T. from D.C. mains. Last two valves in parallel. extra £3 10s. Any voltage 200 to 250 volts, valves

New Edition of our Surplus Bargains in Radio and Electrical Goods ready. Send stamped addressed envelope for large sale list, SAVES RADIO USERS POUNDS

**ELECTRADIX RADIOS** 218 Upper Thames Street, London, E.C.4.

### Watch EPOCH GROW!

The finest range of MOVING COIL SPEAKERS in the world.

Now the finest range of TRICKLE CHARGERS OLYMPIA - STAND 218.

New City Premises

3, Farringdon Avenue, E.C.4 (Lüdgate Circus)
Telephone: Central 1971 (2lines). Private Branch Exchange (Ad. of Epoch Radio Manufacturing Co., Ltd.)

### -SOLVE ALL-H.T. TROUBLES

Per doz No. 1. No. 2. s. d. s. d. Zincs . . . . 10 Rubber Bands (24) 4 Terminals Special sizes for Pentode:





LONG LIFE: SILENT: ECONOMICAL

Sample doz. (18 volts), complete with bands and electrolyte. No. 1, 4/1; No. 2, 5/-; post 91. terminals extra. No. 3, with terminals, 7/6 (10,000 milliamps). Sample unit, 6d. Orders 10/- carr. paid. New illustrated FREE. Bargain List of Receivers, Amplifiers & Components.

A. TAYLOR, 57 Studley Road, Stockwell, London

### DON'T WAIT

for the Winter—Build your Wireless Set NOW, and buy your components, etc., from us on EASY TERMS

### EVERYTHING WIRELESS

Components for all "A.W." Circuits, Mullard S.G.P.3, New Osram Music Magnet, Titan 3, Complete Sets of any make. Loud-speakers, Mains Units, Portables, etc.

WE CAN SUPPLY
ANYTHING AND EVERYTHING WIRELESS
BEST MONTHLY TERMS
QUOTED BY RETURN.
CASH ORDERS PROMPTLY EXECUTED

GOODS SENT C.O.D. BY RETURN.

Call at our Showrooms, or post your list of requirements.

THE P.D.P. CO., LTD.,

(Dept. A.W.), 121 CHEAPSIDE, London, E.C.2.

TELEPHONE: City 9846

### SEE HEAR AND

### BAKER'S

Marvellous Moving-coil

### LOUD-SPEAKERS

At Stand 23, OLYMPIA

DEMONSTRATIONS IN GALLERY (Room L)

SAVE YOUR ACCUMULATORS

Singuers tell you the exact state of your accumulators and warn you when they need recharging; you can't fool a Singuer! Just drop them in and leave them to it. They last for ever.

1/- per carton from most dealers or 1/3 post free from actual makers:
FIDDIAN BAWTREE & CO., Oakhill Road, Sutton.

### NO RUBBISH SUPPLIED

Master 3 Type coils B.B.C. 3/3, 4/9, Titan type 9/6 S.C.P. B.B.C. pair 6/-, 7/9, Dual 5/9, Snx-pin bases 1/3, with switch 3/3. Formers 1/9, 2/3. R.C. Units 3/6. Four-pin Cossor type coils 6/9 pair. S.L.F. Condensers 0005, 3/3, 3/6, Mid Log, ball bearings 3/6. S.M. dials 2/3. Reaction 2/9. Alumn. panels 2/4. Cone Chassis 6/6. P.P. switches 9d. Phones pair 6/6. H.F. Chokes 1/6, 2/-, 3/- Combined 3/3. Engraved term 2/6 doz. All wave tuners 7/11. Valve Holders B/B 9d. Volt Meters 5/6. Cleartron Valves 3/- Stamp for List. Everything Wireless. £1 orders post paid. Get our coupon, it saves you Money.

Manufacturing Agents:

### SANDERS

Church Street, ILFRACOMBE

You MUST have the "WIRELESS MAGAZINE"

Every Month

### PREPAID ADVERTISEMENTS

Advertisements under this head are charged THREEPENCE PER WORD, minimum charge THREE SHILLINGS.

DEPOSIT SYSTEM

DEPOSIT SYSTEM

As the Publishers cannot accept responsibility for the bona fides of advertisers in this publication, they have introduced a system of deposit which it is recommended should be adopted by readers when dealing with persons with whom they are unacquainted. It is here explained. Intending purchasers should forward to the Publishers the amount of the purchase money of the article advertised. This will be acknowledged to both the Depositor and the Vendor, whose names and addresses must necessarily be given. The deposit is retained until advice is received of the completion of the purchase, or of the article having been returned to and accepted by the Vendor. In addition to the amount of the Deposit, a Fee of 6d, for sums of £1 and under, and 1s, for amounts in excess of £1, to cover postage, etc., must be remitted at the same time. In cases of persons not resident within the United Kingdom, double loes are charged.

The amount of the Deposit and Fee must be remitted by Postal Order or Registered Letter (Cheques cannot be accepted), addressed to

"Amateur Wireless," Advertisement Department.

"AMATEUR WIRELESS," Advertisement Department, 58/61 Fetter Lane, London, E.C.4.

PATENTS,—Trade Marks, Advice Handbook free.—B. T. King, Regd, Patent Agent, 146 Queen Victoria Street, London.

DECORATE YOUR LOUD-SPEAKER YOURSELF. Trans'ers giving painted effects on Fabric, Wood, Metal, etc. Sample and catalogue 1/-. A.W., Axon Ltd., Jersey, England.

EARN MONEY AT HOME by becoming a proficient Showcard Writer. We train you by post and sell your work through our specialized Sales Department. Show Card Service, Ltd., Hitchin.

ENGINEERS—IMPORTANT NOTICE.—Results now to hand show that 86 per cent. of our candidates pass their Exams at the first attempt, a remarkable record unapproached by any other organisation and showing why we can guarante "No pass—no fee." If 86 out of every 100 ordinary men can succeed, why should you remain in the ranks? Now is the time to "get busy" and investigate. Our handbook, "Engineering Opportunities," explains the most simple and successful bome-study methods of passing A.M. I.M.ch.E. A.M. I.C.E. A.M. I.A.E., A.M. I. Struct. E., A.M. I.E.E., G. & G., G.P.O., Matric, etc. Exams. The book outlines courses in all branches of Civil, Mech., Elec., Mo'or, and Wireless Engineering, and includes a brilliant foreword by Prot. A. M. I.O., in which he shows clearly the chances you are missing. Send for this Free Handbook now (state subject or Exam.)—British institute of Engineering Technology, 109 Shakespeare House, 29-31 Oxford Street, London, W.1.

### That book you want NEW, SECOND-HAND, OUT-OF-PRINT

FOYLES can supply it. Unsurpassed stock of books on all Technical subjects and Applied Science. 1,250,000 of the best books on all subjects classified into twenty-five Departments, each of which issues its own catalogue. If unable to call and examine the carefully classified departments, write for Technical and Applied Science Catalogue (free), mentioning requirements and interests. Books sent on approval to any part of the world.

world.
INSTALMENT PAYMENTS can be arranged if desired
(Gt. Britain only)

Books Purchased-A single volume up to a library

### FOYLES FOR BOOKS

Charing Cross Road, London, W.C.2 (Gerrard 9310)

### THE LITTLE CELLS THAT SATISFY

Leyton Primary H.T. Battery, Pl Porous Pot Cells, S1 & S2 Sac Cells. All complete for assembly.

1-cell, 6-cell, 12-cell, 30-cell, 19-cell, 51 6d. ... 3/3 ... 5/9 ... 14/S1 6d. ... 3/- ... 5/3 ... 12/"Easeful" Filler: \( \frac{1}{2} \)-pint 1/-; Pint 1/6. Post 3d extra Send 1ad. stamp for booklet giving full particulars to-

THE LEYTON BATTERY Co., 305 CHURCH ROAD - LEYTON -



Exhibiting at the Radio Exhibition

STAND No. 276-UPSTAIRS-OPPOSITE THE LIFT H.T. & L.T. Mains Supply Units from £2,7.6

Rectifiers, Transformers, Chokes, Components, etc.

Sole Manufacturers: TULSEMERE MFG. CO., Dalton Street, West Norwood, S.E.27 Streatham 6731

Amateur Wireless Availableuntil Saturday,





### SPECIAL NUMBER: 68 PAGES, USUAL PRICE 30

# Thursday 5 Thursday 5

Vol. XV. No. 381

Saturday, September 28, 1929

# Peally Selective FDGE The FFF-FOGE STATE SHOW REVIEW PROBLEM SELECTIVE FDGE OTHER BIG FEATURES MUSIC-LOVER'S GRAMO-RADIO THE JAMES LOUD-SPEAKER SPECIAL SHOW REVIEW

Ragistered at the G.P.Or-as a Newspaper




elect your Seasons



### A BAD Filament WITHOUT "TENACIOUS COATING"

Reproduction from an untouched microphotograph showing part of the filament of a badly coated valve before use, showing a serious gap in the coating. A gap such as this starts the valve off in its life with a poor performance. The valve then prematurely fails.



A GOOD Filament WITH

### "TENACIOUS COATING"

This reproduction shows the coating typical of all OSRAM VALVES. Notice the absolute evenness of the coating. There are no gaps, the coating clings, so that the full benefit of the coating is maintained. The secret is the startling discovery of the scientific process of "TENACIOUS COATING."

### are the valves with

MOMEN

COATIN

the secret of greater purity & maximum power

> NATIONAL RADIO EXHIBITION. G.E.C. STAND Nos. 85-90

you are unable to visit Olympia, write for "OSRAM WIRELESS GUIDE" (1929 Edition) SENT POST FREE

SOLD BY ALL WIRELESS DEALERS MADE IN ENGLAND.


Advt. of The General Electric Co., Ltd., Magnet House, Kingsway, London, W.C.2

### THE LAST = WORD IN SCREEN GRID RECEIVERS



Amazingly Selective

Choice of Models



**Battery or** Mains use

A set you'll be proud to own

### by yourse

HERE is the Set you walted for — a receiver you can build yourself that equals factory-built Sets costing three times its price! The wonderful new JBrown Receiver has been specially designed for the new B.B.C. Regional Scheme — a scheme which is going to put old Sets out-of-date. With the Brown you'll be able to cut out your local station at will-and get concer's from all over Europe I Tango from Madrid, opera from Rome, dance

music from Paris, chamber music from Berlin — your every whim instantly satisfied . . . at the turn of a dial! And never before has such a pure, mellow tone and such magnificent volume been heard from a home-built Set. The it yourself . . . in a single evening . . . even if you've never made a Set before!

### There's a type to suit YOUR needs

The JBrown Receiver has been designed. in two models-both for operation either from batteries and accumulator or from your electric light mains. The model Illustrated is entirely self-contained; every-thing is inside the handsome oak cabinet —set, loud speaker, batteries and accumulator-all out of sight! Or, if you prefer It, you can build the JETOWII Receiver without the loud speaker. Read the fol-lowing details and decide which model you will ask your Dealer to demonstrate.

Types "A." and "A.M."—As illustrated—with Erown Loud Speaker tested and assembled in cabinet, Type "A" has space for barteries and accumulator. Complete kit of parts, less valves, batteries and accumulator, but including coils for 200-550 metres, price £12. Type A.M." as type "A." but for A.C. or D.C. Mains operation, price £20. Types "B." and "B.M."—Similar to types "A" and "A.M." but without loud speaker. Kit of parts for type "B" less valves, batteries and accumulator but including coils for 200.556 metres, price £9. Type "B.". as type "B." but for A.C. or D.C. Mains operation, price £17.

Extra coils for 900-2,000 metres, 171- extra.

Pay as you listen

Any of the four models of the Brown Receiver can be obtained for a small first payment and the balance in easy monthly instalments. Full particulars are contained in an illustrated Folder, "Why you should choose the Brown Receiver." FREE from your Dealer!

THE WONDERFUL NEW

-FREE Folder tells you how!

NATIONAL RADIO EXHIBITION Olympia—Sept. 23 to Oct 3. Stands 213-4-5

See them at the

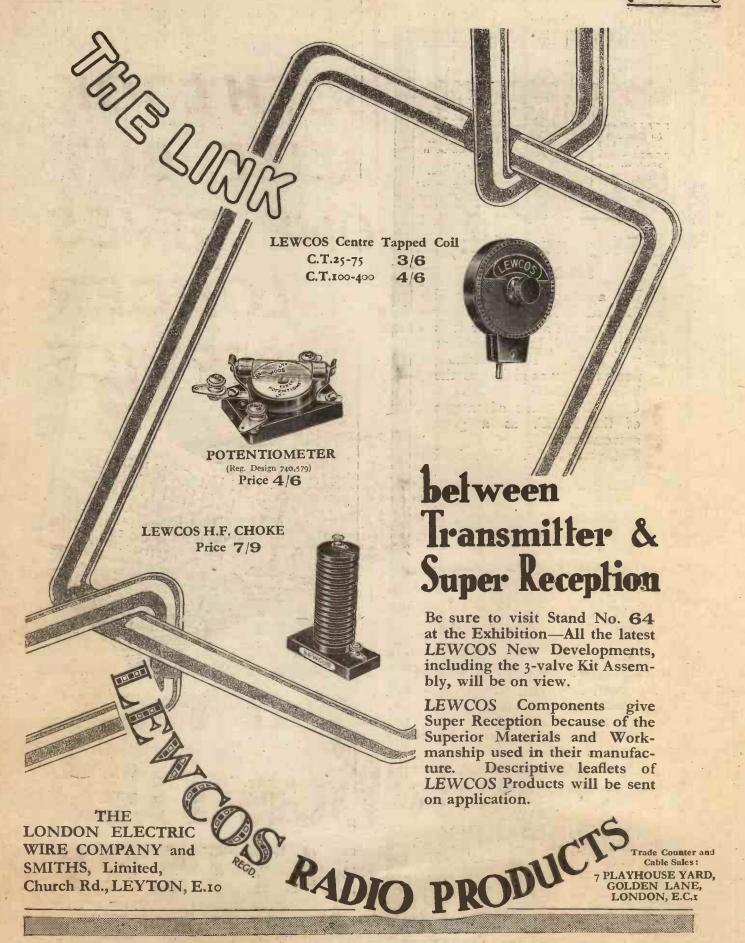
MOBINE BIRDIN

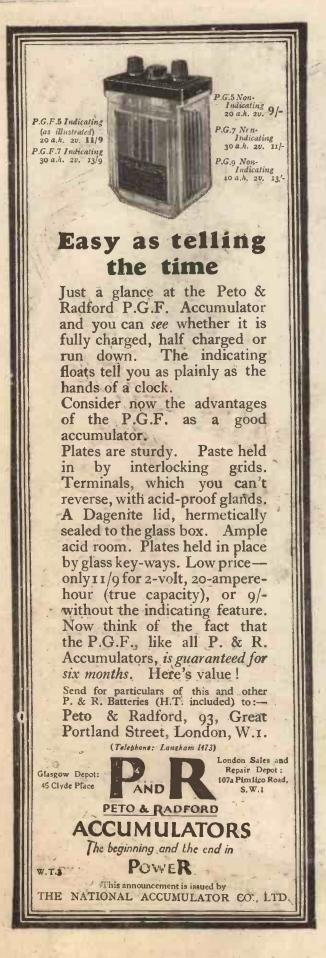
Advert. S. G. Brown, Ltd., Western Avenue, N. Acton, London, W.3.

(A) 522



DUBILIER CONDENSER CO. (1925) LTD., Ducon Works, Victoria Road, North Acton, London, W.3 Visit us at STANDS Nos. 181 and 182, Radio Exhibition, New Hall, Olympia.









Advertisers Appreciate Mention of "A.W." with Your Order



Synchronised One-Dial Control

No Coils to Change COSSOI"
"Melody Maker"

A. C. Cossor Ltd., Highbury Grove, London, N.5

Latest
Screened Grid
Circuit

A.C. Mains or Battery Operation

**A** 487

SEPTEMBER 28, 1929

# Amateur Wireless and Radiovision

The Leading Radio Weekly for the Constructor, Listener and Experimenter

== Editor: BERNARD E. JONES ===

Technical Editor: J. H. REYNER, B.Sc., A.M.I.E.E. :: Research

Research Consultant: W. JAMES

Assistant Editor: H. CORBISHLEY

### "P.P.E."—The Announcer Says—A Shaw Play—The Manchester Show—The B.B.C. and £ s. d.—Another Radio University—Flying Tenors!—More B.B.C.'s

"P. P. E." Joins H.M.V.—Capt. P. P. Eckersley has followed the path of several of his subordinates in joining the Gramophone Company (H.M.V.). He has taken up a very important post on the electrical side, and within a little while he will be going abroad and intends to travel extensively in order to study problems in connection with radio reception under varying conditions in different countries. We wish I in the very best of luck!

Exit the Proms.—The Proms. series of concerts is shortly coming to an end and the B.B.C.'s Queen's Hall season opens on October 12. Twenty-three concerts will be given and tendencies towards "high-browism" will be checked by the addition

of many musical novelties.

The Announcer Says—It is interesting to know what an ex-announcer thinks of an active member of this fraternity. An ex-announcer who has taken to criticism writing, says of Mr. Grisewood: "His announcing is very natural and easy and I believe he could even cough without saying, 'I beg your pardon."

A Shaw Play Bernard Shaw, who was once mildly indifferent towards the radio

public (a strange attitude for such a man), is now allowing a number of his plays to be broadcast. The latest is Captain Brassbound's Conversion, on October 16. This should certainly be well worth listening to.

The Manchester Show—The Evening Chronicle is running a setbuilding competition in connection with the Manchester Radio Exhibition, which will be held from October 16 to October 26. Full details and entry forms can be obtained from the Radio Sales Bureau at Withy Grove, Manchester.

The B.B.C. and £ s. d.—There seems to be a temporary lull in the exodus from the engineering department of the B.B.C. It does not need very great perception to know that largely the previous discontents were partly due to inadequate salaries and to lack of a possibility of advancement. While one does not

### ANOTHER SPECIAL ISSUE

USUAL PRICE 3D.

Among the many interesting new features will be:

The Talisman Two-Three,

a receiver developed from that popular little set the "Talisman Two."

Thermion Looks Back at the Show

a personal impression, and

W. JAMES on

Push-pull Simply Explained

wish to give undue prominence to such personal affairs, it is significant that no less a person than Mrs. Philip Snowdon has been responsible for a general upward revision of engineers' salaries. Luckity the B.B.C. directorate is not blind to the real cause of a deal of dissatisfaction.

Another Radio University-Broad-

casts have been made, through the American station, WSU, from a classroom of the University of Iowa. Strange as British listeners might think, highbrow items not being so well received on this side of the Atlantic, there has been a big demand for this kind of broadcast lecture. Iowa intends to put a further radio course "on the air," and the lectures will be run on somewhat similar lines to the present B.B.C.'s transmissions to schools.

B.B.C.'s transmissions to schools.

Flying Tenors!—"Should singers become aviators?" With this somewhat thrilling questionary title the B.B.C. Publicity Staff issues a paragraph on breathing exercises for singers. Mr. Frank Titterton, the well-known tenor, has made it a habit to do a fair amount of hill climbing for breathing exercises, and he has recently undertaken some experiments in an aeroplane. His advice to budding singers is that the best breathing exercises are to be obtained by inhaling the rarified air which one gets on aeroplane flights. True, Mr. Titterton! But rather expensive, we think.

More B.B.C.'s—Is there more than one B.B.C.? It seems that there are at least three, in addition to the B.B.C.! There are

the Betting, Billiards, and Boxing Boards of Control—all separate bodies and all having the initials B.B.C. And which is the B.B.C., anyway? Presumably the British Broadcasting Corporation is not the oldest title, and amateur Tunneys, Donaghues, and Newmans might be offended if we said that the Broadcasting Corporation was the B.B.C. But it is at least the largest!

U.S.A. SB's to Germany—According to an American report, confirmed in Germany, arrangements have been made for a regular exchange of radio programmes next winter between the United States and Germany. Experiments will be carried out by the Riverhead (Long Island) transmitter in conjunction with the new Konigswusterhausen short-wave station.

TOPOPOPOPOPOPOPOPOPOPOPOPOPOPOPOPOPOPOP						
0	PRINCIPAL CONTENTS	PAGE	3			
0	Current Topics	395	3			
0	Broadcast Artistes in Picture	396	0			
8	The Lodestone Moving-coil Speaker	397	0			
Š	Brookmans Park from Within	399	3			
ž	For the Newcomer	400	2			
2	On Your Wavelength	405	2			
Š	The Knife-edge Three	407	7			
Š	A Critical Survey of the Exhibits at the Show	409	3			
0	The Half-way House	416	0			
2	My Wireless Den	417	7			
3	"A.W." Tests of Apparatus	418	3			
Ī	Without Fear or Favour	419	0			
0	The Music-lover's Gramo-Radio	420	0			
3	Looking Back at the German Wireless Exhi-		Ī			
ž	bition	424	ñ			
2	How Baird Obtains Synchronism	426	2			
7	The Clarion All-electric Three	428	3			
0	Letters to the Editor	432	3			
1	Our Information Bureau	438	9			
0	Broadcast Telephony	442	0			
Ĭ	I NO					

### BROADCAST ARTISTES IN PICTURE



LEONARD GOWINGS.—One of the finest English tenors, at home equally in oratorio, opera, or concert work. Mr. Gowings has been heard from all stations and in every type of programme.



RITA SHARPE.—One of the earliest of star violoncellists to broadcast, she could play almost before she could talk. She comes of a musical family; her coustn is Gedric Sharpe, the 'cellist.



BEN WILLIAMS.—A frequent broadcaster, Mr. Williams is best known for his operatic work with the Garl Rosa Company. He played the title role in "Faust," which has been broadcast.



ELIZABETH COOPER.—Miss Cooper's own Irish songs and sketches have gained her much approval. "She has sympathy with her subjects and portrays them admirably in song and story.



FRANK MULLINGS.—Famed for his operatic roles, notably with the late B.N.O.C., in which, as "Tristan," he was best known, Mr. Mullings has taken part in every form of wocal programme throughout the country.



IRENE SCHARRER.—A noted exponent of the Matthay method of pianoforte playing, she made her debut in 1901; since she has played with nearly every great orchestra.



MAURICE COLE.—A brilliant pianist and one of the first broadcasters. His performances of the Greig Concerto and Liszt Fantasias are triumphs of interpretation.



MIRIAM LICETTE.—Like many other members of the B.N.O.G., Miss Licette hails from across the seas. She has been heard in nearly every role of their repertoire.



ERNEST WHITFIELD.—Known as the blind violinist, Mr. Whitfield has not let his art suffer by reason of his infirmity. He is a capable musician and has given many recitals as well as broadcasts on several occasions.



The original Lodestone moving-coil speaker, designed by W. James, and described in the pages of the WIRELESS MAGAZINE, was one of the most successful of its type. We present the following article in response to many requests by A.W. readers. In its

leading essentials the speaker is as was originally described, but the greater attention given to detail will, it is hoped, lead to the production of an even more efficient and reliable instrument.

MOVING-COIL loud-speakers of good powerful set with big output valves and construction are still generally recognised as providing better results than other

The receiver that is used must naturally


be a reasonably good one if the quality of the reproduction is to be acceptable. If you have a set that distorts it would be better not to use a moving-coil loudspeaker, as it would show up the faults. It would be far better to employ an ordinary loud-speaker that is not quite so truthful, as the reproduction might then not sound too bad.

Nothing is worse than a good moving-coil loud-speaker and a poor set. The set does not have to be a powerful one supplied with 400 volts high tension the volume will undoubtedly be much too great for ordinary domestic purposes. But when the set is an ordinary one the volume will be no more

One of the disadvantages of most movingcoil speakers is that they must be supplied with current for magnetising the poles. The amount of the magnetising or field current, as it is often termed, is dependent upon the

materials used and their shape. Early types had a magnet of cast iron and a large winding which had to be supplied with a heavy current.


Cast iron is not a suitable material for all parts of the magnet, as it is so difficult to avoid saturation at certain points. A much better material is steel, and in the loud-speaker illustrated here, which is most economical and sensitive, a steel centre pole is used with a steel front plate. These points are shown in the illustration.



Here are the component parts of the Lodestone speaker

than when a cone or other loud-speaker is

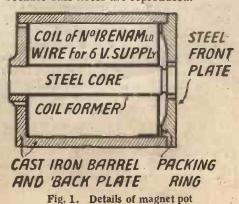
Moving-coil loud-speakers are not, on the whole, noted for their sensitivity. They are usually less sensitive than the best cone types. This is a matter of small importance, however, as the better frequency response characteristics of this type of speaker results in more pleasing reproduction, and often in more volume, merely because bass notes are reproduced.



high tension at 300 or 400 volts, but only one that is well designed and constructed. There are many suitable types, so that it is not difficult to obtain really fine quality of reproduction.

The volume naturally depends upon the amount of undistorted power to be obtained from the last valve. One must, therefore, rest content with moderate volume when the output valve is an ordinary one supplied with high tension of from 120 to 160 volts.

Some amateurs have the idea that enormous volume is to be obtained from a moving-coil loud-speaker. If you have a



By using the materials indicated I have found it possible to create an intense magnetic field with a current of only half an ampere at 6 volts.

This photograph shows how the

cone is supported

The magnet winding may, of course, be arranged for any voltage, such as 100 or 200 D.C. When the mains provide alternating current a rectifier must be used to convert the current for exciting the fields and in some designs the magnet is actually employed as a smoothing choke in a mains

Given a magnetic field of suitable strength, the next part to receive attention is the speech coil itself. This is composed of may be connected directly to the output from a set or through a transformer having the correct ratio. The winding sometimes has more than 1,000 turns of fine wire, but I prefer to employ a small number of turns of a little thicker wire, for the following

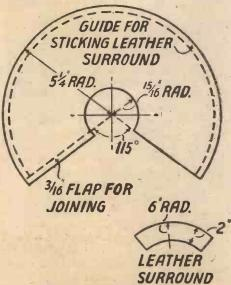
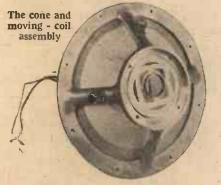
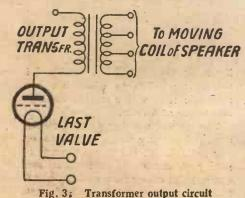


Fig. 2: Method of cutting cone

In the first place, there is only a small space in which the coil may move. The space is limited by many factors, of which



one is the strength of the field and its relationship to the amount of the current needed to create it. In this space we



have to fit the moving coil and, whilst taking the greatest advantage of it, allow sufficient room for free movement.

The coil moves backwards and forwards

a number of turns of fairly fine wire, and according to the low-frequency currents passing through it, and must not rub against the poles. On the other hand, the clearances must not be so great that space is wasted, or the output will be too small. A designer has therefore so to arrange matters that, whilst providing ample clearance, the sensitivity is good.

393

A further reason in favour of the lowresistance winding is that it is stronger, and yet another is that more of the space is filled with copper and less with insulation.

### Output Transformers

The adoption of a low-resistance winding naturally involves the employment of a transformer. This component must have such a ratio and be so constructed that the maximum of power is supplied to the coil. The best ratio for a given form of construction depends upon the impedance of the output valve of the receiver, and also that of the loud-speaker. Tests indicate that a suitable ratio is from 9 to 1, to 22.5 to 1, according to the output valve of the receiver, and I therefore recommend a Ferranti output transformer, type O.P.M.3.

The reader should try different ratios in order to find the most suitable. An interesting point is that the quality of the reproduction varies with the ratio-or, rather, the relative strengths of the treble and bass notes vary.

### Making the Cone

Attached to the moving coil, which, by the way, is supplied ready wound, is a paper cone. This is also supplied with the other parts, but those who enjoy experimenting with different materials will find the diagram of assistance. This shows how the paper must be cut and the allowances for sticking the edges to the outer support.

A good paper to use is that known as two-sheet Bristol board, but another paper that I have employed with good results is called "lampshade" paper. The quality of the paper affects the results enormously. If it is too thin or too thick the output suffers, and with certain types paper-rattlemay be heard. Oscillations may be set up along the cone itself, but they are the minimum when a "dead" paper is used.

Kid leather is used to support the cone at its outside edge. There are four pieces cut to shape, and they are stuck together and to the outer edge of the cone with seccotine. Very little seccotine should be used, and the parts be allowed to dry before they are finally assembled.

It will be noticed that a centring ring of paper is employed. This is fastened to the coil support itself and has been made a little stiffer than in my first model.

The construction is really very simple and straightforward, but must, of course, be accurately carried out, or the coil may rub against the poles. Having assembled the cone in its framework, the magnet pot may be bolted into position, taking great care not to distort the centring piece. Do not forget to join the ends of the coil to

the terminals provided and to make certain that the coil is free to move backwards and forwards.

The whole of the parts may be obtained from Whiteley, Boneham & Co., Nottingham Road, Mansfield, Notts, who guarantee that the parts are built exactly in accordance with my specification.

Those who have a lathe might be able to build their own magnet pots from castings,



but I believe most readers interested in a loud-speaker of this type would prefer to purchase a completed set of parts.

One must not forget that a baffle ought to be used. The bass notes will not be heard at their proper strength if the loudspeaker is employed without a baffle. It may take the form of a flat sheet of wood

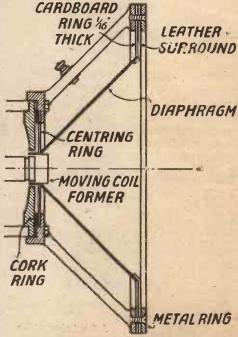


Fig. 4. Showing method of suspending cone

or other material, or a cabinet may be used. Care must be taken that the baffle itself is not noticeably resonant, or the output will be coloured.

Finally, do not overlook the output transformer. When a transformer is employed there is no need for the usual filter circuit.

I have used a loud-speaker as illustrated for over a year, and I believe it to be a really fine reproducer. It is not expensive and is easily made up. It may be used with any reasonably good receiver. Speech is natural and there is plenty of bass.



# AVING heard so much about the new Regional Station at Brookmans Park, it was with special interest that members of the AMATEUR WIRELESS Technical Staff journeyed north to the "Hertfordshire heights" to see it for themselves. To say that the visit exceeded expectations is not to do adequate justice to a notable B.B.C. achievement; Brookmans Park is an "inside job," in that only B.B.C. engineers have been concerned with its design and

Standing in a field of some 34 acres, the building housing the apparatus is actually 400 ft. above sea level. The height of the site is a most important factor in the determination of the service area covered by the transmissions, more especially as the Air Ministry made it necessary for the B.B.C. to restrict the height of the aerial masts to a maximum of 200 ft.

erection.

As soon as the main transmitting hall of the spacious building is entered the visitor is immediately made aware of a unique feature—the station is a double one. Nowhere else in the world can one see two such powerful broadcasting plants side by side, controlled by engineers whose desks are separated by only a few yards.

Brookmans Park transmitter hall is, in

# Brookmans Park FROM WITHIN

Impressions obtained by members of the "A.W." Staff
during a visit

the writer's opinion, one of the most impressive radio rooms he has ever seen. Not that there is much in it; just two transmitters facing each other, a main switchboard controlling the output from these machines, and the two control desks just mentioned. But the feeling is that, here in this hall, the energy from the giant Diesel engines in the power house outside is linked with the microphone sounds and flashed out as two of the most powerful broadcasting signals in the world.

### Two Complete Stations

The entire completion of the twin broadcasting stations at Brookmans Park rather took the visitors by surprise, as they imagined that only one station was actually ready to transmit. As a fact, both stations are equally ready, and can be brought into use just as soon as the B.B.C.'s natural caution permits.

The transmitters will normally deliver 30 kilowatts to each of the two aerial systems and will employ modulation at low power, used with such success at Daventry 5GB. If necessary, the power of each station can readily be increased to 50 kilowatts; for the service the B.B.C. contemplates there is, therefore, an ample reserve of power.

The power house (large enough to supply electricity to a small town!) contains four 300-h.p. Diesel engines, mounted on a great bed of concrete to prevent vibration being transmitted to other parts of the station. Should one of these engines fail suddenly there is a storage battery with a capacity of 2,000 amperes that could temporarily take the load.

The main motor-generator room, containing six large generators and a number of small ones, presents an intriguing sight, especially when the three huge 160-kilowatt machines in the middle of the room are started up. The smaller motors are mounted so that, should anything go wrong with them, their height above the ground makes inspection very convenient.


Nothing is expected to go wrong, but, as Captain Eckersley remarked, the engineers in charge of the station are not merely machine minders, they know each machine intimately. There is no suggestion of making the apparatus foolproof, because, as was pointed out, when anything goes wrong with foolproof apparatus it is usually very difficult to trace the fault.

### Aerial Arrangements

Immediately below the down lead of each aerial are huts containing the aerial-transformer apparatus, including the aerial-tuning circuit; one of the engineers responsible for the design of Brookmans Park made the interesting remark that the loose-coupling system of the aerial-tuning circuits entirely overcame mutual interference between the two adjacent transmissions. It is rather amazing to think of two 30-kilowatt radiations so close together and yet so entirely indifferent each to the other's presence.

The four masts—two for each transmitter aerial—are entirely self-supporting and insulated from earth at their bases. Although low in height, the span between each mast is 600 ft. Only 900 ft. separates the centre lines of each aerial.

(Continued at foot of next page)



Left: One transmitter with part of main switchboard. Right: The 12,000-volt D.C. generators

### For the Newcomer to Wireless: The Pentode Valve: Practical Uses

YOU told me recently how the pentode worked. Now will you please show me just what it does?

Owing to its peculiar construction the pentode is able to combine enormous magnifying powers with a high impedance, a long, straight portion of the characteristic curve and a comparatively low direct-current resistance.

That is very different from the triode.

Yes. In the triode valve we don't find the long, straight portion of the characteristic going hand in hand with high impedance; nor do we find a big current output combined with high magnification.

In what position should the pentode be used?

It must always be an output valve and generally speaking it must be something more than the *last* L.F. valve; it must be the only one.

Why is that?

So big is the magnification taking place within it that even with the maximum plate voltage permissible it cannot deal with grid swings greater than about 15 or 16 volts. These are quite sufficient to enable it to give enormous volume in the output.

What would happen if there were a preceding L.F. stage?

In ordinary circumstances, the pentode would be overloaded. With one really efficient high-frequency stage, preferably of the screen-grid type, an anode-bend rectifier and a pentode L.F. stage one can really obtain all the range and volume that one requires, for such a set is much more effective than the five valvers of a few years ago.

Since the impedance of the pentode is so high, is there not some difficulty about getting it to work a loud-speaker properly? I have always heard that the loud-speaker impedance should match that of the output valve.

There certainly is a difficulty here; in fact, until recently the pentode was rather under a cloud on this account.

What developments have taken place? In the first place research has shown just how the moving coil of a loud-speaker must be wound if the instrument is to be wired direct into the plate circuit, and secondly output transformers have now been designed which enable the pentode to be at its best with a loud-speaker of standard design.

Does the pentode give good quality? Remarkably good with the right loud-

speaker or output transformer. And there is one special reason why the quality should be very good.

What is that?

So much attention has been devoted to the design of high-frequency stages that we have perhaps rather lost sight of what is to my mind one of the biggest difficulties in the designing and making of wireless receiving sets.

What is that?

It is one of the hardest things in the world to get two low-frequency stages to operate perfectly without introducing noisiness, distortion, or any tendency to instability. Since the pentode does the work of two stages and has not these tendencies, it provides an automatic solution of a very pressing problem.

Is the pentode a robust valve?

It will certainly not stand as much rough handling as the triode, or the screen-grid valve on account of the number of its electrodes. The danger is an internal short circuit owing to the displacement of one of the grids. With careful handling, though, the pentode of to-day is a reliable and long-lived valve.

### "BROOKMANS PARK FROM WITHIN"

(Continued from preceding page)

Red lanterns at the top of each mast serve to warn aircraft attempting to land near the station.

### Probable Range

From talks with the engineers at Brookmans Park, Amateur Wireless was led to conclude that, while the B.B.C. is fully prepared for some dislocation, the increased overall service given by the new station when it replaces the present London transmitter will more than justify the dislocation. B.B.C. engineers are confident that the present range of the London transmitter will be trebled by the new one; crystal reception will be very good up to 50 miles, whereas now it cannot be guaranteed even at 20 miles. Those listeners who live in a line between Oxford Street and points as far south as Croydon, in Surrey, must expect a slight diminution of signal strength, but beyond this point an improved service is assured, as it is, indeed, for the majority of listeners.

For the next few months interest will naturally be centred around Brookmans Park; but it must be remembered that negotiations are already practically complete for the site of the northern regional station, and that there are to be five twin transmitters in the regional scheme, which

when completed will fulfill the B.B.C.'s ideal of alternative programmes for everybody with simple sets.

Note: Our Technical Editor, who was present at the official press visit to Brookmans Park, will give his impressions of the new station in next week's issue.

### THE LEAGUE OF NATIONS TRANSMITTER

SPEECHES recently broadcast from Geneva may lead to a reconsideration of the scheme by which the League of Nations would be endowed with a special transmitter for the purpose of keeping the world informed of its discussions and decisions, and by this means placing at its disposal a powerful instrument capable of affording considerable assistance in the event of any political or national crisis.

As far back as 1926 such a proposal was put forward by a French delegate, and the plan was fully discussed at a meeting which took place one year later. The cost of such an installation, however, was considered

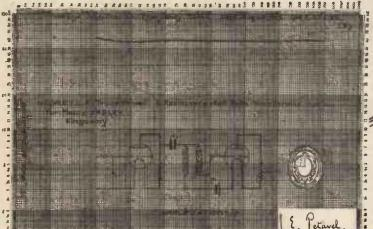
Next Week
A TWO-THREE WITH
UNIQUE FEATURES

disproportionate to the service it was thought it might render. The scheme in detail was set down for discussion at the tenth assembly of the League of Nations in September, 1929.

In the meantime the Telefunken Company, in co-operation with a leading French radio concern, has worked out an estimate of the cost of such a transmitter. Competition also exists in other quarters, both in Great Britain and Switzerland.

Taking the bull by the horns, Radio Schweiz, in connection with the Swiss Posts and Telegraphs, has erected at Geneva a new high-power wireless telegraphy transmitter for inter-European traffic which was opened on September 1 last. It was placed at the disposal of the League of Nations.

In view of the closer co-operation which is taking place amongst the foreign broadcasting stations for the transmission of programmes of international interest, it would appear feasible to conceive a workable scheme by which a central high-power station erected in a favourable spot in Switzerland could render valuable services to both the League of Nations and the Société Internationale de Radiodiffusion. The former organisation could at all times call upon the transmitter to carry out its broadcasts, and when not so needed, it could disseminate programmes of interest to the majority of European listeners.





STANDS 154 & 159 **OLYMPIA** 

Curve A

R ADIO MANUFACTURE

You have only to look at these curves to see that for yourself. They show what the curves of no other transformer can show—perfect amplification of the deep bass notes, together with constant response at all frequencies from 50 to 5,000 cycles. After all it was only to be expected, for in the early days of broadcasting the coils for most of the well-known transformers were wound by Varley. Then after months of research came our success with the nickel iron alloy core, and to-day we are able to market at an amazingly low price two L.F. Intervalve Transformers whose performance is second to none.

Curve "A" is that of Nicore r, used in the ordinary transformer arrangement, showing an amplification of the order of 80 between 100 and 5,000 cycles and over 60 at 50 cycles.

Curve "B" is that of Nicore r used in the resistance feed auto-transformer arrangement, showing an amplification of 60 and a perfectly straight line between 50 and 5,000 cycles.

No attempt has been made to retain inaudible side-band frequencies; the discerning public will not be slow to realise that our efforts have produced curves which are—like everything else connected with Varley -perfectly straight.

> Nicore I is housed in an attractive bakelite case, with convenient terminals and soldering tags. Write for Section D of the Varley Catalogue.

(List No. D.P.1) Ratio 4-1 NICORE PRICE £1 Os. Od.

Advertisement of Oliver Pell Control, Lid., Kingsway House, 103 Kingsway, London, W.C.2.
Telephone: Holborn 5303.

### BATTERIES

Sturdy and Strong ensuring constant unfaltering discharge



KNOWN AS THE BATTERY OF REPUTE. BATTERIES WITH A REPUTATION BEHIND THEM

Raden Batteries mean resistance to all the forces that tend to hammer the life out of a battery. Here is a novel glass container having protruding edges. Metal carrying handles are provided without extra cost. Fitted with rubber glands to prevent corrosion of terminals.

G.W.3	***	8/9
G.W.4		10/9
G.W.5		12/9

60-, and 80-hour intercapacities.

Type G.W. 2-volt



N.W. Type. A light, compact celluloid container, of a definite hard-wearing pattern, specially selected grooved wood separators, non-corrosive acid-proof terminals, fitted with grease caps filled with vaseline, a longstanding Van Raden practice.

N.W.22	- 1 4	9/-
N.W.23		11/-
N.W.24		13/-
N.W.25		15/-
N.W.26		17/-

40-, 60-, 80-, 100-, and 120-hour intercapacities.



A remarkable H.T. Battery, specially recommended for sets with more than 10 milliamps consumption.

W.Z.10 ... 6/3 5,000 capacity in milliampere hours (on slow discharge).

Type W.Z.10 10 volts



THE BATTERY OF REPUTE

VANRADEN & Co., Ltd. GREAT HEATH, COVENTRY

TRADERS. — If your district is not already represented will you write for full details?



The phenomenal success of the British General Tuning Unit during the past year, and increased production in all directions have enabled us to reduce considerably overhead charges and to make a big reduction in the cost to the public. And besides being cheaper it is better. The reversible moulded dial is now marked with white filled degrees and figures. And remember that this new A.T.U. gives you all wavelengths between 220-2,000 metres on one dial.

From all dealers of repute or direct from:



THE **BRITISH GENERAL** MANUFACTURING **COMPANY LIMITED** 

Brockley Works, London, S.E.4.



ENCLOSE two 11d. stamps to cover postage, etc., and you will receive per return an attractive folder giving you full particulars on how to build for yourself a magnificent Loud-speaker.

We supply you with a complete Kit (including cabinet in parts) and for 55 - you can build up a balanced armature cone speaker that would in the ordinary way cost £5 or more.



WATMEL WIRELESS CO., LTD.,

IMPERIAL WORKS, HIGH STREET, EDGWARE, MX. 'Phone: Edgware 0323 Phone: Edgware 0323

### and

DOWED TRANSFORMERS

	OHER II	Hadrid Iallo		
Trans. No.	Rect. No.	Rectified Output.	Rectifier Prices.	Trans. Prices,
W.1	H.T.I	200 v. 100 ma.	75/-	17/6
W.3	A.3	6 v. 1 amp.	23/6	12/6
W.5	A.3	9 v. 1 amp.	23/3	15/-
W.9	A.4	9 v. 2 amps.	39/6	20/-
W.10	H.T.3	120 v. 20 ma.	21/-	15/-
W.10	H.T.4	180 v. 30 ma.	37/6	15/-

Send for full details with diagrams, free on request, explaining how easy it is to build your own Eliminator or Charger with metal or valve rectifiers using Heayberd components.

F. C. HEAYBERD & CO.

'Phone: Clerkenwell 7216 10 Finsbury Street, E.C.2 (One minute from Moorgate Station)

Mention of "Amateur Wireless" to Advertisers will Ensure Prompt Attention

# AND NOW A TRIO

Yet another condenser has been added to the comprehensive T.C.C. range. This time a new Electrolytic condenser. There are now three capacities available in the electrolytic type, and these condensers are here illustrated together with brief specifications.

Behind this new type is the same care—same accuracy and same experience that has made T.C.C.—the condenser in the green case—the standard of all condensers.

Advert. The Telegraph Condenser Co., Ltd., Wales Farm Road, N. Acton, W.3.

case—the standard of all con

Single type Electrolytic Condenser. Minimum capacity 2,000 mfds. Suitable for working up to a maximum of 12 volts D.C.

Price 15s. 0d.

Double type Electrolytic Condenser. Total minimumcapacity 4000 mfds —in two sections of 2000 mfds. each. Suitable for working up to a maximum to 12 volts D.C.

Price 27s. 6d.



The NEW
TYPE

New special type Electrolytic Condenser, Minimum capacity 500 mfds. Suitable for working up to a maxmum of 40 wolts D.C.

Price 20s. 0d.

of

T+C+C+ CONDENSERS

(A) 600



The effect of placing Polar Condensers behind your panel is equivalent to turning the world round the way you want it.

The combination of Slow Motion and Direct Drive, as fitted to Polar Condensers, is the surest method of quickly bringing in those evasive stations.

Polar Ideal

The Polar Range includes a condenser for every purpose.

### SEE THEM ALL ON STANDS 128 & 133 OLYMPIA


Write for the new Polar Catalogue, in which the full range of Polar Condensers is illustrated and described.

Condensers

WINGROVE & ROGERS, Ltd., 188/9 Strand, London, W.C.2

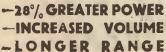


The diagram shows the small emission available with the early valves.



With the coming of the first Cossor Dull Emitter emission increased considerably.

# 28% GREATER EMISSION





Cossor leads again with a wonderful new filament having a colossal emission.

Filament emission determines the performance of any valve. Volume, tone, range, length of life, all depend upon emission. The NEW Cossor Valves are fitted with a tungsten cored filament which gives 28°/o greater emission. This amazing new Cossor filament is tremendously strong—stronger than steel—and yet is as pliable as whipcord. Because of its pliability it cannot become brittle. And because it cannot become brittle it will not break even after hundreds of hours of use. So, due to their 28% greater emission, the new Cossor Valves will give you greater volume, longer range and sweeter tone. And because of the tremendous strength and pliability of the new Cossor filament, they will give enormously long life. Use the NEW Cossor in your Receiver. They make old Sets like new.

The NEW Cossor is available in a complete range of types including Screened Grid, H.F. Detector, L.F., R.C., Power, Super Power and Pentodes. Your Wireless dealer stocks them.

A. C. Cossor Lid., Highbury Grove, London, N. S.

AMENT CURRENT

COSSOI COSSOI

They're wonderful Valves!

(A) 487

## On Your Wavelenek!

### That Passing Craze!

ND so wireless is a passing craze, is it? The croakers who have gone on saying and writing that kind of thing ever since broadcasting began should have been in the neighbourhood of Olympia on the opening day of the show. It seemed to me, as I made my way Olympia-wards, that half London was doing the same thing, and when I got inside I added on half Britain as well. Ye gods, what a throng there was, and still is at the moment of writing! Perhaps, though, the croakers wrote more truly than they knew, for wireless was in one way a passing craze in its early days: it passed rapidly from a craze into the greatest and most widespread of all hobbies, and has become in a few short years one of the biggest and most important features of our home life. And every year will see its importance largely increased.

### 'Exhibishing'

Whenever I visit an exhibition I like to do things thoroughly. My custom is to spend the first day in a general survey of the show in an endeavour to get an impression of the trend of progress. Succeeding days I devote wholly or in part to valves, to loud-speakers, to batteries, and the eliminators thereof, to components, and to finished receiving sets. If you have only one day to spend at the exhibition I can recommend this method, but, of course, in rather more condensed form. Take a general look round for the first hour or two and then settle down to examining various departments in detail. Unless one "does" exhibitions on some kind of system, one is apt to come away with a rather hazy impression, since a kind of mental indigestion supervenes. Let there be method-in your madness rather than madness in your method.

### The Big New Step

To my mind, by far the most important development in wireless reception methods indicated by this year's exhibition is that shown by the transportable set. I am talking, mark you, not of the portable, but of the transportable. When the portable first came along it leapt into instant popularity because it supplied a very big want, but, curiously enough, this want was not what the designers of portables had in mind. Everybody told everybody else what a splendid thing the portable was because you could take it with you out of doors. And everybody agreed with everybody else that this was so. Everybody bought or made a portable—but didn't use it out of doors! No, the want that they met was just this. The general public was getting tired of what you may call the bit-and-piece receiving set. It didn't like having batteries on the floor, and the receiving set on one table and the loud-speaker on another table. And it rather objected to rigging up poles and things in its garden and to running downstairs in its pyjamas to turn over the earthing switch when distant thunder began to rumble at midnight.

### Portable and Transportable

More than once in these columns I have voiced the opinion that what the man in the street really wanted was not so much a picnic receiving set as something completely self-contained for home use; something, in fact, that looked as harmless as the average gramophone. It would be a great advantage, of course, to be able to use it in any room at will; but, since it would never need to be carried more than a few yards, there would be no need to make it "vest pocket" or "featherweight," or anything of that kind. You could do either of two things. You might fit hefty batteries capable of long and faithful service, or you might provide an eliminator within the cabinet. And that is exactly what has been done in this year's transportable receiving sets. There are batteryoperated and all-from-the-mains models. There is no cramping of components; real efficiency and first-rate quality are both obtainable. The portable set will always remain popular with those who do want wireless out of doors, but the transportable will, I think, be the home set of the future.

### Valve Developments

Like most other wireless enthusiasts, I am particularly interested in valve developments. I had rather expected a reduction in prices this summer, but makers have, I think, acted wisely in maintaining prices and spending large sums of money upon research and development. Externally there is not a great deal of difference between the "toobs" of 1929 and those of 1928. But inside the bulbs many small, though vastly important, changes have been made. Our old friend the S.G. valve has been improved almost out of recognition. The early models were good enough in their way, but it was rather exasperating to find that, though the amplification factor was 150 or so, one could not actually get a mag. of more than about 30 out of them. The reason was that, though the screening grid had greatly reduced interelectrode capacity, enough of this undesirable quality remained to provide feed-back effects if efficient components were used in both plate and grid circuits

### The Problem

Actually, you cannot completely eliminate plate-grid capacity by means of a screen unless you make your screen of solid metal with no holes in it. You would then have a no-capacity valve; but you would also have a no-current valve, since electrons could not pass from filament to plate. The problem of reducing plate-grid capacity to something so small that efficient tuned circuits could be used has been an exceedingly difficult one, but it has been successfully tackled. With the latest S.G. valves you can use good tuned transformers for your couplings and you can obtain a magnification quite double as great as was possible last year.

### New Pentodes

This year's pentodes, too, are exceedingly interesting. I have always had a great affection for the pentode valve, but I must admit that I found the first models rather expensive to use. It is a bit of a job, you know, to fit a filament and three grids inside one plate and to get all of these things into a bulb of reasonably small size. The electrodes have to be pretty close together, and unless they are firmly mounted horrid things may happen. In the triode valve the only internal short that one ever came across was contact between grid and filament. (I say "came" because this kind of thing never seems to happen nowadays.) Just think of the pentode. The filament may touch the control grid, the control grid may touch the screen, the screen may touch the third grid, and the third grid may touch the plate. Shorts of this kind did happen with the early pentodes, and not a few batteries were blown up in the sacred cause of experiment. This year's pentodes are a sturdier family. Various methods of construction are used by different firms, all of which aim at supporting the various electrodes, so that any movement on their part is almost impossible-unless, of course, one attacks the valve with a hammer or drops it on to the floor to see whether it will bounce.

### Safety First

When I was at Mr. Reyner's laboratory the other day I gathered that a little contretemps had occurred a few days previously. Apparently one of the assistants had been working on the electric lighting system in a corner of the charging shed which at the time was somewhat damp. Thinking that he would be able to manage the job without much trouble he did not switch off the mains. This would have been all right had his screwdriver not slipped into contact with a live lead!

### :: On Your Wavelength! (continued)

As his other hand was firmly grasping the lead covering he got the whole 240 volts A.C. through his body and as often happens in such cases was unable to let go. He just managed to let out a yell which Mr. Reyner heard and promptly acted upon by switching off the juice. I commented on this fact because at the time, the Technical Editor was in his office busily engaged on an article and it seemed to me rather good staff work to have sized up the position so promptly. "Oh, but I didn't," he said. "I heard the yell without knowing in the least what it was, but I thought it best to switch off first and enquire afterwards." It certainly seems a sound enough rule to me. He told me afterwards that he was half afraid somebody had got across 1,000 volts, in which case the affair might not have had such a happy ending. Even the 240 volts produced a very unpleasant burn and shook the unfortunate lad up considerably.

### It Won't Do!

Though I am not one of those who habitually grouse about the broadcast programmes, I like to have my little grumble every now and then. Recently I referred to the unjustifiable gap in the programme between 2 and 4 p.m. each afternoon, which still continues. Now I want to mention the arid waste that we so often find before us between 6 and 8 p.m. Those two hours seem to me to consist of nothing but scraps; and not very satisfactory scraps at that. It seems to me that the first news bulletin could be appreciably shortened without much harm, for a great deal of the stuff that comes through can' be of little real interest to anyone.

### Those Talks!

And too often we find topical talks of the kind which appeal to a very limited number of listeners. The idea of giving a scrap of music, then a news bulletin, then another scrap of music, then a topical talk, then another scrap of music, then another topical talk, and so on, is, I suppose, similar to that of imbedding the unpleasant powders of our nursery days in jam. Not one topical talk in twenty is generally worth listening to, because the supply of really good talkers is exceedingly small. To me, it seems wrong to arrange for a definite and rather large number of talks every day and then to look round for people who can give them. If I were doing the organising I would work in just the opposite way. I would have talks only when I had found people who had something worth talking about and thoroughly capable of saying what they had to say in an interesting manner. Nor would I make my talkers read from manuscripts. Ninety per cent. of present-day talks lose all their

liveliness simply because they are being so obviously read from typescript.

### Effects

Once upon a time, the man in charge of "effects" at Savoy Hill was a big noise himself-metorphorically, I mean. frequently had his picture in the papers, wrote articles, directed rehearsals, and made his mark generally in the many programme committees and sub-committees which rise and fall in the B.B.C. building. I suppose he still makes his presence felt behind the microphone, for the good work continues and makes a considerable noise in the ether on almost every broadcast play night. Effects were to the fore in Squirrel's Cage, an interesting modern play heard for the second time from London recently. this case, the noises of the trains and incidental music and voices of the impressionistic interludes were far better than the dialogue of the play proper. There was much unnatural chatter spoken in elocution-like tones which made the play unconvincing and unreal. I wonder when Savoy Hill and the talkie companies will realise that the "declamatory" type of speaking in plays is

### A Talkie Echo

But to return to the question of the Effects Man. He is blossoming out in fine form in the talkie studios. Capt. A. H. Whitman has evolved a splendid effects room in the Islington talking-film studios of the Gainsborough Company. This is, I believe, the only special talking film effects room in existence. Here, Capt. Whitman has elaborate rain and wind machines, train effects, lightning and thunder, the noises of which are picked up by the effects room microphone and mixed up with the voices of the actors which come from other microphones on the studio floors. This is B.B.C. practice with a vengeance! The noises are "on tap" for sending by line to any recorder in the studio, in the same way as the effects are mixed up with various studio sounds at Savoy Hill.

### At Elstree

Major Wright, who followed Capt. Whitman as Director of Effects at the B.B.C., presides over the Special Sounds Section of the British International studio at Elstree. The thousands who crowded to the Capitol Theatre, London, recently to see the first British all-talking film, Blackmail, will agree that the sound effects were very well carried out. I suppose the new talkie companies will snap up each B.B.C. effects man as soon as he masters his job.

### The Condenser "Mike"

The condenser microphone, used in several of the Savoy Hill studios does not

seem to have made much progress after a promising start some months ago. B.B.C. seems loath to give up the Marconi-Reisz carbon microphones that have served them so well for the last three or four years; the Reisz gave occasional "blasting" and background noise, but it was a fine maintenance job. Condenser microphones, however, are troublesome in giving crackles and hiss, and the first stage of amplification has to be attached to the microphone itself. The "bag of tricks" is so sensitive to bad contacts that soldered connections have to be used everywhere and even the valve legs have to be soldered into the holders. The actual microphone is sensitive to damp atmosphere and provides its quota of crackles, too.

### **Broadcasting House**

I suppose that the condenser microphone will not really come into its own until the B.B.C. remove from Savoy Hill to Broadcasting House. Here, we shall expect to see the condenser microphone used exclusively, aided and abetted with wonderful echo rooms, dramatic control boards, mixers and other gadgets. There is no doubt that Broadcasting House will put the B.B.C. service in front of every other broadcasting service in the world by many lengths. In spite of what many critics say, I am convinced that the B.B.C. is already leading-except in the matter of shortwave broadcasting. This side of the B.B.C. service seems to have been developed just so far, and then been left standing.

### A Correspondent on Television

As I have been away for a few days it has only just come to my notice that a correspondent has taken me to task for what he calls "song plugging" in reference to television. He asks "what is the man without a televisor going to do when television programmes are being broadcast?" Also, he pleads that an ordinary broadcast set is going to bring in a lot of unintelligible speech and music connected with the matter being televised. Now without in any way wishing to be provocative, I beg to differ with his views and am sure that if he examines the case fairly he will be one of the first to give way. Until television has been given a fair trial from one of the B.B.C. stations, the public are unable to judge if the suggested commercial practicability of the arrangement is true or not. Even if the resultant image received is small, does it not give added interest to what is being aurally broadcast? Furthermore, during the periods when the B.B.C. station is transmitting television anyone not desiring to see and hear has a choice of alternative programmes.

THERMION.

A REALLY SELECTIVE SET

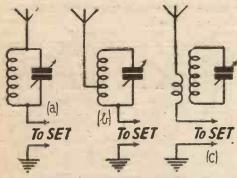
# MeKNIFE-EDGE THREE

By J. H. REYNER B.Sc. A.M.I.E.E.

SINCE the notes which accompanied the first description of this set (given last week) were written, several

people have had an opportunity of trying the receiver and all have expressed themselves surprised at the selectivity, even without the wavetrap. This is due entirely to the new "Q" aerial coil, which is not only particularly selective, but is capable of giving good signal strength. The customary methods of obtaining dual-range tuning properties by short-circuiting the long-

wave coil do not appear to give anything



Fig, 1. Types of Wavetrap

like as good results as far as can be ascertained from tests which have been made.

No single coil, however, is likely to prove satisfactory for dealing with the regional scheme at anything less than twenty to thirty miles. Numerous experiments were carried out with exceedingly low-loss coils, but the effect is immediately nullified by the aerial resistance and the detector damping. Moreover, even if it were possible to overcome this defect, the sharpness of tuning is such as to cut off the top notes. More than one tuned circuit must be used, therefore, in order to obtain satisfactory selectivity, and at any very close distance these circuits must both be of a very high order of efficiency. Captain Eckersley in a paper on the Regional Scheme read before the Institution of Electrical Engineers, rather more than a year ago, pointed out that the ideal method of tuning was to use a band-pass filter, the simplest form of which is the wavetrap, as we know it to-day

There are various forms of wavetrap which may be used, but the one which has given the most satisfactory results under all conditions is the series-rejector type.

WITH THIS RECEIVER.—At a distance of 12 miles from 2LO it was possible to receive Stuttgart (360 metres) at good strength without interference from London which was working at the same time on 356 metres. A test made on the Regional transmitter at a distance of 15 miles showed that this could be tuned out and a weak station tuned in at a separation of 5 metres only.

This term is to some extent a misnomer, for the device actually operates by absorbing energy at the signal frequency to which it is tuned. In its crudest form it consists of a tuned circuit directly in the aerial lead, and this has the effect of absorbing the energy and preventing it from being passed on to the tuning circuit proper.

### Types of Wavetrap

The disadvantage of such an arrangement is that it also absorbs energy on either side of the actual tuning point, so making the receiver dead over a large band of wavelengths. To avoid this it is customary to connect the aerial across a portion of the wavetrap coil only as shown in Fig. 1b or to couple it to the coil as in Fig. 1c. Either of these two methods reduces the effect of the wavetrap at frequencies on either side of the actual tuning point, and, of course, to some extent reduces the effectiveness at the resonant point itself. It is a matter of compromise, therefore, to discover

where the crackling is sufficiently marked to achieve the desired results without making too much difference to the rest of the circuit, and for this reason a number of tappings are usually provided on the coil, the best one being chosen to suit the local conditions.

Under normal cir-

cumstances this can
be taken up about
one-sixth to onequarter of
the full
coil, this being found to
give the
maximum
trapping
necessary;
but experiments which
were con-

ducted with the "artificial"
regional transmitter quickly indicated that something rather than this would be required. After a number of experiments had been made, it appeared that for distances


of five to ten miles at least half the coil should be included in the aerial circuit. This, of necessity,

means that the circuit is somewhat dead on each side of the actual tuning point; but the effect of the transmission is such that drastic measures are necessary. As was pointed out in last week's article, it is possible to get within about fifty metres of the actual transmission even when going on full power, and this should be sufficient for most purposes.

Another feature which is of particular importance, however, is the detector. If the regional station is tuned in at full strength on the detector, overloading is bound to occur. The signal applied to the grid of the valve may quite easily be of the order of I volt, and a grid detector will not handle more than about one-quarter of this value before serious distortion commences. Distortion will be noticed by the fact that the circuit tunes in two places, this being the property of the grid detector when it is being overloaded. The

tuning points come quite close together,

but they can quite definitely be noted



### Signal Strength

The wavetrap reduces the strength of signal applied to the detector, so that for those living near to a regional transmitter the wavetrap not only enables them to receive other stations, but also to cut down the strength of the local signal to something which can be received with satisfactory quality on an ordinary type of set. The wavetrap, therefore, should be left in circuit the whole time.

The constructional details of the wavetrap are given in the diagram Fig. 2. As was pointed out last week, the wavetrap is astatic, the two halves being wound in opposite directions. The centre tap is brought out to one terminal, while a onequarter tap taken in the centre of one of the sections is brought out to another terminal. In operation the receiver should be tuned in approximately to London, the aerial being connected to one of the two terminals in the centre of the wavetrap. Whether the quarter tap or the half tap is required depends entirely on the circumstances, and may be found best by trial. Having set the receiver approximately to London's wavelength, adjust the pre-set condenser controlling the wavetrap until the signal strength is reduced. It

may not be found possible to cut the signal right out, but a position will readily be found at which the strength is considerably reduced and such that, when the main tuning dial is rotated the transmission disappears reasonably rapidly on each

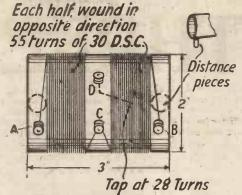


Fig. 2. Details of wavetrap for the "Knife-edge Three"

side. A certain amount of adjustment must be made by trial in order to find the best setting, after which the circuit may be left adjusted, all the tuning operations being carried out on the main dial.

Readers not situated in the London area will, of course, have much greater selec-

tivity, and the wavetrap may be used to give them very sharp tuning indeed. The method of operation is exactly the same, the wavetrap being used to cut out the particular local station causing the interference. It should be pointed out, however, that this wavetrap will not tune to more than about 450 metres, having been primarily designed for London.

### **Operation**

Some brief notes on the operation of the detector were given last week, but it will be advisable to recapitulate these. The potentiometer situated in the centre of the panel controls the potential of the grid of the detector valve. As this is made more negative, so the reaction becomes smoother and the detector damping becomes less, making the receiver distinctly more selective. If the detector is made too negative, however, the quality begins to fall off and nasty distortion occurs, while the signal strength is impaired. It is a fairly simple matter to find the best position by trial and error, the correct setting varying with different valves and different voltages. In general, the setting lies between onequarter and one-half the way round from the negative end.

### MANY SPECIAL FEATURES NEXT WEEK

THE "TALISMAN TWO-THREE"—A receiver giving optional choice of two or three valves

THERMION LOOKS BACK ON THE SHOW

MORE ABOUT THE MUSIC-LOVER'S GRAMO-RADIO.

W. JAMES on Push-Pull simply explained

USUAL PRICE 3.

### MRS. FLEX OBJECTS TO THE WEATHER-



-BEING JUDGED FROM A WIRELESS POINT OF VIEW.





By "A. NODE BEND"

RACH year at Olympia I experience a very comfy feeling! Having passed the clicking turnstiles, the bebuttoned officials at the doorways, the small boys shouting "Katterlog-guide . . . katterlog-guide!" and the people crowding round the entrance, and not being quite sure at which stand to start first, I set off on my mission with a set purpose in mind.

The purpose? Simply to see in tabloid form the whole of a year's progress in radio design. I think anybody should be able to "do" the exhibition in a day; that is, provided they have no "trady" axe to grind, or trade friends to meet at various stands or at various places for refreshment!

### A Sy ematic Round


Ordinary folk, such as myself, should have no difficulty in seeing practically everything of interest in one comfortable tour of Olympia's hall and galleries. Personally, I find the best plan is to go through the first Show Number of AMATEUR WIRELESS, make a tick against every item of interest which I wish to see, and then to do a systematic stand-to-stand trip.

Once upon a time I was content just to push my way through the crowd and to look only at those stands bearing well-known names. But nowadays that method does not pay. There are something like 296 stands at Olympia this year, and without a pre-arranged scheme you'll find, when you return home and read through AMATEUR WIRELESS again, that you have missed quite half of the things you want to see.

There is no doubt but that radio is a rashionable trade. If you remember, last year saw the portable set coming into its own, and the rapid development of one-knob sets—rather American in style and

obviously having more care expended in the exterior than in the interior in the endeavour to produce a handsome piece of furniture. The presence of one or two very "super" electric gramophones was, I thought, a straw showing which way the wind was blowing. Conversation with one or two manufacturers of complete sets might have led the despondent to think radio not to wish to purchase complete receivers will find that they have at their command more than ever the number of components for assembly.

Left to right: Ce'estion loud-speaker, Bowyer-Lowe condenser and Westinghouse rectifier



that the day of the home constructor was dead and that complete receivers and "kit" sets would for ever obviate the necessity for home assembly according to published designs.

### More Portables

Well, some of these straws blew rightly and some wrongly. This year you will find more than ever the number of portables, with most of the old problems run to earth, as I will explain later; one-knob receivers of the "handsome-piece-of-furniture" type are growing in number, but they are not by any means all the products of manufacturers.

This will be a bumper year for home construction, and ordinary folk who take sufficient interest in the technical side of As you will find for yourself, the two salient points that must strike every visitor to the Radio Exhibition this year are, first, the home constructor is by no means as dead as the dodo, manufacturer's realising that there is a far bigger market among people who take a pride in making their own sets than among those who are satisfied to buy a receiver "made to measure." Second, among the commercial receivers, the all-electric receiver, either combined with a gramophone turntable or at least with provision for the addition of an electric pick-up, is most popular.

Practically every stand this year is showing an electric gramophone. This is no craze. Mostly these *de luxe* receivers are expensive, and crazes are not set by instruments costing, in some cases, twice as much as a battery-operated receiver of former years.

But I mislead you if I say that all these electric gramophones are expensive—they are not. Speaking with only a few rough notes at hand, I can say that among the modest priced good-performance electric gramo-radio outfits figure Lissen, Bowyer-Lowe, Varley, Ormond, and B.T.H. Then,



A group of Tannoy mains units (Tulsemere Mfg. Co.) again, there are several unique combinations of ordinary simple receivers and gramophone turntable. I am particularly impressed by Peto-Scott's simple and low-priced gramophone which incorporates a Philips two-valve A.C. receiver. Another outfit of the same description is that manufactured by W. & T. Lock, in which can be fitted any of the popular three-valve receivers, including, of course, some of those which have figured in AMATEUR WIRELESS.

### Gramo-radio Construction

Neither in respect of gramo-radio is the nome constructor forgotten. Olympia shows plenty of turntable assemblies and electric pick-ups, the latter, of course, being suitable for adding to practically any existing gramophone and the output being carried through the L.F. side of the wireless set to the loud-speaker.

buy a mains-driven receiver or, alternatively, fit themselves out with a mains eliminator or trickle charger.


Lotus, I notice, are newcomers to the sphere of set manufacture, and they have some very convincing receivers, such as a three-valve S.G.P. all-mains transportable, a three-valve standard set of the same type, mains driven, and also a kit of parts for making up the all-mains S.G.P. Three. The G.E.C. have also made some big strides in the direction of mains-driven receivers, and the Osram range is now extended to include a number of very interesting all-electric sets. Particularly noticeable are the two- and three-valve models, both of which are designed to operate on A.C. mains of voltages from 200 to 260. Single-dial tuning is an up-to-date feature, and an intriguing little point is the fact that the tuning dials are illuminated; this addition certainly makes

Screened Four, a new product of this company, should be most popular, while an A.C. screened seven, working on any wavelength from 200 to 2,000 metres and on an A.C. mains supply of 100-240 volts, 40-100 cycles, is an ambitious receiver which should fill the needs of those who want the very best out of radio.

So far as price is concerned, it is inevitable that the initial cost of a mains-driven receiver should appear high, but if you consider the cost of a battery-operated set or of an otherwise similar type, together with the cost of the necessary batteries and the replacements for, say, a period of five years, you will find that the all-electric set is an undoubted economy.

### A.C. or D.C.?

One point which does strike a casual visitor at the exhibition is that manufacturers seem to have specialised far more in





Above: Attractive M.P.A. loud-speaker. Left: New Celestion cabinet loud-speaker





Bowyer-Lowe's have an interesting pick-up and link-arm, which is not at all expensive, Lissen have just produced a most inexpensive new model pick-up, Burndept's have what is known as the needle armature pick-up (this reproducer having no actual moving armature), while yet other old friends are the G.E.C., B.T.H., and Celestion. And, while I think of it, among the electric turntables available the Igranic A.C. model turntable chassis and the universal type Osram (G.E.C.) turntable drive are particularly convincing.

### Mains-driven Sets

Having finished with electric gramophones, the next most obvious development is the mains-driven receiver. I have said that practically every prominent manufacturer is exhibiting an electric gramophone of some kind or other, and the same seems to apply to ordinary mains-driven receivers.

Of course, it is a development which was bound to come. Batteries will undoubtedly always be needed; but those who are fortunate enough to have the public mains supply available are taking a very satisfactory and most economical course if they

for convenience when tuning-in.

### Many Varieties

Ekco, who im previous years have devoted their attention to mains units and trickle chargers, are now producing complete all-electric receivers, and the Ekco-Lectric range includes the P.2 and the S.G.P.3. These will merit the attention of all amateurs who do not wish to be bothered, with having a separate unit for the mains supply.

Considering the technical snags which were experienced when pentodes first became popular, it is really rather remarkable that in such a short space of time it should have been possible to produce an all-electric set, A.C.-operated, with a pentode in the last stage. Yet many manufacturers are doing this. M.P.A. Wireless, Ltd., are showing an all-electric two, the pentode output of which is sufficient to operate a moving-coil loud-speaker from local and main B.B.C. stations, so I am told.

Burndept have a reputation for doing things thoroughly, and the Ethogram A.C. mains model should be very popular during the coming season. The Universal

the production of A.C. sets rather than those operating from direct-current mains. This is all to the good, for undoubtedly in the course of time the mains supplies in this country will gradually change over to A.C., which is proving to be the more suitable system. But people want to buy mains-operated sets now. It is no good looking so far into the future that immediate markets are missed, and it is a pity that some makers are giving the advantage of mains drive only to those listeners who have an A.C. supply. I was particularly interested to note that the Bowver-Lowe popular receivers, such as the Screened Four and Vox-Populi Three, are available for either A.C. or D.C. supply.

### Mains Units

Mains units are becoming more than ever in demand, and there are complete eliminators and trickle chargers marketed by such firms as Marconi, Ekco, Regent Radio, the Tulsemere Manufacturing Co., and so on, while numerous components are available for those who want to make up their own mains units. The Climax range of Auto-Bats. mains components is

(Continued on page 415)



# ENTIRELY NEW MANUFACTURE



### RELESS BATTORIOS

See them at Olympia, G.E.C. Stands, Nos. 85-90.

of the General Electric Co. Ltd . Magnet House, Kingsway, London, W.C 2

SUPER CELL TYPE

GRID BIAS BATTERIES


L.6095 ... 6 volt. ... 1/8 L.6096 ... 9 volt ... 1/9 L.4908 ... 16} volt ... 3/6 Write for folder No. L.5237

..... 21/~

L.4903

66 volt

You will Help Yourself and Help Us by Mentioning "A.W." to Advertisers



### The adjustable 4-pole Unit that leads the market

HEGRA, with years of experience in the manufacture of electrical apparatus behind them and a long, highly specialised knowledge where loudspeaker units are concerned, offer you this new Model D Unit with every confidence.

As you will note, this unit fits flat on the chassis, and takes up a minimum of room, making it particularly suitable for portable sets, etc. It is provided with Micro-adjustment (seen above under the word HEGRA) and is complete with cord and cone clips. In every respect a fine piece of workmanship, giving reproduction to satisfy the most critical.

Hegra "D" Unit, well packed in the familiar Blue and Red Boxes and obtainable of all good complete with dealers.

cord and cone



### 7 7 2 NEW CONE CHASSIS

No matter what loud-speaker unit you order, the New Squire 97b Chassis will take it. Watmel, Hegra, Brown, Blue Spot, Ormond, etc. all fit perfectly on this new universal mounting. The chassis itself is of the usual Squire excellence and solidity and it is fitted as shown with a back leg and applicated octagonal front, the 91-inch a polished octagonal front, the 91-inch cone being of our special climate proof Vellum.

A complete speaker in itself requiring only the addition of your favourite unit, ask your dealer for one to-day.

A handsome cone speaker giving wonderful reproduction — in every respect a beautiful job. Ready to take unit.

Cone Kit with Kraft or Vellum diaphragm, card ring and segments.

2/6

FREDK.

Stoke Newington, N.16

COMPONENTS

### TALISMAN COIL

(Patent applied for)

The wonderful efficiency of the Talisman Receiver is due to the special coil used by Mr. L. A. Chapman, who designed this Dual Range Coil. The Wearite Coil is made exactly to his specification.

Sole Manufacturers Under License

PRICE 7/6 EACH

Write for free lists:


WRIGHT & WEAIRE, LTD. 740, High Road, TOTTENHAM, N.17

'Phones: 3847-3848

Visit Us At Olympia Sept. 23—Oct 3. STAND

Mention of "Amateur Wireless" to Advertisers will Ensure Prompt Attention

# ANNOUNCING




Burton SINGLE AND TWIN DRUM DRIVE CONDENSERS





BurTON Super Finish Metal End Plate Condensers



BUFTON S.L.F. CONDENSERS. BAKELITE END PLATES



BATTERY & ALL MAINS SETS BUILT BY BUTTON

THE NEW RANGE OF

COMPONENTS NATIONAL RADIO EXHIBITION

WAY MAKE BurTon STANDS

The New BurTon Components include H.F. Chokes, Transformers, Drum Drive Condensers, Anti-Capacity Switches, and a New Range of Metal End Plate Condensers, in addition to the ever popular range of BurTON Components.

SEE THE BurTon Empire 3 VALVE SETS!



Burton ANTI-PHONIC VALVE HOLDERS



BUTTON PANEL MOUNTING REACTION CONDENSERS






**BurTon Resistor Controls** 



BurTon SINGLE and BINO. CULAR H.F. CHOKES

& H. BurTon, Progress Works, WALSALL, ENGLAND







HERE, at last, is a loud speaker that does not cheat you of half the broadcast! It finds the missing artistes! It reveals instruments hitherto silent. It gives you notes you've never heard before. It is the new Brown Duplex Loud Speaker.

Because it incorporates the latest Brown improvements in design—the wonderful "Vee" movement and the new Duplex cone—this latest Brown triumph gives far more realistic reproduction than any heard before. Every instrument and every note—high and low—is reproduced true-to-life. Its tone is sweeter and more mellow. Its volume is richer and more magnificent. In short, if you buy a Brown Duplex Loud Speaker you hear the broadcast in your home as it is played in the studio. Ask your Wireless Dealer.

IN THREE MODELS:

Design as illustrated. Mahogany or Oak.

V10 £5 10s. 0d. V12 £7 10s. 0d. V15 £12 10s. 0d. Also obtainable by easy payments, ask your Dealer for particulars.

### WONDERFUL

See them at the NATIONAL RADIO EXHIBITION Olympia—Sept. 23 to Oct. 3. Stands 213-4-5





LOUD SPEAKER

Airt. S. G. Brown, Ltd., Western Avz., N. Acton, London, W.3



### "A CRITICAL SURVEY OF THE EXHIBITS AT THE SHOW" (Continued from page 410)







A Show selection, Left to right: Varley Ni-core transformer, C.A.V. H.T. accumulator, G.E.C. amplifier, and C.A.V. H.T.3 accumulator

particularly interesting, and Westinghouse, of course, produce a wide range of all-metal rectifier units, which can be incorporated in complete sets or eliminator units. Varley are manufacturers of mains chokes and transformers with a most excellent reputation.

### A Portable Year

Next summer should see more portable sets in the open than ever. In previous years portable sets have been rather scrappy in performance, and in the attempt to cut down weight, batteries were reduced below the sensible limit. Some early portables could never give the same performance as that delivered by even the cheapest portable gramophone. None of this is true to-day, for portable-set problems have been tackled from a new angle, and while H.T. consumption has been reduced, performance is better.

A prominent portable at the exhibition is that interesting little newcomer the Marconi "55" model, 18-gn. set. This has two aperiodic H.F. stages and two transformer-coupled L.F. stages; the result is that only one tuning control and a reaction knob have to be operated. Portable sets on show fall into two classes: first, the aperiodic H.F. type, such as the Marconi "55", second, the four-valver, having one screen-grid stage—sometimes with gang control, so that there is only one knob—and with transformer-coupled L.F. amplification in most cases.

Ormond's are producing a portable five-

valver incorporating a four-pole unit loud-speaker. And, talking of loud-speakers, the fact is obvious that portable-set makers are realising how much purity is needed even in the reproduction from small portable receivers. In early sets the loud-speakers were sometimes fitted as a kind of afterthought, but the fact that, as I have said, Ormond's are fitting four-pole units, while other makers are fitting Celestion loud-speakers, shows that the question of the loud-speaker is being adequately dealt with. Marconi loud-speakers are, of course, fitted to all the sets of this marque.

The Rover Five is a Peto-Scott portable which has enjoyed considerable popularity and which promises well for the next season. A good point about the Rover is that it has provision for operating an additional loud-speaker and for adding a gramophone pick-up.

### Kit Receivers


Now let us descend from the heights of electric gramophones, all-electric sets, and portables; the home constructor will find the exhibition to be a kind of radio paradise, for the components available will enable him easily to rival the best commercial complete receivers.

But first I must say that the kit sets available for those who do not want to go too deeply into the technicalities of construction seem to be much better jobs this year than formerly. The Osram Music Magnet and the new Cossor Melody Maker are two which come to my mind.

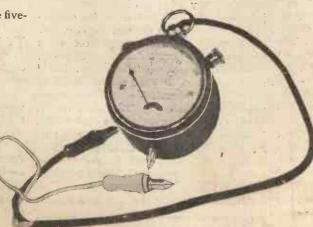
And mention of the name Cossor reminds me that this go-ahead concern has put down plans for production on a very large scale of a new range of valves. I should think the Cossor stand deserves to be crowded out with inquiries, for, owing to intensive laboratory developments during the past twelve months, Cossor's are able to claim for these new valves 28 per cent. greater emission and freedom from microphonic noises. A new range of Mazda valves is bound to be the centre of attraction among the exhibits of B.T.H., Ediswan, and Metro-Vick.

### Loud-speaker Progress

. With the exception of the humble crystal, every receiver nowadays necessitates a loud-speaker, and it is therefore not surprising to see that very many prominent manufacturers have something quite new to offer. More and more moving coils are to be seen, and it is probably true that what was once a fact is now only a rumour—the dictum that moving coils do not give good reproduction unless worked "all out" and at far too great a volume for the average room. Ferranti and Celestion are among the folk who are exhibiting new model moving-coil speakers, while the permanent-magnet type of speaker is one which is being specialised in by M.P.A.'s.



M.P.A. popular plaque loud-speaker



Wate's pocket combined volt and ammeter



Philips table-model loud-speaker

Reed movements are being improved, too, and in general the standard of reproduction should be considerably raised. For my part, I was interested in the new Osram plaque and cabinet loud-speakers, in the Climax Bijou models and, of course, in the new Brown Vee units and chassis.

I do not notice very much change in batteries; nor is any needed. People are



C.A.V. 2-volt Accumulator

beginning to realise at long last that if most economical use is to be made of dry H.T. batteries the triple-capacity type is the best to buy. Such prominent manufacturers as Siemens and Ever Ready are specialising in the really big batteries; also they have their eyes well focused on the needs of portable-set users, and some excel-

lent long-life batteries are available which do not take up much space or turn the scale at too many pounds.

Then there are components which everybody needs—condensers, coils, valve holders, and so forth. It is very gratifying to note that firms such as Lotus, Formo, Burton, J.B., T.C.C., Tunewell, to mention only a few, are not content to remain stationary, even in these stock lines. For instance, variable condensers are better than ever—Lotus, Formo, J.B., and Cyldon in particular having good things to offer. Prices are coming down, too, which is not

### HAVE YOU NOTICED

the enormous number of plays broadcast by the German transmitters? It is to be surmised that there are as many grumblers in Germany as England.

—that the programmes from the stations in Soviet Russia are announced with "Comrades, you are now going to hear . . . . . ?

—that Copenhagen regularly gives a whole evening devoted solely to the broadcasting of dance music, from 7 p.m. to 1 a.m.? What about this occasionally from 5GB?

occasionally from 5GB?
—how Radio-Toulouse has recently considerably enlarged its daily radio programmes, and now broadcasts without interruption for five hours daily?

at all a fact to be disregarded. Firms are finding it possible, moreover, to produce really satisfactory components at lower prices even than last year, owing to new methods of production. Telsen transformers and numerous fixed condensers, grid leaks, and so on are all selling at most attractive prices.

Probably the average reader of AMATEUR WIRELESS is a home constructor—in a small way so far as gadgets are concerned, even if not in connection with complete sets. I have said that the National Radio Exhibition is a paradise for home constructors. If you don't believe me—well, go and see for yourself!

And all honour to the R.M.A., under whose auspices this most successful exhibition is being held.

### THE CASE FOR THE PORTABLE

MANY readers will agree that a small attache-case may quite readily be converted to house a simple portable set with enclosed frame aerial.

In selecting a case for this purpose, however, care should be taken to see that no metal frames used in the fabric form a complete circuit round the case.

A single short-circuited loop of wire brought in proximity to a frame aerial, or any coil, for that matter, will be found to absorb energy from the circuit to a surprising degree, and, in fact, if coupled fairly closely to trap signals almost altogether.

M.B.

### THE HALF-WAY HOUSE

### Jottings From My Log

By JAY COOTE

'RAIN and steamer have combined to bring me to Wiesbaden (Germany), one of the smartest of European watering places. Last year at the same period my radio experiences were unfortunate, inasmuch as both electric trams and the thermal waters combined to make reception of distant and even nearer stations difficult. The news that the town had dismantled its tramway system and sold it lock stock and barrel to Kovno (Lithuania) led me to believe that conditions would be improved, but such is not the case. Wiesbaden lies in a hollow surrounded by high hills, and is badly masked to the north and north-east, thus making the reception of many stations, easily capturable in England, almost impossible. But the city is a half-way house to the Continent, and a short hour with a very modest four-valver showed me that Milan, Turin, Genoa, Rome, Vienna, Zagreb, Ljubljana, and most of the programmes broadcast by the Central Euro-

pean and South-eastern transmitters were brought appreciably closer.

### What is the Cause?

The theory of the disturbance is an interesting one. The waters for which Wiesbaden is noted, flow through the city, and it is stated that several streams meet in this district. They bubble and gush out freely, and the temperature is a high one. Local scientists affirm that the actual mixing of these different chemicals are the cause of the rise in temperature and that at the same time electric currents are generated. Whether the theory is correct or not, I do not know, but it is an established fact that reception without an earth is clearer and less subject to interference. It would be interesting to learn from readers whether similar conditions obtain in the United Kingdom

"A.W." Solves your Wireless Problems

Matlock, Bath, Cheltenham and so on, or whether the English radio fan is luckier in such districts as Harrogate, Buxton, in his choice of residence than his Wiesbaden confrère.

### PIEZO CRYSTALS

It is well known that the operating frequency of a quartz crystal, as used for controlling the carrier-wave of a transmitter, depends upon the size to which the crystal is cut. Very approximately the wavelength in metres is equal to 100 times the length of the crystal measured in millimetres, or 2,500 times its length in inches.

For the longer wavelengths a somewhat different plan is adopted. For instance, two crystals of about 10 millimetres in length are cemented to opposite sides of a steel bar about 4 in. long. The system as a whole will then oscillate at a frequency corresponding to a wavelength of 10,000 metres.

м. в.



### Weekly Tips-Constructional and Theoretical by W. JAMES

### Straying Wires

HAVE often met instances where instability has been produced by allowing the aerial wire to lie over the top of a receiver or underneath it. Many sets have only a plain sheet of metal for a shield, with the result that when the aerial wire lies near the anode coil, the coupling is sufficient to produce instability and poor results. The aerial wire should always pass from the aerial terminal away from the set, excepting when a metal container is used, when the same care is not necessary.

### Hunting for Hum

Hum in a wireless receiver that is supplied with all its current from the mains may be due to many things, but I have found that not sufficient attention is given to the placing of the components in many instances. The position of an intervalve transformer, for example, is of great importance, because it is seldom that this component is provided with an effective shield.

It is true that transformers generally have a metal cover, but this is seldom to be regarded as an adequate shield against lowfrequency interferences.

Then again, an earthing terminal is sometimes provided. Tests indicate that a hum may be increased in strength by earthing the case: It would seem desirable always to try the effect of connecting an earth wire to the case and then of disconnecting it, in order that the least hum may be obtained.

### A Push-pull Advantage

Do you know one of the principle advantages of the push-pull amplifier? It is that the minimum of smoothing may be used in the high-tension supply to the push-pull stage.

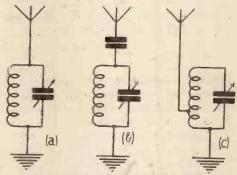
This may seem a matter of small importance when the high-tension is from dry batteries, but it is really not so. Thus, less, anode-circuit filtering may be used when the output stage is arranged in pushpull. The greatest benefit is naturally derived when a mains unit is fitted, as . the supply to the last stage

of the filter of the unit.

### That Aerial Connection

It is, I find, not generally realised that the wavelength range of an aerial circuit is dependent upon not only the type of aerial, but also upon how it is connected. Thus sometimes the aerial is joined to the top of the aerial coil (see diagrams).

This is the worst possible connection from the point of view of wavelength range, for the reason that, whilst the maximum wavelength is only raised a little, the minimum is increased by a large amount.



Three methods of coupling the aerial

For example, a coil tuned with a .0005microfarad condenser may cover a wavelength range of from 180 to nearly 600 metres when it is not connected to an aerial, and from only 280 to 600 metres when an aerial is joined to the circuit.

The effect of an aerial in restricting the wavelength range of a circuit is reduced by

need not be taken from the output side joining the aerial to a point nearer the earth end of the coil. A coil having, say, 50 turns may be tapped at the tenth, twentieth, and thirtieth turns. The wavelength range will then be the maximum when the aerial is joined to the tenth turn and the minimum when it is connected to the thirtieth.

It would, of course, be still less were the aerial taken directly to the fiftieth turn. Sometimes a small condenser is included in the aerial circuit for the purpose of allowing a circuit to be tuned to a shorter wavelength. This is not good practice, however, as the signal strength suffers. These points are illustrated in the accompanying figure, where arrangement (b) is better than (a), whilst (c) is the best.

### **Dust and Noise**

Crackling noises from a loud-speaker may be due to many things, amongst which I may mention atmospherics, poor connections, faulty dry batteries, and faulty loudspeaker wires.

Dust is, however, the cause of much noise, particularly when it collects on the vanes of tuning condensers. It is not easily removed. Some use a feather or pipe cleaner and others blow air between the

Whichever method be adopted a certain amount of care is necessary, especially when the vanes are thin and close together. The inexperienced amateur is warned not to take down a condenser, as he may be quite unable to reassemble it in a satisfactory manner.

### Big Gift Number of IRELESS MAGAZINE

The October Issue 1/-, on sale on September 20th, will contain

A FULL-SIZE BLUEPRINT of the "A.B.C., Two," the components for which cost under 55/-

BROADCAST IDENTI-FIER AND STATION LOG. printed in two colours on white card.

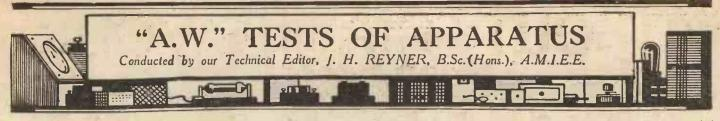
112 pages including 12-page supplement in colours—45 Features—3 other sets described

GET A COPY BEFORE YOUR NEWSAGENT HAS SOLD OUT

### Rectifier Output Measurements

I use metal rectifiers of the dry type almost every day, and have therefore become quite used to them. If they are not grossly overloaded they work without trouble, but there is just one point that should be noted.

If measurements are to be made, time must be allowed for the rectifier to reach its normal working temperature, or it may appear that the full output is not being obtained.



### Voltron R.C. Unit

A NEW Voltron component of interest is the R.C. unit, which has just been marketed. This is attractively housed in a small cylindrical case measuring 1½ in. diameter by 1¾ in. high. A wire-wound anode resistance is provided having a value, as measured in our laboratories, of 90,000 ohms. A mica coupling condenser of or capacity transfers the energy to the grid, and a grid leak of the moulded type completes the assembly. The value of this grid leak was 600,000 ohms, which is satisfactory in relation to the anode resistance and coupling condenser.

The whole of the components, of course, are housed inside the moulded case and are brought out to four terminals on the top. The assembly is neat and compact and can be recommended to readers. The makers are Voltron Valve Works, Queensway, Ponders End.



Voltron R.C. Unit


### Formo Midget Condenser

SMALL-SIZE condensers are very popular to-day, particularly for such purposes as reaction control, reduction of aerial capacity, and the like. The Formo Company are well-known for their condensers, and in providing their latest model, the midget condenser, they have obviously expended no little time and thought.

In the first place, the condenser is a double-bearing one. This is unusual in small condensers and is, in our opinion, a most desirable feature. The particular sample which we examined was very rigid and pleasant to handle.

The general construction will be clear from the photograph herewith. There are two ebonite pillars, the bearings being housed at one end, while at the other end is the fixing for the fixed plates, the whole construction being very neat and simple. In addition, a positive stop is provided, so that one has a definite indication as to the position of the condenser. Single-hole fixing is provided, while the new Formo internal pigtail is incorporated

The component is rated at .0002, and on our test was found to have a maximum capacity of .000185 microfarad, with a minimum capacity of 7.5 micro-microfarad. This is satisfactory, and the whole component indeed, positively bristles with good



Formo Midget Condenser

points. We think this should make a distinct appeal to readers. The makers are the Formo Co., Crown Works, 22 Cricklewood Lane, N.W.2.

### Obeta H.T. Battery

THE Obeta H.T. battery, made by Messrs. Hook & Willis, 29 Ely Place, E.C.I, is of conventional appearance, although somewhat large, the actual dimensions being 9½ in. by 5½ in. by 3¾ in. high. The battery is provided with a cardboard cover in which holes appear, the necessary wander plugs being inserted through the appropriate holes. This is a form of safety device which is becoming popular, the object being to prevent accidental short-circuiting of the batteries if a metallic object, such as a pair of pliers, is placed on top.

The battery was placed on test in accordance with our standard method. It was discharged through a constant resistance, the rate of discharge being adjusted to be 7 milliamps initially. The discharge was continued until the voltage of the battery had fallen to one-half of the initial value, which was 100 volts, the battery being rated at 99 volts. On this discharge, the voltage fell away somewhat rapidly at first, and after fifty hours' discharge was only 70 volts. It continued, however, to give a very long discharge from this point down to the half voltage point, which did not occur until after 310 hours. This corresponds to an average discharge of just over 1,600 milliampere hours, which is quite a good performance. The size of the battery is little more than a customary standardcapacity type, while the milliampere-hour capacity is 60 per cent. above standard.

The somewhat rapid initial fall of voltage is a point to be remembered when using these batteries, but otherwise they can be considered as eminently satisfactory.

### Lissen D.C. H.T. Unit

THE Lissen H.T. unit which we have received for test is a worthy addition to the ranks of Lissen products. It is intended for use on D.C. supply mains, and consists of a cylindrical moulding having five sockets mounted on the top. One of these is connected to earth, and the other points are taken to tappings for different voltage values. The mains supply is led into the instrument by the use of a heavy rubber-insulated cable terminating in an adaptor for an electric light socket. The whole is attractively finished in a brown moulding and makes a very neat unit.

There are three H.T. positive tappings,



Lissen D.C. H.T. Unit

the full voltage and two subsidiary voltages. One of the subsidiary tappings is obtained through a series-resistance feed and is presumably intended for the detector, while the other tap (H.T.I) is provided with a potentiometer adjustment presumably for supplying the voltage to the screen-grid on modern H.F. sets. Both tappings are fixed and are, of course, suitably condensered.

The whole instrument is very nicely finished and should prove an attractive line. Lissen, Ltd.'s address, of course, is Worple Road, Isleworth, Middlesex.

Varley Power Transformers.—In AMATEUR WIRELESS, No. 379, page 284, a Varley power transformer is illustrated, but is named as a Westinghouse component. Actually this transformer is made for the Westinghouse rectifying units by Varley (Oliver Pell Control, Ltd.), 103 Kingsway; London, W.C.2.

Epoch's New Address.—Readers should note that the new City address of the Epoch Radio Manufacturing Co., Ltd., is 3 Farringdon Avenue, London, E.C.4.



## A Weekly Programme Criticism by Sydney A. Moseley

O and behold, the Sunday Service started at seven o'clock. True, it lasted an hour and a quarter, and was followed by sacred music and the usual routine. But if starting the service an hour earlier is the thin edge of the wedge—well, we'll put up with the sacred music for a while.

Since I first wrote about these Sunday Services I have received many letters.

Here is one of the letters which more or less echoes the general complaint:—

"What jolly Sundays we are still getting! One hates to keep on the same subject, but I think the only way to get any notice taken by the powers that be is to rub things well in. Just look at the following programme broadcast on a recent Sunday:

5.30. Bible Reading.

5.45. Church Cantatas.

8.0. Service.

8.45. Charity Appeal.

8.50. News.

9.5. Most Mournful Chamber Music.

10.30. Epilogue.

10.40. Silent Fellowship.

"And so to bed.

"If the B.B.C. think these programmes will make us religious they are totally wrong. You will never make a man devout

by inflicting religion upon him. Neither will you make him appreciate 'good' music by selecting the dreariest you can find and ladling it out for over an hour at a time."

As I say, this is merely supporting the campaign I long ago instituted. Yet I cannot agree that all the music put over is the "dreariest" on Sunday. Much of it is first-rate stuff. Nor is "good" music necessarily dreary, except for those with no musical taste at all!

\*\*Continuous agreements of the campaign of the ca

Is it in the best of taste to include in the same programme—and next to each other—jazz songs and negro spirituals?

There seems to be two views about the Squirrel's Cage, which was recently revived. Personally, it appeals. It is sheer entertainment all the way through, and in writing it for the microphone Tyrone Guthrie managed to make up in effects for the lack of stage advantages. The production was excellent.

I beg your pardon, but I had never heard of Lawrence Kellie until I heard his songs being rendered by Muriel Lawrence Kellie. But she sang so well, with purity and ease, that I am sorry not to have heard her before, while the song "Now Will I Sing to God" at once puts Lawrence as a composer on a par with Muriel as a vocalist.

The Birmingham Studio Orchestra, conducted by Frank Cantell, put over an acceptable contrast to the programme from 2LO by giving us songs and selections from the musical comedies. A Country Girl, The Dollar Princess, and others compare more than favourably with some of the stuff that is imported from Heaven knows where these days.

There was a fellow who had the temerity to complain about the Promenade Concerts. So on the night when the "All Black Vaudeville" was being given from 2LO and a Promenade Concert from 5GB I switched on to London. There was a lady singing slop and slush—and went on singing it. So what did we do? We went over to the Proms. Many thanks, Sir Henry!

Albert Whelan and the gang who gave us an Empire vaudeville certainly put it over some of the English vaudeville hours. Albert has always been a London favourite, and his song about the Bear and the Tree is inimitable. As Jack Payne, he was extremely amusing.

As a boy—ten, twenty, thirty, forty, fifty years ago—I always imagined that Wagner was beyond criticism. And I hardly ever missed a Monday at Queen's Hall. In Berlin recently the chief engineer of the Broadcasting Company, Dr. Reisser, who is an accomplished musician, told me that Tannhauser was not regarded by Wagner's compatriots as good Wagnerian music. But the other evening when it came over the ether it sounded just as alluring to me as it was in the long ago. I bet it did to you, too.

Some of the gramophone records come over very well. There was somebody singing the other evening—and singing well—folk songs; and when I turned up the programme to see who it was—it was a gramophone record. I suppose that is why they have so many gramophone transmissions abroad.



Lissenden's idea of Ewart Scott



An Impression of Billy Carlton and Renee Rudarni

fidelity.

RAMO-RADIO has come to stay. No home is really complete nowadays without an ambitious type of combined receiver and electric gramophone. Even the normal gramophone is being superseded because it is realised that for quite a modest outlay, greatly increased fidelity of reproduction can be obtained from records, with consequent greater increase in enjoyment.

A simple switching arrangement in the receiver described below allows the set to be used either for radio reproduction in the ordinary way, or the electric pick-up may be brought into use, whereupon gramophone records are reproduced electricallythat is, in the same way in which they were recorded, and with greatly improved

valver and there may be some listeners who would prefer to make the set up as a separate unit, perhaps at a later date adding the gramophone section. So, for general convenience, it is intended to describe the receiver section first, and in the following issues to give details of the a n d gramophone loudspeaker sections.

The set

is of the S.G., H.F., det., R.C. and trans. type, which translated This receiver from the abbreviated language of combines the adthe enthusiastic amateur means vantages of an that it incorporates a screenedelectric gramogrid high-frequency stage, phone' with the a detector (in this case pleasure to be of the leaky grid obtained from

> L.F. stage, with an anode filter system to prevent motor - boating, and final transformercoupled stage.

an R.C.,

The whole receiver is contained on a fairly large baseboard, the idea being not to cut down space in any way, which is never advisable in a set of this description, but to allow plenty of Wireless portion of the room, so that construction is sim-Muslc-lover's Gramo-Radio plified.

type)

plified.

Indeed, those who have the opportunity of seeing this receiver, complete with the gramophone section, at the "A.W." stands Nos. 19 and 20, at the National Radio

Exhibition will envy the possessor of such a satisfactory set and of such a handsome piece of furniture. Yet the whole gramo-radio outfit is strikingly simple to construct and, as will be gathered from the constructional description to be given of the receiver section, first, anybody capable of manipulating a few

ordinary the radio set. good - quality

The MUSIC-

ordinary wood-working tools, and of bending wire and soldering it in place, can make either the receiver section, the gramophone section or both, without any difficulty whatsoever.

For the benefit of those who intend making up the receiver section alone, or who at least intend deriving the normal amount of pleasure from the radio side, as well as working the gramophone electrically, a critical analysis of the circuit will be given,

so that the constructor will not have to work in the dark.

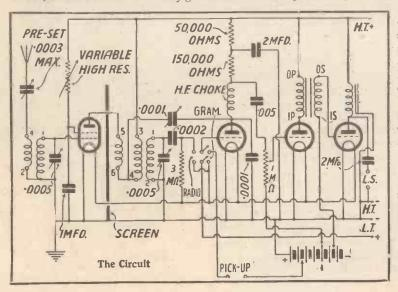
Regarding the performance of the set first, it must be quite clearly understood at first, of course, that the receiver -is certainly of the "super" variety and having four valves and a most efficient screened-grid high-frequency stage, it is capable of "pulling foreign and distant stations with a remarkable degree of satisfaction.

As the low-frequency stage is designed to handle a large output without overloading, immense amplification of weak



completed instr makes a handsome pi It will be o furniture. at the "A.W." Stands 19 and 20, at the Exhibition.

This receiver has been designed to be included in the one cabinet with a gramophone turntable and loud-speaker as described, but it is on its own a very good four-



This is a rear view of the



ceiver is comhined in a cabinet together with a gramophone turntable, electric pick-up and joud-speaker. Batteries, of course, also are self-contained

signals and ample volume from the more neighbouring stations are possible.

Although the receiver has not been made "down" to a price, it is a welcome fact that the overall cost is nevertheless reasonable. The total cost of the receiver and gramophone is only about half that of the best commercial instruments on the market with which this "Music Lover's Gramo-Radio Four" is in direct comparison and about two-thirds of the cost of cheaper

and far inferior instruments.

Examination of the circuit diagram shows that the tuning arrangements are a little on the complicated side, although the fact that this is really not so is proved by examination of the photographs and the components layout diagram. Most of the "complications" are in the coils themselves and the terminal connections are really very simple.

Dual-range binocular coils are used for both the aerial and H.F. circuits. There is no point which deserves special mention in the aerial

ument

ece of

n view

Radio

Nos.

circuit, except perhaps that the use of an aperiodic aerial coil, coupled to the tuned grid coil results in very good selectivity. Indeed the overall selectivity of this receiver is far greater than that normally to be obtained from a receiver having only one S.G. stage.

The S.G. valve has its screened-grid potential

common H.T. supply. The anode of the S.G. valve has in its circuit both the primary and the reaction coils of the binocular transformers (that is the two windings having the terminal ends, 3 and 4 — primary and 5 and 6 reaction). This is a novel arrangement which results in a fair degree of selectivity for this particular coupling and at the same time matches impedances well and results in very efficient working


The secondary of this transformer is tuned by a .0005-microfarad variable condenser and the coupling condenser to the grid of the detector valve has a value of .0002-

microfarad. Placed between this coupling condenser and the grid is the switching arrangement for 'radio" or " gramophone " -that is, a switch which puts the pick-up in or out of circuit.

If the receiver is being made up by an amateur who has not in mind the possibility of using the gramophone section, then he

might be tempted to omit this switch. This cannot easily be done because the switch not only changes from "radio" to "gramophone" but also cuts off the L.T. Considerable alteration would have to be made in the wiring in order to substitute a simple on-off filament switch. Also, even for test purposes it is always an advantage to be able to place a pick-up in the detector grid circuit when required.

The first L.F. stage is, of course, a resistance-coupled one and in series with the anode resistance is a stabilising resistance of an anti-motor-boating unit. A .005microfarad coupling condenser is used in the R.C. unit and the grid leak has a value of 1-megohm. Actually the leak used is the



winding of a 1-megohm volume control. It will be noted that the potentiometer

#### COMPONENTS FOR THE RECEIVER

nary practice

Ebonite panel, 21 in. by 7 in., and two strips, one 7 in. by 2 in. and one 3 in. by 2 in. (Becol, Raymond)
Two .coo5-mfd. variable condensers (Cyldon, "Juni-log," Lotus, Lissen,

Ormond).

(Cyldon, "Juni-log," Lotus, Lissen, Ormond).

.ooo1-mfd. reaction condenser (Peto-Scott, Bulgin, Polar, Dubilier, Lissen).

1-megohm volume control (Igranic, "Megostat," Gambrell).

Two slow-motion dials (Bowyer-Lowe, Lissen, Brownie, Lotus, Burndept).

Panel brackets (Ready-Radio, Bulgin, Raymond).

Double-pole double-throw switch (Utility, Lotus, Lissen).

Four valve holders (W B., Lotus, Wearite, Benjamin, Igranic).

Dual-wave aerial coil (Lewcos, D.B.A.).

Dual-wave screened-grid transformer (Lewcos, D.B.G.).

Ganging switch for coils (Lewcos).

Screen (Parex, Ready Radio).

.ooo2-mfd. fixed condenser (Lissen, Dubilier, T.C.C., Graham-Farish).

.oo5-mfd. fixed condenser (Lissen, Dubilier, T.C.C., Graham-Farish).

1-mfd. fixed condenser (Lissen, Dubilier, T.C.C., Graham-Farish).

1-mfd. fixed condenser (Lissen, Dubilier, T.C.C.).

Two 2-mfd. fixed condenser (Lissen, Dubilier, T.C.C.).

Pre-set aerial condenser (Formodenser type J, Igranic).

Grid leak holder (Lissen, Ediswan,

Dubilier).

3-megohm grid leak (Dubilier, Lissen, Ediswan, Graham-Farish).
H.F. choke (Lewcos, Lissen, Tunewell, Ready-Radio).

150,000-0hm anode resistance with holder (Ready-Radio, Ferranti, Lissen). 50,000-0hm anode resistance with holder (Ready-Radio, Lissen, Ferranti).

L.F. transformer, ratio 4 to 1 (Marconiphone "Ideal," Ferranti, Lissen, Varley, Igranic).

L.F. choke (R.I., Ferranti, Igranic, Varley).

Variable resistance 250-ohms to 4-megohms (Regenstat, Clarostat, Volustat)
Six terminals marked, Aerial, Earth, Pick-up (2), L.S. (2), (Belling-Lee, Eastick).

Baseboard, 21 in. by 10 in. (Clarion, Raymond).

Seven yards of thin flex (Lewcoflex). Six wander plugs, marked, H.T.—, H.T.+, G.B.+, G.B.—1, G.B.—2, G.B.—3 (Belling-Lee, Eastick). Spade terminals (Clix).

Connecting wire (Glazite).

# "THE MUSIC-LOVER'S GRAMO-RADIO" (Continued from preceding page)

winding is always placed between the grid, massive piece of furniture, the receiver itself baseboard. The panel can most conveniend of the coupling condenser and the bias battery tapping. The grid is connected to the slider of the volume control and in this way the output strength is controlled without any tonal change. As you probably know, if a volume control is wrongly connected, it is possible still to obtain a satisfactory control of strength, but the tone varies as the knob is moved. This is not the case in this receiver.

A choke output circuit is included in the last stage, and the form of output circuit employed is that which enables one lead of the loud-speaker to be at earth potential. Particular merit attaches to this arrangement if the loud-speaker is used at any distance from the receiver.

That completes a brief review of the circuit and attention may now be turned towards the constructional side. The list on page 421 shows the components which will be needed in order to make up this "Music Lover's Gramo-Radio Four."

The photographs clearly show that construction is quite straight-forward. Although the complete gramo-radio outfit is a is made up on conventional lines and slips ently be drilled by placing the blueprint out of the cabinet when required. Alter- over the reverse side of it, attaching it at

natively, the receiver section may be housed in an ordinary cabinet, capable of accommodate ing a panel with dimensions 21 in. by

A blueprint has been prepared for this receiver, and can be obtained price is: 6d., post free, from

This plan view shows the layout and wiring

Blueprint Department, AMATEUR WIRE- the corners with four spots of adhesive, LESS, 58-61 Fetter Lane, London, E.C.4. punching the centres in order to give the Its first use will be found as a drilling guide to the panel and as a template for the positioning of the components on the components may be mounted on the panel,

drill a good start and then drilling the necessary holes quite cleanly. All the

and the panel mounted when this has been done. It is not necesto leave the mounting of any panel components to a later

It should be noted by those who intend making up the complete electric gramophone that the handsome specially-designed cabinet is made by Messrs. Clarion Radio Furniture

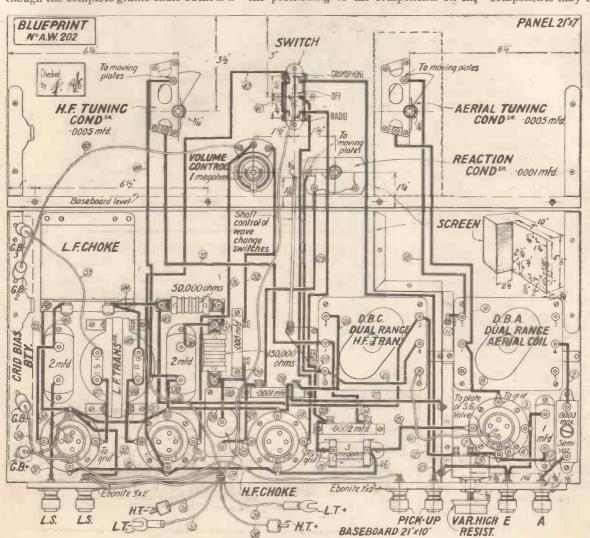
In next week's issue, the layout will be described in detail and final constructional hints will be given in connection with the receiver section.

# stage. 21 Mansfield Street, E.2.

# **Blueprints**

For the complete Gramo - Radio instrument three blueprints are being prepared:-Blueprint for four-valve set (A.W. 202a) 1/6. Blueprint for linendiaphragm loud-speaker (A.W. 202b) 1/-. Blueprint for motor board (A.W. 202c) 9d. Total

Provided all three are ordered at one time they will be supplied at an inclusive price of 2/6.



The Wiring Diagram, Blueprint available, price 1/6



# FULL POWER AND PURITY

because of TOTALL CONTROLLED **EMISSION** 

NEW PERFECTED AMALGAMATED EMISSION SURFACE ACTUALLY ALLOYED TO FILAMENT of the you music full of that reflects

tended Grid controls every electron emitted from the filament, and so reproduces with more detail and definition than was possible before.

It gives you volume full and pure, tone natural and true. And the emissive surface of the filament is actually amalgamated to it, so that emission never falls off

What you want from radio is reality—fit Lissen New Process Valves and then hear your radio talk to you, sing to you, play to you—the real thing all the time.

LISSEN LTD., WORPLE ROAD, ISLEWORTH, Middlesex,
Factories also at Richmond (Company)

Managing Director: T. N. COLE

ALVES

Most good radio dealers now stock the following types:

TYPES and PRICES

H.210. R.C. and H.F., 10/6

H.L.210. General Purpose, 10/6

L.210. L.F. Amplifier, 1st stage, 10/6

P.220. Power Valve, 12/6

All other types available shortly

LISSEN VALVES

# LOOKING BACK AT THE

# GERMAN WIRELESS EXHIBITION

BY DR. ALFRED GRADENWITZ

A preliminary survey of the sixth All-German Wireless Exhibition was given in AMATEUR WIRELESS two weeks ago, and now that it is concluded some further comments—this time by our German Correspondent—will be of interest

THE Berlin Radio Exhibition was a marked advance over its predecessor, both in size and the variety and high standard of its exhibits.

The first thing that struck the visitor was the tasteful and gorgeous make-up of the exhibition. Undoubtedly the great sensation of the show was television. The German Post Office had charge of this section and showed the systems at present in use in Germany. Television in Germany may be said to have been definitely adopted as a valuable

adjunct to ordinary acoustic broadcasting. resulting in particularly large amplifica-



A view of the Berlin exhibition buildings with the broadcasting town in the background

### Receiving Sets

In Germany now there is a much larger demand for long-distance reception than there used to be in former years. Though there is thus a large section of the public prepared to go to the expense of more powerful sets, economic conditions necessarily limit the financial possibilities of the majority. This state of affairs has resulted in an endeavour to improve the efficiency of sets comprising a moderate number of

Among the means adopted in this connection should primarily be mentioned the fairly general use of screen-grid valves, resulting in particularly large amplification even in the high-frequency stage. Neutrodyne arrangements are still prevalent in connection with high-class receivers, though some firms are marketing superhets instead.

Among the numerous sets of this kind there are some deserving special mention, such as the "Telefunken 40," of which an enormous number are being constructed. One of its four valves is a somewhat novel shielded-grid high-frequency valve, the glass bulb of which has an outer coating of metal, the metal coating being connected to the cathode. This arrangement results in a very low internal capacity.

Other special sets are the Siemens and

Halske A.G.'s shieldedgrid-valve neutrodyne and the Geador of Messrs. A.E.G., which has two shielded-grid valves and one-knob control. C. Lorenz A.G. have brought out a fourvalve receiver with two shielded-grid valves, one in one of the highfrequency stages and one in the low-frequency stage. The two highfrequency circuits of this set are accurately balanced so as to secure a common tuning. A feature of this receiver, likewise designed for


single-knob control, is that the graduation of the tuning scale is entirely independent of the kind and length of aerial.

### Loud-speakers

The quality of loudspeaker reproduction has improved since last year's exhibition, the majority being now quite good in tone, as well as in construction. Moving-coil speakers dominate in the case of larger outputs. While some electro-magnetic speakers could be had for £1 10s., prices of electro-dynamic speakers were in most


cases between £5 and £7 10s.; and the larger cabinet instruments, of course, involved an outlay of about £25.

In the way of components and batteries,



The interior of the Telefunken 40 set

there was much of interest to be seen. Measuring instruments were exhibited by a number of firms, and one known as



This photograph shows the set above fitted in cabinet

Tavo, which was brought out by the Guggenheimer firm, of Nuremberg, is a universal pocket instrument combining (Continued at the foot of page 426)



A general view of one of the Exhibition Halls

# AMPLION (AUID) Th







# STAND Nos.

FACING MAIN ENTRANCE Visitors to this year's Radio Show will have the privilege of hearing as well as seeing. For the first time at Olympia the various makes of Loud Speakers will be in operation. On the Amplion Stands 164 & 187 demonstrations of the Amplion "Lion" and Standard range will be given.

> GRAHAM AMPLION LTD. . .. WORKS, SLOUGH.

Manchester: 10, Whitworth Street, W.

ROOM

In order to provide fur-

ther facilities for listening

than the Exhibition itself

affords, we have taken

Demonstration Room "E."

There in privacy and com-

fort, undistracted by other

Broadcast, the visitor to

Olympia may hear demon-

strations on the Amplion

Radio Gramophone and Amplion "Electravox."


## DEMONSTRATION AMPLION HOUSE MACLISE RD.

Quite close to Olympia, at 9 Maclise Road, is AMPLION HOUSE where the new AMPLION All-Mains and Battery-Operated Radio Sets will be demonstrated. We invite all who visit the show to come on to AMPLION HOUSE and hear this "better radio."

London: 25/26, Savile Row, W.1.

Glasgow: 6/3, West George Street.

# How Baird Obtains Synchronism



Photograph showing toothed wheel on motor shaft

FOR a considerable time there has been speculation regarding the means of obtaining synchronism between the transmitting and receiving discs used in the Baird system of television. Secrecy on this point has been maintained for commercial reasons, but it is now possible to state how it is accomplished.

If the problem of synchronism is considered, it will be realised that-it is no mean one. At the transmitting end we have a disc driven by an electric motor, and on the receiver, which may be in the home of a private individual, there is another disc, also driven by an electric motor. The rotational speed is 121/2 revolutions per second, and it is essential that both shall keep in exact step even to a minute fraction of a revolution!

In America, use has been made of alternating-current mains, and where the transmitter and receiver are on the same network, synchronism may be achieved by this means, but it is only within very restricted areas that the same source of alternating current is available.

Efforts have also been made to obtain synchronism by means of independent such as oscillating crystals, tuning forks. or oscillating valves, the alternating current generated by these devices being amplified and used to supply synchronous motors. Such devices are extremely complex and expensive, and are only suitable for operation usually under

laboratory conditions

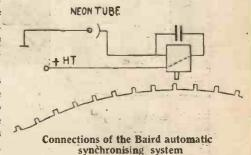
Before television, therefore, could become commercially practicable for broadcasting to the home, some method of synchronism had to be devised which would not necessitate the use of separate channels of communication, and would be sufficiently simple and inexpensive to come within the scope of the domestic

Synchronism in the Baird system is accomplished by taking from the picture part of the current, and using this to keep the mechanism in step. Where a large receiving disc is used, a commutator directs this current through a relay circuit for a brief interval during each line of the picture. For example, if there were 30 lines in the picture, the commutator sends 30 brief impulses through a relay during each reproduction of the image. In operation, the action is as follows:

Between one image and another there is a blank division, this being the demarcation between one picture and another, as will be realised if the spiral formation of the series of holes is considered. Now when the machines are in synchronism the commu-

tator connects the relay just at this blank space; therefore, no current flows through the relay. If, however, the receiver goes slightly faster than the transmitter, the commutator comes into action at a lighted portion of the image and current passes through the relay, giving an accelerating impulse. The receiving machine is arranged to run very slightly slower than the transmitting machine, so that by means of the relay a balance is achieved.

In the smaller commercial machines supplied to the general public, the synchronising mechanism is simplified. In place of a commutator and relay, the correcting signal is applied directly to the coils of an electro magnet which acts upon an iron wheel, mounted on the shaft of the



electric motor, and having little teeth corresponding to the interruptions in the commutator. This arrangement is shown in the photograph. Thus, when the machine runs too slowly, the correcting impulse pulls directly upon the iron teeth and accelerates the motor. If it runs too fast it pulls back the teeth and retards the motor. The cogged wheel, of course, is not a driving mechanism, but only functions as a speed corrector.

## "LOOKING BACK AT THE GER-MAN WIRELESS EXHIBITION"

(Continued from page 424) the ammeter, voltmeter, and ohmmeter for several ranges.


#### Exhibits by the German P.O.

The German Post Office was; apart from the television department referred to earlier. showing a short-wave transmitter such as has been in operation ever since the beginning of this year between Berlin, Magdeburg, and Stettin.

#### German Broadcasting Corporation

The Reichs-Rundfunk-Gesellschaft (German Broadcasting Corporation) showed a number of very instructive exhibits, viz., statistical returns about the development. of the numbers of subscribers in connection with the distribution of radio dealers, Lorenz 3-valver and self-contained loud-speaker

showing strikingly those districts where the radio trade is so far only thinly represented, thus affording means of further



development. The international programme exchange between Germany and other countries, which has been developed particularly during the last year, was likewise illustrated by an instructive picture. Another series of pictures extending throughout the exhibition hall given up to the Broadcasting Corporation showed the various activities of the Corporation: its central management, economic superintendence, the way it is represented in the World's Wireless League, etc. The longdistance reception laboratory of the Corporation at Zehlendorf, conducted by Dr. W. Reisser, was illustrated by actual duplication. Instructive films were shown and lectures held at frequent intervals; in fact, everything was done to make the best of the propaganda facilities afforded by the exhibition.



Please Mention "A.W." When Corresponding with Advertisers

POPULAR MAINS-ORIVEN THREE



DESIGNED BY J. SIEGER OF THE 'A.W.' STAFF

# Part II-The Assembly and Operation

OR the benefit of those who missed last week's issue, it should be explained that the "Clarion All-Electric Three" is a new edition of that very popular receiver the "Clarion Screen-Grid Three," first published in A.W. No. 352, in the early part of this year.

This is one of the most popular "three's" which has ever been produced by the AMATEUR WIRELESS Technical Staff and it was felt that now that there is such a demand for mains-operated receivers, an A.C. edition of the "Clarion" would meet with a ready demand. Last week, the various points of this new receiver were discussed and no reader who intends making up this set should progress without getting last week's issue.

For convenience the list of components required is given again this week. It will be obvious that the total cost of all parts necessary is quite low and compares most favourably with the cost of the parts needed for the original "Clarion" receiver, plus, of course, the proper batteries and valves needed to operate it.

Once this all-electric edition of the "Clarion" has been made up it will work practically indefinitely and there are, of course, no batteries to charge, to run down at inopportune moments, or frequent expensive replacements needed.

#### Assembly

Those who intend making up the set should most certainly obtain the blueprint, which can be obtained, price is. 6d. post free, from the Blueprint Department, 58-61 Fetter Lane, London, E.C.4.

The print is particularly valuable in the case of this set, because, although construction is quite easy, the layout of the components is not easy to see at a glance from the photographs only. And, in addition, the blueprint gives a full-size wiring plan, which eliminates the possibility of making any errors; and errors in a mainsoperated receiver may be more dangerous

things than in one operating from batteries. All parts may be attached to the panel, after the latter has been drilled with the aid of a blueprint, and it may then be screwed to the baseboard, preferably

before any of the baseboard parts are mounted. There is no particular order to observe in mounting the baseboard parts. Quite a good plan is to place all the parts in position, as shown by the blueprint, and to mark with a pencil on the baseboard the


cept, say, the valve holders, resistance holders, fixed condensers and so on, may be screwed in their proper places and wired up. As each wiring stage is finished, one or two further combaseboard, as indicated by the pencil marks, and the further wires then added.

Rigid insulated wire is used for most connections, although flex is used between the mains plug and the mains switch on the panel, and from several of the power transformer terminals.

Incidentally, it is opportune to note here that one difference between the original "Clarion" and this new all-electric edition, is that the H.F. stage is screened. There are two reasons for this. First, the screening removes any possibility of interaction between the mains supply side and the H.F. side; second, the indirectly-heated screen-grid valve has a high factor of efficiency and it may be difficult to obtain stable working unless proper screening is incorporated, as in this receiver.


There are just one or two constructional details which should be observed. There are two terminal strips, each carrying two terminals. The terminals are of the insulated type and each strip is slightly raised from the baseboard with two very short lengths of ebonite tubing, or, alternatively, two thick ebonite washers. It is particularly important in the case of the aerial and earth terminal strip to see that the metal shanks do not touch the baseboard.

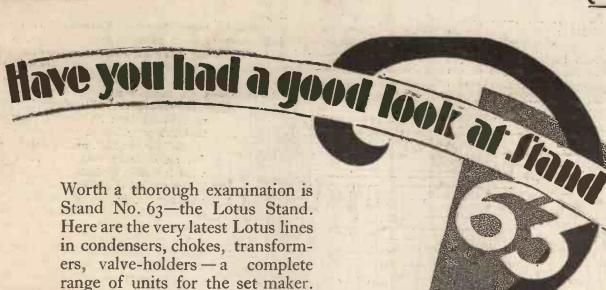
(Continued on page 430)



Two .0005-mfd. variable condensers with slowmotion movement (J.B., Igranic, Burton, Lissen, Formo).
.0001-mfd. reaction condenser (Clydon, J.B., Lissen, Peto-Scott).
"Clarion" aerial and anode coil (Tunewell).
Double-pole mains switch (Bulgin).
Three anti-microphonic valve holders (Lotus, Benjamin, Lissen, Igranic, Burton).
5-pin A.C. valve holder (Wearite, W.B., Lissen).
Aluminium screening box, 5 in. wide by 6 in. high by 6 in. deep (Parex).
.0002-mfd. fixed condenser with series clip (Dubilier, Lissen, T.C.C., Graham-Farish).
.001-mfd. fixed condenser (Dubilier, Lissen, T.C.C., Graham-Farish).
.001-mfd. fixed condenser (Dubilier, Lissen, T.C.C., Graham-Farish).
Two 2-mfd. fixed condensers (Dubilier, Lissen, T.C.C., Graham-Farish).
Two 1-mfd. fixed condensers (Dubilier, Lissen, T.C.C., Graham-Farish).
3-megohm grid leak (Ediswan, Dubilier, Lissen, Graham-Farish).
600-ohm resistance with holder (Ready-Radio, Varley, Dubilier, Lissen).
Pre-set condenser (Formodenser, type J. Igranic).
400-ohm baseboard-mounting potentiometer (Igranic-Pacent, Lissen).
S.G. high-frequency choke (Peto-Scott, Lissen Burndept, Wearite, Varley, Parex).
Low-frequency transformer (Lissen "Super," Varley, Jugranic, R.I.).
100,000-ohm resistance with holder (Lissen, Varley, Dubilier, Graham-Farish).
Output choke (Ferrant B.2).
Two universal-range Clarostats (Claude Lyons, Rothermel).
Special multi-volt power transformer (Varley).
Filter unit (Regentone No. 1). exact position of each part. Then all components ex-Rothermel).

Special multi-volt power transformer (Varley).
Filter unit (Regentone No. 1).
Three yards of lighting flex (Lewcos), Adaptor or mains plug (G.E.C.), Glazite.
Four terminals marked Aerial, Earth, L.S+., L.S.— (Belling-Lee, Eelex, Igranic).
Two dial indicators (Buigin No. 3), Screen-grid valve connector (Bulgin), Flexible-lead fuse holder (Belling-Lee). ponents may be screwed to the





Here are new components you will be using this season for your sets. Come and get to know them now, handle and examine them and note their fine workmanship and genuine worth. Every one carries the guarantee of the Lotus name and has been made in the new Lotus factory under conditions which guarantee the best workmanship and highest efficiency.

It will pay you to examine the Lotus Stand. Remember the number—Stand No. 63.

IOTUS COMPONENTS

Lotus H.F. Choke, 5/6

Lotus Power Transformer; £1 15s:

Power Choke, 15]
Lotus All Mains Unit, £7 7s.

Made by GARNETT WHITELEY & CO. LTD., Lotus Works, LIVERPOOL

Lotus L.F.

Mention of "Amateur Wireless" to Advertisers will Ensure Prompt Attention

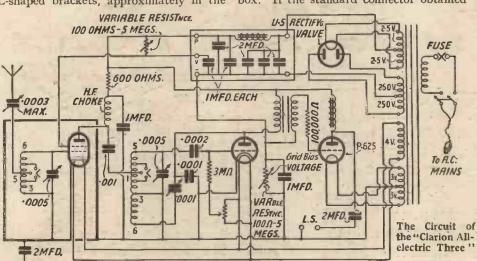
#### \* THE CLARION ALL-ELECTRIC loose flux or solder might cause a short-THREE'

(Continued from page 428)

It will be noticed that two infinitely variable resistances are used, in this case Clarostats, and these are mounted on little L-shaped brackets, approximately in the

circuit.

The connection to the anode of the screengrid valve is made by means of a special armoured connector, which passes by means of a bush through the side of the screening box. If the standard connector obtained



centre of the baseboard. Clarostats have very conveniently-placed soldering tags and no difficulty should be experienced in making connection. Soldering tags are also provided with the mains switch on the panel. As a high-voltage is present at these switch points it is imperative to see that the soldering here is neatly done. Any

is not long enough a length of rigid wire can easily be added to make connection to one side of the fixed condenser. It is necessary only that the armoured part should pass through the screening box.

Other wires pass from the screening box to components on the baseboard and care should be taken that the holes drilled for these wires have not rough edges, which might fray the insulation and cause a further short-circuit. Note the way in which two fixed condensers near the screening box have two terminals connected together and to a terminal on the side of the box, which earths it.

So far as operation is concerned, it will be remembered from last week's description that indirectly heated valves are recommended for the H.F. and detector stages, but an ordinary battery-operated P625 valve is used in the last stage.

The control of the complete receiver is very similar, in general, to that of the original "Clarion." Reaction control and tuning are effected in the ordinary manner and it will be found that most selective tuning is obtained with the right-hand condenser, that is, the one tuning the H.F. stage. The two Clarostats on the baseboard control the screen-grid anode voltage and the grid-bias voltage to the power valve. Circuit of A certain amount of experimenting should be done with the adjustment of these voltages in order to get the best results.

> The original "Clarion" was a particularly selective receiver and this new edition will be found equally satisfactory. A .0003mfd. maximum Formodenser, quite close to the aerial terminal, enables the degree of aerial coupling to be adjusted to a nicety. The only other additional control, which can be preset on first adjustment of the receiver, is the baseboard-mounting potentiometer.





EVERYTHING G.E.C. ELECTRICAL JOHN MUSIC MAGNET

NEW
SCIENTIFICALLY
BALANCED COILS

for razor-sharp selectivity and perfect one-dial tuning

> PROV. PAT. No. 23616/28

MOVING

GANGED CONDENSERS

for enhancing effect of balanced coils for easy control and easy assembling

THE NEW GECOPHONE
"MIFLUX TRANSFORMER

ANEWL.F.TRANS-FORMER for louder and perfect purity reception



for NOVICE and EXPERT

The NEW "OSRAM MUSIC MAGNET" has proved the success of the season. It is the finest wireless engineering job ever offered to the public.

SEE THIS LATEST RADIO MARVEL AT OLYMPIA, G.E.C. STAND Nos. 85-90.

(DSPally MUSIC MAGNET

with GECOPHONE components and OSRAM VALVES

MADE IN ENGLAND. SOLD BY ALL WIRELESS DEALERS

NOTE

The polished heavy oak Cabinet supplied with kit assembled in a minute



Single Tuning

No changing of coils

No soldering

The simplest to assemble

Widest
possible choice
of stations

No aerial oscillation

CHART which will give you full information, and is crammed with useful hints and tips. SENT POST FREE

# LETTERS TO THE EDITOR

The Editor does not necessarily agree with the views expressed by correspondents.

Correspondence should be brief and to the point and written on one side of the paper.

Loud-speakers in the Science Museum SIR,—With reference to the B.B.C. set in the Science Museum, I think the following facts may interest you.

I understand that the large horn speaker is of Western Electric manufacture, and is the exact type as used in the cinemas for talkies, except that the horn is curved in order to take up less space behind the screen.

As regards quality of reproduction, the B.B.C. set is about three years old and was designed for the moving-coil speaker. Consequently, the impedance of the output does not match that of the Western Electric horn speaker. A fortnight ago, when I was at the Museum, the reproduction from the moving-coil was perfect, but from the horn speaker it was distinctly unpleasant. I understood from the attendant that they were going to alter the set to work with the horn speaker. The reason why both speakers were bad whilst "Thermion" was there was probably because they were then

changing the set over. Personally, I don't think that set should ever be demonstrated when anything is wrong with it or experiments are being made. That set is supposed to represent the ideal for pure reproduction. Why, then, put it on when alterations are being made or when for some reason it is not quite up to standard? Did "Thermion" notice terrible

Did "Thermion" notice terrible throw-back from the end wall facing the mouth of the horn speaker? Personally, I think heavy curtains should be hung down to the tops of the showcases in order to absorb this echo. It is bound to have an adverse effect on the reproduction.

I learned one interesting fact whilst I was at the Science Museum. Perhaps you noticed near the door a mechanical model made of wood laths, which when working demonstrates the movement of a sound wave or oscillating current. When broadcasting is on this model has to be switched off, because the air waves set up by it upset the music issuing from the horn

speaker and cause it to come out in a series of waves! That is to say, it causes a kind of "fading" effect. And yet it is only wood laths with a good air space in between them, and also it is entirely closed in by glass! C. H. G. (London, W.).

IR,-I was much interested in "Thermion's" paragraph regarding the quality of reproduction in the Science Museum at South Kensington. I, too, was horrified when I re-visited the place some months ago, after a long interval. The Rice-Kellogg loud-speaker was exactly as "Thermion" described it, and the third instrument mentioned (which, by the way, is an Amplion Lion) was streets ahead. I don't know whether you examined the set itself, but if you did you would have noticed that the output stage has been reduced to one L.S.5a, instead of the original three in parallel, presumably to suit the Lion; and this, I take it, accounts for the very indifferent quality from the R.K. The horn speaker was not installed at the time of my visit, but I shall take an early opportunity of hearing it.

G. B. (London, N.W.).

#### A Curious Trouble

SIR,—My set is suffering from the same complaint as was mentioned by a correspondent recently. It is a short-wave o-V-2 modified Reinartz, and the

(Continued on page 434)



# Features that matter

IT'S when you begin to look into J.B. Condensers that you appreciate the skill, the accuracy, the endless patience with which they are designed and made.

This is the Universal Log—one of the new models. It will be the Condenser of the season, and will feature in many of the Star Circuits. The frame construction is such that complete rigidity is assured.

PRICES: .0005 · 9/6 .0003 · 9/-.00025 · 8/9 .00015 · 8/9 Visit STAND 97, at the National Radio Exhibition, Olympia, Sept. 23—Oct. 3. This bush is removable, enabling the Condenser to be fixed to Panel either end, left or right hand.

TIP OF THE PARTY O

Steel Centre Spindle, adjustable for length and particularly useful for ganging and attaching to Thumb or Drum Control.

Showing the well-known J.B. adjustable tension to Centre Spindle.

Advertisement of Jackson Brothers, 72. St. Thomas' Street, London, S.E.1. Telephone ? Hob 1837.

You will Help Yourself and Help Us by Mentioning "A.W." to Advertisers

### "LETTERS TO THE EDITOR"

(C. niinued from page 432)

table on which the set is standing appears to be alive, and there is a plop in the headphones when it is touched. When a book is placed on the table, exactly the same thing occurs when the book is touched.

I can give no explanation, and I should be very pleased if any of your readers can tell me the reason for this plop.

B.R.5260 (Broadstairs).

#### Coil Comparisons

SIR,—The letter in a recent issue entitled "Coil Comparisons," and signed A.W. (Manchester), was of special interest to us as manufacturers of Tunewell plug-in coils.

It will, no doubt, interest the writer to know he is not nearly so old-fashioned as he thinks he is. The sale of our two-pin coils is again on the increase and, despite the fact that during the past three years most published circuits have specified mainly solenoid and dual coils of every type, there has been but a very slight falling off in demand.

Lately the tendency again to specify plug-in coils is quite noticeable, and for this reason such circuits as your "All-wave High-mag. 3," with its wavelength of 20 to 3,000 or more metres, are bound to prove popular. No real enthusiast will object to

the slight trouble of coil changing in order and is boxed in on the four-sides with 6-in. to get such a range.

TURNER & Co. (London, N.).

CIR,—Like A.W. (Manchester), I prefer Simple plug-in coils. The solenoids appear to me to be an older idea dug up, being very much like those old cardboard formers of various sizes seen in shop windows years ago. In my straight "three" I use two plug-in coils, and have an almost unlimited choice of wavelengths and reaction variations. My set contains also one variable tuning condenser, Mullard valves, two Ferranti AF3 transformers, etc. I consider the results I get as pure as anything I have heard. I cut out 2LO (twelve miles away) completely in 3 degrees and 5GB (about a hundred miles) in one degree on the slow-motion dial. My aerial is about 60 ft. in length.

"Novice" (Kingston).

Experiments with Loud-speakers

CIR,—I wonder if any of your readers have tried making a cone loud-speaker, using the mechanism of a horn-type instrument. I converted my "Dinkie" about two months ago, experimenting with various sized cones. It has now a 60-degree 91/2-in. diameter cone made from photographic mounting paper attached to a 16-in. by 1/8-in. mahogany baffle by means of a handkerchief glued to the cone and the baffle; this latter has a 10-in. hole cut in it

wide mahogany.

I have not had the opportunity of trying a balanced armature, but my present contraption is 100 per cent. better than in its original form.

Of course, a piece of thin rod must be soldered to the diaphragm to take the diaphragm attachment.

S. M. (London, W.C.).

English and German Dance Bands

IR,—Regarding some recent comments in AMATEUR WIRELESS on the difference between the English and German dance bands, in which it was suggested that the German bands are ordinary orchestras playing syncopated music for the time being, I am able to state at Berlin, at any rate, this is the case. The Gerhard Hoffman Orchestra occasionally plays in an orchestral concert starting at 8 p.m. and after the news bulletin plays dance music from 10.30 p.m. to 12.30 a.m., with a tenminute pause at about 11.30 or 11.50. The Emil Roosz Band sometimes takes part in an orchestral concert from the studio and plays dance music at the Hotel Adlon. A few months ago Barnabas von Geezy played classical and dance music from the Hotel Esplanade. Two other well-known orchestras who play both types of music at the Berlin studio are the Marek Weber and the Dajos Bela orchestras.

G. A. K. W. (London, N.W.).



"THE CHOICE OF CRITICS"

Due to the high impedance of S.G. valves, it is important that the H.F. choke used in conjunction with them should also have a corresponding high inductance value. In our special S.G. type Choke we have succeeded in obtaining a high inductance figure of 200,000 PRICE

microhenries, yet the self capacity is only 3 micro-micro-farads. The high performance of this choke will appeal to discriminating radio engineers and constructors, partic-

ularly in view of its very reasonable cost.

EACH



These new constant inductance Chokes are the result of extensive Two types, 20 and 32 henresearch work and laboratory tests. ries, are now in production, both of which maintain their induc-

PRICE

tance over the whole working range of from 0 to 50 milliamps. Made with the same care in design and manufacture which characterises every one of our well-known Bulgin products, constructors should lose no time in making their acquaintance.

OLYMPIA. Our Stands are Nos. 295 & 296

9, 10, 11 CURSITOR ST., CHANCERY LANE, F. BULGIN & CO. LONDON, E.C.4. Telephone: Holborn 1072 & 2072 RADIO MANUFACTURERS



DON'T FAIL TO

SEND FOR OUR

1930 56-PAGE

-FULLY-

ILLUSTRATED

CATALOGUE.

FREE ON-APPLICATION

# COMPARE

Whichever model you prefer in appearance you can be confident that Blue Spot tone is there.

The brilliancy of performance, the faithfulness of reproduction even of the extreme registers is so striking that you are convinced the only comparison with Blue Spot is a brother speaker.

THE BLUE SPOT GOLIATH—a big fellow this, deep rich tone in adundance, true and alive. £6 6 0 buys him, in either of two finishes.

THE BLUE SPOT 101 and the 99. Two popular speakers both at £4 4 0. You may prefer one, but both are truthful.

THE BLUE SPOT 49. The ever popular 49. This speaker ought to cost more than £2 2 0. Its tone alone is worth it.

THE BLUE SPOT UNIT. Acknow-ledged by wireless constructors, the trade and the press to be the finest loud-speaker unit in the world—and that's testimony! 25/- at all dealers. Look for the new Blue Spot carton containing the guaranteed unit.

THE MAJOR CHASSIS complete with 13 in. cone, made especially to take the Blue Spot unit. The Chassis that does not need a baffle board. Price 15/-.

THE MINOR CHASSIS—the Major's little brother. With 91 in cone. Price 12/6.

THE BLUE SPOT PICK-UP—with volume control. You don't really know how much you can get out of your records until you've heard this. Price £2 2 0.

During the Radio Exhibition, the Blue Spot range of loud-speakers and units is being demonstrated at Maclise Mansions, Addison Road Station, Kensington, W. Call and hear for yourself how good Blue Spot really is.

F. A. HUGHES & Co. Limited, 204-6 Gt. Portland St., London, W. I Telephone: Museum 8630.

Distributors for Northern England. Scotland and North Wales: H. C. Rawson (Sheffield and London) Ltd.; 100. London Road, Sheffield (Telephone: Sheffield 2000): 22, St. Mary's Parsonage, Manchester.

ALL



GOOD

# COILS FOR THE "LISTENER'S THREE

IN response to numerous requests, we reprint below the instructions for making the coils for the "Listener's Three," a popular AMATEUR WIRELESS set which was described in No. 347

Four coils are necessary for this receiver, in order to cover both the long and short wavebands, for reception on each band necessitates separate H.F. and aerial coils. Details of the simple formers are given by accompanying sketches.

It will be seen that the centre of the bobbin is ½ in. in diameter, and the maxi-

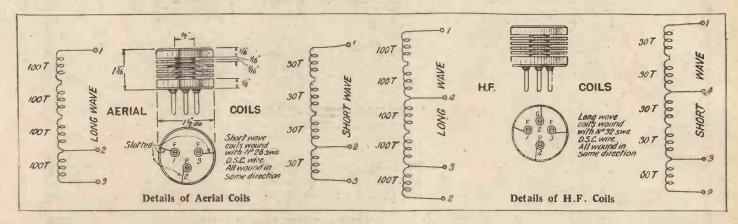
mum diameter of the flanges is  $1\frac{1}{2}$  in. There are five slots, each  $\frac{1}{16}$  in. wide and  $\frac{1}{2}$  in, deep, but only four of these are used in the case of the aerial coils.

Connections are taken to valve legs at the base of each coil former; all these legs are spaced in the conventional manner to fit in the valve holders on the baseboard.

Winding the coils is quite a simple job, and is done by hand. For the short-wave coils, H.F., and aerial, No. 26 d.s.c. wire is used, while No. 32 d.s.c. wire is used for both long-wave coils.

The short-wave coils carry 30 turns in each slot, while the short-wave H.F. coil has 60 turns in the extra fifth slot. This is the reaction winding.

Both aerial and H.F. coils for the long waves have roo turns in each slot, and the reaction winding on the H.F. former is also of this size: It is most important to see that all sections are wound in the same direction. It is necessary that the windings should start from the pin end of the former so that the wire will not cross over the connections to the pins.





# How do you pronounce RADIO?

Some say

"RA-DEE-O"

Others say

RA-DAY-O"

But-

Of course, when all is said and done, it doesn't really matter how you say it, because both mean the same thing.

# WILL DAY, Ltd.

"The Best in the West"
for RADIO

VISIT STAND No. 7

and see the wonderful MUSIKON Electrical Gramophone; also the "Mogen" Generator, and all the new autumn radio parts and accessories.

"It Pays to go to Day's"

19 LISLE ST., LEICESTER SQUARE
Telegrams: "Titles Westrand London." Telephones: (2 lines) Regent 0921 and 0922



OURNEY'S END, a play which has taken London by storm, and which has since been performed in the United States, France, Germany and Sweden with equal success, is to be broadcast, by arrangement with the author, Mr. R. C. Sherriff, from 2LO, 5XX, 5SW, and other stations on Armistice Day.

The last concert of the season will be relayed from Queen's Hall to 2LO, 5XX, and other stations on October 6, it will be a popular Saturday night programme.

The vaudeville programme broadcast from the London studio on September 27 should please all listeners; it includes Mabel Constanduros and Michael Hogan in The Bugginses at the Seaside, a sketch by Harry Grattan entitled Buying a Gun, a recital of English and Viennese songs by Greta Kellar, and piano duets by Edgar Fairchild and Robert Lindholm.

Bernard Shaw's play Captain Brassbound's Conversion, specially arranged for the microphone, is down for performance at the London studio on October 16.

A spoken opera, Roland, a drama based on Turold's song by E. A. Harding, with effects composed by Haley Simpson, will be transmitted for the first time from 5GB on October 1.

The B.B.C. is taking active cognizance of the Scottish "season," now in full swing. Inverness has been selected for a big broadcast, the relay being through Aberdeen, when the first of the famous balls in connection with the Northern Meeting is held.

Coinciding with the official opening of the new high-power Bukarest broadcasting station, the Rumanian Government proposes to equip all express railway trains with receiving apparatus for the benefit of passengers.

An experiment of interest is being made at the Cumbrae Lighthouse, on the Firth of Clyde, by the installation of a device to broadcast the fog signal from that lighthouse by wireless telephony simultaneously with the ordinary fog signal. By the new system there will be broadcast to synchronise with the sound of the signal the name of the station or lighthouse. By noting the time between receiving the sound by wireless and actually hearing it, seamen will be able to fix their exact distance from the shore. There will be broadcast the words, "one," "two," "three," and so on, in conjunction with the sounding of the fog signal every half-minute, and when the actual sound of the signal coincides with a wireless figure that will be the distance in miles of the vessel from the shore at that point.

(Continued on page 441)



In addition to their own extensive range, PETO-SCOTT offer YOU every known Radio Receiver or Component-Write now for

## OUR NEW SEASON'S CATALOGUE

containing 48 pages, profusely illustrated and with detailed descriptions of the 1929/30 products of ALL THE LEADING MAKERS. Receivers, Components, Radio Gramophones, Pick-ups, etc., all are dealt with and all are obtainable on

# SERVICE AFTER SALES

The following list is merely representative, and we ask you to fill in the coupon below or send us a list of your requirements.

MUSIC LOVER'S GRAMO-RADIO (described in this issue). Complete kit contains exact parts as specified and Cabinet. Panel drilled. Full-size Blucprint free with complete kits. Send only 33/9; balance in 11 monthly instalments of 19/2. Valves extra.

A.C. ALL-ELECTRIC CLARION THREE (described in "Amateur Wireleas." 21/9/29). Build this remarkable all-mains receiver. No batteries required. Complete kit contains exact parts as specified and Cabinet. Panel drilled. Full-size Blueprint free with complete kits. Send only 28/6; balance in 11 monthly instalments of 26/6. Valves extra.

THE KNIFE-EDGE THREE (described in "Amateur Wireless," 21/9/29). Complete kit contains exact parts as specified and Cabinet. Panel drilled. Full-size Blueprint free with complete kits. Send only 11/3; balance in 11 monthly instalments of 11/3. Valves extra

COSSOR 1930 THREE-VALVE KIT. Send only 16/6; balance in II monthly instalments of 18/2. In it monthly instalments of 18/-. COSSOR 1309 TRIEE-VALVE A.C. MAINS KIT. Send only 27/6; bulance in 11 monthly instalments of 27/6. COSSOR TWO-VALVE A.C. MAINS SET. Send only 19/3; balance in 11 monthly instalments of 19/3.



# **OLYMPIA EXHIBITION** STANDS 42, 43 and 44 On these stands we have gathered together the cream of the Exhibition for your inspection. See all the latest models SIDE BY SIDE.

1930 MULLARD KITS are now available on easy terms. Order immediately for delivery from stock.

S.G. BROWN MODEL B. Three-valve Screened-grid Set. Complete kit and Cabinet. Send only 18/-; balance in 10 monthly instalments of 18/-

McMICHAEL SCREEN THREE, Complete kit of components, excluding Cabinet, Valves, etc. Send only 16/3; balance in 11 monthly instalments of 16/3.

monthly instalments of 16/3.

BOWYER-LOWE UNIVERSAL SHORT-WAVE KIT, including Colis for 10 to 5,000 metres, and Valves. Send only 49/4; balance in 11 monthly instalments of 25/6.

NEW OSRAM MUSIC MAGNET. Send only 12/4; balance in 11 monthly instalments of 12/4.

FERRANT ELIMINATIOR KIT, for home construction, using Westinghouse Metal Rectifier. Output, 200 volts, 100 m/a, for A.C. mains. Send only 40/-; balance in 11 monthly instalments of 22/8.

of 22/3.

MAINS COMPONENTS and VALVES of every description are available on easy terms. Full details in our Catalogue. For example: WESTINGHOUSE METAL RECTIFIER, Type H.T.I. which Regentone Power Transformer, type W.E.L. Bead only 9/2; balance in 11 monthly instalments of 9/2. Bead only 11/7; balance in 11 monthly instalments of 11/7. Send only 11/7; balance in 11 monthly instalments of 11/7. REGENTONE W.Ib. S.G. (A.C. mains), for S.G. and pentode sets. Send only 9/2; balance in 11 monthly instalments of 9/2. EECO 3.F.20 (A.C. mains), also for S.G. and pentode sets. Send only 7/4; balance in 11 monthly instalments of 7/4.

All goods sent Carriage Paid. Everything available for cash if preferred.

OLDHAM AUTO POWER UNIT, comprising special 120-volt Accumulator, with A.C. Mains Charger, all in metal case. Uses Westinghouse Metal Rectifier. Send only 10.10; balance in 11 monthly instalments of 10/10.

ALL LEADING MAKES OF ELIMINATORS, from 4/7, first payment.

CELESTION C.12, in Oak. Send only 10/4; balance in 11 monthly instalments of 10/4. In Mahogany, 10.9.

CELESTION Z.20, in Oak. Send only 14/3; balance in 11 monthly instalments of 14/3. In Mahogany, 15/2.

HITDA ART CHEMBE II 12 Calinet Model Lond-sneaker:

ULTRA AIR CHROME U.12. Cabinet Model Lond-speaker; Send only 7/4; balance in 11 monthly instalments of 7/4.

BLUE SPOT 66.K. UNIT, with SQUIRE-MODEL 101 CONE KIT. Send only 5/11; balance in 11 monthly instalments of 5/11.

EXIDE 120-VOLT H.T. ACCUMULATOR, type W.J., in Crates. Send only 6/11; balance in 11 monthly instalments of 6/11.

STANDARD WET H.T. 114-VOLT BATTERY, 10,000 m/a, absolutely complete. Send only 7/2; balance in 11 monthly justalments of 7/2. All parts for these batteries available.

THE ADATTAGRAM converts your existing Radio Receiver to a modern Radio Gramophone. Perfectly simple, Takes practically any set. Garrard Motor, B.T.H. Pick-up, Balánce-armature Loud-speaker. All fitted in a hundsome Oak Cabinet. Send only 39/6; balance in 11 monthly fustalments of 22/-.

MEASURING INSTRUMENTS of all types by leading makers see catalogue for full details.

CONSTANTLY COPIED BUT NEVER EQUALLED We have been associated with all that is best in Radio since the inception of the industry, and we still offer the best terms with unrivalled SERVICE backed by 10 years experience. FIRST IN 1919—FOREMOST TO-DAY

Mail coupon in unsealed envelope under 1d, stamp. \*

Free Demonstrations and Advice by Qualified Engineers at our Shops:

- 77, City Road, London, E.C.1.
- 62, High Holborn, London, W.C.1.
- 4, Manchester Street, Liverpool.
- 33, Whitelow Road, Chorlton-cum-Hardy,

Manchester.

CO	UF	PON
----	----	-----

Please send me your New 48-page Illustrated Catalogue.

NAME .....

ADDRESS.....

A.W.28/9

RANFORMATION BUI

RULES.—Please write distinctly and keep to the point. We reply promptly by post. Please give all necessary details. Ask one question at a time to ensure a prompt reply, and please put sketches, layouts, diagrams, etc., on separate sheets containing your name and address. See announcement below. Address Queries—Amateur Wireless Information Bureau, 58/61 Fetter Lane, London, E.C.4

Anti-motorboating Resistances.

1 Q .- I have noticed that in many of your sets you incorporate anti-motorboating circuits con-sisting of a series resistance and a shunt con-denser to earth. Is it possible to make use of the ordinary grid-leak type resistance in place of the wire-wound type?—L. F. (Walsall).

A.—We see no reason why the ordinary grid-leak type resistances should not be used in anti-motor-boating circuits, except that care must be taken to see that they pass the correct amount of current. If you can procure grid-leak type resistances of suitable values, then make use of them by all means. -A. C.

Frame Aerials.

Q.—What points should be considered when wishing to make up a frame aerial for long-distance reception?—B. F. (Tooting).

A.—The frame dimensions should be reasonably large and should be of the box type. The turns of wire wound on the frame should preferably be spaced to reduce the capacity between the turns and the wire should be of the stranded variety. The number of turns for the frame will vary with the wavelength range required, the size of the frame, the spacing of the turns, and the type of wire used. A

box-type frame having sides 2 ft. 6 in. high, with top and bottom pieces I ft. 6 in. long, and wound with twelve turns of stranded frame-

When Asking Technical Queries

PLEASE write briefly and to the point

A Fee of One Shilling (postal order or postage stamps) must accompany each question and also a stamped addressed envelope and the coupon which will be found on the last page. Rough sketches and circuit diagrams can be provided for the usual query fee. Any drawings submitted should be sent on a separate sheet of paper. Wiring plans and layouts cannot be supplied. 

aerial wire, would be found to be quite efficient and satisfactory on the broadcast band of

The turns of wire should be wavelengths. spaced a quarter of an inch apart around the outer edge of the box arrangement of the dimensions suggested.—C. A.

Screen-grid Valve Sets.

Screen-grid Valve Sets.

Q.—I have made up a screened-grid valve receiver using astatically wound aerial and anode coils with ordinary grid condenser and grid leak between the H.F. and detector valves. I am troubled with a kind of grid-choke noise—continuous crackles at regular intervals. I have tested the L.F. amplifier portion of the receiver separately and the trouble is not apparent in this part of the set. It occurs in the H.F. and detector side of the receiver, and although I have checked and resoldered every connection, the trouble still and resoldered every connection, the trouble still Can you suggest a remedy ?- J. D. (Balham).

A.—You do not submit a diagram of your receiver circuit, but we are of the opinion that you have your detector-valve grid leak wired either to positive L.T. or to negative L.T. We suggest that you disconnect the grid leak from the L.T. circuit and interpose an extra grid-bias battery, connecting the grid leak to the negative wander plug and the negative L.T. to the positive plug of the grid battery.—C. A.

WE ARE AT OLYMPIA STAND 93

Ready Radio Review The & Bupers Guide

PAY US VISIT

No. A.W.1

IT PAYS TO BUY EFFICIENCY

1 6

SEPTEMBER 1929

## THE CLARION ALL-ELECTRIC

This receiver embodies the unique features of the CLARION 3 together with equipment for COMPLETE MAINS DRIVE

MILITAD DITTED.			
,	£	s:	d
1 Cabinet, 16 by 8 by 15 in.		15	0
1 Resiston panel		8	0
2 Strips			4
2 Ready Radio panel brackets		2	0
2 J.B0005 slow-motion con-			
densers	1	13	0
1 Cyldon .0001 reaction con-		5	
denser		3	0
2 Tunewell "Clarion" coils			
1 aerial and 1 anode	1	1	0
1 Bulgin double pole mains	10		
switch		3	6
3 Lotus valve holders	3	3	9
1 Lotus A.C. valve holder		1	3
1 Ready Radio screening box		6	.6
1 Dubilier .0002 condenser		2	6
1 Dubilier series clip	11		6
1 Dubilier .0001 condenser		2	6
2 Dubilier 2-mfd, condensers	1 =	17	0
2 Dubilier 1-mfd. condenser		5	0
		.,	_
27 . 1			

. т	rauswan o meg, leak			0
1	Ready 600-ohm wire wound resistance and holder		2	9
1	Formodenser type J		2	0
1	Igranic 400-ohm potentio-			
	meter		2	6
1	Peto-Scott S.G. H.F. choke		5	6
1	Lissen "Super" transformer		19	0
1	Lissen 100,000-ohm resist-			
_	ance and holder		5	Ġ
1	Ferranti B2 output choke	1	1	0
2	Universal Clarostats	1	1	0
		-	-	
1	Varley Multi-volt power transformer	2	10	0
1	Regentone No. 1 filter com-	_		
1	pact unit	1	10	0
4	Being-Lee terminals (market	1)	2	0
	Bulgin S.G. valve connec-	,		
*	tor		1-	Or.
1	Belling-Lee flexible lead fuse			1
	holders		1	6
1	Adaptor or mains plug; 2			
-	dial indicators; 20ft. Glaz-			
	ite; screws, nuts, bolts, etc.		3	5
4	Mains valves (Det., 15/-;			
	S.G., 25/-; Super Power,	0		
	15/-; and U5, 20	3	15	0
		-		_

Inclusive Total

1 Ediswan 2 meg. leak

## KNIFE-EDGE THREE

A receiver which overcomes "REGIONAL" DIFFICULTIES

£ s. d.
1 Cabinet and baseboard 1 5 0
1 Resiston panel 8 0
2 Strips 6
1 Formo .0005 condenser 4 6
1 Formo .00035 condenser 4 6 -
1 Lissen 400-ohm p/m poten-
1 Wearite "Q" colf (aerial) 2 6
3 Lotus valve holders 3 9
1 Dubilier .0003 condenser 2 6
1 Dubilier 2-meg. leak 2 6
1 Igranic type J transformer 17 6.
1 Push-pull switch 1 3
4 Belling-Lee insulated ter-
minals 2 0
2 Ready Radio panel brackets 2 6
1 Paxolin tube, 3in. by 2in 11
1 oz. Lewcos No. 30 d.s.c. wire 10
1 Igranic .00027 max. preset: 2 6
7 Wander plugs, marked; 2
spade tags; 3 yds. flex;
20ft. Glazite 4 0 •
3 Valves as specified 1 13 6
o ritiros do operation II ID O
TOTAL (Including valves) £7 5 6
TOTAL (mondaing adjace)
Any components for these receivers can

be supplied separately if desired.

## SERVICE AND SATISFACTION

We have customers all over the world who have taken advantage of the Ready. Radio Service. We receive every day testimonials and letters of appreciation. It pays to advertise good products and it pays to tell you about ourselves, because we know it will pay you to avail yourself of our service.

#### TO HOME CUSTOMERS

Your goods are dispatched post free in sealed cartons or carriage paid by rail: A nominal charge of 2!- is made on crates, and this amount is credited if the case is returned within 7 days. Nore.—You can, if you desire, avail yourself of the C.O.D. system.

#### TO OVERSEAS CUSTOMERS

All your goods are very carefully packed for export and insured, all charges forward.

## WRITE, WIRE or' PHONE

If you require any goods not shown in our fists, send your order and they will be dispatched promptly at list prices C.O.D.

Telephone No. Hop 5555 Private Exchange

## READY RADIO

£19 1 0

159, BOROUGH HIGH STREET, LONDON BRIDGE, S.E.1.

Three Minutes from London Bridge Stations)

Telegrams: Ready Hop 5555 London

#### "RADIOGRAMS"

(Continued from page 437)

Broadcasting is being freely used in the effort to obtain the necessary public support for dental hospitals in Scotland. Edinburgh raised a large sum for its new building by such an appeal, and a generous response is anticipated for another broadcast from Glasgow to all Scottish stations.

Radio Normandie (Fécamp, France) has resumed its transmissions on 220 metres; the power has been raised to 500 watts. Musical programmes are regularly given on Tuesdays, Thursdays, and Saturdays between 8.30 and 10.30 p.m.

Some long-distance Berlin chars-a-banc have been equipped with wireless receivers with a view to the broadcast of news and radio entertainments during their daily trips.

In the Grand Duchy of Luxembourg tests are being carried out in telephony on 1,220 metres and on 212-223 metres between 12.30 and 1.30 p.m. on Saturdays, and from 9 30 p.m. onwards on Wednesdays and Fridays.

Listeners picking up a transmission in French with the announcement "Ici station expérimentale 21,401" should bear in mind that they have captured the new Radio Belgique 15-kilowatt station on 339 metres.

The Marconi Co. has been entrusted with the construction at Rome of a short-wave station for the purpose of relaying the U.S.A. concerts to the Italian broadcasting system.

Tests have been made at Sotten (Switzerland) with a military wireless transmitter with a view to the erection in that town of a 12-kilowatt station.

In 1930 a 35-kilowatt transmitter is to replace the present Brno (Czecho-Slovak) broadcasting station; another high-power transmitter is to be erected at Prague.

The new 5-kilowatt Paris P.T.T. Ecole Superieure transmitter has been brought into regular operation and now works daily from 4 p.m. onwards.

Ljubljana (Jugo-Slavia), which had closed down for repairs, resumed its broadcasts on 566 metres on September 1 last; the interval signal is the call of the

Many of the Russian transmitters have been overhauled during the summer months and will resume broadcasts during the autumn on higher power. Tiflis has been provided with a 35-kilowatt station, of which tests are to be carried out towards the end of September.

The Icelandic authorities have granted permission to a local company to raise a loan for the construction of a powerful transmitter in the immediate neighbourhocd of Reykjavik.



#### TELEPHONY BROADCAST

(Broadcasting stations classifications classifications of the cycles Call Sign (Kw.) GREAT BRITAIN

26.53 11,751 Chelmsford (SSW) 15.0

\*200 1,500 Leeds (2LS) ... 0.13

\*242 1,238 Belfast (2BE) ... 1.0

\*281.5 1,040 Swansea (5SX) 0.13

288.5 1,040 Swansea (5SX) 0.13

288.5 1,040 Plymouth (6PV) 0. (Broadcasting stations classified by country and in order of wavelengths). | Yountry and in order of marker of the control of Metres 170 1,750 211.3 1,420 220 1,364 230 1,304 237 1,265 Ste. Etienne ... 0.3
Juan-les-Pins ... 0.25
Bordeaux (Radio
Sud-Ouest) 1.0
Radio Nimes ... 0.25
Toulouse (PTT) 1.5
Lille (PTT) ... 0.7
Casablanca ... 0.5
Rennes (PTT) 0.5
Pic du Midl de
Blgorre (weather
forecasts 9 p.m.)
Montpelier
(PTT) 0.2
Radio Lyons ... 0.5
Limoges (PTT) 0.5
Bordeaux (PTT) 1.5
Bordeaux (PTT) 1.5
Bordeaux (PTT) 1.5 1,250 1,175 1,130 1,121 1 183 1, 83 \*286 304 309 316 468 1,461 \*1,725 Flensburg ...
Cologne ...
Muenster ...
Nurnberg ...
Kiel ...
Cassel ... \*218 \*227 \*234 \*239 \*246 \*246 ,067 Copenhagen (Kjobenhavn) 0.75 260 Kalundborg ... 7.3 \*281 1.067 1.153

r the purpose of better comparison, the power indicated is aerial energy.						
Kilo- Station and	Power 1		Kilo-	Station and	Power	
Metres cycles Call Sign	(Kw.)	Metres	cycles	Call Sign	(Kw.)	
*253 1,184 Gleiwitz		*332	905	Naples (Napoli)	1.5	
*259 I.157 Leipzig		*385		Genoa (IGE)		
*270 I.II2 Kaiserslauteri		*441	779 680	Rome (Roma)		
*276 I.085 Koenigsberg	25	453	662	Bolzano(IBZ)		
*283 2,058 Magdeburg	0.5	*501	599	Milan (Milano)	7.0	
*283 1,058 Berlin (E.)			N	ORWAY		
*283 1,058 Stettin		240	1,250	Rjukan	. 0.18	
*319 941 Dresden		*283	1,058	Notodden		
*325 923 Breslau	15	*365	820	Bergen		
*339 887 Bremen	0.35	- *394	76 E	Frederiksstad		
*360 833 Stuttgart		453	662	Tromsoe	. 0.1	
		453	662	Aalesund	0.3	
*390 770 Frankfurt *418 716 Berlin		453	_ 662	Porsgrund		
•453 662 Danzig	0.25	*493	608	Oslo		
*456 657 Aachen		1071	280	Oslo (testing)	7.3	
*473 635 Langenberg				SPAIN		
*533. 563 Munich	1.5	251	3,193	Almeria (EAJ1		
*560 536 Augsburg		- 31 t	956	Oviedo (EAJ19		
	0.35	*349	860	Barcelona	100	
	0.35	*368	0	(EAJI		
*1,635 183.5 Zeesen			815	Seville (EAJ5)	0.5	
2,100 142 Norddeich		368	815	San Sebastian (EA J8	0.5	
2,290 231	10.0	•424	2000	Madrid (EAJ7)		
HOLLAND		453	707 662	Salamanca	0.0	
31.4 9,554 Eindhoven		. 100	000	(EAJ22	0.55	
	(I) 25.0		S	WEDEN		
*298 1,004 Huizen via F		231.	1,301	Malmo	0.6	
versum aer	ial	*257	1,160	Hoerby		
	m.	270	I,II2.	Trollhattan	0.45	
B.S.T.)	6.5	*322	033	Goeteborg		
*1,071 280 Huizen via 1	Hila -	322	038	Falun	. 0.5	
versum : ae		*436	689	Stockholm	. 1.5	
(after 5.40 p	.m.	*542	554	Sundsvall		
B.S.T.)	6.5	*770	. 389	Ostersund		
*1,070 280 Scheveningen		1,200	250	Boden	0.6	
(from 10.30 a.m. to 5.40 p.m.	en 5.0	*1,348	222.5	Motala	- 30,0	
	via		SWI	TZERLAND	-	
	rial	*408		Berne	. 1.0	
(AVRO)	6.5	*459		Zurich		
		680	442	Lausanne		
IRISH FREE STAT	1	760	395.	Geneva		
	10	1,010	297	Basle	. 0.25	
*413 725 Dublin (2RN)	10	-	-			
JTALY		All	wavelen	gths marked w	ith an	
248 7,209 Trieste (testin	ig)			een allotted acc	cording	
*274 1,094 Turin (Toring	7.0	to the l	rian de l	Prague.		
				24		



NOTTINGHAM ROAD, MANSFIELD NOTTS.

LONDON OFFICE: 21 BARTLETT'S BUILDINGS, HOLBORN CIRCUS, E.C.4

# The "All-Metal" Way, 1930

This publication, invaluable to users constructors or of mains radio supply units of every description, is now published. 32 pages of instructions and circuits.

INSPECT THE

# WESTINGHOUSE (#)

# STAND RADIO EXHIBITION

These are the units which make the best eliminators or chargers, because they have no valve, or moving parts or chemical action.

Get your copy of the "All-Metal" way from our Stand, or send us a 2d. Stamp with your Name and Address.

The Westinghouse Brake & Saxby Signal Co., Ltd., 82. York Road, King's Cross, London, N.1,

# TAKE YOUR CHOICE

M.P.A RESEARCH DEPART-MENT OFFERS YOU THESE M.P.A. SPEAKERS. MASTERPIECES 1 EACH ONE A TRIUMPH OF LOOKS, TONAL GOOD AND VALUE! PERFECTION HEAR AND COMPARES





#### NEW M.P.A. THE POPULAR PLAQUE

A BETTER INSTRUMENT THAN EVER BEFORE—and AT A LOWER PRICE! Fitted with the wonderful new Mark VI unit; with new robust protecting grille at back; mounted on wooden base. Remarkably sensitive, clear and loud! Even response over wide range of frequencies, attractive mahogany or oak finish. And look at the price!

Don't forget also to hear the new Mark VI Speaker Unit. It is only 12/6, chassis with 14" wood baffle and 9" cone costs 10/-; full mounting instructions are given.



ANOTHER EXAMPLE OF M.P.A.
VALUE! An attractive speaker with
a first rate performance. Yet low in
cost! Like the Popular Plaque, it has
the unique Mark VI movement. Extremely sensitive. Splendid reproduction. Exceptionally wide range.
Handsome polished oak cabinet. Box
resonance eliminated. Hear
it and you'll buy it! Price
Mahogany Cabinet 47/6





# E NEW M.P.A. SPEAKER

SEE AND HEAR THIS AMAZING
NEW SPEAKER! Whatever price
you are prepared to pay, you will not
get anything better! Here indeed is
"Hearing that is almost seeing!"
Built on entirely new principles.
Permanent magnet. No separate
energising current required. Patent
baffling system ellminates box resonances. Glorious tone! Dignified
design in polished oak. A delight
for the eye and the
ear! Complete 15 GNS.

Unit only on base, 12 Gns.

RADIO EX-HIBITION STAND 165

and Demonstration Room "O" in Gallery



M.P.A. products above £5 may be purchased on deferred terms.
M.P.A. Wireless
Ltd., Dept. 19,
Radio Works, High Road, Chiswick, London, W.4



## SMALL, BUT MIGHTY

GRANIC proved that bulk was not essential to purity and amplification in an L.F. Transformer. Others followed, but the Igranic "J" Type still stands supreme as the small low-priced transformer with the long, straight curve.

For your portable, where space is restricted and weight must be kept down, use the Igranic "J" Type Transformer. Use it in your domestic receiver, too, and enjoy truly magnificent magnification.

Ratios of 3-1 and 6-1. Price 17/6



**STANDS** 161 162



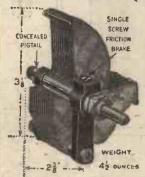
Please Mention "A:W." When Corresponding with Advertisers

the state of the state of



"Have always held a leading position. production of thoroughly sound yariable condensers . . . "-Vide Press.

LOG (mid-) CONDEN



In four Capacities

.0005 .00035 .90025

\* Double spacing of vanes for Ultra Short-wave work.

Reaction CONDENSER

Capacity : '0002 mfd.



The FORMO "MIDGET" Reaction Condenser, like all other Formo Condensers has incorporated the patented Formo internal "PIGTAIL" undoubtedly the finest collector or "Pigtail" yet devised, and thereby is absolutely noiseless in constitutions.

The Finest VERNIER DIAL

obtainable.

MECHANICALLY PERFECT. POSITIVE BRASS CONTACT drive on SOLID BRASS SCALE ensuring smooth movement, with absolutely NO BACK-LASH. ROBUST in Construction and Trouble Free. EXTREMELY ELEGANT. EFFICIENT.



TUNING WITHOUT IRRITATING UNCOMFORTABLE CROUCH OR STOOP.



As pictorially shown, the scale and aperture are inclined at an angle of from perpendicular thereby permitting convenient unobstructed view of scale without need to crouch or stoop.



Full Catalogue sent post free on receipt of postcard THE FORMO CO., CROWN WORKS, CRICKLEWOOD LANE, LONDON, N.W.2

# All-Electric

batteries

Just plug into your electric light. All the usual British and Continental Stations with more power and better tone than you ever had with batteries. Plug for gramophone pick-up.

Complete with special A.C. valves and including royalties.

Hear it with other TRIX sets at

STANDS 211 & 212 RADIO EXHIBITION OLYMPIA



VALVE HOLDER

another newcomer to the TRIX range of tested components. Moulded throughout in genuine brown Trixite with positive top and bottom stops, movement is ample but not excessive. Britain's best Bob's worth—it has been called.

RETAIL | - PRICE

ERIC J. LEVER (TRIX) LTD.

8/9, CLERKENWELL GREEN, LONDON, E.C.1

Phone : Clerkenwell 3014/5.

# Build your own set for 59/6



and pull in all stations with the TeKaDe set. Complete kit of parts including TeKaDe V.T.126 2-electrode valve, cabinet and panel, drilled and engraved.

DR. NESPER LTD.

Colindale Avenue, HENDON, LONDON, N.W.9

Ask your dealer to show you also Dr. Nesper Trickle Chargers and H.T. Batteries



Specially made to improve YOUR Set!




FOR ALL REQUIREMENTS
AND BETTER RECEPTION

Type	Volts	Amps.	. Use in Set	Price
B.A.9	1.9v	0.05	General Purpose	5/6
B.C.9	1.9v	0.1	General Purpose and Power Valve	5/6
B.D.9	1.9v	0.2	Super Power Valve	7/6

Ask Your Local Dealer or Write Dept. A.W.2,

CONCERTON RADIO & ELECTRICAL CO., LTD.

256/7, BANK CHAMBERS 329, HIGH HOLBORN, W.C.1
'Phone: Hol, 8667



The Wandering Minstrel carries a new instrument—he has increased his repertoire and reduced his fee. The new Burndept Screened Portable is a new and better instrument—it has a wider range and is yet cheaper in price. These are the benefits of true economy and ripe experience.

Like the Wandering Minstrel, carry your instrument with you—where-ever you go you can summon entertainment from across a continent.

# Burndept Burndept

## SCREENED PORTABLE

4 valves, including Screened Grid—Wave-lengths 230/500 metres and 1000/2000 metres. Single drum control calibrated in wave-lengths.— Complete including royalties £19.19.0

See this new Portable at the Radio Exhibition, Stands No. 144-147

Write for details and Hire Purchase Terms.

BURNDEPT WIRELESS (1928) LTD., 17 FASTNOR HOUSE, BLACKHEATH, S.E.3

446

## HERE IS THE

# OAK WIRELESS CABINET

YOU ARE LOOKING FOR

Do not put a fine piece of work into a fourth-rate box

# Install a "LANGMORE"

and be proud of your set.

These cabinets are made in the following sizes:

No. 1. Panel, 16 in. × 7 in. Cabinet, 2 ft. 6 in. high, 1 ft. 8 ln. wide, 12 in. deep.

Panel, 18 in. × 7 in. Cabinet, 2 ft. 6 in. high, 1 ft. 10 in. wide, 12 in. deep.

Panel, 21 in. × 7 in. Cabinet, 2 ft. 6 in. high, 2 ft. 1 in. wide, 12 in. No. 3. deep.

No. 4. Panel, 18 in. × 8 in. Cabinet, 3 ft. high, 1 ft. 10 in, wide, 12 in. deep,

Nos. I & 2 27/6 Each

Nos. 3 & 4 32/6 Each



All the above with Battery Shelf, enclosed back and sides, and double doors in front of same, 10/- extra.

PACKED and SENT CARRIAGE PAID to ANY ADDRESS in GREAT BRITAIN All are fitted with hinged top, heavy baseboard, etc., and a tray underneath gives accommodation for batteries. London made. Highly finished in Jacobean style.

Please note this price does not include Panel.

Other sizes and styles, prices on application.

Trade enquiries invited.

THE MISCELLANEOUS TRADING CO. LTD. 143 High Holborn, London, W.C.1 'Phone: Hol. 4894.

# "AMATEUR WIRELESS" HANDBOOKS 2/6 each net

Of all Newsagents and Booksellers, or 2/9 post free from Cassell and Company, Limited, La Belle Sauvage, London, E.C.4

The SHIELDED FOUR-ELECTRODE VALVE Theory & Practice

By Captain H. J. Round, M.C.

Capt. Round is one of the greatest authorities in the world on radio science and practice, and bise book is a complete guide to the principles under which this latest and most remarkable valve should be operated.

#### LOUD-SPEAKER CRYSTAL SETS

How to Make and Manage Them
Provides working instructions for building a number of highly efficient crystal sets; making
an attachment for simple connection to existing wireless set; and designs for crystal sets
embodying the crystal loud-speaker system.

WIRELESS-CONTROLLED MECHANISM
For Amateurs. By Raymond Phillips
This book is an illustrated practical guide to the making and using of short-range wireless control apparatus, and it has been written so simply that it can be understood by any enthusiast possessing an elementary knowledge of wireless.

#### THE PRACTICAL "SUPER-HET" BOOK

Explains what the super-het is, what it does, how it works, and how to build up a number of super-het sets made of tested, British-made components,

THE SHORT-WAVE HANDBOOK
By Ernest H. Robinson (5YM)
Describes in very simple language the wireless apparatus used in short-wave work, shows how
to make it and how to use it, and explains the technical principles with which the beginner
will need to become acquainted.

THE PRACTICAL WIRELESS DATA BOOK
The Intelligent novice, and particularly the home constructor and the keen wireless amateur
who is always righting up different circuits and experimenting for progress, will find this Data
Book extremely helpful.

## THE WIRELESS MAN'S WORKSHOP

By R. W. Hallows, M.A.
Written by a practical home constructor, this book—containing much useful wireless information—enlightens readers on the selection and right methods of using the tools and materials used in constructing wireless sets.

THE BOOK OF THE NEUTRODYNE.

By J. H. Reyner, B.Sc. (Hons.), A.M.I.E.E.

Circults; How to obtain Good Selectivity Without Loss of quality; Design of High-Frequency Transformers; Lay-out in Neutralised Receivers; Some Suitable Circuits.

Price 1/6 net, or post free for 1/9

## DOUBLE THE VOLUME of your LOUD-SPEAKER

Fit a P.R. Moulded Paper Cone to your speaker and you will be positively amazed at the difference, Double the volume and much greater purity in tone. All the notes come out in their correct value, No resonance no "drumming"—just pure and real music.

The present of the market of t

Sent C.O.D. if desired. P.R. PRODUCTS, (Dept. R) P.R. House, Newgate Street, London, E.C.4. Opposite Post Office Tube.

Telephone City 3788.




# PRODUCTS PAR EXCELLENCE

Used and Recommended by the Technical Dept. of this Paper

# THE CLARION ALL-ELECTRIC

Parex Screening Box, as specified, 6 x 5 x 6, 5/6-H.F. Choke, 3/6



OLYMPIA 206 G STAND

PAREX WAVE SELECTOR Screen for ENTIRELY SCREENED 12/6 "Gramo Indispensable for cutting out the Local Station Radio 4," as specified 5/6 Improves Se'ec-

tivity 100%

E. PAROUSSI 19 FEATHER . TONE BUILDINGS, LENBON, W.G.1 Phone: Chancery 7010

Exhibiting at the Radio Exhibition

STAND No. 276-UPSTAIRS-OPPOSITE THE LIFT H.T. & L.T. Mains Supply Units from

Rectifiers, Transformers, Chokes, Components, etc.

Sole Manufacturers: TULSEMERE MFG. CO., Dalton Street, West Norwood, S.E.27

Advertisers Appreciate Mention of "A.W." with Your Order

# WARNING!



BECAUSE OF THE ENORMOUS POPULARITY OF "CLAROSTAT" (Regd. Trademark) VARIABLE "CLAROSTAT" (Regd.
Trademark) VARIABLE
POWER RISISTANCES, A
NUMBER OF IMITATIONS
AND SO-CALLED "SUBSTITUTES" HAVE APPEARED.
WE HAVE VERY CAREFULLY EXAMINED ALL OF
THESE AND NONE ARE
ENTIRELY SATISFACTORY.
SOME ARE EXCEEDINGLY
POOR. POOR.

THEIR ONLY CLAIM TO MERIT IS A SLIGHTLY CHEAPER PRICE. A RESIST-ANCE THAT IN ANY CASE
HAS TO BE CHANGED LATER
TO A GENUINE "CLAROSTAT" WILL, INDEED, BE
DEAR IN THE LONG RUN! OVER 3,000,000 "CLARO-STATS" ARE IN USE. OVER 500,000 ARE SOLD ANNU-ALLY IN THE U.K. ALONE. THERE MUST BE A REASON?


"STANDARD" MODEL

# REDUCED PRICES!

STANDARD, 18 WATTS, for Eliminators STANDARD, ditto, BRASS FINISH MODEL VOLUME CONTROL, 100-500,000 Ohms POWER CLAROSTAT, 35 WATTS SUPER-POWER CLAROSTAT, 250 WATTS TABLE TYPE (Distant Volume Control)

was 10/6 NOW ,, 9/6 NOW ,, 8/6 NOW ,, 15/- NOW (Å New Model) Was 13/6 NOW

# INSTANTANEOUS SUCCESS



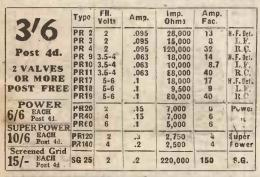
CYLDON "JUNILOG" CONDENSERS

NTRODUCED at Stand No. 155, Olympia, and already selling in thousands all over the country, the new Cyldon "Junilog" condensers are meeting with unqualified and striking success. And justly so. The same Cold. success. And justly so.
The same Cyldon "Quality and Effici-

The same Cyldon "Quality and Efficiency," sturdy construction and minute attention to the smallest detail, place this new range in a class entirely apart. They are remarkably compact and entirely suitable for any receiver, from the smallest portable to the most elaborate radiogrammonous.

Your dealer can show you samples of "Junilog" Condensers:—the '0005 mfd. at 8/9 and the '0003 mfd. at 8/6. If you have any difficulty in obtaining supplies, write us direct. Latest lists free on write us direct. Latest lists free on application. Mentioning "Amateur application. Wireless."

ONDENSER YEARS GUARANTEE



0005

Note: If three-hole fixing is preferred, a collars, nuts, scr

collars, nuts, screws and washers, can be supplied at 6d. extra per set.

Advt. of Sidney S. Bird & Sons, Ltd., Cyldon Works, Enfield Town.

'Phone: Enfield 2071-2.

Grams: Capacity, Enfield.

a set of screws and

Why pay fancy prices when you can get a perfectly finished British made valve with a superior coating giving astonishing selectivity with a minimum H/T. consumption, which is the general opinion of the thousands who use P.R. valves. There are many valves on the market but none are guaranteed—Ask yourself why.

The P.R. guarantee covers seven months with the right—not a favour, remember—but a right to exchange the valve under the guarantee. All you have to do is to post any defective valve to us, complying, of course, with the terms of the guarantee which is attached and enclose a note stating defect—You will receive a new valve by return of post.

P.R. PRODUCTS

7, P.R. HOUSE, NEWGATE ST.

LONDON, E.C.4

Opposite G.P.O. Tube Station



You MUST have the

Wireless Magazine

Every Month

Price 11-

# Is Your Set Old-fashioned?

- Bring it up-to-date with the VOLTRON WIRE WOUND R.C.C. UNIT


If you are still using the old blotting paper and Indian ink R.C. Unit, you are missing the best of the broadcast. Substitute the VOLTRON R.C. Unit to-day and enjoy pure, crisp reproduction with generous and abundant volume. The difference will amaze you.

From your dealer, or direct

VOLTRON COMPANY, LIMITED Queensway, Ponders End, MIDDLESEX



To Ensure Speedy Delivery, Mention "A.W." to Advertisers



# NOTHING LIKE IT BEFORE!

An entirely new principle in loud speaker construction

Much more than a new loud speaker, the Puravox embodies a revolutionary change in loud speaker construction. Its patent spider diaphraghm and piston motion drive abolishes distortion, brings within hearing the beauty of low organ notes, and distinguishes each instrument in orchestral music. There has never been anything like it before. The Puravox can be used with any wireless set. Every wireless set will be improved by it. Every wire. less owner can afford it.

FREE 7 DAYS TRIAL

No need to believe what we say. Ask your dealer for a Puravox. Take it home and try it. If it pleases you, keep it. If not, simply take it back within the week and your money will be returned in full.

"1930"

## CONE LOUD SPEAKER

(PATENT)

The model illustrated is 57/6 in Mahogany Cabinet. Other models from 32/6 to 85/-

### SEND FOR FREE CATALOGUE

TO FALK STADELMANN AND CO. LTD. 91 FARRINGDON ROAD, LONDON, E.C. I Please send me complete list of Puravox Loud Speakers.

Name.....

If contemplating a new Wireless Set, get particulars of the Efescaphone

## CHIEF EVENTS OF THE WEEK

448

LONDON AND DAVENTRY (5XX)

Harvest Festival Service from St. Giles'
Church, Stoke Poges.
Vaudeville programme.
Excerpts from Queen's Hall promenade Sept. 29

Oct.

Excerpts concert.

Military band concert.
A light feature programme—" The World We Listen In."

#### DAVENTRY EXPERIMENTAL (5GB)

Queen's Hall Promenade Concert (Wagner). Roland. Queen's Hall Promenade Concert (Brahms). Light orchestral programme. Made in Brummagem. Sept. 30 Oct. 1

#### CARDIFF

West Country programme. Musical comedy programme. Welsh programme.

#### MANCHESTER

Legends retold in music. Programme of works by Gustav Holst, Programme of marches and waltzes. Calais to Dover, a farce. Sept.

Oct.

A 10-kilowatt broadcast transmitter is to be erected in the neighbourhood of Kingston (Jamaica).

REVNER'S KNIFE EDGE THREE

Something New, Something Better, Constructed in one evening.

Assembled Ready for Wiring.

Exact to specification. Wave trap coil ready wound.

NO DELAY. SUCCESS CERTAIN.
Full Size Blueprint with all kits.
Packed in Carton Ready for You.

Cash Price £4:5:0

Hand-Polished Oak Cabinet, 17/6 extra.
Three Mullard, or Marconi valves, 336 extra.
Write for detailed list, any parts sold separately.
Wave trap coil, ready wound, 5/- each p.p. Wearlie
Q.A. Coils, 15/- each p.p. Lewcos H.F. Choke 7/9 p.p.

If you want a TWO, don't hesitate BUILD THE TALISMAN TWO

With our kit of specified parts. Contains all you need.
Panel drilled, baseboard, wire, and screws included.
Full size blueprint with every kit.

CASH PRICE 67/Hand-Polished Oak Cabiget, 12/6 extra. Two
Mullard or Cossor Valves, 23/- extra.

**BUY YOUR** RADIO REQUIREMENTS THE H. & B, WAY

OSRAM NEW S.G.3.

Kit complete with three valves and oak cabinet.

Terms at Cash Price. £1 down and 8 monthly
payments of £1.

Complete Kit for REYNER'S KNIFE-EDGE THREE Exact to specification. Full size blueprint included. 10/- down and 8 monthly payments of 10/-.

TALISMAN TWO

Kit complete as specified. Full size blueprint included.

10/- down and 6, monthly payments of 10/
MULLARD FURE MUSIC SPEAKER

Gash Price £6 6s. 0d. Or 12/10 down and 9 monthly payments of 12/10.

Ultra Alt Chrome Specific

cash Price 2 68. 0d. 01 22/10 own and 3 monthly payments of 12/10. Ultra Air Chrome Speaker, 14 by 14 Model. Cash Price, 52!-, or 11!- down and 4 monthly payments of 11!-. Blue Spot 66K and Power Chassis. Cash Price, 40!-, or 5!- down and 5 monthly payments of 8!-. Brown's Vee Unit and Chassis. Cash Price, 40!- or 5!- down and 5 monthly payments of 8!-. Standard Wet H.T. Batterles. Complete in trays 140 volts, 10,000 m/a. 7!2 down and 11 monthly payments of 7!2.

Moving Coll Speakers, B.T.H. Junior RK Model, 26.6s. 0d. 12!10 down and 9 monthly payments of 12/10.

Carriage Paid on all orders.

H. & B. RADIO CO.,

34, 36, 38, Beak Street, Regent Street, London, W.1 Gerrard 2834



BROWNIE are now producing 2,000 Dominion Vernier Dials a day. That is why it is possible to offer this high-grade dial at the wonderful price of 2/6.


The mechanism is a special non-backlash design with a reduction ratio which makes fine tuning easy without becoming tedious.

Obtainable from all wireless dealers in beautifully finished plain black or lovely grained mahogany bakelite.

# VIRE

Nelson Street Works, London, N.W.1 

THE ULTRA SHORT WAVE STATIONS
THIS SEASON



12/6 Postage 9d. extra.

C.O.D. or P.O.

Delivery return.

THE S.R.S. ULTRA SHORT WAVE UNIT

Enables any valve set of any description to immediately receive the whole ultra short wave band, 5 to 100 metres.

Proof of LESS FOR "A.W." SETS.
Efficiency No set alterations. No complications.

Send for special leaflet, ref. U.S.1.

Send for special leaflet, ref. U.S.I.

SPECIAL S.R.S. ULTRA SHORT WAVE COILS NOW READY FOR THE MULLARD "S.G.P.3" REGEIVER Providing definite H.F. amplification on the lowest wavelengths, and reception of the world's short wave stations absolutely guaranteed,

ALSO, OF COURSE, WORLD FAMOUS S.R.S. ULTRA SHORT WAVE COILS

FOR The Criginal Cossor "Melody Maker,"
The Fissen "S.G.3," etc.

Send for free leaflets and advice on whalever type of

Send for free leaflets and advice on whatever type of set you have. STONEHOUSE RADIO SUPPLIES

STREET, FAMOUS DEVON DEV

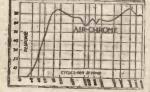
Please Mention "A.W." When Corresponding with Advertisers

For maximum efficiency use the Ultra Air ChromeSpeaker Chassis in the

# MUSIC LOVER'S GRAMO-RADIO



Patent No. 295,625



The Remarkable Performance Curve of the Ultra Air Chrome Speaker.

The relative dimensions of the two diaphragms employed in the Ultra Air Chrome Speaker are scientifically calculated to secure uniform frequency response unequalled by any other system of sound reproduction yet used for the reproduction of broadcast radio or gramophone records

#### CHASSIS PRICES

OVERALL DIMENSIONS

Type L 12"×10"×3\frac{1}{3}" 42/
Type K 14"×14"×5\frac{1}{3}" 52/
\*Type F 18"×23"×5\frac{1}{3}" 84/
Type J 24"×24"×6\frac{1}{3}" 105/
\* Type F 1sthat used by Mr. Percy W. Herrietts
the Wireless Construction All-Electric Gramophone

The Ultra Air Chrome Speaker is also available in attractive cabinet designs, Visit Stand No. 106 and Demonstration Room F at the Radio Exhibition.



# VARIETIES

and every one a sure aid to perfect contact

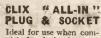


CLIX HOOK TERMINAL.

Ideal for speedy connection and sure contact. Lead coated for L.T., Nickel-plated for H.T. Red and Black ... 2d.

SPADE TERMINAL.

Fits all sizes of screw terminals. Lead coated for L.T., Nickel-plated for H.T. Red and 2d,



Ideal for use when complete Insulation is essential. Better than a screw terminal and cheaper. Black.

Price complete
Flex Portion, 4d.
Panel Portions Engraved.

#### CLIX-LOX WANDER PLUG

Adjustable to fit any socket. A turn of the insulator locks it. Special short insulator. Red, Black and 21d.



#### CLIX CONNECTOR.

A completely insulated wire link. A neat and sure method of connection in extension  $4\frac{1}{2}d$ .



CLIX WOOD SCREW SOCKET

For baseboard for wall mounting wherever plug and socket contact is desired. Red and Black With Ring Tag 2½d.



#### CLIX PARALLEL SOCKETS

For use with parallel plugs or standard valve and coil 1d. sockets: With locknut. 1d. With locknut and engraved safety shoulder. Rei 11d. and Black ... 12d.

# CLIX

The Cure for Clicks!

Bad contacts account for unwanted noises. Get rid of them
by using "Clix."

## STAND 261 OLYMPIA

LECTRO LINX LTD. 254 Vauxhall Bridge Road, London, S.W.1 TREBLE-DUTY
TERMINALS

Cheap—efficient—safe! Makes five different connections, holds securely spades, pins, eyes or plain wire—and, with the names clearly marked on top, minimises wrong connections. Terminal T2LC, price 4½d. each; with plain top, T2LN, price 3d. each.



Collects and retains all available moisture—improves with age—immune to atmospherical conditions—that is the Eelex "Earth." Supplied with 9 ft. of rubber-covered wire, and connector, for 5/6 each. Postage 9d.



of Standardised Connections. Specially designed to meet every requirement of the enthusiast. All parts are interchangeable—made with coloured sleeves, and they cost but 2d. each.

Write for Illustrated List J 80

# J. J. EASTICK & SONS

"Eelex House," 118 Bunhill Row, Moorgate, London, E.C.1

Clerkenwell 9282-3-4

Stands 272 & 3 at Olympia

# of a Century's Standing

ANY RADIO MATERIALS specified or advertised in this or other publication supplied at the prices quoted therein. SPECIAL CASE PRICES will be given whenever possible, whatever the value of the order



ensure your getting FREE COPY.

RECOMMENDED RECOMENDED RECOMMENDED RECOMMENDED RECOMMENDED RECOMMENDED RECOMMENDED

We pay all postage on orders over 575 in value, so you gurchase at most favorable prices from an extensive stock, as though our premises were in your neighbourhood. (Value 575 and under, 24. per 1; for packing, etc.)

World "Miscellaneous Columns.

RELIABILITY

WIRELESS



Always the Centre of Radio Activities

# YDRA alone makes "all-from-the-Mains Radio"

SAFE & SURE & SATISFACTORY

Buy an eliminator that incorporates HYDRA, and you can be sure the maker "knows his job"—knows that HYDRA are the condensers that make all-from-the-mains radio a practicable proposition:

You will get smooth, silent current, you will get accuracy, and above all you will be sure of safety if you insist upon see-



insist upon seeyour eliminator.

BEFORE YOU BUY AN ELIM-INATOR.

"HAS IT GOT **CONDENSERS?** 

Write for names of manufacturers who standardise HYDRA in their Mains Units

LOUIS HOLZMAN 37 Newman St., London, W.1

TELEPHONE - - MUSEUM 2641

## 450 MORE RADIOGRAMS

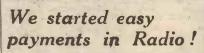
IT is reported that within 5 kilometres of the German-Polish frontier the German authorities have vetoed the use of wireless receiving apparatus in view of the political propaganda broadcast by the Polish stations. Former possessors of licences have been warned that all apparatus must be immediately dismantled.

According to a North German wireless journal, tests carried out by the new Oslo high-power station on 1,072 metres were recently picked up. Transmissions were made with a power of 7 kilowatts in the aerial and took place at midday and between 9.30 and 10.30 at night.

The organisers of the International Radio Exhibition in New York have offered a prize of 1,000 dollars for the best one-hour broadcast programme. The entertainment which secures the prize will be transmitted from a model studio specially constructed for the period of the exhibition.

With the advent of the Servicio Nacional de Radiofusion, a broadcasting organisation controlled by the Spanish State to take over and develop the present system, some seventeen transmitters will eventually operate in that country. Roughly speaking, in the matter of listening licence, the possessor of a crystal set will only pay the small amount of 2s. 8d. per annum; of this sum the Post Office authorities will retain 10 per cent. for administrative costs. A tax is also collected on valve receivers.

The new high-power Prague transmitter has started testing. As its ultimate power will be 60 kilowatts; the Czecho-Slovakian programmes will be easily picked up in the United Kingdom.



and we continue to provide sets, components, and acces-sories on generously deferred payments.

For example:

Cossor 1930 3-Valve 16/-Kit ...

Cossor 1930 3-Valve All Mains Kit ...


Ccssor 1930 2-Valve All Mains Kit ... 19/3 Mullard "Orgola" 14/6

3-Valve Kit Including Oak Cabinet. Valves extra. New Osram Music 16/6 Magnet Kit

DELIVERED on PAYMENT OF FIRST INSTALMENT Write now for List No. 18 containing prices and terms of EVERYTHING RADIO.

Including Vaives and Cabinet

New Times Sales Co., 56 Ludgate Hill, London, E.C.4



Apart from the wenderful "Three readings on
one dial" feature that so sensationally
placed the Wates Meter in the forefront of
measuring instruments, the subsequent proof
given under every working condition of its truly
remarkable accuracy and dependability has shown
even more the sterling value of this instrument.

In use it is a revelation! Volts, L.T. and H.T. and milliamps on one dial. Valve consumption adjusted to a minimum.

Handsome crystallised black finish. Clearly engraved dial. Substantial fittings. Strong leads. Fully guaranteed. Supplied separately or with attractive case as illustrated 2/6 extra, by post direct or from Halfords Stores, Currys Stores and all Radio Dealers.

Readings;
0-150 volts.
0-6 volts.
0-30 milliamps.
Resistance: 5,000 ohms.
Case 2/6 extra.

THE STANDARD WET BATTERY CO., Dept. A W.

Price

Resistance: 3,000 ohms. 1834-188 Shafterbury Oase 2/6 extrs. Avenue, London, W.C.2 Stand No. 57, Radio Exhibition. Olympia, alvo demo strated at 7 Beaconvileid Terrace, West Kenvingt (first road on left of main entrance of Olympia)



Improve your Set See Advertisement on pa e 445

## OUR BLUEPRINT SERVICE

Constructors of receivers described in this journal should make full use of our Blueprint Service and avoid all risk of failure.

BLUEPRINTS  of "Amateur Wireless Magnetic Market	taining des be obtained, post free
to "Wireless Magazine " sets.  All Post Free	or = m.pr.
CRYSTAL SET (6d, each) A Daventry-Local Crystal Set	1
ONE-VALVE SETS (1s. each	AW18
Reinartz One The A.1	WM 12
TWO-VALVE SETS (1s, each	WMt5
TWO-VALVE SETS (1s, eacl East to West Short-wave Two (D, Trans) 1929 Favourite Two (D, Trans) Loud-speaker America Two Talisman Two (D, Trans) Hyper-selective Two (D, Pentode) Meteor Two (D, Trans) Continental Two (D, Trans) Stay-put. Two (All-AC, D, Trans) Ether Ranger (D, Trans)	AWISO AWISO
Loud-speaker America Two	AW190
Hyper-selective Two (D, Pentode)	AW198 AW198 WM114
Clipper Two (D, Trans)	WM13
Stay-put. Two (All-AC, D, Trans)	WM13: WM14: WM15: WM150 WM160
Ether Ranger (D, Trans)	WM156
THREE-VALVE SETS (1s, 6a All-Britain Three (H.F., D, Trans) Bantam Three (D, RC, Trans) Listener's Three (HF, D, Trans), price 4d., free with copy of "AW" The Binowave Three (D, RC, Trans) 1020 Favourite Three (D, RC, Trans) Local and Continental Three (HF, D, Trans) or D, RC, Trans) Broadcast Three (SG, D, Trans) James dual-range Three (HF, D, Trans) All-wave High-mag, Three (HF, D, Trans) Knife-edge Three (D, RC, Trans) Knife-edge Three (HF, D, Trans) Standard Coil Three (HF, D, Trans) Standard Coil Three (HF, D, Trans) New Year Three (SG, D, Pentode) The Q3 (D, RC, Trans) Lodestone Three (HF, D, Trans) Simple Screen Three (HF, D, Trans) Dynamic Three (AC—SG, D, Trans) Simple Screen Three (HF, D, Trans) Simple Screen Three (HF, D, Trans) Simple Screen Three (HF, D, Trans) Short-Wave Link (D, RC, Trans) Binowave S.G. Three (SG, D, Trans) Brookman's Three (SG, D, Trans) Brookman's Three (SG, D, Trans)	ch) _
All-Britain Three (H.F., D, Trans) Bantam Three (D, RC, Trans)	AW158 AW160
Listener's Three (HF, D, Trans), price 4d., free	AW160
The Binowave Three (D, RC, Trans)	AW172
1929 Favourite Three (D, RC, Trans)	AW179
or D, RC, Trans	AW189
James dual-range Three (HF, D, Trans)	AW192
All-wave High-mag. Three (D, 2 Trans) Knife-edge Three (D, RC, Trans)	AW199 AW201
All-wave Screen-grid Three (HF, D, Trans)	WM110 WM117
Wide-world Short-waver (SG, D, Trans)	WM120
The Q3 (D, RC, Trans)	WM124
Simple Screen Three (HF, D, Trans)	WM131
At Home Three (D, 2RC)	WM141
Short-Wave Link (D, RC, Trans) Binowave S.G. Three (SG, D, Trans)	WM142 WM152
Fanfare (D; 2 Trans) Brookman's Three (SG, D, Trans)	WM157 WM161
FOUR-VALVE SETS (1s, 6d. e.	ach)
Overseas Short-waver (HF, D, 2 Trans) Clarion All-electric Three (SG, D, Trans, AC	AW133
Rectifier) Music-lovers Gramo-radio (SG. D. RC. Trans.)	AW200 AW202
Touchstone (HF, D, RC, Trans)	WMIO
Standard-coil Four (HF, D, 2RC)	WM122
Short-wave Adaptor for Dominions Four	WM140
Music Player (HF, D, RC, Trans)	WM144
Arrow (SG, HF, D. Trans)	WM154 WM158
Rectifier) Music-lovers Gramo-radio (SG, D, RC, Trans.) Touchstone (HF, D, RC, Trans) Binowave Four (SG, D, RC, Trans) Standard-cuil Four (HF, D, 2RC) Dominions Four (2SG, D, Trans) Stont-wave Adaptor for Dominions Four The Drum Major (HF, D, RC, Trans) Music Player (HF, D, RC, Trans) Arrow (SG, HF, D, Trans) 1030 Monodial (2SG, D, Trans). All-electric Four (All AC—SG, D, RC, Trans)	WM162
FIVE-VALVE SETS (1s, 6d. ea	WM130
All-wave Lodestone Five (HF, D, RC, Push-	WM146
SIX-VALVE SETS (1s. 6d. each	
Chart wave Suner 6 (Suner het Trans)	AW671 WM106
AMPLIFIERS (1s, each)	44141100
"A.W." Gramophone Amplifier (3RC)	AW162 AW176
Gramophone Amplifier (3 v.)	AW187
Signal Booster (HF Unit)	WM128 WM132
MISCELLANEOUS (1s, each)	ASSY
H.T. Eliminator for A.C. (200 v. output) L.T. and H.T. Mains Unit (D.C.) Arcadian Lihen-diaphragm Loud-speaker (Full-	AW102 AW123
Arcadian Lihen-diaphragm Loud-speaker (Full-	W177A
D.C. Unit (HT) Short-wave Adaptor (1 v.)	W177A AW178 AW183 AW191 AW193
High-tension Battery Charger	AW191 AW193
Arcadian Lihen-diaphragm Loud-speaker (Full- size).  D.C. Unit (HT) Short-wave Adaptor (1 v.) High-tension Battery Charger Mains Unit for S '8 Valves Scratch filter (6d.) Simplest H.T. Unit (1/-). H.T. Unit for A.C. Mains Lodestone Loud-speaker James H.T. Unit for D.C. Mains Two Ampere Low-tension Unit A.C. Mains Amplifier A.C. Mains Unit for All-wave Lodestone Five H.T. Unit for A.C. Mains	AW195
H.T. Unit for A.C. Mains	WM125
James H.T. Unit for D.C. Mains	WM133
A.C. Mains Amplifier	WM149
H.T. Unit for A.C. Mains	WM159
FOU MOLL OLIG	٠
Arcadian Portable (SG, D, 2 Trans) with linen-diaphragm loud-speaker (half scale)  £5.5.0 Portable (D. Trans)	77 1/6
Talisman Portable (D. Trans) Holiday Portable Three (D. RC, Trans) Wayfere Portable (Supershet) Wayfere Portable (Supershet) WM	81 1/6 84 1/6
Holiday Portable Three (D, RC, Trans) AWI Wayfarer Portable (Super-het) WMI	30 1/6
Wayfarer Portable (Super-het)	45 1/6
Enchanter Portable (2HF, D, RC, Trans) WM1	50 1/6

When ordering Blueprints please send Postal Order NOT STAMPS

AMATEUR WIRELESS

58-61 FETTER LANE LONDON E.C.4

27 & 28a, LISLE ST., LONDON, W.C.2

Come to LEICESTER SQUARE TUBE.

Spring V. ho 27 & 28a, LISLE ST., LONDON, W.C.2

Come to LEICESTER SQUARE TÜBE.

This address is at the back of Daly's Climax L.F., H.F. Choke, Battery Switch, J.B. .0005, J.B. Theatre. Phones: Gerrard 4637 and 2821.

WE ARE OPEN GOSSOR; MULLARD, MARCONI, ETC.

ALL DAY SATURDAY

ALL DAY SATURDAY

ALL DAY THURSDAY

MOLLARD, Spring V. holders, Combined Wave Coil, Permacore L.F., H.F. Choke, Battery Switch, J.B. .0005, J.B. .00035, .0003 and 2 meg., holder, .0001 fixed, panel brackets spades, 8 pluss, Flex, Links, 4 engraved terminals, Base-back, all screws. Aluminium panel ready drilled. Grid Bias, Handsome American Type Cabinet, hinged lid, 3 Mullard Valves. Biue Print. MARCONI, ETC. ALL DAY SATURDAY ALL DAY THURSDAY ALL DAY EVERY DAY Hours 9 a.m. to 8p.m Sat. 9 a.m. to 9 p.m. Sunday morning 11-1

Splendid 3-VALVE LOUD-SPEAKER SETS MELODY READY TO In Handsome Cabinet. Receives London 5GB, 5XX, and many Conti-nental Stations. Many testimoni-

NO COILS TO CHANGE. SWITCH ON—THAT'S ALL
MULLARD MASTER 3 STAR CIRCUIT (simplified)
Jack Hobbs, Esq. | Complete in Cabinet as

shown (hinged lid) 2 L.F. (Musical Comedy Star) Transformers, 3 Dullemitter Valves (2-v.), Slow Motion says: "Please supply me

DARIO VALVES 5/-; MULLARD 19/- EXTRA.
THE WORLD'S FINEST VALUE IN SETS.
Strictly in rotation. Not C.O.D.

SENSATIONAL OFFER IN LOUL SPEAKER SETS (not Parts)
DE LUXE MODEL

READY TO In Handsome Cabinet Receives Lon-do n, 5GB., 5XX & many Continental Stations. Mullard



Circuit
Simplified
No Colls TO CHANGE
JUST SWITCH ON—THAT'S ALL
MULLARD MASTER 3\* CIRCUIT
This new and wonderful set must appeal to Young and old, amateur and experimenter—in fact, EVERYBODY IE AS Y SET IN CABINET. 3 valves, 100 volt
E AS Y SET IN CABINET. 3 valves, 100 volt
TERMS (as above), Cone Cabinet Speaker, aerial equipment.

READY TO USE.
10/- FIRST PAYMENT and 12/6
NO REFERENCES. Flat or householder send for form.

READY TO USE.

THE

CASH PRIC

EASY TERMS OVER \$5 ON Kits of Parts, Sets, etc. Eliminators, Speakers.
TO SAVE TIME PLEASE MAKE OUT A LIST OF GOODS YOU REQUIRE



HANDSOME OAK LOUD SPEAKER CABINETS  $\frac{13 \times 13}{\times 6} \frac{12}{1} \frac{1}{1/3}$ 

LATEST BLUE SPOT UNIT

LAIESI BLUE SPOT UNIT 66%. 4 pole. 12 months guarantee. GABINET, CHASSIS, CONE & BLUE SPOT 35/11 The Lot Carr. NETT 1/3 NOT C.O.D. NETT 1/3 NOT C.O.D. 1/3/6; POwer, 60-v., 13/6; 100-v., 13/6; 100-v.

STILL GOING STRONG ARD "MASTER 3 STAR' (Original Components)

ALSO

THE OLD 10/6, 12/6, 15/-. S.G. 22/6. Pentode 25/-. COSMOS A.C. VALVES ORIGINAL COSSOR

MAKER

Kit of parts with AF3, splendid wound coil, American Cabinet, 3 Cossor valves, high-grade panel and strip, all terminals, nuts, screws, etc. Wiring diagrams all teri screws, diagram. OF FIRST 10/ 12 further month-15/9 ms Payment Or cash quotation on request. EITHER OF ABOVE ON EASY TERMS

#### KNIFE-EDGE THREE

A.W., Sept. 21/29 (Mr. Reyner)
First Selection
10 0005, 00035,
1400 ohms, Wearite
Coil, 15/-, 3 Lotus
holders, 0003 S/P
ligr. 2 meg. do.,
n.R.C. Unit, Lewcos
16 7/6, Igranie 6-1
17/6, Blugin P.P.
ch, 4 B.L. Terminals,
Brackets, Igranie
et.

al £3-13-9

(Mr. Reyner)
Second Selection
Cornond 400 ohms, "Q"
Aerial (any good make in the stock)
Aerial (any good make in the stock)
15/-, 3 Sprung
Valve Holders, T.C.C.
Switch, H.F. Choke (any good make about 5/-).
Igranie 6-1 17/6, 4 Engrayed
Terminals,
Brackets, Formodenser
Total £2-19-6 First Selection

O005, 00035,
Lissen 400 ohnis, Wearite

'Q'' Coil, 15/-, 3 Lotus
valve holders, 0003 8/P
Dubilier, 2 meg. do.,
Lissen R.C. Unit, Lewcos
Choke 7/6, Igranic 6-1
L.F. 17/6, Bulgin P.P.
Switch, 4 B.L. Terminals,
P.L. Brackets, Igranic
Pre-set.

Total £3-13-9

For 1/- extra WITH ABOVE PARTS
YOU CAN BUY
Ebonite Panel 16 by 8,
2 Strips, Tube, Wire,
Flex, Plugs, Spades, 16 by
10 Baseboard, 2 4-in.
Dials, Not C.O.D.

KNIFE-EDGE 3 EASY TERMS

Set of parts, Panel, Sundries, Handsome Gabinet, 8 Mul-lard Valves, Large Capacity H.T., suitable L.T. (2 volt), Blue Print, Oak Cabinet Cone Speaker.

WITH ABOVE PARTS
YOU CAN BUY
Ebonite I'anel 16 by 8,
2 Strips, Tube, Wire.
Flex, Plugs, Spades, 16 by
10 Baseboard. 2 4-in.
Dials. Not C.O.D. 16/8

For 2/6 extra

First Payment & 12 further Monthly Payments of 16/8

#### DARIO VALVES (1930 Models)

TWO .VOLTS TWO .VOLTS
Universal, 1 aunp. 5 6
Resistron, 1 amp. 5 6
Super-power, 15
amp. ... 7,6
Hyper-power, .3
aunp. ... 9 6
Pentodion, 3 amp. 18/6 FOUR VOLTS
Universal, .075 amp. 5/6
Resistron, .075 amp. 5/6
Super H.F., .075
amp. ... 56
Super-power, .1 amp. 7/6
Hyper-power, .15
amp. ... 9/6
Pentodion, .15 amp. 18/6
Post 3d. (3 free)

KITS OF PARTS FOR ALL Cash quotation 25/

# OFFER SCREENED THREE

THE
LATEST
OSRAM

MUSIC

MAGNET

MOSCIE TEASY

TERMS
14/11

First payments and 12 month-ly payments of 14/11

No references required for Easy Terms. Find or House-holder wend for form

CLARION ALL-ELECTRIC PRINCIPAL ITEMS ENUMERATED HERE
FULL QUOTATIONS GIVEN-POSTAGE UNDER 7,6.

... 10/6

... 10/6 6/6

"Amateur Wireless and Radiovision." Price Threepence. Published on Thursdays and bear-Ihreepence. Published on Ihursdays and bearing the date of Saturday immediately following. Post free to any part of the world: 3 months, 4s. 6d.; 6 months, 8s. 9d.; 12 months, 17s. 6d. Postal Orders, Post Office Orders, or Cheques should be made payable to "Bernard Jones Publications, Ltd."

General Correspondence is to be brief and written on one side of the paper only. All sketches and drawings to be on separate sheets. Contributions are always welcome, will be promptly considered, and if used will be paid for. Queries should be addressed to the Editor, and the conditions printed at the head of "Our the conditions printed at the head of "Our Information Bureau" should be closely observed. Communications should be addressed, accord-ing to their nature, to The Editor, The Adver-tisement Manager, or The Publisher, "Amateur Wireless," 58-61 Fetter Lane, London, E.C.4.



RADIO BARGAINS

NEW OCTOBER SALE LIST

ELECTRADIX RADIOS 218, Upper Thames St., LONDON, E.O.4.



## **ASK FOR** EPOCH TRICKLE CHARGERS

The lowest in consumption. The highest in output. The most compact. No "no-load" consumption.
Charges 2, 4 and 6 volt accumulators independently.
Many other valuable features.

Output 0.6 amps. Type 605. Type 610. Output 1.2 amps. (Incorporating Westinghouse Rectifiers) Type 610.

EPOCH RADIO Manufacturing Co., Ltd., 3 Farringdon Avenue, E.C.4

# SAVE YOUR ACCUMULATORS

Singuers tell you the exact state of your accumulators and warm you when they need recharging; you can't foot a Singuer! Just drop them in and leave them to it. They last for ever.

If per carton from most dealers or 1/3 post free from actual makers;

FIDDIAN BAWTREE & CO., Oakhill Road, Sutton.

REPAIRS

Any make of LF. Transformer, Loud-speaker or Headphones repaired and dispatched within 48 HOURS—TWELVE MONTHS' GUARANTEE with each repair. 4/- Post Free.

Terms to Trada

TRANSFORMER REPAIR CO.
"Service" Dept.
214 High Street, Colliers Wood, London S.W.19

Radio programmes are broadcast in Canada by eighty-seven stations. Thirteen of these belong to the Canadian National Railways.

EAJ13 (Radio Catalana, Barcelona), which has been closed down for some weeks, has now resumed its transmissions. Although a wavelength of 268 metres was allotted to this Spanish station, its broadcasts at present will be found on about 275 metres, between those of Turin and Konigsberg, with which it causes interference.

PLE (Bandoeng, Java) is to be heard almost daily between 1 and 2 p.m. and 6 p.m. On Tuesdays between 2 and 3 p.m. a concert of gramophone records is broadcast. The call is: "Hier Bandoeng, PLE Radio Laboratorium," and the announcement is given in both Dutch and English.

### CARE OF THE H.T.

HOSE who take an interest in effecting the greatest economy in connection with H.T. should read an interesting booklet which has just been issued by Messrs. Siemens Bros. & Co., Ltd., of Woolwich. This is called "Inside Knowledge on the Correct Use of Radio Bat-, teries," and explains just how to choose and use an H.T. battery. It can be obtained free on application by AMATEUR Wireless readers upon mention of this

Burton's Olympia Stands.- In Messrs. C. F. & H. Burton's advertisement in last week's issue the stand numbers were given incorrectly owing to a printer's error. Messrs. Burton's stands at Olympia are, of course, Nos. 36 and 37.

During the period of the Radio Exhibition, Messrs. F. A. Hughes & Co., Ltd., have arranged a special demonstration of Bluespot loud-speakers and units at Maclise Mansions, Addison Road Station, Kensington, W. An invitation is extended to all AMATEUR WIRELESS readers to pay a visit and inspect the Bluespot range.

A handy leatherette case with a celluloid window, designed to hold a wireless licence, has been marketed by Rex Patents Co., Rex Works, Park, Road, Kingston-on-Thames. This case is particularly handy if it is desired to carry the licence in a portable set, as is convenient in view of the new G.P.O. regulations regarding the licensing of portables.



#### PREPAID ADVERTISEMENTS

Advertisements under this head are charged THREEPENCE PER WORD, minimum charge THREE SHILLINGS.

THREE SHILLINGS.

DEPOSIT SYSTEM

As the Publishers cannot accept responsibility for the bona fides of advertisers in this publication, they have introduced a system of deposit which it is recommended should be adopted by readers when dealing with persons with whom they are unacquainted. It is here explained. Intending purchasers should forward to the Publishers the amount of the purchase money of the article advertised. This will be acknowledged to both the Depositor and the Vendor, whose names and addresses must necessarily be given. The deposit is retained until advice is received of the completion of the purchase, or of the article having been returned to and accepted by the Vendor. In addition to the amount of the Deposit, a Fee of 6d, for sums of £1 and under, and 1s. for amounts in excess of £1, to cover postage, etc., must be remitted at the same time. In cases of persons not resident within the United Kingdom, double fees are charged.

The amount of the Deposit and Fee must be remitted by Postal Order or Registered Letter (Gheques cannot be accepted), addressed to

"Amateur Wireless," Advertisement Department.

'AMATEUR WIRELESS,' ADVERTISEMENT DEPARTMENT, 58/61 FETTER LANE, LONDON, E.C.4.

EARN MONEY AT HOME by becoming a proficient Showcard Writer. We train you by post and sell your work through our specialized Sales Department. Show Card Service, Ltd., Hitchin.

# That book you want

POYLES can supply it. Unsurpassed stock of books on all Technical subjects and Applied Science. '1,250,000 of the best books on all subjects classified into twenty-five Departments, each of which issues its own catalogue. If unable to call and examine the carefully classified departments, write for Technical and Applied Science Catalogue (free), mentioning requirements and interests. Books sent on approval to any part of the world.

INSTALMENT PAYMENTS can be arranged if desired

(Gt: Britain only)

Books Purchased—A single volume up to a library

# FOYLES FOR BOOKS

Charing : Cross Road, London, W.C.2 (Gerrard 9310)

## SUPER-MICROPHONES



SUPER - MICROPHONES

New, highly sensitive, made on the latest principle, a variety over all other types; will pick up whispered words from a distance of several yards, also strongly amplify and transmit speech and music over a distance, threugh Loud-speaker or Headphones. Splendid instruments for making Detectaphone, Deaf-aid, Loud-speaking Telephone, Announcements through Loud-speaker, Amplifier for Crystal or Valve Scts, Electric Sound Detector, Experiments. No other Microphone of tector, Experiments. No other Microphone of the connecting Super-microphone of Radio Headphones, Loud-speaker, Valve Set, or Valve Amplifier.

SMALL 10 OHMS EARPIECE

for use with Super-microphone to Radio Headphone, the cit im 3-tt, sitk connecting cord fitted. 6/
Full Directions for use of Super-microphone for many pur-

Full Directions for use of Super-microphone for many pur-poses and Diagrams of connections free,

FREDK, ADOLPH, Actual Maker, Phone: 27, Fitzroy Street, London, W.1. MUSEUM 8329

WE SPECIALISE IN CABINETS

Solid Oak American Type. Open Top Cabinets. Well made and highly polished. Complete with Baseboards.

12 in. x 8 in. x 8 in. 98 10 in. x 8 in. x 8 in. 10/6

14 in. x 8 in. x 8 in. 9/6 16 in. x 8 in. x 9 in. 10/6

18 in. x 7 in. x 10 in. 12/6

Postage and packing 1/3 extra.

Solid Oak Cone Speaker Calinets, Fretted Fronts (12 in. x 12 in.)

12/6, postage 1/3. W.C.R.S. Cone Unit for above, complete 8/11.

SEND NOW FOR NEW BARGAIN LIST, FOST FREE.

Sent C.O.D. it desired.

WEST CENTRAL RADIO SUPPLIES

259 Gray's Ina Road. King's Cross, London, W.C.I.

# Build your own Dry Batteries

We supply super capacity Dry Cells and all parts for building your own dry battery at home. This is the best and cheapest form of H.T. yet offered. Super Capacity Cells, each 1.5 volts 22 milliamps, 3/8 per doz. Send 1½d, stamp for Booklet: "How to Build a Dry Battery at Home" to—
THE LEYTON BATTERY CO.
305 Church Road: Leyton, E.10

Leyton, E.10

## OUR BLUEPRINT SERVICE

Constructors of receivers described in this journal should make full use of our Blueprint Service and avoid all risk of failure.

Amateur Wireless Availableuntil Saturday,


**OCTOBER 5, 1929** 



Dubilier Condenser Co. (1925) Ltd.. Ducon Works, Victoria Rd., N. Acton, London, W.3

The newly designed frame of the Marconiphone Octagon...now reduced from 39/6 to 30/-. The original style is still obtainable.

# Now reduced to 30/-!



# ... this famous Cone Speaker

ALREADY in thousands of homes the Marconiphone Octagon ACone Speaker has won a splendid reputation for first-class, thoroughly reliable service. Delighted listeners declare it the equal of speakers costing far more; every kind of programme — music, speeches, entertainments — is reproduced with full power and rare delicacy of tone.

And now the Octagon is still lower in price! Today 30/buys this cone speaker — made by experts of world-famed skill and experience, and with the name "Marconi" as a guarantee. It has, too, a newly designed front; or you can have it in the old style if you prefer.

Excellent volume is obtained with a two or three valve receiver, and a much stronger input can be taken without saturation. The ingenious mounting enables the speaker to be placed on a table or on the receiver at two different angles, and also allows it to be hung from a picture rail or hook.

Any dealer will be pleased to demonstrate the Octagon to you; ask him today. If you do not know of a dealer near you, write to the Marconiphone Company Limited, 210-212 Tottenham Court Road, London, W.1.

See the Marconiphone Stands at Olympia, Nos. 79 to 84.



# MARCONIPHONE Loud Speakers