LARGEST RADIO CIRCULATION IN THE WORLD

Dular Every Thursday PRICE reless

No. 428. Vol. XVII.

INCORPORATING "WIRELESS"

August 16th, 1930

3d.

SPECIAL NUMBER COUPLING DEVICES



SPECIAL FEATURES THIS WEEK

QUALITY QUERIES SEPARATING THE STAGES.

THE SET OF THE FUTURE By Capt. P. P. Eckersley, M.I.E.E.

THE B.B.C. TO-DAY. MORE ABOUT THE "A.P." TWO






Sold by all Wireless Dealers

MADE ENTIRELY IN ENGLAND. REDUCED PRICES

The following types of OSRAM VALVES are REDUCED IN PRICE as shown, the reductions becoming operative immediately.

	TYPES	OLD PRICES	NEW PRICES		TYPES	OLD PRICES	NEW PRICES
Osram	H.L. 210			Osram	P. 2		
"	H. 210			55	P. 240		_
**	L. 210			,,,	P. 425	15/-	136
. ,,	H.L. 410			5.9	P. 625		
,,	H. 410	10/6	8/6	39	P. 625A		•
,,	L. 410				,		
,,,	H.L. 610				S. 215	2215	1
,,	H. 610			\$9	S. 410	22/6	20/-
,,	L. 610 /			,,	S. 610		
	·			Osram	P.T. 240)		
	D 315 .			99	P.T. 425	25/-	226
Osram	P. 215		10	59	P.X. 4		
**	P. 410	12/6	10/6				
**	P. 610	•		59	P.T. 625}	30/-	276
		Prices app	ly only in Great	Britain and	Northern Ireland		•



Scientific Adviser : SIr OLIVER LODGE, F.R.S. Chief Radio Consultant : CAPT. P. P. ECKERSLEY, M.I.E.E. Editor: NORMAN EDWARDS.

Technical Editor: G. V. DOWDING, Associate I.E.E. Assistant Technical Editors: K. D. ROGERS, P. R. BIRD, G. P. KENDALL, B.Sc., A. JOHNSON RANDALL

NO ESCAPE-THE "SCOT'S" TWO-TOURISTS' TAXES-HEEL OF ACHILLES-

NEW FRENCH STATION-TOPPING UP-PLUGGING-IN AND ON-MORE THEORY-

Portable Aboard.

TWO adventurous friends of mine went to the Broads for a few weeks' residence on a motor-boat. They issue a note about the portable receiver used as a marine appliance.

Don't take it unless you are prepared to employ a master stevedore constantly to "trim ship." Shift it two inches from metacentre and all the crockery in the cuddy can be heard avalanching! Move the suitcases to get at the petrol, and the craft takes a list to Norwich or Yarmouth. Before one of you goes ashore for "gaspers" or milk, everything must be re-balanced.

The whole thing depends, however, on the relative proportions of boat and receiver. I am writing of a boat which in a good light can be seen to be the larger.

No Escape.

PROFESSOR at Cornell University, U.S.A., has demonstrated an apparatus which, he says, will enable the deaf to hear with their teeth. He appears to have directed his inventive genius in this direction so that not even the afflicted may escape radio and the talkies.

Nay, he goes further, and claims, doubtless with a fiendish chuckle, that his little plaything will render audible sounds which can hardly be heard by a person with normal ears. I think that he ought to pull himself up and think of the Hereafter!

The "Scot's" Two.

THIS is a new set, details of which have been communicated to us by M.H.M. of Edinburgh. As will be seen, M.H.M.'s claim that "'The Economy' Three hasn't an earthly with this," is fully justified. All you need is: "One coil (size immaterial). two valves, one transformer, 0.003 fixed condenser, a 2-meg. grid-leak, 60-volts H.T. and a 10-ft. length of flex stretched across the room."

Our friend naively adds "Of course reception was from the local station only. We are roughly two miles away." diagram shows that the transformer has a core! Man, ye can't afford a luxury like that! And why be so free with the coil? Look! Make it a wee sma' yin!

To All Concerned.

THIS is a note for J. N. (Durham) and readers in general. Much as I appreciate the bloodhound keenness with which you all follow my Notes, it is not possible for me to discuss jokes

THE PROGRESS OF POPULAR -- -- WIRELESS Largest Circulation of any Wireless Journal For some time past the displayed headline on our front cover has been "Highest Radio Circulation in the World." This claim is amply justified by the following net sales certificate just issued by our Auditors for the first six months of the current year. As the pioneer of popular broadcasting journals, "Popular Wireless" has never looked back, having held the confidence of a large army of regular readers and advertisers. Below we print a copy of the Certificate we have received from our Auditors: 3, Frederick's Place, Old Jewry, London, E.C.2. 30th July. 1930.

3, Frederick's Place, Old Jewry, London, E.C.2. 30th July, 1930.

To the Chairman and Directors of
The Amalgamated Press, Ltd.,
Fleetway House, E.C.4.
Gentlemen,—We have examined the
books of the Company, and certify that
the average net sales of "Popular Wireless" for the six months ended 30th June,
1930 (after deducting all unsold conies 1930 (after deducting all unsold copies during that period, and exclusive of free and voucher copies), were 110,377 copies

per issue. We are, Gentlemen, Yours faithfully, (Signed) Price, Waterhouse and Co.

We are, Gentlemen, Yours faithfully, (Signed) Price, Waterhouse and Co. Our readers will be interested to know that our Autumn and Winter plans are now well in hand, and that we have many interesting features in preparation which will attract wide attention among amateurs during the forthcoming months. The first issue of the "Popular Wireless" special Exhibition Numbers will be actually on sale September 18th, and the succeeding two issues will also be devoted to a comprehensive and pictorial review of the Exhibition at Olympia. Readers should keep a look-out for these special numbers, which will prove an invaluable guide to all the leading Stands at Olympia. POPULAR - WIRELESS NET SALES 110,377 COPIES PER ISSUE

cracked a month ago. The squib either goes bang or is best forgotten! I have most human weaknesses, but I never explain the joke in a joke. However, J. N., between you and me and the "poste" you are correct.

The G.E.C. Works-and Plays!

THE spirit of Ariel flew to Coventry and hovered over the 150 acres estate full of nice houses and gardens which G.E.C. rents to its staff. Then it swooped down and entered the works just in time for a demonstration of the "Osram Music Magnet Four," a fine set which is almost capable of building itself.

A run round the works followed, a fascinating experience because everything is done in the modern way. When I recall some of the dingy, ill-lighted, soul-destroying holes in which I spent some of my shining youth I feel that the world is progressing!

Real Welfare.

BUT the most pleasant sight was that of the playing fields, tennis courts, and golf course, all of which are run by the employees themselves, in their own way, for themselves. Too often I have seen this sort of thing spoiled by managerial interference from behind the arras and I am glad to learn that at Coventry this flaw does not exist: the G.E.C., in common with many other large firms, has grasped the fact that welfare work is doomed to failure, and can be positively harmful, if it robs the subjects of their natural sense of independence as human individuals. A fine firm and lucky workpeople!

Interesting Event.

LTHOUGH this is not a society page, in the "social" sense of the word, it seems a fitting place to record the advent of Miss Maria Elettra Helena Marconi, the daughter of the Marchese Marconi and his Marchesa, the former Countess Bezzi-Scali. Congratulations to all three

The little lady is lucky to have such an interesting and distinguished papa, although no doubt she is at the present time far more attracted to her little toes. Her godmother is Queen Helena of Italy and she was baptised on July 30th at the Odescalchi Palace at Civita Vecchia, with sixty airplanes flying overhead!

(Continued on next page.)

RADIO NOTES AND NEWS.

(Continued from previous page.)

Taxes on Radio Sets of Tourists.

OU will bear in mind, of course, that the transport of a radio set into certain European countries for a holiday will cost you gold dust. Talk about safe-guarding! These people certainly look after jolly old No. 1

Spain charges about half-a-crown for every 21 lb., which she does not hand back when the set is repatriated. And one has to take out a licence! Belgium, 12 francs for every few pounds, and France 22 per cent. on each set plus 6 per cent. if they are valued more than 700 francs and the leudspeaker is worth more than thirty shillings or so.

The Heel of Achilles.

JUST as an example of how pride goeth before a fall I may confess that a few days after boasting how promptly I had renewed my radio licence, I was heavily sat on by a tax collector's sleuth who discovered that my dog licence was about as useful as Old Moore's Almanack for 1927. A fair cop! And I went quietly. Drat that mongrel! He's such a part of the place that we take him for granted!

The Reverse Case.

WAS, however, luckier than M. Jules Gaillard, who was fined at Liverpool for using his radio set without a licence. According to the report which I received he said that his offence was deliberately committed as a protest against the B.B.C., because he had broadcast for 400 hours and they had not even thanked him. The magistrates thereupon remarked that such a protest was "like not taking out a dog licence because you have been swindled over the dog."

M. Gaillard's complaint is astonishing, but he ought not to forget that he had a splendid advertisement for his orchestra at the low rate of £2 and £3 3s. costs!

Another French Station.

T is reported from Paris that a company has been formed for exploiting a radio broadcasting station under the auspices of Branly, the famous scientist, to whom is generally attributed the invention of the

It is proposed to build the station some sixty miles from Paris, though it will be connected with a studio in Paris. station as at present planned will be of 12 kw. (antenna) power, and will emit short and ultra-short waves. By the way, I learn that the new Radio Paris is shortly to begin its trials.

This "Topping Up."

DEADLY silence in answer to my question about what it is you are afraid of in ordinary tap-water, that you so religiously use distilled, is at last broken by J. D. M. (Seaford), who suggests that any calcium carbonates (chalk, etc.) present would be converted to calcium sulphate and "probably be deposited on the plates of the accumulator and thus impede its action." As a theory that is fairish—fairish, friend!—though "probably" rether enoils it. However I have no doubt rather spoils it. However, I have no doubt that a veneer of calcium sulphate would upset the plates, though you do not mention

what is more important, namely, the. neutralisation of some of the acid. what are the facts?

Why Buy Distilled?

DICKING at random an analysis of ordinary water I found that chalk, etc., was present to the extent of 0.09 gramme per litre. Let us say, therefore, merely for argument's sake, that in "topping up" you use 50 cubic centimetres of water and that you "top up" twice a year. By the end of twelve months you will have put the enormous quantity of 0.009 gramme of calcium carbonate into your cell. In ten years you will have added no less than 0.09 gramme; nine hundredths of a gramme in ten years.

That is, unless you have changed your electrolyte once or twice during that period, in which case you probably have got rid of most of the calcium sulphate, too.

SHORT WAVES.

MONEY'S WORTH.

How to make sure of getting full value for ten shillings a year disbursed.

News comes of an agriculturist who is using his wireless loud-speaker set as a seare-crow, with satisfactory results.—"Birmingham Gazette."

"If we get loud speakers installed everywhere, the sound of the genuine human voice will become quite rare and refreshing by contrast," we read in the "Daily Mirror." It is rumoured that radio annonners have taken considerable exception to this summary dismirased from the human radio.

dismissal from the human race.

Gramophone Contest. She record entry.—" Daily Mirror."

" American multi-millionaire shoots him-self while listening-in," runs a headline. Well, we've always considered the English programmes bad enough

At the last moment one of an orchestra At the last moment one of an orchestra which was going to broadcast from a Continental station fell ill. A substitute was found and the broadcast began. The music was futuristic, but the substitute player struggled bravely along. In an interval, the player next to him whispered:

"The 'Aeroplane Suite' next."

"Oh, my hat!" said the substitute.

"I've just played that one!"

"It doesn't matter." said his friend.

"Listeners will never know the difference."

—" Wireless Weekly."

A scientist states that in a hundred years' time people will be picking up the wireless programmes that are being broadcast to-day. And yet some people still persist in going in for rejuvenation treatment.—" Humorist."

ទីលេខមាលមេលេមលែលលំបានលំបានសំណាយលេខការបានស្រី

A New Rectifier.

WE have received from its inventor, Mr. Hakon Rosenkilde, of Copenhagen, a letter about a new form of rectifier for which he makes some interesting and important claims. Owing to the patent aspect of the matter he is unable at present to give us a detailed description, but he tells us that it works on an electro-magnetic principle and is everlasting; that is, it has no part which, like the filament of a lamp, is consumable. Mr. Rosenkilde is of opinion that A.C. mains eliminators made on his plan will probably cost about £3; and, in addition, they will involve no renewal expenses.

Some Big Claims.

T is stated that this new device gives halfwave rectification and is so effective that very little smoothing is required in order to get rid of A.C. hum. It has no polarity. Connect your accumulator to it for charging and the rectifier looks after the polarity for you.

If these various claims are fully supported by performance it would seem that here is something new, and we await with much interest the publication of the details concerning it. I hope that Mr. Rosenkilde will let us into his secret as soon as it is protected.

Plugging In and On.

H. B. (Dowlais) wants to know how to arrange to have the loud speaker on a plug by means of which the set can be switched on and off, instead of having a switch. The usual stunt is to join the L.S. leads to a plug. The jack must have four contacts, two of which are to be inserted in the filament lead (in place of a switch) so that the insertion of the plug closes these contacts and "makes" the L.T. circuit. The remaining two contacts must be connected, one to H.T. (positive) and one to the plate of the last valve.

A Little Theory.

CONTRIBUTOR to the "North Western Daily Mail" alleges as follows: "High-frequency currents are not like ordinary electrical currents are not like ordinary electrical currents —they are far more penetrating." Well, well! It is still taught by professors of electrical engineering that H.F. currents are not so penetrating—I use the word because the "N. W. D. M." does, not because it is happily chosen—not so penetrating as direct current; but now the "skin effect" is in danger! No longer are we to believe that the H.F. current in a conductor confines itself to a thin outer layer! Eh?

More Theory.

THIS conclusion would be startling but for the fact that the exponent continues, "A small frame aerial, standing in the middle of a room, will receive currents that have penetrated the houseand perhaps a row of house—to get at it." This proverb clearly shows that we may stick to the "skin effect" belief undisturbed, because its attacker is not qualified for the job. H.F. currents cannot be trained to bore through rows of houses in search of frame aerials. If the "N. W. D. M.'s" expert thinks that radio communication is effected by means of H.F. bloodhounds or moles, and that H.F. currents are radiated by the B.B.C. he is evidently not clear as to the difference between H.F. currents and electro-magnetic waves.

Ship to Airplane-8,000 Miles.

THE most remarkable "hook-up" to date is the chain of connections by means of which an airplane flying 3,500 ft. above Buenos Aires spoke by wireless telephony to the steamer "Majestic" which was 400 miles from England, bound east. It was a two-way communication! The chain consisted of the Buenos Aires radio station, the Madrid radio station, the Spanish telephone lines, the French Government's land-line and submarine cable, the cable across (or below) the Channel, landline to Rugby; from Rugby connection was made with the "Majestic" by the Post Office shore-to-ship radio station. A few minutes with an atlas will show you what a wonderful bit of work that was.

ARIEL



HAVE been spending a holiday in France, in all France, from North to South, from East to West. There has been little of wireless to stimulate a thought, little of "shop" to make one say this or

I have been lost with astonishment at the exhibitionism of my compatriots abroad. I have also been lost with astonishment at the quality of the wireless sets I have heard, partout.

One of the most advertised sets, advertised in England as much as in Europe, gives a rasping, horrible snarl, and the more ambitious home-made (or almost) are incredible. But, honestly, incredible!

Question of Quality.

Why is it, I ask myself, when so much is known about the subject, that everyone who goes into it in a small or big way, seems to have to study it from the beginning experimentally, inflicting his researches on the wretched public?

In my life, at any rate, there are about twenty people whom I know personally and respect technically, who do really understand about quality; what it sounds like and how to get it. In the shops I go into which sell wireless I must say the standard is much higher than it used to be, and much higher, as far as my observation extends, in Britain than in the rest of Europe.

Nevertheless, the standard is comparatively poor. As to private houses, my chief observation in Britain is that unless there is someone fairly keen the set simply does not, work. This is particularly true of the old days, and is still true, except where there are imains-driven sets.

Wanted-A Found of Radio! It seems then that knowledge of what to do exists, but that that knowledge has as yet had no large-sicale application for the general public. This seems even trucr abroad than in England, because I have observed also that in Germany the quality -to my ears at any rate-is generally inferior. Price on the other hand, is far lower than in England.

What is going to be 'done to market a cheap set having a reasona ble performance? Who is going to do for wireless what both Ford and Morris did for motoring? What is a satisfactory performance in a wireless

I expect the few, or the marry, who read my articles know that I am or the whole subsequent to a holiday tour in France.

dissatisfied with an evolution which depends upon distant listening. I have always held that the programme ultimately counts; that a continued interest in wireless comes through what is heard and not in the mechanism by which it is heard.

Thus the imperfections of distant listening as they are more perceptible are more likely to destroy fundamental interest. Variety in listening is certainly a sine qua non. Choice of programme seems essential.

That choice must be forthcoming, but fferently from to-day. The cheap set of differently from to-day. the future must give that choice. How it is to do so remains to be seen. There are very big problems to surmount, as:

(a) Even though the European longwave stations give a greater possibility for distant listening, they give worthless service in large towns due to electrical appliances.

(b) The set of the future must use the mains, and as the mains extend so will the mains background noise.

(c) Even though Europe may get more and more long-wave stations, there will be no more wave-lengths, and hence no more

choice of programme per se, and the use of long waves for the reasons given in (a) and (b) should do no more, in general, than extend local service areas. It will, in fact, not make distant listening more possible.
Thus it looks as if some other way will

have to be found to give the needful variety to the "Morris of the Ether." Of course, my Regional Scheme was designed with all these points in mind, and gives a possibility of variety. But it is a possibility only, so

The Regional Scheme is, to my mind, so far largely a failure because of the apparent inability of the B.B.C. to attack the root problem of giving us a choice, between programmes. Their policy, if there is one, is to give just the power of selection between two similar things.

Dodging the Duds!

Most people therefore use the Regional Scheme rather as a convenience to avoid items they don't like than as a stimulus to picking the programme they do.

Mr. Compton Mackenzie, who usually has something quite useful to say about broadcasting, now comes out with the startling statement that the greater choice of programmes makes him disinclined to listen. (At least, so I read in my paper that found me "somewhere in France.") Perhaps the continuation of output of books from one author's pen makes one less and less inclined to read that author, but a good library of books should not disincline one to choose and to read.

If, of course, the books are all the same type and all mediocre, even though by different authors, one is driven away from reading. That, I think, must have been the basis of Mr. Mackenzie's thought, as it is of mine. A mere choice of similar things is a



musical instrument demonstrated in Berlin, and utilising radio valves. It is said to reproduce the sounds of the human voice and all orchestral instruments with startling realism.

LATEST BROADCASTING NEWS

ROMANTIC FIND IN EDINBURGH

ST. LEGER — "INGREx " - PROVINCIAL DIENT DIVERSIONS-Mr. SHERRIFF'S APPEAL - FEWER CONDUC-TORS—PROGRAMME MOMENTS

WHILE engaged in demolition work in the old Queen's Hall, Edinburgh, which is to become the principal studio of the new Scottish Broadcasting House, some workmen recently found a letter, embedded in the centre of a large ceiling bracket, which turned out to be a really interesting "find."

The letter was addressed "To anyone whom it concerns in the demolition of this building, Queen's Street Hall," and read as

follows:

"To whoever finds the pair of pliers that I have lost down this wall, may he have a longer use of them than I have had, and good luck and a long life. Perhaps when this is found I will be an old man, or in my grave. My pipe, a very good-smoking pipe in this age, was dropped down the same place in the opposite side, or east side of building. May you never be without a fill.

(Signed) James Cairns,

Electrician.

Oct. 5, 1903."

If Mr. Cairns, who wrote this letter nearly twenty-seven years ago, is still alive—and the authorities at Scottish Broadcasting House hope he is—he will be interested to learn that "his very good smoking-pipe" has been found. A hearty welcome awaits him if he cares to visit the spot where luck was once so much against him.

The St. Leger.

A running commentary on the St. Leger, which takes place on the Town Moor course at Doncaster, between 2.50 and 3.15 p.m. on Wednesday, September 10th, will be broadcast to National listeners. The commentator has not yet been chosen.

" Ingredient X."

"Ingredient X," a thriller specially written for broadcasting by L. du Garde Peach, and first produced in the London studios a year ago, is to be repeated for London Regional listeners on Monday, September 8th, and again for National listeners on the following night. Since the first broadcast numerous requests have been received from listeners that the play should be repeated.

Provincial "Diversions."

In a recent issue we announced that Birmingham had arranged a "Diversions" programme. Now comes the news that Manchester wants to have a shot on Wednesday, September 3rd, and that Cardiff will try its luck on Tuesday, September 9th. Both programmes will also be heard from the National transmitter.

Mr. Sherriff's Appeal.

Mr. R. C. Sherriff, the author of "Journey's End," is broadcasting an appeal on behalf of the Invalid Children's Aid Association

from the London studio on Sunday, August

Fewer Conductors.

Instead of having a different conductor for each of the symphony concerts during the season which opens at Queen's Hall on Wednesday, October 22nd, the B.B.C. has decided that every two or three concerts of the series shall be under one direction. This will enable the orchestra to become acquainted with the conducting of a few of the greatest exponents of the baton, and will, it is hoped, lead to greater efficiency and more enjoyment to listeners.

Programme Moments.


Scenes from the plays of Shakespeare will occupy half an hour of the North Regional programme on Friday evening, August 29th. There are, of course, many to choose from, but those selected will have some special association with the North.

Eye-Witness accounts of all sorts of events have been included in broadcast programmes, but we do not remember hearing one of a Flower Show, such as has been arranged for North Regional listeners during this month.

Mr. A. J. Macself, the well-known horticultural journalist, is going to describe the glories of the Southport Flower Show. The Southport Flower Show is one of the largest of its kind in the country, and certainly holds the premier position in the North of England.

The next talk in that particularly interesting series entitled "Northern Towns." which Mrs. Kate Lovell is giving to listeners in the Northern Region, will be heard on Tuesday, 'August 26th, Chester being the town selected. Chester is one of the few, if not the only town in England, which can still boast of a medieval wall, along the top of which it is possible to walk completely round the city.

THE LATEST IN PORTABLE SETS?



A curiously-shaped motor-home which has been touring the Continent. All the necessary rooms and conveniences of a modern flat, together with radio installation (note the aerial), are provided.

THE

This week our popular contributor—who is holiday-making in Italy—tells of his amusing experiences there with "Belinda," the portable set. By "PHILEMON"

A Concert

AST night, Belinda and I gave a concert to our neighbours. I think you would have been pleased with the setting. The cottage is such as a child might have designed; with a door in the middle and a window at each side of it.

In front of it is a little square of gravel, with two round-flower-beds ablaze with monstrous zinnias. Beyond it a vinetrellis, and then the orchard with peachtrees and walnut-trees and vines growing on pillars. It was seven o'clock, and Sunday night.

Everybody was dressed in their "bits of best." Even Giuseppe, a boy of about ten years and usually very dirty, was spick and span in a white cap such as American sailors wear. After a broiling day a cool

wind from the mountains was blowing. The audience dotted itself about here and there, on the gravel, on the grass. The father of the family, an old man with one

eye, leaned against a tr.ec. Belinda stood on a little stool under t he window, where I could easily connect he with the aerial and the earth. She looked very charming with her polished wood.

Birthdays.

By chance Belinda and I had learned that it was Giuseppe's birthday, and we had bought a little present for him, and hidden So that the opening of the concert was a great success. For Belinda, assuming the voice of A untie Sophie, said, "birthday to Giuseppe Constantini."

('Jontinued on page 630.)

UALITY ERIFO

NO doubt you have often wondered whether there are any short cuts to determining exactly where, in a set, distortion occurs. Perhaps you have read so much about the use of milliammeters connected in valve anode circuits, that you have come to regard them as more or less infallible distortion testers.

Even should this be the case no great harm will have been done, for undoubtedly the most frequently encountered source of really bad distortion is valve overloading. And this the milliammeter in the anode circuit very quickly shows up by wagging its needle.

Valve Overloading

However, with the more common use of better and bigger valves, and with more attention being paid to H.T. supplies, valve overloading is not now such an overwhelmingly serious business. At one time,

of course, it was so prevalent as to be an almost universalhabit! There could have been no ordinary broadcast receiver in use seven years ago in which valve overloading was not present



Messrs. Clarke's "Atlas" L.F. Coupling Unit.

to some Plenty of H.T., considerable extent. adequate grid bias, and proper valves grace our modern receivers and make sure they are maintained properly, but it is important to remember that distortion can occur at many other points.

Different Kinds of Distortion

Now what do we mean by distortion? It is generally used as a portmanteau word, standing for any departure from a per-fection in the handling of the energy variations dealt with by the set.

Actually there is Frequency Distortion.

which indicates that some of the frequencies are being dealt with better than others. Terrific frequency distortion is found in even the best of loud speakers where the middle frequencies, corresponding with those notes round about the middle C on the piano, are dealt with far better than either the high

the low-frequencies. Then there is Amplitude Distortion, such as you can get if you use too much grid bias on a

valve, the stronger and weaker impulses then receiving disproportionate treatment. Thirdly, there is Wave-form Distortion, when stray frequencies are introduced.

Now all sorts of things can cause any of these kinds of distortion, and it really is a hopeless job for the ordinary constructor


to try to track down every-thing to its definite source. You want pretty elaborate measuring apparatus, something on the lines of a miniature National Physical Laboratory for such a job.



to adopt that old adage-prevention is better than cure, and to select your circuits and all the necessary components with that end in view.

Many Causes

Distortion can occur through a hundred and one things, and it is possible for such troubles, individually so small as to be



The first L.F. Choke to have a nickel-iron core.

Distortion can be caused by any one or more of many quite different things. But most of these troubles are quite easily preventable as is shown

By H. A. R. BAXTER.

negligible, in the aggregate to give rise to effects that, in comparison, render insignificant the worst valve over-

It is fairly safe to say that the most critical part of a set from a quality point of view is the low-frequency section. you might say, is obvious, but it must never be forgotten that the H.F. part has its very important duties as well.


Overall Efficiency

Everybody these days seems to be aiming at a straight line output. Such an ideal is all very well in its way, but its achievement is an empty victory if the loud speaker to which the output is connected is a poor quality instrument.

It is the overall efficiency of the radio receiving outfit that matters. Obviously

then it is the best plan to query the loud speaker first and work then backinto the amplifier.

And here you will find plenty to engage your attention. There is another and much longer artiele in this issue dealing fully with L.F.



One of the several fine Philip's Mains Transformers.

components. If you follow the advice that is given, then you will not find it necessary to do much hunting for any but major and more apparent causes of distortion.

In the meantime never forget the importance of paying strict attention to the details of a radio set. An anode resistance of not quite the right value, a condenser that is leaky, a valve-holder that is not quite up to scratch can combine together to produce the effect of one huge fault.

THE FUTURE OF BROADCASTING.

A review of some recent pronouncements of importance to everyone interested in the development of the radio in this country.

Bv N. F. E.

THE question of the future of British Broadcasting is again being raised in the press, especially in the "Morning Post," which recently published a long article giving the views of Mr. George Bernard Shaw, Sir Thomas Beecham, Mr. Charles B. Cochran, and others.

And emphasis has been lent to this revived topic by Sir John Reith's recent speech at the Students' International

Summer School at Cambridge.

Mr. Whitley's appointment as Chairman of the Corporation seems to have givenrise to the impression that immediate reforms are likely to be made at Sayov Hill. and consequently the views of eminent people on the future improvement of British broadcasting are very much to the fore, plus suggestions as to how the B.B.C. may protect itself against the increasing competition from Continental and other foreign stations.

G. B. S. Is Surprised!

Mr. Shaw, for example, is quoted by the "Morning Post" as saying (inter alia):

"On the whole, I am surprised that the B.B.C. do their job so well. If you have ever tried even to get up one concert a year you will know how difficult that is, but to have to organise a concert each day is almost attempting the impossible. #

"The problem of finding fresh artists, and especially fresh stars, is almost insuperable. And the obvious result is a terrible repetition. Some of the songs which they continue to give us are terribly

worn out.
"I have thought for a long time that they could have given us a higher standard of singer, but, as I have said before, I think there are only six fine singers in Europe, and even to hear those continually would

be maddening.

"I am very doubtful as to how to suggest improvements. I do not think that vaudeville, however, should be broadcast at all. The whole secret of a comic scene or a red-nosed comedian is that you can sec his red nose and watch him falling over the piece of orange peel. When they broadcast vaudeville the B.B.C. neglect the first and only rule in the theatre about comic scenes. Comic scenes must not be played in the dark, and the B.B.C. are always playing in the dark. . .

A Huge Post Bag.

" Nor do I see that having an experienced showman on their staff to select programmes would help them. If any showman knew what the public wanted he would be able to retire with untold millions in a couple of years or so. Take Mr. Cochran for instance. What salary would he want for spending the rest of his life at the end of a microphone ?

I understand that the B.B.C. receives a large number of letters, both of complaint and congratulation, from persons who are supposed to have listened to programmes, but how far that is able to help them I do

not know. I sometimes think it would be a good idea if the public were allowed to oscillate their sets or express their criticisms in some way like that, but then one disgruntled man might spoil the enjoyment of a whole nation.

On the whole I think they do their very difficult job about as well as it can be expected of them."

Sir Thomas Again!

Sir Thomas Beecham, in expressing his views, is reported to have said that:

"As an artist, I have very little to say yout the B.B.C. They mean so very little, about the B.B.C. if anything at all, in the musical life of the country. It should be clearly understood, what nobody seems to realise here, that the B.B.C. are purveyors of wireless,

and that is all.
"They have as yet shown no signs of participating in the musical life of the country. That, in itself, is not to be wondered at. You cannot call the gramophone music, and the wireless is an even poorer substitute than the gramophone. It has no relation to art; for art must consist of real performances. And the public knows this.

HI! THERE! BELOW!



An American aviator taking part in a three-way telephone test between two planes and the ground station. The framework round the cockpit is a machine-gun mounting.

"It is like a musical box, and how can artists be asked to be interested in a musical box?. They may say that they cater for the tastes of millions of people, but they give them something like a photograph, while an artist offers a Michael Angelo

painting.
"They have nothing to do with the great societies, the great symphony orchestras, or even the great amateur work which is going on all over the country. I suppose it can be said that they touch the fringe of music.

The art of music is performing. they had wanted to show that they had real musical interests they could have shown it by trying to help, out of their princely income, the real musical effort which is going on all over the country. The Imperial League of Opera is, of course, a case in point, but by no means the only

one. This, of course, would be a Super-National Programme, but not outside their

proper scope, I think.

They have made their point of view quite clear and their function and standpoint ought to be better understood. They are a commercial body, selling wireless. They are not an artistic body, and have made very little attempt to pretend that they are."

Which, of course, is typical of Sir Thomas'

views on broadcasting.

Mr. Cochran, the theatrical manager, said he did not pose as a critic of the B.B.C., as he did not know enough about it; but, in his opinion, it has a difficult task which it does well on the whole.

Finally, Sir John Reith said in his recent speech that broadcasting should be conducted as a public service and as nothing else. He did not admit that it was necessary to have personal gain as an incentive to endeavour, and he regarded the presence of commercial motive in any form as most undesirable.

What Sir John Said.

"The system and the constitution in this country are, I consider, exactly what is required," said Sir John. As regards broadcasting as an advertising medium, Sir John said: "The ether should not be at the mercy of money. Fortunately, with the constitution which we have in this country, the interests of the State are safeguarded, If the service is to be run for the benefit of the people, it cannot afford to be at the mercy of those who are in a position to give programmes for their own particular purpose, and without whose money the service could not be maintained."

Sir John believes that entertainment is the primary function of the broadcasting service in this country, but the danger of interpreting the word in its narrow sense must be avoided. Broadcasting must also carry the responsibility of contributing constantly and cumulatively to the intellectual and moral well-being of the community. He claims that broadcasting has already increased the musical appreciation of the country as a whole.


Sir John wound up his speech by discussing the effect of broadcasting on oldestablished interests. He said the apprehension existed that it would "queer the pitch" of newspaper sales, badly knock concert promoters and the theatre managers, and reduce church congregations.

"Broadcasting Sometimes Colourless."

"I think it has already been established," he said, "that broadcasting will produce no unfavourable reaction on any of these interests. Rather, the reverse might be expected. And if broadcasting is sometimes colourless," he concluded, "it must be remembered that democracy is sometimes rather colourless, too.'

Sir John's views expressed again that the best way to give the public what it wants is to reject the express policy of giving the public what it wants. In other words, if the B.B.C. were to set out to give the public what it wanted it would not succeed, which is a paradox, of course: but it is a point of view which Sir John strongly adheres to.

Whether he is right or wrong is a matter of opinion, but that he doesn't really pursue this policy to its logical conclusions is obvious by a glance at the programmes.



IN broadcast drama and variety during the past year it can be said with finality that Mr. Val Gielgud has "made good." And probably the chief reason for this success is not any heaven-sent genius or peculiar skill or even aptitude, but rather a clear-cut knowledge of what he wanted, and a determination to get it, whatever the consequences.

Anyway, broadcast drama and variety are now worthy of serious artistic consideration, the B.B.C. brand being infinitely superior to anything of the kind abroad. The principle of anonymity to which Mr. Gielgud nailed his colours has triumphed. The new section of research and experiment has also done well.

Three Valuable Producers.

In Mr. Sieveking and Mr. King-Bull and Mr. Harding are three radio producers of the first rank in originality and technique. Perhaps it is to Mr. Harding that the most credit is due during the past twelve months, which is the period I am reviewing.

Then Mr. King-Bull has come to the front during the same period. Mr. Lance Sieveking holds his ground, but, apart from the "Intimate Snapshots" and the Chinese show. I would not award him marks for peaks this year. There are rumours, however, that Mr. Sieveking has something very big in preparation.

On the whole, I believe the dramatic production side of the work of the B.B.C. is now ideally handled; it is perhaps the only department at Savoy Hill which can be said to have assumed its permanent shape and character.

If there is any criticism I would make, it is that Mr. Gielgud would be well advised to be more tolerant of the provincial stations and encourage their characteristic

original efforts.

Education and Talks.

Education goes on apace at the B.B.C. When I last reviewed this work at Savoy Hill a reorganisation and expansion were in hand, and it was not possible to say what new form would emerge. As it turned out. Miss Matheson added adult education to her territory with the aid of Mr. Siepman. Mr. Stobart, with Miss Somerville, is left with the schools, religion, and appeals. To merge adult education into


In this fourth article of a short series in which "P.W." is unveiling the mysteries of Savoy Hill, the questions of Drama, Education and Religion are dealt with.

talks was right, but I am not sure it was done for the right reason.

Talks have improved exactly to the extent in which they have acquired entertainment value. This does not mear that they have lost their educational or informative value; on the contrary, the intention has been far more adequately fulfilled.

If adult education had been merged in talks in order that it might conform to the movement towards greater entertainment value, then the reason would have been the right one. But I suspect that the reason was administrative convenience. Anyway.

A WELL-KNOWN FIGURE



Lord Gainford, Vice-Chairman of the B.B.C.

there they are now all lumped together under Miss Matheson.

But there is an obstacle in the way of the "rationalisation" of the adult education talks. I mean the various committees and bodies comprised under the menacing title of the National Broadcast Adult Council, presided over by the Archbishop of York, and including, of course, all the big guns of the educational trade unions of the country.

Humanisation Required.

This formidable affair seems to be getting rather more than less say at Savoy Hill, and tends to offset the enlightened activities of the staff in charge. There has been the notable encroachment on the main entertainment period of the Regional wavelengths. I mean the long talks about eight o'clock on 5 G B and the London Regional.

The B.B.C. has allowed itself to get far too much in the clutches of the professional educationists. There was a use for these bodies in a mild way some three years or so ago; but once the B.B.C. had gathered in the prestige that was going, the association should have been faded out, politely but firmly.

It will have to go some day, and there will be terrific rows. Meanwhile, my suggestion to the harassed staff of the talks and adult education sections of the B.B.C. is to get on with the humanising of their work, and, if there is a choice of risks to take, take them as against the cranks' committees and not as against the silently suffering public.

The Schools Broadcast.

Education on the ordinary schools side continues on the now familiar lines. Radio is settling down as an acknowledged auxiliary to the elementary and secondary school systems of the country. Much useful work is being accomplished unobtrusively and, I hope, without making too big a hole in the licence revenue. Miss Mary Somerville, the actual executive of this work, is a great help to Mr. Stobart. During the past year Miss Somerville has caught up on Miss Matheson in prestige and influence.

Before I leave this subject of education I would revert to the talks and adult side once again. Here is a suggestion. Let it be laid down arbitrarily that not more than

(Continued on next page.)

THE B.B.C. TO-DAY.

(Continued from previous page.)

10 per cent of main programme time be available for material which has not got the basic qualifications of entertainment value.

Religion has not changed a great deal in broadcasting during the past year. The outstanding part, of course, is the weekday service at 10.15 each morning. This has a vast audience, and confers great benefit on many thousands of sick, infirm, old, and lonely folk. With characteristic self-effacement, the founder of this service has done everything possible to preserve his anonymity. It was perhaps just as well that he succeeded in this for the first eighteen months or so. But lately it has become known that he is the Rev. Hugh Johnson, chief assistant to the Rev. Pat MacCormack, vicar of St. Martin-in-the-Fields.

The Morning Service.

The little book of prayers entitled "This Day," and containing prayers from those selected for the morning broadcast, has run to several editions and, I understand, is again sold out. This is but one sign of the signal social service which Mr. Johnson is rendering by his daily visits to Savoy Hill.

I am paying a good deal of attention to Mr. Johnson because in his success are apparent the secrets of effective religious broadcasting. To begin with, he has a perfect microphone manner; his message is to a million individuals, not an address to a crowd of a million. He is direct, sympathetic without being sloppy, honestly disdainful of cant and humbug, and happily clear of the pitfalls of disabling orthodoxy and intonation.

His service remains short and simple. It is no longer or more complex to-day than it was a year ago. And, above all, it is Hugh Johnson—a word picture of the man. I listen to this service not infrequently; in fact, less and less infrequently. I know business men with none of the ordinary religious predilections or professions who abandon whatever they are engaged on at 10.15 in the morning for the quarter-hour spiritual communion guided by Hugh Johnson. I congratulate Mr. Johnson on his wonderful work and on his unique opportunity of service; I congratulate the B.B.C. on having found Mr. Johnson and on having the sense to give him full freedom of action.

Religious Broadcasts.

Curiously enough, the only other really bright spot in the broadcast religious activities is at the other end of the day. I am referring to the Epilogue, the personal creation of Sir John Reith, who inherited its inspiration from the manse of his father, one of Scotland's greatest preachers and religious leaders of the late nineteenth and early twentieth centuries.

The Epilogue on Sunday nights is a fitting close to the programmes. It is more; it is a message of consolation and hope comparable with the weekday morning services. It may seem ungracious to criticise such a splendid programme item, but I must register a warning about the tendency to lengthen and complicate the Epilogue, and to give it too much intonation in the spoken parts. Let it remain brief, natural, and simple, as in the beginning.

As for the rest of religious broadcasting, St. Martin's relays, as well as those from John's, Westminster, the various cathedrals, and indeed practically all the "O.B." services, are as good, if not better, than ever they were.

But the studio services do not hold their own. There is something thin, almost disconcertingly so. There is a deplorable absence of vitality, and also sometimes a touch of "staginess." Studio services are either declining or the other services are getting so much better that studio services suffer by comparison.

Need for Alternatives.

I think the B.B.C. should make every effort either to develop its studio services on the right lines or substitute them entirely by O.B. services. There are far too many bad preachers and bad speakers allowed at studio services.

This comes, I suppose, from the balancing feats of the advisory committee of clergy and ministers. High time this was super-seded by the fearless choice of good broadcasters with real messages such as Dick Sheppard and Hugh Johnson.

And just a final word. musical alternatives to religious broadcasts would be as good for religion as they would be acceptable to listeners generally.

A POPULAR GOVERNOR



Mrs. Philip Snowden, one of the most active of the B.B.C.'s Board of Governors.

THE "A.P." TWO.

Some further details about the excellent receiver which was described last week.

ONSTRUCTIONALLY you will find the "A.P." Two an easy job. The only points calling for special mention concern the screen.

The screen itself is one of the standard type always used in "P.W." sets, with a row of perforations along the lower edge through which leads can be passed as required. Actually, there is only one such lead in the present receiver, and that is the

one which goes to one filament terminal of the valve socket V₁. This lead must be insulated, whatever kind of wire be used for the rest of the work.

Screen Connections.

The only other lead running through the screen is that secured to the tapping point on the coil L₂ at one end, and the anode of the screened-grid valve at the other, this latter point being the terminal on top of the bulb. This lead should consist of a short piece of flex, and it passes through a hole quite high up in the screen.

Notice very carefully that connection is made to the metal of the screen itself at two places, one being quite close to the panel. This is the lead from the moving vanes of the differential reaction condenser C3, and it goes to a small screw and nut inserted in one of the perforations in the screen. A similar connection is made to the screen near the terminal strip and between the condensers C_6 and C_7 , a point you will quickly identify on the wiring diagram.

The Coils to Use.

The coil sizes should be as follows: Coils L_1 and L_2 are of the "X" type, size No. 60 for the ordinary wave-band, and size No. 250 for long waves. The reaction coil is L2, and this should be a No. 50 for low waves and a No. 100 for long waves.

The valves should be one of the screened-grid type and one of the H.F. or "special detector" variety for the V2 socket. They may be of two, four, or six-volt filament rating, and all will be found to work excellently in this circuit.

The H.T. voltages are quite simple, and you will find that, somewhere about 60 or 70 volts or perhaps a little more will ensure good results when applied to terminal H.T. + 1, with some 120 volts on H.T. + 2 and 60 or 70 on H.T. + 3. This latter supplies the detector valve, and accordingly a little adjustment is indicated here to obtain the best reaction effects and the

greatest volume on weak signals.

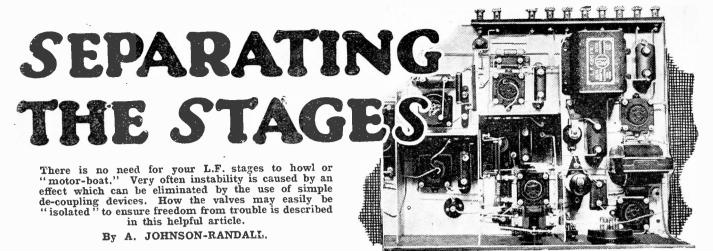
The grid bias on the screened-grid valve will normally consist of a single dry cell, and as this will be of a very small type you will find you can tuck it in between condenser C₅ and the larger one C₆. Alternatively it can be mounted upon the inside of the cabinet at the back or placed upon the baseboard between the coil socket L and the panel. In the latter position you will find it necessary to provide rather longer flex leads to it from the condenser C₅, but this will not impair the efficiency of the receiver in any way.

Concerning the Dials.

By the way, you may wonder why plain dials and not the vernier type are shown on our original receiver. Well, the reason is that although the selectivity of this little receiver is very good, tuning is not critical, because the volume of even the foreign stations is usually so good that it is not necessary to use a great deal of reaction. Consequently it is quite possible to handle it with ordinary plain dials.

This calls for a little delicacy of touch, perhaps, and so the reader may desire to use the slow-motion type of dial, or slow-motion drive condensers. He can naturally do so if he wishes, but he should just be warned that there is no room for vernier dials of the very large type. Something small and compact like the Igranic "Junior"

version should be used.

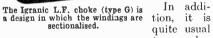


THE efficiency of the modern valve and transformer has brought to light certain troubles which are produced by the source of H.T. supply. In sets of less recent design in which two stages of transformer coupling were used, L.F. howling and its associated troubles did not occur very frequently.

Even if instability was present it could usually be cured by some simple measure, such as reversing the leads to one of the transformer windings.

The vast improvements which have been

made in transformer and valve design have increased the magnification per stage enormously, and it is largely this high overall amplificationin conjunction with a "coupling" effect in the H.T. circuit which causes L.F. troubles.



valves on the L.F. side which require a fairly heavy anode current and this fact naturally tends to increase the chances of trouble owing to the possibility of the H.T. supply being "overloaded," unless special care is taken in choosing a suitable heavy duty H.T. battery or mains unit.

Symptoms of Instability.

Readers may not be quite clear as to the meaning of the "coupling" effect referred to previously and unfortunately it is not possible in a short article of this type to explain fully how the H.T. circuit does produce L.F. instability.

It is interesting to note, however, that the plate circuits of all the valves are joined ("coupled") to a common source of supply, and if the resistance of this portion of the circuit exceeds a certain figure, instability will result unless certain precautions are taken.

Incidentally, the symptoms which indicate L.F. instability are howling, the howl taking the form of a musical note, sometimes a low moan and at others a whistle. Also, there is "motor-boating" which can be recognised by a pop, pop, popping. rather like the exhaust note of a motor-cycle engine. Finally, there is the type of instability which shows itself in the form of violent distortion but no audible howling except, perhaps, when the grid terminal of one of the valves is touched with the finger.

Suitable Values.

Now, it is a comparatively easy matter to arrange matters so that the receiver is immune from instability except in very exceptional cases. The usual procedure is to "separate" the stages, particularly the first and last low-frequency valves by means of "anti-mobo" devices.

An "anti-mobo" device in its most

An "anti-mobo" device in its most common and widely employed form consists of a resistance and a large condenser. The resistance must be well made, and capable of carrying the anode current for the valve without variation in value.

This is essential, because any small change in resistance value while the current is passing will produce crackling noises in the loud speaker.

A practical value for the "anti-mobo" resistance is between 20,000 and 50,000 olms. It should not be too high because this would prevent the value from operating at its maximum efficiency.

The condenser must be a large one, and 2 mfd. is the smallest practical size. It is usual to employ a 2 mfd. condenser to start with, the value being increased to 4 mfds. if there is any tendency for the receiver to "motor-boat" or howl.

Since the first and last stages are those which most require "separation," the decoupling unit is placed in the anode circuit of the detector valve. The resistance is inserted between the H.T. supply and the L.F. transformer primary winding. In other words the H.T., instead of going directly through the primary to the anode of the detector, passes first of all through the resistance and then through the primary

The condenser is joined as follows: One terminal is taken to the junction of the de-coupling resistance and transformer winding, and the other is connected to L.T.

The last, or output stage of the set, can be "separated" by means of a filter choke and condenser. The choke must be of good make, having a low D.C. resistance in order to reduce unnecessary loss of voltage, and its value should be in the neighbourhood of 20 henries.

The choke is connected between the H.T. terminal which supplies the last valve, and the anode of the valve itself.

A lead is then taken from this latter side of the choke to one terminal of a 2 mfd. condenser. The other side of the condenser is joined to one terminal of the speaker, and the remaining side of the speaker is connected to L.T. negative.

If these precautions are taken no receiver should suffer from instability on the L.F. side, unless the H.T. supply is unusually bad. Sometimes the simple resistance and condenser by-pass "anti-mobo" unit proves to be quite effective without the help of an output filter.

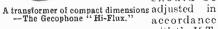
The Important Stages.

Apart from its value as a stabilising device, the filter scheme is very useful in other directions and it therefore thoroughly justifies its inclusion in any two-transformer-coupled receiver.

In certain instances it may be worth while to de-couple the intermediate L.F. stage, but generally speaking it is the first


and last stages that are of primary importance.

It should be remembered that the decoupling resistance cuts down the effective H.T. voltage which is applied to the valve, and its value should be adjusted in



accordance with the H.T.

available. It is useless to use a resistance value so high that the effective voltage is reduced to a figure which will not permit the valve to function satisfactorily.




FROM THE TECHNICAL EDITOR'S NOTE BOOK.



A FINE LOUD SPEAKER.

I HAVE just concluded a series of tests with an "Aptus" loud speaker, a product of Moore & Co., of Dale Street, Liverpool. The "Aptus" is of the doublelinen diaphragm type, and it really is an excellent proposition. Indeed, I consider it



The " Aptus " Loud speaker.

one of the very best loud speakers outside the moving coil class that I have yet heard.

I am afraid I do not know much about Moore & Co. and they may be quite big or very small manufacturers, but they are certainly producing a fine loud speaker. They have a number of models available, and the speakers are also supplied in complete kits for home assembly from prices ranging from 22s. 6d. upwards. I would certainly advise "P.W." readers to ask their local radio dealers to let them hear "Aptus" speakers in operation.

A NEW MAINS VALVE.

I recently received a Triotron S.N.4 valve. This is a mains valve, with a 4-volt filament, designed to operate as a detector or H.F. valve and for first stage L.F. positions.

It has an impedance of 8,000 ohms and an amplification factor of 22. It is of the indirectly-heated type, and the construc-

tion appears to me to be completely sound.

The majority of "P.W." readers no doubt know more about ordinary battery readers no valves than these A.C. types, so a word about characteristics may be as well. The ordinary rules and regulations regarding impedance, etc., do not apply quite as usual.

Generally, the equivalent A.C. valves are of lower impedance,

For instance, this Triotron S.N.4 really is an efficient H.F. detector type, despite what may seem to be a rather low impedance. Also, it is a fine

FERRANTI PRICE REDUCTIONS.

The Ferranti people tell me that they have been able to effect certain reductions in the prices of their cabinet-type loud speakers. This will be very good news indeed to those "P:W." readers who had intended to purchase such instruments.

R.I. IN THE NORTH.

We hear that Radio Instruments, Ltd., have appointed Messrs. J. D. Morrison and Co., of 10, Whitworth Street West, Manchester, their representatives for all their products throughout the whole North of England, including Newcastle, Yorkshire, Lancashire and North Wales territories.

THE "BROWN BUDGET."

The latest issue of this enterprising house organ is quite in sympathy with the season in which it was produced, and is of a delightful "summery" character. One of the several very readable illustrated articles is entitled "Let's Make Summer Days Radio Days.'

A NEW H.T. UNIT.

A comparison between the cost of H.T. derived from dry batteries and that from the A.C. mains is sometimes startling. If you get 300 hours' service with an H.T. battery, you have not done so badly, but the cost of running, for instance, a Tannoy Portable Unit, for supplying H.T. current to a quite big set for 300 hours is a matter of but a few pence, 3d. or 4d.

The Tannoy Portable Unit P.2 is made by Tannoy Products, and it is one of those most useful devices designed mainly for re-placing the H.T. battery in a portable set.

A very sound scheme as I have explained before on this page. Although the P.2 has the quality of compactness to a high degree, and can actually be fitted into the H.T. compartment of a portable set, it can, of course, be used with ordinary types of receivers.

It incorporates Westinghouse Metal Rectifier, and there are

three H.T. tappings, one for supplying a screened grid voltage, one variable for the detector, and one giving a maximum H.T. of 120 volts at 15 to 20 milliamps for a power valve.

A special feature of this Tannoy mains unit is that all the components, transformer, chokes, etc., are earthed to the metal casing, which, in turn, is connected to the H.T. negative terminal. The purpose of this is to provide adequate shielding against stray magnetic fields.

The price of the Tannoy portable unit P.2 is £3 15s. complete, and it is suitable

WHEN YOU ARE BUYING-27.-TERMINALS, PLUGS, ETC.,

You cannot judge the true merits of a wander-plug merely by looking at it.
Try it in one or two representative sockets.

However îngenious may be its design, it may fail when given that acid test. Also see that it enables a flexible lead to be joined easily and neatly to it.

Terminals for mains units and mains sets should always be of the insulated

A terminal that will take straight tags as well as ring or hook lead ends is likely to be of more real use than one which is nothing but a milled nut running down a screw.


If you buy indicating terminals see that the lettering is going to be easily visible when the devices are fixed to a set.

ទីលោយពេលលោកអាចលោក ខេត្ត ខេត

for A.C. mains of 200 to 250 volts. I have tested the article and find it quite satisfactory. The outputs are up to specification, and the smoothing is adequate.

ALL THE ELEMENTS.

Messrs. Kullman & Co., of 110 to 116, Nassau Street, New York, offer to send to any "P.W." reader one or two copies, free and post paid, of a leaflet giving particulars of the 92 elements. In addition to such details as atomic numbers, chemical symbols, atomic weights, melting points, etc., the year of discovery of each element is given.



The P2 Tannov Mains Unit.



PRICE

20 Filament volts amps Max, H.T. voits 150 Amplification factor 6.5 Anode A.C. resistance (onms) 1850 Mctual A.C. conductance (mA/V) Wish Mercle takes in all position your ut will tribe a performance more, times water than before.


Never before have such fine characteristics been approached by a power valve consuming only 0.2 amps filament current. With its impedance of only 1850 ohms it can accept a very large input and the remarkably high amplification factor of 6.5 gives a good stage gain. A high output may therefore be maintained together with remarkably fine quality.



THE EDISON SWAN ELECTRIC CO., LTD.

IGRANIC QUALITY COMPONENTS


FOR SHORT WAVE RECEPTION



IGRANIC INDIGRAPH VERNIER KNOB AND DIAL

Essential for short-wave reception. A special micrometer worm-gear drive giving an effective reduction ratio of 500-1. **Price 9/6**

May we send you a copy of our Catalogue? Address your enquiries to Dept. R.156.



IGRANIC SHORT WAVE COILS Made in four sizes, 2, 4, 6, and 9 turns. Prices from 2/6 each.






IGRANIC SHORT WAVE H.F. CHOKE

This efficient H.F. Choke is suitable for operation on wavelengths from 10-80 metres. Excludes effectively H.F. currents from circuits where their presence would give rise to troublesome hand-capacity effects, unsatisfactory reaction control and instability.

Price 2/-

Bristol, Birmingham, Leeds, Newcastle, Cardiff, Manchester.



Get Ready for Football

Everything You Want to Know about the New Football Season

Everyone who is keen on football will want ANSWERS FOOTBALL ANNUAL. It is packed with facts and figures which every football enthusiast will want to know and gives all the English League and International fixtures, Cup Tie dates and interesting details about new players. This handy book is so arranged that you can fill in the results of all the league matches throughout the season.

ANSWERS FOOTBALL ANNUAL

Buy YOUR Copy AT ONCE! 3d.

LIST OF P.R. SUPER GOLDEN SERIES.										
Ala	Туре	Fil. voits.	Amp.	imp. ohms.	Amp.					
4/6	GPR 2 GPR 3 GPR 4	2 2	·095	24,000 12,000	13·5 9	H.F.Det.				
EACH Post 4d.	GPR 9	2 3·5-4	·095	40,000 22,000	32 14·5	R.C. H.F.Det.				
POWER 7/6	GPR 11	3·5-4 3·5-4	-09	10,000 44,000	9 41	L.F. R.C.				
EACH Post 4d.	GPR 17 GPR 18 GPR 19	5-6 5-6	·14	20,000 11,000	9·5	H.F.Det.				
SUPER-	GPR 20	5-6	14	6,000	7	R.C.				
12/6 EACH	GPR 40 GPR 60	4	·15	6,000	7 7	20 MGI				
Post 4d.	GPR 120	2	.3	3,000	4.2	Super Power				
GRID 15/- Each	GPR 140	4	•2	3,500	4.5	- 33				
Post 4d.	/ 8G 25	2 '	.2 .	220 000	150	8 G.				
valves or more sent POST FREE. Matched Valves1/; extra per set.										

THE ONLY BRITISH VALVE . WITH A WRITTEN GUARAN. TEE AS TO PERFORMANCE & LIFE

C.O.D. if desired.

Ask your dealer for them. Accept no other.

IMPROVE ANY SPEAKER

The moment you put a P.R. Valve in your set there is an immediate improvement—not only in reception but in the quality and volume of your loudspeaker. A P.R.Valve will make a good one of even an indifferent speaker.

Remember—P.R. stands for QUALITY-VOLUME-VALUE

GUARANTEE. All valves despatched under guarantee of Money Back in Full if not satisfied and returned within 7 days. All valves are carefully packed and breakages replaced.

P.R. PRODUCTS Dept. E, P.R. HOUSE, 14, NEWGATE STREET, LONDON, E.C.4

power detector systems

from all Varley's new 300 henry L.F. Choke for the foregoingthat an L.F. transformer is an article that demands scientific design.

a mounts

of wire.

and this

means

corres-

pondingly

smaller

secondary

windings

and lower

self-cap-

will see

Y o u

acity.

Actually, we have only hinted at the complexities accompanying its construction, but we hope that the constructor can at least clearly see that an L.F. transformer is no small-worshop proposition. All the resources of the largest manufacturing concerns are strained to the utmost in the production of low-frequency transformers capable of giving decent performances.

It is most illuminating to make a quick

change - over from one transformer to another in a set that is working. The difference between a good transformer and a bad one is quite startling.

Choose your transfor mers carefully and pay good them, for they are indeed im-

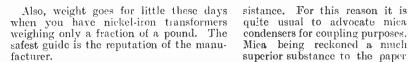


portant components.

Appearances So Deceptive.

The appearance of an L.F. transformer counts for nothing; indeed, in no other cases are appearances so deceptive. Some of the most polished and handsome-looking L.F. transformers which have passed through our research department have proved the most inefficient.

transformer is now marketed by Ediswan Electric.



Much of the foregoing applies to the L.F. choke. L.F. chokes used for intervalve coupling need to have pretty high inductances and negligible self-capacities. The third requirement is that they should be able comfortably to carry the anode current that flows through the circuits in which thev take their places.

A resistance - capacity coupling is similar dia grammatically to chokecapacity coupling except that, instead of an L.F. ehoke, a resistance is used. This has to con-



resistance
The Radcroix L.F. Transformer is sold by the Wholsesale Wireless Co.

tribute neither inductance nor capacity, and the less it has of either of these qualities the better.

The Only Barrier.

Anode resistances that are wire wound are frequently specified for the simple reason that wire provides a resistance that does not alter appreciably in value with atmospheric or temperature variations. But it should not be forgotten that there are composition resistances capable of constancy in operation.

Both choke-capacity and resistancecapacity L.F. couplings necessitate the use of fixed condensers, and such fixed condensers need to be somewhat superior in quality to those used in some other positions in a set.

If you refer to a diagram in which "R.C." or choke-capacity coupling is included you will see that the coupling condenser is probably the only barrier against a large proportion of the high-tension voltage being imposed upon the grid of the valve.

It is clear, then, that a coupling condenser must be able to stand up against high voltages without breaking down or developing leakages.

It must have a very high insulation re-

Here are (left to right) the Burton L.F. transformer, the Watmel coupling unit, and a Brownie L.F. transformer,

quite usual to advocate mica condensers for coupling purposes, Mica being reckoned a much superior substance to the paper that figures in some construc-

Paper Dielectrics.

However, there are some paper condensers that are completely satisfactory for coupling purposes but, again, we must warn readers to place more reliance

on reputations than mere printed claims. 2003. L.F. transformers and L.F. chokes that are used in output arrangements have to fulfil specializequirements, and those components which are satisfactory for inter-valve coupling may fail miserably at such points

We will deal in some detail with the L.F. choke used in this special position—i.e. an output circuit, and practically everything we say in regard to it/can be applied to an L.F. transformer so used, in general and its primary winding in particular.

The purpose of an output choke is, broadly speaking, threefold. It takes its place in the anode cifeuit



ALL ABOUT L.F. CHOKES AND TRANSFORMERS AND R.C.C. UNITS

Zarborundum resistances.

the impedances of the external parts of the anode circuit.

But as the impedance of the valve gets less so does the anode current rise until, at the end of the set where you generally find a super-power valve, the anode current may reach 28 to 30 milliamps or even more

An L.F. choke must be of particularly special design if it is going to be able to handle as much current as this. The

wire must not be excessively thin, and the core must be so constituted that "saturation" is not readhed.

Voltage Drop Through Chokes.


At the point of "saturation" or where saturation begins, the inductance of the component begins rapidly to fall off.

An output choke should have a low resistance, 300 ohms or less, whereas an L.F. choke used for inter-valve coupling may have a thousand or two ohms resistance, without occasioning as great an His. voltage drop owing to the higher impedance

It is interesting to note what a large variety of materials and methods have been employed in the manufacture of anode resistances and grid leaks.

In the very early days various paste and compressed powder types of resistances were to be found that were far from being satisfactory.

For some reason it seemed that designers were loth to try other schemes. But they must have explored every possibility of pastes and powders to the utmost.



A filter output choke made by Messrs, A. F. Bulgin.

and other non-metal varieties.

consisting of very thin layers of gold electrolytically deposited on glass and contained in vacuum, and wirewound types, additionally to carborundum

Among the

be found re-

It is not safe to say that any one scheme is absolutely the best, or that any fails in any particular way.

Current-Carrying Capacity.

There are several different schemes of manufacture, and the vast majority result in satisfactory components.

Remembering the main factors that go to make a satisfactory resistance, it is not hard to confine one's choice to those suitable for particular jobs.

A current-carrying capacity is important in anode resistances, and these should also have negligible self-capacities.

Also all resistances, wherever they figure, should be absolutely impervious to weather and atmospheric changes, and retain their values in face of slightly-changing operating conditions.

Special care must be taken in the choice of variable resistances, more particularly when these have to carry anything in the way of current.

X wire winding in such a case has much

it, although there are two things of vital importance to note. The wire may be thin if it is a resist. ance of some

ohms, and a

thousands of This high-ratio Ferranti is the A.F.S.

rubbing contact, if such is used, must be very carefully designed if it isn't going to wear the wire through in a fairly short time.

Variable Resistances.

On the other hand, if the contact is not firm, a poor-running connection may be made, and produce noises.

Constructors should not be prejudiced against variable resistances of the compression type simply because it is well known that earlier specimens failed badly.

Actually there are many compression type variable resistances on the market to-day that are really first-class. These can carry heavy currents where specially designed to do so, and can be used as variable anode resist-

> ances quite safely.

They provide wonderful gradations of resistance, and are reliable and consistent. Particularly does this apply to

A product of Messrs. Falk and

those that emplov special carbon or graphite and mica

mixtures of secret kinds. By the way, don't forget that it often happens that a resistance figuring in an anti-mobo arrangement has to carry just as much current as an anode resistance

And on the L.F. side this may run into quite a few milliamps.

That reminds me that there are a few points in regard to values that I have not yet dealt with.

(Continued on next page,)



From left to right you have here, the Lamplingh Goldone (Ward and Goldstone), and Lotus (Garnett, Whitelevs: L.T. transformers.

of the last valve and replaces the loud speaker. The L.F. impulses are handed on to the loud speaker through a condenser shunt.

The L.F. choke takes the brunt of the anode current and the loud speaker is saved from its depolarising, saturating influences. And being ashit should, of a lower ohmic resistance

than a loud speaker, there is less H.T. voltage drop.

Output Chokes.

Thirdly, it is usually possible more easily to match up the characteristics of the valve with an L.F. choke or the primary of an L.F. transformer than with the magnet or coil windings of a loud speaker.

It is important to note that the inductance of an output choke does not, generally speaking, have to be as great as that of an L.F. choke used in intervalve coupling arrangements. The nearer you get to the end of the set the lower become the impedances of the valves and the lower may become



" Lewcosq" people make this

resistance equals voltage. obeIn the case of a detector valve in whose circuit an L.F. choke may be found, an anode current for only one milliamp or so is all that may be met

, of the valve concerned. You can easily work it

cont yourself, remembering that current times


or even needed. On the other hand. the anode current flowing in the anode circuit of the output valve may be, as we have said before, anything up to

> Low self-capacity in an L.F. choke is a vital requirement, for capacity across its terminals will tend to cause a fallingoff in high notes.

How Resistances are Made.

20 or 30 milliamps.

Reverting back to inter-valve coupling, we must not forget to mention the vital importance of values. It must always be remembered that no one component has a solo duty to perform. Indeed, the whole success of any circuit will depend upon achieving a correct matching of component parts.



Above, you see (left to right), Pye, Formo, and Brown L.F. transformers.

QUALITY COMPONENTS// QUALITY RESULTS!

COUPLING DEVICES.

(Continued from previous page.)

Always adhere closely to the values stipulated in a set design, and remember that if you insert an anti-mobo in a set that does not incorporate one already, you will be dropping the H.T. on the anode of the valve intimately concerned.

Therefore, you should put up the H.T. a little on that valve to get back to your original conditions. If you don't do this your increased stability may be misleading!

You can work out fairly closely the drop occasioned by a resistance by multiplying its ohms by the current passing through it.

Supposing your anode current is about 2 milliamperes and you put in an antimobo resistance of 20,000 olums. You can easily see that you will drop at least some 40 volts, so you should put up your H.T. on

that valve to that extent.



A Climax L.F. choke. the same applies to the holders of grid leaks and

Should the material have an appreciable conductance, and by that I mean enable current of an appreciable quantity to pass, the value of the component or components will be badly upset.

Upsetting a Circuit.

anode resistances.

Therefore, you see how important it is to pay the strictest of attention to items which ostensibly appear to be rather unimportant.

Perhaps you, with thousands of others, think of, for instance, a grid-leak holder as being of no more real importance electrically, than a grid-leak battery clip. You think of it merely as a mechanical fixing.

But supposing the resistance between the two clips of a grid-leak holder were as low as 2 megohms (two million ohms). Then if a 2 megohm grid leak were held in the holder its effective resistance would be reduced to one megohm because of the parallel path provided by the faulty material of

And, by the way, we often strike holders that have re-



You can The Brandes L.F. Transformer appreciate

the upset to a circuit when one or more of its grid leaks or anode resistances has its value very badly put out in such a way.

I must not conclude this article without mentioning those special L.F. coupling schemes that certain firms are now producing.

Most of them comprise tapped L.F. chokes, and these are made to act as auto-



A Graham-Farish Anode Resistance.

transformers. An auto-transformer, or auto-coupled transformer, to give it its full title, is a transformer having only the one winding. It is in first essentials an L.F.

But a tapping is taken somewhere between the two ends of the winding. There are, therefore, three terminals.

Auto-Coupled Transformers.

By using two of these, the tapping terminal and a winding-end terminal, you can use a proportion of the one winding as a primary and the whole of the winding as a secondary.

The step-up in voltage will be similar to that which you get in an L.F. transformer, the ratio being that of the turns of wiring between the tapping and the end of the winding and the whole of the winding.

In short, the primary of an auto-transformer is common with a part of the secon-

The obvious reason why, in the usual way, all L.F. transformers are not of the auto-coupled

type is be-

cause where-

as the second-

ary has to be

a big winding

in compari-

son with the

primary, it


does not have

to carry any-

thing much

in the way of

current.



The Dubilier R.C.C. Unit.

It can be and is, therefore, of very thin wire and its resistance is an asset in that it tends to reduce resonance effects. Make it of thick, low-resistance current-carrying wire and you introduce self-capacity, resonance,

But the special coupling units are not merely ordinary tapped L.F. chokes, but for the most part comprise combinations of special tapped chokes and ingenious resistance-capacity shunts. And they do give excellent results.

Regarding R.C.C. Units.

Most R.C.C. units are wired into a circuit just like an L.F. transformer,

You have a small device carrying four terminals that are in fact marked just like most transformers, viz., "A," "Anode" er "P"; "H.T. +"; "G" or "Grid"; "G.B -. " or "Grid Bias."

There are no electrical advantages in

having the components for R.C. coupling nicely fixed up in the one unit.

From the point of view of the results given separate anode resistances, grid leaks and grid condensers can be used just as freely. Wiring Simplified.

But the complete R.C.C. unit makes for compactness and certainly simplifies wiring for some of the essential circuit connections are, of course, made in the unit itself.

Personally, I prefer an R.C.C. unit that has interchangeable components, so that the anode resistance, or grid condenser, for that matter, can be changed at any time without the necessity of referring to the wiring of the set.

But that is not so important when an amateur builds a set to a published design for the simple reason that the values will be very carefully laid out and variations from them will not be wise. However,



Messrs. Ormond make first-class L.F. transformers.

it must be ascertained that the unit carries component parts of exactly the value required for the partieular set for which the unit is to be purchased.

Components In Team.

Don't be led into accepting one

that has values "near enough." Values in components used in R.C.C. stages are very important indeed.


And what must be remembered is that each individual item is working in conjunction with other items, as I have already said.

There is a definite relation between, for instance, the value of the grid leak and that of the grid condenser in an R.C. coupling arrangement.

And you must not alter the value of the one without also altering the value of the other, and only then with a clear insight into the whys and wherefores of the design of amplifier stages.

You see, having altered those two values so that "in a pair" they team up nicely you may have to consider the advisability of rearranging the anode resistance values, changing the valve, altering the H.T., and

The design of a radio set is far from being a haphazard business, and it is up to the constructor to do his bit by using just those items recommended by the designer.



A view of an Edison-Bell R.C.C. Unit.

OUPLING DEWI

THE valve does the real work in a radio set, and all the other devices are slaves of this lamp. The acrial tuning circuit is adapted to the frequency of the received energy, and passes this on to the H.F. valve for amplification.

Popular Wireless, August 16th, 1930.

The amplified energy is then handed over either to another H.F. valve for further amplification, or to a detector valve, which then develops a low-frequency replica of the broadcasting-studio microphone current.

Standing next to the detector valve is a low-frequency amplifying valve, and there are three commonly-used methods of linking

The most popular of all is the L.F. transformer, a very straightforward and easily understood component. Choke-capacity and resistance-capacity couplings are quite familiar systems, but first of all let us deal with the L.F. transformer


Inside a Transformer.

An iron core, two windings of wire, four terminals, and a case. That is, in brief, the L.F. transformer.

You could make a transformer by winding two small bunches of wire on an iron nail. And the bunches of wire could be side by side or on top of each other. But it would not be a good L.F. transformer for a considerable number of reasons.

First of all, there probably would not be sufficient wire. You may find two or three miles of wire inside a first-class commercial production.

Then, again, the core would compare very badly with the scientifically-designed commercial version. This is not a solid mass of metal, but is composed of a number of sheets of a special alloy metal, and these sheets are known as laminations.



Here is the well-known Cossor L.F. transformer.

An informative and interesting chat about the main components that figure in L.F. stages, illustrated by a carefully prepared selection of photos of dependable L.F. Chokes, Transformers and R.C.C. Units.

By G. V. DOWDING, Associate I.E.E. ****

The reason for dividing the core into layers is so that those parasitic energywasters known as Eddy Currents are

Further, the core is always arranged so that it has what is known as a very good magnetic cir-

> cuit. You want to confine the developed magnetism to the core and windings, and not let it go spreading off into the surrounding air. The core is

> > generally of

rectangular

The new Lissen Hypernik L.F.

shape with a bar across its middle, the windings being accommodated on the bar. But miles of wire and a laminated core do not guarantee a good low-frequency transformer.

There are several other considerations.

The primary winding must have a high inductance and the secondary winding a low self-capacity, and neither quality is as easy to obtain as might be thought.

There is another factor which has not yet been mentioned that makes certain compromises necessary. This factor is "step-up" ratio.

Stepping up the Voltage.

An L.F. transformer not only passes the energy on from one valve to another for further amplification, but it also increases the voltage of that energy. A transformer has no amplifying properties of its own, and it increases the voltage at the expense of current, so that the power in watts remains the same, minus a loss occasioned by a certain amount of wastage in the transformer.

Anyway, the voltage goes up at the secondary terminals, and this enables us to get more out of the amplifying valve because, as you probably know, a valve is a voltage-operated device. The degree to which the anode current of a valve is varied depends upon the voltage or potential differences between its grid and filament.

The voltage step-up in a transformer is obtained by having a larger number of turns of wire in the secondary winding than in the primary, and the step-up effected is directly proportional with the numbers of turns of wire in these windings.

If the secondary has twice the number of turns there will be, for all practical purposes, twice the voltage, and the step-up ratio is one to two. A quite common L.F. transformer ratio is one to four, and this indicates that there is four times the amount of wire in the secondary.


Two Vital Factors.

As the amount of wire in the secondary winding is increased, so is its self-capacity, and capacity in a secondary winding is something we want to avoid. Or, at least, we want to keep it as low as possible.

You might say that we could get a higher ratio and a greater voltage step-up by decreasing the number of turns in the primary. But to do this would be to reduceother things being equal—the inductance of the primary winding, whereas we want a high inductance primary winding. A hundred henries is the sort of thing that we find in a good modern transformer, and such high inductances are obtained and the secondary winding capacity reduced by sectional winding.


By using, instead of ordinary iron, special silicon- and nickel-iron alloys the magnetic qualities of the core can be considerably increased.

The result is that a high inductance primary winding can be obtained with smaller (Continued on next page.)



An established favourite-the Mullard " Permacore."



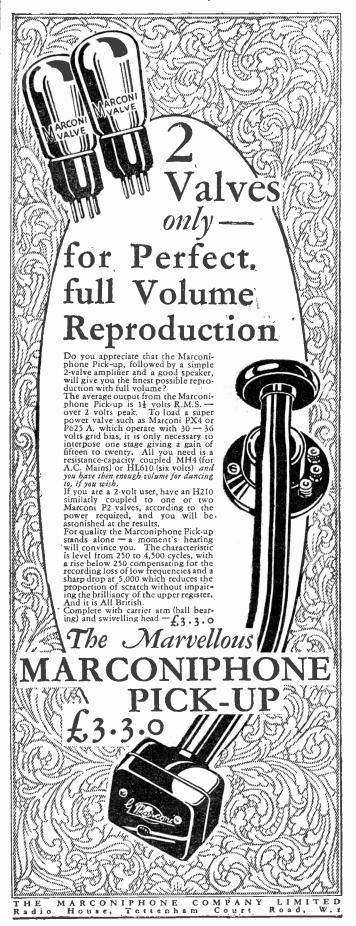



THE ingenuity of *The Daily Telegraph* Cressword Puzzles and their high standard have called forth for many years the appreciative comments of many thousands of its readers. Fifty of the earlier puzzles have now been published in book form and have been eagerly welcomed by Crossword solutionists throughout the country. *The Daily Telegraph* Crossword Puzzle Book is an ideal holiday book and can be obtained

At all Newsagents 26

or a copy will be sent for 2/10 (post paid) by the publisher of the







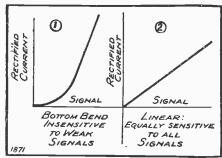
Under the above title, week by week, Captain P. P. Eckersley, M.I.E.E., late Chief Engineer of the B.B.C., and now our Chief Radio Consultant, comments upon radio queries submitted by "P.W." readers. But don't address your queries to Captain Eckersley—a selection of those received by the Query Department in the ordinary way will be dealt with by him.

A.C. Valve Detector.

G. C. (Tottenham).—"Is it possible to arrange an indirectly-heated A.C. valve as a detector in such a manner that it can deal with a considerable signal input and yet be very sensitive to weak signals. I understand that the bias would have to be altered to suit the two sets of conditions."

What you are saying is, can I get an indirectly-heated cathode valve which, connected in some way as a detector, has perfectly linear response. Because if you will see my diagrams, one gives a non-

GRID DETECTION BEST



Showing non-linear and linear rectification by a valve detector,

linear bottom bend response, and is insensitive to weak signals. The other, a straight-line detector, is equally sensitive to all intensities of signals (within limits).

It has lately been proved that grid-leak detection approaches linearity provided the valves are correctly chosen. The main point is to use the detector as an L.F. amplifier, plenty of volts on the anode and a not-too-high value of grid leak.

Write to valve manufacturers, putting question and answer as on this page, and they will be sure to help you to choose.

N.B.—Remember, plenty of anode voltage and a smallish (relatively) grid resistance.

The Best Aerial Wire.

B. T. S. (Kilmarnock). "I have recently noticed that most peculiar claims are made for some types of aerial wire, such as an improvement in quality, increased pick-up—in fact, the use of such wire makes a crystal set equivalent to a single-valve receiver.

"I am unable to see how any aerial wire can possibly make this difference, and I should be glad to receive an explanation of this." I am unable to see how any aerial wire composed of an ordinary copper wire and arranged physically in exactly the same way can increase the sensitivity of the set to which it is connected.

It, maybe, is a failing of mine, and I may be ignorant, and without doubt those who claim the advantages you enumerate must have an honest motive, but, as a technician, I fail to see the technical processes which bring about the effect claimed.

I am sorry to expose my ignorance but, always desiring to learn, perhaps you could write to those who claim the superiority, and ask them exactly what it is that happens, and if you would then write and tell me I would be extremely grateful to you.

After all, those discoveries should be given to the scientific world because patents protect the inventors commercially.

A Mains Problem.

V. L. (Tottenham, N. 17).—" Here is an interesting problem I came up against recently.

"I owned a four-valve set incorporating an ordinary neutralised H.F. valve which normally gave me a good degree of selec-

tivity at the above address. Having A.C. mains available, I decided to change over to directlyheated A.C. valves, and, havingdone so, found to my dismay that the aerial tuning had become extremely

'flat.'
"I tested all voltages, coils, aerial and earth, and made certain the H.F. valve

SX 4/870

CHOKING THE MAINS

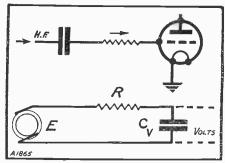
Using H.F. chokes in the mains supply.

was properly neutralised, yet the trouble still persists Can you kindly suggest how I might overcome the difficulty?"

You have changed nothing except the valves. I assume that the magnification obtained is much the same as before and that you are not mistaking greatly increased sensitivity for apparent lack of selectivity, which is one possible explanation.

I reject it because you have given me no evidence that such is the case; but if it is so, reduce the size of your aerial, when apparent selectivity will be restored. But you have done something else; you have tied on to your earth point a great mass of electric wiring.

THE H.F. STOPPER



How the series grid resistance works.

You have, in fact, brought up your mains to the set, and the high frequency may be all over the place because of this. May I suggest putting a pair of air-cored chokes in your incoming mains leads and perhaps a SMALL condenser across as shown?

The H.F. Stopper.

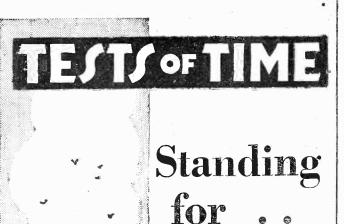
A. T. (Muswell Hill).—"Is the value of a grid leak used in series with the grid of an L.F. valve as an 'H.F. stopper' usually critical?"

Oh, no, it's not critical. The point is that the electrical system can be represented as a voltage applied in series with a resistance to a condenser. (See above.)

We want the resistance R to be of such


We want the resistance R to be of such a high impedance compared with the grid earth capacity of the valve (C_v) , that impedance of C_v is negligible compared to R.

If C_v is 10 m-mfds, and the frequency is 10^6 , say, then impedance of C_v is about 15,000 ohms, and R has to be larger than that by, say, five times. But I don't know what the value of C_v is taken to be. At any rate, R is not critical, surely,



. . . over 200 years, this fine old building, on which Sir Christopher Wren worked for thirtyfive years, has truly stood the test of time. The Telegraph Condenser Co. have spent 25 years entirely on making "The condenser in the green case "-and this, too, has stood the test of time. The name T.C.C. on a condenser is the undisputed hallmark of accuracy and dependability. For this reason it will pay you to use T.C.C. Condensers in your next Set.

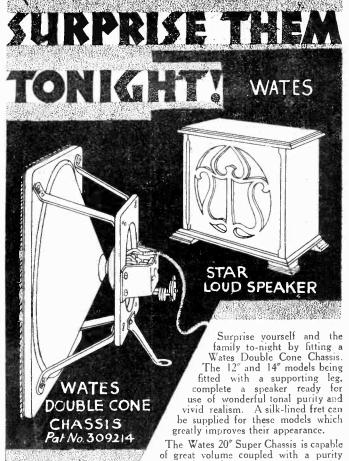




The condenser illustrated is the .0003 mfd. T.C.C. flat

ST. PAUL

ADVERT. OF THE TELEGRAPH CONDENSER CO. LTD., N. ACTON, W.3



PRICES: £ Wates Chassis 14"
Bracket 20"
Wates Star Unit 20"
Wates Star Unit 30 Mahogany 20 Mahogany 20 Mahogany 30 Mahogany for fitting various units to speakers
Wates 20", complete
Oak
M-1 Universal bracket(only)


Mahogany
Silk-lined fret for 12"
Chassis
For 14" Chassis

and realism that surpasses any moving coil speaker. The Wates Star Unit, sold separately at the reduced price of 30/-, is the acknowledged acme of unit perfection.

The man who wants the finest reproduction obtainable will invariably choose the Wates

WARNING.-When buying the Wates Patent Chassis beware of imitations with the Cones fixed to the bafflesinsist on seeing the name Wates before purchasing.

Obtainable from all radio dealers.
Write direct for catalogue to:
THE STANDARD BATTERY CO. (Dept. P.W.),
184-188, SHAFTESBURY AVENUE. LONDON, W.C.2.



THE PERFECT SET.

THE PERFECT SET.

The Editor, POPULAR WIRELESS.

Dear Sir.—I have found the "Perfect Set" for local conditions. As I am interested in foreign stations as well as the local, and as the two B.P. Stations come in on a loud speaker worked off a crystal set I required something above the average.

I have made up the "Magic" Three, the "Magic" Four, the "Magic" Two, and the "Magic" H.F. Unit, and given them all a good try-out.

The "Three" with the addition of a "Brookmans Rejector" gave good results on foreign stations, but was really too powerful for local reception, as even with a volume control, it was hard to get really good quality. The only way to get really good quality was to use an indoor acrial about 6 ft. long.

The "Four" is a fine set. Very selective and there is no need to use a wave trap with it. I have got over 60 stations with it at good loud-speaker strength, but the same trouble occurs with the local. I could get both B.P.'s with an inside aerial, 4 ft. long, at full loud-speaker strength.

Then I made the "Two." The quality on the two B.P.'s is superb. I have an old reaction condenser in the aerial lead and mounted on the panel. With this in action there is no need of a wave-trap as the two B.P.'s are quite separate, and it also acts as a most delightful volume control. I have also built in the H.F. unit so that I can switch it on when required, and with this in action I can get all the stations I want. The long-wave stations are so strong that one has to shout to make oneself heard in a large room and the quality almost as good as the locals.

I use a pentode and an output filter with a Regen-tone mains unit and large cone speaker. When using the H.F. unit, of course, the condenser in the aerial lead is not required as the set is very

I should like to thank your staff for the very fine

I should have to state of the sets you turn out.

Now what about a "Magie" Four, with two H.F. stages and plug-in 2-pin colls, with three tuned stages, not ganged? A "Super Magie"!

Yours faithfully,

C. H. N. SMITH.

Ealing, W.13.

TWO FINE SETS.

TWO FINE SETS.

To The Editor, POPULAR WIRELESS.
Dear Sir,—I have just made your "Economy" Three, and I wish to congratulate you for same. This set should fill a long-felt want; the volume with 120 volts H.T. is amazing. I have not had an opportunity of testing for selectivity as yet. ('an you give me the number of turns required for a coil for 5 X X?

250 X-coil, 75 or 100 for reaction.—Eo.
Whilst on the subject my colleague wishes to thank you for The "Mavic" Three (we make these sets alternatively as they are introduced), also every success to the "Blue 'un."

Yours faithfully,

F. V. Almer.

Leicester.

CORRESPONDENCE.

THE PERFECT SET.

TWO FINE SETS.
VICTOR-KING "MAGIC."
THE "MAGIC" FOUR.

Letters from readers discussing interesting and topical wireless events or recording nunsual experiences are always welcomed; but it must be clearly understood that the publication of such does in no way indicate that we associate ourselves with the views expressed by our correspondents, and we cannot accept any responsibility for information given—EDITOR. sponsibility for information given.—EDITOR.

A. VICTOR-KING "MAGIC."

The Editor, POPULAR WIRELESS.

Dear Sir,—I have been most pleased with the "Magic Four" ever since I built it—its stability when working from D.C. climinators, its selectivity and its tremendous volume have been its most pleasing features, and yet there is one drawback as against your "Titan" series, and that is the necessity of changing three coils whenever one wished to change from one wave-band to the other.

I have watched with interest the various ideas for "wave-changing," but I have not liked the idea of eight point switches and six coil holders and coils in the set, and so, until I read about the "Vee-Kay" Four in "Wireless Constructor," July, 1930, I have not done anything to do away with the rather tiresome business of coil changing. I thought it would

be a good idea to try Mr. King's method on the "Magic" Four, and I am pleased to say that my new "Yee-Kay-Magic" Four comes well up to aventation.

"Magic" Four, and I am pleased to say that my new "Vee-Kay-Magic" Four comes well up to expectations.

I left the L.F. end of the set as it was, put in the extra coil holder in the H.F. end and used a Wearite D.P.D.T. switch for wave-changing. Then I used the old reaction coil holder for the extra coil in the tuned anode, and made the two neat and ridiculously cheap reaction coils as specified by Mr. King (a hank of 20 turns of No. 26 gauge D.C.C. stuck on to the short-wave coil, and a hank of 50 turns of No. 32, D.S.C. stuck on to the long-wave coil).

These were connected in series and were connected to the plate of the detector valve, the differential reaction condenser and H.F. choke exactly as in the old "Magic" Four. I used a second Wearite D.P.D.T. switch for changing over the anode coils and on the first try-out the results were perfect.

When one thinks that a perfect reaction coil can be made for any of the "Magic" series for a penny, and the coil holder dispensed with, one would think that it is worth while for any set builder to seriously consider this method of sticking his reaction coils on to the "X" coils and fastening two crocodile clips on to the ends of the wire.

He has then a double coil with all the advantages of the two-coil method, and a saving of about 5/-. Also this method of obtaining reaction by two coils in series is so simple that one would have thought that it would have been given more prominence before now.

Yours truly,

Denalighshire.

Denbighshire.

THE "MAGIC" FOUR.

THE "MAGIC" FOUR.

The Editor, POPULAR WIRELESS.

Dear Sir,—Since my last letter, I gave up the "Magic" Three and have now built the "Magic" Four 1930, and I am glad to inform you that it has turned out better than I cx—ected. The volume is terrific and this set is fit for a very large hall. I am getting all the S.A. stations at more than I can bear strength.

But, on the short waves, it is simply marvellous; the tuning is very simple and some stations I can tune-in as if I was tuning in the local broadcasting stations. On some it is free from hand-capacity entirely.

In order that you may be able to verify, I mention that on Monday, 19th May, I got 6 5 8 W broadcasting an International Concert, I got him when he was broadcasting from Brussels, from where he went on to

Brussels, from where he went on to

Brussers, non
London.
In conclusion, please accept my sincere congratulations for the set and thanks for same.
Yours faithfully,
M. D. BARMANIA.

M. D. BARMANIA. Umzimkulu, E.G., South Africa.

3000

A FINE FOUR-VALVER.

Mr. Currie's "Magic" circuit, which includes a Victor King wave-change scheme.

JUDGING from the steady fall in my correspondence of late, I should imagine that most of the true short-wave enthusiasts are now engaged in the peaceful occupation of sun-bathing on the beach of some distant resort, far from the worries of radio.

Perhaps I may be allowed to tell them that they are not missing anything! The short waves are still dead, and I, personally, am getting all ready to bury the corpse. It hardly seems as if those good conditions that we all expect daily are ever destined to return.

Probably my departure for a fortnight's holiday later on will coincide with a phenomenal improvement—for a fortnight!

A New Norwegian.

The remarkable fact is that the highpowered stations are hardly affected at all; but the amateurs, even the "semi-com-mercial" amateurs, are completely blotted out. V K 2 M E, Sydney, for instance, is still being heard consistently by a number of my correspondents. The "Elettra" on 26 metres, comes next in order, and quite a number mention a new Norwegian broadcasting station on 31 metres.

Rome (3 R O) on about 33 metres, is not attracting quite so much attention as when he first came on, but several readers mention Rome on 80 metres as being a good station on which to test.

SHORT-WAVE NOTES. By. W. L. S.

My stock station for showing non-technical visitors is Zeesen. Quality of reproduction (even on my "hot-stuff" shortwaver) is so amazingly good, and strength so great that it never fails to impress the ordinary broadcast listener, who has probably never heard a German station so strongly in his life, even with a set using twice the number of valves.

I have to hand an interesting letter from an amateur in Nigeria. The most striking point in the letter is that he says nothing is ever attempted about 40 metres on account of atmospheries. This alone ought to encourage some of our enterprising firms to make "Overseas Model" receivers. This gentleman uses a "Thomas Model Short-Waver," described in "M.W." some time back, although he has had several other sets at different times.

X's and Wavelength.

As usual, he mentions Huizen as the star station, with runners-up in the persons of Bandoeng PLE, Kootwyk, W2XAD, W8XK, Rome 3RO, and G5SW quite passable on occasions.

In connection with atmospherics, he says that they are rarely audible below 17 metres, even during a lightning storm. I confirm this from my own recent experi-Above 25 metres he finds it is almost impossible to work during daylight for months on end, although the noise quietens

down after 10 p.m.
Yes, J. F., I confirm all your remarks about G 5 S W, but I think a change is imminent. I think the wave-length used is against the station, in the first place. The 31-metre stations probably get out better simply by virtue of the different wave-length, apart from the question of power or efficiency.

That "Mush."

This atmospheric and "mush" business is very puzzling, even here in London. At certain times of the year when conditions are good enough to warrant one's loss of sleep in the early morning, there is often a queer rushing sound to be heard that is absent at all other times of day. This seems to come in only when conditions are extra good, and I have noticed it repeatedly over a period of several years.

One can, conversely, always tell a bad morning or evening by the complete absence of background,

fits any gramophone and gives perfect music



COMPLETE

You have no idea how good gramophone reproduction can be until you have heard it reproduced with the aid of a B.T.H. pick-up. Its brilliant performance will be a revelation. You can get a B.T.H. pick-up complete with tone arm for 45/- or supplied with four adaptors thus enabling it to be fitted to the tone arm of any gramophone.

THE adapto tone as Let it pleasu

Let its fine performance give you the pleasure of perfect reproduction.

PICK-UP and ADAPTORS



THE EDISON SWAN ELECTRIC CO.,LTD.

Radio Division,

Radio Division,

1a Newman Street, Oxford Street, W.1
Showrooms in all the Principal Towns

EDISWAN

117 04

THREE NEW CHARTS



Build your own

FERRANTI H.T. SUPPLY UNIT

The Ferranti H.T. Supply Units are accepted as the standard by which all such apparatus should be judged. They are designed to afford adequate power, silent power—and completely safe power. Constructional charts are available from which it is easily possible to build a unit exactly suited to your needs; a unit which will conform entirely with the requirements of the Institution of Electrical Engineers.

Here are given brief details of the three latest charts. Make your choice—or write to us stating requirements and put an end once and for all to the H.T. battery bugbear.

TYPE No. 1.—Describes a unit for use on A.C. Mains of 200/250-volt 40/100 cycles. Incorporates a Westinghouse Metal Rectifier. Capable of an output of up to 100 milliamps at 200 volts (at lower milliamp outputs the voltage is higher). Designed for use with the most powerful receivers and amplifiers that can be used in the home. The instructions show that by the omission of certain components the unit can be adapted specially for feeding all sets of the Screened Grid Three type.

TYPE No. 2.—This has a similar performance in every way to Type No. 1, except that it employs a Valve Rectifier which is lower in price, but may need replacement from time to time. The output is up to 80 milliamps at 200 volts.

TYPES 7 and 8.—This chart describes two units. One is suitable for three-valve receivers calling for not more than 120 volts, 20 milliamps, and the other is for use with similar receivers having a rather larger Super Power Valve in the output stage. It gives 180 volts, 30 milliamps.

FERRANTI LTD.

HOLLINWOOD

LANCASHIRE



All Editorial communications should be addressed to the Editor, POPULAR WIRELESS, Tallis House, Tallis Street, London, E.C.4.

The Editor will be pleased to consider articles and photographs dealing with all subjects appertaining to writes work. The Editor cannot accept responsibility for manuscripts or photos. Every care will be taken to return MSS, not accepted for publication. A stamped and addressed envelope must be sent with every article. All inquiries concerning advertising rates, etc., to be addressed to the Soie Agents, Messrs, John it lie, Itd., 4. Ludgale Circus, London, E. A.

The constructional articles which appear from time to time in this journal are the autome of research and experimental work carried out with a view to improving the technique of wireless reception. As much of the information given in the columns of this paper concerns the most recent developments in the radio world, some of the arrangements and specialities described may be the subject of Letters Patent, and the amateur and the trader would be well advised to obtain permission of the patentees to use the patents before doing so

QUESTIONS AND ANSWERS.

A "MAGIC" THREE FAULT.

H. G. (Sheffield).—"I have recently made up your 'Magic' Three for a friend of mine, and am somewhat disappointed with the results therefrom. I have taken great pains with the wiring, and have placed the commenced with wider apart than the design ponents slightly wider apart than the design as issued in 'P.W.', owing to the fact I had

a larger panel and baseboard at my disposal.

"Results on the long waves are pretty satisfactory and volume on 5 X X excellent.

> CAN WE HELP YOU WITH YOUR SET?

Perhaps some mysterious noise has appeared, and is spoiling your radio reception?—Or one of the batteries seems to run down much faster than formerly?—Or you want a Blue Print?

Whatever your radio problem may be, remember that the Technical Query Department is thoroughly equipped to assist our readers, and offers an unrivalled service.

Full details, including scale of charges, can be obtained direct from the Technical Query Dept., POPULAR WIRELESS. The Fleetway House, Farringdon Street, London, E.C.4.

A postcard will do. On receipt of this an Application Form will be sent to you free and post free immediately. This application will place you under no obligation whatever, but having the form, you will know exactly what information we require to have before us in order to solve your problems.

LONDON READERS PLEASE NOTE: Inquiries should NOT be made by 'phone or in person at Fleetway House or Tallis House.

Radio Paris and Hilversum are at fair loudspeaker strength. It is on the medium waveband, however, where the fault lies.

"5 G B, Local, Manchester, are all good speaker strength, but when we try for the foreign stations results are poor. I have used

all good parts.
"The coils are made up as detailed in a recent article in 'P.W.,' except that I have made them all X coils, tapping them pro rata as for the 60 X size. I made a 75 X: 50 X and a 200 X and have used two C.T. coils, 35 and 100 for reaction, not using the CT. terminal, of course.
"The aerial condenser is of modern design,

titted with S.M. dial. On tuning with this

condenser, which is O.K. mechanically and electrically, the stations all seem cramped from 0 to 50 degrees, but nothing but morse signals above this reading.
"On my own set (the "Radiano Titan"

the stations are all spread evenly over the dial so it makes me think there is something wrong with the aerial or det. end of the set.
"My friend's aerial is about 60 ft. single

wire, well insulated, led in direct through the window, the only joint being in the lead-in tube. Earth is a galvanised pole with lead soldered into it.

"The lead-in is only 6 ft. long. batteries, etc. Can you throw any light on my trouble?"

("P.S.—The B.P. rejector is a really great device and does all you claim.")

device and does all you claim.")

We are afraid that the trouble lies in that homemade tuning coil you are using for the L.1 socket. Are you sure that the number of turns, etc., is correct, and have you got it so arranged that the aerial is tapped at the lower end of the coil and not in towards the top of it?

If the tuning condenser is of .0005 capacity and the stations tend to be all in the first 50 degrees, it is almost certain that the coil is nucle too big and that some of the turns taken off it would assist in curing the trouble.

We should try the effect of using a bought 60 coil so as to compare it if you can get hold of one, and also of reversing the coil holder connections if necessary.

also of reversing the coil holder connections if necessary.

(The improvement to the anode resistance that you mention would probably make for better control and ease of handling, but it would not affect the placing of the stations on your dial, which is the real trouble. The only thing that is likely to affect this is the reduction of the capacity of the aerial tuning condenser if too big (which seems very unlikely) or a reduction in the number of turns of wire in the coil which is tuned by this condenser.)

IMPROVING SELECTIVITY WITHOUT ALTERING THE SET.

H. J (Hampstead) .- " I wonder if you could help me with the following rather unusual circumstance? The set I am using is a threevalver which belongs to a friend who has gone abroad for twelve months, and who lent me it

abroad for twelve months, and who lent me it to use exactly as I like while he is away.

"It has been a great blessing, and was absolutely perfect before the London station went to Brookmans Park, when a certain amount of trouble occurred by getting two programmes mixed up together. However, it was bearable and by altering the twing I was bearable and by altering the tuning I could generally get the one I wanted most.

"Recently, however, I moved to a different address where I find that I am quite unable to separate the two. I have called in the local wireless people and two of them have told me the same tale, namely, that I must alter the set to a more up-to-date circuit.

"As it is not my own set, I am particularly loth to do this, so I come to you as a last resort. Is there any way so that I can get either programme, and hand the set over to my friend exactly as I received it?"

Yes, you can improve the selectivity by external terations alone, if you are prepared to make a simple modification.

modification.

What you will have to do is to undo the aerial from the aerial terminal on the set, and take it to a new little unit, a lead from this unit going to your aerial terminal in place of the direct lead as before. The unit consists of a plug-in coil alolder, a plug-in coil size No. 60 or 50, and a variable condenser of about 0005 infd. maximum capacity to tune this coil.

The condenser can be either of the ordinary tuning type known as an "air" condenser, or one of the small semi-variable condensers that are boxed up and have a screw-down adjustment which enables the capacity to be altered. In addition to these you will need a very small neutralising condenser and a couple of terminals.

Mount the coil holder and the condenser on a board or panel, or in a box in any convenient way, with the neutralising condenser standing close and the two terminals conveniently placed upon the unit. Mark one of the terminals A and the other E.

Now join up the A terminal to one side of the coil holder, to one side of the variable tuning condenser, and to one side of the neutralising condenser. Join the E terminal to the remaining side of the condenser, and to the remaining side of the coil holder.

FASY ALTERATION.

The unit is now ready and all you have to do is to take the aerial lead off the set, place it on the A terminal of the unit. Leave the earth lead joined to the set, but connect it also to the unit's E terminal.

Then take a short piece of flexible wire and run it from the acrial terminal on your set to that side of the neutralising condenser which was left vacant. Set this condenser about half-way round or less and then tune your new variable (or semi-variable) condenser.

The easiest way to do this is to leave the condenset in the set adjusted to its normal position for tuning, say, the London Regional, and vary the new condenser on the unit until the programme from this station comes in at good strength.

station comes in at good strength.
You will find you can then vary the rolume by readjusting the neutralising condenser, and after a satisfactory strength has been obtained note the positions of the two variable condensers for the London Regional station, and repeat this procedure for the National Porgramme. That is to say, first tune the set to receive the National programme with the aerial to the unit and tune the unit until the National programme also has been brought in there, noting the condenser setting for this station. condenser setting for this station.

It will be found that when the unit is in use the tuning is not as before, very wide or non-selective, but is extremely sharp, and, in fact, you may have some little difficulty at first in finding either of the transmissions unless the tuning on the set itself is properly adjusted to that station.

When you have found the respective readings all you have to do is to leave the unit in circuit permanently and to adjust the condensers to their

(Continued on page 628.)

TECHNICAL **TWISTERS**

No. 22. NEUTRALISING.

CAN YOU FILL IN THE MISSING LETTERS?

Prior to the advent of the S.G. valve, high-frequency amplifying valves were unstable, owing to the between the grid and plate.

The effect was as if a small

a small had been joined between these points, permitting a certain amount of feed-back.

To neutralise this, a was connected externally between and circuits.

By means of a separate neutralising winding it was provided with impulses which were in pressure but opposite in to those causing the instability.

The missing words (in order) of T.T.

No. 21 were: Directional; Rotated;
Directions; Maximum; Interference.

For all circuits in "Popular Wireless" use

Modern Components for Modern Circuits

THE NEW COILS (Approved Design). Coil with Selector Switch, Tuning 17 Per pair and Coupling Coil Unit H.F. Chokes -6 6 **Potentiometers** 4 Õ Volume Controls Battery Switch 1 0 0 L.F. Chokes, 20-henry -6

Mains Transformer, Universal Input H.F. By-Pass Unit Anti-Capacity Switches, all sizes. Standard 6 x 6 x 6 ½ Screening Box (in heavy gauge aluminium), grey finish, 6/6; polished 7 6

Write for illustrated

238

WRIGHT & WEAIRE, LTD., 740, High Road, London, N.17 'Phone: Tottenham 3847/8.

Mains Transformer for 30/ "Orgola" H.T. Supply Unit



"We're Fluxite and Solder-The reliable pair; Famous for Soldering, Known everywhere! Wherever we go We're invited to stay. For WE make Soldering Merely child's play!"

See that Fluxite and Solder are always by you—in the house workshop, garage—anywhe.e where simple, speedy soldering is needed. They cost so little but will make scores of everyday articles last years longer! For Pots, Pans, Silver and Brassware; RADIO; odd jobs in the garage—there's always something useful for Fluxite and Solder to do.

FLUXITE SOLDERING SET

ANOTHER USE FOR FLUXITE: Hardening Tools and Case Hardening. Ask for leaflet on improved method.

Simple to use and lasts for years in constant uso. Contains special small space's soldering from with non-leasting metal handle; pocket blow lamp. Fluxite. Solder, etc.; and full instructions.

7/6 COMPLETE



FLUXITE LTD. (Dept. 324), Rotherhithe, S.E.16

All Hardware and Ironmongery Stores sell Fluxite in tins, 8d., 1/4 and 2/8. WILL HAVE

MECHANICS ALL

SIMPLIFIES SOLDERING -IT



that records exact rendering, without scratch, with perfect balance of tone and volume.

Any good record reproduced through the Wates Pick-Up looses nothing! The perfect balance and exact weight scien-The tifically calculated to exert the correct pressure upon the delicate indentations in the grooves, reproduces all those subtle gradations of tone without which music looses most of its charm.

Actual side-by-side test with other instru-ments immediately reveals the beautiful quality of reproduction on which the Wates Pick-Up has carned its popularity amongst music lovers.


Ask your dealer to let you hear it, then try out your favourite records at home. The difference will astonish you. Obtainable from all good-class dealers or write direct for illustrated literature describing this perfected instrument.

Wates Star Pick-Up, oxydized copper finish, complete with adapter to fit any type of tone arm, 21/-. Wates Pick-Up Arm, finish to match pick-up, 7/6.



THE STANDARD BATTERY CO. (Dept. P.W.), 184-188, SHAFTESBURY AVENUE, LONDON, W.C.2

What do you look for in a Wireless Set?



Performance? Appearance? Low Running Costs?

On each of these points, the Lotus 3-valve S.G.P. All-Electric Receiver scores full Unequalled width of range, giving perfect, trouble-free reception under all conditions—ample volume, highly developed sensitivity and selectivity (enabling unwanted stations to be cut out with ease) and crystal clarity of tone.

In appearance, an elegant piece of furniture of which you can be proud-not merely a cabinet.

Running costs practically nil. No batteries needed all power being taken direct from the electric light mains.

Price £21 cash or 12 monthly payments of £1.19.9

Ask your dealer for a free demonstration and full details of this remarkable set.

ALL ELECTRIC RECEIVER

GARNETT WHITELEY & CO., LTD. (Dept. P.W. 12).

Lotus Werks, Mill Lane, Liverpool.

RADIOTORIAL QUESTIONS AND ANSWERS.

(Continued from page 626.)

respective readings as required. Probably you will find that with the unit thus installed you can make selectivity so sharp that it is necessary to know the settings for the stations, for it may be quite easy to pass them altogether unless you know where to look for them.

THE "EUROPEAN" THREE.

D. F. T. (Exmouth, Devon).—"I am going to build the 'European' Three, described in July 26th 'P.W.,' but should like to use an R.C. stage instead of two transformers,

if possible.
"Left over from my old set I have a 'second stage' R.C. unit in good condition. It is marked +, A. G, and L.T. Where should these connections go?"

You should get good results from the arrangement—Mount the unit on the baseboard in place of LFT.2. "LT." on your unit corresponds with G.B. —; "G" with "—G."; "A" with "Plate"; and "+" on the unit corresponds with "H.T. +" transformer connection.

WHAT DO YOU THINK

ABOUT THIS?

A Lambeth reader of "P.W." worked a home-made loud speaker from a "Magic" Three with such success that another "Magic" Three enthusiast (who lived at Croydon) commissioned a similar loud speaker.

The set, the loud-speaker unit, the chassis, and the L.S. cabinet, etc., were all duplicated, and when finished the second loud speaker worked magnificently on the Lambeth set. But when taken (by 'bus) to Croydon and connected up there, it was insensitive and unsatisfactory. The set to which it was joined was in perfect order, and all connections were O.K. So eventually the new loud speaker was examined again, and it was found that—

Can you guess what was wrong?

N.B.—There is no prize for answering thisbut from time to time we shall give a radio problem (followed the next week by the answer) in the hope that readers will find them both interesting and instructive. (Look out for the solution to the above next week.)

The trouble which was described last week—loss of signals when an S.G. H.F. unit was connected up—proved to be due to a confusion of the valve's connections. (The terminal on the top of the bulb is the plute, or anode, or output terminal, and not the screen. The screen is joined to that pin of the valve which is opposite the grid pin.)

LOUD-SPEAKER CONNECTIONS.

LOUD-SPEAKER CONNECTIONS.

L. N. (Herts.).—"The whole time it has been in action the set has given the utmost satisfaction, and I was particularly pleased with the loud-speaker reproduction, because I had made the instrument myself (the Mural

Cone), from the instructions in 'P.W.'
"Unfortunately, the loud speaker suddenly failed me. so I took it to a friend for an overhaul, and he told me that it was 'de-magnetised' and useless. I cannot make out why it should give out in such a fashion, and should be your selection for the first terms of the such as the state of the such as the suddenly the suddenly the such as the suddenly the such as the suddenly the sud should be very glad if you could tell me the reason and how I can put it right."

Your connections between the set and the speaker were wrong. Except in cases where an output filter circuit is used, it is very important that the loud speaker should be connected in circuit the right way

round.

Here is the reason. If you look at the diagram from which it was built, or if you examine the set itself, you will see that the plate terminal of its last valve holder is connected to one of the "loud speaker" terminals, the other "loud speaker" terminal going to the H.T. positive on the battery. So all the current from the H.T. battery to the plate has to flow through the loud speaker. through the loud speaker,

Whenever an electric current is flowing it is accompanied by a magnetic effect, so that by running a current through the loud-speaker windings you are, at the same time, introducing a magnetic action

there.

Now the loud speaker itself depends for its action upon a magnetic field around the permanent magnet inside it, and every loud-speaker manufacturer knows that a valve's plate current running through the instrument will either assist this permanent magnetism, or oppose it, according to the direction in which that current is made to floor.

If you examine your loud-speaker terminals you will add to the control of the direction in the control of the current is made to floor.

which that current is made to flow.

If you examine your loud-speaker terminals you will find that one of them is marked + and the other -, or else one has a red terminal and the other a black one, or some other distinguishing mark has been arranged for so that the two can be distinguished.

other —, or else one has a red terminal and the other a black one, or some other distinguishing mark has been arranged for so that the two can be distinguished.

If the actual terminals of the loud speaker are bidden from sight and, instead, it is provided with a cord, you will find that the two ends of the cord are distinguished from one another in a similar fashion. Probably one is coloured red, or has a red thread running through it, or the tag itself is shaped or coloured or marked, for identification of + and — leads, Similarly, that loud-speaker terminal on your set, which is connected (internally) to the H.T. + terminal, should be marked with a + sign, and the other loud-speaker terminal (which goes to the plate of the last valve) should be marked with a - sign. When you connect up your loud-speaker leads the red one (or that which is marked +) should ALWAYS be joined to the + loud-speaker lead should, of course, go to the - loud-speaker lead should, of course, go to the - loud-speaker terminal on the set. And the — loud-speaker lead should, if course, go to the - loud-speaker terminal on the set. When joined in this way, current flowing through the instrument will not be opposing the permanent magnets uside it. If the leads are reversed, your current is continually at variance with the permanent magnets, and in due time they will suffer to such an extent that results will "fall oft," and the speaker become relatively insensitive or silent altogether.

It is then said to be "de-magnetised," and this, no doubt, is the trouble with your speaker.

Unfortunately, the trouble is one which can only be put right by a properly-equipped factory, so we should inquire of the makers whether they are prepared to do this for you. Possibly they may recommend you to get it re-magnetised by another firm specialising in this class of work, but in any case the job is one that cannot be undertaken by an amateur.

SHORTING THE SHORT-WAVE CONDENSER,

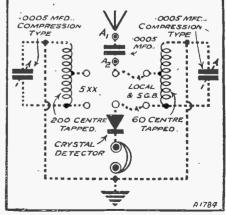
S. W. P. (Paddington, London, W.).—" For the short waves I want to use a '0003 condenser (fixed) in series with the ordinary tuning condenser, to give finer tuning. Would it be O.K. to bring this fixed condenser in and out of circuit by an ordinary on-off switch on the panel?"

The method you suggest is quite satisfactory, provided it is carried out properly.

The leads to the panel must be short and well-spaced, and the switch itself must be one with a good strong contact in the "on" position.

When in the "off" position it must merely open the circuit definitely and cleanly, so, provided you choose a suitable switch and fit it properly, the scheme should give good results.

POPULAR "WIRELETS" No. 16



The dotted lines show the connections of last week's "Wirelet," the circuit, providing easy wavelength-changing without the necessity of re-tuning after the condensers have once been set,

RUSSIA'S "RED" RADIO

Details of broadcasting in Russia, where talks take up the greater part of the programmes.

From a SPECIAL CORRESPONDENT.

THE Soviet did fairly well out of the Prague wave-length conference—and it meant to do so! Broadcasting is a communistic thing which the heads of the Soviet regard as one of their most dangerous weapons, and they intended to get as many exclusive wave-lengths as they could.

In the end they got only one exclusive wave—Kharkov's 1,304 metres—but they have ten others, all on the long waves: and what a lot of talk is broadcast! Komintern's 40 kilowatt station comes in well, though most of the other Russian stations are difficult to get just now. and broadcasts in many languages (including English) but mostly Russian, of course, are given. One talk follows another.

Behind the Scenes.

What is it, ask those who don't understand the language? Is it educational talk, or dangerous Soviet propaganda? Let me take you behind the scenes of Soviet broadcasting.

Last year there was a rumour that "the Russian stations" were sending out anti-Polish propaganda in order to create a new European trouble, and that a Polish amateur station had been started to jam the Russian transmissions. Two daily papers in this country took up the rumour and said that Russian broadcasting ought to be controlled—or stopped!

Needless to say, there was nothing

serious in the rumour. There was a station transmitting the offending talks, but it was proved to be run by a couple of amateurs, financed by a political party of no importance, and the power was only a few watts. Directly the Soviet Government heard of this, strict action was taken. Stirring up radio trouble is not the Soviet's way of going about things, although "red" propaganda propaganda without direct reference to any station is broadcast day after day.

Witch-craft!

Now, there is a body known as the Radio Peredacha in Moscow. This arranges programmes and directs the amount of Russian patriotism which shall be broad-

cast. It is more of a Government body than the B.B.C. It is the Soviet's "Publicity Agent."

What dwellers outside Russia fail to understand is that the Soviet is not wishing to convert the world to "Bolshie"-ism. It wants first to bring the whole of Russia into line. That is why there is so much

talk on the wireless. It is 75 per cent high-pressure education!

Look up the list of Russia's stations, and you will find Moscow, Kiev, Sverdlovsk, Moscow-Stehelkovo, Leningrad, Tiflis, Rostov, Moscow Popoff, Kharkov, Bakou and Moscow Komintern—eleven altogether; yet there are actually over fifty stations working in Russia, many of them not recognised by the Soviet.

A big difficulty is that Russia is so large, and is peopled largely by village folk. This latter disadvantage is hard to dispel, for the simple peasants are afraid of wireless, and the Soviet has had to send many technical men touring the country to prove, in the outlying districts, that ether-waves don't work witch-craft!

There was a remarkable instance, at the opening of the New Komintern station. of the ignorance of the country folk. A party of farmers in the village of Wiatehka, who were able to hear radio for the first time, were invited to a communal-listening meeting; but they held a meeting on their own, first of all, and decided that the radio waves were the cause of the bad crops at the beginning of the year. Then they cheerfully burnt down the house where the Soviet test receiver was installed, and chased the Soviet radio officials out of the village!

The Urge to Educate.

Yet the idea of the Soviet is to run radio by the people for the people. A strange sight to a foreigner is the costume worn by station officials. Coarse caps, mufflers and leather jerkins are the order of the day, but anyone who has been to Leningrad in the after-Revolution years will know that this is in keeping with the present communistic Soviet ideas.

The capital is a gay city at night, in parts, but the lack of money and the depressing communistic schools and kitchens, which make mere "units" of men and women alike, are reflected in the broadcasting.


In Russia there is, to-day, an educational "urge," and the average Englishman who understands Russian will not want to listen to the Soviet stations for more than a few minutes. To cover the whole of the country the talks are given in four dialects, and in English, Finnish and Esperanto.

All Talk

There is a children's hour, as unlike our own as could be imagined, for, again, it is all talk. The little children are, after the Revolution, known as the Young Lenin, and the Young Lenin talks on the wireless are for kiddies up to about ten years of age.

It is harmless school" talk, and not anti-British propaganda; so we needn't bother!

IN A RADIO INSTITUTE AT MOSCOW



The main use of broadcasting in Russia is for educational purposes, but many of the peasants think it is witch-craft, and therefore practical radio instruction is very necessary.



THIS Aid comprises the latest, sensitive SUPER-MICROPHONE (to be attached to Coat or Dress, conveniently concealed), a SMALL BATTERY (for the pocket), and a SMALL EARPIECE which can be held to the deaf ear by hand or by a light headband supplied with the Aid. All speech and sound reaching the Super-Microphone is loudly heard in the earpiece (or Midgetphone). The battery can be switched off when the Aid is not in use.

These Deat Aids can be made SPECIALLY POWERFUL by fitting a DOUBLE Microphone in place of the single, at an extra cost of 10/-.

FREDK. ADOLPH, Actual Maker, 27, Fitzroy St., London, W.1. 'Phone: Museum 8329.

We SPECIALISE in the supply of all Good Quality Radio Sets, Components and Accessories on Easy Terms. We will give you efficient service. Send us your list of requirements and a quotation will be sent by return.

London Radio Supply Company, 11 OAT LANE, NOBLE STREET, LONDON, E.C.2

NATIONAL 1977

EXACT TUNERS

250 to 2,000 metres. Thousands of these tuners are in use, and we can strongly recommend them. No further coils are required. Send P.O. for particulars and circuits—FREE.

FOR THE LISTENER.

(Continued from page 608.)

"Go and look under the faggot of sticks in the cowshed.

Everybody laughed, because they thought it was a joke; but nobody, not even Giuseppe. stirred.

Then Belinda (me ventriloquising) said: "Will Giuseppe wipe his nose and go and look under the sticks in the cowshed!" At last they got him to go, and he came back, smiling all over his face, with a small model aeroplane in his hand.

This part of the programme was such a success that we have since learned the birthdays of the whole neighbourhood, from the least unto the greatest! We therefore doubt whether it was really a success after all!

Luckily we got into the tail end of a dance programme from Rome. They liked it. There were six couples. Gravel or grass seemed to make no difference to them.

Personally, I'm not much good at it anyway, and the unevenness of the orchard ground rather cramped my style; but I did my duty like a man, and if I found my buxom partner's toes more often than usual.

These Italians dance with fire. They also hug you. It was a tinny, and not very exciting, band. Heaven knows what would have happened if it had been Jack Payne's!

Then we sat down, counting our bruises, to listen to some "sports notes." This is a universal feature in Continental Sunday programmes.

I would have given them a bob all round if I could have heard how the Test Match had gone on Saturday; but apparently the Test Match means nothing to Rome, where Mussolini is safe from challenge by Bradman.

Then I switched them over to Langenberg

for a running commentary on the "International Riding Tournament" in German.

I translated for them, but got rather muddled; so I picked up (clever!) Paris and a talk on a "Cycle Tour of France," which was easier. I asked them which language they liked best, after their own; and with one accord they said "Inglese! I acknowledged the compliment, while Belinda went off into a roar of atmospherics.

THE SET OF THE FUTURE.

(Continued from page 607.)

convenience, and in the end one takes a convenience for granted, whereas a thing of beauty is a joy for ever.

The B.B.C. is going to spend over half a million pounds on the technical equipment of the Regional Scheme, and no one yet has sat down and asked themselves seriously how the technical equipment can be used for the greatest benefit for all.

There are many difficulties delaying the development of the "Morris of the Ether." There is chiefly the fact that the technical man has to compromise in his design because the customer insists on distant listening as

he says it assists variety.

Hence bad quality and bad performance; hence the failure to produce something truly right from all points of view. The Regional Scheme could be made to give true variety when the purely local-station cheap set would have a greater appeal. It has not much hope now.

I have proposed, and still believe my proposal merits perhaps more serious consideration than it has received, that a true variety might be given if one wave-length of the Regional Scheme were devoted to the B.B.C. (National), while the other was

handed over, with proper guarantees, to private enterprise. I know there are difficulties, but there are always difficulties.

TECHNICAL NOTES.

By Dr. J. H. T. ROBERTS, F. Inst.P.

Short-Wave Reliability.

THE importance and reliability of shortwave communication is still further emphasised by the decision to install a short-wave transmitter as a permanent part of the equipment of the League of Nations Broadcasting Station.

You will remember that the question of the establishment of this station has been under discussion for some two or three years past and the matter has been delayed owing to Swiss fears that, in the event of a European war, the neutrality of Switzerland might be involved. I understand that the Radio Suisse Company has actually commenced work in connection with this new station and that both a short-wave and a medium-wave transmitter will be employed.

In this way it will be possible to transmit communiques to all parts of the world. The actual power of the station is still under consideration, but I understand it will be in the region of 50 k.w.

For Broadcast Relays.

The normal purpose of the station will be to transmit its communications to countries which are members of the League, but as this will not occupy a great deal of its time, it will also be used for the relaying of various European broadcasts. In this way the station will make certain European broadcast programmes available to British listeners, whilst on the other hand, certain British programmes will be made through this station available to Europe and other parts of the world.

(Continued on nex! page.)



Hand this SPECIAL OFFER COUPON and 6d. only for sample 9d. box to your retailer, who will exchange on behalf of the manufacturers.

Save the irritating scratch and woolliness inseparable from imperfect needles. Made by the largest Needle manufacturers in the Kingdom, whose 200 years of experience has been devoted to the production of the perfect needle for every purpose. In boxes of approximately convended at 9d. approximately 200 needles at 9d. per box, of Gramophone Dealers and Music Sellers.

KIRBY, BEARD & CO., LTD., Ravenhurst Works, Birmingham.

Can't we get together?



IT'S FREE!

can do the same.

We have an unrivalled and world-wide organisation waiting to help 'you whether you be novice or expert. If you wish for something more than a "trend and butter" job you owe it to yourself to investigate our Service.

Our handhook, "Engineering Opportunities," has pointed the way to better things to over 20,000 of your fellows. It contains details of A.M.I.Mech. E., A.M.I.C.E., A.M.I.A.E., A.M.I. Struct.E., London Matric, C. & G., G.P.O., etc., Exams., outlines home study courses in all branches of Electrical, Mechanical, Motor and Wireless Engineering, and explains our unique guarantee of

NO PASS-NO FEES

a brilliant foreword Prof. A. M. Low shows "Engineering Opportunities" and our advice are quite FREE. Don't neglect this offer—give vent to that "upward urge" and send a postcard NOW, stating Branch, Post or Exam. which interests you. British Institute of Engineering Technology, 101 Shakespeare House, 29/31, Oxford Street, W.1

AERIAL EQUIPMENT.

7/22 Copper, 50 ft. 1/5d., Enamelled 1/8d.
50 ft. Impreg. braided, resists smoke, 2/50 ft. 3/20, 1/10d. 50 ft. V.I.R. 600 meg.
16 gau. 100 yd. coils, new, 8/6. Frame
Aerials, rotary folding, 200/2,000 metres,
15/-, List 30/-. Halcyon S.M. Dials 2/3d.,
List 3/6d.

List 3/6d.

Traus, Keys by Brown, 7/6, cost 45/-. Lightning articlers, vacuum tube, 2/6d. Earth Spikes, 1/3d. articlers, vacuum tube, 2/6d. Earth Spikes, 1/3d. olimits, 9d. doz. Tronclad Slider Rhose, 2/30d. olimis wirewonde, 1/10m/a, for direct on mains, 1/7/6d. Violet Ray Sets in ease, 2/7/6d. List 70/-. Television Motors, D.C. or A.C., 25/-, List 40/-. Combination Mains supply adaptors, B.C. with 2 p. n. plug, 9d., List 1/6. Pye Universal H.T. Eliminators for Portables or Sets, £3 78. 6d., List £5. Pye 6-1 L.F.Transformers, 13/3d., f.ist 22/6d. "Blue Spot" Units, Model 0, 10/-. List 21/6d. Ditto on Cast Classis, 20/-, List 34/-.

ELECTRADIX RADIOS.

218, Upper Thames Street, London, E.C.4 Telephone: Citu 0191.

CELLS THAT SATISFY, SPECIAL BATTERY OFFER.

120 volt H.T. Batteries 12/- each
100 volt H.T. Batteries 10/- each
60 volt H.T. Batteries 6/6 each
60 volt Porous Pot Wet Batteries from 14/Send 14d. for "LEYTON" Booklet,
"Build Your Own Battery."
THE LEYTON BATTERY CO.,
305, CHURCH ROAD, LEYTON, E.10.

PLEASE be sure to mention "POPULAR WIRELESS" when communicating with Advertisers. THANKS!



TECHNICAL NOTES

(Continued from previous page.)

The First Valve.

I wonder how many of you know that the first valve with which Dr. de Forest commenced his experiments (which eventually resulted in the development of the 3-electrode valve) was made with a gas-flame with two wire electrodes inserted into it?

Working, in 1907, with a large spark coil. he noticed that every time a spark occurred across the gap a Welsbach gaslight nearby would flicker. It occurred to him that the wireless waves sent out from the hightension spark must have some influence on the heated gas within the gas mantle.

He then set to work to make a little spoon-shaped electrode, containing common table salt, which was supported upon a wire and introduced into the flame, whilst above this he placed a small piece of platinum wire to act as another electrode. A battery and receiver were shunted between these two electrodes in the flame.

The effect of the salt was to increase the conductivity of the flame and to improve the valve action.

And the Latest!

Quite fair results were obtained with this curious form of detector, and this gave de Forest the idea of using a bulb filled with gas and a heated filament as the source of heat. From this simple experiment one thing led to another, until eventually the various forms of 3-electrode valve, very similar in general features to those in use to-day, were evolved.

Impedance and Design.

One of the most noticeable features about valve design during the last year or two is the way in which "output" or power valves have been developed with a very low impedance, and yet at the same time having a reasonably high amplification factor. It is a fairly straightforward matter to reduce the impedance of a valve-which is, of course, essential if the valve is to act as a power valve and handle a fairly large amount of power-but to keep up the amplification factor at the same time is another matter, involving very careful design. For instance, if the grid has a close mesh, the valve will usually have a fairly high impedance, and in such a case it is a simple matter to give the valve a high amplification factor.

Mutual Conductance.

For a power valve the great point is to have the impedance as low as possible and vet a reasonably high magnification factor. The mutual conductance of the valve may be taken in popular interpretation as an indication of the general goodness or all-round suitability of the valve for the particular intended purpose and, inasmuch as the mutual conductance depends definitely upon both the impedance and the amplification factor, you will see the importance not only of keeping the impedance down but also of keeping the amplification factor up. Modern power valves often have a mutual conductance of from 2 to 3.

H.T. Consumption.

Of course, the reduced impedance of the valve means a higher H.T. current (Continued on next page.)

"POPULAR WIRELESS" savs :

"There is everything in "There is everything in favour of buying a complete kit of parts and nothing against it. You get all the little items, such as screws, etc., and your panel is neatly drilled for you. Moreover, you are certain that every you are certain that every composant is withhele for component is suitable for the set—that is, if you purchase an approved kit such as is 'sold by Ready Radio."

Sammannan Marian KITS OF PARTS

1930 MAGIC THREE THE "EUROPEAN" 3 A.C. SAFE-POWER SENIOR

ETC., ETC.

Cash or Easy Terms. Lists on Application. តាការប្រការប្រការប្រការប្រការប្រការប្រការប្រការប្រការប្រការប្រការប្រការប្រការប្រការប្រការប្រការប្រការប្រការប្រការប្រការប្រការប្រការប្រការប្រការប្រការប្រការប្រការប្រការប្រការប្រការប្រការប្រការប្រការប្រការប្រការប្រការប្រការប្រការប្រការប្រការប្រការប្រការប្រការប្រការប្រការប្រការប្រការប្រការប្រការប្រការប្រការប្រការប្រការប្រការប្រការប្រការប្រការប្រការប្រការប្រការប្រការប្រការប្រការប្រការប្រការប្រការប្រការប្រការប្រការប្រការប្រការប្រការប្រការប្រការប្រការប្រការប្រការប្រការប្រការប្រការប្រការប្រការប្រការប្រការប្រការប្រការប្រការប្រការប្រការប្រការប្រការប្រការប្រការប្រការប្រការប្រការប្រការប្រការប្រការប្រការប្រការប្រការប្រការប្រការប្រការប្រការប្រការប្រការប្រការប្រការប្រការប្រការប្រការប្រការប្រការប្រការប្រការប្រការប្រការប្រការប្រការប្រការប្រការប្រការប្រការប្រការប្រការប្រការប្រការប្រការប្រការប្រការប្រការប្រការប្រការប្រការប្រការប្រការប្រក្រារប្រការប្រការប្រការប្រការប្រការប្រការប្រការប្រការប្រការប្រការប្រការប្រការប្រការប្រការប្រការប្រការប្រការប្រការប្រការប្រការប្រការប្រការប្រការប្រការប្រការប្រការប្រការប្រការប្រការប្រការប្រការប្រការប្រការប្រការប្រការប្រការប្រការប្រការប្រការប្រការប្រការប្រការប្រការប្រការប្រការប្រការប្រការប្រការប្រការប្រការប្រការប្រការប្រក្រារប្រការប្រការប្រការប្រការប្រការប្រការប្រការប្រការប្រការប្រការប្រការប្រការប្រការប្រការប្រការប្រការប្រការប្រការប្រការប្រការប្រក្រារប្រភាពប្រភាពប្រភាពប្រភាពប្រភាពប្រភាពប្រភាពប្រភាពប្រភាពប្រភាពប្រភាពប្រភាពប្រភាពប្រភាពប្រភាពប្រភាពប្រភាពប្រភាពប្រភាពប្រភាពប្រភាពប្រភាពប្រភាពប្រភាពប្រភាពប្រភាពប្រភាពប្រភាពប្រភាពប្រភាពប្រភាពប្រភាពប្រភាពប្រភាពប្រភាពប្រភាពប្រភាពប្រភាពប្រភាពប្រភាពប្រភាពប្រភាពប្រភាពប្រភាពប្រភាពប្រភាពប្រភាពប្រភាពប្រភាពប្រភាពប្រភាពប្រភាពប្រភាពប្រភាពប្រភាពប្រភាពប្រភាពប្រភាពប្រភាពប្រភាពប្រភាពប្រភាពប្រភាពប្រភាពប្រភាពប្រភាពប្រភាពប្រភាពប្រភាពប្រភាពប្រភាពប្រភាពប្រភាពប្រភាពប្រភាពប្រភាពប្រភាពប្រភាពប្រភាពប្រភាពប្រភាពប្រភាពប្រភាពប្រភាពប្រភាពប្រភាពប្រភាពប្រភាពប្រភាពប្រភាពប្រភាពប្រភាពប្រភាពប្រភាពប្រភាពប្រភាពប្រភាពប្រភាពប្រភាពប្រភាពប្រភាពប្រភាពប្រភាពប្រភាពប្រភាពប្រភាពប្រភាពប្រភាពប្រភាពប្រភាពប្រភាពប្រភាពប្រភាពប្រភាពប្រភាពប្រភាពប្រភាពប្រភាពប្រភាពប្រភាពប្រភាពប្រភាពប្រភាពប្រភាពប្រភាពប្រភាពប្រភាពប្

159, BOROUGH HIGH STREET. LONDON BRIDGE, LONDON, S.E.1.

Telephone : HOP 5555 (Private Exchange).

REPAIRS

Any make of L.F. Transformer, Loudspeaker or Headphones repaired and despatched within 48 HOURS—TWELVE MONTHS' GUARANTEE with each pair, 4/2 post free.

Terms to Trade.

TRANSFORMER REPAIR CO.,

GARRATT LANE, TOOTING, S.W.17.

FAMOUS

CRAFTSMANSHIP

For YOUR SET or RADIO GRAM,
Built like a plane, the fine tone
and Style brings a thrill no
(Over 3,000 delighted olients)
(Radio Press—leading Experts)
DIRECT from makers, APPROVAL
7 days FREE. De Luxe, 25 to 215.
Cash or FASY PAYMENTS.
Photographs FREE!
P||OKET||S RadioFurnitureMakers,
(P.W.) Albion Road, Besleyheath,
Kent. Famed for excellence,

Make

DAILY SKETCH

YOUR Picture Paper



ELIMINATE BREAKDOWNS



THE

production, and complete be sure to get a Brownie POPULAR Transformer when building your new set. It costs only 9/6 from your dealer.

"POPULAR"

TRANSFORMER

Brownie Wireless Co. (G.B.) Ltd., Nelson Street Works, London, N.W.1

SOMETHING NEW Post Free 2/6 LIONTRON (Regd.) AMPLIFYING TUNE METER

An efficient station separator. 10% to 30% increased amplification. Longer Range. All Circuits, Valve and Crystal Sets. S. LYONS, 119, Clerkenwell Road, E.C.1.

HEADPHONES REPAIRED 4/--Transformers 5/-. Loudspeakers 4/-. All Repairs re-magnetised free. Tested, guaranteed and ready for delivery in 24 hours.

Discount for Trade. Clerkenwell 9069. E. MASON. 44. East Road. City Road, N.I.



WET H.T. BATTERIES Solve all H.T. Troubles.

SCIVE AIR H.F. TROBBES.

SELF-CHARGING, SILENT, ECONOMICAL

JARS (waxed), 2;" × 1;" sq. 1/3 doz.

ZINCS, new type 10d. doz. Sacs 1/2 doz.

Sample doz. (18 volts), complete with
bands and electrolyte, 4/1, post 9d.

Sample unit, 6d. 1 llus, booklet free.

Bargain list free.

AMPLIFIERS, 30/-. 3-VALVE SET, £5.
P. TAYLOR, 57, Studley Road,
STOCKWELL, LONDON.

~~~~~

### ADVERTISERS PLEASE NOTE!

The Rate for a one-inch Single Column Advertisement is 30/-

Minimum Space accepted: Half-an-inch . .

Send Remittance with instructions to:

JOHN H. LILE, LTD. 4, LUDGATE CIRCUS, LONDON, E.C.4 

THE PICTURE PAPER WITH THE MOST NEWS

-SUNDAY GRAPHIC

### TECHNICAL NOTES.

(Continued from previous page.)

consumption, and many output valves now consume up to 25 milliamps or even more.

Perhaps I should here refer once more to the importance of the correct value of grid-bias, especially on the output power valve, as this affects very materially the amount of H.T. current consumption. Of course, you can overdo the grid-bias business, and the amount of grid-bias voltage applied should only be sufficient to prevent the flow of grid-current on the loud signals.

### Full or Half-Wave?

The old question as to using half-wave and full-wave rectification continues to crop up from time to time, readers wanting to know whether a full-wave rectifier substituted for the existing half-wave rectifier will give twice as much power.

At first sight it seems obvious that if you have alternating current supply to a rectifier and you rectify both halves of each cycle you must be getting, in the form of d.e., twice as much power as you would if you rectified only one half of each cycle.

In fairly simple conditions, such as the rectification of low-tension alternatingcurrent from a transformer for the purpose of charging a low-tension battery, you will find that this is the case. One of the simplest ways to prove this to yourself is to take a stepdown transformer with a divided secondary, the centre point of the secondary being connected to the battery to be charged and the ammeter being, of course, in series with the battery.

### Difference in Current.

The other pole of the ammeter is then connected to the centre electrode of the full-wave rectifier, whilst the remaining two electrodes of the rectifier are connected respectively to the opposite ends of the transformer secondary. This, of course, is the usual arrangement.

If you disconnect one end of the secondary, thereby leaving only the other half of the secondary in operation, you will at once notice that the current indicated on the ammeter drops to roughly half its previous value.

The same argument applies if you use a transformer with a single untapped second-

# LISSEN VALVE PRICES UNAFFECTED.

T was stated in a recent issue of "P.W." that the firm of Lissen was also one of the valve manufacturing concerns which had agreed upon a general price reduction in valves. We are informed, however, that this is not the case, and that Messrs. Lissen's valves will still be sold at the usual prices. Readers will please note this correction, which Messrs. Lissen have requested us to make.

ary and employ the Gratz formation of rectifiers, which comes to the same thing as the above.

### The Power Circuit.

Where people sometimes go wrong in considering this problem is in assuming that the power circuit will operate just as effectively with full-wave rectification as with half-wave.


You must remember that the circuit will have been designed to give the necessary power (and smoothing, if it be a circuit in which smoothing is required) with the half-wave rectifier, and merely introducing a full-wave rectifier will almost certainly complicate the conditions and quite possibly not give even such good results as with the half-wave

The full-wave rectifier will give about twice the current in the proper conditions, but this does not mean to say that there is necessarily any advantage, from the power point of view, in using a full-wave rectifier instead of a half-wave.

You can obtain any desired amount of power just as well with a half-wave rectifier as with a full-wave: it simply means that you have to use a somewhat higher voltage with half-wave than with full-wave.

Perhaps a simple illustration may help to make this clear. If one motor-car has 20 horse-power and another motor car 40 horse-power, the second car may go twice as fast as the first, or may carry twice the load at the same speed, but you cannot be sure what it will do unless you know the various circumstances in which the trial is to be made.

# REALISTIC REPRODUCTIO



True-to-life realism is a feature of a cone-speaker made with the Six-Sixty Cone-Speaker Assembly. Many well-known set manufacturers standardise it for its fine performanceyou will get the same unspoiled reproduction in your cone-speaker if you use the Six-Sixty Cone-Speaker Assembly. Make your own conespeaker-in your own home-but be sure to use the Six-Sixty Cone-Speaker Assembly. Price 15/-

# CONE-SPEAM ASSEMBLY

Made by the makers of the famous Six-Sixty Valves.

Six-Sixty Radio Co. Ltd., Six-Sixty House, 17/18
Rathbone Place, Oxford Street, W.11
Tetephone: Museum 6116/7.

# GOOD NEWS FOR CONSTRUCTORS

The September issue of the "Wireless Constructor" is now on sale, price 6d., everywhere.

And it is a particularly strong number, constructionally, and one that no real enthusiast can afford to miss. For instance, there is:

# THE "EXPLORER" TWO

A wonderful two-valve set, designed and described by Victor King. It incorporates the now famous "Explorer" wave-change scheme and covers both the very short and long waves with the two coil units which anyone can make at home. Then there is the

# "GRAMO" AMPLIFIER

This instrument forms the latest achievement of Percy W. Harris, and that means it is something of exceptional interest. Further, there are details of

# THE "CALIMETER"

a remarkably simple and easily made short-wave wavemeter, and

# THE "REACTOCRYS"

Something of especial interest to crystal enthusiasts.

Backing up this really fine array of sets there is an article by Noel Ashbridge (Chief Engineer of the B.B.C.), and contributions from other popular technicians dealing with all practical aspects of home-constructed radio.


# GET YOUR WIRELESS CONSTRUCTOR

SEPTEMBER ISSUE

NOW

PRICE SYXPENCE

for there is sure to be an unusually heavy demand for this issue.



Your set needs their help. You cannot know what your set is capable of until you have equipped it with the nickel-iron trio. Fit either or all of the three to-day, and you will be amazed at the tremendously improved reception-the lifelike fidelity, the tremendous volume and the purity of the sound.

Write for illustrated leaflets describing these wonderfu! components.



RADIO INSTRUMENTS LTD., "MADRIGAL" WORKS, PURLEY WAY, CROYDON.