THE No.1 MAGAZINE FOR ELECTRONICS TECHNOLOGY & COMPUTER PROJECTS

AVAILABL

ON THE WEB

**APRIL 2003** 

£2.95

PICTUTORIA Part 1 - Special 16 Page Supplement - Special 6 The best introduction to using PIC microcontrollers RESISTIVITY 3 beneath the soil 2

1 C



# HERICS in to the sounds heavens 119 DIK -



http://www.epemag.wimborne.co.uk World Radio History

•

•

•



Colour CCTV camera, 8mm lens, 12V d.c. 200mA 582x628 Resolution 380 lines Automatic aperture lens Mirror function PAL Back Light Compensation MLR, 100x40x40mm. Ref EE2 £69



Built-in Audio .15tux CCD camera 12V d.c. 200mA 48 s/n ratio >48db 1v P-P output 110x60x50mm, Ref EE1 £99 480 lines



Metal CCTV camera housings for internal or external use. Made from aluminium and plastic they are suitable for mounting body cameras in Available in two sizes 1 - 100x10x170mm and 2 - 100x70x280mm. Ref EE6 £22 EE7 £26 multi-position brackets. Ref EE8 £8



Excellent quality multi-purposeTV/TFT screen, works as just a LCD colour monitor with any of our CCTV cameras or as a conventional TV. Ideal for use in boats and caravans 49.7MHz 91.75MHz VHF channels 1-5.168.25MHz-222.75MHz VHF channels 6-12. 471.25MHz 669.75MHz, Cable channels 112.325MHz-166.75MHz Z1-Z7. Cable channels 224.25MHz 46.75MHz Z8-235 5 colour screen. Audio output 150mW, Connections, external aerial, earphone jack, audio/video input, 12V d.c. or mains. Accessories supplied Power supply, Remote control. Cigar lead power supply, Headphone Stand/bracket. 5" model £139 Ref EE9, 6" model £149. Ref EE10



Fully cased IR light source suitable for CCTV applications. The unit measures 10x10x150mm, is mains operated and contains 54 infra-red LEDs. Designed to mount on a standard CCTV camera bracket. The unit also contains a daylight sensor that will only activate the infra red lamp when the light level drops below a preset level. The Infrared lamp is suitable for indoor or exterior use. typical useage would be to provide additional IR illumination for CCTV cameras. 549 Bef FE11 £49. Ref EE11



This device is mains operated and designed to be used with a standard CCTV camera causing it to scan. The black clips can be moved to adjust the span angle, the motor reversing when it detects a clip. With the clips removed the scanner will rotate constantly at approx 2.3rpm. 75x75x80mm £23. Ref EE12



Colour CCTV Camera measures 60x45mm and has a built in light level detector and 12 IR LEDs .2 lux 12 IR LEDs 12V d.c. Bracket Easy connect leads £69. Ref EE15



A high quality external colour CCTV camera with built in Infra-red LEDs measuring 60x60x60mm Easy connect leads colour Waterproof PAL 14/ CCD 542x588 pixels 420 lines .05 lux 3.6mm F2 78 deg lens 12V d.c. 400mA Built in light level sensor. £99. Ref **EE13** 



A small compact colour CCTV camera measuring just 35x28x30mm (camera body) Camera is supplied complete with mounting bracket, built in IR, microphone and easy connect leads. Built in audio Built in IR LEDs Colour 380 line resolution PAL 0.2 us +18db sensitivity. Effective pixels 628x582 Power sourc# 6-12V d.c. Power consumption 200mW £36. Ref EE16



Complete wireless CCTV sytem with video. Kit comprises pinhole colour camera with simple battery connection and a receiver with video output. 380 lines colour 2.4GHz 3 lux 6-12V d.c. manual tuning Available in two versions, pinhole a (pinhole) Ref EE17, £79 (standard), Ref EE18 and standard £79



Small transmitter designed to transmit audio and video signals on 2.4GHz. Unit measures 45x35x10mm.Ideal for assembly into covert CCTV systems Easy connect leads Audio and video input 12V d.c. Complete with aerial Selectable channel switch £30. Ref **EE19** 



2.4GHz wireless receiver Fully cased audio and video 2.4GHz wireless receiver 190x140x30mm, metal case, 4 channel, 12V d.c. Adjustable time delay, 4s, 8s, 12s, 16s, £45, Ref EE20



Colour pinhole cctv camera module with audio Compact colour pinhole camera measuring just 20x20x20mm, built-in audio and easy connect leads PAL CMOS sensor 6-9V d.c. Effective Pixels 628x582 Illumination 2 Iux Definition >240 signal/noiser ratio >40db Power consumption 200mW £35. Ref £35



Self-cocking pistol plcr002 crossbow with metal body. Self-cocking for precise string alignment Aluminium alioy construction H gh tec fibre glass limbs Automatic safety catch Supplied with three bolts Track style for greater accuracy. Adjustable rearsight 50b drawweight 150t sec velocity Break action 17" string 30m range £21.65 Ref PLCR002 INFRA-RED FILM 6" square piece of lexible infra-red film that will only allow IR light through. Perfect for converting ordinary torches. Iights, headlights etc to infra-red output only using standard light bulbs Easily cut to shape. 6" square £15. Ref IRF2 or a 12" sq for £29 IRF2A NEW 12V 12" SQUARE SOLAR PANEL Kevlar backed, 3watt output. Copper strips for easy solder connections £14.99. Ref 15P42 PACK OF 4 JUST £39.95. REF 15P42SP



Dummy CCTV cameras These motorised cameras will work either or Durinny CC1V cameras i nese motorised cameras will work either on 2 AA batteries or with a standard DC adapter (not supplied) Thev have a built in movement detector that will activate the camera if movement is detected causing the camera to 'pan' Good deterrent. Camera measures 20cm high, supplied with rawl plugs and fixing screws. Camera also has a flashing red LED built in £9.95, Ref CAMERAB

**BULL ELECTRICAL** UNIT D, HENFIELD BUSINESS PARK, HENFIELD, SUSSEX BN5 9SL TERMS: CASH, PO OR CHEQUE WITH ORDER PLUS £5.50 P&P (UK) PLUS VAT.

24 HOUR SERVICE £7.50 (UK) PLUS VAT. OVERSEAS ORDERS AT COST PLUS £3.50 (ACCESS/VISA/SWITCH ACCEPTED)

'phone: 01273 491490 Fax 491813

Sales@bullnet.co.uk

# **POWERSAFE DEEP CYCLE BATTERIES**



### 6V 100AH NOW ONLY £19 EACH



# 12V 51AH NOW ONLY £29.95 EACH



We also have some used 2.3AH 12V (same as above) these are tested and in good condition and available at an extremely good price for bulk buyers, box of 30 just £49.99. Ref SLB23C



Alptek Pocket DV Up to 2000 still pics before requiring download!! The all new Pocket DV, it's amazing ... such advanced technology, such a tiny size – you will be the envy of your friends!! This camera will take up to 3.5 minutes of Video and Audio, up to 2000 digital still pictures or 30 minutes of voice recording! Then just connect it to your PC via the USB cable (Supplied) and after transferring the draw way context all generated to Ref. Ded PCC/ETDV! data you can start a'l over again! £69 Ref POCKETDV



PMR446 smallest currently radios available The smallest PMR446 radios currently available (54x87x37mm).These timy handheld PMR radios not only look great, but they are user friendly & packed with features including VOX, Scan & Dual Watch, Priced at £59.99 PER PAIR they are excellent value for money. Our new favourite PMR radios! Standby: – 35 hours Includes: – 2 x Radios, 2 x Belt Clips & 2 x Carry Strap £59.95 Ref ALAN1 Or supplied with 2 sets of rechargeable batteries and two mains chargers £84.99. Ref Alan2



Beltronics BEL55O Euroradarand GATSO detector Claimed Detection Range: GATSO up 400m. Radar & Laser guns up to 3 miles. Detects GATSO speed cameras at least 200 metres away, plenty of time to adjust your speed \$319. Ref BEL550



Fully Portable – Use anywhere Six automatic programmer for full body pain relief, shoulder pain, back/neck pain, aching joints, rheumatic pain, sports injuries EFFECTIVE DRUG FREE PAIN RELIEF TENS (Transcutaneous Electrical Nerve Stimulation) units are widely used in hospitals, clinics throughout the United Kingdom for effective drug free pain relief. This compact unit is now approved for home use. TENS works by stimulating nerves close to the skin releasing endorphins (natures aneshetics) and helping to block the pain signals sent to the brain. Relief can begin within minutes, and a 30 minute treatment can give up 12 hours relief or more. TheTENS mini Microprocessors offer six types of automatic programme for shoulder pain, back/neck pain, aching joints. Rheumatic pain, migraines headaches, sports injuries, period pain. In fact all over body treatment. Will not interfere with existing medication. Not suitable for anyone with a heart pacemaker. Batteries supplied. £19.95 Rel TEN327 Spare pack of electrodes £5.99. Re' TEN327X

SHOP ONLINE AT WWW.BULLNET.CO.UK

ISSN 0262 3617 PROJECTS ... THEORY ... NEWS ... COMMENTS ... POPULAR FEATURES ...


> VOL. 32, No. 4 APRIL 2003 Cover illustration by jgr22





# www.epemag.wimborne.co.uk EPE Online: www.epemag.com




Ł









© Wimborne Publishing Ltd 2003. Copyright in all drawings, photographs and articles published in EVERYDAY PRACTICAL ELECTRONICS is fully protected, and reproduction or imitations in whole or in part are expressly forbidden.

Our May 2003 issue will be published on Thursday, 10 April 2003. See page 235 for details



ATMOSPHERICS MONITOR by Brian Lucas	243
Tune in to the sounds of the heavens in turmoil!	
INTELLIGENT GARDEN LIGHTS CONTROLLER by Max Horsey An easy-build lights controller that knows when it's time to switch off	254
BACK TO BASICS – Part 3. Touch Light; Plant Watering RemInder by Bart Trepak. Illustrating how transistors can create useful designs	278
INGENUITY UNLIMITED hosted by Alan Winstanley Three-State Vehicle Probe; PCB Drill Controller; StyloQIC	282
EARTH RESISTIVITY LOGGER – Part 1 by John Becker Help your local archaeological society to locate the hidden mysteries of our ancestors	288

# Series and Features

TECHNO TALK by Andy Emmerson Optical communications without fibres	248
Optical communications without indes	
NEW TECHNOLOGY UPDATE by Ian Poole	260
Improved processing promises increased memory cell capacity	
CIRCUIT SURGERY by Alan Winstanley and Ian Bell	262
How to read circuit diagrams; CMOS op.amp solutions	
INTERFACE by Robert Penfold	266
Update on direct control of PC serial lines using MSCOMM	
NET WORK – THE INTERNET PAGE surfed by Alan Winstanley	275
Bargaining on eBay	

# Regulars and Services

EDITORIAL	243
<b>NEWS</b> – Barry Fox highlights technology's leading edge Plus everyday news from the world of electronics	251
<b>READOUT</b> John Becker addresses general points arising	271
SHOPTALK with David Barrington	274
The essential guide to component buying for EPE projects	
PLEASE TAKE NOTE EPE Toolkit TK3 (Nov '01); I.C. Tester (Oct-Nov '02)	274
BACK ISSUES Did you miss these? Many now on CD-ROM!	276
CD-ROMS FOR ELECTRONICS	284
A wide range of CD-ROMs for hobbyists, students and engineers	
DIRECT BOOK SERVICE	296
A wide range of technical books available by mail order, plus more CD-ROMs	
PRINTED CIRCUIT BOARD AND SOFTWARE SERVICE PCBs for EPE projects. Plus EPE project software	299
ELECTRONICS MANUALS	300
Essential reference works for hobbyists, students and service engineers	
ADVERTISERS INDEX	304

# **FREE SUPPLEMENT**

**EPE PIC TUTORIAL V2 - Part 1** between pages 268 and 269 Quite simply the best low-cost way to learn about using PICs! An enhanced revision of our highly acclaimed series of 1998.

**Readers Services • Editorial and Advertisement Departments 243** 



All prices for UK Mainland, UK customers add 17.5% VAT to TOTAL order amount. Minimum order £10, Bona Fide account orders accepted from Government, Schooks, Universities and Local Authorities - minimum account order £50, Cheques over £100 are subject to 7 working days clearance. Carriage charges (A)=£3.50, (B)=£6.50, (C)=£10, (D)=£15.00, (E)=£18.00, (F)=CALL Allow approx 3 days for shipping - faster CALL. All goods supplied to our Standard Conditions of Sale which can be viewed at our website and unless stared guaranteed for 90 days. All guarantees on a return to base basis. All rights reserved to change prices / specifications without prior notice. Orders subject to stock. Discounts for volume. Top CASH prices paid for surplus goods. All trademarks, tradenames etc acknowledged. © Display Electronics 2002. E & O E...

World Radio History

26

**NEXT MONTH** 

# **DOOR CHIME**

Recreate the nostalgic "Ding Dong" chime with this design. Employs a handful of active components, including a power amplifier i.c., to give a realistic chime sound from a small p.c.b. supplied by a 9V PP3 battery. The note frequencies can be altered to meet individual preferences.

# SUPER MOTION SENSOR

This relatively simple unit – it employs just three i.c.s and a couple of transistors – will detect a single finger moving at a distance of five metres, or a person crossing a path at 20 metres. The circuit responds to fluctuations in light level and is thus much more flexible than a typical "light beam" system. Requiring no setting up, the unit auto-adjusts over the range of about 50 lux to 60,000 lux and it can thus be used without a dedicated light source in a wide variety of daylight situations, or with virtually any a.c. lighting source.

# **BACK TO BASICS** Live Wire Detector and MW Radio. Two more simple, easy to build projects.

The Live Wire Detector uses just six components to detect live mains wires, to locate breaks in mains circuits and to test light bulbs, fuses and relay coils for continuity. Another three transistor project, the MW Radio is a simple regenerative design that is fun to build and use.

# To ensure supply please order a copy of *EPE* from your newsagent or take out a subscription

# **NO ONE DOES IT BETTER**



DON'T MISS AN ISSUE – PLACE YOUR ORDER NOW! Demand is bound to be high

# MAY 2003 ISSUE ON SALE THURSDAY, APRIL 10







Our electronic kits are supplied complete with all components, high quality PCBs (NOT cheap Tripad strip board!) and detailed assembly/operating instructions

● 2 x 25W CAR BOOSTER AMPLIFIER Connects to

2 x 25W CAR BOOSTER AMPLIFIER Connects to the output of an existing car stereo cassette player, CD player or radio Heatsinks provided. PCB 78x75mm.1045KT. 224.35
3 3-CHANNEL WIRELESS LIGHT MODULATOR No electrical connection with amplifier, Light modu-lation achieved via a sensitive electret microphone. Separate sensitivity control per channet. Power handing 400W/channet PCB 54x1124.95
0.32 BUMW/channet DEGEST Excline 10 LED

powered Box provided 6014KT 124.95 • 12 RUNNING LIGHT EFFECT Exciting 12 LED light effect ideal for parties, discos, shop-windows & eye-catching signs. PCB design allows replacement of LEDs with 220V bulbs by inserting 3 TRIACs. Adjustable rotation speed & direction. PCB 54x112mm. 1026KT 215.95; BOX (for mains opera-tion) 2026KT 215.05; BOX (for mains opera-

E

0

Ŏ

1

0

C

0

Ĺ

Ö

d

Π

**-**

9

()

ſ

J

6

~~~

tion) 2026BX £9.00 • DISCO STROBE LIGHT Probably the most excit-Ing of all light effects. Very bright strobe tube. Adjustable strobe frequency 1-60Hz. Mains powered PCB: 60x68mm Box provided 6037KT £28.95  ANIMAL SOUNDS Cat, dog, chicken & co w. Ideal for kids farmyard toys & schools. SG10M £5.95 • 3 1/2 DIGIT LED PANEL METER Use for basic SG10M £5.95

voltage/current displays or customise to measure temperature, light, weight, movement, sound lev-els, etc. with appropriate sensors (not supplied). Various input circuit designs provided. 3061KT

£13.95 I R REMOTE TOGGLE SWITCH Use any TV/VCR remote control unit to switch onboard 12V/1A relay or/off. 3058KT £10.95 SPEED CONTROLLER for any common DC motor up to 100V/5A. Pulse width modulation grues maximum torque at all speeds. 5-15VDC. Box providec. 3067KT £12 95

→ 3 x b CHANNEL IR RELAY BOARD Control eight 12V/1A relays by Infra Red (IR) remote control over a 20m range in sunight, 6 relays turm on only, the other 2 toggle ov/df 3 oper- ation ranges determined by jumpers. Transmitter case & all components provided. Receiver PCB 76x89mm. 3072KT E52.95

### FEATURE PRODUCT

COMPUTER TEMPERATURE DATA LOGGER PC serial port controlled 4-channel temperature meter (either deg C or F). Requires no external meter (ethner deg C or F), Hequires no external power. Allows continuous temperature data logging of up to four temperature sensors located 200m+ from motherboard/PC. Ideal use for old 386/486 comput-ers. Users can tailor input data stream to suit their purpose (dump it to a spreadsheet or write your own BASIC programs using the INPUT command to grab the readings), PCB just 38mm x 38mm. Sensors con-net usit augu 2-inb benders dheoder cables cuencied nect via four 3-pin headers. 4 header cables supplied but only one DS18S20 sensor.

are available free from our website ORDERING: 3145KT £23.95 (kit form); AS3145 £29.95 (assembled); Additional DS18S20 sensors £4.95 each

• SOUND EFFECTS GENERATOR Easy to build. SOUND EFFECTS GENERATOR Easy to build. Create an almost infinite ventrey of interesting/unusu-al sound effects from birds chirping to sirens. 9VDC. PCB 54x86mm. 104SHT 28.95
 ROBOT VOICE EFFECT Make your voice sound similar to a robot or Oarlek. Great fun for discos, school plays, theatre productions, radio

stations & playing jokes on your friends when answering the phone! PCB 42x71mm, 1131KT

 £8.95
 AUDIO TO LIGHT MODULATOR Controls intensi
 AUDIO TO LIGHT MODULATOR Controls intensi ty of one or more lights in response to an audio input. Safe, modern opto-coupler design. Mains voltage experience required. 3012KT £8.95

experience required. 3012KT 58.95 MUSIC BOX Activated by light. Plays 8 Christmas songs and 5 other thmes. 3104KT 57.95 20 SECOND VOICE RECORDER Uses non-volatile memory - no battery backup needed. Record/replay messages over & over. Playback as required to greet customers etc. Volume control & equired to greet customers etc. Juilt-in mic, 6VDC. PCB 50x73mm.

3131KT £12.95 ● TRAIN SOUNDS 4 selectable sounds : whistle Jowng, level crossing bell, "clickety-ctack" & 4 in sequence. SG01M £6.95



# THE EXPERTS IN RARE & UNUSUAL INFORMATION!

Full details of all X-FACTOR PUBLICATIONS can be found a our catalogue N.B. Minimum order charge for reports and plans is £5.00 PLUS normal P&P.

SUPER-EAR LISTENING OEVICE Complete plans to

 INFINITY TRANSMITTER PLANS Complete plans for NEINT TRANSMITTER FEATURE Once installed on 1 uiking the famous Infinity Transmitter Once installed on 1 greet phone, device acts like a room bug. Just call the tary hone & activate the unit to hear all room sounds Great ome/office security/ R019 C3.50

home/office security! R019 E3:50

 THE ETHER BOX CALL INTERCEPTOR PLANS Grabs
 teleptone calls out of thin airt? No need to wire-in a phone
 bug. Simply place this device near the phone lines to hear the conversations taking place! R025 £3.00 • CASH CREATOR BUSINESS REPORTS Need ideas for

You get 40 reports (approx 800 pages) on floopy disk that give you information on setting up different businesses You also get valuable reproduction and duplication rights so that you can sell the manuals as you like R030 £7.50



### PC CONTROLLED RELAY BOARD

vert any 266 upward PC into a dedicated auto-ic controller to independently turn on/off up to it lights, motors & other devices around the Co natio eight home, office, laboratory or factory. Each relay output is capable of switching 250VAC/4A. A suite of DOS and Windows control programs are provided to-gether with all components (except box and PC cable). 12VOC. PCB 70x200mm, 3074KT [31,95

CHANNEL UME RELAY SWITCH Contains the

are transmitter/receiver pair as 30A15 below the components and PCB to control 240VAC/10A relays (also supplied). Ultra b Ultra bright LEOs used to indicate relay status, 3082KT £27,95

ECS best to intracting tests status. South TEXP 25 - TRANSMITTER RECEVER PAIR 2-button key/ob style 300-375MHz Tx with 30m range. Receiver encoder module with matched decoder IC. Components must be built into a circuit fike kii 3082. above 30A15 £14.95

 PIC 16C71 FOUR SERVO MOTOR DRIVER
 Simultaneously control up to 4 servo motors Software & all components (except servos/control pots) supplied. 5VDC PCB 50x70mm. 3102KT £15.95

 UNIPOLAR STEPPER MOTOR DRIVER for any Si6/8 lead motor. Fast/slow & single step rates. Direction control & on/off switch. Wave, 2-phase & half-wave step modes. 4 LED indicators. PCB 50x65mm 3109KT £14.95

 PC CONTROLLED STEPPER MOTOR DRIVER Control two unipolar stepper motors (3A max. each) via PC printer port, Wave, 2-phase & half-wave step modes. Software accepts 4 digital inputs from exter-nal switches & will single step motors. PCB fits in O-shell case provided 3113KT £17.95 • 12-BIT PC DATA ACQUISITION/CONTROL UNIT

Similar to kit 3093 above but uses a 12 bit Analogue to-Olgital Converter (ADC) with internal analogue multiplexor. Reads 8 single ended channels or 4 dif ferential inputs or a mixture of both. Analogue inputs read 0-4V. Four TTL/CMOS compatible digital input/outputs. ADC conversion time <10uS Software (C, QB & Win), extended D shell case & all components (except sensors & cable) provided. 3118KT £52.95

 LIQUID LEVEL SENSOR/RAIN ALARM Will indicate fluid levels or simply the presence of fluid. Relay output to control a pump to add/remove water when it reaches a certain level, 1080KT £5.95

• AM RADIO KIT 1 Tuned Radio Frequency front-end, single chip AM radio IC & 2 stages of audio amplification. All components inc. speaker provid-ulation and an and a stage of audio amplification. ed. PCB 32x102mm, 3063KT £10.95

 DRILL SPEED CONTROLLER Adjust the speed of your electric drill according to the job at hand. Suitable for 240V AC mains powered drills up to

# SURVEILLANCE

High performance surveillance bi ters can be received on an ordina

### **ROOM SURVEILLANCE**

 MTX - MINIATURE 3V TRANSMITTER Easy to build & guaranleed to transmit 300m @ 3V Long battery file 3-5V operation Only 45x18mm B 3007KT £6.95 A\$3007 £11.95 MRTX - MINIATURE 9V TRANSMITTER Our best selling bug.

Super sensitive high power - 500m range @ 9V (over 1km with 18V supply and better aerial) 45x19mm 3018KT 27.95 AS3018 £12 95 HPTX - HIGH POWER TRANSMITTER High performance, 2

Stage transmitter gives greaterstability & higher qual-ity recepton 100m range 6-12V DC operation. Size 70x15mm 3032KT £9.95 AS302 £16.95

 MMTX - MICRO-MINIATURE 9V TRANSMITTER The ultimate bug for its size, performance and price. Just 15x25mm 500m range @ 9V. Good stability 6-18V operation 3051KT £8.95 AS3051 £14.95

● VTX - VOICE ACTIVATED TRANSMITTER Operates only when sounds detected Low standby current. Variable trigger sen-sitivity 500m range. Peaking circuit supplied for maximum RF out-put. Onlinf switch: 6V operation. Only 63x38mm 3028KT £12.95 AC2028 C34 05

WIRED BUG/TWO STATION INTERCOM Each station HARD has its own amplifier, speaker and mic Can be set up as either a hard-wired bug or two-station intercom. 10m x 2-core cable supon. 3021KT £15.95 (kit form only)

 Pled 9V operation. 3021KT £15.95 (km form only)
 TRVS - TAPE RECORDER VOX SWITCH Used to automatically operate a tape recorder (not supplied) via its REMOTE sock-et when sounds are detected. All conversations recorded Adjustable sensitivity & turn-off delay 115x19mm 3013KT £9.95 AS3013 £21.95

700W power, PCB: 48mm x 65mm, Box provided 6074KT £17.95

3 INPUT MONO MIXER Independent level con trol for each input and separate bass/treble controls. Input sensitivity: 240mV, 18V DC. PCB: 60mm x 185mm 1052KT £16.95

NEGATIVE/POSITIVE ION GENERATOR ٠ Standard Cockcroft-Walton multiplier circuit. voltage experience required. 3057KT £10,95

 Voltage experience required. 3057KT £10.95
 LED DICE Classic intro to electronics & circuit analysis, 7 LEO's simulate dice roll, slow down & land on a number at random. 555 IC circuit. 3003KT £9.95
 STAIRWAY TO HEAVEN Tests hand-eye co-ordination. Press switch when green segment of LEO

Ights to climb the stariway - miss & start again Good Intro to several basic circuits. 3005KT 29.95 • ROULETTE LED 'Bail' spins round the wheel. slows down & drops into a slot, 10 LEO's, Good Intro to CMOS decade counters & Op-Amps. 3006KT ¢10.95

12V XENON TUBE FLASHER TRANSFORMER steps up a12V supply to flash a 25mm Xenon tube Adjustable flash rate 3163KT £13.95

LED FLASHER 15 ultra bright red LEO's flash in 7 selectable patterns. 3037MKT \$5.95
 LED FLASHER 2 Similar to above but flash in

sequence or randomly, ideal for model railways 3052MKT £5.95 INTRODUCTION TO PIC PROGRAMMING

Learn programming from scratch. Programming hardware, a P16F84 chip and a two-part, practical, hands-on tutorial series are provided. 3081KT £21.95

SERIAL PIC PROGRAMMER for all 8/18/28/40 pin DIP serial programmed PICs. Shareware soft-ware supplied limited to programming 256 bytes registration costs £14 95) 3096KT £10 95

 ATMEL 89Cx051 PROGRAMMER Simple-to use yet powerful programmer for the Atmel 89C1051, 89C2051 & 89C4051 uC's. Programmer does NOT require special software other than a terminal emulator program (built into Windows). Can be used with ANY computer/operating system. 3121KT £24.95

● 3V/1-5V TO 9V BATTERY CONVERTER Benjace expensive 9V batteries with economic 1.5V batter-ies. IC based circuit steps up 1 or 2 'AA' batteries to give 9V/18mA 3035KT £5.95 STABILISED POWER SUPPLY 3-30V/2.5A

Ideal for hobbyist & professional laboratory. Very reliable & versatile design at an extremely reasonable price. Short circuit protection. Variable OC voltages (3-30V). Rated output 2.5 Amps. Large heatsink supplied. You just supply a 24VAC/3A transformer. PCB 55x112mm. Mains operation. TELEPHONE SURVEILLANCE • MTTX - MINIATURE TELEPHONE TRANSMITTER Attaches

anywhere to phone line. Transmits only when phor Tune-in your radio and hear both parties 300m ra as aerial & power source 20x45mm 3016KT £8.95 AS3016 £14.95

TRI - TELEPHONE RECORDING INTERFACE Automatically record all conversations. Connects between phone line & tape recorder (not supplied) Operates recorders with 1.5-12V battery systems. Powered from line. 50x33mm 3033KT £9.95 AS3033

ETB-39 TPA - TELEPHONE PICK-UP AMPLIFIER/WIRELESS PHONE BUG Place pick-up coli on the phone line or near phone earpiece and hear both sides of the conversation 3055KT £11.95 AS3055 E20.95

HIGH POWER TRANSMITTERS • I WATT FN TRANSMITTER Easy to construct Delivers a crisin, dear signal Two-stage circuit Kr includes microphone and requires a simple open diselae aerial 9-30 VDC PCB 4/2x/5mm FM TRANSMITTER Comprises three RF

stages and an audio preamplifier stage. Piezoetectric microphone supplied or you can use a separate preampli-fier critcuit. Antenna can be an open dipole or Ground Plane Ideal project for those who wish to get started in the tascnating world of FM broadcasting and want a good basic critcuit. In the experiment with 12:149VDC. PCB 44x146mm 1028VT. E22,95 AS1028 134,95 and want a good 12-18VDC. PCB

44x146mm 1028KT.122.95 A51028 134.95 15 WATT FM TRANSMITTER (PRE-ASSEMBLED & TESTED) Four iranistor based stages with Philips BLY 88 in final stage. 15 Watts RF power on the air. 88-108MHz Accepts open dipole, Ground Plane, 5/8, J, or YAGI antennas. 12.18V/DC. PCB 70x220mm. SWS meter needed for alignment 1071KT F99 95 PCB 70/220mm, SWS me needed for alignment, 1021KT £99,95
 SIMILAR TO ABOVE BUT 25W Output, 1031KT £109,95

STABILISED POWER SUPPLY 2-30V/5A As kit above but rated at 5Amp, Requires a 24VAC/54 transformer 1096KT £27 95

 MOTORBIKE ALARM Uses a reliable vibration sensor (adjustable sensitivity) to detect movement of the bike to trigger the alarm & switch the output relay to which a siren, blkes horn, indicators or other warning device can be attached. Auto-reset. 6-12VDC. PCB 57x64mm. 1011KT £11.95 Box 2011BX £7.00

 CAR ALARM SYSTEM Protect your car from theft. Features vibration sensor, courtesy/boot light voltage drop sensor and bonnet/boot earth switch sensor. Entry/exit delays, auto-reset and adjustable alarm duration. 6-12V OC. PCB: 47mm x 55mm 1019KT £11.95 Box 2019BX £8.00 ● PIEZO SCREAMER 110dB of ear piercing noise.

Fits in box with 2 x 35mm piezo elements built into their own resonant cavity. Use as an alarm siren or ■ COMBINATION LOCK Versatile electronic lock

comprising main circuit & separate keypad for remote opening of lock, Relay supplied. 3029KT C10 95

ULTRASONIC MOVEMENT DETECTOR Crystal boked detector frequency for stability Areliability, PCB
 75x40mm houses all components, 4-7m range, Adjustable sensitivity. Output will drive external relay/circuits, 9VOC 30494T £13.95
 PIR DETECTOR MODULE 3-lead assembled

unit just 25x35mm as used in commercial burglar systems 3076KT £8.95

 INFRARED SECURITY BEAM When the invisible IR beam is broken a relay is tripped that can be used to sound a bell or alarm. 25 metre range, Mains rated relays provided. 12VOC operation. 3130KT C12 95

SQUARE WAVE OSCILLATOR Generates square waves at 6 preset frequencies in factors of 10 from 1Hz-100KHz. Visual output indicator. 5-18VOC. Box provided 3111KT £8.95

PC DRIVEN POCKET SAMPLER/DATA LOG-GER Analogue voltage sampler records voltages up to 2V or 20V over periods from milli-seconds to months. Can also be used as a simple digital scope to examine audio & other signals up to about 5KHz. Software & O-shell case provided. 3112KT E18.95

● 20 MHz FUNCTION GENERATOR Square, triangular and sine waveform up to 20MHz over 3 ranges using 'coarse' and 'fine' frequency adjust-ment controls. Adjustable output from 0-2V p-p. A TTL output is also provided for connection to a frequency meter. Uses MAX038 IC. Plastic case with printed front/rear panels & all components provided. 7-12VAC. 3101KT £69.95



Great introduction to electronics. Ideal for the budding electronics expert! Build a radio, burglar alarm, water detector, morse code practice circuit, simple computer circuits, and much more! Code practice circuit, simple computer circuits, and much more NO soldering. tools or previous electronics knowledge required. Circuits can be built and unassembled repeatedly. Comprehensive 68-page manual with explanations, schematics and assembly diagrams. Suitable for age 10+. Excellent for schools. Requires 2 x AA batteries. Order Code EPL030 ONLY £14.95 (phone for builk discounts).

130, 300 and 500-in-ONE also available

WEB: http://www.QuasarElectronics.com email: epesales@QuasarElectronics.com



Secure Online Ordering Facilities Full Kit Listing, Descriptions & Photos Kit Documentation & Software Downloads

# Everyday Practical Electronics, April 2003

**30-in-O** 



# Enhanced 'PICALL' ISP PIC Programmer

Kit will program virtually ALL 8 to 40 pin\* serial and parallel programmed PIC micro-controllers. Connects to PC parallel port. Supplied with fully functional pre-registered PICALL DOS and WINDOWS AVR software packages, all components and high quality DSPTH board. Also programs certain ATMEL AVR, SCENIX SX and EEPOM 24C devices. New cevices can be added to the



software as they are released. Blank chip auto detect feature for super-fast bulk programming. Hardware now supports ISP programming. \*A 40 pin wide ZIF socket is required to program 0.3in. devices (Order Code AZIF40 @ £15.00).

| 3144KT    | Enhanced 'PICALL' ISP PIC Programmer                             | £59.95 |
|-----------|------------------------------------------------------------------|--------|
| AS3144    | Assembled Enhanced 'PICALL' ISP<br>PIC Programmer                | £64.95 |
| AS3144ZIF | Assembled Enhanced 'PICALL' ISP PIC<br>Programmer c/w ZIF socket | £79.95 |

# **ATMEL AVR Programmer**



www.QuasarElectronics.com

Powerful programmer for Atmel AT90Sxxxx (AVR) micro controller family. All fuse and lock bits are programmable. Connects to serial port. Can be used with ANY computer and operating system. Two LEDs to indicate programming status. Supports 20-pin DIP AT90S1200 & AT90S2313 and 40-pin

DIP AT90S4414 & AT90S8515 devices. NO special software required - uses any terminal emulator program (built into Windows). The programmer is supported by BASCOM-AVR Basic Compiler software (see website for details).

| 3122KT | ATMEL AVR Programmer | £24.95 |
|--------|----------------------|--------|
| AS3122 | Assembled 3122       | £34.95 |

Atmel 89Cx051 and 89xxx programmers also available

# PC Data Acquisition & Control Unit

With this kit you can use a PC parallel port as a real world interface. Unit can be connected to a mixture of analogue and digital inputs from pressure, temperature, movement, sound, light intensity, weight sensors, etc. (not supplied) to sensing switch and relay states. It can then process the input data and



use the information to control up to 11 physical devices such as motors, sirens, other relays, servo motors & two-stepper motors.

- FEATURES:
- 8 Digital Outputs: Open collector, 500mA, 33V max.
   16 Digital Inputs: 20V max. Protection 1K in series, 5-1V Zener to ground.
- 11 Analogue Inputs: 0-5V, 10 bit (5mV/step.)

 1 Analogue Output: 0-2-5V or 0-10V. 8 bit (20mV/step.) All components provided including a plastic case (140mm x 110mm x 35mm) with pre-punched and silk screened front/rear panels to give a professional and attractive finish (see photo) with screen printed front & rear panels supplied. Software utilities & programming examples supplied.

| 3093KT | PC Data Acquisition & Control Unit | £99.95  |
|--------|------------------------------------|---------|
| AS3093 | Assembled 3093                     | £124.95 |

See opposite page for ordering information on these kits

## **ABC Mini 'Hotchip' Board**



Currently learning about microcontrollers? Need to do something more than flash a LED or sound a buzzer? The ABC Mini 'Hotchip' Board is based on Atmel's AVR 8535 RISC technology and will interest both the beginner and expert alike. Beginners will find that they can write and test a simple program, using the BASIC programming language, within an hour or two of connecting it up.

Experts will like the power and flexibility of the ATMEL microcontroller, as well as the ease with which the little Hot Chip board can be "designed-in" to a project. The ABC Mini Board 'Starter Pack' includes just about everything you need to get up and experimenting right away. On the hardware side, there's a pre-assembled micro controller PC board with both parallel and serial cables for connection to your PC. Windows software included on CD-ROM features an Assembler, BASIC compiler and in-system programmer The pre-assembled boards only are also available separately.


| ABCMINISP | ABC MINI Starter Pack | £64.95 |
|-----------|-----------------------|--------|
| ABCMINIB  | ABC MINI Board Only   | £39.95 |

# **Advanced 32-bit Schematic Capture** and Simulation Visual Design Studio



# Serial Port Isolated I/O Controller

Kit provides eight relay outputs capable of switching 4 amps at mains voltages and four optically isolated digital inputs. Can be used in a variety control and sensing applications including load switching, external switch input sensing, contact closure



and external voltage sensing. Programmed via a computer serial port, it is compatible with ANY computer & operating system. After programming, PC can be disconnected. Serial cable can be up to 35m long, allowing 'remote' control. User can easily write batch file programs to control the kit using simple text commands. NO special software required - uses any terminal emulator program (built into Windows). All components provided including a plastic case with pre-punched and silk screened front/rear panels to give a professional and attractive finish (see photo)

| 3108KT | Serial Port Isolated I/O Controller Kit       | £54.95 |
|--------|-----------------------------------------------|--------|
| AS3108 | Assembled Serial Port Isolated I/O Controller | £64.95 |



80-173 12V DC motor, flat style, 3000 RPM, 18 NCM torque, draws 5 Amps, reversible, 24 toothed gear. Ideal for robot wars, etc. Dimensions 152mm diameter x 80mm including spindle and gear. Very good quality mounted on a fixing bracket. Some sort of speed counting circuitry on rear. Bargain at Just £19.95



80-175 In-line RCD protected powerbreaker. Maximum load 10A @ 250V AC. Reset and test buttons. IEC plug for mains input with an IEC socket on a 1m long lead. These usually sell for around £36.00. Our price £5.00

80-083 CR2025 lithium, 3V coin cell, 20mm diameter x 2.5nm thick. Branded Sony. Pack of 25 for £7.50; Pack of 100 for £25.00. Our normal price individually is £1.00 each!!!

56-155 KBPC3501 bridge rectifier, 100V, 35Amp. £2.50 each



**80-176** 12V, 50Ah, gel type lead acid battery. Made by Dynasty High Rate Series, 200 WPC. Model No. UPS12-200. 230 x 140 x 225mm. Brand **new.** *Please note that there is no extra carriage charge when purchasing this item.* **Only £25.00** 



80-132 Switch mode PSU. Nice little unit. Model No. BM43024. Input 120V AC or 240V AC. Output +5V @ 2.5A and +12V @ 2A, 36.5W. Semi-cased with mains IEC filter and switch. £3.95



38-428 USB lead, 2m long, 'A' plug to 'A' plug. £2.95 38-429 USB lead, 2m long, 'A' plug to 'B' plug. £2.95 38-430 USB lead, 2m long, 'B' plug to

'B' plug. £2.95



80-135 Flat pack fan, 12V DC. Made by Papst. Air flows around the blades and out the side to produce a strong air flow. Excellent for cooling down in crowded enclosures. 121 x 121 x 37mm. Ex-equipment but in full working order and excellent condition. These are normally over £25.00 new. Our price just £5.50



42-337 Plastic construction metric dial vernier. Reads 0-100mm. Outside, inside, depth and step measurements. Has a locking device and comes supplied in a neat case. £7.95

**48-140** PVC electrical tape, 19mm wide x 0.15mm thick x 33 metres long. Flame retardant, BS3924. **75**p



140mm long x 10mm diameter. £1.75



80-046 Electronic digital caliper for both imperial (0-6 inches) and metric (0-150mm). Accuracy +/-0.001". Simple touch button facility to change from metric to imperial (and vice versa). On/off and zero button, inside and outside measuring plus locking screw to hold measurement. Uses a standard watch battery (included). Metal construction. Supplied in a neat plastic storage case. Special price of £34.95

56-149 Fork and ring crinip connectors pack. Consists of 5 x 5mm blue fork, 5 x 5mm yellow fork, 5 x 5mm red fork, 5 x 5mm blue ring, 5 x 5mm yellow ring and 5 x 5mm red ring. Pack of 30 £1.00



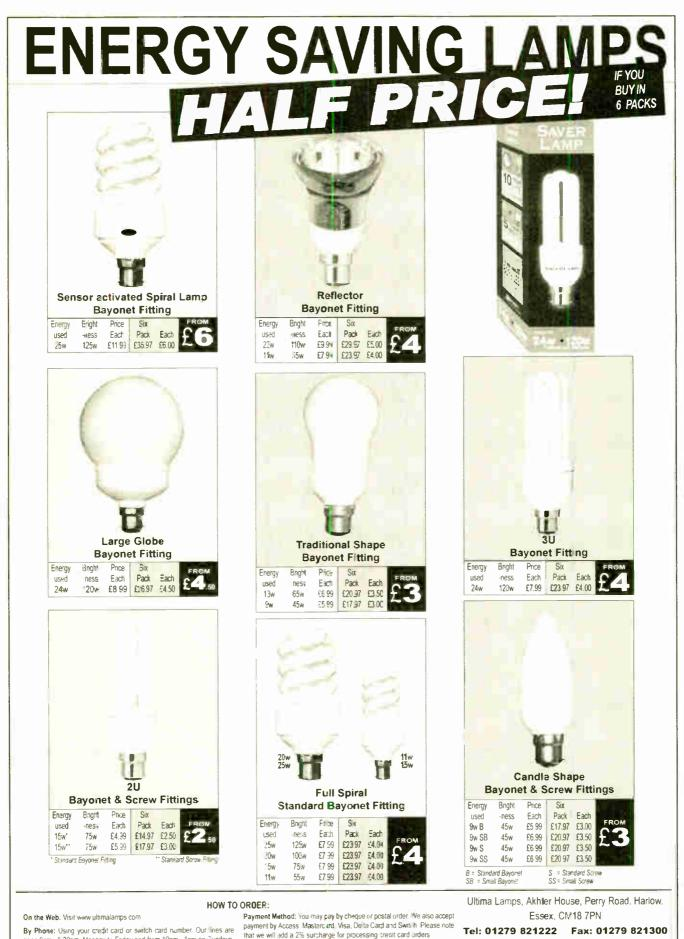
WCN Supplies Dept EE - The Old Grain Store Rear Of 62 Rumbridge Street Totton - Southampton - SO40 9DS Telephone or Fax On Southampton 023 8066 0700 Email: info@wcnsupplies.fsnet.co.uk

ALL PRICES INCLUDE VAT ADD £2.25 FOR P & P

SEND FOR OUR FREE CATALOGUE CONTAINING EVEN MORE BARGAIN ITEMS!

| SPECIAL OFFERS                                                                                                                                                                                                                                                                                                                                                                                                                                                                                                                                                                                                                                                                                                                                                                                                                                                                                                                                                                                                                                                                                                                                                                                                                                                                                                                                                                                                                                                                                                                                                                                                                                                                                                                                                                                                                                                                                                                                                                                                                                                                                                                | MARCONI 2019A                                                                                                                                                                                                                                                                                                                                                                                                                                                                                                                                                                                                                                                                                                                                                                                                                                                                                                                                                                                                                                                                                                                                                                                                                                                                                                                                                                                                                                                                                                                                                                                                                                                                                                                                                                                                                                                                     | FARNELL DTV12-14 OSCILLOSCOPE.<br>Dual trace, 12MHz TV, coupling .ONLY                                                        | JUST IN                                                                                                                                                                                                                                                                                                                                                                                                                                                                                                                                                                                                                                                                                                                                                                                                                                                                                                                                                                                                                                                                                                                                                                                                                                                                                                                                                                                                                                                                                                                                                                                                                                                                                                                                                                                                                                                                                                                                                                                                                                                                                                                        |
|-------------------------------------------------------------------------------------------------------------------------------------------------------------------------------------------------------------------------------------------------------------------------------------------------------------------------------------------------------------------------------------------------------------------------------------------------------------------------------------------------------------------------------------------------------------------------------------------------------------------------------------------------------------------------------------------------------------------------------------------------------------------------------------------------------------------------------------------------------------------------------------------------------------------------------------------------------------------------------------------------------------------------------------------------------------------------------------------------------------------------------------------------------------------------------------------------------------------------------------------------------------------------------------------------------------------------------------------------------------------------------------------------------------------------------------------------------------------------------------------------------------------------------------------------------------------------------------------------------------------------------------------------------------------------------------------------------------------------------------------------------------------------------------------------------------------------------------------------------------------------------------------------------------------------------------------------------------------------------------------------------------------------------------------------------------------------------------------------------------------------------|-----------------------------------------------------------------------------------------------------------------------------------------------------------------------------------------------------------------------------------------------------------------------------------------------------------------------------------------------------------------------------------------------------------------------------------------------------------------------------------------------------------------------------------------------------------------------------------------------------------------------------------------------------------------------------------------------------------------------------------------------------------------------------------------------------------------------------------------------------------------------------------------------------------------------------------------------------------------------------------------------------------------------------------------------------------------------------------------------------------------------------------------------------------------------------------------------------------------------------------------------------------------------------------------------------------------------------------------------------------------------------------------------------------------------------------------------------------------------------------------------------------------------------------------------------------------------------------------------------------------------------------------------------------------------------------------------------------------------------------------------------------------------------------------------------------------------------------------------------------------------------------|-------------------------------------------------------------------------------------------------------------------------------|--------------------------------------------------------------------------------------------------------------------------------------------------------------------------------------------------------------------------------------------------------------------------------------------------------------------------------------------------------------------------------------------------------------------------------------------------------------------------------------------------------------------------------------------------------------------------------------------------------------------------------------------------------------------------------------------------------------------------------------------------------------------------------------------------------------------------------------------------------------------------------------------------------------------------------------------------------------------------------------------------------------------------------------------------------------------------------------------------------------------------------------------------------------------------------------------------------------------------------------------------------------------------------------------------------------------------------------------------------------------------------------------------------------------------------------------------------------------------------------------------------------------------------------------------------------------------------------------------------------------------------------------------------------------------------------------------------------------------------------------------------------------------------------------------------------------------------------------------------------------------------------------------------------------------------------------------------------------------------------------------------------------------------------------------------------------------------------------------------------------------------|
| TEKTRONIX 2445A                                                                                                                                                                                                                                                                                                                                                                                                                                                                                                                                                                                                                                                                                                                                                                                                                                                                                                                                                                                                                                                                                                                                                                                                                                                                                                                                                                                                                                                                                                                                                                                                                                                                                                                                                                                                                                                                                                                                                                                                                                                                                                               | The second |                                                                                                                               | H.P. 60638 DC Electronic Load, 3-240V/0-10A, 250W PO                                                                                                                                                                                                                                                                                                                                                                                                                                                                                                                                                                                                                                                                                                                                                                                                                                                                                                                                                                                                                                                                                                                                                                                                                                                                                                                                                                                                                                                                                                                                                                                                                                                                                                                                                                                                                                                                                                                                                                                                                                                                           |
| 4-ch 150MHz delay,<br>cursors etc. Supplied                                                                                                                                                                                                                                                                                                                                                                                                                                                                                                                                                                                                                                                                                                                                                                                                                                                                                                                                                                                                                                                                                                                                                                                                                                                                                                                                                                                                                                                                                                                                                                                                                                                                                                                                                                                                                                                                                                                                                                                                                                                                                   | Contract States -                                                                                                                                                                                                                                                                                                                                                                                                                                                                                                                                                                                                                                                                                                                                                                                                                                                                                                                                                                                                                                                                                                                                                                                                                                                                                                                                                                                                                                                                                                                                                                                                                                                                                                                                                                                                                                                                 | FARNELL LF1 SINE/SQ OSCILLATOR.                                                                                               | H.P. 66312A PSU, 0-20V/0-2A                                                                                                                                                                                                                                                                                                                                                                                                                                                                                                                                                                                                                                                                                                                                                                                                                                                                                                                                                                                                                                                                                                                                                                                                                                                                                                                                                                                                                                                                                                                                                                                                                                                                                                                                                                                                                                                                                                                                                                                                                                                                                                    |
| with 2 Tektronix probes.                                                                                                                                                                                                                                                                                                                                                                                                                                                                                                                                                                                                                                                                                                                                                                                                                                                                                                                                                                                                                                                                                                                                                                                                                                                                                                                                                                                                                                                                                                                                                                                                                                                                                                                                                                                                                                                                                                                                                                                                                                                                                                      |                                                                                                                                                                                                                                                                                                                                                                                                                                                                                                                                                                                                                                                                                                                                                                                                                                                                                                                                                                                                                                                                                                                                                                                                                                                                                                                                                                                                                                                                                                                                                                                                                                                                                                                                                                                                                                                                                   | 10Hz-1MHz. ONLY                                                                                                               | H.P. 663118 PSU, 0-15V/0-3A                                                                                                                                                                                                                                                                                                                                                                                                                                                                                                                                                                                                                                                                                                                                                                                                                                                                                                                                                                                                                                                                                                                                                                                                                                                                                                                                                                                                                                                                                                                                                                                                                                                                                                                                                                                                                                                                                                                                                                                                                                                                                                    |
| ONLY \$425                                                                                                                                                                                                                                                                                                                                                                                                                                                                                                                                                                                                                                                                                                                                                                                                                                                                                                                                                                                                                                                                                                                                                                                                                                                                                                                                                                                                                                                                                                                                                                                                                                                                                                                                                                                                                                                                                                                                                                                                                                                                                                                    | 3 -3 Kat Kat Kat                                                                                                                                                                                                                                                                                                                                                                                                                                                                                                                                                                                                                                                                                                                                                                                                                                                                                                                                                                                                                                                                                                                                                                                                                                                                                                                                                                                                                                                                                                                                                                                                                                                                                                                                                                                                                                                                  | OSCILLOSCOPES                                                                                                                 | H.P. 66309D PSU Dual. 0-15, 0-3A/0-12, 0-1-5A E75<br>H.P. 6632B PSU, 0-20V/0-5A E50                                                                                                                                                                                                                                                                                                                                                                                                                                                                                                                                                                                                                                                                                                                                                                                                                                                                                                                                                                                                                                                                                                                                                                                                                                                                                                                                                                                                                                                                                                                                                                                                                                                                                                                                                                                                                                                                                                                                                                                                                                            |
|                                                                                                                                                                                                                                                                                                                                                                                                                                                                                                                                                                                                                                                                                                                                                                                                                                                                                                                                                                                                                                                                                                                                                                                                                                                                                                                                                                                                                                                                                                                                                                                                                                                                                                                                                                                                                                                                                                                                                                                                                                                                                                                               | CONTRACTOR CONTRACTOR                                                                                                                                                                                                                                                                                                                                                                                                                                                                                                                                                                                                                                                                                                                                                                                                                                                                                                                                                                                                                                                                                                                                                                                                                                                                                                                                                                                                                                                                                                                                                                                                                                                                                                                                                                                                                                                             | TEKTRONIX TDS350 dual trace, 200MHz, 1G/S Unused £1500                                                                        | H.P. 6623A PSU, triple output ranging from 0-7V 0-5A to                                                                                                                                                                                                                                                                                                                                                                                                                                                                                                                                                                                                                                                                                                                                                                                                                                                                                                                                                                                                                                                                                                                                                                                                                                                                                                                                                                                                                                                                                                                                                                                                                                                                                                                                                                                                                                                                                                                                                                                                                                                                        |
| TEKTRONIX 2232 Digital Storage Scope.                                                                                                                                                                                                                                                                                                                                                                                                                                                                                                                                                                                                                                                                                                                                                                                                                                                                                                                                                                                                                                                                                                                                                                                                                                                                                                                                                                                                                                                                                                                                                                                                                                                                                                                                                                                                                                                                                                                                                                                                                                                                                         | AM/FM SYNTHESISED SIGNAL                                                                                                                                                                                                                                                                                                                                                                                                                                                                                                                                                                                                                                                                                                                                                                                                                                                                                                                                                                                                                                                                                                                                                                                                                                                                                                                                                                                                                                                                                                                                                                                                                                                                                                                                                                                                                                                          | TEKTRONIX TDS320 dual trace, 100MHz, 500M/S                                                                                   | 0-20V 0-4A. £85<br>H.P/AGILENT 34401A DMM 6½ digit £400/£45                                                                                                                                                                                                                                                                                                                                                                                                                                                                                                                                                                                                                                                                                                                                                                                                                                                                                                                                                                                                                                                                                                                                                                                                                                                                                                                                                                                                                                                                                                                                                                                                                                                                                                                                                                                                                                                                                                                                                                                                                                                                    |
| Dual Trace, 100MHz, 100M/S with probes£\$25<br>H.P. 54501A Dig. Oscilloscope, 100MHz 4-Ch£425                                                                                                                                                                                                                                                                                                                                                                                                                                                                                                                                                                                                                                                                                                                                                                                                                                                                                                                                                                                                                                                                                                                                                                                                                                                                                                                                                                                                                                                                                                                                                                                                                                                                                                                                                                                                                                                                                                                                                                                                                                 | GENERATOR<br>80 kHz - 1040MHz £400                                                                                                                                                                                                                                                                                                                                                                                                                                                                                                                                                                                                                                                                                                                                                                                                                                                                                                                                                                                                                                                                                                                                                                                                                                                                                                                                                                                                                                                                                                                                                                                                                                                                                                                                                                                                                                                | LECROY 9400A dual trace, 175MHz, 5G/S                                                                                         | H.P. 3478A DMM 5½ diat                                                                                                                                                                                                                                                                                                                                                                                                                                                                                                                                                                                                                                                                                                                                                                                                                                                                                                                                                                                                                                                                                                                                                                                                                                                                                                                                                                                                                                                                                                                                                                                                                                                                                                                                                                                                                                                                                                                                                                                                                                                                                                         |
| H.P. 3312A Function Gen. 0-1Hz-13MHz,<br>AM/FM Sweep/Tri/Gate/Brst etc                                                                                                                                                                                                                                                                                                                                                                                                                                                                                                                                                                                                                                                                                                                                                                                                                                                                                                                                                                                                                                                                                                                                                                                                                                                                                                                                                                                                                                                                                                                                                                                                                                                                                                                                                                                                                                                                                                                                                                                                                                                        | NOW ONLY                                                                                                                                                                                                                                                                                                                                                                                                                                                                                                                                                                                                                                                                                                                                                                                                                                                                                                                                                                                                                                                                                                                                                                                                                                                                                                                                                                                                                                                                                                                                                                                                                                                                                                                                                                                                                                                                          | HITACHI VC6523, d/trace, 20MHz, 20M/S, delay etc. Unused 5500<br>PHILIPS PM3092 2+2-ch., 200MHz, delay etc., 5800 as new 5950 | FLUKE 45 DMM dual display £40<br>KEITHLEY 2010 DMM 7½ digt £95                                                                                                                                                                                                                                                                                                                                                                                                                                                                                                                                                                                                                                                                                                                                                                                                                                                                                                                                                                                                                                                                                                                                                                                                                                                                                                                                                                                                                                                                                                                                                                                                                                                                                                                                                                                                                                                                                                                                                                                                                                                                 |
| FARNELL Dual PSU XA35-2T, 0-35V, 0-2A.                                                                                                                                                                                                                                                                                                                                                                                                                                                                                                                                                                                                                                                                                                                                                                                                                                                                                                                                                                                                                                                                                                                                                                                                                                                                                                                                                                                                                                                                                                                                                                                                                                                                                                                                                                                                                                                                                                                                                                                                                                                                                        |                                                                                                                                                                                                                                                                                                                                                                                                                                                                                                                                                                                                                                                                                                                                                                                                                                                                                                                                                                                                                                                                                                                                                                                                                                                                                                                                                                                                                                                                                                                                                                                                                                                                                                                                                                                                                                                                                   | PHILIPS PHI3082 2+2-ch., 200WH2, delay etc., £700 as new £350<br>PHILIPS PM3082 2+2-ch., 100MH2, delay etc., £700 as new £350 | KEITHLEY 2010 DMM 7/2 digit Electrometer. £125<br>KEITHLEY 617 Programmable Electrometer. £125                                                                                                                                                                                                                                                                                                                                                                                                                                                                                                                                                                                                                                                                                                                                                                                                                                                                                                                                                                                                                                                                                                                                                                                                                                                                                                                                                                                                                                                                                                                                                                                                                                                                                                                                                                                                                                                                                                                                                                                                                                 |
| Wice QMD, I.c.d. Display                                                                                                                                                                                                                                                                                                                                                                                                                                                                                                                                                                                                                                                                                                                                                                                                                                                                                                                                                                                                                                                                                                                                                                                                                                                                                                                                                                                                                                                                                                                                                                                                                                                                                                                                                                                                                                                                                                                                                                                                                                                                                                      | MARCONI 893C AF Power Meter, Sinad Measurement<br>Unused £100, Used £60                                                                                                                                                                                                                                                                                                                                                                                                                                                                                                                                                                                                                                                                                                                                                                                                                                                                                                                                                                                                                                                                                                                                                                                                                                                                                                                                                                                                                                                                                                                                                                                                                                                                                                                                                                                                           | TEKTRONIX TAS465 dual trace, 100MHz, delay etc                                                                                | H.P. 4338B Milliohmmeter £150                                                                                                                                                                                                                                                                                                                                                                                                                                                                                                                                                                                                                                                                                                                                                                                                                                                                                                                                                                                                                                                                                                                                                                                                                                                                                                                                                                                                                                                                                                                                                                                                                                                                                                                                                                                                                                                                                                                                                                                                                                                                                                  |
| with Calibrator 80-120dB, LEQ £150                                                                                                                                                                                                                                                                                                                                                                                                                                                                                                                                                                                                                                                                                                                                                                                                                                                                                                                                                                                                                                                                                                                                                                                                                                                                                                                                                                                                                                                                                                                                                                                                                                                                                                                                                                                                                                                                                                                                                                                                                                                                                            | MARCONI 893B, No Sinad                                                                                                                                                                                                                                                                                                                                                                                                                                                                                                                                                                                                                                                                                                                                                                                                                                                                                                                                                                                                                                                                                                                                                                                                                                                                                                                                                                                                                                                                                                                                                                                                                                                                                                                                                                                                                                                            | TEKTRONIX 24658 4-ch., 400MHz, delay cursors etc                                                                              | RACAL Counter type 1999 2-6GHz                                                                                                                                                                                                                                                                                                                                                                                                                                                                                                                                                                                                                                                                                                                                                                                                                                                                                                                                                                                                                                                                                                                                                                                                                                                                                                                                                                                                                                                                                                                                                                                                                                                                                                                                                                                                                                                                                                                                                                                                                                                                                                 |
| FARNELL AMM255 Automatic Mo<br>Meter, 1-5MHz-2GHz, unused                                                                                                                                                                                                                                                                                                                                                                                                                                                                                                                                                                                                                                                                                                                                                                                                                                                                                                                                                                                                                                                                                                                                                                                                                                                                                                                                                                                                                                                                                                                                                                                                                                                                                                                                                                                                                                                                                                                                                                                                                                                                     | MARCONI 2610 True RMS Voltmeter, Autoranging,<br>5Hz-25MHz                                                                                                                                                                                                                                                                                                                                                                                                                                                                                                                                                                                                                                                                                                                                                                                                                                                                                                                                                                                                                                                                                                                                                                                                                                                                                                                                                                                                                                                                                                                                                                                                                                                                                                                                                                                                                        | TEKTRONIX 468 Dig. Storage, dual trace, 100MHz, delay £450                                                                    | H.P./AGILENT 33120A Func. Gen/ARB, 100µHz-15MH                                                                                                                                                                                                                                                                                                                                                                                                                                                                                                                                                                                                                                                                                                                                                                                                                                                                                                                                                                                                                                                                                                                                                                                                                                                                                                                                                                                                                                                                                                                                                                                                                                                                                                                                                                                                                                                                                                                                                                                                                                                                                 |
| FARNELL DSG1 Low Frequency Syn Sig. Gen.                                                                                                                                                                                                                                                                                                                                                                                                                                                                                                                                                                                                                                                                                                                                                                                                                                                                                                                                                                                                                                                                                                                                                                                                                                                                                                                                                                                                                                                                                                                                                                                                                                                                                                                                                                                                                                                                                                                                                                                                                                                                                      | GOULO J3B Sine/Sq Osc., 10Hz-100kHz,                                                                                                                                                                                                                                                                                                                                                                                                                                                                                                                                                                                                                                                                                                                                                                                                                                                                                                                                                                                                                                                                                                                                                                                                                                                                                                                                                                                                                                                                                                                                                                                                                                                                                                                                                                                                                                              | TEKTRONIX 466 Analogue Storage, dual trace, 100MHz                                                                            | 0012/0003                                                                                                                                                                                                                                                                                                                                                                                                                                                                                                                                                                                                                                                                                                                                                                                                                                                                                                                                                                                                                                                                                                                                                                                                                                                                                                                                                                                                                                                                                                                                                                                                                                                                                                                                                                                                                                                                                                                                                                                                                                                                                                                      |
| 0.001Hz-99-99kHz, low distortion,<br>TL/Square/Pulse Outputs etc£95                                                                                                                                                                                                                                                                                                                                                                                                                                                                                                                                                                                                                                                                                                                                                                                                                                                                                                                                                                                                                                                                                                                                                                                                                                                                                                                                                                                                                                                                                                                                                                                                                                                                                                                                                                                                                                                                                                                                                                                                                                                           | Iow distortion                                                                                                                                                                                                                                                                                                                                                                                                                                                                                                                                                                                                                                                                                                                                                                                                                                                                                                                                                                                                                                                                                                                                                                                                                                                                                                                                                                                                                                                                                                                                                                                                                                                                                                                                                                                                                                                                    | TEKTRONIX 465 dual trace, 300MHz, delay sweep                                                                                 | SONY/TEKTRONIX AFG320 Arbitary Func. Gen                                                                                                                                                                                                                                                                                                                                                                                                                                                                                                                                                                                                                                                                                                                                                                                                                                                                                                                                                                                                                                                                                                                                                                                                                                                                                                                                                                                                                                                                                                                                                                                                                                                                                                                                                                                                                                                                                                                                                                                                                                                                                       |
| LUKE 8060A Handheld True RMS, DMM,                                                                                                                                                                                                                                                                                                                                                                                                                                                                                                                                                                                                                                                                                                                                                                                                                                                                                                                                                                                                                                                                                                                                                                                                                                                                                                                                                                                                                                                                                                                                                                                                                                                                                                                                                                                                                                                                                                                                                                                                                                                                                            | Other AVOs from                                                                                                                                                                                                                                                                                                                                                                                                                                                                                                                                                                                                                                                                                                                                                                                                                                                                                                                                                                                                                                                                                                                                                                                                                                                                                                                                                                                                                                                                                                                                                                                                                                                                                                                                                                                                                                                                   | TEKTRONIX 465B dual trace, 100MHz, delay sweep                                                                                | BLACK STAR JUPITOR 2010 Func. Gen, 0-2Hz-2MHz with                                                                                                                                                                                                                                                                                                                                                                                                                                                                                                                                                                                                                                                                                                                                                                                                                                                                                                                                                                                                                                                                                                                                                                                                                                                                                                                                                                                                                                                                                                                                                                                                                                                                                                                                                                                                                                                                                                                                                                                                                                                                             |
| 32 digitAs new £150, used £95<br>BECKMAN HD110 Handheld 3½ digit DMM, 28                                                                                                                                                                                                                                                                                                                                                                                                                                                                                                                                                                                                                                                                                                                                                                                                                                                                                                                                                                                                                                                                                                                                                                                                                                                                                                                                                                                                                                                                                                                                                                                                                                                                                                                                                                                                                                                                                                                                                                                                                                                      | GOODWILL GVT427 Dual Ch AC Millivoltmeter,<br>10mV-300V in 12 ranges, Freg, 10Hz-1MHz £100-£125                                                                                                                                                                                                                                                                                                                                                                                                                                                                                                                                                                                                                                                                                                                                                                                                                                                                                                                                                                                                                                                                                                                                                                                                                                                                                                                                                                                                                                                                                                                                                                                                                                                                                                                                                                                   | TEKTRONIX 2215 dual trace, 60MHz, delay sweep                                                                                 | frequency counter                                                                                                                                                                                                                                                                                                                                                                                                                                                                                                                                                                                                                                                                                                                                                                                                                                                                                                                                                                                                                                                                                                                                                                                                                                                                                                                                                                                                                                                                                                                                                                                                                                                                                                                                                                                                                                                                                                                                                                                                                                                                                                              |
| anges, with battery, leads and carrying case .£40                                                                                                                                                                                                                                                                                                                                                                                                                                                                                                                                                                                                                                                                                                                                                                                                                                                                                                                                                                                                                                                                                                                                                                                                                                                                                                                                                                                                                                                                                                                                                                                                                                                                                                                                                                                                                                                                                                                                                                                                                                                                             | SOLARTRON 7150 DMM 61/2-digit                                                                                                                                                                                                                                                                                                                                                                                                                                                                                                                                                                                                                                                                                                                                                                                                                                                                                                                                                                                                                                                                                                                                                                                                                                                                                                                                                                                                                                                                                                                                                                                                                                                                                                                                                                                                                                                     | GOULD OS1100 dual trace, 30MHz delay                                                                                          | H.P. 86578 Syn Sig. Gen, 0-1-2080MHz                                                                                                                                                                                                                                                                                                                                                                                                                                                                                                                                                                                                                                                                                                                                                                                                                                                                                                                                                                                                                                                                                                                                                                                                                                                                                                                                                                                                                                                                                                                                                                                                                                                                                                                                                                                                                                                                                                                                                                                                                                                                                           |
| I.P. 3310A Function Gen., 0-005Hz-5MHz.                                                                                                                                                                                                                                                                                                                                                                                                                                                                                                                                                                                                                                                                                                                                                                                                                                                                                                                                                                                                                                                                                                                                                                                                                                                                                                                                                                                                                                                                                                                                                                                                                                                                                                                                                                                                                                                                                                                                                                                                                                                                                       | Tru RMS-IEEE                                                                                                                                                                                                                                                                                                                                                                                                                                                                                                                                                                                                                                                                                                                                                                                                                                                                                                                                                                                                                                                                                                                                                                                                                                                                                                                                                                                                                                                                                                                                                                                                                                                                                                                                                                                                                                                                      | HAMEG HM303.6 dual trace, 35MHz component tester                                                                              | CO-AXIAL SWITCH, 1-5GHz                                                                                                                                                                                                                                                                                                                                                                                                                                                                                                                                                                                                                                                                                                                                                                                                                                                                                                                                                                                                                                                                                                                                                                                                                                                                                                                                                                                                                                                                                                                                                                                                                                                                                                                                                                                                                                                                                                                                                                                                                                                                                                        |
| ine/Sq/Tri/Ramp/Pulse                                                                                                                                                                                                                                                                                                                                                                                                                                                                                                                                                                                                                                                                                                                                                                                                                                                                                                                                                                                                                                                                                                                                                                                                                                                                                                                                                                                                                                                                                                                                                                                                                                                                                                                                                                                                                                                                                                                                                                                                                                                                                                         |                                                                                                                                                                                                                                                                                                                                                                                                                                                                                                                                                                                                                                                                                                                                                                                                                                                                                                                                                                                                                                                                                                                                                                                                                                                                                                                                                                                                                                                                                                                                                                                                                                                                                                                                                                                                                                                                                   | as new                                                                                                                        | IEEE CABLES £1                                                                                                                                                                                                                                                                                                                                                                                                                                                                                                                                                                                                                                                                                                                                                                                                                                                                                                                                                                                                                                                                                                                                                                                                                                                                                                                                                                                                                                                                                                                                                                                                                                                                                                                                                                                                                                                                                                                                                                                                                                                                                                                 |
| With the street of the street | HIGH QUALITY RACAL COUNTERS<br>9904 Universal Timer Counter, 50MHz                                                                                                                                                                                                                                                                                                                                                                                                                                                                                                                                                                                                                                                                                                                                                                                                                                                                                                                                                                                                                                                                                                                                                                                                                                                                                                                                                                                                                                                                                                                                                                                                                                                                                                                                                                                                                | Many other Oscilloscopes available                                                                                            |                                                                                                                                                                                                                                                                                                                                                                                                                                                                                                                                                                                                                                                                                                                                                                                                                                                                                                                                                                                                                                                                                                                                                                                                                                                                                                                                                                                                                                                                                                                                                                                                                                                                                                                                                                                                                                                                                                                                                                                                                                                                                                                                |
| I.P. 545A Logic Probe with 546A Logic                                                                                                                                                                                                                                                                                                                                                                                                                                                                                                                                                                                                                                                                                                                                                                                                                                                                                                                                                                                                                                                                                                                                                                                                                                                                                                                                                                                                                                                                                                                                                                                                                                                                                                                                                                                                                                                                                                                                                                                                                                                                                         | 9916 Counter, 10Hz-520MHz                                                                                                                                                                                                                                                                                                                                                                                                                                                                                                                                                                                                                                                                                                                                                                                                                                                                                                                                                                                                                                                                                                                                                                                                                                                                                                                                                                                                                                                                                                                                                                                                                                                                                                                                                                                                                                                         | MARCONI 2022E Synth AM/FM Sig Gen                                                                                             | SPECTRUM ANALYSERS                                                                                                                                                                                                                                                                                                                                                                                                                                                                                                                                                                                                                                                                                                                                                                                                                                                                                                                                                                                                                                                                                                                                                                                                                                                                                                                                                                                                                                                                                                                                                                                                                                                                                                                                                                                                                                                                                                                                                                                                                                                                                                             |
| Pulser and 547A Current Tracer                                                                                                                                                                                                                                                                                                                                                                                                                                                                                                                                                                                                                                                                                                                                                                                                                                                                                                                                                                                                                                                                                                                                                                                                                                                                                                                                                                                                                                                                                                                                                                                                                                                                                                                                                                                                                                                                                                                                                                                                                                                                                                | 9918 Counter, 10Hz-560MHz, 9-digit                                                                                                                                                                                                                                                                                                                                                                                                                                                                                                                                                                                                                                                                                                                                                                                                                                                                                                                                                                                                                                                                                                                                                                                                                                                                                                                                                                                                                                                                                                                                                                                                                                                                                                                                                                                                                                                | 10kHz-1-01GHz I.c.d. display etc                                                                                              | and the second state of th |
| FLUKE 77 Series 11                                                                                                                                                                                                                                                                                                                                                                                                                                                                                                                                                                                                                                                                                                                                                                                                                                                                                                                                                                                                                                                                                                                                                                                                                                                                                                                                                                                                                                                                                                                                                                                                                                                                                                                                                                                                                                                                                                                                                                                                                                                                                                            | WAYNE KERR B424 Component Bridge£125<br>RACAL/AIM 9343M LCR Databridge.                                                                                                                                                                                                                                                                                                                                                                                                                                                                                                                                                                                                                                                                                                                                                                                                                                                                                                                                                                                                                                                                                                                                                                                                                                                                                                                                                                                                                                                                                                                                                                                                                                                                                                                                                                                                           | H.P. 8657A Synth sig gen, 100kHz-1040MHz                                                                                      | H.P. 85618 50Hz-6-5GHz                                                                                                                                                                                                                                                                                                                                                                                                                                                                                                                                                                                                                                                                                                                                                                                                                                                                                                                                                                                                                                                                                                                                                                                                                                                                                                                                                                                                                                                                                                                                                                                                                                                                                                                                                                                                                                                                                                                                                                                                                                                                                                         |
| Carrying case                                                                                                                                                                                                                                                                                                                                                                                                                                                                                                                                                                                                                                                                                                                                                                                                                                                                                                                                                                                                                                                                                                                                                                                                                                                                                                                                                                                                                                                                                                                                                                                                                                                                                                                                                                                                                                                                                                                                                                                                                                                                                                                 | Digital Automeasurement of R. C. L. O. D £200                                                                                                                                                                                                                                                                                                                                                                                                                                                                                                                                                                                                                                                                                                                                                                                                                                                                                                                                                                                                                                                                                                                                                                                                                                                                                                                                                                                                                                                                                                                                                                                                                                                                                                                                                                                                                                     | H.P. 8656B Synth sig gen, 100kHz-990MHz £1350<br>H.P. 8656A Synth sig gen, 100kHz-990MHz £995                                 | H.P. 8560A 50Hz-2-9GHz synthesised                                                                                                                                                                                                                                                                                                                                                                                                                                                                                                                                                                                                                                                                                                                                                                                                                                                                                                                                                                                                                                                                                                                                                                                                                                                                                                                                                                                                                                                                                                                                                                                                                                                                                                                                                                                                                                                                                                                                                                                                                                                                                             |
| LACK STAR ORION PAL/TV Colour Pattern                                                                                                                                                                                                                                                                                                                                                                                                                                                                                                                                                                                                                                                                                                                                                                                                                                                                                                                                                                                                                                                                                                                                                                                                                                                                                                                                                                                                                                                                                                                                                                                                                                                                                                                                                                                                                                                                                                                                                                                                                                                                                         | HUNTRON TRACKER Model 1000 £125<br>FLUKE 8050A 4-5 Digit, 2A, True RMS £75                                                                                                                                                                                                                                                                                                                                                                                                                                                                                                                                                                                                                                                                                                                                                                                                                                                                                                                                                                                                                                                                                                                                                                                                                                                                                                                                                                                                                                                                                                                                                                                                                                                                                                                                                                                                        | BLS ADMS2 Sumb 1Hz 260kHz eva one                                                                                             | H.P. 8591E 1MHz-1-8GHz, 75 Ohm                                                                                                                                                                                                                                                                                                                                                                                                                                                                                                                                                                                                                                                                                                                                                                                                                                                                                                                                                                                                                                                                                                                                                                                                                                                                                                                                                                                                                                                                                                                                                                                                                                                                                                                                                                                                                                                                                                                                                                                                                                                                                                 |
| enerator                                                                                                                                                                                                                                                                                                                                                                                                                                                                                                                                                                                                                                                                                                                                                                                                                                                                                                                                                                                                                                                                                                                                                                                                                                                                                                                                                                                                                                                                                                                                                                                                                                                                                                                                                                                                                                                                                                                                                                                                                                                                                                                      | FLUKE 8010A 3-5 Digit, 10A                                                                                                                                                                                                                                                                                                                                                                                                                                                                                                                                                                                                                                                                                                                                                                                                                                                                                                                                                                                                                                                                                                                                                                                                                                                                                                                                                                                                                                                                                                                                                                                                                                                                                                                                                                                                                                                        | balanced/unbalanced output, Lcd. display                                                                                      | H.P. 853A with 8559A 100kHz-21GHz£175<br>H.P. 8558B with Main Frame, 100kHz-1500MHz£75                                                                                                                                                                                                                                                                                                                                                                                                                                                                                                                                                                                                                                                                                                                                                                                                                                                                                                                                                                                                                                                                                                                                                                                                                                                                                                                                                                                                                                                                                                                                                                                                                                                                                                                                                                                                                                                                                                                                                                                                                                         |
| HURLBY/THANDER TG210 Function Generator,<br>002Hz-2MHz, TTL etc                                                                                                                                                                                                                                                                                                                                                                                                                                                                                                                                                                                                                                                                                                                                                                                                                                                                                                                                                                                                                                                                                                                                                                                                                                                                                                                                                                                                                                                                                                                                                                                                                                                                                                                                                                                                                                                                                                                                                                                                                                                               | FLUKE 8012A 3-5 Digit. 2A                                                                                                                                                                                                                                                                                                                                                                                                                                                                                                                                                                                                                                                                                                                                                                                                                                                                                                                                                                                                                                                                                                                                                                                                                                                                                                                                                                                                                                                                                                                                                                                                                                                                                                                                                                                                                                                         | 200MHz, freq. counter, IEEE                                                                                                   | H.P. 3585A 20Hz-40MHz                                                                                                                                                                                                                                                                                                                                                                                                                                                                                                                                                                                                                                                                                                                                                                                                                                                                                                                                                                                                                                                                                                                                                                                                                                                                                                                                                                                                                                                                                                                                                                                                                                                                                                                                                                                                                                                                                                                                                                                                                                                                                                          |
| HURLBY THANDAR P.S.U. PL320QMD, 0V-32V,                                                                                                                                                                                                                                                                                                                                                                                                                                                                                                                                                                                                                                                                                                                                                                                                                                                                                                                                                                                                                                                                                                                                                                                                                                                                                                                                                                                                                                                                                                                                                                                                                                                                                                                                                                                                                                                                                                                                                                                                                                                                                       | Racal 9008 ONLY 595                                                                                                                                                                                                                                                                                                                                                                                                                                                                                                                                                                                                                                                                                                                                                                                                                                                                                                                                                                                                                                                                                                                                                                                                                                                                                                                                                                                                                                                                                                                                                                                                                                                                                                                                                                                                                                                               | RACAL 9061 Synth AM/FM sig g en, 5kHz-1024MHz                                                                                 | H.P. 3580A 5Hz-50kHz                                                                                                                                                                                                                                                                                                                                                                                                                                                                                                                                                                                                                                                                                                                                                                                                                                                                                                                                                                                                                                                                                                                                                                                                                                                                                                                                                                                                                                                                                                                                                                                                                                                                                                                                                                                                                                                                                                                                                                                                                                                                                                           |
| A-2A Twice (late colours) £200                                                                                                                                                                                                                                                                                                                                                                                                                                                                                                                                                                                                                                                                                                                                                                                                                                                                                                                                                                                                                                                                                                                                                                                                                                                                                                                                                                                                                                                                                                                                                                                                                                                                                                                                                                                                                                                                                                                                                                                                                                                                                                | Automatic Modulation Meter,                                                                                                                                                                                                                                                                                                                                                                                                                                                                                                                                                                                                                                                                                                                                                                                                                                                                                                                                                                                                                                                                                                                                                                                                                                                                                                                                                                                                                                                                                                                                                                                                                                                                                                                                                                                                                                                       | H.P. 3325A Synth function gen, 21MHz                                                                                          | ADVANTEST R4131B 10kHz-3-5GHz                                                                                                                                                                                                                                                                                                                                                                                                                                                                                                                                                                                                                                                                                                                                                                                                                                                                                                                                                                                                                                                                                                                                                                                                                                                                                                                                                                                                                                                                                                                                                                                                                                                                                                                                                                                                                                                                                                                                                                                                                                                                                                  |
| Datron 1061 £150                                                                                                                                                                                                                                                                                                                                                                                                                                                                                                                                                                                                                                                                                                                                                                                                                                                                                                                                                                                                                                                                                                                                                                                                                                                                                                                                                                                                                                                                                                                                                                                                                                                                                                                                                                                                                                                                                                                                                                                                                                                                                                              | AM/FM 1-5MHz-2GHz                                                                                                                                                                                                                                                                                                                                                                                                                                                                                                                                                                                                                                                                                                                                                                                                                                                                                                                                                                                                                                                                                                                                                                                                                                                                                                                                                                                                                                                                                                                                                                                                                                                                                                                                                                                                                                                                 | H.P. 4192A Impedance Analyser                                                                                                 | MARCONI 2382 100Hz-400MHz, high resolution                                                                                                                                                                                                                                                                                                                                                                                                                                                                                                                                                                                                                                                                                                                                                                                                                                                                                                                                                                                                                                                                                                                                                                                                                                                                                                                                                                                                                                                                                                                                                                                                                                                                                                                                                                                                                                                                                                                                                                                                                                                                                     |
| ligh Quality 5-5 Digit Bench                                                                                                                                                                                                                                                                                                                                                                                                                                                                                                                                                                                                                                                                                                                                                                                                                                                                                                                                                                                                                                                                                                                                                                                                                                                                                                                                                                                                                                                                                                                                                                                                                                                                                                                                                                                                                                                                                                                                                                                                                                                                                                  | Portable Appliance Tester                                                                                                                                                                                                                                                                                                                                                                                                                                                                                                                                                                                                                                                                                                                                                                                                                                                                                                                                                                                                                                                                                                                                                                                                                                                                                                                                                                                                                                                                                                                                                                                                                                                                                                                                                                                                                                                         | H.P. 4275A LCR Meter, 10kHz-10MHz                                                                                             | MARCONI 2370 30Hz-110MHz                                                                                                                                                                                                                                                                                                                                                                                                                                                                                                                                                                                                                                                                                                                                                                                                                                                                                                                                                                                                                                                                                                                                                                                                                                                                                                                                                                                                                                                                                                                                                                                                                                                                                                                                                                                                                                                                                                                                                                                                                                                                                                       |
| rue RMS/4 wire Res/Current Converter/IEEE                                                                                                                                                                                                                                                                                                                                                                                                                                                                                                                                                                                                                                                                                                                                                                                                                                                                                                                                                                                                                                                                                                                                                                                                                                                                                                                                                                                                                                                                                                                                                                                                                                                                                                                                                                                                                                                                                                                                                                                                                                                                                     | Megger Pat 2 ONLY                                                                                                                                                                                                                                                                                                                                                                                                                                                                                                                                                                                                                                                                                                                                                                                                                                                                                                                                                                                                                                                                                                                                                                                                                                                                                                                                                                                                                                                                                                                                                                                                                                                                                                                                                                                                                                                                 | WAYNE KERR 3245 Inductance Analyser                                                                                           | H.P. 182 with 8557 10kHz-350MHz                                                                                                                                                                                                                                                                                                                                                                                                                                                                                                                                                                                                                                                                                                                                                                                                                                                                                                                                                                                                                                                                                                                                                                                                                                                                                                                                                                                                                                                                                                                                                                                                                                                                                                                                                                                                                                                                                                                                                                                                                                                                                                |
| Datron 1061A                                                                                                                                                                                                                                                                                                                                                                                                                                                                                                                                                                                                                                                                                                                                                                                                                                                                                                                                                                                                                                                                                                                                                                                                                                                                                                                                                                                                                                                                                                                                                                                                                                                                                                                                                                                                                                                                                                                                                                                                                                                                                                                  | H.P. 6012B DC PSU 0-60V, 0-50A, 1000W .£1000                                                                                                                                                                                                                                                                                                                                                                                                                                                                                                                                                                                                                                                                                                                                                                                                                                                                                                                                                                                                                                                                                                                                                                                                                                                                                                                                                                                                                                                                                                                                                                                                                                                                                                                                                                                                                                      | H.P. 8112A Pulse Generator, 50MHz                                                                                             | 8553 1kHz-110MHz                                                                                                                                                                                                                                                                                                                                                                                                                                                                                                                                                                                                                                                                                                                                                                                                                                                                                                                                                                                                                                                                                                                                                                                                                                                                                                                                                                                                                                                                                                                                                                                                                                                                                                                                                                                                                                                                                                                                                                                                                                                                                                               |
| ligh Quality 6½ digit Bench                                                                                                                                                                                                                                                                                                                                                                                                                                                                                                                                                                                                                                                                                                                                                                                                                                                                                                                                                                                                                                                                                                                                                                                                                                                                                                                                                                                                                                                                                                                                                                                                                                                                                                                                                                                                                                                                                                                                                                                                                                                                                                   | FARNELL AP60/50 1KW Autoranging£1000<br>FARNELL H60/50 0-60V 0-50A                                                                                                                                                                                                                                                                                                                                                                                                                                                                                                                                                                                                                                                                                                                                                                                                                                                                                                                                                                                                                                                                                                                                                                                                                                                                                                                                                                                                                                                                                                                                                                                                                                                                                                                                                                                                                | MARCONI 2440 Frequency Counter, 20GHz                                                                                         | 8554 500kHz-1250MHz                                                                                                                                                                                                                                                                                                                                                                                                                                                                                                                                                                                                                                                                                                                                                                                                                                                                                                                                                                                                                                                                                                                                                                                                                                                                                                                                                                                                                                                                                                                                                                                                                                                                                                                                                                                                                                                                                                                                                                                                                                                                                                            |
| fultimeter<br>rue RMS/4 wire/Current Converter                                                                                                                                                                                                                                                                                                                                                                                                                                                                                                                                                                                                                                                                                                                                                                                                                                                                                                                                                                                                                                                                                                                                                                                                                                                                                                                                                                                                                                                                                                                                                                                                                                                                                                                                                                                                                                                                                                                                                                                                                                                                                | FARNELL H60/25 0-60V, 0-25A                                                                                                                                                                                                                                                                                                                                                                                                                                                                                                                                                                                                                                                                                                                                                                                                                                                                                                                                                                                                                                                                                                                                                                                                                                                                                                                                                                                                                                                                                                                                                                                                                                                                                                                                                                                                                                                       | H.P. 5342A 10Hz-18GHz Frequency Counter                                                                                       | 8555 10MHz-18GHz                                                                                                                                                                                                                                                                                                                                                                                                                                                                                                                                                                                                                                                                                                                                                                                                                                                                                                                                                                                                                                                                                                                                                                                                                                                                                                                                                                                                                                                                                                                                                                                                                                                                                                                                                                                                                                                                                                                                                                                                                                                                                                               |
|                                                                                                                                                                                                                                                                                                                                                                                                                                                                                                                                                                                                                                                                                                                                                                                                                                                                                                                                                                                                                                                                                                                                                                                                                                                                                                                                                                                                                                                                                                                                                                                                                                                                                                                                                                                                                                                                                                                                                                                                                                                                                                                               | Power Supply HPS3010, 0-30V, 0-10A£140                                                                                                                                                                                                                                                                                                                                                                                                                                                                                                                                                                                                                                                                                                                                                                                                                                                                                                                                                                                                                                                                                                                                                                                                                                                                                                                                                                                                                                                                                                                                                                                                                                                                                                                                                                                                                                            | H.P. 1650B Logic Analyser, 80-channel                                                                                         | H.P. 8444 OPT 059 £750                                                                                                                                                                                                                                                                                                                                                                                                                                                                                                                                                                                                                                                                                                                                                                                                                                                                                                                                                                                                                                                                                                                                                                                                                                                                                                                                                                                                                                                                                                                                                                                                                                                                                                                                                                                                                                                                                                                                                                                                                                                                                                         |
| Racal Receiver RA1772                                                                                                                                                                                                                                                                                                                                                                                                                                                                                                                                                                                                                                                                                                                                                                                                                                                                                                                                                                                                                                                                                                                                                                                                                                                                                                                                                                                                                                                                                                                                                                                                                                                                                                                                                                                                                                                                                                                                                                                                                                                                                                         | FARNELL L30-2 0-30V, 0-2A £80<br>FARNELL L30-1 0-30V, 0-1A £60                                                                                                                                                                                                                                                                                                                                                                                                                                                                                                                                                                                                                                                                                                                                                                                                                                                                                                                                                                                                                                                                                                                                                                                                                                                                                                                                                                                                                                                                                                                                                                                                                                                                                                                                                                                                                    |                                                                                                                               | B&K 2033R Signal Analyser                                                                                                                                                                                                                                                                                                                                                                                                                                                                                                                                                                                                                                                                                                                                                                                                                                                                                                                                                                                                                                                                                                                                                                                                                                                                                                                                                                                                                                                                                                                                                                                                                                                                                                                                                                                                                                                                                                                                                                                                                                                                                                      |
| 0kHz-30MHz<br>.E.D. Display, Basically working.                                                                                                                                                                                                                                                                                                                                                                                                                                                                                                                                                                                                                                                                                                                                                                                                                                                                                                                                                                                                                                                                                                                                                                                                                                                                                                                                                                                                                                                                                                                                                                                                                                                                                                                                                                                                                                                                                                                                                                                                                                                                               | Many other Power Supplies available                                                                                                                                                                                                                                                                                                                                                                                                                                                                                                                                                                                                                                                                                                                                                                                                                                                                                                                                                                                                                                                                                                                                                                                                                                                                                                                                                                                                                                                                                                                                                                                                                                                                                                                                                                                                                                               | RADIO COMMUNICATIONS TEST SETS<br>MARCONI 2955/2995A From £1500                                                               | H.P. 3557A Network Analyser, 5Hz-200MHz                                                                                                                                                                                                                                                                                                                                                                                                                                                                                                                                                                                                                                                                                                                                                                                                                                                                                                                                                                                                                                                                                                                                                                                                                                                                                                                                                                                                                                                                                                                                                                                                                                                                                                                                                                                                                                                                                                                                                                                                                                                                                        |
|                                                                                                                                                                                                                                                                                                                                                                                                                                                                                                                                                                                                                                                                                                                                                                                                                                                                                                                                                                                                                                                                                                                                                                                                                                                                                                                                                                                                                                                                                                                                                                                                                                                                                                                                                                                                                                                                                                                                                                                                                                                                                                                               |                                                                                                                                                                                                                                                                                                                                                                                                                                                                                                                                                                                                                                                                                                                                                                                                                                                                                                                                                                                                                                                                                                                                                                                                                                                                                                                                                                                                                                                                                                                                                                                                                                                                                                                                                                                                                                                                                   | ROHDE & SCHWARZ CNT 0-1-1000MHz                                                                                               | H.P. 53310A Mod Domain Analyser Opt 001/003                                                                                                                                                                                                                                                                                                                                                                                                                                                                                                                                                                                                                                                                                                                                                                                                                                                                                                                                                                                                                                                                                                                                                                                                                                                                                                                                                                                                                                                                                                                                                                                                                                                                                                                                                                                                                                                                                                                                                                                                                                                                                    |
| STEWART of                                                                                                                                                                                                                                                                                                                                                                                                                                                                                                                                                                                                                                                                                                                                                                                                                                                                                                                                                                                                                                                                                                                                                                                                                                                                                                                                                                                                                                                                                                                                                                                                                                                                                                                                                                                                                                                                                                                                                                                                                                                                                                                    |                                                                                                                                                                                                                                                                                                                                                                                                                                                                                                                                                                                                                                                                                                                                                                                                                                                                                                                                                                                                                                                                                                                                                                                                                                                                                                                                                                                                                                                                                                                                                                                                                                                                                                                                                                                                                                                                                   | SCHLUMBERGER 4040                                                                                                             | H.P. 8720C Microwave Network Analyser, 50MHz-20GHz £12,500                                                                                                                                                                                                                                                                                                                                                                                                                                                                                                                                                                                                                                                                                                                                                                                                                                                                                                                                                                                                                                                                                                                                                                                                                                                                                                                                                                                                                                                                                                                                                                                                                                                                                                                                                                                                                                                                                                                                                                                                                                                                     |
| 110 WYKEHAM ROAD, REAL                                                                                                                                                                                                                                                                                                                                                                                                                                                                                                                                                                                                                                                                                                                                                                                                                                                                                                                                                                                                                                                                                                                                                                                                                                                                                                                                                                                                                                                                                                                                                                                                                                                                                                                                                                                                                                                                                                                                                                                                                                                                                                        |                                                                                                                                                                                                                                                                                                                                                                                                                                                                                                                                                                                                                                                                                                                                                                                                                                                                                                                                                                                                                                                                                                                                                                                                                                                                                                                                                                                                                                                                                                                                                                                                                                                                                                                                                                                                                                                                                   | Used Equipment – GUARA                                                                                                        | NTEED, Manuals supplied                                                                                                                                                                                                                                                                                                                                                                                                                                                                                                                                                                                                                                                                                                                                                                                                                                                                                                                                                                                                                                                                                                                                                                                                                                                                                                                                                                                                                                                                                                                                                                                                                                                                                                                                                                                                                                                                                                                                                                                                                                                                                                        |
| Telephone: (0118) 926804                                                                                                                                                                                                                                                                                                                                                                                                                                                                                                                                                                                                                                                                                                                                                                                                                                                                                                                                                                                                                                                                                                                                                                                                                                                                                                                                                                                                                                                                                                                                                                                                                                                                                                                                                                                                                                                                                                                                                                                                                                                                                                      |                                                                                                                                                                                                                                                                                                                                                                                                                                                                                                                                                                                                                                                                                                                                                                                                                                                                                                                                                                                                                                                                                                                                                                                                                                                                                                                                                                                                                                                                                                                                                                                                                                                                                                                                                                                                                                                                                   | This is a VERY SMALL SAMPLE OF                                                                                                | STOCK. SAE or Telephone for lists.                                                                                                                                                                                                                                                                                                                                                                                                                                                                                                                                                                                                                                                                                                                                                                                                                                                                                                                                                                                                                                                                                                                                                                                                                                                                                                                                                                                                                                                                                                                                                                                                                                                                                                                                                                                                                                                                                                                                                                                                                                                                                             |
| www.stewart-of-r                                                                                                                                                                                                                                                                                                                                                                                                                                                                                                                                                                                                                                                                                                                                                                                                                                                                                                                                                                                                                                                                                                                                                                                                                                                                                                                                                                                                                                                                                                                                                                                                                                                                                                                                                                                                                                                                                                                                                                                                                                                                                                              |                                                                                                                                                                                                                                                                                                                                                                                                                                                                                                                                                                                                                                                                                                                                                                                                                                                                                                                                                                                                                                                                                                                                                                                                                                                                                                                                                                                                                                                                                                                                                                                                                                                                                                                                                                                                                                                                                   | Please check availat                                                                                                          | pility before ordering.                                                                                                                                                                                                                                                                                                                                                                                                                                                                                                                                                                                                                                                                                                                                                                                                                                                                                                                                                                                                                                                                                                                                                                                                                                                                                                                                                                                                                                                                                                                                                                                                                                                                                                                                                                                                                                                                                                                                                                                                                                                                                                        |
| Callers welcome 9am-5.30pm Monday to                                                                                                                                                                                                                                                                                                                                                                                                                                                                                                                                                                                                                                                                                                                                                                                                                                                                                                                                                                                                                                                                                                                                                                                                                                                                                                                                                                                                                                                                                                                                                                                                                                                                                                                                                                                                                                                                                                                                                                                                                                                                                          | Friday (other times by arrangement)                                                                                                                                                                                                                                                                                                                                                                                                                                                                                                                                                                                                                                                                                                                                                                                                                                                                                                                                                                                                                                                                                                                                                                                                                                                                                                                                                                                                                                                                                                                                                                                                                                                                                                                                                                                                                                               | CARRIAGE all units £16 VAT to bo a                                                                                            | dded to Total of Goods and Carriage                                                                                                                                                                                                                                                                                                                                                                                                                                                                                                                                                                                                                                                                                                                                                                                                                                                                                                                                                                                                                                                                                                                                                                                                                                                                                                                                                                                                                                                                                                                                                                                                                                                                                                                                                                                                                                                                                                                                                                                                                                                                                            |

Everyday Practical Electronics, April 2003



Tel: 01279 821222 Fax: 01279 821300 Email: sales@ultimalamps.com Post and Packing: We charge just £3.99 post and backing per order

All Prices Include VAT

(Ultima Lamps is a division of Ultima Networks PLC)

www.ultimalamps.com

Please make cheques payable to Ultima Networks PLC

regardless of how big the order is

Everyday Practical Electronics, April 2003

By Phone: Using your credit card or switch card number. Our lines are

open 9am - 5 30pm Monozy to Enday and from 10am - 1pm on Sundays

By Fax: Fax your writer through on 01279 8213:00 with full payment details

By Post: You may post an order to the address below. We advise you not to send cash in the cost. If you do, please send it by registered mail



EPE PROJECT PICS

Programmed PICs for \*EPE Projects

12C508/9 - £3.90; 16F627/8 - £4.90

16C84/16F84/16C71 - £5.90

16F876/877 - £10.00

All inc. VAT and Postage

(\*Some projects are copyright)

EPE MICROCONTROLLER

**P.I. TREASURE HUNTER** 

The latest MAGENTA DESIGN - highly stable & sensitive - with I.C. control of all

timing functions and advanced pulse separation techniques.

Detects gold,

non-ferrous

metals

....£63.95

DEVELOPMENT

TRAINING KIT

**KIT 621** 

£99.95

ON BOARD

silver, ferrous &

High stability

Easy to build

No ground effect, works

in seawater

hardware

68000

NEW PCB DESIGN

• 2 SERIAL PORTS

12C PORT OPTIONS

8MHz 68000 16-BIT BUS

MANUAL AND SOFTWARE

• PIT AND I/O PORT OPTIONS

**KIT 847** 

Efficient quartz controlled

microcontroller pulse generation. Full kit with headphones & all

& use

drift cancelling

EE248 135 Hunter Street, Burton-on-Trent, Staffs, DE14 2ST Tel 01283 565435 Fax 546932 http://www.magenta2000.co.uk E-mail: sales@magenta2000.co.uk All Prices include V.A.T. ADD £3.00 PER ORDER P&P. £6.99 next day

0

PIC WATER

# MAIL ORDER ONLY • CALLERS BY APPOINTMENT



HIGH POWER OUTPUT SIMPLE TO BUILD FREQUENCY AUDIO & VISUAL MONITORING An affordable circuit which sweeps the incoming water supply with variable frequency electromagnetic signals. May reduce scale formation, dissolve existing scale and improve lathering ability by altering the way salts in the water behave. Kit includes case, P.C.B., coupling coil and all components.

High coil current ensures maximum effect, L.E.D. monitor. POWER UNIT......£3.99

KIT 868 ...... £22.95

# **MICRO PEsT** SCARER

Our latest design - The ultimate scarer for the garden. Uses special microchip to give random delay and pulse time. Easy to build reliable circuit. Keeps pets/ pests away from newly sown areas, play areas, etc. uses power source from 9 to 24 volts.

# RANDOM PULSES HIGH POWER

 DUAL OPTION Plug-in power supply £4.99 KIT 867.....£19.99 KIT + SLAVE UNIT.....£32.50

# WINDICATOR

A novel wind speed indicator with LED readout. Kit comes complete with sensor cups, and weatherproof sensing nead. Mains power unit £5.99 extra.

### KIT 856..... .....£28.00 ENS UNIT

# DUAL OUTPUT TENS UNIT

As featured in March '97 issue. Magenta have prepared a FULL KIT for this. excellent new project. All components, PCB, hardware and electrodes are included.

Designed for simple assembly and testing and providing high level dual output drive.

KIT 866. . Full kit including four electrodes £32.90

# **1000V & 500V INSULATION**

Superb new design. Regulated output, efficient circuit. Dual-scale meter, compact case. Reads up to 200 Megohms. Kit includes wound coil, cut-out

case, meter scale, PCB & ALL components. KIT 848.....£32.95



• UP TO 4 METRES RANGE LOW CURRENT DRAIN

....£15.00



VISA

Full set of top quality *NEW* components for this educa-tional series. All parts as specified by *EPE*. Kit includes breadboard, wire, croc clips, pins and all components for experiments, as listed in introduction to Part 1. \*Batteries and tools not included.

# TEACH-IN 2000 -

KIT 879 £44.95 MULTIMETER £14.45



# 12V EPROM ERASER

A safe low cost eraser for up to 4 EPROMS at a time in less than 20 minutes. Operates from a 12V supply (400mA). Used extensively for mobile work - updating equipment in the field etc. Also in educational situations where mains supplies are not allowed. Safety interlock prevents contact with UV

# KIT 790 .....£29.90

SUPER BAT DETECTOR

1 WATT O/P, BUILT IN SPEAKER, COMPACT CASE 20kHz-140kHz

NEW DESIGN WITH 40kHz MIC. A new circuit using a

TESTER 'full-bridge' audio

Set of

4 spare

electrodes

£6.50



mance superheterodyne design. KIT 861 .....£24.99

ALSO AVAILABLE Built & Tested. . . £39.99



.

disk, lead, plug, p.c.b., all components and instructions

Extra 16F84 chips £3.84 Power Supply £3.99

Everyday Practical Electronics, April 2003



# Stepping Motors

MD100..Std 100 step..£9.99 MD200...200 step ... £12.99 MD24...Large 200 step...£22.95

# MOSFET MkII VARIABLE BENCH POWER SUPPLY 0-25V 2.5A

POWVER SUPPLY ( Based on our Mk1 design and preserving all the features, but now with switching pre-regulator for much higher effi-ciency. Panel meters indicate Volts and Amps. Fully variable down to zero. Toroidal mains transformer. Kit includes punched and printed case and all parts. As featured in April 1994 *EPE*. An essential piece of equipment. of equipment.



Kit No. 845 .....£64.95



COMPLETELY INAUDIBLE

KIT 812.....







# THE NO.1 MAGAZINE FOR ELECTRONICS TECHNOLOGY & COMPUTER PROJECTS

### VOL. 32 No. 4 **APRIL 2003**

# **100 AND COUNTING**

Over the years we have learned a lot about the needs of readers - suffice to say that the editorial staff on EPE have over 100 years of collective experience in this game - we also try to meet those needs and change with them as interests and technology move on. When microcontrollers came along we were one of the first hobbyist magazines in the world to use them (nearly 11 years ago) and, as they have become more and more popular in hobbyist projects, so we have moved along with them. Back in 1998 we published John Becker's EPE PIC Tutorial course and now, five years later, we are unashamedly publishing an updated version.

The original Tutorial has been highly acclaimed and thousands of readers have gained the knowledge to write software and program their own PIC microcontrollers from it. Basically it is still a very sound (possibly the best ever - until now, of course) introduction but, as technology and software have moved on in those five years, and because we can now only supply the original series as a set of photocopies (inconvenient for both us and you, the reader), we have decided it is time for an update.

# RESOURCES

To go with the Version 2 series – being published as three 16-page Supplements in the April, May and June issues - we have produced a special EPE PIC Resources CD-ROM. This contains not only the V2 Tutorial software for the series, but also the constructional project article (in PDF form) and software for the PIC Toolkit Mk3 used as the demonstration hardware in the V2 Tutorial (this was originally published in the October and November '01 issues - in case you still have them). We have also included 14 other PIC features and projects (plus software) from past issues of EPE, together with four unpublished articles, all on the use and programming of PIC microcontrollers. Whilst we believe the EPE PIC Resources CD-ROM will be invaluable to those following the V2 Tutorial, it is not essential as the necessary course software is also available for free download from our website, and photocopies of the PIC Toolkit Mk3 articles are available from our Back Issues department, should you need them. Full details on the PIC Resources CD-ROM, plus an order form, can be found elsewhere in this issue, it can also be ordered from the shop on our website.

### AVAILABILITY

Copies of EPE are available on subscription anywhere Copies of *EPE* are available on subscription anywhe<sup>2</sup>e in the world (see opposite), from all UK newsagents (distributed by COMAG) and from the following electronic component retailers: Omni Electronics and Yebo Electronics (S. Africa) *EPE* can also be pur-chased from retail magazine outlets around the world. An Internet on-line version can be purchased and downloaded for just \$10.99US (approx £7) per year available from www.enemar.com available from www.epemag.com



Mile derus

SUBSCRIPTIONS Subscriptions for delivery direct to any address in the UK: 6 months £15.50, 12 months £29.50, two years £54; Overseas: 6 months £18.50 standard air service or £27.50 express airmail, 12 months £35.50 standard air

£27.50 express airmail, 12 months £35.50 standard air service or £101 express airmail, 24 months £66 standard air service or £101 express airmail. Online subscriptions, for downloading the magazine via the Internet, \$10.99US (approx £7) for one year avail-able from www.epemag.com. Cheques or bank drafts (in £ sterling only) payable to *Everyday Practical Electronics* and sent to EPE Subs. Dept., Wimborne Publishing Ltd. 408 Wimborne Road East, Ferndown, Dorset BH22 9ND. Tel: 01202 873872. Fax: 01202 874562. Email: subs@epemag.wimborne.co.uk. Also via the Web at http://www.epemag.wimborne.co.uk. Subscriptions start with the next available issue. We accept MasterCard, Arrex, Diners Club, Switch or Visa. (For past issues see the Back Issues page.)

### BINDERS

BINDERS Binders to hold one volume (12 issues) are available from the above address. These are finished in blue p.v.c., printed with the magazire logo in gold on the spine. Price £6.95 plus £3.50 p&b (for overseas readers the postage is £6.00 to everywhere except Australia and Papua New Guinea which cost £10.50). Normally sent within seven days but please allow 28 days for delivery mean for decreases delivery - more for overseas

Derivery – more for overseas. Payment in £ sterling only please. Visa, Amex, Diners Club, Switch and MasterCard accepted. Send, fax or phone your card number, card expiry date and card security code (the last 3 digits on or just under the sig-nature strip), with your name, address etc. Or order on our secure server via our UK web site. Overseas cus-tomers – your credit card will be charged by the card provider in your local currency at the existing exchange rate.

Editorial Offices: EVERYDAY PRACTICAL ELECTRONICS EDITORIAL WIMBORNE PUBLISHING LTD., 408 WIMBORNE ROAD EAST, FERNDOWN, DORSET BH22 9ND Phone: (01202) 873872. Fax: (01202) 874562. Email: enquiries@epemag.wimborne.co.uk Web Site: www.epemag.wimborne.co.uk EPE Online (downloadable version of EPE): www.epemag.com EPE Online Shop: www.epemag.wimborne.co.uk/shopdoor.htm See notes on Readers' Technical Enquiries below - we regret lengthy technical enquiries cannot be answered over the tele phone.

Advertisement Offices: EVERYDAY PRACTICAL ELECTRONICS ADVERTISEMENTS MILL LODGE, MILL LANE, THORPE-LE-SOKEN, ESSEX CO16 0ED Phone/Fax: (01255) 861161 Email: epeads@aol.com

### Editor: MIKE KENWARD

Deputy Editor: DAVID BARRINGTON Technical Editor: JOHN BECKER Business Manager: DAVID J. LEAVER Subscriptions: MARILYN GOLDBERG Administration: FAY KENWARD Editorial/Admin: (01202) 873872 Advertisement Manager: PETER J. MEW, Frinton (01255) 861161 Advertisement Copy Controller: PETER SHERIDAN, (01202) 873872 **On-Line Editor: ALAN WINSTANLEY** EPE Online (Internet version) Editors: CLIVE (MAX) MAXFIELD and ALVIN BROWN

### READERS' TECHNICAL ENQUIRIES

E-mail: techdept@epemag.wimborne.co.uk We are unable to offer any advice on the use, purchase, repair or modification of commercial equipment or the incorporation or modification of designs published in the magazine. We regret that we cannot provide data or answer queries on articles or projects that are more than five years old. Letters requiring a personal reply must be accompanied by a stamped self-addressed envelope or a selfaddressed envelope and international reply coupons.

### PROJECTS AND CIRCUITS

All reasonable precautions are taken to ensure that the advice and data given to readers is reliable. We cannot, however, guarantee it and we cannot accept legal responsibility for it. A number of projects and circuits published in

EPE employ voltages than can be lethal. You should not build, test, modify or renovate any item of mains powered equipment unless you fully understand the safety aspects involved and you use an RCD adaptor.

### COMPONENT SUPPLIES

We do not supply electronic components or kits for building the projects featured, these can be supplied by advertisers (see Shoptalk). We advise readers to check that all parts are still available before commencing any project in a back-dated issue.

### **ADVERTISEMENTS**

Although the proprietors and staff of EVERYDAY PRACTICAL ELECTRONICS take reasonable precautions to protect the interests of readers by ensuring as far as practicable that advertisements are bona fide, the magazine and its Publishers cannot give any undertakings in respect of statements or claims made by advertisers, whether these advertisements are printed as part of the magazine, or in inserts.

The Publishers regret that under no circumstances will the magazine accept liability for non-receipt of goods ordered, or for late delivery, or for faults in manufacture.

### TRANSMITTERS/BUGS/TELEPHONE EQUIPMENT

We advise readers that certain items of radio transmitting and telephone equipment which may be advertised in our pages cannot be legally used in the UK. Readers should check the law before buying any transmitting or telephone equipment as a fine, confiscation of equipment and/or imprisonment can result from illegal use or ownership. The laws vary from country to country; readers should check local laws.

Everyday Practical Electronics, April 2003

# Constructional Project ATMOSPHERICS MONITOR

# BRIAN M. LUCAS

Tune in to the sounds of the heavens in turmoil!

WW ITH the chaotic weather of recent years, have you given any thought to what's going on up there? It is generally known that you can hear on a domestic radio the electrical activity of lightning when a storm is in progress, with the characteristic large *crack* and *swishing* sound, emanating from the speaker and that's about all.

What if you could hear other sounds over a distance of thousands of miles away, such as Inter Cloud Discharges, Sliding Whistles, Tweaks, Pings, Chirps, Risers, Chinks, Clicks, and the exotic Dawn Chorus?

"Has this guy lost his marbles?" Well, no, because indeed you can detect and monitor all these sounds from our atmosphere, from the comfort of your home, using little more than a ferrite rod with a wideband amplifier, and piezoelectric sounder – as you can now discover!

# WHAT IS THIS ACTIVITY?

There are historical accounts linking the earth's ionosphere sounds that go back to the days of early telephone development over long wires. During 19th Century and First World War use, strange sounds emanating from earphones were noted. They became known as Natural Radio, a product of global lightning, producing on average over 44,000 discharges a day.

The most sought after is the elusive Whistler that produces a sliding note, from around 6kHz down to 300Hz, with a duration of between 0.3 and five seconds. This sound is created when a distant lightning strike on the other side of the earth produces a wide spectrum of electrical noise that becomes ducted into the earth's magnetosphere (magnetic field in space). While radiating outward, it combines with the solar wind's ionising charge to create the dispersed and sliding high to low frequency whistle that can be heard with this design in your hemisphere.

Another rarity is the Dawn Chorus, which sounds like a rookery of birds, combining rising whistles, chirping and warbles, produced through the sun ejecting charged ions that impinge on the earth's magnetosphere, causing the *Northern Lights*, or *Aurora*, seen seasonally from dusk through to dawn in various parts of the northern hemisphere.

Many other short period sounds can be heard like Pings, Hooks, Chirps and Risers; also Chinks and Tweaks. The last two are dampened oscillations from 1.6kHz to 4kHz, throughout the earth's waveguide around the ionosphere's D- and E-layers, 45 to 75 miles above the earth. These create a bell-like resonance that rolls-off sharply around 1.5kHz.

Another sound that can be heard is the Inter-Cloud discharge activity, occurring just as storms build-up, prior to any forked lightning discharges. The excess electrostatic cloud charge reaches its limit, to discharge within the cloud, producing an unusual sound known as "Walking On Broken Glass", variable over a duration of 0.4 to 1.2 seconds.

# WHISTLER'S MOTHER?

The experimental years have been long in developing the Atmospherics Monitor described here. The birth of the idea eventually came to maturity as the circuit shown in Fig.1.

The aerial rod and coil assembly, L1, set the radio frequency reception bandwidth. The incoming amplitude modulated signal is initially a.c. coupled to transistor TR1 and op.amp IC1a. Preset VRI sets the transistor's bias current and thus the half-rail bias voltage (4.5V) for IC1a. Stage gain is principally set to around ×28 by resistors R5 and R6.

The bandwidth of this stage is set by capacitors C2 and C5. The frequency response characteristic at IC1b pin 1 is shown in the top curve in Fig.2. The -1dB knee points are 2.3kHz and 9.1kHz, although as the roll-off continues a greater bandwidth extends until the noise floor is reached at -12.5dB, relating to -63dB or  $600\mu$ V.

Part of this noise is generated by transistor TR1, even though a low noise BC109C is used. The atmospheric background is alive and kicking just below this



Everyday Practical Electronics, April 2003

# **COMPONENTS**

# ATMOSPHERICS MONITOR

Approx. Cost Guidance Only £17 excl. case, ball. & hardware

TALK

page

| Resistors |                |            |              |
|-----------|----------------|------------|--------------|
| R1, R10   | 2k2 (2 off)    | R8, R9     | 220k (2 off) |
| R2, R16   | 10k (2 off)    | R11        | 47k          |
| R3        | 100k           | R12        | 15k          |
| R4        | 270k           | R14, R15   | 22k (2 off)  |
| R5, R13   | 1k (2 off)     | R17        | 33k          |
| R6        | 27k            | R18, R19   | 120k (2 off) |
| R7        | 150k           | R20        | 5k6          |
| All 0·25W | 2% low-noise n | netal film |              |

### Potentiometers

47k or 50k min. round preset VR1 VR2 100k rotary carbon

| Capad | citors |
|-------|--------|
|-------|--------|

| 2 | apacitors |                                       |
|---|-----------|---------------------------------------|
|   | C1, C16   | 220µ radial elect. 16V (2 off)        |
|   | C2        | 10n ceramic disc, 2.5mm pitch         |
|   | C3, C6,   |                                       |
|   | C13, C17  | 100n ceramic disc 2.5mm pitch (4 off) |
|   | C4, C10   | 2µ2 radial elect, 16V (2 off)         |
|   | C5, C8    | 1μ radial elect, 16V (2 off)          |
|   | C7        | 220p ceramic disc, 2.5mm pitch        |
|   | C9        | 560p ceramic disc, 2.5mm pitch        |
|   | C11       | 220n ceramic disc, 2.5mm pitch        |
|   | C12       | 3n3 ceramic disc, 2.5mm pitch         |
|   | C14       | 820p ceramic disc, 2.5mm pitch        |
|   | C15       | 22µ radial elect. 16V                 |
|   |           |                                       |

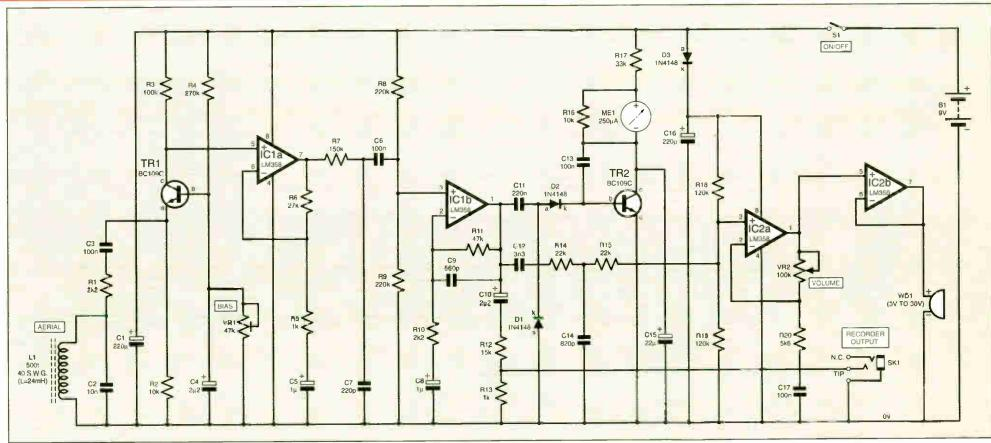
| Semiconduc | tors                          | See |
|------------|-------------------------------|-----|
| D1 to D3   | 1N4148 signal diode (3 off)   | SH  |
| TR1, TR2   | BC109C npn transistor (2 off) | SU  |
| IC1, IC2   | LM358 dual op amp (2 off)     | TA  |

### Miscellaneous

L1

- ferrite rod, 200mm x 10mm dia., plus 500 turns 40s.w.g. enamelled copper wire
- ME1 250µA panel meter
- resonant piezo sounder, 4 6kHz WD1

Stripboard, 13 strips x 35 holes; plastic case to suit (optional); furniture "foot" to fit WD1; plastic tube to mount L1 - see text; 9V PP3 battery and clip; knob for VR2; solder, etc.



level, and the average activity appears between -11dB and -4dB over a range of 1000 miles, but can peak in times of storms to +1dB of short duration electrostatic pulses.

The output from IC1a is a.c.

coupled to the second stage, around IC1b, where further gain of about ×22 is given, as set by resistors R10 and R11. Capacitor C9

limits the upper frequency response in orde

quency response in order to maintain stability.

The output from IC1b is taken in three directions. The first route is to the stage around transistor TR2. The signal is rectified by diodes D1, D2 and capacitor C13, and then amplified by TR2 to drive the  $250\mu$ A meter ME1.

This signal activity meter provides weighted readings of atmospheric discharges. On quiet days the meter pointer will deflect to a quarter of its scale, but can change to half or more of full scale readings as inter-cloud activity builds up. Really frenetic activity will produce full scale deflection. On power-up the meter swings to full scale deflection to indicate good battery condition.

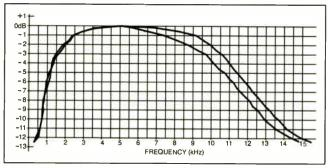


Fig.2. Monitor frequency responses.

The output from IC1b is also a.c. coupled via capacitor C10 and

attenuated by resistors R12 and R13. This signal is suitable for feeding to the microphone input of a tape recorder.

Thirdly, the output from IC1b feeds via capacitor C12 and resistors R14 and R15 to the audio gain stage provided by IC2a. The gain is set by potentiometer VR2. The output from IC2a is buffered by unity-gain stage IC2b which drives a resonant piezo sounder having 80dB of gain.

Referring again to Fig.2, the lower graphic curve shows the response at the output of IC2b. It has similar characteristics to the upper curve, but has been given a reduced roll-off at 7.3kHz. This is primarily due to the sounder resonating at

4.6kHz, although not very sharply.

A standard loudspeaker was found to be unsuitable in this application, because the induction between the aerial and speaker would cause feedback when the volume was increased. By using a piezo sounder the output's electromagnetic field is kept exceptionally low. In practice, the amplifier output stage's micro eddy currents are the limiting factor, so the overall gain is set such that soft sounds can just be heard above the background noise, without causing signal feedback.

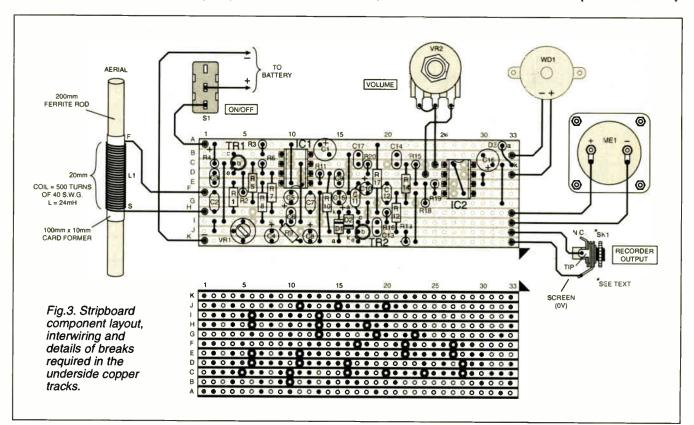
Power for the circuit can be provided by a 9V PP3 battery.

Current consumption is about 2mA maximum. The supply is smoothed by capacitor C1 for the stages up to TR2. For the output stage around IC2, the supply is via diode D3, smoothed by capacitor C16. This is to minimise instability in the rest of the circuit from large electromagnetic pulses.

# CONSTRUCTION

The Atmospherics Monitor is constructed on stripboard. The component layout and track cut details are shown in Fig.3. Note that some resistors are mounted vertically. Use sockets for both i.c.s. Assemble in order of ascending component size.

The aerial ferrite rod required should be 200mm long by 10mm diameter. The use of two 100mm rods is permissible, but they



Everyday Practical Electronics, April 2003



The translucent "furniture cup" is held in position on the case by the sounder mounting lugs.

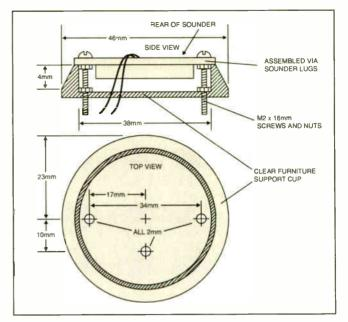


Fig.4. Suggested method of mounting the piezo sounder on the outside of the case.

must be glued end-to-end whilst held under pressure. The coil former should be 100mm in length, formed from thin cardboard into a tube that can be slid tightly over the rod to span its centre.

# COIL WINDING AND ASSEMBLY

The coil requires 500 turns of 40s.w.g. enamelled copper wire. This should be wound onto the cardboard former, within a 20mm area, back and forth. It is not necessary to have every coil turn side by side, far more important is that the finished result has an even coil surface, by filling in gaps with turns as an ongoing process. At the last turn, label this wire as the finished over-winding (marked F in Fig.3), for negative 0V connection to the stripboard. The inductance value is roughly 24mH. Insulating tape can be used to secure the coil turns in position, or use glue.

The rod assembly needs supporting onto resilient mounts, but do not use rubber

grommets. Instead, use either foam or other soft but supporting material, to ensure the rod and coil are unable to make direct intermittent contact within the casing area.

Care should be taken regarding the aerial's input position in relation to the audio output. The aerial rod assembly needs to be mounted close to the input connection end of the stripboard, centred in-line with the coil.

FINAL ASSEMBLY

The piezo sounder has two side fixing lugs. Using two 2mm bolts 16mm long, lock them with a nut on the other side of the lugs facing the output. In the prototype, a furniture cup was used as the holder for the sounder. This causes the sounder to be heard more loudly. The diagram in Fig.4 shows the mounting technique.

The complete stripboard assembly was mounted in a plastic

Everyday Practical Electronics, April 2003

General layout

inside an early

coil ferrite rod is

pipe.

prototype. The aerial

housed in the plastic

case measuring  $66mm \times 38mm \times 140mm$ , with holes drilled as appropriate.

The aerial was enclosed in a plastic plumbing pipe having an internal diameter of approximately 14mm and a total length of 225mm. The tube was cut and inserted into a plastic "T" junction which was pushed into a hole cut into the case and glued in place. The two ends of the pipe were covered by caps of the same diameter. A plastic pipe clip bolted to the case helps to provide further rigidity of the assembly.

Plastics adhesive bonded the aerial assembly attachments, although this should not be applied until after the unit has been proved to be working correctly.

# LISTENING TIMES

Atmospheric activity is primarily East to West, so the aerial rod's length should be aligned with this direction. The period between sunrise and midday tends to be quiet for atmospheric activity. However, from midday to late evening, the clouds and thunderstorms build up through heating and convection, particularly in the summer and autumn months. By sunset the atmospheric activity becomes frenetic, and the Pings, Chirps, Clicks, Hooks and Chinks are likely to be heard.

From midnight to sunrise regular Tweaks and Risers might be heard. Dawn Chorus, as its name suggests, can be heard particularly at sunrise, also other times if Aurora activity is high. Whistlers though, require active solar flare ion bursts via ducting conditions, to produce this sound.

Using the unit indoors, you are likely to encounter interference, mainly from television and computer monitors, but also house wiring to a lesser degree. However, by varying the orientation of the aerial, you can null-out very sharply the majority of unwanted hum and other numerous nearfield electromagnetic activity radiated within the home.

The best results come when you are monitoring out of doors in the evening night sky. Moreover, this has its own charm, while you ponder the wonder of our world and the universe beyond the stars!

# TEGHNO-TALK ANDY EMMERSON

# **Fibreless Optics**

# Optical communication works fine in fibres but its performance in free space is not bad either. Andy Emmerson elucidates.

ENTION optical communications and immediately you think of fibre. Whether it's mind-boggling capacity expansion achievements in dense wavelength-division multiplexing, unrepeatered fibres spanning huge distance, or new developments in fibre-to-the-desk, they all serve to keep fibre optics constantly in mind. Marvellous as this may be, fibre is not the only way to go. Optical communication works equally well outside the confines of waveguides, as users of heliographs and smoke signals have known for two thousand years or more.

In most people's minds, though, there's a big difference between "piped" optics and signalling by light in free space. Fibre is futuristic, free space is somehow dated and potentially uncertain. Given the low cost of wired communication and the allpervasive nature of wireless, apart from in fibres why on earth would anyone wish to send their messages on a beam of light?

Immediacy, cost, security and freedom from irksome regulation is the short answer. Lightwave transmission links can be set up at short notice over a variety of line-of-sight routes – great for broadcasters or companies needing a quick hook-up between two nearby buildings. The true cost is frequently lower than the alternative options and eavesdropping is effectively impossible in many cases. Finally, because no use is made of cables or radio frequencies, there are no costs and delays resulting from licensing problems.

This is true but it is also a simplification. Lightwave communication in free space takes many forms and these in turn have many differing applications.

# SHORT RANGE

Currently the highest profile in the world of optical comms must be accorded to the infra-red systems used for extremely short-range data synchronising applications. All kinds of portable computers, palmtops and electronic organisers use infra-red for data exchange, the advantages being infra-red's minimal battery drain and the fact that it does not require additional hardware or cables on the user's system.

According to the Infra-red Data Association, established in 1993 to create and maintain international standards for the hardware and software used in infrared communication links, infra-red plays an important role in wireless data communication as it suits the use of laptop computers, wireless data communication and other digital equipment such as personal assistants, cameras, mobile telephones and pagers. The Infra-red Data Association (IrDA) 1.1 standard is a maximum data transmission size of 2,048bytes, and a maximum transmission rate of 4Mbits/s, rising to 16Mbit/s in the near future. Companies in the USA have extended the concept to supply local area networking systems for office use, although these have only a one-metre range, which may be unsuitable in cluttered environments. Some observers argue that the Bluetooth radio-frequency systems will replace infrared technology although this overlooks its own shortcomings of bandwidth, coexistence problems with other technologies and that fact that Bluetooth has been presold to such an extent that it will have a tough job living up to user expectations. The most likely scenario is peaceful coexistence.

# UP, UP AND AWAY

Outdoors in the wild blue yonder optical communication is already established as a powerful technology that is the equal of both microwave radio and fibre-optic cables.

Optical systems work in the infra-red or near infra-red region of light and the easiest way to visualise how they work is to imagine two points interconnected with fibre optic cable and then remove the cable. Optical free space laser communications systems are truly wireless (wirefree if you prefer) connections communicating through the atmosphere by light wave transmission, the beam being transmitted through open space rather than glass fibre.

The infra-red carrier used for transmitting the signal is generated either by a high-power l.e.d. or a laser diode. Two parallel beams are used, one for transmission and one for reception, taking a standard data, voice or video signal, converting it to a digital format and transmitting it through free space. Today's modern laser systems provide network connectivity at speeds of 155Mbit/s and will soon have the capacity to achieve 622Mbit/s and beyond with total reliability.

# FULLY PROVEN

It is a fully proven technology too, with tens of thousands of installations worldwide. Lack of industry awareness is the chief problem but even this is changing, states Richard Redgrave, marketing director of British company PAV Data Systems Ltd. PAV is recognised as a leader in "last mile" networking, its products being exported worldwide. Its Windermere plant produces broadband optical wireless access systems with data rate capacities operating from T1 (1.5Mbit/s) through to SDI (270Mbit/s) at distances up to six kilometres.

The biggest drawbacks are severe weather conditions that interrupt the beam – extremely dense fog or sunlight shining directly into the receiver diode. Both of these cases are fairly rare and research shows that infra-red technology operates at an operational availability rate of between 99.1 and 99.9 per cent, equalling microwave radio's performance.

Birds are the other hazard for free-space light beam communications; what happens if a bird flies across the path? In fact birds can see the infra-red region of the spectrum and will usually avoid the beam. If a bird (or any other object) should pass through the beam, no harm will be done. The transmission will of course be interrupted momentarily, although Ethernet and Token Ring will re-transmit the data as per protocol.

# BRIGHT RED FUTURE

Infra-red technology, claims the IrDA, is as secure as cable applications and can be more reliable than wired technology as it obviates wear and tear on the connector hardware. In the future, it is forecast that this technology will be implemented in copiers, fax machines, overhead projectors, bank ATMs, credit cards, game consoles and headsets. All of these have local applications and it is really here where this technology is best suited, owing to the inherent difficulties in its technological process for interconnecting over distances.

Outdoors too, its use is bound to grow as communications companies, broadcasters and end users discover how crowded the radio spectrum has become. Once infrared's image issue has been overcome and its profile raised, the medium will truly have a bright, if invisible, future.

# Haven't we heard this before ...?

Cast your mind back, if you can, to the Summer of Love (perhaps there were several so let's call it 1968). Londoners devastated by the loss of Radio Caroline and gasping for an antidote to the all-too-restrained Radio 1 of the BBC were promised an entirely new station called Radio Love.

Radical in more ways than one, it planned to beat the state monopoly over the airwaves by broadcasting on optical frequencies beaming down on London from the top of Centre Point. Listeners would have their transistor sets converted with a photoelectric cell and could tune into their choice of music. That was the theory; the reality never came to pass. You probably think it's an April spoof, but it's true!

# PROTEUS

# The Complete Electronics Design System

Schematic Capture

SPICE

Simulation

CPU

Models

PCB Layout

Auto Placement

Auto

Routing

SATTLE BOOKING

Schematic & PCB Layout

- Powerful & flexible schematic capture.
- Auto-component placement and rip-up/retry PCB routing.
- Polygonal gridless ground planes.
- Libraries of over 8000 schematic and 1000 PCB parts.
- Bill of materials, DRC reports and much more.

# Mixed Mode SPICE Circuit Simulation

- Berkeley SPICE3F5 simulator with custom extensions for true mixed mode and interactive simulation.
- 6 virtual instruments and 14 graph based analysis types.
- 6000 models including TTL, CMOS and PLD digital parts.
- Fully compatible with manufacturers' SPICE models.

# Proteus VSM - Co-simulation and debugging for popular Micro-controllers

- Supports PIC AVR 8051, HC11 and ARM micro-controllers
- Co-simulate target firmware with your hardware design.
- Includes interactive peripheral models for LED and LCD displays, switches, keypads, virtual terminal and much, much more.
- Provides source level debugging for popular compilers and assemblers from Crownhill, IAR, Keil, and others.



Tel: 01756 753440 Fax: 01756 752857 Contact us for Free Demo CD Works with **PIC Basic Plus** from Crownhill Associates

www.labcenter.co.uk info@labcenter.co.uk


Virtual System Modelling

# New Features in Version 6

- Drag and drop toolbars.
- Visual PCB packaging tool.
- Improved route editing.
- Point and click DRC report.
- Multiple design rules (per net).
- Multiple undo/redo.

Call Now for Upgrade Pricing

# Learn About Microcontrollers



# PIC Training & Development System

The best place to start learning about microcontrollers is the PIC16F84. This is easy to understand and very popular with construction projects. Then continue on using the more sophisticated PIC16F877 family.

The heart of our system is a real book which lies open on your desk while you use your computer to type in the programme and control the hardware. Start with four very simple programmes. Run the simulator to see how they work. Test them with real hardware. Follow on with a little theory.....

Our complete PIC training and development system consists of our universal mid range PIC programmer, a 306 page book covering the PIC16F84, a 262 page book introducing the PIC16F877 family, and a suite of programmes to run on a PC. The module is an advanced design using a 28 pin PIC16F872 to handle the timing, programming and voltage switching requirements. The module has two ZIF sockets and an 8 pin socket which between them allow most mid range 8, 18, 28 and 40 pin PICs to be programmed. The plugboard is wired with a 5 volt supply. The software is an integrated system comprising a text editor, assembler disassembler, simulator and programming software. The programming is performed at normal 5 volts and then verified with plus and minus 10% applied to ensure that the device is programmed with a good margin and not poised on the edge of failure. Requires two PP3 batteries which are not supplied.

Universal mid range PIC programmer module

- + Book Experimenting with PIC Microcontrollers
- + Book Experimenting with the PIC16F877 (2nd edition)
- + Universal mid range PIC software suite + PIC16F84 and PIC16F872 test PICs.

£157.41

UK Postage and insurance. £ 7.50 (Europe postage & Insurance. £13.00. Rest of world. £24.00)

# Experimenting with PIC Microcontrollers

This book introduces the PIC16F84 and PIC16C711, and is the easy way to get started for anyone who is new to PIC programming. We begin with four simple experiments, the first of which is explained over ten and a half pages assuming no starting knowledge except the ability to operate a PC. Then having gained some practical experience we study the basic principles of PIC programming, learn about the 8 bit timer, how to drive the liquid crystal display, create a real time clock, experiment with the watchdog timer, sleep mode, beeps and music, including a rendition of Beethoven's Für Elise. Finally there are two projects to work through, using the PIC16F84 to create a sinewave generator and investigating the power taken by domestic appliances. In the space of 24 experiments, two projects and 56 exercises the book works through from absolute beginner to experienced engineer level.

# **Ordering Information**

Telephone with Visa, Mastercard or Switch, or send cheque/PO for immediate despatch. All prices include VAT if applicable. Postage must be added to all orders. UK postage £2.50 per book, £1.00 per kit, maximum £7.50. Europe postage £3.50 per book, £1.50 per kit. Rest of World £6.50 per book, 2.50 per kit.

Web site:- www.brunningsoftware.co.uk

Mail order address:

Brunning Software 138 The Street, Little Clacton, Clacton-on-sea,

# NEW 32 bit PC Assembler

Experimenting with PC Computers with its kit is the easiest way ever to learn assembly language programming. If you have enough intelligence to understand the English language and you can operate a PC computer then you have all the necessary background knowledge. Flashing LEDs, digital to analogue converters, simple oscilloscope, charging curves, temperature graphs and audio digitising. Kit now supplied with our 32 bit assembler with 84 page

supplement detailing the new features and including 7 experiments PC to PIC communication. Flashing LEDs, writing to LCD and two way data using 3 wires from PC's parallel port to PIC16F84.

| Book Experimenting with PCs    | £21.50 |
|--------------------------------|--------|
| Kit 1a 'made up' with software |        |
| Kit 1u 'unmade' with software  | £45.00 |

# C & C++ for the PC

Experimenting with C & C++ Programmes teaches us to programme by using C to drive the simple hardware circuits built using the materials supplied in the kit. The circuits build up to a storage oscilloscope using relatively simple C techniques to construct a programme that is by no means simple. When approached in this way C is only marginally more difficult than BASIC and infinitely more powerful. C programmers are always in demand. Ideal for absolute beginners and experienced programmers.


| Book Experimenting with C & C++  | £24.99 |
|----------------------------------|--------|
| Kit CP2a 'made up' with software |        |
| Kit CP2u 'unmade' with software  | £26.51 |
| Kit CP2t 'top up' with software  | £12.99 |

# The Kits

The assembler and C & C++ kits contain the prototyping board, lead assemblies, components and programming software to do all the experiments. The 'made up' kits are supplied ready to start. The 'top up' kit is for readers who have already purchased kit 1a or 1u. The kits do not include the book.

# Hardware required

All systems in this advertisement assume you have a PC (386 or better) and a printer lead. The experiments require no soldering.



# Experimenting with the PIC16F877

The second PIC book starts with the simplest of experiments to give us a basic understanding of the PIC16F877 family. Then we look at the 16 bit timer, efficient storage and display of text messages, simple frequency counter, use a keypad for numbers, letters and security codes, and examine the 10 bit A/D converter.

The 2nd edition has two new chapters. The PIC16F627 is introduced as a low cost PIC16F84. We use the PIC16F627 as a step up switching regulator, and to control the speed of a DC motor with maximum torque still available. Then we study how to use a PIC to switch mains power using an optoisolated triac driving a high current triac.

Essex, CO16 9LS. Tel 01255 862308

A roundup of the latest Everyday News from the world of electronics

# **LEGALISED DVD COPYING?**

Could a new product allow you to copy commercial DVDs without breaking the copyright law? asks Barry Fox

A COURT in California must now decide whether PC owners can use an ingenious new software program that achieves what is apparently impossible. It makes perfect digital copies of DVD movie disks, without defeating their electronic copyprotection. The software, called DVDXcopy, has been developed by US company 321 Studios and is now on sale over the Internet for \$100.

321 believes Xcopy steers clear of laws, including the 1998 Digital Millennium Copyright Act, which prohibit circumvention of copy protection, and Xcopy should be legal because it lets people make personal "back up" copies of DVDs they have bought.

## **Key Concept**

The movie on a DVD is stored as digital code, compressed with the MPEG system. The code is encrypted with the Content Scrambling System, and unscrambling is only possible on an authorised DVD player or computer DVD ROM drive which contains CSS de-encryption keys secured in its control chips. The keys in the player mate with more keys buried in hidden parts of the DVD disk. If a computer is used to make a bit-for-bit copy of a DVD, the copy will not play on a DVD player because some of the vital keys do not copy along with the movie.

As extra security the analogue TV signal which comes out of the player is processed with the Macrovision analogue copyprotection system.

Unauthorised software called DeCSS can defeat the CSS digital protection, and black-box "signal cleaners" can be bought to defeat Macrovision. In most countries this is illegal. In the US the penalty can be five years in gaol and a \$0.25m fine. But Xcopy does not defeat DVD's protection systems. Instead it shoehorns between them by copying the digital MPEG code just after it has been legitimately unscrambled from the DVD by an authorised player and just before the unscrambled code is converted into a protected analogue TV signal.

### There's A Cache To It

Xcopy sends the unscrambled MPEG code to a temporary "cache" file on the PC's hard disk. Then it copies the cached code onto a blank DVD, and deletes the temporary store. The copy disk plays perfectly.

Hands-on tests support 321's claim that "It couldn't be easier! Install on Computer; insert Blank DVD Disk; press COPY NOW to Backup DVD". It is even possible to copy the copy DVD back to a computer hard disk, and from there to another blank DVD. It took only around an hour to copy a two hour movie. DVD Audio disks can also be copied; the Advanced Resolution tracks are ignored while Xcopy transfers the Dolby Digital and DTS replicas.

"Every backup copy you make is *exactly* like the original. Nothing is compressed or left off the disk," claims 321.

So now, says 321, people can take their favourite movies on the plane, in the car, or wherever they go. If the copy disk gets lost, stolen, or scratched, the original is still safe at home.

### Muddy Waters?

Earlier this year 321 tested the legal waters with a system which spread a

movie over several blank CDs. 321 then sued the nine major Hollywood studios, including Disney, Universal and Warner, when they complained. Now 321 is asking the District Court in San Francisco to rule that selling Xcopy software to make backup copies of DVDs onto blank DVDs does not violate the DCMA or any other US law. The studios have now counter-sued.

321 is also encouraging people to petition the US Congress for correction of "an unintended consequence of the DCMA".

The Motion Picture Association of America says it is staying silent until the case comes to court but the MPAA claims that \$3bn is lost on piracy each year and is already finding "burner" factories which illegally copy movies to blank DVDs discs. The MPAA says it "looks forward" to the European Parliament passing tough laws like the DCMA.

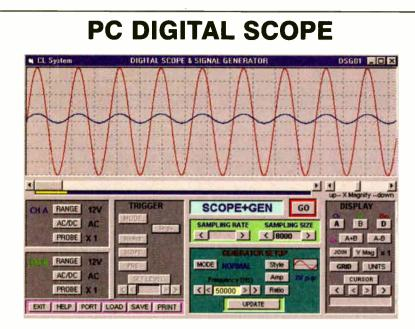
THE Feb '03 issue of the RSGB Members' magazine, RadCom, contains an article by Steve White G3ZVW in which he publicises a remarkable writing aid. In brief, Steve highlights the so-called Digital Ink Pen produced by Anoto. It works like any other ball point pen, but it contains an interesting feature - the ability to store and wirelessly transmit what you have written.

The pen contains a tiny camera that scans your writing at 70

frames a second. It uses a grid to recognise when and where the tip is in contact with the paper and has a graphics capability of 86dpi. The captured data can be retrieved and transmitted, using Bluetooth, to a suitably equipped PC or cellphone, with a range of about 30ft.

Anoto's technology is used in the Sony Ericsson *ChatPen*, and Logitech produce a similar model. Anoto's web site is at **www.anoto.com**. Also do a search via **www.google.com**, on "Sony Ericsson Chatpen" – lots of entries to browse. The RSGB's web site is at **www.rsgb.org**.





CL SYSTEM has announced a compact and smart module that turns your PC or laptop into a fully-fledged digital oscilloscope and signal generator. Ideal for capturing once-occurring events, the DSG samples at up to 30MHz, with a buffer size of 32K bytes.

It will generate sine, saw and triangular signals in normal and sweep formats, and is programmable to generate other waveforms. It supports data input from Microsoft Excel. With both scope and signal generator functions, the DSG becomes a versatile component tester, plugging into a PC printer port. The system supports Win 95/98/ME/NT/2000/XT. Minimum spec is a 486 PC

The system supports Win 95/98/ME/NT/2000/XT. Minimum spec is a 486 PC with 8MB of memory, EPP or ECP printer port, CD-ROM drive and 20MB disk space. Price starts at £139.

For more information contact CL System, Dept EPE, 35 Charterhouse Avenue, Wembley, Middx HA0 3DD. Tel: 07986 860815. Email: clang@clsystem.co.uk. Web: www.clsystem.co.uk.

# SELF-DESTRUCT CDS

# **By Barry Fox**

AFTER six years of legal manoeuvering, SpectraDisc of Providence, Rhode Island has won a master patent (US 6 343 063) that covers all its key ideas for making CDs, DVDs and computer ROM disks that self-destruct after a few minutes, days or weeks of use. The disk is doped with hygroscopic salts such as magnesium chloride and the surface covered with a peel-off barrier, like a record label.

When the barrier is removed to bare the disk for play, the salts start to pick up moisture from the air. The corrosive mix then begins to eat away the aluminium layer of the disk that reflects the laser light in the player. The disk can also contain an indigo dye which darkens as it absorbs light from the player's laser. So the disk plays for a while and then stops. Balancing the mix of salts and dyes controls the permissible play times.

# **KEENE'S CAT**

KEENE Electronics was established in 1988 and has since evolved around the design, manufacture and distribution of audio and video accessories. Keene say that they sell interesting, useful, and sometimes hard to find bits and pieces designed to make your life easier, whether you are a camcorder specialist, home cinema fan or general gadget addict!

If you are any of these, Keene's latest catalogue, containing over a hundred A4 full-colour pages, is a *must* for you. There is too much to categorise, but it seems likely that you will find what you are looking for, as well as being helped to make more informed decisions about future purchases.

For more information contact Keene Electronics, Dept EPE, Unit 9, Old Hall Mills Business Park, Little Eaton, Derbys DE21 5DN. Tel: 0870 990 9000.

Fax: 01332 830551. Email: sales@keene.co.uk.

Web: www.keene.co.uk.

# **MOTOR CROUZING**

CROUZET manufacture a wide range of d.c. motors and associated gearboxes. They have recently appointed the Camis Group as their UK specialist distributor.

Martin Hyde, Crouzet's Marketing Manager, comments that customers will be able to have their d.c. motors and gearboxes configured locally in the UK. "The Camis offer includes supplying adapted products, control systems and even complete products and assemblies if required", he says.

For more information contact Camis Electronics Ltd., Dept EPE, Platts Road, Stourbridge DY8 4YR. Tel: 01384 441402. Web: www.camis.demon.co.uk.

# MOTOROLA MICROS

READERS can perhaps be forgiven if they think that PICs are the only microcontrollers available. Whilst *EPE* has standardised on PICs, in fact there are numerous other microcontrollers manufactured by organisations other than Microchip.

Motorola, for example, have recently introduced a microcontroller that could well find favour with those who have been in electronics for some time and who remember with affection such microprocessors as the 6502 and the language structure used in it and others of similar type.

Motorola's new microcontroller family of 68HC908QT/QY devices could be of interest to such readers. One of the main technical features of the QT/QY family is the CPU08 core, which is code compatible with the industry standard HC05 micro. This was one of the leading controllers of the 90's, selling more than five billion units.

The 68HC908 devices, known also as the Nitron family of 8-bit flash MCUs, feature in-circuit reprogrammable memory of 1.5K to 4K bytes, and a number of on-chip peripherals, including a 2-channel 16-bit timer system with selectable capture, compare and PWM, and 4-channel 8-bit ADC.

An evaluation board is inexpensively available for these devices, featuring a battery powered 68HC908QT4, I.e.d.s, potentiometer, pushbutton switch, access to all I/O, software demo and application code. The board is available from Motorola's distributors worldwide at the suggested retail price of US\$25.

Motorola offers 68HC08 web-based training, and has a large library of applications and complete reference designs. A large base of hardware and software development tools are available and the family is also supported by a free Metrowerks CodeWarrior Development Studio Special Edition.

For more information browse www.motorola.com/mcu.

# TECHNOLOGY TRAINING

BOURNEMOUTH University has sent us a flyer promoting their School of Design, Engineering and Computing. This is said to maintain excellent links with industry and commerce through a thriving programme of research, consultancy, technology transfer and professional training. Bournemouth University continues to have one of the highest employment rates for new graduates, of all UK universities.

Short courses also form an important part of their Continuing Professional Development programme, usually having a duration of one to five days. They typically include hands-on laboratory sessions to enable you to practise new skills under expert guidance.

Contact details: Technology Transfer Centre, Bournemouth University, Talbot Campus, Fern Barrow, Poole, Dorset BH12 5BB. Tel: 01202 595506.

Fax: 01202 595559.

Email: ttc@bournemouth.ac.uk. Web: www.dec.bournemouth.ac.uk.



Milford Instruments Limited Tel 01977 683665, Fax 01977 681465, sales@milinst.com

# **Constructional Project**

# INTELLIGENT **GARDEN LIGHTS** CONTROLLER MAX HORSEY

An easy-build lights controller that knows when it's time to switch off

Since the most convenient way of programming the device is by means of the PICAXE system (see Nov '02), resistors R1 and R2 are connected to the three-pin input connector TB1 to enable direct

HIS project was developed for use with garden lights or any lighting system, including Christmas lights, which need to illuminate at dusk, but turn off around midnight.

Many existing lights are controlled by timers, but these have to be continually reset during Autumn and Spring as the period of daylight changes. Often lights are controlled by sensors such as 1.d.r.s, in which case the light stays on all night, which is not ideal.

A system which turns on at dusk, but switches off at around midnight would require a light sensor, and a real time clock, which in turn requires a means of setting the time, and occasional re-setting. All very inconvenient!

# HOW IT WORKS

Many garden lights are supplied with a power adaptor, and so the circuit was designed to operate on the 12V a.c. or d.c. supply that was already provided with the lighting set. For example, the garden lights in question were supplied with a power adaptor rated at 12V a.c. Hence the circuit first converts the supply to d.c. before regulating it down to 5V. The output to the garden lights is via a p.c.b. mounted relay, with mains rated contacts.

The block diagram of the system is shown in Fig 1. The light sensor monitors the level of light, and is connected to an analogue input at the PIC microcontroller.

The first time the system is used, the Set button is pressed during dusk, at the point at which the lights are required to come on. This setting is retained by the PIC even during power loss. It can be reset if required by pressing the Set button as described later.

The PIC indicates day or night, and whether the garden lights are switched on by means of three coloured l.e.d.s. Another output controls the relay which in turn switches the a.c. (or d.c.) supply to the garden lights. Any 12V power supply may be

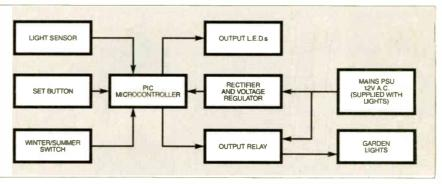


Fig.1. Block diagram for the Intelligent Garden Lights Controller.

employed, and since the current required by the circuit is very small, it is ideally powered by the supply that is intended for the garden lights.

# CIRCUIT DESCRIPTION

The full circuit diagram for the Intelligent Garden Lights Controller is shown in Fig.2. At the heart of the circuit is the microcontroller i.c., a PIC16F627.

programming from the serial port of a computer. Note that this can only be done if a pre-configured i.c. (known as PICAXE-18) is obtained from Revolution Education - full details later.

# MORE ON PICAXE

A PICAXE-18 i.e. is a PIC16F627 device into which special software has been added to enable serial programming



Everyday Practical Electronics, April 2003

via a lead direct from a PC. In other words, no programming hardware board is required, and the PIC is programmed "in-circuit". This, it is claimed, makes programming changes and experiments easy.

One of the disadvantages is that the PICAXE-18 is less widely available than a standard PIC16F627, and programs have to be fairly short. The advantage is that having bought the PICAXE-18 and serial lead all the required software is available free by downloading, or for a nominal charge on floppy disk. The programming system is in a form of BASIC, and is remarkably straightforward. Of course, you

# FEATURES . . .

- Switches on automatically at dusk
- Times the length of the night until dawn, so that on subsequent nights the output is switched off halfway through the night (i.e. around midnight)
- Initial setting achieved by pressing a pushswitch at the chosen point during dusk. This value is retained in memory for subsequent nights
- Dusk turn-on setting and length-of-night settings are stored in EEPROM in case of power loss
- Summer/Winter selector switch can be fitted if required

Set switch S2 at the required moment during dusk. The voltage at RA0/AN0 is noted by the PIC, and this value is remembered for subsequent automatic switch-on. Capacitor C1 removes any electrical noise that could be a problem if l.d.r. R5 is connected via long leads.

# SUMMER/WINTER

Pin RA7 monitors the Summer/Winter switch S3. If this switch is omitted, then the default is "summer-time", i.e. the system will switch off at midnight during summer, and at 11pm in winter.

If S3 is fitted and closed, the circuit is set to "winter-time"

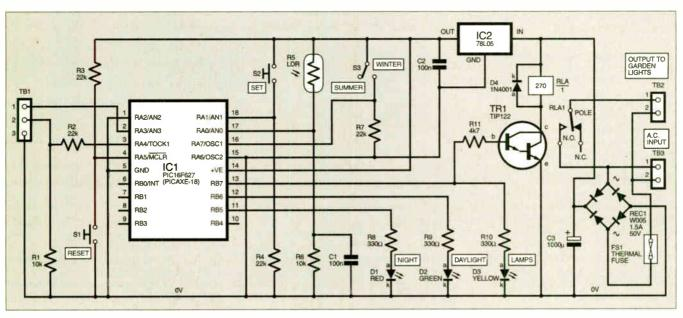


Fig.2. Complete circuit diagram for the Intelligent Garden Lights Controller.

can download the program for this project from the *EPE* website.

For those wishing to program a PIC16F627 in the conventional way, a HEX version of the program is provided. Note that the PIC16F627 is similar to the popular PIC16F84A, and can be re-programmed many times.

However, it has an in-built oscillator, and is cheaper than the PIC16F84A. If serial programming is not required, connector TB1 can be omitted, but resistors R1 and R2 are best included to tie the serial input to 0V.

Pin 4 of IC1 is "master clear" (MCLR). The Reset switch S1 may be omitted since the i.c. is reset every time it is powered up.

However, it may be required on the odd occasion with PICAXE-18 if latch-up occurs during programming. Hence two terminal pins may be employed rather than a switch so that they can be bridged with a screwdriver blade on the very rare occasion that reset is required. Note that resistor R3 is essential whether or not the reset function is required.

# INPUT PINS

Pin 5 is the negative (0V) supply pin, and all unused Port A analogue inputs are tied to the 0V line. The Set switch S2 is connected to the input at RA1/AN1. Being a "normally-open" pushswitch, resistor R4 holds this pin at 0V. When S2 is pressed the pin switches to positive (5V). This is interpreted by the PIC as logic 1.

Pin RA0/AN0 is employed as the light level sensing analogue input. It monitors the voltage at the junction of R5, the light dependent resistor (l.d.r.), and resistor R6. This voltage will rise as the amount of light falling on the l.d.r. increases.


In this arrangement, the analogue pin can only detect voltages between 0V and about 3V, so the value of R6 has been

chosen to provide an acceptable range during the period of dusk and dawn. A variable resistor (potentiometer) would often be chosen in place of R6, but this complicates the setting-up procedure, and a value of 10k should provide the range required.

Note that the user still chooses the exact moment of "switch-on" by pressing the

Finished circuit board. Note how the l.e.d. leads have been bent to align with the small holes in the case lid. (GMT) and will switch off at midnight during winter, but 1 a.m. in summer. The circuit can be permanently set to winter-time by fitting a wire link in place of S3. If S3 is included, then the circuit can be made to switch off at midnight all year round. Resistor R7 ensures that RA7 is never left "floating".

If the standard (i.e. non PICAXE-18) PIC16F627 is employed, then RA3/AN3



and RA4/TOCK1 should be connected to OV since they are not required. Resistors R1 and R2 will maintain RA4 at 0V, the hex software configures RA3 as an input pin, so it may be tied to 0V by fitting a wire link to join pin 1 to pin 3 of connector TB1.

# OUTPUT PINS

The PIC (IC1) can supply more than enough current to light an l.e.d. quite brightly. So, outputs RB5, RB6 and RB7 are used to supply the three l.e.d.s, D1 (red), D2 (green), D3 (yellow), which indicate night-time, daytime and "lights on" respectively. Each l.e.d. is supplied via current limiting resistors (R8, R9 and R10).

Pin RB7 also drives the Darlington transistor TR1 via base current limiting resistor R11. The transistor in turn switches on the relay, note that the 5V signal from the PIC is used to switch on the 12V d.c. supply for the relay coil. The transistor acts as an interface between the two voltages. The relay acts as an interface between the low-current 12V d.c. supply and the high-current 12V a.c. supply required for the lights. Diode D4 removes the back e.m.f. produced by the relay coil when it switches off.

Note that unused Port B pins should be left open-circuit i.e. not connected. The software configures all of port B (i.e. pins RB0 to RB1) as output pins.

# POWER SUPPLY

The 12V a.c. supply (from the garden lights PSU) is applied via terminal block TB3. The supply is rectified into d.c. by means of bridge rectifier REC1. Note that if d.c. is applied to TB3 the circuit will work equally well, and the polarity of the d.c. is irrelevant. Capacitor C3 ensures that the ripple present on the rectified d.c. supply is smoothed.

Regulator IC2 provides a steady 5V supply for the PIC, and capacitor C2 removes any spikes present.


The power supply provided with the garden lights is capable of supplying a considerable current, and so the circuit is protected by means of a thermal fuse FS1. This fits into the circuit like a small capacitor and will protect the 12V d.c. section against short-circuits. The regulator IC2 limits the 5V supply to a maximum of about 100mA.

No protection is provided for the 12V a.c. supply to the lamps since this should be built into the power unit supplied. The suggested relay is capable of handling much more current than the maximum that can be supplied by a typical power unit, but if in doubt, an additional fuse can be fitted in series with the a.c. supply to the p.c.b. i.e. in series with pin 1 of terminal block TB3.

# CONSTRUCTION

Construction of the Lights Controller is based on a small (73mm  $\times$  68mm) single-sided printed circuit board (p.c.b.). The topside component layout and full-size underside copper track master are shown in Fig.3. This board is available from the *EPE PCB Service*, code 389.

Begin construction by examining the p.c.b. to ensure that the holes for the relay and terminal blocks TB2 and TB3 are large



Components mounted on the completed printed circuit board.

enough. Also check that the three mounting holes, shown as square pads without any tracks will take the p.c.b. self-adhesive mounts.

However, do not yet fit any of these items, as it is easier to begin with the i.c. socket. Fit and solder this with its notch as shown in Fig 3. Next fit the smallest parts such as resistors and small capacitors C1 and C2. Diode D4 must be fitted the correct way round, with its silver band as shown, as must the bridge rectifier REC1 whose positive lead is longer than the others. Capacitor C3 must be fitted with the positive (longer) lead also as shown.

Next fit the regulator i.c. IC2, with its flat side towards switch S2, and fit transistor TR1 with its metal tab nearer resistor R11. The 3-pin connector TB1 is optional,

| C                   | OMPONENTS                               |              | prox. Cost<br>idance Only<br>excl. case & serial lead |
|---------------------|-----------------------------------------|--------------|-------------------------------------------------------|
| Resistors<br>R1, R6 | 10k (2 off) See                         | IC2          | 78L05 5V 100mA<br>voltage regulator                   |
| R2, R3.             | SHOP                                    | REC1         | W005 1.5A 50V bridge                                  |
| R4, R7              | 22k (4 off) TALK                        |              | rectifier                                             |
| R5                  | miniature                               |              |                                                       |
|                     | lignt • •                               | Miscellaneo  | us 🛛                                                  |
|                     | dependent resistor<br>(I.d. <b>r.</b> ) | RLA          | 12V 270Ω coil, p.c.b.<br>mounting relay,              |
| R8, R9,             |                                         |              | contacts rated 10A                                    |
| R10                 | 330Ω (3 off)                            |              | 240V a.c. or more                                     |
| R11                 | 4k7                                     | S1           | p.c.b. mounting switch,                               |
| All 0.5W 5%         | carbon film, except R5                  |              | push-to-make<br>(optional – see text)                 |
| Capacitors          |                                         | S2           | pushbutton, low profile                               |
| Ċ1, C2              | 100n disc ceramic (2 off)               |              | switch (push-to-make)                                 |
| C3                  | 1000µ radial elect. 16V                 | S3           | s.p.s.t toggle switch                                 |
|                     |                                         | TB1          | 3-pin serial connector                                |
| Semiconductors      |                                         |              | (shrouded 3-pin                                       |
| D1                  | 3mm red I.e.d.                          |              | header)                                               |
| D2                  | 3mm green I.e.d.                        | TB2, TB3     | 2-way screw terminal                                  |
| D3                  | 3mm yellow I.e.d.                       |              | block, p.c.b. mounting                                |
| D4                  | 1N4001 50V 1A rect.<br>diode            | FS1          | (2 off)<br>0-5A thermal fuse (see text)               |
| TB1                 | TIP122 or TIP121 npn                    | 101          | oron alernia luse (see lext)                          |
| 0                   | Darlington transistor                   | Printed circ | uit board available from the                          |
| IC1                 | PIC16F627 or                            |              | nvice, code 389; plastic                              |
|                     | PICAXE-18                               |              | 42mm x 81mm x 30mm                                    |
|                     | preprogrammed                           |              | in d.i.l. socket; senal down-                         |
|                     | microcontroller                         |              | PICAXE-18 (see text); con-                            |
|                     | (see text)                              |              | solder pins; solder etc.                              |
|                     | Lang Level                              | necung wire, | soluer pills, soluer etc.                             |

and required if the PIC is a PICAXE-18 type, and programmed directly from your computer. If TB1 is required, ensure it is fitted with its locating "tongue" towards the outer edge of the p.c.b.

The l.e.d.s D1. D2 and D3 may be mounted directly on the p.c.b. Ensure that they are fitted the correct way round, and allow them to stand well proud of the board. It will then be possible to fix the p.c.b. into the case with the l.e.d.s showing through three holes drilled in the top.

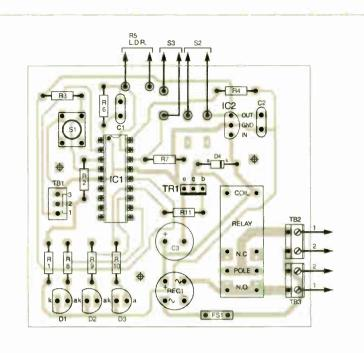
If the l.e.d. wires are bent a little, they may be positioned more easily, and finetuned to be at the correct height. Any colour scheme can be used, but in the prototype D1 was Red, D2 Green and D3 Yellow.

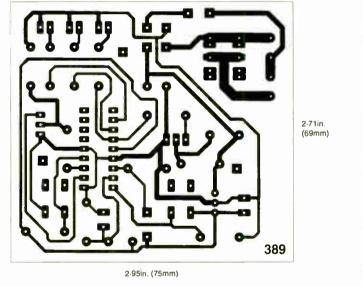
# ALL SWITCHED ON


Switches S1 and S2 can be p.c.b. mounting types if desired, although as explained earlier, S1 is hardly ever needed, and a pair of terminal pins will suffice in the unlikely event that the circuit requires a reset. The terminal pins must be fitted on the pads nearest to resistor R3, the other pads are simply to locate S1.

The prototype employed a low-cost p.c.b. switch for S1, as shown in Fig.4 and the photographs. S2 is the Set switch, and is likely to be required on the casing. Hence a pair of wires should be fitted to the pads nearest the outside edge of the p.c.b.

Switch S3 is optional and is designed to select between Summer-time and Wintertime. If S3 is omitted the system defaults







Completed unit showing the p.c.b. mounted in the case base and the three I.e.d. locating holes in the lid.

Fig.3. Lights Controller printed circuit board component layout and full-size copper track master.

to summer-time. This will cause the system to switch off the lights at 1 a.m. during the summer and at midnight during the winter.

Alternatively, a wire link in place of S3 will cause the system to switch off the lights at midnight during the summer, and 11 p.m. in winter. If S3 is included you will be able to set the system to switch off the lights at midnight all year round.

Wires should also be fitted for the l.d.r. (R5). The thermal fuse FS1 can be fitted either way round, followed by the relay. Some care must be taken to make all the relay pins find their correct holes. There are two types of p.c.b. mounting relay in common use, and the p.c.b. has been designed to accommodate either type. Hence the extra four holes which are not required.

Now fit the p.c.b. mounting terminal blocks TB2 and TB3, ensuring that the

Everyday Practical Electronics, April 2003

holes for the wires are facing the outside edge of the p.c.b. Finally insert the programmed PIC into its socket, taking static precautions and ensuring it is seated the correct way round, with its notch (or dot) towards resistor R6.

# CASING UP

The p.c.b. may be housed in a slim white case measuring  $140\text{mm} \times 80\text{mm} \times 30$  mm, as shown in Fig 4. Drill holes for the three l.e.d.s, noting that if the holes are suitably aligned, the l.e.d.s may remain housed on the p.c.b. as shown in the photographs. Also drill a hole for pushswitch S2, and optional Summer/Winter switch S3. Note that S1 is not required once the PIC has been programmed and so no provision need be made.

Drill a hole for the power supply cable, and the cable connecting the garden lights, and a hole for the wire linking the l.d.r. with the circuit. You should include a small cable strain relief grommet in the power and lights cable entry holes.

The power supply from the lights power supply transformer is connected directly to terminal block TB3, and the garden lights are connected directly to terminal block TB2. In view of the large current involved it is advisable to use these direct connections.

The power unit supplied with the garden lights should already have fuse protection (probably a thermal fuse) built in. If this is not the case then an additional fuse should be included in the supply linking the power input to pin 1 of terminal TB3. This will guard against a short circuit occurring in the cable feeding the garden lights.

The circuit board. may be fixed into the case using p.c.b. self-adhesive supports, taking care to align the l.e.d.s with the holes in the case.

# TESTING

Commence the testing procedure by connecting the l.d.r., but avoid connecting the garden lights or garden power unit at this stage. Testing the circuit with a 12V d.c. supply limited to 1A or less, will ensure less damage if mistakes have been made. A 9V PP3 battery should work in this application and is even less likely to cause damage.

When power is applied, one of the l.e.d.s – probably D2 – the green Daylight indicator should light. This at least indicates that all is likely to be well.

Partly shade the l.d.r. and press switch S2. Continue shading the l.d.r. The yellow (Lights-On) indicator D3 should light, followed by red D1 (Night). Unshading the l.d.r. should force the system back to green (Day). Each time D3 switches on or off the relay should click.

Further testing is difficult because of the long time delays involved. A 47k potentiometer, wired as a variable resistor, fitted in place of the l.d.r. will enable controlled testing as described under the Fault Finding section.

If all is well, double-check that capacitor C3 is the correct way round, since this is the only component that could explode if wrongly fitted! Connect the garden lights to terminal block TB2, and connect the high-current 12V a.c. (or d.c.) supply to TB3.

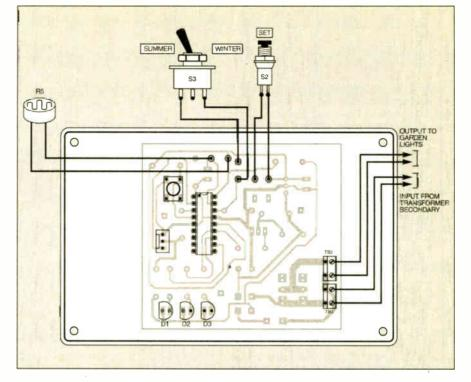


Fig.4. Interwiring details from the circuit board to off-board components.

# FAULT FINDING

Testing any timing circuit can be a little tedious, especially one designed to operate in a 48 hour cycle. Remember that the system measures the length of the first night in order to switch off half way through the second night.

Begin any "fault finding" by making simple voltmeter readings, starting with the voltage reading across pin 5 (GND) and pin 14 (+VE) of IC1. This should be close to 5V. A higher reading probably indicates that the regulator IC2 is at fault, or the wrong way round.

Connect the negative of the voltmeter to the d.c. 0V line in the circuit – noting that neither of the inputs to TB3 are at 0V. A suitable 0V (GND) point is the cathode (k) side of any l.e.d. Now take readings at the other pins on IC1, according to the circuit description at the beginning of this article.

If you need to test the circuit in a controlled way, begin by temporarily replacing the 1.d.r. with a 47k variable resistor (potentiometer). This will allow you to control day and night more easily. A low resistance setting will simulate daytime. Set the variable resistor to half way, and press pushswitch S2. Now increase the resistance to simulate night-time.

# TIME LAPSE

The main timing loop takes just under six minutes per cycle. So when testing, you need to simulate a night lasting for at least 12 minutes in order to provide a rough guide as to whether the circuit is working. Be aware, however, that the time subtracted during summer-time is one hour, and so either set the circuit to winter-time by closing switch S3, or allow at least two hours of simulated night.

If you are programming using PICAXE, you can speed up the program by about 100 times by reducing the 'pause 1384' to 'pause 13'. This will allow testing for times of as little as 10 seconds, though two minutes or more is recommended to avoid problems caused by the "summer time subtraction".

Note that the Summer/Winter switch S3 is best set to winter, since a value of 'pause 13' will cause 32 seconds to be subtracted from the night-time calculation, and this may cause confusion. Setting S3 to winter, i.e. closing S3, will prevent the 32 seconds subtraction. Of course, if S3 has been omitted, then the subtraction will always occur and you will need to remember that the switch-off time will be 32 seconds shorter than expected.

# FINAL SETTING-UP

The system is best set up during daylight, so that pushswitch S2 can be pressed at dusk. If you have already tested the p.c.b. as described earlier, then you can re-set the point at which the lights switch on either by pressing S2 at an earlier time. or by pressing and holding S2 if you wish to set a later time. This is described in detail in the Operating Instructions panel.

The l.d.r. should be fixed against the inside of a window, and should be shaded against direct sunlight since this will eventually damage the device. Avoid a position in which the l.d.r. may be fully shaded by somebody walking past, or a position in which direct light from the headlights of cars might pose a problem.

The prototype devices proved fairly immune in this respect, and street lights etc., were not a problem. Remember that the system will only provide an accurate calculation for switching off the lights, on the second and subsequent nights.

# HOW THE PROGRAM WORKS

The PICAXE (BASIC) program (called 'glight10') will be described. The HEX version, also available for download was derived from the same original, with minor alterations ('glight11'). So, for PICAXE

# **OPERATING INSTRUCTIONS**

- 1. During daylight, connect power to the system. The green (Day) l.e.d. should light.
- 2. Wait until dusk, and press Set button S2 at the desired moment to switch on the lights. tNote that the anti-bounce feature of the system may require you to hold the button for a brief period, before the circuit responds). The yellow (D3) and red (D1) l.e.d.s should light. Red indicates Night, and yellow indicates the garden Lights should be on. The system will now measure the length of the night.
- 3. During the first night, the garden lights will stay on for around 4 to 5 hours, but the following night the garden lights will switch on as set the first night, and will stay on until around midnight (i.e. half the length of the night).
- 4. Switch the lamps off at any time by pressing S2 until the yellow l.e.d. (D3) switches off. Release S2 immediately. Note that the system will continue to measure the length of the night. If you do not release S2 immediately, the

green l.e.d. will light indicating that you have reverted to daytime. The previous night's length will be retained.

- 5. The Summer-Time switch setting (S3) will cause the lights to switch off one hour earlier, i.e. at midnight during summer time. This is the default setting i.e. if S3 is not fitted.
- 6. Note that both the "lights-on" and "length of night" settings are saved in EEPROM. Hence if power is lost, or if you press reset, the settings will be retained.

### 7. CHANGING THE SETTINGS

- To set the lights to switch on earlier: Simply press S2 at the desired moment.
- To set the lights to switch on later: At the required moment, press and hold S2 until the system toggles to daylight (green l.e.d.) then back to 'lights on'.

use 'glight10', but if you wish to use a conventional programmer, then use the hex file provided.

We cannot provide an assembly code listing of the hex version since this would break copyright rules, as each line of BASIC is converted to an assembly sequence designed by Revolution Education. If you wish to convert from BASIC to assembler it is necessary to buy a (modestly priced) Revolution Education programmer. Note however that certain lines in the BASIC listing are not supported by the conversion process, e.g. 'divide by 2' and 'readadc'.

# PICAXE-18 BASIC LISTING

The program begins with the command 'start:' followed by some settings read from EEPROM. Hence if the circuit is switched off, the settings will be retained. The value of b3 (light level) will be zero initially, but an initial value of zero for b4 (length of night) will cause an error. hence b4 is made 50 when the circuit is first switched on.

When the 'dark:' loop is entered, the green l.e.d. is switched on (high 6). The program reads the light level at input RA0 (readadc 0.b0) and places the result in variable b0. If this value is less than the stored value (b3) then the lights are switched on, otherwise the program loops back to 'dark:'.

If input RA1 is made high by pressing S2, the program jumps to 'hold:'. This copies the value of b0 into the variable b3. It also writes the value into EEPROM memory allocation 0 (write 0,b3). Hence the value set will always be remembered, even during power loss.

The label 'switon' switches on the lights (high 7). The system then enters two loops, 'loop1:' and 'loop2'. The combination of the two loops allows the system to time for up to 24 hours, yet still check at roughly one-second intervals, whether S2 has been pressed. (Interrupts as used in assembly code are not available with PICAXE devices; hence the switch must be checked repeatedly within the loop). The system now times the length of the night from the point at which the circuit registered dusk, to the same light level at dawn.

'Loop2:' simply counts from 0 to 250, pausing 1-384 seconds per loop. It also turns on the red l.e.d. (high 5). reads the light level to check for dawn, and checks whether S2 has been pressed. After 250 loops it returns to 'resetb2:' and variable b1 is incremented. If b1 exceeds the value of b4 then the system jumps to 'switoff:', and the lights are turned off.

Once the light level at dawn is equal to the dusk level set the previous evening (b3) then the program will jump to 'setb4:'. Now the lights are switched off (if they haven't already been), and variable b4 is set to half variable b1. Hence the length of the night (b1) is halved so that the lights will switch off at midnight in future.

A manual over-ride is provided, whereby, if S2 is pressed, (pin1 = 1)before the automatic switch off time, the system will jump to 'switoff', so that the garden lights are turned off, then allowing the system to return to 'loop2:' and continuing the timing operation. If S2 is held down, the system will jump to 'delay:' which reverts back to the daylight loop without measuring the length of the night.

# SUMMER/WINTER

An error occurs during summer time, where the point at which the lights would turn off is 1 a.m. since this is half way through the night. Hence the line 'let b4 =b4-10' reduces the value of b4 by 1 hour to correct the error. However, in winter time the error does not occur and so if switch S3 is closed (pin7 = 1) the system jumps over the 'let b4 = b4-10' command.

The value of b4 is written into EEP-ROM memory allocation 1 (write 1,b4). Hence if power is lost, or reset is pressed, the system will still remember the length of the night.

# **POWER CUTS**

The program has been designed for "power-up" during daytime, and if a power

cut occurs during the day, the light and night-length settings stored in EEPROM will ensure normal operation when power is restored. However, if power is restored at night, the system will calculate the night-length from the moment of powerup, so causing an error.

Hence, variable b6 is used to inform the program whether power is restored during daylight or night. If power-up occurs during the day, the 'dark:' loop will cause b6 to be set to 1. If power up occurs at night, b6 will remain at 0, and at the label 'setb4:' the system will skip back to 'dark' without setting b4. Therefore, the previous night's calculation will be used for the following night.

# RESOURCES

The hex file can be used by readers to program PIC16F627 devices, using their own PIC programming hardware. It should be noted, however, that readers who wish to modify the BASIC program to suit their own requirements need to use the PICAXE programming software and serial lead that is available from Revolution Electronics. Dept *EPE*, 4 Old Dairy Business Centre, Melcombe Road, Bath BA2 3LR. Tel: 01225 340563. Email: info@rev-ed.co.uk. Web: www.rev-ed.co.uk. (This software is not available from *EPE*). They also supply blank PICAXE-18 microcontroller i.c.s.

The BASIC and hex files are available for free download from the *EPE* ftp site. This is most easily accessed via the main page of the *EPE* web site at www.epemag. wimborne.co.uk. At the top is a click-link saying FTP site (downloads). click it then click on PUB and then on PICS, in which screen you will find the Garden Lights folder.

The software can also be obtained on 3.5-inch disk (Disk 6) from the Editorial office. There is a nominal handling charge to cover admin costs. Details are given on the *EPE PCB Service* page, and in this month's *Shoptalk*, which also gives details about obtaining pre-programmed PICs.

# New Technology Update Improved fabrication processing promises

increased memory cell capacity. Ian Poole reports.

**M**EMORY is one of the major elements in today's electronics scene. Equipment from mobile phones to games consoles, and PC cards to organisers all use increasing amounts of memory.

One area in which several strides forward have been made in recent years is for system-on-chip (SoC) designs. Already the level of memory usage in these highly integrated devices has grown considerably and this means that the spotlight is firmly fixed on this area of the technology.

# **More For Less**

Most of the designs for these systems use memory cells that employ the traditional six transistor SRAM cell. So great was the demand for memory that an SoC design typically utilised over 20% of its area purely for memory.

In response, a company named MoSys developed a new memory cell in 1998 that used only one transistor. Named 1T-SRAM, it has many similarities to a dynamic RAM (DRAM) having only a single transistor in its topology.

As it has fewer transistors in the basic cell, 1T-SRAM technology gave a twofold improvement in density. This was a particularly valuable improvement as it enabled much better utilisation of the chip area. It also gave, it is claimed, cost reductions of between 50% and 70% as it used some metal layers rather than all polysilicon ones.

With the large costs involved in introducing new processes into semiconductor manufacturing plants, the fact that traditional CMOS processes can be used is of considerable importance.

A further advantage of the IT-SRAM technology is that it requires less power than the traditional six transistor SRAM cells. It uses around 75% less power, a factor that is very beneficial. Not only does it mean that there is less drain on the power supplies, an important factor in many of today's designs, but it also assists in the design of the chips as less heat has to be removed.

The memories maintain compatibility with other memories and architectures through the use of the familiar SRAM interface. The MoSys system of partitioning the memory into large numbers of small banks allows the refresh cycle to take place transparently in the background. By providing a cache, even the banks that are frequently accessed can function in this mode. This enables a very fast random cycle performance with low power consumption, and full compatibility with standard logic processes.

# **Further Developments**

The next stage in the development of the technology was to provide an even lower level of power consumption. This was achieved at the beginning of 2001 with the introduction of their IT-SRAM-M. This development introduced a leakage suppression circuit that enabled a standby current of only 10 microamps per Megabit of memory to be achieved.

With the rapid increase in demand for this type of memory, further developments were made in 2002 when a new improvement to the technology was launched. Called 1T-SRAM-R it included further features including a new techcalled Transparent nique Error Correction. This is a patented MoSys development that enabled repair during manufacture, or a slower self repair at power up.

# Latest Generation

The latest stage in the evolution of this memory technology has been achieved with the introduction of the new MoSys 1T-SRAM-Q memory. This development provides four times the density of normal six transistor SRAM and is still able to provide excellent scaleability to future nanometre scales.

The new technology achieves its per-formance by "folding" the capacitor in the basic memory cell as shown in Fig.1. Using this technique it is possible to reduce the size of the basic memory cell

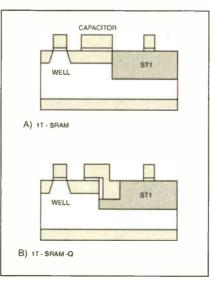


Fig. 1. Comparison of the new cell with the folded capacitor and previous generations

whilst still providing the same charge storage as in the previous 1T-SRAM capacitor.

The new technology offers further improvements by providing an improved ratio of stored charge to parasitics. This enables a much better signal-to-noise ratio to be achieved that ultimately results in fewer data errors.

The smaller capacitor also results in an improved ratio of stored charge to cell circuitry giving a reduced level of power consumption. The shorter wires, fewer parasitics and lower voltage all result in lower levels of power dissipation. As a result the overall power consumption of the cell can be reduced without impacting on its speed or reliability.

# Fabrication

The new folded capacitor results from the use of a new capacitor topology. Rather than just stretching it horizontally, the capacitor is extended in the vertical plane.

An additional mask is used in the fabrication process, along with two additional steps to etch a well in the shallow trench isolation layer. This well is then filled with polysilicon. Oxide forms naturally, bending the horizontal capacitor plate down into the well.

The capacitor retains a large effective area, even when the cell structure is scaled down. It has also been shown to be very robust, a critical feature in memory applications. This issue could have been of concern because bends in the plate could increase the electric field to a point where breakdown might occur.

# Optimistic

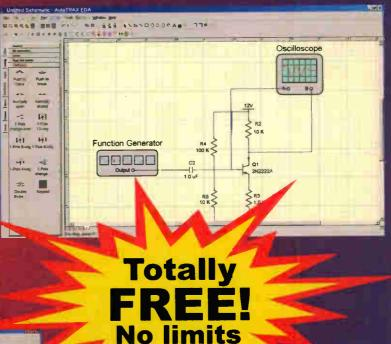
The process has been optimised so that the additional etch and implant steps occur before the transistors are fabricated. This is an important feature because it means that the active devices do not undergo any additional thermal cycles.

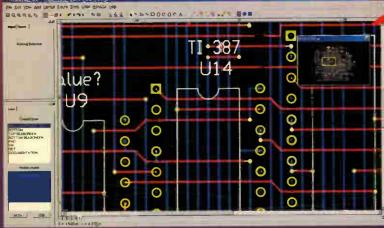
Thermal cycles affect the performance parameters of the transistors and accordingly the development engineers have been very confident that the new process has not had any impact on the performance of the basic cell.

Although two additional steps are required in the fabrication process this only adds about 5% to the manufacturing cost. Against this, the size reduction means that the overall costs fall, typically by about 25%. This is a real achievement in today's semiconductor industry where much smaller cost improvements are seen as major breakthroughs.

# Autottates Automation

Schematic Capture SPICE Simulation PCB Layout Auto-Layout/Router 3D PCB Visualization Database Support





- Drag and drop parts onto your schematic.
- Connect them together.
- Add virtual instruments such as scopes and function generators.
- Use the PCB design wizard to create your PCB.
- Autolayout and autoroute the board.
- View the board in 3D.
- Output to Gerber and AutoCAD/Solidworks.

# To find out more go to www.autotraxEDA.com

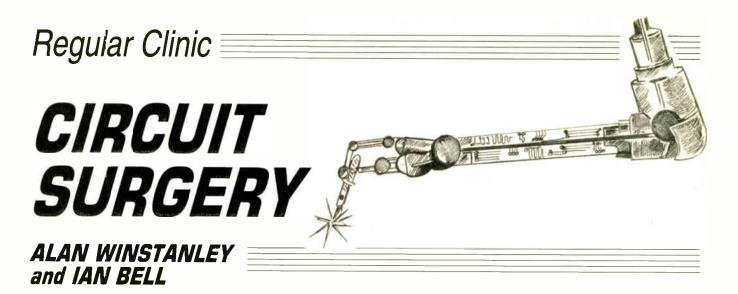
First, I want to congratulate you on an excellent EDA concept. Great graphics, nice storage concept, nice integration. And you have got the tool use JUST RIGHT. It might seem minor, but sensible ways of doing things like building parts, adding pins to parts, using wires, etc make a massive difference to the basic useability of an EDA tool. I've been using EDA tools for 20 years now ... and the system you have here is as good as anything I've ever used ... Phillip Dimond

# Why wait? Download the unlimited FREE software NOW!

# www.autotraxEDA.com

**PCB** DESIGN CONFERENCE WEST

See us on booth #824 at the PCB West conference/exhibition in San Jose, California, March 12-13 2003



This month we explain how to read circuit diagrams and suggest a CMOS op.amp solution for a reader's application.

# **Circuit Guide**

Can anyone recommend a really good book that deals with how to follow and understand circuit diagrams? This is needed for some GNVQ coursework. Thanks from John. Posted in the EPE Chat Zone message board (www.epemag. wimborne.co.uk)

Circuit diagrams often bemuse newcomers to electronics. Experienced constructors can read them like a book and after tracing a few lines around with finger and thumb, they quickly get to understand the "plot".

To beginners and novices though, a circuit diagram can be all but incomprehensible, so in this month's *Circuit Surgery* we start a short mini-series on how to interpret electronic circuit diagrams, highlighting some of the pitfalls that trap beginners along the way.

# **Tour Guide**

A circuit diagram is actually nothing more than a road map. If towns and cities are electronic components, then the lines on a map that represent the roads are simply electrical *conductors* – the wiring and interconnections that join everything together properly.

In electronic terms, we can join components together ir. two ways. We can use a printed circuit board (p.c.b.) to carry most of the components, and the copper tracks on the board are then specially designed to connect the components together into a circuit.

Take a look through any of the project pages of *EPE* and you will see a wide variety of p.c.b. patterns, each created specially by the project's designer, probably using computer software. A p.c.b. does most of the hard work for you, and takes away much of the guesswork of assembly.

The second way of connecting parts together is obviously to use ordinary copper wire. This is necessary to connect printed circuit boards to any larger offboard components (e.g. controls or plugs and sockets) in a process often called "*interwiring*". Obviously, entire circuits could be built by using wire conductors, but a printed circuit board is far more compact and reliable, and offers a much higher chance of the circuit working first time.

# **Road Sense**


In circuit diagrams, conductors are represented by solid lines – just like the roads on a road map. The lines in a circuit diagram are therefore the copper tracks on a p.c.b. or the wires that interconnect parts to each other. One problem with circuit diagrams, however, is that we cannot tell whether the solid line is the equivalent of a motorway or just a narrow country lane: they are only shown as *conductors* (roads)!

We have to read the diagram to see whether a conductor is carrying a small audio signal, or whether it's driving a heavy mains voltage load, or carrying vast amounts of high-speed data. The difference is critical when it comes to assembling a project, because we have to ensure that the correct type of cable or wire is used, that it is routed properly and that adequate insulation is used where necessary.


So the first point to bear in mind is that circuit diagrams cannot show all the *practical* information that we might need during construction: circuit diagrams are just two-dimensional schematic, to show which parts are connected where! You should therefore read the entire project details and components list carefully, noting any unusual practical requirements along the way. (In *Shoptalk*, we give you any important buying tips or late-breaking news, and it should always be checked carefully.)

# **Missed a Blobby**

The amusing but anarchic character "Mr. Blobby" is known on UK TV for causing chaos and damage, and that is exactly what happens in an electronic circuit when we get our wires crossed (literally).



Left, panel (chassis) mounting rotary potentiometer, top right: enclosed preset, open (skeleton) preset, multiturn, side adjust, preset "resistors".



A selection of high power resistors. Note the aluminium heatsink and the tab heatsink on the top two resistors.

To get a feel for how a circuit diagram can be read, in Fig.1 we have drawn some electronic components as boxes in a simple diagram. Their terminals are clearly labelled as 1, 2 or 3. The diagram illustrates how lines in a circuit diagram represent conductors, and how to show a *junction* (when conductors are joined together).

First, we can say that components A and B are in *parallel* with each other, because they are connected "across" each other like the rungs of a ladder. Components C and D are in series with each other, because a conductor is used to join terminal 2 of component C to terminal 1 of component D.

Then another part, component E, has been added as shown. Its terminal 1 connects to terminal 1 of components A, B and C, so two blobs (labelled "A" and "B") are used to show that these conductors are all joined together. Terminal 2 of component E is connected with a conductor directly to terminal 3 of component D. Lastly, terminal 3 of E goes directly to terminal 3 of component B.

It is easy to see how lines can therefore be drawn to show how components are linked together with conductors. Note how

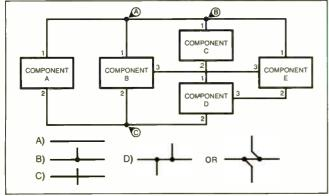


Fig.1. How to read a circuit diagram (see text). (a) conductor, (b) joint, (c) conductors cross but do not join, (d) preferred way of showing off-set multiple conductors joining together.

a blob shows a **joint**, while the *absence* of a blob when lines cross over means the conductors **do not join together**. Therefore, terminal 3 of component E does **not** connect to either C or D; it **only** connects to component B. Pin 2 of Components A, B and D are all joined together, hence the single blob labelled "C".

If we have two components joined directly together (e.g. C and D), we never show the component joints themselves with blobs because it's unnecessary. But when a conductor is joined to another (say by a solder joint or a screw terminal), the junction is clearly signified by a blob. The circuit diagram doesn't usually tell us what sort of wire to use, nor how thick, short or long the conductors should be: you have to read the article to find out.

# Highway Code

When it comes to describing electronic components themselves – the towns and cities on our road map – then schematic symbols are used to represent them in a circuit diagram. In the first of the "File panels", Fig.2, to be included with this mini-series, we have set out some of the circuit symbol options used in EPE for resistors and capacitors.

SYMBOL FILE-1

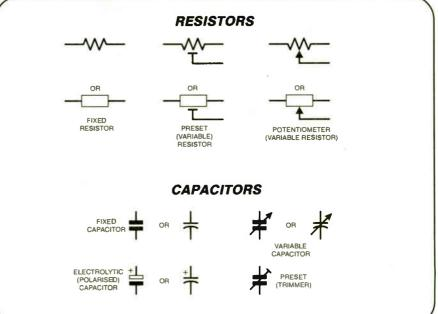



Fig.2. A selection of popular circuit symbols for resistors and capacitors.

In industry, either American ANSI standards or ISO/British Standard symbols will be seen, so we have shown some common variations. Note that *EPE* always uses the zig-zag symbol for resistors: elsewhere an equally correct rectangle symbol may be used.

Capacitors can also be shown in several ways; *EPE* uses the rectangular version as shown, but elsewhere a curved line is commonly seen, especial-

ly on semiconductor data sheets and application notes. Some capacitors are polaritysensitive, so a plus-sign will be shown accordingly.

Next month, we will illustrate more conventions used in schematic symbols including popular semiconductor devices, possibly looking at more advanced circuit schematics as well. ARW




Example fixed carbon film resistors (top to bottom): 1 Watt, 0.25W, 0.5W.

# **Dream On**

Our thanks to *Noel Harvey* who emailed us about our 10-part educational series *Teach-In 2002* and our response to an earlier query regarding single supply versions of op.amp circuits. We are pleased to hear that our advice proved to be useful. Noel writes:

Revisiting Teach-In 2002, thank you for your response to my query (Circuit Surgery, Nov '02, page 790) and especially the reference to Ron Mancini's Application Note. Yes, the single sided



Polarised electrolytic capacitors, first two have "radial" leads and the third "axial".



A small selection of non-polarised capacitors plus a miniature, p.c.b. mounting trimmer capacitor.

Everyday Practical Electronics, April 2003

supply LM741 was extremely difficult to work with, especially in obtaining d.c. shift.

Changing to the TLV2472 has been a dream come true, no problems with either amplification or d.c. shift. One tip for other readers though, as fixed resistors are only available in widely spaced values, using good quality trimmer resistors in series with them in the feedback and reference voltage circuits enables one to tune the lower and upper amplification limits exactly (250mV and 4.75V in my case).

Regarding sensors though, your input on the following would be appreciated. Assume that one wishes to accurately measure the water level of a pond using a 5 kilohm voltage divider (RS Components Stock No. 319-310 "Rotary Position Sensor"). Obviously, there would be wind driven wavelets (irregular oscillations). Is there a simple method of designing an op.amp circuit to electrically dampen the effect of the ripples, so that the final meter reading is steady, without having to resort to a PIC?

Basically you require a low pass filter. The waves due to the ripples on the pond have a particular frequency (or range of frequencies), but this will be somewhat higher than the rate of variation of water level due to rain or evaporation. To design the filter, you need to know the approximate lowest frequency of troublesome ripples and the highest rate of change in water level that you would be interested in monitoring.

# **Ripple Effect**

The frequency of the ripples relates to the time it takes for the water level to go from a peak to the next peak at a particular location. This is the *period* of the wave; its reciprocal (one divided by this value) gives us the frequency.

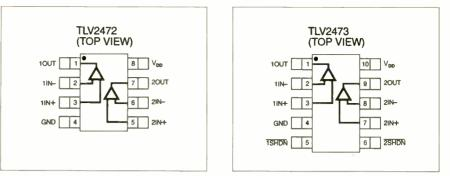


Fig.3. Pinout information for the Texas Instruments TLV2472 dual op.amp and the TLV2473 with a shutdown (SHDN) feature.

As an example, you may observe that the slowest ripples have a period of 4 seconds, or 0.25Hz. Let's assume that the fastest level changes you are interested in would have a cycle time of say 4 hours, which is about 0.00007Hz. Then you need a filter that cuts frequencies above 0.25Hz, but passes those at 0.00007Hz.

As these frequencies are widely separated you do not need a high order filter, and a simple first order RC filter should suffice. This filter can be driven from an amplifier or buffered version of the sensor signal, after which you can level shift to the required output range.

# **Interesting Family**

For the benefit of other readers, the TLV2472 is part of a very interesting family of CMOS rail-to-rail op.amps from Texas Instruments. The TLV247x chips contain 1, 2 or 4 op.amps, with each size available with a shutdown option during which the supply current is only 350nA per op.amp on a 3V supply.

The TLV2472 chips operate on supply voltages from 2.7V to 6V, and are low

power devices taking only  $600\mu$  A per op.amp during operation. The outputs can swing to within 180mV of the supplies while driving up to 10mA into the load, and up to 35mA drive is available if rail-to-rail output operation is not required. Both inputs can swing rail-to-rail during normal operation; we covered the importance of this to single supply use in the Nov '02 issue.

Other similar single supply op.amps from Texas include the TLV245x family, which offers lower offsets and lower power consumption, but less bandwidth than the TLV247x chips. Also there is the TLV246x family, which has higher output drive capability. You can learn more by checking the Texas Instruments web site (www.ti.com) and search for that part number from their home page.

The pinout of the TLV2472 used by Noel Harvey, which is the twin-op.amp member of the TLV247x family, is shown in Fig.3. Also shown is the TLV2473, which is the version of TLV2472 that has the shutdown (SHDN) controls. *I.M.B.* 





Flowlog is a new computer interface that provides datalogging, control and electrical measurement functions for use in science and electronics. Flowlog provides unrivalled value for money and performance. Please log onto our web site for full specification and description. sales@matrixmultimedia.co.uk t. 0870 700 1831 f. 0870 700 1832



# A COMPLETE RANGE OF INVERTERS 150W TO 2500W - 12V & 24V

A Complete range of regulated inverters to power 220V and 240V AC equipment via a car, lorry or boat battery. Due to their high performance (>90%) the inverters generate very little heat. The high stability of the output frequency (+/-1%) makes them equally suitable to power sensitive devices.

These inverters generate a modified sine wave, which are considerably superior to the square waves which are produced by most other inverters. Due to this superior feature they are capable of powering electrical equipment such as TV,s, videos, desktop & notepac computers, microwave ovens, electrical lamps, pumps battery chargers, etc.

# Low Battery Alarm

The nverters give an audible warning signal when the battery voltage is lower than 10.5V (21V for the 24V version). The inverter automatically shuts off when the battery voltage drops below 10V (20V for the 24V version). Fuse protected input circuitry.

| Order Code | Power                   | Voltage | Price   |
|------------|-------------------------|---------|---------|
| 651.581    | 150W Continuous         | 12V     | £36.39  |
| 651.578    | 150W Continuous         | 24V     | £36.39  |
| 651.582    | 300W Continuous         | 12V     | £50.64  |
| 651.585    | 300W Continuous         | 24V     | £50.64  |
| 651.583    | 600W Continuous         | 12V     | £101.59 |
| 651,593    | 600W Continuous         | 24V     | £101.59 |
| 651,587    | <b>1000W Continuous</b> | 12V     | £177.18 |
| 651.597    | 1000W Continuous        | 24V     | £177.18 |
| 651,602    | 1500W Continuous        | 12V     | £314.52 |
| 551,605    | 1500W Continuous        | 24V     | £314.52 |
| 651,589    | 2500W Continuous        | 12V     | £490.54 |
| 651.599    | 2500W Continuous        | 24V     | £490.54 |



Many uses include:- \* Fetes \* Fairgrounds \* Airshows \* Picnics \* Camping \* Caravans \* Boats \* Carrivals \* Field Research and \* Amateur Radio field days \* Powering Desktop & Notepad Computers.





DELIVERY CHARGES ARE £6-00 PER ORDER. OFFICIAL ORDERS FROM SCHOOLS, COLLEGES, GOVT. BODIES, PLC,S ETC. PRICES ARE INCLUSIVE OF V.A.T. SALES COUNTER. VISA AND ACCESS ACCEPTED BY POST, PHONE OR FAX, OR EMAIL US AT SALES@BKELEC.COM ALTERNATIVELY SEND CHEQUE OR POSTAL ORDERS MADE PAYABLE TO BK ELECTRONICS. For Full Specifications View our web site at:-WWW BKELEC COM/INVERTERS.HTM

Everyday Practical Electronics, April 2003

**INTER**FAC



# UPDATE ON DIRECT CONTROL OF PC SERIAL LINES USING MSCOMM

THE previous *Interface* article covered the subject of using the serial port handshake lines in conjunction with the MSCOMM ActiveX control. This produced a few emails from around the world pointing out that the article had been a bit "economical with the truth". It seems that MSCOMM can indeed do rather more than was suggested in the last article.

Thanks to those who took the time to send in details of the extra facilities that are available. In this article we will try to put the record straight, and provide more details about the use of MSCOMM with the handshake lines.

# **State Monitoring**

As correctly pointed out in the previous *Interface* article, it is possible to count pulses applied via the handshake inputs. They can also be used as edge triggered inputs with certain transitions being detected.

However, it was incorrectly stated that there was no way of reading the state of these lines. It is in fact possible to do so, and for some applications it would be better to use this method of monitoring the handshake inputs.

To be more precise, it is possible to read the input state of three of the handshake inputs. The lines in question are CD (carrier detect), CTS (clear to send), and DSR (data set ready). As far as can be ascertained, there is no facility for reading the state of the RI (Ring Indicator) input.

input. These input lines are read using the following functions:

| Line | Function   |
|------|------------|
| CD   | CDHolding  |
| CTS  | CTSHolding |
| DSR  | DSRHolding |

All three return True as the value if the relevant line is high (+12V) or False if it is low (-12V).

To try out these functions place a label, MSCOMM, and a timer component onto a form. Make the label quite large, set a large font such as 24 point so that it is easy to see, and delete the default caption in the Properties Inspector.

Use the Properties Inspector to set a short Interval value for the timer component, such as 20ms or 25ms. MSCOMM will use COM1 (serial port 1) by default, so use the Properties Inspector to set the CommPort value at 2 if you wish to use COM2.

# **CTS Input**

The following two short routines for the form and the timer are all that is needed to make the label show the state on the CTS input: Private Sub Form\_Load() MSComm1.PortOpen = True End Sub

Private Sub Timer1\_Timer()

If MSComm1.CTSHolding = True Then Label1.Caption = "High"

If MSComm1.CTSHolding = False Then Label1.Caption = "Low"

End Sub

The single line of code in the subroutine for the form simply switches on the serial port. The routine for the timer uses two If...Then instructions to check the state of the CTS line and set the correct caption on the label component.

The first one sets the caption as "High" if the returned value from CTSHolding is True. The second one sets the caption as "Low" if the returned value is False. As there are only two possible values this could actually be reduced to a single If...Then...Else instruction if preferred.




Fig.1. Unconnected handshake inputs normally drift to the low state.

When the program is run, the label will almost certainly indicate that the CTS input is Low (see Fig.1). Serial port inputs do not usually have any pull-up or pulldown resistors, and simply drift to about zero volts with no input signal.

Practically all serial ports interpret zero volts, or anything less than about one volt, as a low input level. The nominal input levels for an RS232C serial port are  $\pm 12V$ , but applying anything from about +3V to +15V to the CTS input should be sufficient to change the reading on the label to High.

Driving the CTS input with normal logic levels from (say) the parallel port will probably be sufficient to produce a change in the reading from the program. Alternative methods are to use a 9V battery in series with a one kilohm (1k) current limiter resistor, or to simply use one of the serial port's handshake outputs set to the high state. Whatever the signal source, the caption on the label should change to "High", as shown in Fig.2. Substituting CDHolding or DSRHolding for CTSHolding in the appropriate two lines should make the program respond to the CD and DSR lines respectively. Being able to monitor the state of these three input lines is certainly a useful feature, but it does not necessarily represent the best way of doing things. The method of monitoring described in the previous *Interface* article is often preferable for applications that require pulse counting or a hold-off until a certain transition occurs.

# **Additional Output**

I am grateful to Muhammad Asim Khan for pointing out that there is actually a third output available from a PC serial port. There are only two handshake outputs, which are DTR (data terminal ready) and RTS (request to send). However, it is possible to use the TXD (Transmission Data) line to act as a third output.

It can be controlled via MSComm.Break, which is set to True in order to set the TXD line at +12V, or False to set it at -12V. Of course, transmission from this line in the normal manner is not possible if it is controlled directly.

This extended version of the previous program demonstrates the use of this facility:

Private Sub Command1\_Click() MSComm1.Break = True End Sub

Private Sub Command2\_Click() MSComm1.Break = False End Sub

Private Sub Form\_Load() MSComm1.PortOpen = True End Sub

Private Sub Timer1\_Timer() If MSComm1.CTSHolding = True Then

Label1.Caption = "High"

If MSComm1.CTSHolding = False Then Label1.Caption = "Low" End Sub




Fig.2. Taking the CTS input to +9V has produced the correct response from the program.

Two buttons must be added to the form, and these have the captions changed to "High" (Command1) and "Low" (Command 2). The default text size is a bit small so it is advisable to increase the font size to about 18 points. This gives something like Fig.3, which shows the program in operation.

Left-clicking the High button sets MSComm1.Break at True, and the TXD output at +12V. MSComm1.Break is set to False when the Low button is operated, which sets the TXD output at -12V.

The easiest way of checking that the TXD output is changing state is to couple this pin to the CTS input of the serial port. With a 9-pin serial port it is easy to connect these two pins by fitting a miniature crocodile clip over them. Connection details for the 9-pin and 25-pin versions of a PC serial port are shown in Fig.4.

With this link in place, the label's caption should change each time the output state is changed using the two buttons. The label will revert to the default Low reading with the link removed, and the buttons will then have no effect on the label.

# **Online Library**

It is possible to control the state of the TXD output line, so is it possible to read the state of the RXD (Receiver Data) input line? Reader *Jerry McCarthy* provided this useful link to the MSCOMM page of Microsoft's online library:

http://msdn.microsoft.com/library/ default.asp?url=/library/en-us/comm98/ dt\_vbobjComm\_P.asp

This page provides a full list of the MSCOMM functions, with a link to a brief description and further information for each one. There does not appear to be anything in the list that permits the RXD input line to be directly monitored.

I have not gone through all the bits of the 16550 UART's registers, but it seems likely that this facility is not in its repertoire. Anyway, four inputs and three outputs might seem meagre compared to the parallel port, but there is still plenty of scope for simple applications such as relay and motor control.

# **Big Advantage**

More ambitious projects should also be possible. With standard UARTs such as




Fig.3. The modified program will read back the level set on the TXD output line.

the 6402 now "a bit thin on the ground" a simple synchronous interface to serial DACs, ADCs, and shift registers is perhaps a more practical approach than inputting and outputting data in the conventional manner.

Interfacing (say) a 12-bit serial DAC and an 8-bit serial ADC to a serial port should not be too difficult. Bear in mind that most modern PCs have two serial ports, neither of which are actually used any more. Two serial ports provide a total of eight inputs and six outputs. Used in the right way, these give massive scope for interfacing projects to a PC.

MSCOMM might have its limitations, but it does have the big advantage of working with any 32-bit version of Windows, including Windows 2000 and XP. With many PCs now supplied with Windows XP rather than Windows ME installed, this is increasingly important. Remember that the MSCOMM ActiveX control must be available to the compiled programs that make use of its facilities. If your version of Visual BASIC came complete with MSCOMM, then you are licensed to use and distribute it with your programs.

# Limitation

The main limitation of using MSCOMM and the serial ports is that data cannot be input or output at high speed. High speed serial interfacing requires input/output frequencies of many megahertz. Ordinary serial chips and line drivers/receivers are not intended for operation at anything approaching that sort of rate.

An RS232C serial port can output data at up to about 10 kilobytes or so per

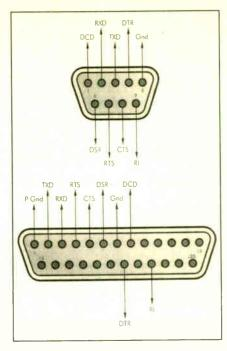


Fig.4. Connection details for 9-pin and . 25-pin PC serial ports.

second when used conventionally. It might be possible to go slightly higher than this when using the handshake lines in a synchronous serial link, but a vast improvement is unlikely. Fortunately, there are many applications that do not require transfers at more than about 10 or 20 kilobytes per second.

Ordinary logic outputs will usually drive RS232C inputs successfully. At worst the add-on will simply fail to work.

When designing serial port projects it is essential to bear in mind that the output voltages from an RS232C could potentially zap many devices that are intended for use with 5V logic levels. Also, bear in mind that the actual output voltages can be somewhat more than the nominal  $\pm 12V$  volt levels, which are more than adequate to damage many logic chips anyway.

Interfacing the serial port lines to ADCs and other devices that operate at normal logic levels will be covered in the next *Interface* article.

| THE NO.1 MAGAZINE FOR ELECTRONICS TECHNOLOGY & COMPUTER PROJECTS                                                        | <b>NEWSAGENTS ORDER FORM</b><br>Please reserve/deliver a copy of <i>Everyday</i><br><i>Practical Electronics</i> for me each month |
|-------------------------------------------------------------------------------------------------------------------------|------------------------------------------------------------------------------------------------------------------------------------|
| Signed                                                                                                                  |                                                                                                                                    |
| Name and Address                                                                                                        |                                                                                                                                    |
|                                                                                                                         |                                                                                                                                    |
|                                                                                                                         | Post Code                                                                                                                          |
| <i>Everyday Practical Electronics</i> is published on the s<br>Make sure of your copy of <i>EPE</i> each month – cut or | second Thursday of each month and distributed S.O.R. by COMAG ut or photostat this form, fill it in and hand it to your newsagent. |

# **Technobots Ltd**

# THE ONE STOP SHOP FOR THE ROBOT BUILDER, RADIO CONTROL AND ENGINEERING ENTHUSIAST



Below is just a small selection of the thousands of products we supply, details of these and many more are available on-line at www.technobots.co.uk or contact us for a free catalogue

|                      | YUASA SLA BA                                       | TTEDIES          |                          |                                       | contact us for a free catalog                                                                                                                                                                                                                                                                                                                                                                                                                                                                                                                                                                                                                                                                                                                                                                                                                                                                                                                                                                                                                                                                                                                                                                                                                                                                                                                                                                                                                                                                                                                                                                                                                                                                                                                                                                                                                                                                                                                                                                                                                                                                                                  |                                                             | -          |
|----------------------|----------------------------------------------------|------------------|--------------------------|---------------------------------------|--------------------------------------------------------------------------------------------------------------------------------------------------------------------------------------------------------------------------------------------------------------------------------------------------------------------------------------------------------------------------------------------------------------------------------------------------------------------------------------------------------------------------------------------------------------------------------------------------------------------------------------------------------------------------------------------------------------------------------------------------------------------------------------------------------------------------------------------------------------------------------------------------------------------------------------------------------------------------------------------------------------------------------------------------------------------------------------------------------------------------------------------------------------------------------------------------------------------------------------------------------------------------------------------------------------------------------------------------------------------------------------------------------------------------------------------------------------------------------------------------------------------------------------------------------------------------------------------------------------------------------------------------------------------------------------------------------------------------------------------------------------------------------------------------------------------------------------------------------------------------------------------------------------------------------------------------------------------------------------------------------------------------------------------------------------------------------------------------------------------------------|-------------------------------------------------------------|------------|
|                      | NP SERI                                            |                  | Voltage, A / W           | MOTORS<br>Price                       |                                                                                                                                                                                                                                                                                                                                                                                                                                                                                                                                                                                                                                                                                                                                                                                                                                                                                                                                                                                                                                                                                                                                                                                                                                                                                                                                                                                                                                                                                                                                                                                                                                                                                                                                                                                                                                                                                                                                                                                                                                                                                                                                | ALSO ON OUR WEB                                             |            |
|                      | Ah - Voltage Price 1.5 - 3V, 1.2A £0.80            |                  |                          | SITE                                  |                                                                                                                                                                                                                                                                                                                                                                                                                                                                                                                                                                                                                                                                                                                                                                                                                                                                                                                                                                                                                                                                                                                                                                                                                                                                                                                                                                                                                                                                                                                                                                                                                                                                                                                                                                                                                                                                                                                                                                                                                                                                                                                                |                                                             |            |
|                      | NP1-6                                              | £12.31           | 3-6V, 0.76A              |                                       |                                                                                                                                                                                                                                                                                                                                                                                                                                                                                                                                                                                                                                                                                                                                                                                                                                                                                                                                                                                                                                                                                                                                                                                                                                                                                                                                                                                                                                                                                                                                                                                                                                                                                                                                                                                                                                                                                                                                                                                                                                                                                                                                | Cable 0.5mm to 16mm2                                        |            |
|                      | NP1.2-6                                            | £6.89            | 12-24V, 1A               | £1.20<br>£3.00                        |                                                                                                                                                                                                                                                                                                                                                                                                                                                                                                                                                                                                                                                                                                                                                                                                                                                                                                                                                                                                                                                                                                                                                                                                                                                                                                                                                                                                                                                                                                                                                                                                                                                                                                                                                                                                                                                                                                                                                                                                                                                                                                                                | Cable ties                                                  |            |
|                      | NP2.8-6                                            | £8.58            | 6-12V, 4.6A              | £3.00<br>£4.40                        |                                                                                                                                                                                                                                                                                                                                                                                                                                                                                                                                                                                                                                                                                                                                                                                                                                                                                                                                                                                                                                                                                                                                                                                                                                                                                                                                                                                                                                                                                                                                                                                                                                                                                                                                                                                                                                                                                                                                                                                                                                                                                                                                | 2 pole connectors to 175A                                   |            |
|                      | NP4-6                                              | £8.22            | 24V, 150W                | £4.40<br>£24.95                       | And the second s | 2 pole 300A terminal blocks                                 |            |
|                      | NP7-6                                              | £20.68           | 12V, 400W                |                                       |                                                                                                                                                                                                                                                                                                                                                                                                                                                                                                                                                                                                                                                                                                                                                                                                                                                                                                                                                                                                                                                                                                                                                                                                                                                                                                                                                                                                                                                                                                                                                                                                                                                                                                                                                                                                                                                                                                                                                                                                                                                                                                                                | Extensive range of crimps                                   |            |
| 1                    | NP10-6                                             | £12.34           | 12V, 400W                | £113.74<br>£98.23                     |                                                                                                                                                                                                                                                                                                                                                                                                                                                                                                                                                                                                                                                                                                                                                                                                                                                                                                                                                                                                                                                                                                                                                                                                                                                                                                                                                                                                                                                                                                                                                                                                                                                                                                                                                                                                                                                                                                                                                                                                                                                                                                                                | Radio control                                               |            |
|                      | NP12-6                                             | £12.45           |                          |                                       |                                                                                                                                                                                                                                                                                                                                                                                                                                                                                                                                                                                                                                                                                                                                                                                                                                                                                                                                                                                                                                                                                                                                                                                                                                                                                                                                                                                                                                                                                                                                                                                                                                                                                                                                                                                                                                                                                                                                                                                                                                                                                                                                | Servo's                                                     |            |
|                      | NP0.8-12                                           | £16.25           | 24V, 750W                | £88.23                                |                                                                                                                                                                                                                                                                                                                                                                                                                                                                                                                                                                                                                                                                                                                                                                                                                                                                                                                                                                                                                                                                                                                                                                                                                                                                                                                                                                                                                                                                                                                                                                                                                                                                                                                                                                                                                                                                                                                                                                                                                                                                                                                                | RC Crystals                                                 |            |
|                      | NP1.2-12                                           | £9.03            | 12V, 500W*               | £74.97                                | 150W 24Vdc                                                                                                                                                                                                                                                                                                                                                                                                                                                                                                                                                                                                                                                                                                                                                                                                                                                                                                                                                                                                                                                                                                                                                                                                                                                                                                                                                                                                                                                                                                                                                                                                                                                                                                                                                                                                                                                                                                                                                                                                                                                                                                                     | RC Receivers                                                |            |
|                      | NP2-12                                             | £9.03<br>£18.99  | 12V, 800W*<br>24V, 500W* | £74.97                                | < Motor Just S                                                                                                                                                                                                                                                                                                                                                                                                                                                                                                                                                                                                                                                                                                                                                                                                                                                                                                                                                                                                                                                                                                                                                                                                                                                                                                                                                                                                                                                                                                                                                                                                                                                                                                                                                                                                                                                                                                                                                                                                                                                                                                                 | Gyro's                                                      |            |
| N N                  | NP2.1-12                                           | £10.26           |                          | £74.97                                | <u> </u>                                                                                                                                                                                                                                                                                                                                                                                                                                                                                                                                                                                                                                                                                                                                                                                                                                                                                                                                                                                                                                                                                                                                                                                                                                                                                                                                                                                                                                                                                                                                                                                                                                                                                                                                                                                                                                                                                                                                                                                                                                                                                                                       | Pneumatic rams                                              |            |
|                      | NP2.3-12                                           | £10.26<br>£12.34 | 24V, 800W*               | £74.97                                | Land                                                                                                                                                                                                                                                                                                                                                                                                                                                                                                                                                                                                                                                                                                                                                                                                                                                                                                                                                                                                                                                                                                                                                                                                                                                                                                                                                                                                                                                                                                                                                                                                                                                                                                                                                                                                                                                                                                                                                                                                                                                                                                                           | Nylon tubing / hoses                                        |            |
| LS I                 | NP2.8-12                                           |                  | 24V, 1200W*              | £90.48                                |                                                                                                                                                                                                                                                                                                                                                                                                                                                                                                                                                                                                                                                                                                                                                                                                                                                                                                                                                                                                                                                                                                                                                                                                                                                                                                                                                                                                                                                                                                                                                                                                                                                                                                                                                                                                                                                                                                                                                                                                                                                                                                                                | Solenoid valves                                             |            |
| Ö                    | NP3.2-12                                           | £11.49           | • Motor not co           | ntinuously rated                      |                                                                                                                                                                                                                                                                                                                                                                                                                                                                                                                                                                                                                                                                                                                                                                                                                                                                                                                                                                                                                                                                                                                                                                                                                                                                                                                                                                                                                                                                                                                                                                                                                                                                                                                                                                                                                                                                                                                                                                                                                                                                                                                                | Pressure regulators                                         | Tel: 023   |
| 9                    | NP4-12                                             | £13.53<br>£14.68 | ELECTRON                 |                                       | PEED CONTROLLERS                                                                                                                                                                                                                                                                                                                                                                                                                                                                                                                                                                                                                                                                                                                                                                                                                                                                                                                                                                                                                                                                                                                                                                                                                                                                                                                                                                                                                                                                                                                                                                                                                                                                                                                                                                                                                                                                                                                                                                                                                                                                                                               | CO2 extinguishers                                           |            |
| 2                    | NP7-12                                             | £12.63           |                          |                                       | TEEDCONTROLLERS                                                                                                                                                                                                                                                                                                                                                                                                                                                                                                                                                                                                                                                                                                                                                                                                                                                                                                                                                                                                                                                                                                                                                                                                                                                                                                                                                                                                                                                                                                                                                                                                                                                                                                                                                                                                                                                                                                                                                                                                                                                                                                                | Spur gears                                                  | N          |
|                      | NP12-12                                            | £12.63<br>£27.43 |                          | plug direct into a                    |                                                                                                                                                                                                                                                                                                                                                                                                                                                                                                                                                                                                                                                                                                                                                                                                                                                                                                                                                                                                                                                                                                                                                                                                                                                                                                                                                                                                                                                                                                                                                                                                                                                                                                                                                                                                                                                                                                                                                                                                                                                                                                                                | Chain and sprockets                                         | ω          |
| 5                    | NP17-12                                            |                  |                          | receiver 2-24V (7-<br>llers with BEC) |                                                                                                                                                                                                                                                                                                                                                                                                                                                                                                                                                                                                                                                                                                                                                                                                                                                                                                                                                                                                                                                                                                                                                                                                                                                                                                                                                                                                                                                                                                                                                                                                                                                                                                                                                                                                                                                                                                                                                                                                                                                                                                                                | Polycarbonate                                               |            |
| www.technobots.co.uk | NP24-12                                            | £37.15<br>£47.25 |                          |                                       |                                                                                                                                                                                                                                                                                                                                                                                                                                                                                                                                                                                                                                                                                                                                                                                                                                                                                                                                                                                                                                                                                                                                                                                                                                                                                                                                                                                                                                                                                                                                                                                                                                                                                                                                                                                                                                                                                                                                                                                                                                                                                                                                | Mild steels                                                 | 8077 4000  |
| M 😤 🗌                | NP38-12                                            | £47.25<br>£72.05 | Rating                   | Price                                 |                                                                                                                                                                                                                                                                                                                                                                                                                                                                                                                                                                                                                                                                                                                                                                                                                                                                                                                                                                                                                                                                                                                                                                                                                                                                                                                                                                                                                                                                                                                                                                                                                                                                                                                                                                                                                                                                                                                                                                                                                                                                                                                                | Aluminium to order                                          |            |
| 3                    | NP65-12                                            |                  | 10A - Kit                | £18.67                                |                                                                                                                                                                                                                                                                                                                                                                                                                                                                                                                                                                                                                                                                                                                                                                                                                                                                                                                                                                                                                                                                                                                                                                                                                                                                                                                                                                                                                                                                                                                                                                                                                                                                                                                                                                                                                                                                                                                                                                                                                                                                                                                                | Titanium to order                                           | ~          |
| 3                    | YUASA SLA BA                                       | £111.81          | 10A + BEC - Kit          | £20.85                                |                                                                                                                                                                                                                                                                                                                                                                                                                                                                                                                                                                                                                                                                                                                                                                                                                                                                                                                                                                                                                                                                                                                                                                                                                                                                                                                                                                                                                                                                                                                                                                                                                                                                                                                                                                                                                                                                                                                                                                                                                                                                                                                                | Nuts & Bolts                                                | 4          |
| Σ                    | NPC SER                                            |                  | 15A-Kit                  | £20.66                                | From S                                                                                                                                                                                                                                                                                                                                                                                                                                                                                                                                                                                                                                                                                                                                                                                                                                                                                                                                                                                                                                                                                                                                                                                                                                                                                                                                                                                                                                                                                                                                                                                                                                                                                                                                                                                                                                                                                                                                                                                                                                                                                                                         | Bearings                                                    | 2          |
|                      | Ah - Voltage                                       | Price            | 15A + BEC - Kit          | £23.04                                | <b>£18.67</b>                                                                                                                                                                                                                                                                                                                                                                                                                                                                                                                                                                                                                                                                                                                                                                                                                                                                                                                                                                                                                                                                                                                                                                                                                                                                                                                                                                                                                                                                                                                                                                                                                                                                                                                                                                                                                                                                                                                                                                                                                                                                                                                  | Wheels                                                      | B          |
| at                   | NPC17-12                                           | £38.78           | 10A                      | £26.08                                | TAN                                                                                                                                                                                                                                                                                                                                                                                                                                                                                                                                                                                                                                                                                                                                                                                                                                                                                                                                                                                                                                                                                                                                                                                                                                                                                                                                                                                                                                                                                                                                                                                                                                                                                                                                                                                                                                                                                                                                                                                                                                                                                                                            | Automotive relays                                           |            |
|                      | NPC24-12                                           | £49.90           | 10A + BEC                | £28.26                                |                                                                                                                                                                                                                                                                                                                                                                                                                                                                                                                                                                                                                                                                                                                                                                                                                                                                                                                                                                                                                                                                                                                                                                                                                                                                                                                                                                                                                                                                                                                                                                                                                                                                                                                                                                                                                                                                                                                                                                                                                                                                                                                                | High pressure valves                                        |            |
| Ē                    | NPC30-12                                           | £59.10           | 15A<br>15A + BEC         | £28.07                                |                                                                                                                                                                                                                                                                                                                                                                                                                                                                                                                                                                                                                                                                                                                                                                                                                                                                                                                                                                                                                                                                                                                                                                                                                                                                                                                                                                                                                                                                                                                                                                                                                                                                                                                                                                                                                                                                                                                                                                                                                                                                                                                                | Safety relief valves                                        | <u>a</u>   |
| on-line ordering     |                                                    |                  |                          | £30.35                                | Radio Control                                                                                                                                                                                                                                                                                                                                                                                                                                                                                                                                                                                                                                                                                                                                                                                                                                                                                                                                                                                                                                                                                                                                                                                                                                                                                                                                                                                                                                                                                                                                                                                                                                                                                                                                                                                                                                                                                                                                                                                                                                                                                                                  | Quick exhaust valves                                        | Fax:       |
| 0                    | NPC38.12                                           | £78.44           | 15A - CPU                | £33.20                                | In the local division of the local divisiono | Pressure gauges                                             |            |
| ठ                    | NPC65-12                                           | £114.04          | Based                    | 233.20                                | and the second design of the                                                                                                                                                                                                                                                                                                                                                                                                                                                                                                                                                                                                                                                                                                                                                                                                                                                                                                                                                                                                                                                                                                                                                                                                                                                                                                                                                                                                                                                                                                                                                                                                                                                                                                                                                                                                                                                                                                                                                                                                                                                                                                   | High performance batteries                                  | 023        |
| ō                    | Also available, th                                 | e Hawker         | 15A + BEC -              | £35.48                                |                                                                                                                                                                                                                                                                                                                                                                                                                                                                                                                                                                                                                                                                                                                                                                                                                                                                                                                                                                                                                                                                                                                                                                                                                                                                                                                                                                                                                                                                                                                                                                                                                                                                                                                                                                                                                                                                                                                                                                                                                                                                                                                                | + access to hundreds of                                     | ι<br>ω     |
| 0                    | Odyssey range of                                   | f batteries      | CPU                      | 455.40                                | And in case of the local division of the loc | thousands of other products                                 | 6          |
| č                    | NI-CAD                                             | \$               | 30A – CPU                | £37.95                                | And in the second second                                                                                                                                                                                                                                                                                                                                                                                                                                                                                                                                                                                                                                                                                                                                                                                                                                                                                                                                                                                                                                                                                                                                                                                                                                                                                                                                                                                                                                                                                                                                                                                                                                                                                                                                                                                                                                                                                                                                                                                                                                                                                                       | SUPPORT                                                     | õ          |
|                      |                                                    |                  | Based                    |                                       |                                                                                                                                                                                                                                                                                                                                                                                                                                                                                                                                                                                                                                                                                                                                                                                                                                                                                                                                                                                                                                                                                                                                                                                                                                                                                                                                                                                                                                                                                                                                                                                                                                                                                                                                                                                                                                                                                                                                                                                                                                                                                                                                | Whether you are an                                          | 8087       |
| -                    | Sanyo N-3000CR                                     |                  | -                        | OR SPEED                              |                                                                                                                                                                                                                                                                                                                                                                                                                                                                                                                                                                                                                                                                                                                                                                                                                                                                                                                                                                                                                                                                                                                                                                                                                                                                                                                                                                                                                                                                                                                                                                                                                                                                                                                                                                                                                                                                                                                                                                                                                                                                                                                                | experienced constructor or                                  | Z          |
| ō                    | / discharg                                         |                  |                          | OLLERS                                |                                                                                                                                                                                                                                                                                                                                                                                                                                                                                                                                                                                                                                                                                                                                                                                                                                                                                                                                                                                                                                                                                                                                                                                                                                                                                                                                                                                                                                                                                                                                                                                                                                                                                                                                                                                                                                                                                                                                                                                                                                                                                                                                | have never constructed a                                    | 3776       |
|                      | 1.2V 3000mAh £3.35                                 |                  | These controllers u      | ise a potentiometer                   | 24                                                                                                                                                                                                                                                                                                                                                                                                                                                                                                                                                                                                                                                                                                                                                                                                                                                                                                                                                                                                                                                                                                                                                                                                                                                                                                                                                                                                                                                                                                                                                                                                                                                                                                                                                                                                                                                                                                                                                                                                                                                                                                                             | robot before, our technical                                 |            |
| 2                    | Also available, Ni-Cad Ni-                         |                  |                          | set speed. For RC                     | Just 🗧                                                                                                                                                                                                                                                                                                                                                                                                                                                                                                                                                                                                                                                                                                                                                                                                                                                                                                                                                                                                                                                                                                                                                                                                                                                                                                                                                                                                                                                                                                                                                                                                                                                                                                                                                                                                                                                                                                                                                                                                                                                                                                                         | people are always willing to<br>offer advice. Email them on | 6          |
|                      | MH packs from 4.8V to<br>14.4V from 600 to 3000mAh |                  |                          | ces available                         | £107.99                                                                                                                                                                                                                                                                                                                                                                                                                                                                                                                                                                                                                                                                                                                                                                                                                                                                                                                                                                                                                                                                                                                                                                                                                                                                                                                                                                                                                                                                                                                                                                                                                                                                                                                                                                                                                                                                                                                                                                                                                                                                                                                        | support@technobots.co.uk                                    |            |
| Secure               | BATTERY CHARGERS                                   |                  | Voltage / Current        | Price                                 | - mann                                                                                                                                                                                                                                                                                                                                                                                                                                                                                                                                                                                                                                                                                                                                                                                                                                                                                                                                                                                                                                                                                                                                                                                                                                                                                                                                                                                                                                                                                                                                                                                                                                                                                                                                                                                                                                                                                                                                                                                                                                                                                                                         |                                                             |            |
| ű                    |                                                    |                  | 12V/35A                  | £57.00                                | Futaba radio control gear .                                                                                                                                                                                                                                                                                                                                                                                                                                                                                                                                                                                                                                                                                                                                                                                                                                                                                                                                                                                                                                                                                                                                                                                                                                                                                                                                                                                                                                                                                                                                                                                                                                                                                                                                                                                                                                                                                                                                                                                                                                                                                                    | LIVE EVENTS                                                 |            |
|                      | We have a range of<br>for SLA / Ni-CAE             |                  | 24V/35A                  | £57.00                                | available at discount prices                                                                                                                                                                                                                                                                                                                                                                                                                                                                                                                                                                                                                                                                                                                                                                                                                                                                                                                                                                                                                                                                                                                                                                                                                                                                                                                                                                                                                                                                                                                                                                                                                                                                                                                                                                                                                                                                                                                                                                                                                                                                                                   | There are many live events                                  |            |
|                      | batteries from 600                                 |                  | 36V/35A                  | £59.38                                | Model Price                                                                                                                                                                                                                                                                                                                                                                                                                                                                                                                                                                                                                                                                                                                                                                                                                                                                                                                                                                                                                                                                                                                                                                                                                                                                                                                                                                                                                                                                                                                                                                                                                                                                                                                                                                                                                                                                                                                                                                                                                                                                                                                    | held around the country                                     |            |
|                      |                                                    |                  | 12V/70A                  | £83.13                                | Skysports 4 £107.99                                                                                                                                                                                                                                                                                                                                                                                                                                                                                                                                                                                                                                                                                                                                                                                                                                                                                                                                                                                                                                                                                                                                                                                                                                                                                                                                                                                                                                                                                                                                                                                                                                                                                                                                                                                                                                                                                                                                                                                                                                                                                                            | featuring many of the                                       |            |
|                      | LED VOLTMI                                         |                  | 24V/70A                  | £83.13                                | Skysports 4 £107.99                                                                                                                                                                                                                                                                                                                                                                                                                                                                                                                                                                                                                                                                                                                                                                                                                                                                                                                                                                                                                                                                                                                                                                                                                                                                                                                                                                                                                                                                                                                                                                                                                                                                                                                                                                                                                                                                                                                                                                                                                                                                                                            | fighting robots you will                                    |            |
|                      | Type<br>12V 3LED                                   | Price<br>£4.50   | 36V / 70A                | £85.50                                | Skysports 6 £120.79                                                                                                                                                                                                                                                                                                                                                                                                                                                                                                                                                                                                                                                                                                                                                                                                                                                                                                                                                                                                                                                                                                                                                                                                                                                                                                                                                                                                                                                                                                                                                                                                                                                                                                                                                                                                                                                                                                                                                                                                                                                                                                            | recognise from the popular<br>BBC TV show. Visit the        |            |
|                      | 24V 5 LED                                          |                  | 12V/120A                 | £123.50                               | Fieldforce 6 £215.94                                                                                                                                                                                                                                                                                                                                                                                                                                                                                                                                                                                                                                                                                                                                                                                                                                                                                                                                                                                                                                                                                                                                                                                                                                                                                                                                                                                                                                                                                                                                                                                                                                                                                                                                                                                                                                                                                                                                                                                                                                                                                                           | events section on the                                       |            |
|                      | 36V 5 LED                                          | £6.00            | 24V / 120A               | £123.50                               | These prices also include                                                                                                                                                                                                                                                                                                                                                                                                                                                                                                                                                                                                                                                                                                                                                                                                                                                                                                                                                                                                                                                                                                                                                                                                                                                                                                                                                                                                                                                                                                                                                                                                                                                                                                                                                                                                                                                                                                                                                                                                                                                                                                      | Technobots web site and see                                 |            |
|                      | 36V 3 LED<br>36V 7LED                              | £6.00            | 36V / 120A               | £128.25                               | Ni-Cad batteries, charger,                                                                                                                                                                                                                                                                                                                                                                                                                                                                                                                                                                                                                                                                                                                                                                                                                                                                                                                                                                                                                                                                                                                                                                                                                                                                                                                                                                                                                                                                                                                                                                                                                                                                                                                                                                                                                                                                                                                                                                                                                                                                                                     | if there is an event near you                               |            |
|                      | 4.8V Micro                                         | £8.50            | 24/36V / 150A            | £180.50                               | receiver, servo's and                                                                                                                                                                                                                                                                                                                                                                                                                                                                                                                                                                                                                                                                                                                                                                                                                                                                                                                                                                                                                                                                                                                                                                                                                                                                                                                                                                                                                                                                                                                                                                                                                                                                                                                                                                                                                                                                                                                                                                                                                                                                                                          | or even participate!                                        |            |
|                      | 4.8V Micro<br>6.0V Micro                           | £8.49            | 24.36V / 200A            | £190.00                               | crystals. Upgrade options<br>available.                                                                                                                                                                                                                                                                                                                                                                                                                                                                                                                                                                                                                                                                                                                                                                                                                                                                                                                                                                                                                                                                                                                                                                                                                                                                                                                                                                                                                                                                                                                                                                                                                                                                                                                                                                                                                                                                                                                                                                                                                                                                                        | er er en participate.                                       |            |
| i                    | 0.0 v iviicro                                      | £8.49            | 24/36V / 300A            | £232.75                               | availabic.                                                                                                                                                                                                                                                                                                                                                                                                                                                                                                                                                                                                                                                                                                                                                                                                                                                                                                                                                                                                                                                                                                                                                                                                                                                                                                                                                                                                                                                                                                                                                                                                                                                                                                                                                                                                                                                                                                                                                                                                                                                                                                                     |                                                             | 10 million |

Technobots Ltd, Unit 17, Solent Business Centre, Millbrook Road west, Southampton, Hampshire SO15 0HW

Technobots is a mail order company but customers are welcome to visit our sales counter by appointment only due to our some times irregular opening hours. We accept payment by most major credit / debit cards, cheque, postal order and Technobots gift vouchers. Note carriage is extra and is charged by weight (details on our web site) and we deliver to worldwide destinations. All prices include VAT (not applicable for non EEC customers) currently at 17.5%. Minimum mail order charge £5.00. Please allow 5 days for dispatch of your goods subject to availability. Full terms and conditions available on our web site. Many prices discounted for quantity orders. Prices subject to change, latest prices as displayed on our web site.

# **EPE PIC TUTORIAL V2** *JOHN BECKER* PART ONE

# WHAT IT'S ALL ABOUT

T the time that the original *EPE PIC Tutorial* was published in March to May 1998, letters and phone calls to *EPE* had been showing that interest in Microchip's PIC microcontrollers had become intense. Many readers were asking for more information on how to use

these devices in designs of their own invention.

In the words of one reader, "I find the PIC data sheets too skimping on everyday detail, and the published software too complex. Please show me how to get to grips with the *essence* of PICs. Tell me, step-bystep, how to get started with writing simple programs, how to just turn on a single light emitting diode, for example. Then take me forward from there."

It was to meet this demand that the original *EPE PIC Tutorial* was published. Its success resulted in a CD-ROM version being produced commercially as *PICtutor*, complete with its own ready-built development board. Recently that version was upgraded to become *Assembly for PICmicro V2* along with its Version 2 PICmicro MCU board (see elsewhere in *EPE* for details). Many thousands of people have learned to program PICs through these several versions.

However, we frequently receive requests from readers for PIC programming education that is available at minimal cost. The aim of this three-part *EPE PIC Tutorial V2* series is to do just that, as detailed more fully on the next two pages. In a nutshell, though, it gets you inexpensively started with PICs, and does so "step-by-step".

Quite simply the easiest low-cost way to learn about using **PIC** Microcontrollers!

**EPE PIC** 

**TUTORIAL V2** 

01202 873872

SIM 99'L

DHZ

This CD-ROM requires Adobe Acrobat<sup>e</sup> Reader<sup>1M</sup> Acrobat Reader v5.05 is included on the CD-ROM.

PIC RESOURCE

Wimborne Publishing Ltd 2003 www.epemag.wimborne.co.uk

TRON

# PIC TOOLKIT TK3 AND ITS VERSATILE BOARD SHOW YOU HOW!

PIC Tutorial V2 Supplement - 1

Everyday Practical Electronics, April 2003

World Radio History

# THIS REVISION

Over five years on from the publication of the original *EPE PIC Tutorial*, a number of things have changed, yet at the same time the basics of programming PIC microcontrollers have not.

This revision is thus a mixture of the old and the new. The old aspect is that the commands used to program PICs remain the same. The new aspects, though, are several:

The original *EPE PIC Tutorial* illustrated its example programs in a programming dialect known as TASM. This dialect is usable with a variety of tables whose contents can be modified to suit many types of microcontroller and microprocessor. It had been modified to suit PICs by reader Darren Crome.

This revision now has its programming examples written in Microchip's own PIC programming dialect, MPASM. This dialect is the "industry standard" and thus has far wider appeal than TASM, although the basic differences between the two are slight.

Secondly, the original *EPE PIC Tutorial* concentrated on the now-obsolete PIC16C84 as being the target device. This microcontroller effectively became replaced in 1997 by the pin-for-pin compatible PIC16F84, which is an equally excellent device to use to illustrate PIC programming techniques. More recently the PIC16F84A has arrived on the scene. The PIC16F84A has arrived on the PIC16F84A has arrived on the scene. The PIC16F84A has arrived on the PIC16F84A has arrived on the scene. The PIC16F84A has arrived on the pIC16F84A has arrived

# FAMILY MATTERS

Once you know how to program a PIC16F84 you are well equipped to write programs for other PICs, although there are some minor differences in the way that the various PIC families handle some of the same functions.

Apart from the PIC16F8x family, two other PIC families are eminently suited to hobbyist constructors, notably the PIC16F87x and PIC16F62x families (although they are not immediately suited to this *Tutorial*). However, in the final part of this three part series, basic differences between the way that the PIC16F8x, PIC16F87x and PIC16F62x families do the same thing are highlighted and the Tutorial programs can be readily modified to run on these devices. Examples of some useful routines specific to the PIC16F87x family are included.

It is stressed, though that this *Tutorial* does not attempt to be a full tutorial on every aspect of the three families. Nor does it examine specific aspects of some other PIC families whose functions are more advanced than most readers probably require.

Also, the *Tutorial* does not teach the use of Microchip's MPASM and MPLAB programming software, and it does not cover any PIC variant or dialect that is programmed in versions of BASIC.

An important aspect of this revision is that it has been designed for use with the *EPE PIC Toolkit TK3* printed circuit board and software (published Oct/Nov 2001), both of which, plus their two texts, you need in order to get full benefit from this *Tutorial*. See the Resources panel for details of obtaining them. Note that these

# RESOURCES

A special composite EPE PIC Resources CD-ROM has been produced to accompany this series. It includes the *Tutorial* software for the entire series, EPE Toolkit TK3 software, complete reproductions of the TK3 texts of Oct/Nov '01, Using TK3 with Windows XP and 2000 (Oct '02) and a broad selection of PIC-related articles published in EPE over the last several years and which illustrate practical examples of various advanced programming functions and techniques. Some unpublished articles are included as well. The full list is given elsewhere in EPE.

Alternatively, software for TK3 and this *Tutorial* can be downloaded *free* from the *EPE* FTP Site. Disks for both sets of software (CD-ROM for TK3, and 3.5in disk for this *Tutorial*) are also available

are included on the *EPE PIC Resources CD-ROM*. From hereon the software and p.c.b. are jointly referred to simply as *TK3*.

It should be noted that *TK3* was written to run under Windows 95, 98 and ME. To run it under Windows NT, XP and 2000 the software must be used as described in Mark Jones' article Using *TK3* with Windows XP and 2000 of Oct '02. This article is also carried on the EPE PIC Resources CD-ROM.

In keeping with the original *Tutorial*, we assume in this series that you have no previous knowledge of PICs and their programming. We thus start as we did before, by explaining the basic nature of a PIC microcontroller.

# WHAT IS A PIC?

A PIC chip, in this context, is a microcontroller integrated circuit manufactured from the *EPE* Editorial Office. Back issues (or photocopies) or Back Issue CD-ROMs of published texts can also be purchased (see the *Back Issues* page).

The *EPE* FTP Site is most easily accessed via the main page at **www.epemag.wimborne.co.uk**. Click on the *FTP Site (Downloads)* option at the top, then click down the paths **pub/PICS** then select *PIC Tutorial V2* or *Toolkit TK3*.

The printed circuit board for TK3 is available from the EPE PCB Service, code 319. Note, you will require the relevant back issues or the EPE PIC Resources CD-ROM to be able too build this.

See the *EPE PCB Service* page for the price and ordering details of the disks and p.c.b.

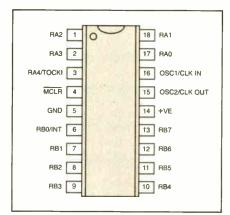


Fig.1. Pinouts for the PIC16F8x family.

by Microchip. When asked about the name's origin, Microchip's Technical Department

# BASIC PIC16F84 SPECIFICATIONS

- 35 single-word commands (see Table 1)
- 1K × 14-bit EEPROM program memory
- 68 × 8-bit general purpose SRAM registers
- 15 special function hardware registers (see Table 2 later)
- 64 × 8-bit EEPROM data memory

1000 program memory erase/write cycles (typical)

- 10,000,000 data memory erase/write cycles (typical)
- Data retention >40 years
- 5 data input/output pins, Port A
- 8 data input/output pins, Port B
- 25mA current sink maximum per pin
- 20mA current source maximum per pin
- 80mA maximum current sunk by Port A
- 50mA maximum current sourced by Port A
- 150mA maximum current sunk by Port B
- 100mA maximum current sourced by Port B
- Total power dissipation 800mW
- 8-bit timer/counter with 8-bit prescaler

Power-on reset (POR) Power-up timer (PWRT) Oscillator start-up timer (OST) Watchdog timer (WDT) with own on-chip RC oscillator Power saving Sleep function Code protection Serial in-system programming Selectable oscillator options: RC: low cost RC oscillator XT: standard crystal/resonator (100kHz to 4MHz) HS: high speed crystal/resonator (4MHz to 10MHz) (to 20MHz for 'F84A) LP: power-saving low frequency crystal (32kHz to 200kHz) Interrupts: External, RB0/INT pin TMR0 timer overflow Port B RB4 to RB7 interrupt on change Data EEPROM write complete Operating voltage range: 2.0V to 6.0V (to 5.5V for 'F84A) Power consumption: <2mA @ 5V, 4MHz 15µA typical @ 2V, 32kHz <1µA typical standby @ 2V

# TUTORIAL CONCEPTS EXAMINED

# **TUTORIAL 1:**

Minimum commands needed Port default values Instruction ORG Instruction END Command GOTO Program TK3TUT1.ASM

# **TUTORIAL 2:**

Clock cycles File registers Bits Bytes Set Clear Command CLRF Command CLRW Command BSF Command BCF Ports and Port directions Register STATUS STATUS register bit 5 Banks 0 and 1 Program TK3TUT2.ASM

# **TUTORIAL 3:**

Names in place of numbers Case sensitivity Labels Repetitive loop Instruction EQU Program TK3TUT3.ASM

# **TUTORIAL 4:**

Command MOVLW Command MOVWF Command RLF Command RRF Command BTFSS Command BTFSC Instruction #DEFINE Instruction BANK0 Instruction BANK1 Register PORTA Register TRISA Register PORTB Register TRISB Register PCL Naming numbers Bit naming Program counter STATUS register bit 0 Carry flag Bit codes C, F, W Bit testing Conditional loop Pin protection Program TK3TUT4.ASM Program TK3TUT5.ASM

# **TUTORIAL 5:**

STATUS bit 2 Zero flag Bit code Z Command MOVF Program TK3TUT6.ASM

# **TUTORIAL 6:**

Command INCF Command DECF Command INCFSZ Command DECFSZ Counting upwards (incrementing) Counting downwards (decrementing) Use of a file as a counter Program TK3TUT7.ASM

# **TUTORIAL 7:**

Switch monitoring Command ANDLW Command ANDWF Command ADDWF Command ADDLW Nibbles STATUS bit 1 Digit Carry flag Bit code DC Program TK3TUT8.ASM

# **TUTORIAL 8:** Increasing speed of TK3TUT8 Bit testing for switch status Program TK3TUT9.ASM

**TUTORIAL 9:** Responding to a switch press only at the moment of pressing

Program TK3TUT10.ASM

# **TUTORIAL 10:** Performing functions dependent upon which switch is pressed Use of a common routine serving two functions Program TK3TUT11.ASM

TUTORIAL 11: Reflecting PORTA's switches on PORTB's l.e.d.s Command COMF Command SWAPF Inverting a byte's bit logic Swapping a byte's nibbles Program TK3TUT12.ASM Program TK3TUT13.ASM Program TK3TUT14.ASM

# **TUTORIAL 12:**

Generating an output frequency in response to a switch press The use of two port bits set to different input/output modes Command NOP Program TK3TUT15.ASM

# **TUTORIAL 13:**

Command CALL Command RETURN Command RETLW Program TK3TUT16.ASM

# **TUTORIAL 14:**

Tables Register PCL (again) **Register PCLATH** Program TK3TUT17.ASM

**TUTORIAL 15:** Using four switches to create four different notes Use of a table to selectively route program flow Program TK3TUT18.ASM

**TUTORIAL 16:** Indirect addressing Using unnamed file locations **Register FSR Register INDF** Program TK3TUT19.ASM **TUTORIAL 17:** 

Tone modulation Command XORLW Command XORWF Command IORLW Command IORWF Program TK3TUT20.ASM Program TK3TUT21.ASM Program TK3TUT22.ASM

TUTORIAL 18: **Register OPTION** Register INTCON Register TMR0 Use of internal timer Program TK3TUT23.ASM

**TUTORIAL 19:** BCD (Binary Coded Decimal) counting Program TK3TUT24.ASM

**TUTORIAL 20:** Real-time timing at 1/25th second Counting seconds 0 to 60 Program TK3TUT25.ASM

**TUTORIAL 21:** Using 7-segment l.e.d. displays Showing hours, minutes and seconds Command IORLW (usage) Program TK3TUT26.ASM Program TK3TUT27.ASM Program TK3TUT28.ASM

**TUTORIAL 22:** Using intelligent l.c.d.s Setting I.c.d. contrast Initialising the l.c.d. Sending a message to the l.c.d. Program TK3TUT29.ASM

**TUTORIAL 23:** Coding hours, minutes and seconds for an l.c.d. Shortened clock monitoring code Command SUBLW Command SUBWF Program TK3TUT30.ASM

**TUTORIAL 24:** Adding time-setting switches Program TK3TUT31.ASM

**TUTORIAL 25:** Writing and reading EEPROM file data **Register EECON1** Register EECON2 Register EEDATA Register EEADR Program TK3TUT32.ASM

**TUTORIAL 26:** Illustrating use of EEPROM data read/write Converting binary value to hexadecimal Program TK3TUT33.ASM

**TUTORIAL 27:** Interrupts **Command RETFIE** Program TK3TUT34.ASM Program TK3TUT35.ASM **TUTORIAL 28:** Command SLEEP Program TK3TUT36.ASM

**TUTORIAL 29:** Watchdog timer (WDT) Command CLRWDT Program TK3TUT37.ASM

**TUTORIAL 30:** Misc Special Register bits

**TUTORIAL 31:** INCLUDE files command Embedded configuration data Embedded Data EEPROM values Embedded PIC type data Embedded Radix Program TK3TUT38.ASM

**TUTORIAL 32:** PIC16F8x, PIC16F87x, PIC16F62x family coding differences PIC16F87x PORTA PIC16F87x Data EEPROM use PIC16F62x PORTA PIC16F62x Data EEPROM use Program TK3TUT39.ASM Program TK3TUT40.ASM

**TUTORIAL 33:** Converting binary values to decimal Program TK3TUT41.ASM

**TUTORIAL 34:** Multiplication routine Program TK3TUT42.ASM

**TUTORIAL 35:** Division routine Program TK3TUT43.ASM

**TUTORIAL 36:** ADC conversion routine for PIC16F87x family Program TK3TUT44.ASM

**TUTORIAL 37:** CBLOCK command Interfacing to external serial EEPROM chips, for PIC16F87x family Program TK3TUT45.ASM

**TUTORIAL 38:** Outputting serial data at a specified BAUD rate, for PIC16F87x family Program TK3TUT46.ASM

**TUTORIAL 39:** Practical example recording analogue data to serial EEPROM and subsequent outputting as RS-232 serial data Program TK3TUT47.ASM

**TUTORIAL 40:** Programming PICs vs. hardware Summing-up

**APPENDIX A: Bugged Teaser!** 

**APPENDIX B:** Useful PIC information Further reading

replied, "PIC is not an acronym; it is just a trademarked name that General Instruments came up with a long time ago". (GI were the originators of PICs.)

A microcontroller is similar to a microprocessor but it additionally contains its own program command code memory, data storage memory, bi-directional (input/output) ports and a clock oscillator. Many microprocessors require the use of additional chips to provide these requirements; microcontrollers are totally self-contained.

The great advantage of microcontrollers is that they can be programmed to perform many functions for which many other chips would normally be required. This not only makes for simplicity in electronic designs, but also allows some functions to be performed which could not be done using normal digital logic chips – i.e. circuits for which, previously, a microprocessor and peripheral devices would have been required.

PICs are manufactured and supplied "empty". That is, they are without program codes (commands) and cannot control a circuit until they have been provided with a program that tells them what to do. It is the task of the program writer (you) to tell them what that is.

The commands are written in a specialised form of English, largely consisting of mnemonics, known as the "source code". An assembly program (such as TK3) then translates (assembles) the source code commands into a numerical form that the PIC can understand, the "program code". This code, which is normally in hexadecimal, is then sent (loaded) in binary format to the PIC by electronic hardware, such as TK3's p.c.b.

# **PIC VARIETIES**

There are many families of PIC microcontroller available, ranging from those which can only be programmed once, to those that can be repeatedly reprogrammed. The former are typically known as One Time Programmable (OTP) devices, and because of this characteristic are not well-suited to hobbyist use since they cannot have their software code changed once they have been programmed.

There are two basic families of reprogrammable PICs: those that require an ultra-violet light unit to erase their previous data before being reprogrammed, but which are now essentially obsolete, and those which are electrically erasable.

In the latter category fall the three device families already mentioned, of which it is the PIC16F84 device we use here. It has been chosen because of its ease of reprogramming and because it does not have additional features that can prove difficult to understand for beginners. Its pinouts are shown in Fig.1, and its basic attributes given in the Specifications panel.

It is an EEPROM (electrically erasable programmable read only memory) device, also known as a "Flash" device, hence the "F" infix in its type number. This means that it can be rapidly reprogrammed as often as you wish, without the need for ultra-violet erasing.

# SUB-VERSIONS

Note that there are several sub-versions of individual PIC types, having suffixes such as -04, -10 and -20. The suffix indicates the maximum clock rate at which the

# TABLE 1. PIC COMMAND CODES FOR PIC16F8x, PIC16F87x AND PIC16F62x

| AND PIC16F62x |        |                   |         |                           |                       |
|---------------|--------|-------------------|---------|---------------------------|-----------------------|
| Command/Sy    | yntax  | Flags<br>affected | Cycles  | Description               | Tutorial<br>discussed |
| BYTE-ORIEN    |        |                   |         | PATIONS                   |                       |
| ADDWF         | f.d    | C, DC, Z          | 1       | Add W and f               | 7                     |
| ANDWF         | f.d    | Z, DO, Z          | 1       | AND W with f              | 7<br>7                |
| CLRF          | f.     | z                 | 1       | Clear f                   |                       |
| CLRW          | _      | Ž                 | 1       | Clear W                   | 2<br>2                |
| COMF          | f,d    | 7                 | 1       |                           |                       |
| DECF          | f,d    | zz                | 1       | Complement f              | 11                    |
| DECFSZ        | f,d    | -                 |         | Decrement f               | 6                     |
| INCF          |        | Z                 | 1 (2)   | Decrement f, skip if 0    | 6                     |
| INCESZ        | f,d    |                   | 1       | Increment f               | 6                     |
|               | f,d    | –<br>Z            | 1 (2)   | Increment f, skip if 0    | 6                     |
| IORWF<br>MOVF | f,d    | Z                 | 1       | Inclusive OR W with f     | 17                    |
| MOVWF         | f,d    |                   | 1       | Move f                    | 5                     |
| NOP           | f<br>_ | _                 | 1       | Move W to f               | 4                     |
|               |        |                   | 1       | No operation              | 12                    |
| RLF           | f,d    | С                 | 1       | Rotate left f through Car |                       |
| RRF           | f,d    | C                 | 1       | Rotate right f through C  |                       |
| SUBWF         | f,d    | C, DC, Z          | 1       | Subtract W from f         | 23                    |
| SWAPF         | f,d    | _                 | 1       | Swap nibbles in f         | 11                    |
| XORWF         | f,d    | Z                 | 1       | Exclusive OR W with f     | 17                    |
| DITODIENT     |        |                   |         | _                         |                       |
| BIT-ORIENTAT  |        | REGISTER O        |         |                           |                       |
| BCF           | f,b    | _                 | 1       | Bit clear f               | 2                     |
| BSF           | f,b    | _                 | 1       | Bit set f                 | 2                     |
| BTFSC         | f,b    | _                 | 1 (2)   | Bit test f, skip if 0     | 4                     |
| BTFSS         | f,b    | _                 | 1 (2)   | Bit test f, skip if 1     | 4                     |
| LITERAL AND   |        |                   | RATIONS |                           |                       |
| ADDLW         | k      | C, DC, Z          | 1       | Add literal and W         | 7                     |
| ANDLW         | k      | Z                 | 1       | AND literal with W        | 7                     |
| CALL          | k      | _                 | 2       | Call subroutine           | 13                    |
| CLRWDT        | -      | TO, PD            | 1       | Clear Watchdog Timer      | 29                    |
| GOTO          | k      | _                 | 2       | Go to address             | 1                     |
| IORLW         | k      | Z                 | 1       | Inclusive OR literal with |                       |
| MOVLW         | k      | _                 | 1       | Move literal to W         | 4                     |
| RETFIE        | _      | _                 | 2       | Return from interrupt     | 27                    |
| RETLW         | k      | -                 | 2       | Return with literal in W  | 13                    |
| RETURN        | _      | _                 | 2       | Return from subroutine    | 13                    |
| SLEEP         | _      | TO, PD            | 1       | Go into standby mode      | 28                    |
| SUBLW         | k      | C, DC, Z          | 1       | Subtract W from literal   | 23                    |
| XORLW         | k      | Z                 | 1       | Exclusive OR literal with |                       |
|               |        | _                 |         | Exclusive of Fineral With |                       |

chip can be used: 4MHz, 10MHz and 20MHz respectively. You may use any device speed rating for this *Tutorial*, although the -04 is likely to be stocked by more component suppliers.

The PIC16F84 used here has two input/output (I/O) ports, Port A and Port B. Port A has five pins (RA0 to RA4), and Port B has eight pins (RB0 to RB7). We shall be using the PIC in two of its four oscillator modes, RC (resistor/capacitor) and XT (standard crystal up to 4MHz), the former being variable, the latter using a 3.2768MHz crystal.

To re-emphasise an earlier point, much of the information about the commands which we present here is, in most instances, applicable to other members of the PIC family. Once you understand a PIC16F84 you should have no difficulty applying your knowledge to other PICs.

# WHAT YOU NEED

There are six things that you need in order to program a PIC:

- PC-compatible computer having a standard (Centronics-compatible) parallel printer port (USB ports are not suitable)
- purpose built programming hardware board (e.g. *TK3*)
- standard (Centronics) parallel printer port connecting cable

- suitable power supply (*TK3* runs from 9V d.c., which can be supplied via a plug-in mains adaptor)
- word-processing program (text editor)
- assembly and send (download) software program (e.g. TK3)

It is worth noting that this *Tutorial* and the *TK3* software can be used with Magenta's version of the *TK3* board, and with the commercial Version 2 PICmicro MCU Development Board. However, these two boards do not have the numbered CP connection points referred to in this text regarding the *EPE TK3* board, but they do have pin function notations and the connections should be obvious.

Data is output from the computer to the PIC via the parallel printer port (addresses 378h, 278h and 3BCh are supported by TK3). It is output serially, data on port line D0, and a clock signal on line D1. Additional computer printer port lines are used by TK3 to enable such functions as reading back program code from a PIC.

You must be able to use a word-processing program. This must produce a text file that is totally without formatting and printer commands. That is, it must be able to generate a pure ASCII text file (and to input one). It is stressed that the source code (.ASM) files *must* be in pure ASCII text formats without printer or display format commands embedded in them. (*TK3* offers a choice of editors, including DOS Edit, Windows Notepad and Windows Wordpad.)

# ADDITIONAL COMPONENTS

To use this *Tutorial* with the basic *TK3* p.c.b. you need the following additional components:

 $330\Omega$  resistor, 0.25W 5% carbon film (8 off)

 $1\mu$ F capacitor, axial elect. 10V

2-line, 16-characters per line alphanumeric liquid crystal display module and datasheet

Optional: 4-digit multiplexed common cathode 7-segment l.e.d. display module and datasheet

Personal (high-impedance) headphones Jack socket to suit headphones

Extra push-to-make switch for connection via flying leads

Stranded connecting wire Solder

# ANOTHER NEED

Throughout this *Tutorial* we shall examine in a fair amount of detail the 35 basic PIC commands. It is hoped that this will give you all the necessary information that will enable you to conceive a design in which you can use a PIC16F84 to control whatever situation you wish, and to write the code that will let it do so.

There is, though, much more to writing programs than you may at this moment fully appreciate. Knowledge about individual commands and the way in which they can be used is not enough in itself.

Programming is a way of looking at the world that other people may not recognise. You must have the mental ability to see each programming situation as a step by step function, visualising and analysing in your mind exactly how it is that you need to specify the complete program flow.

You have to write the sequence of events with the correct grammar, with the correct spelling and in the correct order. Undoubtedly you will make mistakes while you are writing the code, failing to see the correct sequence of events and using incorrect command structures.

You require the ability to analyse what you have done wrong and to correct it. You are likely to be confronted with an overall task that may, on occasion, take you into several days or even weeks of dedicated concentration.

Readers have occasionally asked how they can be taught to think like a programmer. There is no easy way in which this can be taught. Some people have the ability, some do not. The best way to learn is by actually writing snippets of code and get those to work, giving you the experience and confidence to progress to more complex situations. Throughout this *Tutorial* we try to encourage you in this approach.

Programming, to those who have the ability to see things "as they are" and not "how they seem to be", can become extremely addictive. You could find yourself compelled to get back to the keyboard and PIC programmer at any conceivable hour. You had better have an understanding family!

# FIRST THINGS FIRST

To get you started programming PICs through this *Tutorial*, you need the *TK3* 

board mentioned earlier plus the few extra components just listed. *TK3* already has eight light emitting diodes (l.e.d.s), four pushbutton switches and four uncommitted (open-collector) *npn* transistors.

These facilities help to illustrate the program examples discussed in the text and encourage you to build up your experience of how the PIC16F84 can be made to respond to different practical situations.

In this text, we start at the very beginning of programming. The first lesson is about the very minimum of information that needs to be written into a program listing before the PIC can do anything else.

We then, "step by step", take a specific very simple task, such as turning on an l.e.d., and describe in detail each of the commands that are required to do the task.

Having described one task, we then take that idea a stage further, adding a few more commands that will enhance the capabilities of the program. Each of these commands is similarly discussed in detail. Thus we progress, taking simple ideas, and illustrating how they can be achieved and then enhanced.

We feel that this approach is far more useful than describing each and every one of the commands in turn before we ever get to use them. Most people learn by doing, reading about things in short sections and applying the knowledge in practical bitesized chunks. A complete chapter on all the commands in sequence would be too much to remember and understand in one go.

The complete list of Microchip's commands for the PIC16F8x, PIC16F87x and PIC16F62x families is shown in Table 1. All are discussed and demonstrated. In the early years of PICs there used to be two others, OPTION and TRIS, but Microchip have dropped them from their recent PIC families.

As you will see, there are a lot of "bitorientated" sub-commands available as well as the main commands. Some of these are similar in operation and close examination will be given only to the principal ones – once you understand these, use of the similar bit-setting commands available will become obvious.

# TUTORIAL SECTIONS

The *Tutorial* is split into numbered sections. Each deals with specific coding topics but, in most cases, is a direct follow-on from the previous one, and is nearly always visually illustrated by the displays on the *TK3* p.c.b. The exception to the latter is when sound is used as the output medium, when the personal headphones are needed.

At the end of most sections there are a few simple exercises which allow you to experiment with the program presented in that section. You will only be expected to use the commands that have already been introduced to you. None of them should tax your brain too much, but they will, hopefully, encourage you to think of alternative ways in which the same basic task can be tackled, or to consider other tasks that can be achieved using similar techniques.

By the end of the complete *Tutorial*, you will know how to get the PIC16F84 to respond to switches and other external signal sources, send data to various types of display, to create sound, to be the heart of a 24-hour clock and to store data in its non-volatile EEPROM memory.

Readers who have had experience of programming in BASIC, or with other

types of microprocessor or microcontroller, will find that once a few commands have had their functions explained, using them will rapidly become instinctive. The author, having many years of such experience, effectively learned about PICs and how to use them over a single weekend, just by doing a bit of experimenting.

Other readers without such experience will, it has to be said, have to become accustomed to understanding programming itself as a step by step process. An analytical mind is required and, as said earlier, there is no easy way in which programming can be taught to those who lack this ability.

# TUTORIAL EXERCISES

Throughout this *Tutorial* we present various programming exercises at which to try your hand. In most cases, you are requested to modify an existing tutorial program. This requires it to be saved, assembled and sent to the PIC.

It is important that when you make these changes, you do not save the variant under the same name as the original. It must have a different name. If you *do* save under the same name, the original file will be replaced by the new one. You can save each program variant by any name of your choosing, but use the same .ASM extension as the examples use. You might consider using TRY1.ASM, TRY2.ASM, etc.

It is recommended that you save the original file under the new name before you make any changes, to avoid curse-worthy errors! But if you do make a mistake and overwrite something you should not, the original can be recopied from its disk or FTP site download.

Having saved your changed file, you now assemble and send it to the PIC.

We shall *not* be giving possible solutions (of which there could be several) to any of the exercise questions. It is expected that you will persevere until you find a workable solution. Only in this way will you get into the habit of being presented with a computing problem, which you have to solve on your own, and then solving it.

This last statement was made in the original *Tutorial* text but we still periodically get asked what the solutions are. We are hard-hearted on this point and don't offer solutions! If you want to become a programmer, you've got to get your brain thinking like one. The exercises are all simple and have simple solutions, we would not be doing you any favour by telling you some answers.

We are now almost in a position to start telling you about writing programs for a PIC16F84 and for you to start getting your brain into gear – it's really all very logical!

# PREPARATION

From hereon you need the TK3 software running on your PC. It should be loaded and run as explained in its published text. You also need the TK3 p.c.b. connected to the PC via its parallel printer port cable, and a PIC16F84 in the allocated socket. You do not need the l.c.d. or 7-segment l.e.d. modules connected at this time. However, if the l.c.d. module is already connected you do not need to remove it.

All the software for this *Tutorial* should be in the same folder. This may be the same folder as used for TK3's software, or in

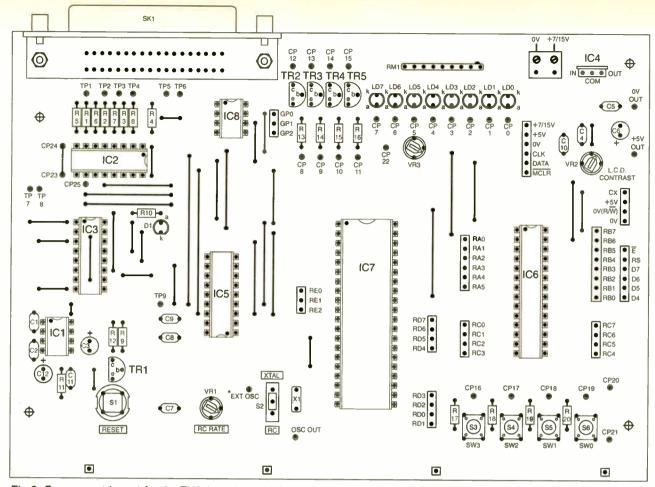
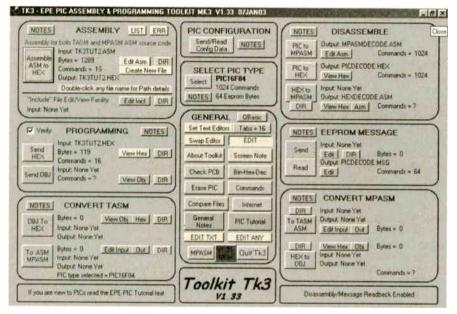



Fig.2. Component layout for the TK3 board to which you should refer for the connection points required for the exercises.



Main screen of TK3's software suite.



Configuration settings used for the first several experiments, putting the PIC16F84 into RC oscillator mode.

another folder having any name of your choosing. There is no "installation" required, just copy the files into this folder from your disk or FTP site download, using Windows' own copying facilities.

As we progress, you need to connect various PIC pins to such on-board items as l.e.d.s and switches. This will be explained as required. In the meantime, keep your soldering iron switched on and ready! Remember that you should always switch off TK3's power before making any soldered changes. It is also recommended that the printer port cable should be disconnected at this time as well.

The first few Tutorials require PIC Port B to control the eight l.e.d.s (LD0 to LD7) on TK3's board (see Fig.2). Solder short lengths of wire between the allocated RB0/RB7 pins and the CP0/CP7 pins, strictly observing the same numerical order – RB0 to CP0, RB1 to CP1 etc.

Additionally, solder a  $l\mu F$  capacitor across (or in place of) the existing capacitor C7 (unless C7 is already a  $l\mu F$  device, in which case leave it in position), its positive lead facing preset VR1. This reduces the oscillator rate to a very slow range.

Also for the sake of these Tutorials, put a sticky label in front of switches S3 to S6 and label them SW3, SW2, SW1, SW0, in that order from left to right.

# PIC CONFIGURATION

The first thing to understand is that all PICs must be "configured" for the application they are intended to control. Such configuration includes the selection of oscillator type, and matters such as Watchdog timer and Code Protection bits use (which are discussed in Part 3). Once the configuration has been sent it is not normally necessary to change it for the same application.

# 6 – PIC Tutorial V2 Supplement

In this series the setting of the configuration data into the PIC is treated as one programming operation. Sending the program itself is then another. As discussed in Part 3, it is also possible with some programmers (such as TK3) to "embed" the configuration code into the program itself. When the program is sent to the PIC, the configuration is then automatically set as required.

Note that occasionally (and for a variety of reasons) the configuration in the PIC can become corrupted. If you find that a program which you believe should run does not, run the configuration program (about to be described) to ensure that the PIC is correctly configured, and then resend the program.

Sometimes corrupted configuration can prevent another program from replacing an existing one, the latter continuing to run even though the new one has been sent. In this case, use TK3's Erase PIC option, and failing that run its Clear Code Protection routine (both functions described in TK3's text).

Be aware that the time taken to send a program (.HEX) file to the PIC depends on its length. A delay exists because the PIC requires a minimum amount of time to store each command when received. The speed of operation has nothing to do with the speed of your computer.

Before starting the Tutorials and their exercises, configure your PIC16F84 via TK3. Click on the Send/Read Config Data button on TK3's main screen (top centre – PIC Configuration panel). Set the configuration for RC (resistor/capacitor oscillator) with all other functions off. Send the data to the PIC. Always keep Code Protection off throughout these Tutorials.

If your PIC has been used before in some other application, you should also clear its existing program and data EEP-ROM contents via *TK3*'s Erase PIC button.

As the PIC is configured for RC operation, TK3's RC/XTAL slide switch (S2) also needs setting for RC. Set the RC control preset VR1 for slowest oscillator rate (fully anti-clockwise).

(If you are not clear about any aspect relating to TK3, re-read its published text.)

# NUMERICAL PREFIXES

There are four formats that can be used to express numerical values in a program. They may be expressed in decimal (e.g. 0, 4, 5), or in hexadecimal (indicated by a prefix of H', e.g. H'00', H'04' and H'05' in this case), or in binary (indicated by a prefix of B', B'0000000', e.g. B'00000100' and B'00000101'). Prefixed values must be concluded with an apostrophe suffix (') - as used in the prefix. On your keyboard the apostrophe required is that which is marked below the @ symbol (the one at top left by the numerals is not suitable).

Be aware that some PIC assembly programs (but not TK3) may require decimal numbers to be prefixed with D', e.g. D'10' or D'255'. It is also worth noting that some assembly programs (including TK3) accept the use of the dollar sign (\$) to indicate hex, e.g. \$F7 instead of H'F7', and for binary numbers to be prefixed by a percentage sign (%), e.g. %01010101 instead of B'01010101'.

Check with any other assembly program's documentation before using the shorter method. The D', B' and H' prefixes

# LISTING 1: PROGRAM TK3TUT1

; TK3TUT1.ASM ; minimum requirement

;

| ORG 0<br>GOTO 5<br>ORG 4<br>GOTO 5 | ; Reset Vector address<br>; go to PIC address<br>location 5<br>; Interrupt Vector address<br>; go to PIC address |
|------------------------------------|------------------------------------------------------------------------------------------------------------------|
| ORG 5                              | location 5<br>; Start of Program<br>Memory                                                                       |
| (your program                      | m goes in here)                                                                                                  |
| END                                | ; final statement                                                                                                |

are those used with Microchip's own MPASM assembly programs and they do not accept % or \$ prefixes. The B' and H' prefixes are used throughout these Tutorials. *TK3* accepts both prefix formats.

You will find TK3's Binary to Hex to Decimal conversion option useful if you wish to convert between the three numerical formats.

# **TUTORIAL 1** CONCEPTS EXAMINED

Minimum commands needed Port default values Instruction ORG Instruction END Command GOTO

The absolute bare minimum requirements for any PIC program that is to be assembled (compiled) are shown in Listing 1.

In fact, none of the statements in this listing have anything directly to do with a functioning software program. Six are aimed directly at the software assembly program, the others are comments to the human programmer, or other reader. Such comments include program title and function, and notes about what tasks particular program instructions within the list are intended to perform.

Comments must always be preceded by a semicolon (;) so that the assembler does not try to treat them as program commands. Comments may appear anywhere within the program, and in any position where they do not interfere with a program command. It is convenient, though, to place them tabulated a short distance beyond the end of program command lines.

To take Listing 1 in detail, you will see that it starts with two comments, identifying the listing and its function:

# ; TK3TUT1.ASM ; minimum requirement

Next come five commands which are aimed at the software assembly program (e.g. *TK3*) as well as the PIC. They need not normally concern you, repeating the commands parrot-fashion in any software you write will normally suffice (unless interrupts are involved – discussed in Part 3).

The three ORG (origin) commands and their associated address (program memory location) values tell the assembly program at which memory address within the PIC a particular set of subsequent commands is to be placed.

Position ORG 0 is known as the Reset Vector. It is to this address that the PIC jumps when it is first run or subsequently reset.

Position ORG 4 is known as the Interrupt Vector. It is to this address that PIC jumps if an interrupt occurs. The subject of interrupts will be dealt with in Tutorial 27. Ignore the concept for the moment.

Position ORG 5 is the Start of Program Memory, i.e. it is the first available position within the PIC at which the actual program itself can start.

The first two ORG statements have to be followed by a GOTO command (the first of the recommended 35 commands that the PIC understands and which you need to know!), plus an address value. The GOTO command (not surprisingly) simply tells the PIC to GO TO the address stated. The addresses can be any chosen by the program writer, but in these Tutorials are taken as GOTO 5, address 5 being the Start of Program Memory, as indicated by the ORG 5 statement.

You will notice that locations 1, 2 and 3 are not mentioned. These are reserved by the PIC and are not available for normal program use.

The bracketed statement in the listing following ORG 5 is aimed at you, the program writer: it tells you where your program is to be written. This will become evident as we progress through the example listings.

The final statement (END) is only required by some assembly programs. With TK3 it is not essential, but you should always include it at the very end of any listing in case your programs are assembled by software that does require it.

Having included the essential first five commands and the END statement, everything else beyond ORG 5 is up to you.

# INCAPABLE?

You might think that when TK3TUT1.ASM is assembled and loaded into the PIC, the PIC will be incapable of doing anything – it hasn't been told of anything to do, other than GOTO 5. Almost true, but not quite!

PICs have been told in manufacture to adopt certain "default" conditions when first switched on (those for the PIC16F84 will be shown in Part 3). One of these default conditions is that Port A and Port B are configured (set) to act as inputs. In this condition they are simply held in a highimpedance state. What is not configured at this time is the binary value which is available to be output via those pins when they are first set as outputs from within the program.

At switch-on, any number could be set randomly within the PIC's memory, of between 0 and 255 (B'00000000' to B'11111111') for Port B (eight pins), and 0 to 31 (B'00000' to B'11111') for Port A (five pins). It is often preferable, therefore, to set port output values to a known value as part of the opening program statements. This, too will become apparent as we progress.

It is also worth noting that PIC pins should never be left as "floating" inputs. If

# LISTING 2 -PROGRAM TK3TUT2

: TK3TUT2.ASM

; setting Port B to output mode and turn on each l.e.d.

| on each i.e.c | 1.                               |
|---------------|----------------------------------|
| ORG 0         | ; Reset Vector address           |
| GOTO 5        | ; go to PIC address 5            |
| ORG 4         | ; Interrupt Vector address       |
| GOTO 5        | ; go to PIC address 5            |
| ORG 5         | ; Start of Program Memory        |
| CLRF 6        | ; set all Port B pins to logic 0 |
| BSF 3,5       | ; instruct program that a        |
|               | Bank 1 command comes             |
|               | next                             |
| CLRF 6        | ; set all Port B pins as         |
|               | outputs                          |
| BCF 3,5       | ; instruct program that a        |
|               | Bank 0 command comes             |
|               | next                             |
| BSF 6,0       | ; set Port B pin 0 to logic 1    |
| BSF 6,1       | ; set Port B pin 1 to logic 1    |
| BSF 6,2       | ; set Port B pin 2 to logic 1    |
| BSF 6,3       | ; set Port B pin 3 to logic 1    |
| BSF 6,4       | ; set Port B pin 4 to logic 1    |
| BSF 6,5       | ; set Port B pin 5 to logic 1    |
| BSF 6,6       | ; set Port B pin 6 to logic 1    |
| BSF 6,7       | ; set Port B pin 7 to logic 1    |
| END           | ; final statement                |
|               |                                  |

any PIC pins remain unused in a PIC-controlled circuit, they should either be biased to one or other power line by individual resistors (say  $10k\Omega$  to  $100k\Omega$ ), or set as outputs in a logic 0 (low) condition.

There are no exercises for Tutorial 1.

# **TUTORIAL 2** CONCEPTS EXAMINED

Clock cycles File registers Bits Bytes Set Clear Command CLRF Command CLRF Command BSF Command BSF Command BCF Ports and Port directions Register STATUS STATUS register bit 5 Banks 0 and 1

CONNECTIONS NEEDED All Port B to all l.e.d.s.

Capacitor C7 as  $1\mu$ F Preset VR1 set to maximum resistance (fully anti-clockwise)

At this point in time, a PIC without program commands is of no benefit to us! We shall now demonstrate a simple program which just turns on a series of eight l.e.d.s connected to Port B. Look at Listing 2.

As discussed in Tutorial 1, you will see comments at the start of the listing and within it, all preceded by a semicolon. You will also see the ORG and END statements, plus the GOTO 5 commands. Sandwiched between ORG 5 and END are several lines of code. The PIC considers the first program command (CLRF 6) as being at its address location 5, which is where the assembly program will place it when it loads the code into the PIC.

Ignoring the numbers following the commands, there are only three different

commands in use in this program section (routine): CLRF, BSF and BCF. They simply stand for CLeaR File, Bit Set File and Bit Clear File. An allied command to CLRF is CLRW (CLeaR Working register).

Via TK3, assemble the program TK3TUT2.ASM, and load the resulting TK3TUT2.HEX code into the PIC. Having loaded it, the program automatically starts running. There will be a few seconds wait before you see anything happening.

From here on, whenever you are asked to load or run a program, it must first be assembled, and then its HEX code loaded into the PIC. It will automatically run when loading has finished.

At present, the oscillator which controls the PIC is only running at a very slow speed, about 1Hz or so (depending on the tolerance of the C7 and VR1 values). The internal workings of the PIC16F84 (and other PIC types) automatically divide any clock frequency by four, taking a minimum of four counts to process a single command. During each of the four intervening pulses, different aspects of the command are processed. To all intents and purposes, each command takes four clock pulses.

Each batch of four clock pulses is known as a *clock cycle*. Most commands take just one clock cycle, although some take two, partly depending on conditions resulting from their operation (see Table 1). The GOTO command takes two cycles to complete, whereas BSF, BCF, CLRF and CLRW take just one cycle.

The results of the first six commands will not produce any visible result. After a few seconds, though, each l.e.d. connected to Port B will come on in turn, in order of LD0 to LD7, with a pause between each change. When the final l.e.d. (LD7) has come on, there are no more instructions to perform, so nothing more happens (in fact, the PIC is actually working its way through each of its locations that have not been provided with code by the program).

To see the sequence again, press TK3's Reset switch (S1), whereupon the program will restart from the beginning. The rate at which it occurs can be changed by adjusting preset VR1.

(Note that if the l.c.d. module is already connected, a very slight glow from some l.e.d.s. may just be visible, and the top line of the l.c.d. will contained darkened cells – this is normal.)

But, how does the program do what you see it has done? First, we'll tell you what File registers are and what commands CLRF, BSF and BCF do.

# TABLE 3. PIC MEMORY CAPACITY

| Device<br>Type |      | Data<br>EPRO | Registers<br>M | Pins |
|----------------|------|--------------|----------------|------|
| PIC16F627      | 1024 | 128          | 224            | 18   |
| PIC16F628      | 2048 | 128          | 224            | 18   |
| PIC16F83       | 512  | 64           | 36             | 18   |
| PIC16C84       | 1024 | 64           | 36             | 18   |
| PIC16F84       | 1024 | 64           | 68             | 18   |
| PIC16F84A      | 1024 | 64           | 68             | 18   |
| PIC16F870      | 2048 | 64           | 128            | 40   |
| PIC16F871      | 2048 | 64           | 128            | 40   |
| PIC16F872      | 2048 | 64           | 128            | 28   |
| PIC16F873      | 4096 | 128          | 198            | 28   |
| PIC16F874      | 4096 | 128          | 192            | 40   |
| PIC16F876      | 8192 | 256          | 368            | 28   |
| PIC16F877      | 8192 | 256          | 368            | 40   |

# TABLE 2. PIC16F84 REGISTER FILE MAP (courtesy Microchip)

| File Addre                       | 85                                              |                                   | ile Address |  |
|----------------------------------|-------------------------------------------------|-----------------------------------|-------------|--|
| 00h                              | Indirect addr.(1)                               | Indirect addr.(1)                 | 80h         |  |
| 01h                              | TMR0                                            | OPTION                            | 81h         |  |
| 02h                              | PCL                                             | PCL                               | 82h         |  |
| 03h                              | STATUS                                          | STATUS                            | 83h         |  |
| 04h                              | FSR                                             | FSR                               | 84h         |  |
| 05h                              | PORTA                                           | TRISA                             | 85h         |  |
| 06h                              | PORTB                                           | TRISB                             | 86h         |  |
| 07h                              |                                                 |                                   | 87h         |  |
| 08h                              | EEDATA                                          | EECON1                            | 88h         |  |
| 09h                              | EEADR                                           | EECON2 <sup>(1)</sup>             | 89h         |  |
| 0Ah                              | PCLATH                                          | PCLATH                            | 8Ah         |  |
| 0Bh                              | INTCON                                          | INTCON                            | 8Bh         |  |
| 0Ch                              | 68<br>General<br>Purpose<br>registers<br>(SRAM) | Mapped<br>(accesses)<br>in Bank 0 | 8Ch         |  |
| 4Fh<br>50h<br>7Eb                |                                                 |                                   | CFh<br>D0h  |  |
|                                  | Bank 0                                          | Bank 1                            | CEU.        |  |
| 🗍 Unimpl                         | emented data men                                | nory location; read               | 1 as '0'.   |  |
| Note 1: Not a physical register. |                                                 |                                   |             |  |

The named file addresses are known as the Special Function Registers.

# FILE REGISTERS

The PIC16F84, and the other PICs mentioned earlier, have five areas of memory (see Table 3 for quantities):

1. Program Memory (EEPROM) in which are stored the commands that form the program, and where the program of TK3TUT2 is now held.

2. Data Memory (SRAM – static random access memory) in which you can *temporarily* store the results of any action that the program performs (the data is lost when the power is switched off).

3. Data Memory (EEPROM) in which you can *indefinitely* store any data that you wish to retain after power has been switched off (it will be discussed in Tutorial 25).

4. Special Function Memory (SRAM), whose attributes determine what actions the PIC takes in respect of program commands (Table 2).

5. Working Memory (SRAM - 1 byte), through which many operations have to pass during program performance (in other processors the Working Memory may be called the Accumulator).

1

1

ŧ

The results (data) of any program action can be directed to be stored at any of the memory areas numbered 2 to 5 above. With items 2, 3 and 4 the destination is known as a File destination. With item 5, the Working Memory or Register, the destination is known as, not surprisingly, the Working destination. Strictly speaking, Files should be known by their full name of File Registers. It would be tedious, though, to keep using the full name, and so the term "file" will be used throughout the Tutorials to mean File Register. (We also use the term "file" in relation to disk files – the context should make the meaning clear.)

For those of you who are familiar with programming in BASIC, files can be regarded as the equivalent of variables. There is no direct BASIC equivalent of the Working register, though in a sense it can be regarded as a special variable.

The program commands reflect the file and working destinations by the use of F and W, respectively, in the code itself. For example, in the code CLRF, the F indicates that the value in a particular file (memory data byte) is to be CLeaRed (reset to zero) and the result is to be retained in the file. On the other hand, in the code MOVLW (to be met in Tutorial 4) the W stands for Working (in this case meaning that a Literal value is to be MOVed into W). The use of both F and W in a command (e.g. MOVWF) will become evident in due course.

# BITS

Having established what a file is, it is necessary (and easy) to understand the concept of a "bit". You no doubt understand it already, but, just to recap, a bit is a single part of an electronic memory which can be set to one of two states: either to logic 1 ("on" – charged to a voltage which is usually the same as the positive power rail that supplies the circuit, e.g. +5V); or to logic 0 ("off" – discharged to a zero voltage). Logic 1 and logic 0 are often referred to as high and low, respectively.

A memory i.c. can have any number of bits contained within it. A fixed number of bits is known as a "byte". There is a common misconception that a byte is only ever comprised of eight bits. Historically, this is not true, any fixed number of bits which can be operated as a single unit is called a byte. However, by current usage, a byte is usually taken to be comprised of eight bits.

The status of the bits (high or low) within a byte is expressed as a binary number reading from left to right, in order of the bit representing the highest value first (most significant bit – MSB) down to the lowest value (least significant bit – LSB). Thus decimal 128 is expressed as binary 10000000, whereas binary 1 may be expressed as 00000001 (the preceding number of zeros may not always be included – their presence being implied).

The bits of a byte are referred to by their position within a byte, with position 0 at the right, ascending as high as necessary depending on the byte length. Thus ar 8-bit byte has its bits numbered as 7, 6, 5, 4, 3, 2, 1, 0. A 16-bit byte (probably referred to as a *word*) would be numbered from 15 to 0. The use of 0 (zero) as a bit number is essential to remember when programming PICs.

Incidentally, terms MSB and LSB can also be used to mean Most Significant Byte and Least Significant Byte. The appropriate meaning should be clear from the context. There are also similar terms, NSB, NMSB and NLSB, in which the N stands for Next.

# TABLE 4: STATUS REGISTER (Courtesy MICROCHIP)

| R/W-0    | R/W-0<br>RP1                                                                                  | R/W-0<br>RP0                                       | R-1<br>TO                            | R-1<br>PD                                                | R/W-x                                           | R/W-x                                      | R/W-x                 | R = Readable bit                                                                      |
|----------|-----------------------------------------------------------------------------------------------|----------------------------------------------------|--------------------------------------|----------------------------------------------------------|-------------------------------------------------|--------------------------------------------|-----------------------|---------------------------------------------------------------------------------------|
| oit7     |                                                                                               |                                                    |                                      |                                                          |                                                 |                                            | błt0                  | W ≃ Writable bit<br>U ≂ Unimplemented bit,<br>read as '0'<br>- n = Value at POR reset |
| oit 7:   | IRP: Registe<br>0 = Bank 0,<br>1 = Bank 2,<br>The IRP bit                                     | 1 (00h -<br>3 (100h                                | - FFh)<br>- 1FFh)                    |                                                          |                                                 | •,                                         | ntained clea          | ar.                                                                                   |
| bit 6-5: | <b>RP1:RP0</b> : F<br>00 = Bank 0<br>01 = Bank 1<br>10 = Bank 2<br>11 = Bank 3<br>Each bank i | 0 (00h - 1<br>1 (80h - 1<br>2 (100h -<br>3 (180h - | 7Fh)<br>FFh)<br>- 17Fh)<br>- 1FFh)   |                                                          |                                                 |                                            | 0,                    | ould be maintained clear.                                                             |
| bit 4:   | TO: Time-ou<br>1 = After po<br>0 = A WDT                                                      | wer-up,                                            |                                      |                                                          | , or SLEEP                                      | instruction                                | I                     |                                                                                       |
| bit 3:   | PD: Power-<br>1 = After po<br>0 = By exec                                                     | wer-up                                             | or by the                            |                                                          |                                                 |                                            |                       |                                                                                       |
| bit 2:   | Z: Zero bit<br>1 = The res<br>0 = The res                                                     |                                                    |                                      |                                                          |                                                 |                                            |                       |                                                                                       |
| bit 1:   | DC: Digit ca<br>1 = A carry-<br>0 = No carry                                                  | out from                                           | n the 4th l                          | ow order t                                               | oit of the re                                   | suit occurr                                |                       | w the polarity is reversed)                                                           |
| bit 0:   | the se                                                                                        | out from<br>y-out fro<br>orrow th<br>econd o       | n the most<br>m the mo<br>e polarity | significar<br>st significa<br>is reverse<br>or rotate (1 | nt bit of the<br>ant bit of the<br>id. A subtra | result occu<br>e result oc<br>action is ex | curred<br>ecuted by a | adding the two's complement of<br>baded with either the high or lo                    |

# TERMS SET AND CLEAR

The concept of the terms "set" and "clear" is important to understand. In program terms, to "set" a bit means to force it high, i.e. to logic 1; the term "clear" is used to mean that a bit is forced low, i.e. to logic 0.

Note, however, that in textual terms (i.e. in articles such as this) you are likely to come across the mixed use of the word "set", in that you might be told to "set a bit low". In such cases, the implied meaning should be obvious from the context. In this example, "low" is the important word and "force" or "make" could have been used instead of "set".

# COMMANDS CLRF AND CLRW

Command CLRF stands for CLeaR File and is always followed by a single number or name which indicates the file on which the action is to be performed. The command instructs the PIC that all bits within the stated file are to be cleared, i.e. it clears the whole byte (to hold a value of zero).

The allied command CLRW (CLeaR Working register) simply clears the contents of the Working register and is used on its own without a subsequent number or name. In practice, this command may be seldom used, the commands MOVLW 0 and RETLW 0 probably finding preference (these commands are discussed in Tutorials 4 and 13, respectively). Command CLRW has, in fact, been dropped from some PIC families.

There are no direct opposites of CLRF and CLRW which will set all bits high; other techniques have to be used for this action.

Using names for files instead of numbers will be dealt with in Tutorial 3.

# COMMAND BSF

PICs can have any individual bit of any file byte acted upon directly. Each bit can

be set high or low by a single command, and, as we shall show later, a single command will also determine the status of any individual bit.

Command BSF translates as Bit Set File and is always followed by two numbers or names separated by a comma. The first number or name is the file byte whose bit is to be acted upon. The second number or name is that representing the number of the bit within the file byte (between 7 and 0, reading from left to right).

As an example, the command BSF 3,5 in Listing 2 instructs the PIC to set (make high, force to logic 1!) bit 5 of file number 3; command BSF 6,7 means that bit 7 of file number 6 is to be set.

# COMMAND BCF

Command BCF stands for Bit Clear File and is the exact opposite of BSF. As an example, the command BCF 3,5 in Listing 2 means that bit 5 of file 3 is to be cleared (set low, made/forced to logic 0!).

# PORT FILE NUMBERS

In the example of Listing 2, the files whose bits have been set or cleared are those which control Port B. In terms of writing to or reading from Port A and Port B, the two ports are treated as any other file destination. However, Port A and Port B are different to other files in that they are for communication with the outside world.

There are, in fact, two file registers associated with each port that are accessible to the programmer. One is used to set the direction in which the bits are to act, i.e. as inputs or outputs (it is also known as the Data Direction Register – DDR), and the other deals with the data written to (for output to the world) or read from (input from the world). Each bit of the port direction registers can be individually set or cleared so that the same port may be used simultaneously for data input and output via different bits. The file which controls the direction in which Port B pins respond is named in the PIC datasheets as TRISB. It is one of the named "Special Function Register" files (see Table 2) and is contained in memory byte address H'86' (we won't translate hexadecimal numbers into decimal since the latter are irrelevant in the context of file addresses).

The file which holds Port B's data, whether as input or output, is at memory byte address H'06' and, helpfully, is known in the PIC datasheet as PORTB.

A minor inconvenience exists in the PIC16F84, and the other PIC families referred to earlier, in that addresses H'80' to H'8B' can only be accessed by changing the value in another file, the STATUS file (Table 4). This file is held jointly at byte addresses H'03' and H'83'. A single bit within STATUS is used to direct the program to numbers either below H'80' (known as Bank 0 or Page 0 addresses) or above H'7F' (known as Bank 1 or Page 1 addresses); this bit is number 5. (Note that some PICs have more than two Banks.)

When STATUS bit 5 is set (logic 1), it effectively adds H'80' to the memory byte address being accessed. When the bit is clear (logic 0), addresses below H'80' are accessed. Thus, if you instruct that file 6 (H'06') is to be accessed when STATUS bit 5 is low, the file actually at address 6 will be accessed. Conversely, if you instruct that file 6 is the subject when STA-TUS bit 5 is high, the file at address H'86' will be accessed.

In the PIC16F84, only files numbered H'00' to H'4F' and H'80' to H'8B' are available for use by the programmer. Note that files H'07' and H'87' have no function.

It may appear from the Registers File Map in Table 2 that addresses H'8C' to H'CF' might also be available. Writing to these addresses, though, simply accesses those between H'0C' and H'4F'. (In some PICS, including the PIC16F87x and PIC16F62x families, additional memory is available at the higher Bank addresses – see Using the PIC16F87x Additional Memory, EPE June '02, on the CD-ROM.)

# LISTING 2 COMMANDS

We can now examine each command of Listing 2 in turn and describe its purpose. When the PIC is first switched on, the STATUS file is set to a default value with its bit 5 low. All file addresses are thus treated as being below H'80'.

We have established that address 6 is that which holds the data for Port B. The first command, CLRF 6, thus clears the data which is held in Port B as a value available to be output, i.e. Port B's output register is instructed to hold a value of zero.

The purpose of the program in Listing 2 is to output data to the eight l.e.d.s on Port B, and it has already been said that the default value of Port B's direction register (at H'86') is for all bits to be set for input (all bits are high – 11111111). Consequently we must now set them all as outputs, i.e. each to logic 0, thus 00000000. To do this, first the STATUS register at address 3 must have its bit 5 set high to point to addresses of H'80' and above; hence the command BSF 3,5.

Now we configure all of Port B for output mode with the command CLRF 6. Yes,

# **10 – PIC Tutorial V2 Supplement**

# LISTING 3 - PROGRAM TK3TUT3

; TK3TUT3.ASM ; using names to ease writing of Listing 2

| STATUS<br>PORTB | EQU 3<br>EQU 6                                                                                                                                                          | ; name program location 3 as STATUS<br>; name program location 6 as PORTB                                                                                                                                                                                                                                                                     |
|-----------------|-------------------------------------------------------------------------------------------------------------------------------------------------------------------------|-----------------------------------------------------------------------------------------------------------------------------------------------------------------------------------------------------------------------------------------------------------------------------------------------------------------------------------------------|
|                 | ORG 0<br>GOTO 5<br>ORG 4<br>GOTO 5<br>ORG 5                                                                                                                             | ; Reset Vector address<br>; go to PIC address location 5<br>; Interrupt Vector address<br>; go to PIC address location 5<br>; Start of Program Memory                                                                                                                                                                                         |
|                 | CLRF PORTB<br>BSF STATUS,5<br>CLRF PORTB<br>BCF STATUS,5                                                                                                                | ; clear Port B data pins<br>; set for Bank 1<br>; set all Port B as output<br>; set for Bank 0                                                                                                                                                                                                                                                |
| LOOPIT          | BSF PORTB,0<br>BSF PORTB,1<br>BSF PORTB,2<br>BSF PORTB,3<br>BSF PORTB,4<br>BSF PORTB,4<br>BSF PORTB,5<br>BSF PORTB,6<br>BSF PORTB,7<br>CLRF PORTB<br>GOTO LOOPIT<br>END | ; set Port B pin 0 to logic 1<br>; set Port B pin 1 to logic 1<br>; set Port B pin 2 to logic 1<br>; set Port B pin 3 to logic 1<br>; set Port B pin 4 to logic 1<br>; set Port B pin 5 to logic 1<br>; set Port B pin 6 to logic 1<br>; set Port B pin 7 to logic 1<br>; clear all PORTB pins<br>; go to address LOOPIT<br>; final statement |
| LISTING         | G 3A (TK3TUT3                                                                                                                                                           | B LIST FILE)                                                                                                                                                                                                                                                                                                                                  |

| List  | Prog  | Prog  | Code  | Source code |                    |
|-------|-------|-------|-------|-------------|--------------------|
| count | count | count | value |             |                    |
| deci  | deci  | hex   | hex   |             |                    |
|       |       |       |       |             |                    |
| 0004  | 0     | 0000  |       | STATUS      | EQU 3              |
| 0005  | 0     | 0000  |       | PORTB       | EQU 6              |
| 0006  | 0     | 0000  |       |             |                    |
| 0007  | 0     | 0000  |       |             | ORG 0              |
| 0008  | 0     | 0000  | 28 05 |             | GOTO 5             |
| 0009  | 1     | 0001  |       |             | ORG 4              |
| 0010  | 4     | 0004  | 28 05 |             | GOTO 5             |
| 0011  | 5     | 0005  |       |             | ORG 5              |
| 0012  | 5     | 0005  |       |             |                    |
| 0013  | 5     | 0005  | 01 86 |             | CLRF PORTB         |
| 0014  | 6     | 0006  | 16 83 |             | BSF STATUS,5       |
| 0015  | 7     | 0007  | 01 86 |             | CLRF PORTB         |
| 0016  | 8     | 0008  | 12 83 |             | BCF STATUS,5       |
| 0017  | 9     | 0009  |       |             |                    |
| 0018  | 9     | 0009  | 14 06 | LOOPIT      | BSF PORTB,0        |
| 0019  | 10    | 000A  | 14 86 |             | BSF PORTB, 1       |
| 0020  | 11    | 000B  | 15 06 |             | <b>BSF PORTB,2</b> |
| 0021  | 12    | 000C  | 15 86 |             | <b>BSF PORTB,3</b> |
| 0022  | 13    | 000D  | 16 06 |             | <b>BSF PORTB,4</b> |
| 0023  | 14    | 000E  | 16 86 |             | <b>BSF PORTB.5</b> |
| 0024  | 15    | 000F  | 17 06 |             | BSF PORTB,6        |
| 0025  | 16    | 0010  | 1786  |             | <b>BSF PORTB,7</b> |
| 0026  | 17    | 0011  | 01 86 |             | CLRF PORTB         |
| 0027  | 18    | 0012  | 28 09 |             | GOTO LOOPIT        |
|       |       |       |       |             |                    |

The full listing also shows binary values and comment statements.

it's the same command as cleared Port B's data, but because STATUS bit 5 is high, the value of 6 (H'06') has H'80' added to it, so the address actually accessed is that at H'86'.

The commands which output data to the l.e.d.s are all concerned with Port B's data file at "real" address 6, so the addition of H'80' is no longer needed. The next command, BCF 3,5, thus clears bit 5 of the STATUS register at address 3. All remaining commands in Listing 2 can now, in turn, set high each data bit of Port B at address 6: BSF 6,0, BSF 6,1, etc., so turning on the l.e.d.s in sequence from LD0 to LD7. Simple!

# EXERCISE 2

2.1. Using your text editor and a *copy* of TK3TUT2.ASM (renamed to any title of your choosing, but still with the .ASM extension), experiment with the eight commands relating to file 6, using different values (between 0 and 7) for the number following the comma. Do not change the number before the comma. Also experiment with changing BSF to BCF.

2.2. Rewrite the program in Listing 2 so that it performs its actions on Port A instead of Port B. The equivalent data and direction addresses for Port A are 5 (H'05') and H'85', respectively. Note that Port A

only has five pins, not eight. What difference, if any, does this make to the program? You need to disconnect the wires from Port B that go to l.e.d.s LD0 to LD4, and then connect Port A pins to these l.e.d.s in correct numerical order.

You will notice that Port A pin RA4 does not appear to turn on its l.e.d. This is because the pin has an "open-collector" output which needs to be biased high, before it can be used to toggle between Logic 0 and Logic 1. An example of this is shown in Tutorial 12.

Reinstate the Port B connections to all l.e.d.s when you have finished with Exercise 2.2.

# **TUTORIAL 3** CONCEPTS EXAMINED

Names in place of numbers Labels Case sensitivity A repetitive loop Instruction EQU

# CONNECTIONS NEEDED

All Port B to all l.e.d.s. Capacitor C7 as  $l\mu F$ Preset VR1 set to maximum resistance (fully anti-clockwise)

In the previous section dealing with Listing 2, we were using numbers to indicate which file was being referred to. That's fine if there are only a few files whose address numbers can be easily remembered. As we progress with examining the PIC commands and example listings, though, we shall be using more and more files. If we continue to refer to them numerically, we're going to get lost! (What's file H'0C' for? Is the data supposed to go to file H'1C' or file H'1E'?)

Human memories with numbers are notoriously bad! But we are (usually) much better with names. This fact was long ago recognised by program writers and many types of software allow the use of names in place of numbers. Let's examine how names can be applied to the numbered files in Listing 2. Have a look at Listing 3.

Any number written into a listing can be represented by a name. It can be any name you like as long as you think you'll know in time to come what is meant by that name (but some assembly programs impose a limit on name lengths, although *TK3* does not). There are also some names which it is better to allocate according to their function, especially those functions that already have names provided in the PIC datasheets, such names as STATUS and PORTB, for example.

With some programmers (but not TK3), the names are "case-sensitive". In other words, once you have equated a name with a number, further use of the name must be in exactly the same style as the original with regard to the use of upper and lower case letters. For example, names PORTB and portb should not be used interchangeably. It is recommended, though, that you do not use different upper and lower case styles of the same word to mean different things.

However, the commands themselves (as opposed to the names) may be in upper or lower case without (usually) causing problems. For example, for clarity on these published pages, the commands are shown in upper case. In the actual full ASM listings, though, the same commands are principally in lower case – the TK3 assembly program recognises both styles.

# EQUATING NAMES

In Listing 3, three names have appeared: the aforementioned "aliases" STATUS and PORTB, plus LOOPIT. We'll keep LOOP-IT a mystery for the moment (but we're sure you know what it's for). All "alias" name allocations must appear at the head of the program listing, in the initialisation block.

Then the format for allocating a name to a number is to state the name at the left of a program line followed by at least one space, although you may have more than one space if you prefer, to keep things looking neat and tabulated. Most assembly programs allow the use of the Tab key to keep columns tabulated, which makes typing easier than keying-in lots of spaces.

Now the statement EQU is made, followed by a space and the number you wish to name. In the case of the first line, STATUS is the name to be given to the numeral 3 (which, you will remember, is the file address number for the STATUS register). Hence, the statement:

# **STATUS EQU 3**

This simply tells the assembler program that when it assembles the listing into code, each time it comes across the name STATUS, it is to replace it in the code by the value of decimal 3.

The second line similarly allocates the name PORTB to file address 6:

# **PORTB EQU 6**

Compare Listing 2 and Listing 3; you will see how the program has been rewritten using the names in place of file numbers.

It is permissible to use other numerical formats, such as binary and hexadecimal, in EQU number defining.

# LIST (.LST) FILES

When ASM source code files are assembled, a List file (.LST) is generated as well as the HEX file. A list file allows examination of the original ASM source code and the actual values that the assembly program generates in respect of that code.

Some assemblers generate separate list files for each source code file, using the same basic file name, but giving an extension of .LST. *TK3*, though, uses a common file name that is used for all list files (TK3ASM.LST).

Click on the LIST button in *TK3*'s Assembly zone to open the LST file created when TK3TUT2.ASM was assembled, and print it to paper. Then assemble TK3TUT3.ASM and print out its LST file. A section of it is repeated in Listing 3A.

Examining both printouts you will see that the Program Count and Code Value hex numbers are the same in both listings, except for the last two (new) commands of TK3TUT3.

The LST files also include the programmer's notes at the right. They have been omitted from Listing 3A to conserve space. The lefthand column (List count deci) holds the text line numbers as encountered in the text file listing (ASM) and are in decimal. They serve no programming purpose and are simply there for your information.

The second and third columns show the actual address location number (in decimal and hex respectively) within the PIC at which the command will be placed.

Command ORG 0 causes its associated GOTO 5 statement to be coded at location 0, similarly with ORG 4 and its GOTO 5 statement for location 4.

Note how columns four and five, which hold the 2-byte hex code and the equivalent binary (14-bit) value (not shown in Listing 3A), are only used if a command is encountered. For example, command GOTO 5 generates the code 28 05 (H'2805'), and command CLRF PORTB generates the code 01 86 (H'0186').

The .HEX file holds the code values in hexadecimal. The 14-bit binary value is that which is converted from the hex value and sent to the PIC as serial data.

# TK3TUT3 FOREVER!

Now load the code for TK3TUT3.HEX into your PIC. It will be seen to start off in the same way as TK3TUT2. Now, though, when it gets to the end of the code, the l.e.d.s will all go out and the sequence will repeat, indefinitely! You will find that a fully-clockwise setting of VR1 becomes preferable, to increase the display rate.

The program difference now is that there are two extra commands and when command BSF PORTB,7 has been performed, Port B is cleared and the program follows the command GOTO LOOPIT. LOOPIT is the name given to the address at which the command BSF PORTB,0 has been placed. During assembly that address number has been noted and each time the assembler encounters a command reference to the address named LOOPIT, it substitutes the number for that address. There is just one reference in this program, but other programs may have many such references.

Names, when given to program listing addresses, as with LOOPIT here, are commonly known as "labels". Referring to the .LST listing for TK3TUT3, the numbered line 0018 reads:

# 0018 9 0009 14 06 LOOPIT BSF PORTB,0

Note the value 9 in column 3. Now look at line 0027, which reads:

# 0027 18 0012 28 09 GOTO LOOPIT

Now note the 09 in column 5. The two values are equal and intentional. The address for which LOOPIT is the reference name (label) is at location 9; the code 28 09 contains the instruction to GOTO (jump to), plus the address number to which it is to jump.

In other instances, the addresses may be much greater than the one illustrated here, and the two values will differ accordingly, but the point is that the name LOOPIT is replaced by an address value during assembly and as such is treated by the Assembler in the same way as were STATUS and PORTB.

This fact has another important significance: when a number has a name allocated to it, each time the assembly program encounters that name it substitutes the appropriate number. Names can be given to addresses (as just illustrated), to register files (as with PORTB), and even bit numbers (Z to represent the Zero flag bit of the STATUS register, as shown later).

We shall also show examples of names being used as pointers to addresses when the address required may depend on a particular value established as a result of calculation, i.e. in the case of Indirect Addressing, which will be examined in Tutorial 16.

It is worth noting that *TK3* allows labels to be suffixed by a colon (:), e.g. LOOP;, which makes labelled routines easier to find using a text editor's Search or Find facility in a long program that has many calls to a particular label. Microchip's assembly programs do not permit this.

# TABLE 5. SPECIAL FUNCTION REGISTERS

| Register | Address | Bank | Tutorial |
|----------|---------|------|----------|
| EEADR    | 09      | 0    | 25       |
| EECOCN1  | 08      | 1    | 25       |
| EECON2   | 09      | 1    | 25       |
| EEDATA   | 08      | 0    | 25       |
| FSR      | 04      | 0.1  | 16       |
| INDF     | 00      | 0.1  | 16       |
| INTCON   | 0B      | 0.1  | 18       |
| OPTION   | 01      | 1    | 18       |
| PCL      | 02      | 0.1  | 4        |
| PCLATH   | 0A      | 0.1  | 14       |
| PORTA    | 05      | 0    | 4        |
| PORTB    | 06      | 0    | 4        |
| STATUS   | 03      | 0.1  | 2        |
| TMR0     | 01      | 0    | 18       |
| TRISA    | 05      | 1    | 4        |
| TRISB    | 06      | 1    | 4        |
|          |         |      |          |

# EXERCISE 3

3.1. Do the same sort of program modifications that you did with Exercise 2, examining the results achieved. Also try changing the position of the LOOPIT address in the lefthand column, putting it alongside BSF PORTB,2 for example.

3.2. The command GOTO LOOPIT can also be put elsewhere; try putting it between BSF PORTB.4 and BSF PORTB.5 and see what the result is.

There is an easy way of moving it in this instance without actually doing so: put a semicolon (;) in front of the three lines following BSF PORTB,4. The Assembler will then treat these lines as comments and ignore them. The use of a semicolon is a handy way to temporarily omit commands when debugging programs (locating errors).

3.3. What happens if a semicolon is put in front of any of the three CLRF PORTB commands?

# TUTORIAL 4 CONCEPTS EXAMINED

Naming numbers Bit naming Bit codes C, F, W Bit testing Carry flag Conditional loop Instructions BANK0 and BANK1 Instruction #DEFINE Pin protection

# LISTING 4 – PROGRAM TK3TUT4

; TK3TUT4.ASM

; using aliases, bit names and conditional loops

# #DEFINE BANK0 BCF STATUS,5 #DEFINE BANK1 BSF STATUS,5

| STATUS<br>TRISA<br>PORTA<br>TRISB<br>PORTB | EQU 3<br>EQU 5<br>EQU 5<br>EQU 6<br>EQU 6                              | ; STATUS register<br>; Port A direction register<br>; Port A data register<br>; Port B direction register<br>; Port B data register                                                                        |
|--------------------------------------------|------------------------------------------------------------------------|------------------------------------------------------------------------------------------------------------------------------------------------------------------------------------------------------------|
| W<br>F<br>C                                | EQU 0<br>EQU 1<br>EQU 0                                                | ; Working register flag<br>; File register flag<br>; Carry flag                                                                                                                                            |
|                                            | ORG 0<br>GOTO 5<br>ORG 4<br>GOTO 5<br>ORG 5                            | ; Reset Vector address<br>; go to PIC address location 5<br>; Interrupt Vector address<br>; go to PIC address location 5<br>; Start of Program Memory                                                      |
|                                            | CLRF PORTA<br>CLRF PORTB<br>BANK1<br>CLRF TRISA<br>CLRF TRISB<br>BANK0 | ; clear Port A data register<br>; clear Port B data register<br>; set for BANK1<br>; set all Port A as output (clear direction reg)<br>; set all Port B as output (clear direction reg)<br>; set for BANK0 |
| LOOPI                                      | MOVLW 1<br>MOVWF PORTB<br>BCF STATUS,C                                 | ; load value of 1 into Working register<br>; load this value as data into Port B<br>; clear Carry flag                                                                                                     |
| LOOP2                                      | RLF PORTB,F<br>BTFSS STATUS,C<br>GOTO LOOP2                            | ; rotate value of PORTB left by 1 logical place<br>; check if the Carry flag (bit 0) of the STATUS<br>; command is actioned only if PORTB is not yet 0<br>; the program jumping back to address LOOP2      |
|                                            | GOTO LOOP1<br>END                                                      | ; command is actioned only when PORTB now = $0$                                                                                                                                                            |

Command MOVLW Command MOVWF Command RLF Command RRF Command BTFSS Command BTFSC Command PCL Program counter Register PORTA Register PORTB Register TRISA Register TRISA Register TRISB Register PCL STATUS register bit 0

# **CONNECTIONS NEEDED**

All Port B to all l.e.d.s. Capacitor C7 as  $1\mu$ F Preset VR1 set to minimum resistance (fully clockwise)

# INSTRUCTIONS #DEFINE AND BANK

One concept that you are likely to see in PIC software is that of defining a frequently used command format as a single name. Each time the Assembler encounters that name during assembly, the defined command will be substituted in the coding. Two such definitions appear in Listing 4:

# #DEFINE BANK0 BCF STATUS,5 #DEFINE BANK1 BSF STATUS,5

The command BANK0 is then used each time the programmer would otherwise key

in BCF STATUS,5. Likewise with BANK1. It is not only shorter, but conveys another concept more clearly than would direct manipulation of STATUS bit 5, that of Banks (or Pages), which were referred to in passing earlier. We have shown that STATUS bit 5 switches between addresses H'00' to H'4F' and H'80' to H'8B'. In fact, the latter extends to H'CF', but addresses greater than H'8B' are not available to the programmer. Writing to them simply wraps them back to an address H'80' bytes earlier.

We have so far equated two file names and address values, STATUS as 5 and PORTB as 6. You will have seen that they actually represent three functions, the STATUS function which is accessed jointly at locations H'03' and H'83', and two functions for PORTB accessed at H'06' and H'86'. With the PIC16F84 all Special File Registers are held between H'00' to H'0B' and H'80' to H'8B' (see Tables 2 and 5).

It makes for an easy shorthand way of defining which group is which by giving them names. As Microchip refer to these groups as being in Bank 0 and Bank 1, these are convenient name types to use. This, then, is why the terms BANK0 and BANK1 have been defined as above: it is simply an easy to remember convenience. BANK0 holds the H'00' to H'0B' group, and BANK1 holds the H'80' to H'8B' group. Note that you may sometimes come across the term Page instead of Bank to represent the same concept.

12 – PIC Tutorial V2 Supplement

# DOUBLE EQUATING

In Listing 4, following the three definitions we see STATUS, PORTA and PORTB being nominated (EQUated) as in Listing 3, representing register addresses 3, 5 and 6 respectively. The names TRISA and TRISB have crept in, though, and they also relate to register addresses 5 and 6 respectively. Why two names for the same number? It is done for the convenient reason that we know address 6, for example, relates to registers which appear in both BANK0 and BANK1, but which have different functions, Port B's data and direction registers, respectively.

It saves confusion, therefore, to have a different name for each, even though their address numerals are the same. The name TRISB is given to Port B's direction register since this is the name given to that function in PIC datasheets. The name PORTB now simply refers to Port B's data register. Exactly the same convention is applied to Port A, using PORTA and TRISA as the names in relation to location 5.

Incidentally, as mentioned earlier, there is a command TRIS available as part of the command set of some early PICs. Microchip recommend that it should not be used since it has been deleted from the PIC16F84 and later chips. The same applies to the command OPTION. Neither of these commands will be discussed here. You will see the use of TRISA, TRISB and OPTION\_REG in this *Tutorial*, but the terms are used as Register file names, not as commands.

Where Special Function registers have had their functions equated to a name that is similar, henceforth the new name will be used. For example, Port B will be referred to as PORTB, Port A as PORTA and Status as STATUS. Additionally, in order to avoid repetition of comments made in earlier listings, from now on listing comments will not always be shown here for situations that have previously been discussed. The full listings, however, show comments where appropriate.

# PIN PROTECTION

It was said earlier that unused PIC pins should never be left as "floating" inputs. The easiest way to ensure that they are not is to set them as outputs and to set their output value to 0. This is why PORTA and TRISA conditions have been specified, even though PORTA is not actually used in program TK3TUT4.

# **BIT NAMES**

All the numerals to which names have been allocated so far have been related to file (register) byte addresses. It is equally possible to allocate names to particular bits in a file byte. This is especially useful when individual bits of particular files perform specific functions. Three examples are shown in Listing 4:

| С | EQU 0 |
|---|-------|
| W | EQU 0 |
| F | EQU 1 |

# BIT NAMES F AND W

We have already said that data can be routed either to files or retained in the Working register. A single bit code, either 0 or 1, determines which destination. This bit value statement is required following the comma used with some commands.

Everyday Practical Electronics, April 2003

For example, take the two similar commands RLF PORTB,0 and RLF PORTB,1, the command RLF (which is discussed in a moment) tells the PIC that the value within the file then stated (in this case the file is PORTB) is to be rotated left (multiplied by two). The result of this rotation can either be put back into PORTB, using the 1 suffix, or held in the Working register for further use, using the 0 suffix. If the Working register is chosen, the value in PORTB remains as it was.

Again for easy human understanding, it is more convenient to give a name to the different conditions than having to remember numbers. So the file destination 1 is called F for File, and the Working destination 0 is called W for Working. All very logical and clear! The two example commands thus become RLF PORTB,W and RLF PORTB,F.

# CARRY FLAG C

One bit of STATUS (see Table 4), bit 0, is the bit which indicates whether a Carry or a Borrow has occurred during some commands. (It is, incidentally, common to refer to such bits as being "flags": the flag is then said to be set or cleared by any action which affects it.) The Carry flag is frequently required to be read in most programs and it is convenient to also give it a name, in this case C, hence the setting-up statement:

# C EQU 0

The bit can be manipulated or tested by commands such as BCF STATUS,C or BTFSS STATUS,C (discussion of BTFSS comes in a jiffy or two).

Before going any further with the contents of Listing 4, load its code into the PIC (TK3TUT4.HEX). What you will see is that the eight individual l.e.d.s on PORTB are being turned on at the same time the preceding one is turned off. The movement will appear to be going from right to left, from bit 0 to bit 7 (LD0 to LD7), and restarting at bit 0.

There are several ways of doing this (and many reasons why you should need to). Two programming techniques are discussed here, the one in Listing 4, and then a much shorter one later in Listing 5. The one in Listing 4 demonstrates the use of the commands MOVLW, MOVWF, RLF, BTFSS, and how two loops can be "nested" and made dependent upon each other.

# COMMANDS RLF AND RRF

Many of you will be familiar with the electronic concept of shift register chips. Data can be loaded into the register either serially (bit entry) or in parallel (byte entry). The data can be shifted to the "left" or "right" in the chip, in response to a clock signal. The shifted data can then be made available either serially as bits, or in parallel as a byte. When data is shifted left and read as a byte (parallel output), each shift has the effect of multiplying the data by two. Shifting to the right divides it by two.

Take the 8-bit binary code 00000100 (decimal 4), for example. If this is shifted left by one place, the result is 00001000 (decimal 8). If the code had been shifted right by one place, the result would be 00000010 (decimal 2).

Most files within a PIC are capable of having their data shifted (rotated) to the left or to the right (although doing so on the Special Function Registers may sometimes produce unpredictable results). The two commands are RLF and RRF (Rotate Left File and Rotate Right File).

Both commands have to be followed by the file which is to have its data rotated, then a comma and then the destination, either F or W. For example: RLF PORTB,F or RLF PORTB,W. If the W destination is chosen, the original contents of the file remain intact (the result going into W); they are only changed if the F suffix is used, which causes the result to be placed back into the file, over-writing its previous value.

There are two problems associated with rotating a file's contents left or right. For the first, consider the situation when a file (for the sake of example, call it PORTB) contains a value such as 11010111 (decimal 215); there are many numbers that could illustrate the point about to be made. Suppose the rotate left command RLF PORTB,F is given, all bits are rotated left by one place. The value retained in PORTB becomes 10101110 (decimal 174) which is definitely not  $2 \times 215$ ; the original lefthand bit has vanished from this 8-bit byte – a 9-bit byte would be needed to show the correct answer.

# RIGHT AND CARRY

Alternatively, suppose the rotate right command RRF PORTB,F is given, all bits are rotated right by one place. The value retained in PORTB becomes 01101011 (decimal 107), which is definitely not 215/2; the original right-hand bit has vanished from this 8-bit byte.

In some cases, of course, the intention of rotating left or right may have nothing to do with multiplying a value by 2. It may be that we simply want to change the position of the bits for another purpose, such as changing the commands sent to the outside world to turn equipment on or off. In this case, the arithmetic accuracy of the rotate result would be immaterial.

The other problem (although it can be used beneficially) is that bits rotated out from either end of the byte are rotated into the Carry bit of STATUS. Simultaneously, the previous value held in the Carry bit is rotated into the byte at the other end.

Suppose that the Carry bit is initially zero. In the first RLF example above, the original value of 11010111 would be rotated left and the result would be correct as shown (10101110) because the 0 has come in to the right from the Carry bit. However, the last lefthand bit of the original value (which is a 1) would now be in the Carry bit.

Suppose then that another rotate left is made. The bits within PORTB would be rotated left but, at the same time, the Carry bit from the previous rotation would now be rotated into PORTB from the right. The value held in PORTB thus becomes 01011101 (decimal 93), and again the Carry bit now holds the 1 from PORTB bit 7. Therefore, the next rotation will result in an answer of 10111011 (decimal 187).

To avoid a set Carry bit (which retains the status last acquired anywhere in the program) being rotated automatically into a file byte from the other end, the Carry bit can be cleared by the command BCF STATUS.C prior to each rotate command, unless, of course you want a set Carry bit rotated into a byte.

Referring again to the display you see on the l.e.d.s at the moment, controlled by TK3TUT4, the Carry bit clearing technique is being used immediately prior to the RLF command. We shall show what happens if the Carry is not cleared when TK3TUT5 is viewed later.

# COMMAND MOVLW

In Listing 4 is the command MOVLW 1. The MOVLW command (MOVe Literal value into W) is the command which allows literal values (numbers) contained within the program itself to be moved (copied) into the Working register for further manipulation. The range of values is from 0 to 255, i.e. an 8-bit byte. Command MOVLW 1 instructs that the value of 1 is to be moved into W. Literal values may be expressed in decimal, hexadecimal or binary, e.g.:

# MOVLW 73 (decimal) MOVLW H'49' (hexadecimal) MOVLW B'01001001' (binary)

Literals may also be the address values of other files whose names have been specified at the head of the program, or they may be the values assigned to be represented by other words or letters. The following are all legal commands:

# MOVLW STATUS MOVLW PORTB MOVLW W MOVLW LOOP1

Respectively, the commands would move into W the address value of STATUS (which we have specified as 3), the address value of PORTB (6), the value assigned to be represented by W (0), the address within the program at which the command line prefaced by label LOOP1 resides (a value known only to the program – unless you examine the LST file).

An important point about any of the Move commands, such as MOVLW, MOVWF and MOVF is that the original value (source value) itself remains where it is and is unchanged. The value is simply "copied" into the destination specified. Having moved a literal value into W it can then be immediately moved into a specified file destination, or it can be used as part of a further manipulation.

# COMMAND MOVWF

Following the MOVLW I command in Listing 4 is the command MOVWF PORTB. Command MOVWF (MOVe W into File) simply copies the contents of the W register into the file specified, in this case PORTB. Apart from the destination statement, no commas or other statements are needed (or allowed) with this command. The MOVWF command is the only way in which full bytes of data can be copied from W into other destinations. As used in Listing 4, it is the value of I which is copied.

# COMMAND BTFSS

Another command we are introducing in Listing 4 is BTFSS, Bit Test File Skip if Set. What BTFSS does is to examine the status of the file bit specified in the remainder of the command (bit C of STATUS in this case: BTFSS STATUS,C).

The word Set now becomes the important one. The PIC is being asked to test if the bit specified is Set (i.e. is it logic 1?). There can only be one of two answers, either "yes" or "no". In programming (and digital electronics too) if the answer is "yes", then the answer is said to be "true". If the answer is "no", then the answer is said to be "false" (not true).

Now we come to a situation which some find difficult to grasp until they understand "what" happens when the validity of the question has been established. It's simple, though. once the facts are known!

The convention is that if a situation is "true" then it can be represented by logic 1, Conversely, if the situation is "false" it can be represented by logic 0. Logic 1 and logic 0 are, of course, the two states in which a binary bit can be. Hold this idea in your mind for a moment and consider the next fact.

We have shown that programs are stored as instructions in consecutive memory bytes. It has also been shown that these bytes are numbered from zero upwards (Listing 3A). Microcontrollers such as PICs keep track of which program byte number is currently being processed, and there is a counter which holds this information – the Program Counter (PCL, as it is named for the PIC, Program Counter Low). Unless told otherwise, when one instruction has been performed, the program counter is automatically incremented (a value of 1 added to it) and the next consecutive command is performed.

# **CHANGE OF ADDRESS**

The program address number held by the PCL can be changed, either when the instruction is one such as GOTO or CALL, or by the user telling it to add another literal value to itself. The next instruction performed is that at the address pointed to by the new value. It will be seen, then, that if the value of 0 is added to the PCL, the next instruction is simply the next one on. If, however, the value of 1 is added to the PCL, then the next consecutive instruction is bypassed (skipped) and the one beyond it is performed instead.

For example, if the program counter is at 52, then normally it will automatically add one to itself and the next instruction will be that at 53, and the one after that will be at 54, etc. If, somehow, we intervene and add 1 to the counter while it's still 52, the counter will become 53 but will still add its own value of 1 to itself, making 54. The program will thus jump straight from 52 to 54, omitting the instruction at 53. Should the value of 0 be added, then, of course, the program will go straight from 52 to 53.

Coming back to BTFSS, we know that the answer will be either 0 or 1. When the PIC performs the BTFSS command, the answer is automatically added to the PCL. Therefore, still assuming a PCL starting value of 52, if the answer is true (1), the PCL has 1 added to it and so the next instruction performed is that at 54, as above. If the answer is false (0), then zero is added to PCL and so the instruction at 53 is performed, again as above.

Look again at Listing 4 and the command BTFSS STATUS, C, i.e. we are checking if bit C of STATUS is set (true). If if is true that the bit is set, then the 1 of the truth answer is added to PCL and so the command GOTO LOOP2 is bypassed and that which says GOTO LOOP1 is performed. If STATUS bit C is not set (false) then the program simply takes GOTO LOOP2 as the next command because the 0 of the false answer is added to PCL. OK so far?

# COMMAND BTFSC

While this concept in still in your minds, let's look at the command which is the opposite of BTFSS, namely BTFSC (Bit Test File Skip if Clear). What this command does is to check if it is true that the bit being tested is clear (0). If it is true that the bit is clear, then the answer is 1. If it is false that the bit is clear (that the bit is not 0, but 1), then the answer is 0.

Let's see what happens in Listing 4 if we replace BTFSS by BTFSC. The command BTFSC STATUS,C tests the C bit to find out if it is true that it is clear. If it is true, 1 is added to PCL and command GOTO LOOP1 is performed. If it is false that bit C is clear, then 0 is added to PCL and so GOTO LOOP2 is performed.

We have, perhaps, somewhat laboured this explanation, but the concept of bit testing and the resulting action is one which causes some people problems, especially when testing for a bit being clear.

Why, they ask, is it that the answer is 1 if the tested bit is zero? Why does 1 equal 0? It doesn't, what you are looking for is the truthful answer to the question posed. Think about the question, think about the answer to it.

It is an important concept to grasp, and there are other situations where it occurs: when testing the Digit Carry and Zero flags of the STATUS register (bits 1 and 2, respectively). We shall encounter those situations in Tutorials 5 and 7.

# LISTING 4 AGAIN

What you see the program of Listing 4 doing is the simple action of repeatedly "moving" an l.e.d. from right to left. There are only seven commands involved, yet, as witnessed by the length of discussion so far, there are several important commands and their concepts to be fully understood.

Let's relate those commands in simple terms to what is happening in the program.

First, at label LOOP1 the value of 1 is moved into W, this is then moved into PORTB, setting its bit 0 to 1 and clearing bits 1 to 7. As a result, the first l.e.d. at the right is turned on (LD0) and the others (LD1 to LD7) are turned off. In binary, PORTB's value is now 00000001.

Next, the Carry bit of STATUS is cleared to prevent it from interfering with the results of the rotate-left command that follows at label LOOP2 (as discussed earlier). You will see that this command is RLF PORTB.F. The F suffix means that the result of the rotation is retained in PORTB, and the contents of PORTB will have shifted so that the second l.e.d. (LD1) has come on because the 1 previously set by the MOVWF command has shifted from PORTB's bit 0 to its bit 1. Since the Carry bit was previously cleared, 0 is moved into PORTB bit 0, turning off l.e.d. LD0. The binary value has become 00000010.

Now the value of the Carry bit in STATUS is checked to see if a 1 has been shifted out from PORTB bit 7. In fact, it cannot have occurred yet since it takes eight shifts to bring the 1 from the right and into Carry. However, the PIC is not aware of that fact, so the Carry bit has to be checked following each shift left.

If the Carry bit is not yet set, the command GOTO LOOP2 is performed, the program jumps back to that stated position and the RLF command is again actioned. As a result the third l.e.d. (LD2) will come on and the second l.e.d. (LD1) will go out, binary 00000100.

Eventually, after eight shifts, the 1 will have shifted through all eight bits of PORTB and into the Carry bit. At this point, there will be no bits set in PORTB, and so no 1.e.d.s will be on. Now, on the test for the Carry bit being set, the answer will be true, command GOTO LOOP2 will be bypassed and the command GOTO LOOP1 will be performed, the program jumping to that label. The whole sequence then recommences by a 1 again being loaded into PORTB bit 0. As written, the program will repeat until the PIC is switched off or the Reset switch is used.

# **EXERCISE** 4

4.1. What do you think will be the l.e.d. display sequence if another value is loaded into PORTB via the MOVLW command? Try any multiple of 2; then try any value that has more than one bit set, using the binary format, e.g. B'01001100'.

4.2. Also see what happens if the command RRF PORTB,F is used instead of RLF PORTB,F. What do you think will happen if you replace PORTB,F by PORTB,W? Then see what happens if BTFSC is used instead of BTFSS? (It is a common mistake to use the wrong command in this sort of situation.) Now swap the two commands GOTO LOOP2 and GOTO LOOP1.

4.3. Just out of interest, also try deleting the command BCF STATUS.C (just put a semicolon in front of it).

# A SIMPLER ROTATION

Load TK3TUT5.HEX – it will be seen to be shifting the l.e.d. display to the left, as occurred when TK3TUT4.ASM was first run as TK3TUT4.HEX (before you started changing it – although, hopefully, you saved each variant under a different name).

You should notice that TK3TUT5 is running a bit faster than TK3TUT4 did. This is

# LISTING 5 - PROGRAM TK3TUT5

; TK3TUT5.ASM

; Showing how Carry bit rotates into register

#DEFINE BANK0 BCF STATUS,5 #DEFINE BANK1 BSF STATUS,5

| STATUS<br>TRISA<br>PORTA<br>TRISB | EQU 3<br>EQU 5<br>EQU 5<br>EQU 6 |
|-----------------------------------|----------------------------------|
| PORTB                             | DQU 6                            |
| W                                 | EQU 0                            |
| F                                 | EQU I                            |
| C                                 | EQU 0                            |
|                                   | (ORG0 TO BANK0 as previously)    |
|                                   | BSF STATUS,C                     |
| LOOP                              | RLF PORTB,F                      |
|                                   | GOTO LOOP                        |
|                                   | END                              |

because there are now fewer commands to process for the same result. Simplicity of code usually makes for faster processing speeds (or, rather, the fewer commands that need to be processed to perform a particular function, will result in a faster processing speed). Look at Listing 5 and you will see how few commands there are in the loop, just two. Let's examine the program flow.

In the full listing everything up to the statement BANK0 is the same as in TK3TUT4. Then advantage is taken of the fact that a set Carry bit will be shifted into a file when it is rotated left or right; the command BSF STATUS,C is given before the loop, so setting the Carry bit. Now when PORTB is rotated left with the command RLF PORTB,F, the Carry bit comes straight into PORTB bit 0, turning on l.e.d. LD0. Simultaneously, the Carry bit is cleared (remember why?).

The next command is GOTO LOOP, which the program does, again to rotate PORTB, causing LD1 to come on and LD0 to go out. For eight rotations left, the Carry bit remains clear, then on the ninth rotation the original 1 that has traversed PORTB will drop into the Carry bit, to be rotated back into PORTB on the next rotation. And so it goes on, indefinitely.

There are numerous situations in which rotation occurs and when the setting of the Carry bit is desirable. In this way, several files can be coupled as a very long shift register, e.g.:

BSF STATUS,C RLF FILE1,F RLF FILE2,F etc. to

**RLF FILE15,F** 



4.4. What happens if you add another RLF PORTB,F after the first? And if you add a third RLF PORTB,F?

4.5. What happens if you substitute a W for the F in one of the statements?

4.6. What happens if you amend the program to work with PORTA (changing the l.e.d. connections again) – why does the sequence not repeat with the Carry bit rotating back into PORTA? (What is different about PORTA and PORTB?)

# **TUTORIAL 5** CONCEPTS EXAMINED

STATUS bit 2 Zero flag

Bit code Z Command MOVF

# **CONNECTIONS NEEDED**

All Port B to all l.e.d.s. Capacitor C7 as  $l\mu F$ Preset VR1 set to minimum resistance (fully clockwise)

It is appropriate at this moment to introduce a command allied to the Carry bit tests, testing the Zero flag bit of the STATUS register. This is bit 2 and in the heading of program TK3TUT6, shown in Listing 6, the letter Z has been equated to it:

World Radio History

EQU 2

LISTING 6 - PROGRAM TK3TUT6 ; TK3TUT6.ASM ; Using RRF and Z, Status bit 2 ; Zero flag use, Command MOVF (Definitions, through to BANKO as previously) LOOP1 MOVLW B'10000000' MOVWF PORTB BCF STATUS,C LOOP2 RRF PORTB,F MOVF PORTB,F **BTFSS STATUS.Z** GOTO LOOP2 GOTO LOOPI END

The two opposite commands for zero testing are BTFSS STATUS,Z and BTFSC STATUS,Z, identical to the Carry checking commands except for the change of final letter.

We also take the opportunity to formally demonstrate command RRF (Rotate Right File). It was described in Tutorial 4, but not shown. You probably used it, though, when experimenting with Exercise 4. Thirdly, the command MOVF is introduced and demonstrated. Run TK3TUT6.HEX and refer to Listing 6.

The l.e.d. display controlled under TK3TUT6 should be seen to be rotating right, but otherwise the display repetition should be as seen in TK3TUT4 and TK3TUT5. The program opens up with the necessary initialisation commands. The command at LOOP1 is then seen to be MOVLW B'10000000' instead of the previous MOVLW 1. The set bit (1) is now at the left of the byte, instead of at the right (00000001).

This is moved into PORTB and the Carry bit is cleared, both commands as in Listing 4. At LQOP2, command RRF PORTB,F now replaces RLF PORTB,F, instructing the program to rotate to the right, the 1 moving progressively from bit 7 to bit 0 and then into the Carry bit. Next comes MOVF PORTB,F. Let's examine it.

# COMMAND MOVF

Whereas MOVLW means moving a literal value into W, MOVF means MOVe File value. The file (PORTB in this case) is named following the command, but the command itself does not say where the value is to be moved (unlike MOVLW, where W as the destination is included in the command). The destination is stated by adding a comma after the file name and then adding either W or F, e.g.:

# MOVF PORTB,W or MOVF PORTB,F

Normally, the command would be used with W, so that the contents of the file are brought into W for presumed further use. At first, then, the concept of using F as the destination seems strange. Why move the file value back into the file without the value having undergone some sort of manipulation?

The reason is that many commands automatically affect various flags in the STATUS register (see Tables 1 and 4), setting or clearing them as appropriate. We have already

Z

seen the Carry flag being affected by RLF and RRF, but the Zero flag is not affected by these two commands, so a different technique has to be used to check for zero.

When command MOVF is performed, irrespective of the W or F destination, the Zero flag is affected. It is set if the file value is zero, cleared if the file value is greater than zero. So, if we wish to know whether or not the file value is zero, we can use the MOVF command to affect the zero flag, and do so without changing the file value. It is also significant that the contents of the W register are not affected when using the F destination and can therefore be used elsewhere if needed following the result of the zero check.

That is what is happening in Listing 6, moving F back into F to affect the Z flag, which is about to be tested in the next command, BTFSS STATUS,Z. What is being looked for is PORTB's value becoming zero after the 1 has exited from the right of the file (from bit 0).

The logic of BTFSS STATUS,Z is the same as that for the Carry flag. We are looking for the truthful answer to a question, in this case is it true (1) that the Zero flag is set (1)? The answer will only be true if the file value is zero (0) – another of those concepts which some people may find difficult to comprehend, a 1 being used to mean the presence of 0.

If the file value is greater than zero, i.e. does not equal 0, then the answer is false (0) and so the Zero flag is cleared (0). As with Carry testing, the result of the Zero test (1 or 0) is added to the program counter (PCL) and, depending on the result, either GOTO LOOP2 (Z = 0) or GOTO LOOP1 (Z = 1) is the command actioned. Consequently, LOOP2 commands will be cycled through eight times before a jump is again made to LOOP1.

# **EXERCISE 5**

5.1. Prove that the Zero flag is affected by the command MOVF PORTB, W as well as MOVF PORTB, F (the proof is that the rotation is the same as before).

5.2. What happens if the B'10000000' of command MOVLW B'10000000' is replaced by another number? Experiment with different values.

# **TUTORIAL 6** CONCEPTS EXAMINED

Command INCF Command DECF Command INCFSZ Command DECFSZ Counting upwards (incrementing) Counting downwards (decrementing) Use of a file as a counter

# **CONNECTIONS NEEDED**

All Port B to all l.e.d.s. Capacitor C7 as  $1\mu$ F Preset VR1 set to minimum resistance (fully clockwise)

Load TK3TUT7.HEX and refer to Listing 7.

This first thing to notice in Listing 7 is that a new name, COUNT, has been added. It has been equated in the full listing as:

# COUNT EQU H'20'

LISTING 7 – PROGRAM TK3TUT7 BEGIN CLRF COUNT LOOP1 MOVF COUNT,W MOVWF PORTB INCFSZ COUNT,F GOTO LOOP1 LOOP2 MOVF COUNT,W MOVWF PORTB DECFSZ COUNT,F GOTO LOOP2 GOTO LOOP1

This represents the first example of the use of an "ordinary" file (as opposed to a Special Register File). Such files are used for temporarily storing data values while the program is being run. In the PIC16F84 the file addresses that can be used for this purpose are held in Bank 0 between H'OC' and H'2F'.

In this program we could have actually placed COUNT at location H'OC' instead of H'20', but have used the later address because that is the first location available in many other PIC families, such as the PIC16F87x and PIC16F62x.

There are now two new commands illustrated in TK3TUT7, INCFSZ (INCrement File Skip if Zero) and DECFSZ (DECrement File Skip if Zero). Two allied commands, INCF (INCrement File) and DECF (DECrement File), will also be examined. The ability to increment (add one to) a value, or decrement it (subtract one from) has wide benefits in programming. Two such instances are keeping track of events through the use of counters, and of changing the values of flag bits (when in bit 0).

# COMMANDS INCF AND DECF

The concept of commands INCF and DECF are extremely easy to follow. The first simply adds 1 to a file value, the other simply deducts 1 from a file value. If the file value is 255 (11111111 binary) when INCF is called, the value rolls over to zero. If the file value is zero when DECF is called, the value rolls over to 255. Whenever the result of INCF or DECF is cleared. Testing of the Zero flag can be performed using BTFSS or BTFSC as discussed in Tutorial 5.

Taking PORTB again as the example file, the command formats are INCF PORTB,W or INCF PORTB,F, and DECF PORTB,W or DECF PORTB,F. As previously discussed, the result of either command with a W suffix is that the new value is held in W, the file itself remaining unchanged. Conversely, the F suffix returns the new value to the file stated. Both F and W suffixes affect the Zero flag response. (Table 1 shows the flags affected by any command.)

# COMMANDS INCFSZ AND DECFSZ

There are two commands which, respectively, can replace the INCF and DECF commands and which automatically test the Zero flag, taking the appropriate route depending on the truth of the answer. These commands are INCFSZ and DECFSZ, as defined at the start of this section. Using PORTB as the example file, the command formats are INCFSZ PORTB,W or INCFSZ PORTB,F and DECFSZ PORTB,W or DECFSZ PORTB,F. If the result of any of these commands is zero, the Zero flag is automatically set, otherwise the Zero flag is cleared. The status of the flag determines the program routing in the same way as if the flag had been tested using BTFSS STATUS,Z or BTFSC STATUS,Z.

# COUNTING UP AND DOWN

Listing 7 illustrates two loops, one counting up, the other down, alternating between the two after each 256 steps. INCFSZ is used in the first, DECFSZ in the second. Before entering the loops, at the label BEGIN the counter (COUNT) is cleared. Then at LOOP1 the command MOVF COUNT,W is given, followed by MOVWF PORTB.

You should now recognise what the actions do: they cause the value of COUNT to be output to PORTB. Next, the command INCFSZ COUNT, F is given, adding 1 to the value of COUNT, simultaneously checking if it has reached zero. An answer of not-zero (Z = 0) causes command GOTO LOOP1 to be performed.

Eventually, when COUNT has rolled over to zero, after 256 increments, GOTO LOOP1 is skipped (bypassed) and LOOP2 is entered where the command MOVF COUNT,W is performed, followed by MOVWF PORTB. These two lines are repeats of those at the start of LOOP1. We shall see later how duplicated lines of code can be avoided by using the code once in a sub-routine, calling it from any other routine that we wish.

Next, DECFSZ COUNT, F is performed, decrementing COUNT from the entry value of zero. COUNT thus rolls back to 255. Simultaneously, the command checks if COUNT has reached zero. If it has not, GOTO LOOP2 is performed. When COUNT has decremented to zero, command GOTO LOOP1 is performed and the cycle restarts, and so on.

It will be spotted that the use of a separate counter is not actually required in this example. We could increment or decrement the value of PORTB directly, but we are using COUNT instead to illustrate the use of a separate file to store data. We might, for example, want to increment COUNT, and then go off and do some other processing using COUNT's value, outputting that answer to PORTB instead.

# **EXERCISE 6**

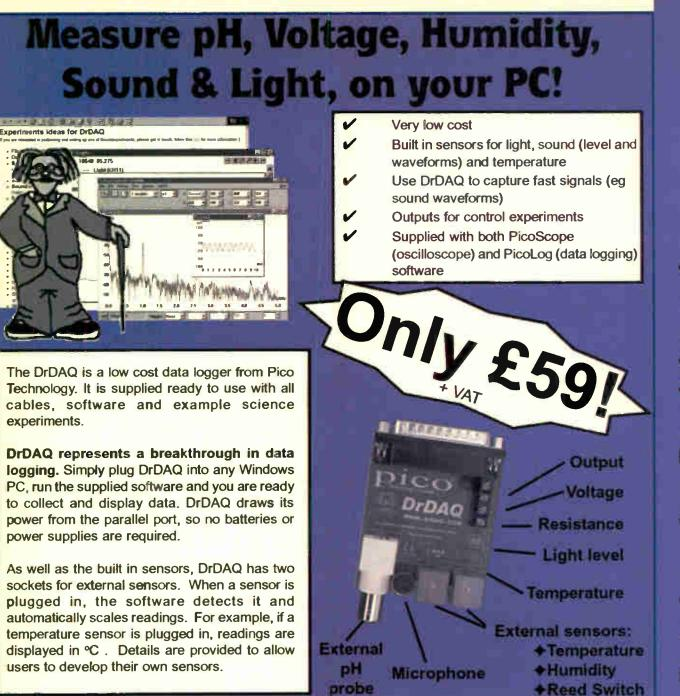
6.1. If you were to use INCF and DECF instead of INCFSZ and DECFSZ, what would be the necessary changes to the program?

6.2. What extra commands would be needed to start each loop with a non-zero value, while still counting until zero occurs?

6.3. What would happen if you had erroneously used W instead of F in one or other of the INC/DEC statements?

# NEXT MONTH

In Part Two we show how to use switches, generate sound, perform timing, use 7-segment l.e.d. and alphanumeric l.c.d. displays, and have more fun with our command performance!



To order the DrDAQ please choose one of the following options:

- i) Visit our web site and place an order over the Internet,
  - ii) Place an order over the phone by ringing the number below, or,
  - iii) Fill out the order form and either fax it, or post it back to Pico Technology.

| DrD      | AQ Order For                                                       | m:            |       |   | Name<br>Address            |          |                            |
|----------|--------------------------------------------------------------------|---------------|-------|---|----------------------------|----------|----------------------------|
| Quantity | Package<br>DrDAQ + Software                                        | Price inc VAT | Total | 1 | Address                    |          |                            |
|          | DrDAQ + 2 Temp<br>Sensors                                          | £92.85        |       |   | Post code<br>Phone         |          |                            |
|          | DrDAQ + 2 Temp, pH<br>Electrode, Hunidity +<br>Reed Switch Sensors | £175.08       |       |   | Credit Card<br>Card Number | Visa / I | Vastercard / Switch / Amex |
|          | Delivery                                                           | £4.11         | £4.11 |   | Expiry Date                | 1        | Start Date & or Issue No.  |
|          |                                                                    | Grand Total   | £     |   | Cheque with order          | D        |                            |

Pico Technology Ltd, The Mill House, Cambridge Street, St Neots, Cambridgeshire. PE19 1QB Tel: 01480 396395, Fax: 01480 396296, E-mail: post@picotech.com, Web: www.drdaq.com

World Radio History

# EPE PIC RESOURCES **CD-ROM**

# A companion to the EPE PIC **Tutorial V2 series of Supplements** ONLY (EPE April, May, June 2003)

# **Contains the following Tutorial-related** software and texts:

- EPE PIC Tutorial V2 complete demonstration software, John Becker, April, May, June '03
- PIC Toolkit Mk3 (TK3 hardware construction details), John Becker, Oct '01
- PIC Toolkit TK3 for Windows (software details), John Becker, Nov '01

Plus these useful texts to help you get the most out of your PIC programming:

- How to Use Intelligent L.C.D.s, Julyan Ilett, Feb/Mar '97
- PIC16F87x Microcontrollers (Review), John Becker, April '99
- PIC16F87x Mini Tutorial, John Becker, Oct '99
- Using PICs and Keypads, John Becker, Jan '01
- How to Use Graphics L.C.D.s with PICs, John Becker, Feb '01
- PIC16F87x Extended Memory (how to use it), John Becker, June '01
- PIC to Printer Interfacing (dot-matrix), John Becker, July '01
- PIC Magick Musick (use of 40kHz transducers), John Becker, Jan '02
- Programming PIC Interrupts, Malcolm Wiles, Mar/Apr '02
- Using the PIC's PCLATH Command, John Waller, July '02
- EPE StyloPIC (precision tuning musical notes), John Becker, July '02
- Using Square Roots with PICs, Peter Hemsley, Aug '02
- Using TK3 with Windows XP and 2000, Mark Jones, Oct '02
- PIC Macros and Computed GOTOs, Malcolm Wiles. Jan '03
- Asynchronous Serial Communications (RS-232), John Waller, unpublished
- Using I<sup>2</sup>C Facilities in the PIC16F877, John Waller, unpublished
- Using Serial EEPROMs, Gary Moulton, unpublished
- Additional text for EPE PIC Tutorial V2. John Becker, unpublished

NOTE: The PDF files on this CD-ROM are suitable to use on any PC with a CD-ROM drive. They require Adobe Acrobat Reader - included on the CD-ROM

# **PIC RESOURCES** C Wimborne Publishing Ltd 2003 w.epemag wimborne.co.uk E14.45 VAT and P&P

PRACTICAL

This CD ROM

requires Adobe Acrobat

Reader

Acrobat Reader v5.05

is included

on the CD-ROM.

INCLUDING

12(0) 1 (55

The software

should auto-run.

If not, double-click

on: My Computer,

your CD drive and

then on the file

index.pdf

Order on-line from www.epemag.wimborne.co.uk/shopdoor.htm or www.epemag.com (USA \$ prices) or by Phone, Fax, Email or Post.

# EPE PIC RESOURCES CD-ROM **ORDER FORM**

| Please send me (quantity) EPE PIC RESOURCES CD-ROM                                                                                                                 |
|--------------------------------------------------------------------------------------------------------------------------------------------------------------------|
| Price £14.45 each - includes postage to anywhere in the world.                                                                                                     |
| Name                                                                                                                                                               |
| Address                                                                                                                                                            |
|                                                                                                                                                                    |
|                                                                                                                                                                    |
| Post Code                                                                                                                                                          |
| $\Box$ I enclose cheque/P.O./bank draft to the value of £                                                                                                          |
| Please charge my Visa/Mastercard/Amex/Diners Club/Switch                                                                                                           |
| £                                                                                                                                                                  |
| Card No.                                                                                                                                                           |
| Card Security Code (The last 3 digits on or just under<br>the signature strip)                                                                                     |
| Expiry Date                                                                                                                                                        |
| SEND TO: Everyday Practical Electronics,<br>Wimborne Publishing Ltd.,<br>408 Wimborne Road East, Ferndown, Dorset BH22 9ND.<br>Tel: 01202 872872 Eav: 01202 874562 |

Tel: 01202 873872. Fax: 01202 874562 Email: orders@epemag.wimborne.co.uk Payments must be by card or in £ Sterling - cheque or bank draft drawn on a UK bank. Normally supplied within seven days of receipt of order. Send a copy of this form, or order by letter if you do not wish to cut your issue.

# **BECOME A PIC WIZARD WITH THE HELP OF EPE!**

World Radio History



Email: john.becker@epemag.wimborne.co.uk John Becker addresses some of the general points readers have raised. Have you anything interesting to say? Drop us a line!

All letters quoted here have previously been replied to directly.

# ★ LETTER OF THE MONTH ★

# WIND SPEED METER

Dear EPE,

I greatly appreciate John Becker's Windspeed Meter article in the Jan '03 issue. Some time back, as the first step in designing an autonomous house for a difficult site (north slope, coastal Donegal), I thought that a year of local weather data would be useful. The suite of parameters I wanted is much like John's Weather Centre he's doing (but no soil moisture: there's standing water on 30° slopes during the two-week dry spell in August).

I designed an ultrasonic anemometer at the mathematical level, persuading myself that I could obtain 0·1m/s and 1° angular resolution. But our electronics lab, having been obliterated in favour of administrative offices, made no effort at construction. My current thinking favours triangular sensor placement, as in some commercial anemometers.

Creagh House (near Ballinrobe) occupied a third of an acre when it was built in 1870, but half of it burned down in 1930, and the remainder was last used as a research station by the Forestry Dept., ca. 1980. Clearing out a back room over a weekend, I came a cross a vintage cup anemometer painted in battleship grey, suitable for driving a speedometer cable down to the ground floor (or bridge, depending). With a bit of elbow grease it has become found art in glearning copper, brass and bronze. Lovely device!

For remote data collection I have an Onset 4-input Hobo data logger, currently gathering only indoor and outdoor temperature, with a Motorola MPX4115AP barometer waiting in the wings. I still need an RH sensor – although 100% is not a bad estimate at any given time. Onset sells a "data shuttle" which carries data back to my Macintoshes, and offers free Boxcar software to process it. I then appropriate the data arrays for my own analysis and, eventually, house-management program.

The question of remote rainfall measurement with no moving parts is challenging! I belong to Nat. Uni. Ireland Galway's Environmental

# DUCK OR GROUSE

Dear EPE,

Recently I read your Feb '01 Supplement on Using Graphics LCD Displays. The information that you have provided is excellent.

I have tried your code on a Toshiba GLCD, model TLX-1013-E0. This is slightly bigger compared to the PG12864 you used. Its resolution is 160 by 128 pixels, and it is also controlled by the T6963C. Your Demos work well on this I.c.d., except for Demo 8, which I could not get to work because I do not know how to include the DUCK08.MSG file using my Microchip PICStart Plus programmer. Please could you kindly advise.

For your information, the TLX-1013-E0 datasheet can be download from the Internet. I keyed in Toshiba, LCD, TLX in the Yahoo search engine which led me to the datasheet. The pins layout is slightly different from the

Everyday Practical Electronics, April 2003

Change Institute, and we discuss such things carpooling to work. One approach contemplates a V-weir in the roof-drain, sensed by a capacitive level sensor – but there's the problem of compatibility with a system that collects data at prescribed times and turns on its sensors 15ms before reading them.

Onset's approach to rainfall is a separate event logger, www.onsetcomp.com/ Products/3648\_event.html, which records times from a tipping bucket. I will be very interested to see what John comes up with! (I see that Onset now sell a small weather station with cup anemometer and tipping bucket that runs for a year on four AA cells.)

As an American, I was impressed by the number of ads for prototyping boards in *EPE*, but disappointed to discover that they invariably talk to computers that I haven't touched for 20-odd years, in a language of no distinction at all. Nothing for Macs in Forth! Bizarre! (I disliked Bill Gates and his work by 1978, and have used nothing of his since. One benefit has been complete freedom from viruses; another is working software.)

Keep up the good work.

# Ferren MacIntyre, via email

Hi again Ferren, many thanks for your interesting comments (and for the personal emails we exchanged!).

I'm not sure my maths is up to doing triangulated wind speed sensing, but it's an interesting thought. I'm using 4-quadrant sensing. Rain I'm intending to sense ultrasonically as well, probably a mixture of phase shift of the Ux signal and distance sensing, in relation to the surface of water in an open container. My intention is to have no moving parts whatsoever in this design. I've done mechanical weather designs in the past and now want to move on!

We principally support Gate's products as most readers have them, but we do periodically get yells of "Bill's broken my Windows again"!

PG12864. Furthermore, the contrast pin for TLX-1013-E0 needs about -7.5V for its display contrast setting.

Using your code directly on the TLX-1013-E0, it displays only on the upper half screen, with garbage being displayed on the lower half. The lower half screen's start address is at H8000 and the garbage can be easily cleared by your Clear routine set for this address.

### Tan Lawrence, via email

I am not familiar with PICstart, Lawrence, and cannot offer you a positive opinion. However, it seems likely that it can accept data statements within ASM files for direct loading into the PIC's Data EEPROM when the main program is downloaded into the PIC. If so, you could enter the Duck data as such statements. Have a chat with Microchip via www. microchip.com, or your PICstart's suppliers.

WIN A DIGITAL MULTIMETER

A 3<sup>1</sup>/<sub>2</sub> digit pocket-sized l.c.d. multimeter which measures a.c. and d.c. voltage, d.c. current and resistance. It can also test diodes and bipolar transistors.

Every month we will give a Digital Multimeter to the author of the best Readout letter.



# INTERFERENCE

Dear EPE,

Regarding the *News* item about Tetra safety (Mar '03) – it is about time the makers of medical equipment, etc. got their act together. Surely they must realise that they live in the real world where spurious radiation leaks out and always will. Mobile communications equipment are a fact of life, but as usual, elementary screening precautions go out of the window in favour of cost reduction.

For example, a large London research hospital enclosed an operating theatre with chicken wire thinking it would suppress interference. It didn't, especially as there were no signal filters in the various service lines in and out, also the doors were just wood. Proof of the pudding is, if a radio works inside a room it is not screened.

Here are some instances of manufacturing stupidity: Large CCTV cameras were letting interference in because the metal lens assembly was separated from the screened box by a layer of paint. Scrape off the paint and let the lens case bind to the metal and problem solved. Hi-fi gear that just needed a tiny capacitor across the input amplifier lead to stop it pretending it was a wide band amplifier and picking up all that was there.

Some years ago an American pressure group showed a plan of cancer deaths along a microwave link path. Anybody who knows even a little bit about aerials knows that several radiation side lobes exist, yet there were no cancers marked except in the straight line between A and B. Called selective reporting I believe.

Then you see staff with mobile phones, pagers and even old fashioned walkie talkies, and ambulances outside the accident and emergency dept with powerful transmitters reporting back to base, one wonders if the whole question is not a tiny bit hyped up.

I used to be involved in the design of screened rooms and the boss wrote a book about screening problems and solutions. First line was, you can suppress anything if you have a big enough hammer. G.S.Chatley, via email

The jury seems to be still out on all of this G.S. But even if it does come out against any form of electromagentic radiation, on the basis that it is injurious to health, could society accept and implement its judgement? Society would crash if it did. The best we can do is limit our exposure to such radiations. I for one do not wish to have a transmitter next to my brain for any longer than is necessary and only use a mobile phone when essential. It grieves me to see them in such widespread constant use, especially next to the brains of young children.

On a more mundane level, when I was still in film making, one of the recording theatres I used had problems with radio taxi transmissions breaking into the amplifier circuits. Chicken wire did solve that one, but the entire building had to be enclosed.

# SERIAL EEPROM USE

Reader Gary Moulton has kindly presented us with a software discussion, complete with example program listing, about using serial EEPROM chips with PICs. This has been placed on our FTP site in the PIC Tricks sub-folder of the main PICs folder, under the title Using Serial EEPROMS.

Many thanks Gary, your gift is appreciated.

# P.C.B. CAD

Dear EPE,

It seems a long time since there was a review of p.c.b. layout software in *EPE*. I haven't found it that easy to find simple, cheap, hobbyist shareware stuff by searching the web. Most trawls I try throw up heavyweight professional CAD/CAM packages which do schematic capture, multiple layers, autorouting, gerber output, and have price tags to match.

I currently use a particular p.c.b. CAD package that I bought some years ago. I've been reasonably satisfied with this software – it does most things I need it to – but the PC I run it on is beginning to show its age now. It's slow by today's standards, about one time out of three it fails to boot properly, and the incidence of funny crashes and blue screens is increasing. I fear that before too long I'm going to have to face up to the issue of replacing it, before it becomes impossible to buy PCs with serial and parallel ports on them at all.

I'm dreading this because I'm going to have to make decisions like whether to stick with Win98SE, which I run now and know fairly well despite all its shortcomings. If I do that all my existing stuff should run OK, but I'll be increasingly cut off from newer apps and interfaces that will increasingly tend to be written only for XP. Or I could change to 2000 or (heaven forbid) XP. For better or worse these are the way forward and I probably can't resist progress forever. But I'll no doubt have trouble getting some of my existing old and well-loved programs to run on a new PC, including my p.c.b. layout program. Hence I'm wondering about possible p.c.b. CAD replacements.

Maybe it would be a topic one of your regular authors might like to look at sometime.

Malc Wiles, via email

Hi Malc, I know this is something we have discussed in private emails, but readers could be interested in a summary of the discussion.

You've hit on a bit of a thorny problem. Everyone who's into writing for EPE will already have their own favourite p.c.b. CAD. The research time for other packages would not really be viable for them to do reviews of the various options available.

The best advice we feel we can currently offer readers is that they obtain the free demos from those who do p.c.b. CAD and judge for themselves. It is acknowledged, though, that information about what to look out for in such packages would be highly beneficial to those who have not yet got into p.c.b. design software. Maybe this is an area that we could cover in general terms sometime. Thanks for the suggestion.

# BLOWING IN THE WIND Dear EPE.

I've read John Becker's *Wind Tunnel* article (Feb '03) as I was interested to know how he was going to control the speed of an induction motor. Not a trivial task, as he has found.

I am hardly surprised by his findings of motor characteristics at different frequencies. As most people know, mains a.c. motors are designed to run at 50Hz (or 60Hz). Below this frequency the inductive reactance of the winding gets less and less so leading to a rapid increase in current, largely limited by the d.c. resistance of the winding. Above 50Hz the inductance of the winding plays a greater and greater role in limiting the maximum current and hence maximum torque available, this coupled with increasing iron losses is why the speed actually reduces as the frequency increases above 100Hz.

Three-phase motor speed controllers (known as frequency inverters) vary the output voltage as well as the frequency and for fans the output would be set to the square law voltage/frequency curve. One of these units would actually drive a single phase induction motor of this type, but at a trade price of around  $\pounds 100$  for the smallest of them it is obviously far too expensive for this application.

An alternative driver could be based on something similar to Thomas Scarborough's excellent World Lamp design (Jun '02) in which the pulse width could be made to vary with the frequency. The output waveform would be far from ideal but I see no reason why it should not work successfully, the output of smaller commercial three-phase drivers is only a very crude sine wave.

> Peter Hemsley, via email

That's interesting, Peter. I was dipping into areas unknown with the motor and was surprised at its behaviour, but assumed that torque came into it. The technique was found to be quite satisfactory for what I wanted of the tunnel.

# TOUCH LAMPS

Dear EPE,

I am currently studying my A levels at Tring School in Hertfordshire. One of the subjects that I am studying is Design and Technology. My project this term is low voltage lighting and I have to research low voltage lights which will help a person work on a desk. One specific design idea that has caught my eye is touch lamps. I have searched for a long time on the internet and in electronic books and magazines for circuits.

Do you have a circuit which would make a touch lamp work? If you do, please could you email the circuit to me.

# Richard Lear, via email

There are two recent designs that might interest you, Richard, one is the Touch Switch of September '01, although it does not control a mains lamp. The other is the Time Delay Touch Switch of January '02.

I hope that your teacher has impressed on you that mains powered circuits are potentially lethal and that until you are suitably experienced, you should only construct them under the supervision of someone who is qualified to handle such circuits.

It regretted, though, that even when we have information available we can never offer to send it by email. There is always a charge made for Back Issues and photocopies, and these can only be sent by post. Prices are stated on the Back Issues page each month. Alternatively you can download recent issues for \$5 (US) from our Online website.

# **REAL TIME CLOCKS**

Dear EPE,

Reader Andrew Jarvis asked in *Readout* Jan '03 about power saving and PIC clocks. When I was experimenting with your *PIC World Clock* (Aug '02). I found an old MT48T02B "timekeeper" RAM chip in my component drawer (Maplin's code DC01B). This could provide the answer to Andrew's problem. This RAM chip has an onboard clock, taking up the last eight bytes of its 2048 byte capacity. It will provide time keeping in years, months, days, hours, mins and secs in BCD format, accuracy  $\pm 1$  sec per month. The chip has onboard lithium battery back-up for approximately ten years, so should only be a maximum of two minutes out!

If Andrew were to use a transistor as a switch in the circuit's power line and held its base on with a spare PIC I/O port, a simple timing routine could turn off the whole circuit (a sort of PIC suicide switch!) – no power drain on the main battery and clock functionality carries on. A pushbutton "starter" on the transistor's base would boot the lot up again. With nearly 2K of RAM left. recordings could be made of any data wanted just before the "kill".

As is life, though, you don't get something for nothing. On-state power consumption goes up, as does the cost!

Graham Card, via email

Hi again Graham, thanks for the info, which I sent on to Andrew when I received your email.

# WELL SCORED!

Dear EPE,

Many years ago, longer than I care to think about, I transferred from what used to be *Practical Wireless* to *EPE*, buying copy number one. I pursued the hobby, building all kinds of interesting constructional projects, including the first ever *Teach In* that launched me on to my career in a branch of electronics. My hobby became my job. so somewhere along the way I am afraid I no longer did my projects or, to my regret, read the magazine.

Having lost the art of doing Project Construction now that I am retired, and needing some construction knowledge, I searched the bookstall looking for *EPE*, and I was just thrilled to find it, and that you have looked after it wonderfully well, it's just as I left it. You now have an old (old) reader back.

I am hoping that you or your contributors may be able to help. I run a quiz, and would like to make a score display that could be advanced by increments of 1 or reduced by 1 (to overcome any mistakes). I had in mind a 7-segment display possibly about 50mm high that would count to 99. Any offers?

### John Reynolds, Peterborough. via email

Welcome back John! I too am fascinated by electronics and many years ago had to make the choice about whether or not to make my hobby my job – well, you know the answer!

Your idea should not be difficult to implement, although I can't offer to design one for you, but by quoting your letter here it might inspire a reader to do so and offer it to us.

**BABEL FISH?** 

Dear EPE,

I am a student and looking for a Sonar Fish Finder circuit to construct as my project. Can you help?

Kyaw Swa Thant, via email

I replied direct saying we had not done anything like this and suggested Kyaw asked his question via our Chat Zone (entry via top link on our Home page at www.epemag.wimborne. co.uk). Just for a bit of lightheartedness, here are extracts from the CZ offerings that resulted:

*E-friend John Waller comments that "Fish* don't make much noise, they are interested in surviving."

Jez Smith (what refreshment are you on Jez?!) says, "I have visions of an ickle cat in a glass box, you lower the box into the water and wait till the cat tries to catch the fish. Depending on which way the cat looks the weight shifts and you can detect that and display it."

While Boris wants to know, "What do Sonar Fish taste like?"

Kyle Curre came back on that one with "I imagine Sonar Fish tastes a tad like Infra-red Fish, with that sort of 40kHz vibration tingling on your tongue. Here's your fish-finding circuit: 1000V a.c., into the water. The fish pop to the surface, and pow! You've found them. Now take a laptop with a graphics tablet and draw it on the l.c.d.".

With a return posted by Boris – "As a boy, one of my 'inventions' was an automatic goldfish bowl cleaning system. It was basically just two large-surface-area electrodes, one at either end of the tank with a small d.c. potential across them. Theory being that the 'dirt' will collect on the anode and keep the water clear. Of course, the first time I tested it, both the fish were instantly electrocuted. I kind of lost the will to keep fish after that . . .

And before any Hitch Hiker fan asks – no, a Sonar Fish is not a relative of the Babel Fish!

What reader Kyaw Swa Thant appears to be looking for is a circuit for a device that transmits an ultrasonic signal (sonar) whose returned echoes are processed to show on a display screen the presence of submerged objects that might be fish. Commercial fishing boats use them.

Does anyone have a sensible answer to offer?!



Vann Draper is offering over 20% discount to readers of Everyday Practical Electronics on their new range of low cost digimess® power supplies.

The range includes single, dual, triple and high current output types. All feature LED displays of voltage and current and can be operated in constant voltage or constant current modes. Dual and triple types have switching for independent, series, parallel and tracking modes. All models are supplied complete with mains lead, operating manual and a 1 year guarantee.

| HY3003      | HY3003-2                                                | HY3003-3                                                                                                                                | HY3010                                                                                                                                                                                                            | HY3020                                                                                                                                                                                                                                                                       |
|-------------|---------------------------------------------------------|-----------------------------------------------------------------------------------------------------------------------------------------|-------------------------------------------------------------------------------------------------------------------------------------------------------------------------------------------------------------------|------------------------------------------------------------------------------------------------------------------------------------------------------------------------------------------------------------------------------------------------------------------------------|
| £99.00      | £169.00                                                 | £199.00                                                                                                                                 | £275.00                                                                                                                                                                                                           | £375.00                                                                                                                                                                                                                                                                      |
| Single      | Dual                                                    | Triple                                                                                                                                  | Single                                                                                                                                                                                                            | Single                                                                                                                                                                                                                                                                       |
| 0-30V       | 2 x 0-30V                                               | 2 x 0-30V, 5V                                                                                                                           | 0-30V                                                                                                                                                                                                             | 0-30V                                                                                                                                                                                                                                                                        |
| 0-3A        | 2 x 0-3A                                                | 2 x 0-3A, 3A                                                                                                                            | 0-10A                                                                                                                                                                                                             | 0-20A                                                                                                                                                                                                                                                                        |
| <0.01%      | <0.01%                                                  | <0.01%                                                                                                                                  | <0.02%                                                                                                                                                                                                            | <0.02%                                                                                                                                                                                                                                                                       |
| <1mV rms    | <1mV mms                                                | <tmv rms<="" td=""><td>&lt;3mV rms</td><td>&lt;3mV rms</td></tmv>                                                                       | <3mV rms                                                                                                                                                                                                          | <3mV rms                                                                                                                                                                                                                                                                     |
| 291x158x136 | 365x265x164                                             | 365x265x164                                                                                                                             | 365x265x164                                                                                                                                                                                                       | 365x265x164                                                                                                                                                                                                                                                                  |
|             | £99.00<br>Single<br>0-30V<br>0-3A<br><0-01%<br><1mV rms | £99.00         £169.00           Single         Dual           0-30V         2 x 0-30V           0-3A         2 x 0-3A           <0-01% | E99.00         £169.00         £199.00           Single         Dual         Triple           0-30V         2 x 0-30V         2 x 0-30V, 5V           0-3A         2 x 0-3A         2 x 0-3A, 3A           <0·01% | E99.00         £169.00         £199.00         £275.00           Single         Dual         Triple         Single           0-30V         2 x 0-30V         2 x 0-30V, 5V         0-30V           0-3A         2 x 0-3A         2 x 0-3A, 3A         0-10A           <0-01% |

To order, simply post the coupon to: Vann Draper Electronics Ltd, Stenson House, Stenson, Derby DE73 1HL. Or Tel 01283 704706 Fax 01283 704707 Email sales@vanndraper.co.uk

| 0      | Kenwood, Hameg, Tektronix, Avo and more.                                                                                                                    |
|--------|-------------------------------------------------------------------------------------------------------------------------------------------------------------|
| ۰t.    |                                                                                                                                                             |
| i<br>I | Use this coupon for your order                                                                                                                              |
|        | Please supply me:                                                                                                                                           |
|        | (Qty) (Model)                                                                                                                                               |
|        | Name:                                                                                                                                                       |
| -      | Address:                                                                                                                                                    |
|        |                                                                                                                                                             |
|        |                                                                                                                                                             |
|        | Tel No:                                                                                                                                                     |
|        | Total £                                                                                                                                                     |
|        | Cheques payable to Vann Draper Electronics Ltd<br>or debit my visa, mastercard or switch card:                                                              |
|        | Card type:                                                                                                                                                  |
|        | Card No:                                                                                                                                                    |
|        | Expiry date: Switch Issue No:                                                                                                                               |
|        | Signature:                                                                                                                                                  |
|        | Overseas readers can still obtain this discount but carriage<br>charges vary according to country. Please telephone, fax, email<br>or write to Vann Draper. |

# SHOP TA TA with David Barrington

# Earth Resistivity Logger

Nearly all the major components needed to construct the *Earth Resistivity* Logger project came from **RS Components** and can be ordered through any bona-fide stockists, including some of our advertisers. If a local source proves to be elusive, you can order direct (credit card only) from RS on 30 01536 444079 or through the web at rswww.com. A postage and handling charge will be made.

The two-part case, with transparent lid, used in the prototype came from RS and is coded 507-668. However, during prolonged field surveys it was found that the specified battery "life" was short-lived and it is suggested that

a larger size case be used to take a more substantial 9V battery pack. The above-mentioned company also supplied the ICL7660 voltage invert-er, code 427-304, and the RS-232 interface driver type MAX232, code 655-290. Although both devices should be readily available from components advertisers.

We only found one listing for the 24LC256 256 kilobit serial EEPROM memory chip, and that was Farnell (28 0113 263 6377 or www.farnell.com), code 300-1696.

For those readers unable to program their own PICs, a ready-programmed PIC16F876 microcontroller can be purchased from Magenta Electronics (© 01283 565435 or www.magenta2000.co.uk) for the inclusive price of £10 each (overseas add £1 p&p). They also supplied the 2-line 16-character (per line) alphanumeric I.c.d. module.

The software is available on a 3-5in. PC-compatible disk (Earth Resistivity) from the EPE Editorial Office for the sum of £3 each (UK), to cover admin costs (for overseas charges see page 299). It is also available for free download from the *EPE* the site, which is most easily accessed via the click-link option at the top of the home page when you enter the main web site at **www.epemag.wimborne.co.uk**. On entry to the ftp site take the path **pub/PICS/EarthRes**, downloading all files within the latter folder. Finally, the printed circuit board is available from the *EPE PCB Service*, and 290 (concerned 200).

code 388 (see page 299).

# Intelligent Garden Lights Controller.

Apart from the PIC microcontroller and associated software, the only other component listed in the Intelligent Garden Lights Controller project that is like-ly to cause concern is the switching relay. The miniature 12V d.c. coil, p.c.b. mounting, relay used in the model has switching contacts rated at 16A 250V a.c. and was purchased from Rapid Electronics (201206 751166 or www.rapidelectronics.co.uk), code 60-4620. Extra holes have been drilled in the circuit board to cater for other possible p.c.b. mounting types.



If you wish to use the identical low-profile pushbutton switch, this came from the above company, code 78-1520. They also supplied the miniature 5mm dia. light-dependent resistor (I.d.r.), but these should be generally available

A pre-programmed PIC16F627 (PICAXE-18) microcontroller can be pur-chased (mail order only) from M. P. Horsey, Electronics Dept, Radley College, Abingdon, Oxon, OX14 2HR, for the inclusive sum of £5.90 each (overseas add £1 p&p). Make cheques payable to Radley College. It should be noted, however, that readers who wish to modify the BASIC program to suit their own requirements need to use the PICAXE programming software and serial lead that is only available from **Revolution Electronics**, Dept *EPE*, 4 Old Dairy Business Centre, Melcombe Road, Bath BA2 3LR. Tel: 01225 340563. Web: www.rev-ed.co.uk. (This software is *not* available from *EPE*).

The BASIC and hex files are available for free download from the EPE ftp site. This is accessed via the main page of the EPE web site at www.epemag.wimborne.co.uk. At the top is a click-link saying FTP site (downloads), click it then click on PUB and then on PICS, in which screen you will find the Garden Lights folder.

The software can also be obtained on a 3.5in. disk (Disk 6) from the Editorial office. There is a nominal handling charge to cover admin costs and details are given on page 299.

The printed circuit board is obtainable from the EPE PCB Service, code 389 (see page 299).

### Atmospherics Monitor

We have not been able to establish a supplier for the 200mm length of ferrite rod for the Atmospherics Monitor project. One possibility might be J&N Factors (3: 01444 881965 or email infactors@aol.com), who sometimes acquire ferrite rod aerials which they offer at a very reasonable price. Alternatively, readers may need to adopt the author's suggestion and glue two 100mm rods end-to-end

The 250µA signal strength panel meter (code LB80B) and the piezo sounder (code FM59P) both came from Maplin (30 0870 264 6000 or www.maplin.co.uk). The LM358 dual op.amp is a very common device, but the author suggests the National Semiconductors op.amp be used here. Obviously, the "plumbing" parts will be found at any DIY superstore.

Back-To-Basics 3 – Touch Light/Plant Watering Reminder We do not expect readers to experience any buying difficulties when shop-ping for components for the two projects in this month's instalment of the Back-To-Basics series.

# PLEASE TAKE NOTE

Digital I.C. Tester Updated software is now on our ftp site.

(Oct/Nov '02)

PIC Toolkit TK3

(Nov '01 - Supplement) Software version V1.4, including source code, is now on our ftp site (it is the same as that on the PIC Resources CD-ROM – see page 270).

# Watch Slides on TV.

Make videos of your slides. Digitise your slides (using a video capture card)

"Liesgang diatv" automatic slide viewer with built in high quality colour TV camera. It has a composite video output to a phono plug (SCART & BNC adaptors are available). They are in very good condition with few signs of use. More details see www.diatv.co.uk. £91.91 + VAT = £108.00



Board cameras all with 512 x 582 pixels 8-5mm 1/3 inch sensor and composite video out. All need to be housed in your own enclosure and have fragile exposed surface mount parts. They all require a power supply of between 10V and 12V DC 150mA. 47MIR size 60 x 36 x 27mm with 6 infra red LEDs (gives the same illumination as a small torch but is not visible to the human eye) £37.00 + VAT = £43.48

30MP size 32 x 32 x 14mm spy camera with a fixed focus pin hole lens for hiding behind a very small hole £35.00 + VAT = £41.13

40MC size  $39 \times 38 \times 27$ mm camera for 'C' mount lens these give a much sharper image than with the smaller lenses £32.00 + VAT = £37.60 Economy C mount lenses all fixed focus & fixed iris

VSL1220F 12mm F1.6 12 x 15 degrees viewing angle £15.97 + VAT £18.76 VSL4022F 4mm F1.22 63 x 47 degrees viewing angle £17.65 + VAT £20.74 VSL6022F 6mm F1.22 42 x 32 degrees viewing angle £19.05 + VAT £22.38 VSL8020F 8mm F1-22 32 x 24 degrees viewing angle £19.90 + VAT £23.38

Better quality C Mount lenses VSL1614F 16mm F1-6 30 x 24 degrees viewing angle £26.43 + VAT £31.06 VWL813M 8mm F1.3 with iris 56 x 42 degrees viewing angle £77.45 + VAT = £91.00 1206 surface mount resistors E12 values 10 ohm to 1M ohm 100 of 1 value £1.00 + VAT 1000 of 1 value £5.00 + VAT

866 battery pack originally intended to be used with an orbitel mobile telephone it contains 10 1.6Ah sub C batteries (42 x 22 dia. the size usually used in cordless screwdrivers etc.) the pack is new and unused and can be broken open quite easily £7.46 + VAT = £8.77



Please add £1.66 + vat = £1.95 postage & packing per order

**JPG Electronics** Shaws Row, Old Road, Chesterfield, S40 2RB. Tel 01246 211202 Fax 01246 550959 Mastercard/Visa/Switch Callers welcome 9.30 a.m. to 5.30 p.m. Monday to Saturday

Everyday Practical Electronics, April 2003

# SURFING THE INTERNET



AST month, the popular online auction site eBay (www.ebay.com or www.ebay.co.uk) was introduced for the benefit of those who are relatively new to Internet usage. Ebay is a wonderful way of selling merchandise that is too good to throw away, and there is a good feeling to be had in selling your wares knowing that it is going to a good home. This month's *Net Work* offers more practical tips to help you get the best out of online auctioneering, partly because it follows the writer's best Yorkshire tradition of not spending more brass (money) than he ever needs to!

After registering your details online with eBay, you are ready to bid or sell online. and there are many "eBayers" who run a cottage industry by trading through their web site. You can sell through them for a modest commission that eBay will deduct directly from your current account a few weeks later.

When it comes to buying, eBay provides its members with a "My eBay" web page (see screenshot) where you can store items to monitor the bidding and keep track of your purchases. The My eBay page forms the hub of all your transactions. Two buying options are provided, sometimes "Buy It Now" lets you offer to buy on the spot, but usually an auction will take place lasting for anything up to ten days. (If you're selling, it is worth using a ten-day period, also trying to ensure that two weekends are included to improve your chances of selling.)

When browsing for bargains, it pays to get a good feel for prices before getting carried away, but it's no secret that some really juicy bargains can be had, if you play your cards right. Decide on a maximum price, and maybe add 5% as a safety margin.

# **Beware of Bargains**

There are plenty of genuine traders, but if some items are listed very cheaply and you think there must be a catch, there almost certainly is, so you need to follow your instincts. In the case of computer software for example, it stands to reason that if an expensive product such as Adobe Photoshop 7, which retails at  $\pm 530$  (\$820), is being sold on eBay for only  $\pm 10$  "to be used for backup purposes only" then there is a good chance that a CD-writer has got in the way somewhere along the line.

Casting a keen eye over the descriptions and seller's ratings can

yield some genuine bargains: brand new, shrink-wrapped Photoshop 7 for well under £300 is a bargain, especially if it can be registered with the software company. The author sourced a whole suite of genuine new Adobe software this way for less than half price.

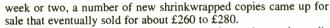
If you really don't need the latest and greatest of computer hardware, there are plenty of used bargains available, remembering that although you have a right to expect goods to be described accurately, there will probably be no guarantee provided.

# Good Technique

There is a definite technique for buying online at the best price. Let's take Adobe Photoshop 7 again. In the past

| Constant of the first of t       |              |        |             | () Generalities |
|---------------------------------------------------------------------------------------------------------------------------------------------------------------------------------------------------------------------------------------------------------------------------------------------------------------------------------------------------------------------------------------------------------------------------------------------------------------------------------------------------------------------------------------------------------------------------------------------------------------------------------------------------------------------------------------------------------------------------------------------------------------------------------------------------------------------------------------------------------------------------------------------------------------------------------------------------------------------------------------------------------------------------------------------------------------------------------------------------------------------------------------------------------------------------------------------------------------------------------------------------------------------------------------------------------------------------------------------------------------------------------------------------------------------------------------------------------------------------------------------------------------------------------------------------------------------------------------------------------------------------------------------------------------------------------------------------------------------------------------------------------------------------------------------------------------------------------------------------------------------------------------------------------------------------------------------------------------------------------------------------------------------------------------------------------------------------------------------------------------------------------|--------------|--------|-------------|-----------------|
| Consequences Sections Proventions descenario Execution De Sectional De Consequences del      Consequences de la la consequence de la        | **           |        |             | () (mainte      |
| One to <u>Manue due Manue des Haures des La Manue des Manues de Manues de</u> | ***          |        |             | () Consultant   |
|                                                                                                                                                                                                                                                                                                                                                                                                                                                                                                                                                                                                                                                                                                                                                                                                                                                                                                                                                                                                                                                                                                                                                                                                                                                                                                                                                                                                                                                                                                                                                                                                                                                                                                                                                                                                                                                                                                                                                                                                                                                                                                                                 |              |        |             |                 |
|                                                                                                                                                                                                                                                                                                                                                                                                                                                                                                                                                                                                                                                                                                                                                                                                                                                                                                                                                                                                                                                                                                                                                                                                                                                                                                                                                                                                                                                                                                                                                                                                                                                                                                                                                                                                                                                                                                                                                                                                                                                                                                                                 |              |        | Jana        | innina 🔒        |
|                                                                                                                                                                                                                                                                                                                                                                                                                                                                                                                                                                                                                                                                                                                                                                                                                                                                                                                                                                                                                                                                                                                                                                                                                                                                                                                                                                                                                                                                                                                                                                                                                                                                                                                                                                                                                                                                                                                                                                                                                                                                                                                                 |              |        |             | Back to be a    |
| Bonno Fre Watching (2 terrs, 30 terrs mad                                                                                                                                                                                                                                                                                                                                                                                                                                                                                                                                                                                                                                                                                                                                                                                                                                                                                                                                                                                                                                                                                                                                                                                                                                                                                                                                                                                                                                                                                                                                                                                                                                                                                                                                                                                                                                                                                                                                                                                                                                                                                       |              |        |             | *               |
| infact item.# item.Rife                                                                                                                                                                                                                                                                                                                                                                                                                                                                                                                                                                                                                                                                                                                                                                                                                                                                                                                                                                                                                                                                                                                                                                                                                                                                                                                                                                                                                                                                                                                                                                                                                                                                                                                                                                                                                                                                                                                                                                                                                                                                                                         | townships if | 1000   | Dealath     | Bides No fam    |
| F HOLSES MANAGE THREAD IN THE READ AND A SAND                                                                                                                                                                                                                                                                                                                                                                                                                                                                                                                                                                                                                                                                                                                                                                                                                                                                                                                                                                                                                                                                                                                                                                                                                                                                                                                                                                                                                                                                                                                                                                                                                                                                                                                                                                                                                                                                                                                                                                                                                                                                                   | 6330.00      | 18     | 1d 14h 32m  |                 |
| T 3402004300 229.2000 EDO.00001720010001572001000157261N20+PARITEC                                                                                                                                                                                                                                                                                                                                                                                                                                                                                                                                                                                                                                                                                                                                                                                                                                                                                                                                                                                                                                                                                                                                                                                                                                                                                                                                                                                                                                                                                                                                                                                                                                                                                                                                                                                                                                                                                                                                                                                                                                                              | -            | -      | 26 5 3n 44m | (annu)          |
| Devel Jacobier                                                                                                                                                                                                                                                                                                                                                                                                                                                                                                                                                                                                                                                                                                                                                                                                                                                                                                                                                                                                                                                                                                                                                                                                                                                                                                                                                                                                                                                                                                                                                                                                                                                                                                                                                                                                                                                                                                                                                                                                                                                                                                                  |              | h_17/- |             | 901512309 -     |
| Bams Pve Wort (23ami)                                                                                                                                                                                                                                                                                                                                                                                                                                                                                                                                                                                                                                                                                                                                                                                                                                                                                                                                                                                                                                                                                                                                                                                                                                                                                                                                                                                                                                                                                                                                                                                                                                                                                                                                                                                                                                                                                                                                                                                                                                                                                                           |              |        |             | 80              |

The configurable "My eBay" page forms the hub of online bidding, allowing users to monitor auctions and bids.



Another copy came up on a ten-day auction and users immediately started bidding for it, eager not to miss out this time around. At the time of writing the price has already reached £330 and there is still a week to go!

It is a mistake to show an interest too early, because it just stokes up the price and highlights the competitive level of interest. Instead, choose to watch the item on your "My eBay" page for a few days to see how it's going, and also search for similar items on sale at the same time.

Also remember to check an item's payment options carefully, so that you don't trap yourself into paying, for example, by Paypal if you are not a registered user. Paypal (www.paypal.com) is a very popular way of accepting credit cards online, and it is fully integrated into eBay. Check the Paypal web site closely for details of the registration process, which can take up to 30 days to complete, as it requires verification of a nominal test entry on your credit card statement.

# Snipe a Bargain

As mentioned last month, eBay uses a system it calls proxy bidding, so you can enter a maximum bid in the knowledge that you could actually win for much less, if no-one else bids. Bidding is raised in fixed increments (say  $\pounds 2$  or  $\pounds 5$ ). By timing your maximum bid correctly, you could enter a value that you are sure no-one else will want to beat (say  $\pounds 350$  for Photoshop 7); you then become the highest bidder, but your actual price will only be one increment above the current price (say  $\pounds 285$ ).

In this way, then if no-one else bids, you can win an auction by pricing everyone else out of the market, because they would have to exceed your maximum bid (in which case, they're welcome to it). However, having forced up the price, someone could still outbid you and win by as little as one penny. It can be an exciting if not nerve-wracking experience, watching the bids suddenly mount up at the last moment.

# Seconds Out

This is a crucial aspect of bidding: an "eBay-savvy" user will only bid in the closing moments of an auction. If you are struggling on ordinary dial-up Internet access, then you have no hope of refresh-


ing your screen in time to fetch the latest bids, so you cannot usually enter a higher bid in the closing seconds of an auction.

On several occasions the writer has hoped to win a particular auction, only to be outbid in the last ten seconds or less, and with the clock ticking by, the auction has ended (they are literally timed to the second) before another bid could be entered. This last-minute winning bid is called *sniping* and it can be very aggravating!

Next month: How to become an eBay auction "sniper", and how you can suddenly start to win one auction after another by entering a trumping bid with just three seconds left before the auction closes!

You can email me at alan@epemag.demon.co.uk.

# **STORE YOUR BACK ISSUES ON MINI CD-ROMS**



A great way to buy EPE Back Issues - our mini CD-ROMs contain back issues from our EPE Online website plus bonus articles, all the relevant PIC software and web links. Note: no free gifts are included. All this for just £14.45 each including postage and packing.

# **VOL 1 CONTENTS**

BACK ISSUES - November 1998 to June 1999 (all the projects, features, news, IUS etc. from all eight issues). Note: No advertise-ments are included. **PIC PROJECT CODES** – All the available codes for the PIC based projects published in these issues.

# VOL 2 CONTENTS

BACK ISSUES - July 1999 to December 1999 (all the projects. features, news, IUs, etc. from all six issues). Note: No advertisements are included. **PIC PROJECT CODES** – All the available codes for the PIC-based projects published in these issues.

# VOL 3 CONTENTS

BACK ISSUES – January 2000 to June 2000 (all the projects, features, news, IUs, etc. from all six issues). PIC PROJECT CODES – All the available codes for the PIC-based projects published in these issues.

# **VOL 4 CONTENTS**

BACK ISSUES – July 2000 to Dec. 2000 (all the projects, features, news, IUs etc. from all six issues). PROJECT CODES – All the available codes for the programmable projects in these issues.

# VOL 5 CONTENTS

BACK ISSUES – January 2001 to June 2001 (all the projects, features, news, IUs etc. from all six issues). **PROJECT CODES** – All the available codes for the programmable projects in these issues, including those for Interface.

# VOL 6 CONTENTS

BACK ISSUES – July 2001 to December 2001 (all the projects, features, news, IUs etc. from all six issues). **PROJECT CODES** – All the available codes for the programmable projects in these issues, including those for Interface.

# **VOL 7 CONTENTS**

BACK ISSUES – Jan 2002 to June 2002 (all the projects, features, news, IUs etc. from all six issues). **PROJECT CODES** – All the available codes for the programmable projects in these issues, including those for Interface

# EXTRA ARTICLES – ON ALL VOLUMES

**EXIRA ARTICLES – ON ALL VOLUMES** BASIC SOLDERING GUIDE – Alan Winstanley's internationally acclaimed fully illustrated guide. UNDERSTANDING PASSIVE COMPO-NENTS – Introduction to the basic principles of passive components. HOW TO USE INTELLIGENT L.C.Ds, By Julyan Ilett – An utterly practi-cal guide to interfacing and programming intelligent liquid crystal display modules. PhyzzyB COMPUTERS BONUS ARTICLE 1 – Signed and Unsigned Binary Numbers. By Clive "Max" Maxfield and Alvin Brown. PhyzzyB COMPUTERS BONUS ARTICLE 2 – Creating an Event Counter. By Clive "Max" Maxfield and Alvin Brown. INTERGRAPH COMPUTER SYSTEMS 3D GRAPHICS – A chapter from Intergraph's book that explains computer graphics technology in an interesting and understandable way with full colour graphics.

EXTRA ARTICLE ON VOL 1 & 2. THE LIFE & WORKS OF KONRAD ZUSE – a brilliant pioneer in the evolution of computers. A bonus article on his life and work written by his eldest son, including many previously unpublished photographs.



£14.45 each including VAT and p&p

NOTE: These mini CD-ROMs are suitable for use on any PC with a CD-ROM drive. They require Adobe Acrobat Reader (available free from the Internet -

www.adobe.com/acrobat)

Order on-line from www.epemag.wimborne.co.uk/shopdoor.htm or www.epemag.com (USA \$ prices) or by phone, Fax, E-mail or Post

# **BACK ISSUES MINI CD-ROM ORDER FORM**

| Please send me (quantity) BACK ISSUES CD-ROM VOL 1<br>Please send me (quantity) BACK ISSUES CD-ROM VOL 2<br>Please send me (quantity) BACK ISSUES CD-ROM VOL 3<br>Please send me (quantity) BACK ISSUES CD-ROM VOL 4<br>Please send me (quantity) BACK ISSUES CD-ROM VOL 5<br>Please send me (quantity) BACK ISSUES CD-ROM VOL 6<br>Please send me (quantity) BACK ISSUES CD-ROM VOL 7 |
|----------------------------------------------------------------------------------------------------------------------------------------------------------------------------------------------------------------------------------------------------------------------------------------------------------------------------------------------------------------------------------------|
| Price £14.45 each - includes postage to anywhere in the world.                                                                                                                                                                                                                                                                                                                         |
| Name                                                                                                                                                                                                                                                                                                                                                                                   |
| Address                                                                                                                                                                                                                                                                                                                                                                                |
| ا<br>ا                                                                                                                                                                                                                                                                                                                                                                                 |
| Post Code                                                                                                                                                                                                                                                                                                                                                                              |
| I enclose cheque/P.O./bank draft to the value of £                                                                                                                                                                                                                                                                                                                                     |
| Please charge my Visa/Mastercard/Amex/Diners Club/Switch                                                                                                                                                                                                                                                                                                                               |
| £                                                                                                                                                                                                                                                                                                                                                                                      |
| Card No                                                                                                                                                                                                                                                                                                                                                                                |
| Card Security Code (The last 3 digits on or just under the signature strip)                                                                                                                                                                                                                                                                                                            |
| Expiry Date                                                                                                                                                                                                                                                                                                                                                                            |
| SEND TO: Everyday Practical Electronics,<br>Wimborne Publishing Ltd.,<br>408 Wimborne Road East, Ferndown, Dorset BH22 9ND.<br>Tel: 01202 873872. Fax: 01202 874562.<br>E-mail: orders@epemag.wimborne.co.uk                                                                                                                                                                           |
| Payments must be by card or in £ Sterling – cheque or bank<br>draft drawn on a UK bank                                                                                                                                                                                                                                                                                                 |
| Normally supplied within seven days of receipt of order.<br>Send a copy of this form, or order by letter if you do not wish to cut your issue.                                                                                                                                                                                                                                         |

Everyday Practical Electronics, April 2003



We can supply back issues of EPE by post, most issues from the past three years are available. An EPE index for the last five years is also available at www.epemag.wimborne.co.uk or see order form below. Alternatively, indexes are published in the December issue for that year. Where we are unable to provide a back issue a photocopy of any one article (or one part of a series) can be purchased for the same price. Issues from Nov. 98 are available on CD-ROM – see next page – and issues from the last six months are also available to download from www.epemag.com.

# YOU MISS THESE? DID

# **DEC '01**

PROJECTS • Ghost Buster • PIC Polywhatsit •

Twinkling Lights Mains Failure Alarm. FEATURES • Teach-In 2002 – Part 2 • Marconi – The Father of Radio • Interface • Ingenuity Unlimited • Circuit Surgery • New Technology Update • Net Work – The Internet Page • 2001 Annual Index

### **JAN '02**

PROJECTS • PIC Magick Musick • Time Delay Touch Switch • Versatile Bench Power Supply • Forever Flasher.

FEATURES 

Teach-In 2002 – Part 3 

Practically Speaking ● Ingenuity Unlimited ● New Technology Update ● Circuit Surgery ● Net Work – The Internet Page

### FEB '02

 PROJECTS
 • PIC Spectrum Analyser
 • Guitar

 Practice
 Amp
 • HT Power Supply
 • Versatile

 Current Monitor.
 • FEATURES
 • Teach-In 2002
 - Part 4
 • Ingenuity

 Unlimited
 • Russian
 Space
 Shuttle Revisited
 • Circuit
 Surgery
 • Interface
 • New Technology

 Update
 • Net Work
 - The Internet Page.
 • Net Work
 • Net Work

## MAR '02

PROJECTS • MK484 Shortwave Radio • PIC Virus Zapper • RH Meter • PIC Mini-Enigma. FEATURES • Teach-In 2002 – Part 5 • Ingenuity Unlimited • Programming PIC Interrupts-1 • Circuit Surgery ● Practically Speaking ● New Technology Update ● Net Work – The Internet Page.





### **APR '02**

PROJECTS • Electric Guitar Tuner • PIC Controlled Intruder Alarm • Solar Charge and Go • Manual Stepper Motor Controller. FEATURES • Teach-In 2002 - Part 6 • Interface • Programming PIC Interrupts-2 • Circuit Surgery • Ingenuity Unlimited • New Technology Update • Net Work - The Internet Page • FREE Giant Op.Amp Data Chart.

### MAY '02

PROJECTS • PIC Big-Digit Display • Simple Audio Circuits - 1 • Freezer Alarm • Washing Ready Indicato

FEATURES • Teach-In 2002 - Part 7 • Ingenuity Unlimited 

Practically Speaking 

New Technology
Update 

Circuit Surgery 

Net Work 

The Internet Page

# **JUNE '02**

PROJECTS 

Biopic Heartbeat Monitor Frequency Standard Generator 

Simple Audio Circuits – 2 

World Lamp.

FEATURES • Teach-In 2002 - Part 8 • Interface • New Technology Update • Circuit Surgery • Ingenuity Unlimited • Net Work - The Internet Page.

# **JULY '02**

PROJECTS • EPE StyloPIC • Infra-Red Autoswitch • Simple Audio Circuits - 3 • Rotary Combination Lock

Compination Lock. FEATURES • Teach-In 2002 – Part 9 • Practically Speaking • Using The PIC's PCLATH Command • Ingenuity Unlimited • Circuit Surgery • New Technology Update • Net Work–The Internet Page.

PROJECTS • PIC World Clock • Pickpocket Alarm Big-Ears Buggy • Simple Audio Circuits – 4. EATURES • Teach-In 2002 – Part 10 • Using FEATURES . Square Roots with PICs . Ingenuity Unlimited Evolutionary Electronics 

Interface 
Circuit Surgery 
Net Work 

The Internet Page.





### SEPT '02

PROJECTS • Freebird Glider Control • Portable Telephone Tester • EPE Morse Code Reader • Vinyl to CD Preamplifier.

FEATURES • Circuit Surgery • New Technology Update • Practically Speaking • Net Work • Flowcode for PICmicro • Logic Gate Inverter Oscillators • Net Work - The Internet Page.

### OCT '02 Photocopies only

PROJECTS • EPE Bounty Treasure Hunter • IC Tester 
 Headset Communicator 
 PIC-Pocket Battleships

Determine Section Surgery ● New Technology Update ● Logic Gate Inverter Oscillators – 2 ● Interface ● Network – The Internet Page ● Using TK3 With Windows XP and 2000.

### NOV '02 Photocopies only

PROJECTS • EPE Hybrid Computer – 1 • Tuning Fork and Metronome • Transient Tracker • PICAXE Projects–1 (Egg Timer – Dice Machine – Quiz

Game Monitor). FEATURES • Practically Speaking • Ingenuity Unlimited • Circuit Surgery • New Technology Update • Net Work - The Internet Page.

# **DEC '02**

PROJECTS • Versatile PIC Flasher • EPE Hybrid Computer - 2 

Door Defender

PICAXE Projects 2 (Temperature Sensor - Voltage Sensor

FEATURES ● Electronic Paper ● Alternative Uses for Transistors ● Interface ● Circuit Surgery ● New Technology Update ● Ingenuity Unlimited ● Net Work – The Internet Page ● 2002 Annual Index.

### JAN '03

PROJECTS • EPE Minder • F.M. Frequency Surfer • Wind Speed Meter • PICAXE Projects-3 (Chaser

Eights).
 FEATURES ● Who Really Invented The Transistor
 TechnoTaik ● Circuit Surgery ● Practically
 Speaking ● New Technology Update ● Computer
 GOTOS ● Ingenuity Unlimited ● Net Work – The





## FEB '03

PROJECTS 

Wind Tunnel 

Brainibot Buggy

Project 

Pro Back To Basics-1 (Hearing Brainboi Buggy Back To Basics-1 (Hearing Brainboi Buggy Amplifier) • Tesla High Voltage Transformer. FEATURES • In The Bag • Techno Talk • Circuit Surgery • New Technology Update • Interface Ingenuity Unlimited • Net Work – The Internet Page.

# MAR '03

PROJECTS • Wind-Up Torch Mk II • 200kHz Function Generator • Driver Alert • Back-To-Basics-2 (Metal Detector, Simple Timer). Basics-2 (Metal Detector, Simple I Imer). FEATURES • Ingenuity Unlimited • Practically Speaking • Techno Talk • New Technology Update • Circuit Surgery • Peak LCR Component Analyser Review • Net Work – The Internet Page.

# BACK ISSUES ONLY £3.50 each inc. UK p&p. Overseas prices £4 each surface mail, £5.50 each airmail.

We can also supply issues from earlier years: 1998 (except Jan. to May, July, Sept., Nov., Dec.), 1999 (except Aug., Dec.), 2000 (except Feb.). 2001 (except May, Sept., Oct.), 2002 (except Oct., Nov.) Where we do not have an issue a photocopy of any one article or one part of a series can be provided at the same price

| ORDER FORM - BACK ISSUES - PHOTOCOPIES- INDEXES                                                                                                                                                                                 |
|---------------------------------------------------------------------------------------------------------------------------------------------------------------------------------------------------------------------------------|
| Send back issues dated                                                                                                                                                                                                          |
| Send photocopies of (article title and issue date)                                                                                                                                                                              |
| Send copies of last five years indexes (£3.50 for five inc. p&p - Overseas £4 surface, £5.50 airmail)                                                                                                                           |
| Name                                                                                                                                                                                                                            |
| Address                                                                                                                                                                                                                         |
|                                                                                                                                                                                                                                 |
| I enclose cheque/P.O./bank draft to the value of £                                                                                                                                                                              |
| Please charge my Visa/Mastercard/Amex/Diners Club/Switch £ Switch Issue No                                                                                                                                                      |
| Card No.                                                                                                                                                                                                                        |
| Card Expiry Date                                                                                                                                                                                                                |
| SEND TO: Everyday Practical Electronics, Wimborne Publishing Ltd., 408 Wimborne Road East, Ferndown, Dorset BH22 9ND.<br>Tel: 01202 873872. Fax: 01202 874562.                                                                  |
| E-mail: orders@epemag.wimborne.co.uk On-line Shop: www.epemag.wimborne.co.uk/shopdoor.htm<br>Payments must be in £ sterfing – cheque or bank draft drawn on a UK bank. Normally supplied within seven days of receipt of order. |
| Send a copy of this form, or order by letter if you do not wish to cut your issue.                                                                                                                                              |

# World Radio History



**Part Three** 

BART TREPAK

Illustrating how useful circuits can be designed simply using transistors.

# TOUCH LIGHT

HERE are many places around the house where a small light would be useful but running a mains cable to the location is impractical. Corners of dark cupboards, over the telephone to light a note pad, by the front door to help find the keyhole at night, are just some of the applications which come to mind.

None of these require very much light and high brightness light emitting diodes (l.e.d.s) can not only provide the illumination needed, but can also be readily fitted with a time delay circuit so that they switch off automatically, so saving battery power. The circuit described here offers such a solution. It is shown in Fig.18.

To ensure that the circuit switches off after use and prevent having to change the battery too often, a timing circuit is required. For this a monostable configuration is used. A monostable has one stable state, in this case the off state. When triggered into its on state, it will remain in that state for a preset period before switching off again.

Some circuits of this type use two transistors (*npn* or *pnp* types) configured

so that in the stable state one transistor is on while the other remains off. Following a trigger pulse, both transistors change state. A disadvantage of this circuit is that during the off state, one of the transistors is always turned on, and so consuming power.

An alternative configuration is used here in which all transistors remain off when the circuit is in its stable state, so consuming virtually no current.

# TOUCH CIRCUIT

In the circuit diagram shown in Fig.18, transistors TR2 and TR3 form the monostable circuit, with capacitor C1 and resistor R2 determining the time for which the transistors remain on once the circuit has been triggered.

This occurs when finger contact is made with touch pad TP1. The 50Hz mains "hum" normally present in all households will be induced into the circuit through the finger, causing transistor TR1 to turn on. This provides base current to TR3, turning it on, together with the l.e.d. (D2), whose current is buffered by resistor R3.

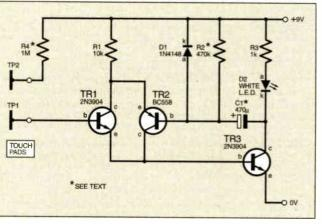


Fig. 18. Circuit diagram for a three-transistor Touch Light.

When the collector of TR3 goes low, a negative-going pulse is generated across capacitor C1, causing TR2 to turn on and provide more current to the base of TR3. When the contact with TP1 is broken, TR1 ceases to conduct, but TR3's base continues to be held on via TR2. However, C1 starts to charge via resistor R2. Eventually, its charge rises to within less than 0.6V of the positive power supply, turning off TR2 and thus TR3 and the l.e.d. as well. Diode

D1 inhibits any positive-going pulse generated across C1 when TR2 switches off.

With the component values shown, the l.e.d. will remain on for about three minutes.

# TOUCH-DOWN

It is worth noting that touch pad TP2 may be needed if the 50Hz mains "hum" introduced by finger contact with TP1 is not strong enough, or non-existent, as in a garden shed for example. Making finger contact between TP1 and TP2 causes a small current to flow from the positive line, though the finger and into the base of TR1. It is advisable to insert resistor R4 between TP2 and the positive line to prevent damage to TR1 should the two pads be shorted accidentally by an object with a low resistance.

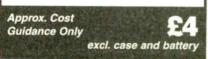
If the unit is found to be too sensitive, a high value resistor of about  $10M\Omega$  can be connected from the base of TR1 to the battery negative. This will prevent the circuit from switching on inadvertently, especially in areas where the mains field is high.

# COMPONENTS Resistors See R1 10k R2 470k (see text) SHOP

TALK R3 1k **R4** 1M (see page text) Capacitor 470µ axial elect. 16V C1 (see text) Semiconductors 1N4148 signal diode D1 D2 white I.e.d., high brightness (see text) **TR1, TR3** 2N3904 npn transistor (2 off) TR2 BC558 pnp transistor


# **Miscellaneous**

Stripboard, 8 strips x 12 holes; touch pad(s) (see text); case to suit; connecting wire; 9V battery, with holder and clips; solder, etc.



Everyday Practical Electronics, April 2003

**World Radio History** 



Prototype Touch Light circuit board. The additional resistor seen bottom left is not required in this circuit.

# CONSTRUCTION

The circuit is built on a small piece of stripboard having 12 holes by 8 strips, as shown in Fig.19. Only two track cuts need to be made and no wire links are required. Apart from the resistors, all other components must be inserted the correct way round.

Power to the circuit should be supplied by a 9V battery. As the stand-by current is extremely low (basically the leakage current of the transistors), the expected life should be almost the shelf life of the battery, depending of course on how often it is switched on. Consequently, an on/off switch is not required.

The finished unit should be mounted in an insulated plastic box of a size suitable

for the battery and circuit board. The touch contact(s) can be made from any piece of metal such as a bolt or nail, but a drawing pin pushed through a suitable hole in the box and connected to the board via a short length of wire provides a neater, more attractive finish.

# L.E.D. CONSIDERATIONS

When on, the total current is 6mA with the l.e.d. accounting for about 5.8mA. White l.e.d.s exhibit a forward voltage drop of around 4V, so two could be used in series to provide more light. Resistor R3 would then need to be reduced to  $470\Omega$  to maintain the l.e.d. current at around 5mA.

The brightness of the l.e.d.(s) can be increased by reducing the value of R3 to

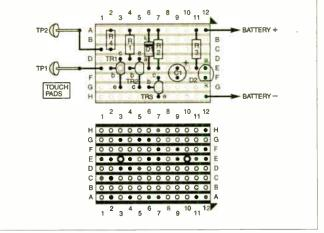


Fig.19. Stripboard component layout and underside copper tracks showing two cuts in strip E.

increase the current flow. Do not allow the current to be greater than that permitted by the l.e.d., which should be stated in its data sheet and supplier's catalogue. There appears to be little apparent increase in brightness beyond about 10mA.

Data sheets normally quote an l.e.d. viewing angle and this describes the "off axis" brightness of the device. Unlike the filament in a light bulb, an l.e.d. chip emits light only from its surface, rather than all around, so the light comes mainly from the front of the device. This is modified to some extent by the plastic package and l.e.d.s are available with a more or less focused light beam. Depending on the use, a wider angled light pattern may be preferred.

# PLANT WATERING REMINDER

OUSE plants in general often have a pretty hard time of it compared to their garden bound cousins, which seem to get more than their fair share of watering, even if their owner forgets, thanks to the British weather. With so many other things to think about, the first reminder that many people get to water their plants is when it is noticed that one or two are wilting or the leaves are turning brown and dropping off!

Modern central heating also ensures that the soil in pots dries out much faster, making regular watering more important, so that a little electronic help in remembering to do so should be most welcome.

# CIRCUIT DIAGRAM

The circuit suggested here, and shown in Fig.20, drives a piezo sounder, WD1, to provide a timely warning that the soil in the plant pot is almost dry.

Hopefully, the plants will be watered regularly so the alarm will remain off but it may become active at any time and it is unlikely that the plants will be watered immediately as the owner may be out. It may therefore continue to sound all day before the plants are watered. To avoid having to replace the battery too often, it is important to ensure that the current drain in either condition is as low as possible.

To minimise the current drain during the alarm condition, a complementary astable circuit built around transistors TR2 and TR3 is used. Its operation is beyond the scope of this article, but it oscillates with a frequency determined by resistor R2 and capacitor C1. With the component values given the frequency will be about 2kHz, producing a fairly loud sound from piezo sounder WD1. This

sounder WD1. This device has a very high impedance and so a load resistor, R3, is provided for TR3.

Since both transistors switch on and off together and remain off for a relatively long period (dependant on the value of R2) compared to the time when they are on, the average current drawn from the battery is very low, at about 1mA.

The output consists of short positive

going pulses which turn on the piezo sounder WD1. The operation of the oscillator is controlled by TR1. When this transistor is on, the base of TR2 is held low and the circuit cannot oscillate.

The circuit relies on sensing the resistance of the soil between two metal probes which are inserted into the pot close to the plant. Completely dry soil will have a relatively high resistance but this will fall as the moisture content is increased.

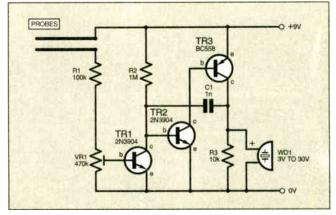



Fig.20. Circuit diagram for the Plant Watering Reminder.

Everyday Practical Electronics, April 2003



Completed Plant Watering Reminder circuit board. The probes have been covered with plastic sleeving, except their tips.

The series resistance of the probes, resistor R1 and potentiometer VR1 form a potential divider across the supply. With the soil moist, the resistance of VR1 can be adjusted so that the voltage at the base of TR1 is at 0.6V, ensuring that this transistor is switched on and so disabling the oscillator.

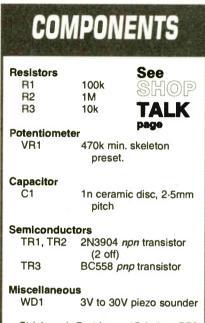
As the soil dries out, the base-emitter voltage of TR1 falls to a point at which it switches off sufficiently to allow the oscillator to function, producing an audible warning.

As described earlier, this circuit produces short output pulses and therefore draws only a small current when it is oscillating (about 1mA).


In the stand-by condition when the oscillator is switched off, the current drain on the battery is only  $10\mu A$ , so the battery should last a long time.

# CONSTRUCTION

The circuit is built on a piece of stripboard having 7 strips  $\times$  15 holes, as shown in Fig.21. Only one strip cut is required and there are no link wires. Care should be taken to ensure that the transistors and the sounder are connected the correct way around.



Stripboard, 7 strips x 15 holes; PP3 battery and clip; stout metal probes (see text) (2 off); case to suit, connecting wire; 9V battery, with holder and clips; solder, etc.



Some of the simple transistor-based circuit assemblies described in this series.

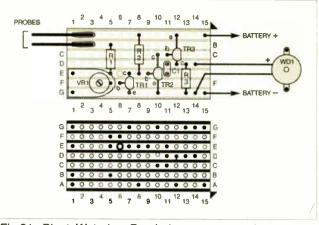


Fig.21. Plant Watering Reminder component layout; only one copper track break is needed.

The probes consist of two stiff metal wires the length of which is not particularly important and will depend to a large extent on the size of the pot into which the unit is placed. Copper is perhaps the easiest wire to get hold of (and to solder).

In the prototype, two 10cm lengths of 2.5mm diameter rigid wire of the type used in house wiring were used. These were soldered directly to the tracks at the positions shown, the wire being too thick to pass through the holes in the board.

Since these are liable to break off if the probes are pushed into hard earth, it is probably best to solder the wires directly to the copper tracks straddling several holes. This may then be strengthened by covering the joints and an adjacent area of the board with epoxy glue. Alternatively, the wires may be mounted a few millimetres apart on an insulating surface, such as the plastic box in which the unit is to be placed, and connected to the board by flying leads.

# SOUNDLESS ALARM

When completed, place the probes in moist soil close to the roots of the plant. Set VR1's wiper to a fully anti-clockwise position, and then adjust it until the circuit just fails to oscillate. Should the alarm sound as the soil dries out but it is still judged to be too moist to require watering, VR1 should be turned further clockwise.

In some situations, an audible alarm may not be desirable, in which case the sounder can be omitted, and an l.e.d. plus ballast resistor of about  $470\Omega$  can be wired in place of R3, with the anode (a) connected to transistor TR3's collector, and the other side of the  $470\Omega$  resistor on the 0V line. Omit R3 itself. Do not use the l.e.d. without the ballast resistor as the current through it cannot be guaranteed to be within its limits, even though the current is pulsed.

The sounder and l.e.d. may both be fitted, although this will result in a slightly increased current consumption and a slightly reduced sound output, but should still be adequate for most situations.

# NEXT MONTH

In the next issue we present a Live Wire Detector that safely locates the presence of mains electrical circuits, plus a simple MW Radio.



World Radio History



# INGENUITY UNLIMITED

Our regular round-up of readers' own circuits. We pay between £10 and £50 for all material published, depending on length and technical merit. We're looking for novel applications and circuit designs, not simply mechanical, electrical or software ideas. Ideas must be the reader's own work and must not have been submitted for publication elsewhere. The circuits shown have NOT been proven by us. Ingenuity Unlimited is open to ALL abilities, but items for consideration in this column should be typed or word-processed, with a brief circuit description (between 100 and 500 words maximum) and full circuit diagram showing all relevant component values. Please draw all circuit schematics as clearly as possible. Send your circuit ideas to: Ingenuity Unlimited, Wimborne Publishing Ltd., 408 Wimborne Road East, Ferndown Dorset BH22 9ND. (We do not accept submissions for IU via E-mail.) Your ideas could earn you some cash and a prize!



# WIN A PICO PC BASED OSCILLOSCOPE WORTH £586

• 100MS/s Dual Channel Storage Oscilloscope

- 50MHz Spectrum Analyser
- Multimeter 
   Frequency Meter
- Signal Generator

If you have a novel circuit idea which would be of use to other readers then a Pico Technology PC based oscilloscope could be yours. Every 12 months, Pico Technology will be awarding an ADC200-100 digital storage oscilloscope for the best IU submission. In addition, a DrDAQ Data Logger/Scope worth £69 will be presented to the runner up.

**T**HE simple probe circuit of Fig.1 was designed for use in tracing 6V or 12V vehicle wiring. Basic probes have a crocodile clip which is connected to ground (chassis) while a single bulb or l.e.d. illuminates when the probe makes a positive connection. If the indicator does not light up, then the probe is assumed to be making a ground connection.

This circuit is intended to remove the ambiguity of that assumption by providing a clear indication of the three following states:

1 – A red l.e.d. will illuminate to indicate a "positive" connection.

2 – A green l.e.d. will illuminate to indicate a "ground" connection.

3 – A yellow l.e.d. will illuminate to indicate "no connection" (floating condition).

With no connection to the probe (i.e. floating input), l.e.d. D3 (yellow) will be switched on via NAND gate IC1b which will have a "high" applied to each of its inputs (pins 5 and 6), making the gate's output go "low".

Should the probe make contact with 0V (ground) then transistor TR1 will be switched off which drives the output of IC1a low, thus illuminating l.e.d. D2 (green). Simultaneously IC1a will apply a low to pin 5 of gate IC1b, causing its output to go high, therefore extinguishing yellow l.e.d. D3.

When a positive input is applied to the probe, TR2 will switch off causing IC1c output to go high. This output is inverted by IC1d and switches on D4 (red). At the same time, the output of IC1d is also taken to pin 6 of IC1b, which then extinguishes the yellow l.e.d. D3.

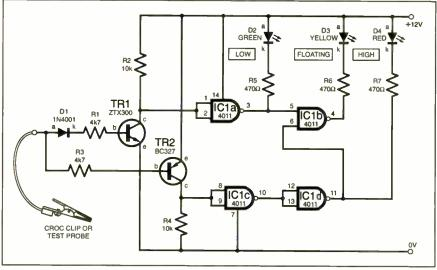


Fig.1. Circuit diagram for the Three-State Vehicle Probe.

A supply for the circuit was obtained from the vehicle's cigar lighter socket, or you could use a fused 12V lead to clip onto the car battery terminals, placing the fuse as near as possible to the battery's positive pole. *T. J. Heaney, Northallerton* 

# PCB Drill Controller - A Bit More Action

AFTER buying a small low voltage drill for working on printed circuit boards, it was noticed that the drill motor would stall if the input voltage was less than 15V. This voltage resulted in a higher power but also a higher drill speed which increased the heat and wear on the drill bit, rapidly making it blunt.

The circuit diagram shown in Fig.2 uses pulse control to decrease the drill speed while maintaining the output power. IC1a is one half of a 556 timer and is set in astable mode to provide a base frequency of approximately 150Hz. This is fed into IC1b which triggers the monostable, set by Speed potentiometer VR1 to have a period of between 0 1ms to 10ms.

The duration of the monostable determines the period that the drill motor has the full 15V potential across it, and hence the speed of the drill which is lowest when the time period is 0·1ms. The output of IC1b is connected to the base of transistor TR1 which is a high current (3A) power transistor that controls the load. It is protected from inductive voltage spikes by diode D1. The circuit proved to be very effective and can be powered from an existing 12V to 15V d.c. drill power supply unit.

Daniel Salt, Hunstanton, Norfolk

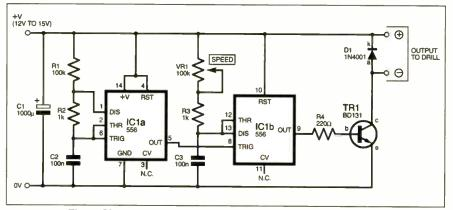


Fig.2. Circuit diagram for a low-voltage PCB Drill Controller.

Everyday Practical Electronics, April 2003

# Three-State Vehicle Probe – A Positive Response

StylogIC - To The Point

**T**HE circuit diagram shown in Fig.3 was inspired by the *EPE StyloPIC* design (July '02 issue) and is a minimalist "Stylophone" that is "QIC" to build!

It uses just 14 components to play two octaves. In addition, it sports an optional tremolo or frequency modulation feature. It uses virtually zero current on standby, and therefore requires no on-off switch.

The oscillator, based upon IC1a, may be likened to a conventional RC Schmitt oscillator, except that R is replaced with an inductor. The inductor works by opposing electrical pulses (inductive reactance), thus impeding the charge and discharge of capacitor C1. If a pair of headphones or a miniature speaker (LS1) is used for the inductor, a good audible tone is heard.

Resistor R1 limits back e.m.f. across the gate's inputs and output to help protect ICla. Preset potentiometers (wired as variable resistors) VR1 to VR8 are all one kilohm (1k) types that adjust the pitch of eight notes individually. If an additional 1kilohm preset is inserted at ICla output using push-to-make pushbutton switch S1 wired in parallel, the pushbutton will provide one additional octave.

The circuit diagram of Fig.4 is an add-on Tremolo function. This *RC* oscillator

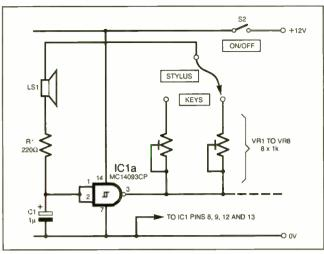


Fig.3. Circuit diagram for the basic StyloQIC.

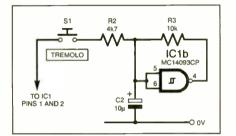


Fig.4. Adding a Tremolo function to the StyloQIC circuit.

modulates the frequency of ICla as the voltage across capacitor C2 rises and falls. Since this rapidly raises and lowers the set frequency of each note, it does not change the fundamental frequency when applied.

The tremolo unit draws ImA, and may therefore necessitate an on-off switch for the StyloQIC if used.

The widely available 4093 quad NAND Schmitt i.c. was used but a 40106 hex Schmitt inverter may also be used to good effect, in which case the value of capacitor C1 needs to be halved.

Rev. Thomas Scarborough, Fresnaye, South Africa.



# **EPE BINDERS** KEEP YOUR MAGAZINES SAFE – RING US NOW!

This ring binder uses a special system to allow the issues to be easily removed and re-inserted without any damage. A nylon strip slips over each issue and this passes over the four rings in the binder, thus holding the magazine in place.

The binders are finished in hard-wearing royal blue p.v.c. with the magazine logo in gold on the spine. They will keep your issues neat and tidy but allow you to remove them for use easily.

The price is  $\pounds 6.95$  plus  $\pounds 3.50$  post and packing. If you order more than one binder add  $\pounds 1$  postage for each binder after the *initial*  $\pounds 3.50$  postage charge (overseas readers the postage is  $\pounds 6.00$  each to everywhere except Australia and Papua New Guinea which costs  $\pounds 10.50$  each).

Send your payment in £'s sterling cheque or PO (Overseas readers send £ sterling bank draft, or cheque drawn on a UK bank or pay by card), to Everyday Practical Electronics, Wimborne Puublishing Ltd, 408 Wimborne Road East, Ferndown, Dorset BH22 9ND. Tel: 01202 873872. Fax: 01202 874562.

E-mail: editorial@epemag.wimborne.co.uk. Web site: http://www.epemag.wimborne.co.uk Order on-line from: www.epemag.wimborne.co.uk/shopdoor.htm

We also accept card payments. Mastercard, Visa, Amex, Diners Club or Switch. Send your card number and card expiry date plus Switch Issue No. with your order.





Everyday Practical Electronics, April 2003

# EPE IS PLEASED TO BE ABLE TO OFFER YOU THESE ELECTRONICS CD-ROMS



Logic Probe testing

# VERSION 2 2-11


**Circuit simulation screen** 



Complimentary output stage



Virtual laboratory - Traffic Lights



# **ELECTRONICS PROJECTS**

Electronic Projects is split into two main sections: Building Electronic Projects contains comprehensive information about the components, tools and techniques used in developing projects from initial concept through to final circuit board production. Extensive use is made of video presentations showing soldering and construction techniques. The second section contains a set of ten projects for students to build, ranging from simple sensor circuits through to power amplifiers. A shareware version of Matrix's CADPACK schematic capture, circuit simulation and p.c.b. design software is included.

The projects on the CD-ROM are: Logic Probe; Light, Heat and Moisture Sensor; NE555 Timer; Egg Timer; Dice Machine; Bike Alarm; Stereo Mixer; Power Amplifier; Sound Activated Switch; Reaction Tester. Full parts lists, schematics and p.c.b. layouts are included on the CD-ROM.

# **ELECTRONIC CIRCUITS & COMPONENTS V2.0**

Provides an introduction to the principles and application of the most common types of electronic components and shows how they are used to form complete circuits. The virtual laboratories, worked examples and pre-designed circuits allow students to learn, experiment and check their understanding. Version 2 has been considerably expanded in almost every area following a review of major syllabuses (GCSE, GNVQ, A level and HNC). It also contains both European and American circuit symbols. Sections include: Fundamentais: units & multiples, electricity, electric circuits, alternating circuits. Passive Components: resistors, capacitors, inductors, transformers. Semiconductors: diodes, transistors, op.amps, logic gates. Passive Circuits. Active Circuits. The Parts Gallery will help students to recognise common electronic components and their corresponding symbols in circuit diagrams. Included in the Institutional Versions are multiple choice questions, exam style questions, fault finding virtual laboratories and investigations/worksheets

# ANALOGUE ELECTRONICS

Analogue Electronics is a complete learning resource for this most difficult branch of electronics. The CD-ROM includes a host of virtual laboratories, animations, diagrams, photographs and text as well as a SPICE electronic

circuit simulator with over 50 pre-designed circuits. Sections on the CD-ROM include: Fundamentals – Analogue Signals (5 sections), Transistors (4 sections), Waveshaping Circuits (6 sections). Op.Amps -17 sections (vareship), waveshiping circuits (o sections), Op.Amps -17 sections covering everything from Symbols and Signal Connections to Differentiators. Amplifiers – Single Stage Amplifiers (8 sections), Multi-stage Amplifiers (3 sections). Filters – Passive Filters (10 sections), Phase Shifting Networks (4 sections), Active Filters (6 sections). Oscillators – 6 sections from Derived Construction (10 Sections). Positive Feedback to Crystal Oscillators. Systems – 12 sections from Audio Pre-Amplifiers to 8-Bit ADC plus a gallery showing representative p.c.b. photos.

# **DIGITAL ELECTRONICS V2.0**

Digital Electronics builds on the knowledge of logic gates covered in Electronic Circuits & Components (opposite), and takes users through the subject of digital electronics up to the operation and architecture of microprocessors. The virtual

electronics up to the operation and architecture of microprocessors, the virtual laboratories allow users to operate many circuits on screen. Covers binary and hexadecimal numbering systems, ASCII, basic logic gates, monostable action and circuits, and bistables – including JK and D-type flip-flops. Multiple gate circuits, equivalent logic functions and specialised logic functions. Introduces sequential logic including clocks and clock circuitry, counters, binary coded decimal and shift registers. A/D and D/A converters, traffic light controllers, memories and microprocessors – architecture, bus systems and their arithmetic logic units. Sections on Boolean Logic and Venn diagrams, displays and chip types have been expanded in Version 2 and new sections include shift registers, digital fault finding, programmable logic controllers, and microcontrollers and microprocessors. The Institutional versions now also include several types of assessment for supervisors, including worksheets, multiple choice tests, fault finding exercises and examination questions.

**Filter synthesis** 

FILTERS

Filters is a complete course in designing active and passive filters that makes use of highly interactive virtual laboratories and simulations to explain how filters are designed. It is split into five chapters: **Revision** which provides underpinning knowledge required for those who need to design filters. Filter Basics which is a course in terminology and filter characterization, important classes of filter, filter order, filter impedance and impedance matching, and effects of different filter types. Advanced Theory which covers the use of filter tables, mathematics types. Advanced meory which covers the use of hiter tables, mathematics behind filter design, and an explanation of the design of active filters. **Passive Filter Design** which includes an expert system and filter synthesis tool for the design of low-pass, high-pass, band-pass, and band-stop Bessel, Butterworth and Chebyshev ladder filters. **Active Filter Design** which includes an expert system and filter synthesis tool for the design of low-pass, high-pass, band-pass, and band-stop Bessel, Butterworth and Chebyshev op.amp filters.

**ELECTRONICS** CAD PACK



PCB Layout

Electronics CADPACK allows users to design complex circuit schematics, to view circuit animations using a unique SPICEbased simulation tool, and to design printed circuit boards. CADPACK is made up of three separate software modules. These are restricted versions of the full Labcenter software.) ISIS Lite which provides full schematic drawing features including full control of drawing appearance, automatic wire routing, and over 6,000 parts. PROSPICE Lite (integrated into ISIS Lite) which uses unique animation to show the operation of any circuit with mouse-operated switches, pots. etc. The animation is compiled using a full mixed mode SPICE simulator. ARES Lite PCB layout software allows professional quality PCBs to be designed and includes advanced features such as 16-layer boards, SMT components, and an autorouter operating on user generated Net Lists.

# **ROBOTICS &** MECHATRONICS



Case study of the Milford Instruments Spider

Robotics and Mechatronics is designed to enable hobbvists/students with little previous experience of electronics to design and build electromechanical systems. The CD-ROM deals with all aspects of robotics from the control systems used, the transducers available. motors/actuators and the circuits to drive them. Case study material (including the NASA Mars Rover, the Milford Spider and the Furby) is used to show how practical robotic systems are designed. The result is a highly stimulating resource that will make learning, and building robotics and mechatronic systems easier. The Institutional versions have additional worksheets and multiple choice questions.

Interactive Virtual Laboratories

- Little previous knowledge required
- Mathematics is kept to a minimum and all calculations are explained
   Clear circuit simulations

PRICES Prices for each of the CD-ROMs above are: (Order form on third page)

Hobbyist/Student .....£45 inc VAT Institutional (Schools/HE/FE/Industry).....£99 plus VAT Institutional 10 user (Network Licence) .......£199 plus VAT Site Licence.....£499 plus VAT


(UK and EU customers add VAT at 17.5% to "plus VAT" prices)

# PICmicro TUTORIALS AND PROGRAMMING

# VERSION 2 PICmicro MCU DEVELOPMENT BOARD Suitable for use with the three software packages listed below.

This flexible development board allows students to learn both how to program PICmicro microcontrollers as well as program a range of 8, 18, 28 and 40-pin devices. For experienced programmers all programming software is included in the PPP utility that comes with the development board. For those who want to learn, choose one or all of the packages below to use with the Development Board.

- Makes it easier to develop PICmicro projects
- Supports low cost Flash-programmable PICmicro devices
- Fully featured integrated displays 13 individual l.e.d.s, quad 7-segment display and alphanumeric l.c.d. display
- Supports PICmicro microcontrollers with A/D converters
- Fully protected expansion bus for project work
- All inputs and outputs available on screw terminal connectors for easy connection



£145 including VAT and postage 12V 500mA plug-top PSU (UK plug) £7 25-way 'D' type connecting cable £5

### SOFTWARE -

Suitable for use with the Development Board shown above.

# ASSEMBLY FOR PICmicro V2 (Formerly PICtutor)

Assembly for PICmicro microcontrollers V2.0 (previously known as PICtutor) by John Becker contains a complete course in programming the PIC16F84 PICmicro microcontroller from Arizona Microchip. It starts with fundamental concepts and extends up to complex programs including watchdog timers, interrupts and sleep modes. The CD makes use of the latest simulation techniques which provide a superb tool for learning: the Virtual PICmicro microcontroller. This is a simulation tool that allows users to write and execute MPASM assembler code for the PIC16F84 microcontroller on-screen. Using this you can actually see what happens inside the PICmicro MCU as each instruction is executed which enhances understanding.

Comprehensive instruction through 39 tutorial sections 

 Includes Vlab, a Virtual PICmicro microcontroller: a fully functioning simulator
 Tests, exercises and projects covering a wide range of PICmicro MCU applications 
 Includes MPLAB assembler
 Visual representation of a PICmicro showing architecture and functions 
 Expert system for code entry helps first time users 
 Shows data flow and fetch execute cycle and has challenges (washing machine, lift, crossroads etc.)
 Imports MPASM files.



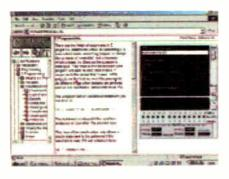
Virtual PICmicro

# C' FOR PICmicro VERSION 2

The C for PICmicro microcontrollers CD-ROM is designed for students and professionals who need to learn how to program embedded microcontrollers in C. The CD contains a course as well as all the software tools needed to create Hex code for a wide range of PICmicro devices – including a full C compiler for a wide range of PICmicro devices.

Although the course focuses on the use of the PICmicro microcontrollers, this CD-ROM will provide a good grounding in C programming for any microcontroller.

● Complete course in C as well as C programming for PiCmicro microcontrollers ● Highly interactive course ● Virtual C PiCmicro improves understanding ● Includes a C compiler for a wide range of PiCmicro devices ● Includes full Integrated Development Environment ● Includes MPLAB software ● Compatible with most PiCmicro programmers ● Includes a compiler for all the PiCmicro devices.



Minimum system requirements for these items: Pentium PC running Windows 98, NT, 2000, ME, XP; CD-ROM drive; 64MB RAM; 10MB hard disk space.


# FLOWCODE FOR PICmicro

Flowcode is a very high level language programming system for PICmicro microcontrollers based on flowcharts. Flowcode allows you to design and simulate complex robotics and control systems in a matter of minutes.

Flowcode is a powerful language that uses macros to facilitate the control of complex devices like 7-segment displays, motor controllers and l.c.d. displays. The use of macros allows you to control these electronic devices without getting bogged down in understanding the programming involved.

Flowcode produces MPASM code which is compatible with virtually all PICmicroprogrammers. When used in conjunction with the Version 2 development board this provides a seamless solution that allows you to program chips in minutes.

● Requires no programming experience ● Allows complex PICmicro applications to be designed quickly ● Uses international standard flow chart symbols (ISO5807) ● Full on-screen simulation allows debugging and speeds up the development process ● Facilitates learning via a full suite of demonstration tutorials ● Produces ASM code for a range of 8, 18, 28 and 40-pin devices ● Institutional versions include virtual systems (burglar alarms, car parks etc.).



**Burglar Alarm Simulation** 

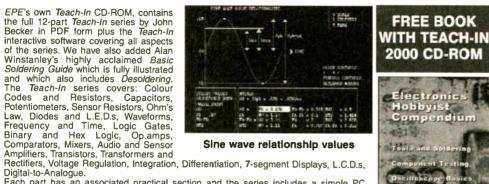
PRICES Prices for each of the CD-ROMs above are: (Order form on next page) Hobbylst/Student Institutional (Schools/HE/FE/Industry) Flowcode Institutional Institutional 10 user (Network Licence) Site Licence £45 inc VAT £99 plus VAT £70 plus VAT £249 plus VAT £599 plus VAT

(UK and EU customers add VAT at 17.5% to "plus VAT" prices)

Everyday Practical Electronics, April 2003

# TEACH-IN 2000 – LEARN ELECTRONICS WITH EPE

EPE's own Teach-In CD-ROM, contains the full 12-part *Feach-In* series by John Becker in PDF form plus the *Teach-In* interactive software covering all aspects of the series. We have also added Alan Winstanley's highly acclaimed *Basic Soldering Guide* which is fully illustrated and which also includes *Desoldering*.



22

Each part has an associated practical section and the series includes a simple PC interface so you can use your PC as a basic oscilloscope with the various circuits. A hands-on approach to electronics with numerous breadboard circuits to try out.

£12.45 including VAT and postage. Requires Adobe Acrobat (available free from the Internet - www.adobe.com/acrobat).

FREE WITH EACH TEACH-IN CD-ROM - Electronics Hobbyist Compendium 80-page book by Robert Penfold. Covers Tools For The Job; Component Testing; Oscilloscope Basics.

ELECTRONICS IN CONTROL Two colourful animated courses for students on one CD-ROM. These cover Key Stage 3 and GCSE syllabuses. Key Stage 3: A pictorial look at the Electronics section featuring animations and video clips. Provides an ideal introduction or revision guide, including multi-choice questions with feedback. GCSE: Aimed at the Electronics in many Design & Technology courses, it covers many sections of GCSE Electronics. Provides an ideal revision guide with Homework Questions on each chapter. Worked answers with an access code are provided on a special website.

Single User £29 Inc. VAT. Multiple User £39 plus VAT Student copies (available only with a multiple user copy) £6 plus VAT (UK and EU customers add VAT at 17.5% to "plus VAT" prices)

# MODULAR CIRCUIT DESIGN




Contains a range of tried and tested analogue and digital circuit modules, together with the knowledge to use and interface them. Thus allowing anyone with a basic understanding of circuit symbols to design and build their own projects. Version 3 includes data and circuit modules for a range of popular PICs; includes PICAXE circuits, the system which enables a PIC to be programmed without a programmer, and without removing it from the circuit. Shows where to obtain free software downloads to enable BASIC programming. Essential information for anyone undertaking GCSE or "A" level electronics or technology and for hobbyists who want to get to grips with project design. Over seventy different Input, Processor and Output modules are illustrated and fully described, together with detailed information on construction, fault finding and components, including circuit symbols, pinouts, power supplies, decoupling etc.

User £19.95 Inc. VAT. Multiple User £34 plus VAT (UK and EU customers add VAT at 17.5% to "plus VAT" prices)

# Minimum system requirements for these CD-ROMs: Pentium PC, CD-ROM drive, 32MB RAM, 10MB hard disk space. Windows 95/98/NT/2000/ME/XP, mouse, sound card, web browser.

| Please send me:       CD-ROM ORDER FORM         Electronic Projects       Electronic Circuits & Components V2.0         Analogue Electronics       Version required:         Digital Electronics V2.0       Hobbyist/Student         Filters       Institutional         Robotics & Mechatronics       Institutional 10 user         Assembler for PICmicro       Site licence         'C' for PICmicro       Site licence         Flowcode for PICmicro       Digital Works 3.0 | S                               |
|----------------------------------------------------------------------------------------------------------------------------------------------------------------------------------------------------------------------------------------------------------------------------------------------------------------------------------------------------------------------------------------------------------------------------------------------------------------------------------|---------------------------------|
| <ul> <li>PICmicro Development Board (hardware)</li> <li>Development Board UK plugtop power supply</li> <li>Development Board 25-way connecting lead</li> </ul>                                                                                                                                                                                                                                                                                                                   | Ins                             |
| <ul> <li>□ Teach-in 2000 + FREE BOOK</li> <li>□ Electronic Components Photos</li> <li>□ Electronics in Control - Single User</li> <li>□ Electronics in Control - Multiple User</li> <li>□ Modular Circuit Design - Single User</li> <li>□ Modular Circuit Design - Multiple User</li> </ul>                                                                                                                                                                                      | bas<br>(do<br>(Eu<br>VAT<br>nun |
| Full name:                                                                                                                                                                                                                                                                                                                                                                                                                                                                       |                                 |
| Address:                                                                                                                                                                                                                                                                                                                                                                                                                                                                         |                                 |
|                                                                                                                                                                                                                                                                                                                                                                                                                                                                                  |                                 |
|                                                                                                                                                                                                                                                                                                                                                                                                                                                                                  | 01                              |
| Signature:       I enclose cheque/PO in £ sterling payable to WIMBORNE PUBLISHING LTD for £         Please charge my Visa/Mastercard/Amex/Diners Club/Switch: £       Card expiry date:         Card No:       Switch Issue No.                                                                                                                                                                                                                                                  | G                               |
| Card Security Code (The last 3 digits on or just under the signature strip)                                                                                                                                                                                                                                                                                                                                                                                                      | ww                              |

# **DIGITAL WORKS 3.0**



Counter project

Digital Works Version 3.0 is a graphical design tool that enables you to construct digital logic circuits and analyze their behaviour. It is so simple to use that it will take you less than 10 minutes to make your first digital design. It is so powerful that you will never outgrow its capability • Software for simulating digital logic circuits . Create your own macros - highly scalable • Create your own circuits, components, and i.c.s • Easy-to-use digital interface • Animation brings circuits to life • Vast library of logic macros and 74 series i.c.s with data sheets Powerful tool for designing and learning. Hobbylst/Student £45 inc. VAT. Institutional £99 plus VAT. Institutional 10 user £199 plus VAT. Site Licence £499 plus VAT.

# **ELECTRONIC COMPONENTS PHOTOS**

A high quality selection of over 200 JPG

images of electronic components. This selection of high resolution photos can be used to enhance projects and presentations or to help with training and educational material. They are royalty free for use in commercial or



personal printed projects, and can also be used royalty free in books, catalogues, magazine articles as well as worldwide web pages (subject to restrictions – see licence for full details). Also contains a FREE 30-day evaluation of

Paint Shop Pro 6 - Paint Shop Pro image editing tips and on-line help included!

Price £19.95 Inc. VAT

|       | ORDERING<br>ALL PRICES INCLUDE UK<br>POSTAGE                                                                                                                                                                                                                                              |
|-------|-------------------------------------------------------------------------------------------------------------------------------------------------------------------------------------------------------------------------------------------------------------------------------------------|
|       | Student/Single User/Standard Version<br>price includes postage to most<br>countries in the world<br>EU residents outside the UK add £5 for<br>airmail postage per order                                                                                                                   |
|       | Institutional, Multiple User and Deluxe<br>Versions – overseas readers add £5 to the<br>basic price of each order for airmail postage<br>(do not add VAT unless you live in an EU<br>(European Union) country, then add 17½%<br>VAT or provide your official VAT registration<br>number). |
|       | Send your order to:<br>Direct Book Service<br>Wimborne Publishing Ltd<br>408 Wimborne Road East<br>Ferndown, Dorset BH22 9ND                                                                                                                                                              |
| · · · | To order by phone ring<br>01202 873872. Fax: 01202 874562<br>Goods are normally sent within seven days<br>E-mail: orders@wimborne.co.uk                                                                                                                                                   |
|       | Online shop:<br>www.epemag.wimborne.co.uk/shopdoor.htm                                                                                                                                                                                                                                    |



WHETHER your interest is in restoring domestic radio and TV or in amateur radio, in military, aeronautical or marine communications, in radar and radio navigation, in instruments, in broadcasting, in audio and recording, or in professional radio systems fixed or mobile, RADIO BYGONES is the magazine for you.

ARTICLES on restoration and repair, history, circuit techniques, personalities, reminiscences and just plain nostalgia – you'll find them all. Plus features on museums and private collections and a full-colour photo-feature in every issue.

ITS MOSTLY about valves, of course, but 'solid-state' – whether of the coherer and spark-gap variety or early transistors – also has a place.

FROM THE DAYS of Maxwell, Hertz, Lodge and Marconi to what was the state-of-the-art just a few short years ago . . .

There is also a selection of free readers' For Sale and Wanted advertisements in every issue.

## Radio Bygones covers it all!

THE MAGAZINE is published six times a year, and is available by postal subscription. It is not available at newsagents.

TO TAKE OUT a subscription, or to request a sample copy, please complete the form below and return it to: **RADIO BYGONES, Wimborne Publishing Ltd, 408 Wimborne Road East, Ferndown, Dorset BH22 9ND.** Tel: 01202 873872. Fax 01202 874562. Web sites: www.radiobygones.co.uk www.radiobygones.com

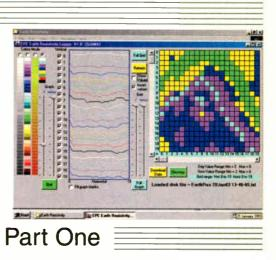
## **RADIO BYGONES ORDER FORM**

| A SAMPLE COPY of Radio Bygones          |             | <b>£</b> 3.25          |
|-----------------------------------------|-------------|------------------------|
| (Add 70p for overseas Airmail p         | ostage)     |                        |
| SUBSCRIPTIONS (post paid):              | 1 YEAR      | 2 YEAR                 |
| UNITED KINGDOM                          | £18.50      | £35.00                 |
| <b>Rest of Europe (Airmail)</b>         | £20.50      | <b>£</b> 39. <b>00</b> |
| REST OF THE WORLD (AIRMAIL)             | £24.50      | £47.00                 |
| Yes, I would like a sample cop          | y of RADIO  | Bygones                |
| Yes, I would like to take out a         | subscriptio | on for:                |
| 🔲 One year (6 issues) 🛛 🔲 T             | wo years (1 | l2 issues)             |
| $\fboxline$ I enclose a cheque/PO for £ | ра          | yable to               |
| Wimborne Publishing Ltd (Pay            | ment in £ S | terling only           |
| Please debit my Visa/Mastercar          | d/Amex/Di   | ners/Switch            |

My card number is:

| Please print clearly, and check that you have the number correct |
|------------------------------------------------------------------|
| Card Expiry Date:Switch Issue No                                 |
| Card Security Number                                             |
| My name is                                                       |
| My address                                                       |
| Post Code/Zip                                                    |
| Геl. No                                                          |
| Signed                                                           |

# Constructional Project EARTH RESISTIVITY LOGGER JOHN BECKER



Help your local archaeological society to locate and reveal the hidden mysteries of our ancestors.

ANUARY and February 1997 saw the publication in *EPE* of Robert Beck's *Earth Resistivity Meter*, an electronic tool to assist amateur archaeological societies "see beneath the soil" in their search for ruins and other hidden features.

The design presented here is based upon the same concept as used in Robert's circuit, but it has been considerably simplified in terms of the components count and their ready-availability. Significantly, it has also been put under the command of a PIC microcontroller and provided with data logging facilities. The principal features of this design are outlined in Table 1.

#### DOWN TO EARTH

Before going any further, though, the author wishes to "put his cards on the survey grid". He is not an archaeologist and has approached this design purely as an electronic problem to be solved – transmit a signal, retrieve it at a distance and store it for later analysis.

Along the path to this end, he has researched a fair bit, chatted with a local archaeological society and with *EPE* readers who have knowledge in this field. Most importantly, Nick Tile, *EPE* reader and friend of the author, has spent several months successfully using the prototype for active archaeological survey work. More on this in Part 2. Further reference to Nick's surveying will be made during this article.

A list of useful references is quoted at the end of Part 2, to which readers are referred for more information on surveying techniques. The main reference source used by the author has been Anthony Clark's Seeing Beneath the Soil.

## BASIC PRINCIPLES

For the sake of readers who have not yet been enticed into joining their local archaeological society in search of knowledge about our ancestors and how they lived, it is appropriate to outline how electronics can help us see subterranean features without ever touching a spade or trowel.

When two conductors are placed in moist soil with a d.c. voltage source

connected across them, current will flow between them, just as it does through an ordinary resistor.

The amount of current that flows depends on how much resistance the soil interposes between the two electrodes. The value depends on several factors, the soil's water content and chemical make-up (i.e. the impurities the water contains), and the presence (or absence) of non-conductive objects. The relationship is complex, and will not be discussed in detail here, although some experiments which should give an insight into it are suggested in the text file supplied with the software. It is discussed more fully by Anthony Clark in his book.

The current flow through soil is also complicated by the fact that it is not flowing in a straight line, as it does (in effect) through an ordinary resistor. The current can simultaneously flow through a multitude of paths, not only horizontally, but three-dimensionally, as illustrated in Fig.1. It also radiates outwards beyond the

EPE

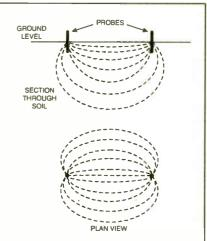


Fig.1. Current paths set up by probe array.

main field, as you will see presently from Fig.2.

t is not flowes (in effect) . The current bugh a multiizontally, but lustrated in ds beyond the The values of resistance of innumerable paths effectively in parallel within a given volume of soil, and each experiencing different values of resistance. Despite the complexity, though, as far as the reading on a current meter is concerned, the answer is a single value, and from it an assessment of the soil's relative density can be made.

Prototype Earth Resistivity Logger, housed in a plastic case with transparent lid.

Everyday Practical Electronics, April 2003

What is being looked for in an electronic survey is reliably monitored variations in readings across a site, the pattern of which indicates where different sub-soil features exist.

#### UNIFORMITY PROBLEM

A problem arises, however, in that not only does the soil have resistance, but it also has capacitance and additionally exhibits various electrolysis effects as the d.c. current continues to flow, and most significantly, a polarization process takes place, resulting in progressively changing values on the meter.

To be able to take meaningful readings it is necessary to counteract the polarization effect. This can be done by passing an alternating current through the soil instead of a direct one. With each of the a.c. current's phases, the polarizing effects of the preceding phase are reversed, thus causing a more consistent current flow to occur in both directions.

Whilst the soil's electrolysis process will not be reversed, its effect is likely to be so minute in relation to the polarization effect, that it can be ignored during the relatively brief time during which current flow readings are taken.

The capacitance effects are also largely overcome by using an alternating current at a suitable frequency.

### **PROBING FREQUENCY**

The question then arises: at what frequency should the current direction be repeatedly reversed? Too high a frequency will cause the soil's capacitance effects to "mop-up" and attenuate the alternating signal's amplitude. Too low a frequency will again cause variation in the monitored readings, albeit smaller than would occur through using a d.c. signal.

It appears that the optimum rate at which the signal phases must be changed has been established at around 137Hz (Anthony Clark quotes 137.5Hz but also says that 67Hz is used in some equipment). These frequencies assist in not only the elimination of the polarizing effects, but also in reducing the affect of other alternating electrical fields which might be present in the site being surveyed, such as a 50Hz mains frequency, for instance.

### TABLE 1. WHAT IT DOES

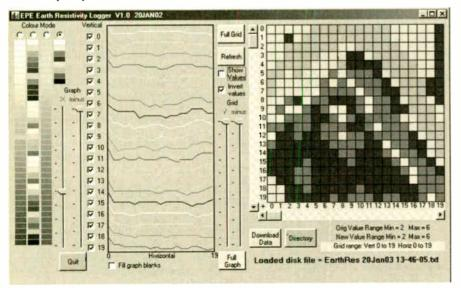
- The PIC microcontroller performs the following functions:
- Generates 137Hz square wave ground-penetrating transmission signal
- Converts the received and amplified analogue signal to a 10-bit digital value
- Stores each converted value to user-specified non-volatile (EEPROM) memory address representing specific site plotting coordinates
- Continually displays immediate real-time data and coordinates on alphanumeric liquid crystal display (l.c.d.)
- On request, outputs stored data via serial link to Windows 95/98/ME PC for storage to disk and subsequent analysis

#### Other features of the logger include:

- Switchable output resistance to vary transmission current
- Switchable amplifier gain, x1, x10, x100
- Pushswitch selection of survey site row and column coordinates allocation in memory
- Memory capacity for 16384 10-bit samples, representing a survey site grid of 128 x 128 squares
- Data storage action under complete user control
- Data locations may be overwritten with fresh data if required
- Sampled data stays in memory indefinitely, even after power switch-off
- Recall of last used survey coordinate when next switched on, allowing survey to be spread over several days or weeks
- Individually stepped push-button recall and display of recorded samples and their coordinates
- Total clearance of memory to zero value upon request, with security feature to help prevent erroneous use
- Operable from any d.c. supply between about 9V and 15V, consuming about 25mA. It is equally suited for use with a 9V PP9-size battery (rechargeable types are available), or a 12V car battery (see later)

#### Software features for the downloaded memory samples include:

- Program written in Visual Basic 6 (VB6)
- Disk storage under unique dated and timed file name
- Graphical display of data on PC screen as waveform graphs and value-related coloured or grey-scale grid squares
- Four screen slider controls allow data to be processed for best visual contrast to aid analysis
- Facility to invert data values for viewing as "valleys" or "peaks"
- Main screen display as 20 x 20 samples block, with vertical and horizontal panning across full 128 x 128 grid
- Secondary screen displays of separate grid or graph data for full 128 x 128 samples block
- Zoom facility for closer examination of separate graph and grid data
- Reloading of previous survey files via dedicated file selection screen
- Downloaded files stored in format suited for analysis and graphical display via Microsoft Excel (found on most PCs)
- Data may be downloaded to PC as often as required without disrupting its existing on-board storage (allowing on-going visual display of site progress across long periods)
- Suited to survey monitoring using any of the standard probing techniques (Wenner, Schlumberger, Twin-Probe, etc).



Typical example of one of the three analysis screens used by the Earth Resistivity Logger's PC software. The other two show full-screen displays of grid or graph data for a 128 x 128 samples survey site, with zoom facilities.

*EPE* contributor Aubrey Scoon has researched into this latter aspect and has reported the presence of many other frequencies in some locations he has examined, some emanating from a nearby "supercomputer" in one instance.

The frequencies of 67Hz and 137Hz (the latter is used in this Logger), are not a multiple of 50Hz, nor of the 60Hz mains cycle used in some countries, such as the USA. Thus, by performing rectification or sampling that is synchronised with the transmission signal, the effects of these extraneous fields can be reduced. They are also minimised by the use of a differential amplifier, which will be discussed presently.

It is worth pointing out, however, that in the suburban garden where the author's trials with this Logger were performed in conjunction with an oscilloscope, residual 50Hz mains currents were not evident.

### **MULTIPLE PROBES**

The discussion so far has been in relation to the current flowing between two probes in series with a meter. Over the many years that geophysicists have been electrically probing the soil in their search for minerals and oil deposits (since 1946 says Robert Beck), it has been found that there are better probing techniques than just using two probes. Some of these have been adopted by archaeologists.

Most of the favoured ones all use four probes - two for transmission (TX), and two for reception (RX). The righthand section of Fig.2 shows one way in which the second pair of probes can be used. Anthony Clark says that there are also some techniques that use five probes - with push-pull TX across two and the fifth becoming a grounded reference perhaps?

#### TWIN PROBES

There are several ways in which four probes are used in relation to each other, and each with its own merits. Their use is outlined later, but no quality judgement is offered here on their appropriateness to

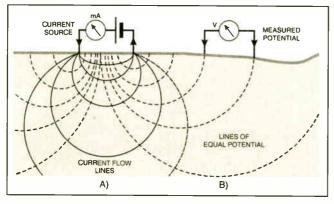


Fig.2. How current flowing between two probes is detected by a second pair.

various survey situations - but it is worth noting that Clark considers the Twin-Probe technique to be the most favoured for archaeological surveying, although the Wenner technique is said to provide more detailed results. Nick in his extensive use of the prototype adopted the Twin-Probe technique.

The Twin-Probe and Wenner techniques were outlined in Robert Beck's article and were used in the author's garden tests with this Logger. They will be discussed in Part 2 in a bit more detail. Suffice to say for the moment, both involve placing in the soil a reference probe that is connected to the circuit's 0V line (common ground). This is regarded as one half of the TX probes pair.

To the other TX probe is fed the alternating voltage or current, evenly swinging as a square wave above and below the 0V reference value. The function of the TX probes is to set up a field of potential gradient in the soil, which is then sampled by the RX probes.

The RX probes are positioned at distances away from the TX probes as dictated by the probing technique being used. They are connected to the twin inputs of a differential amplifier, whose output signal amplitude is determined by the difference in the two input levels. It is this signal which is then monitored by the control circuit.

It is not even necessary to use special probes, any metal object that does not corrode and can be inserted into the soil with

than that below it, and so a reasonable amount of penetration should be allowed. Robert Beck allows 200mm with his probe struc-

faster

tures discussed in Part 2. With some sites it may be necessary to

evenly damp the soil with water before adequate probing can begin.

#### POWER SUPPLY

The PIC-controlled processing circuit is almost irrelevant to the main aspects of soil monitoring! So first let's look at the power supply requirements, and the simple transmission circuit, both illustrated in Fig.3.

As said in Table 1, the power can originate from any d.c. source (e.g. battery) ranging between about 9V and 15V. This is input via diode D1 to the +5V voltage regulator IC1. The diode prevents distress to the circuit in the event of the battery being connected with the wrong polarity.

The regulated +5V output from IC1 powers the main PIC-controlled circuit, which must not receive a supply significantly greater than +5V. It also provides the positive power to the TX and RX circuits. Both of these circuits additionally need an equivalent negative supply. This is generated from the +5V line by the voltage inverting chip IC2, which outputs a voltage of close to -5V.

### TRANSMISSION OUTPUT

Op.amp IC3 is the device which feeds the 137Hz alternating signal to one TX probe (the "active" TX probe). As previously said,

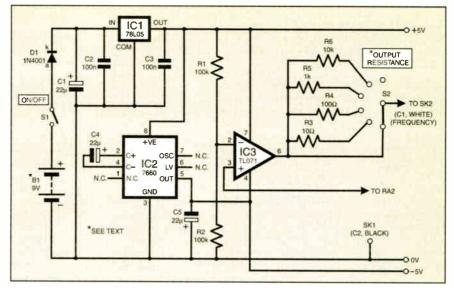


Fig.3. Power supply and transmission interface circuit for the Earth Resistivity Logger.

a wire attached will

do. The probes don't

even need to be

inserted very far, just

enough to penetrate

the soil to make

It will be obvious,

of course, that dry

soil will be less

capable of passing a

current than moist

soil. Keep in mind

that the surface of

the soil can dry out

with its moistness.

contact

electrical

the other TX probe is connected to the 0V power line. IC3 is configured as a comparator whose inverting input (pin 2) is tied to the potential divider chain formed by equalvalue resistors R1 and R2. The resistors are connected across the +5V and 0V lines and the voltage at their junction is thus 2.5V.

The non-inverting input (pin 3) of IC3 is connected to one of the PIC microcontroller's output pins (RA2) and is fed with a 137Hz square wave, generated by the software, and which alternates between +5V and 0V. As this square wave repeatedly crosses above and below the 2.5V reference voltage, IC3's comparator action takes place and its output (pin 6) alternates between the device's upper and lower voltage limits, i.e. swinging between about +4V and -4V.

Note that the op.amp to which the TX probes are connected (IC3) is short-circuit protected internally and is unlikely to suffer if the probes accidentally come into contact with each other while the power is switched on. However, do not sustain such contact since it could cause regulator IC1 to get hot, and it will shorten the battery charge life.

## OUTPUT RESISTANCE

Depending on the probing technique used, experienced geophysicists can determine not only the subterranean density, but also its possible composition. This is apparently achieved by pre-setting the current which flows between the two TX probes.

Robert discussed this in the '97 text, referring to the technique as providing a "constant current". It would appear, though, that his circuit did not provide a constant current in the literal sense - same current flowing irrespective of resistive conditions - but rather it provided a current limit. It is the same limiting approach that has been taken in this Logger design.

The output from IC3 can be switched by S2 to the active TX probe via one of five paths. These comprise a direct unlimited path, and four limiting paths via resistors R3 to R6, in order of  $10\Omega$ ,  $100\Omega$ ,  $1k\Omega$  and  $10k\Omega$ 

Readers are referred to the publications listed in Part 2 for information on resistive path use. The field tests performed by

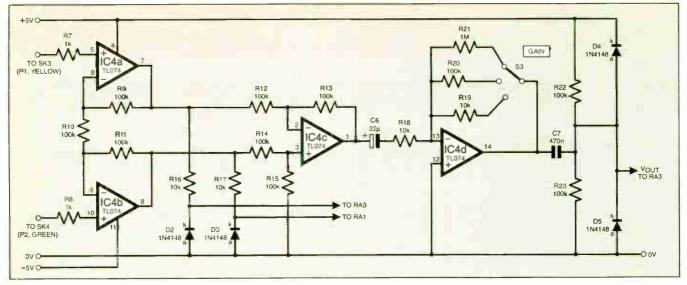


Fig.4. Differential amplifier that receives, amplifies and conditions the RX probes signal prior to sending to the ADC input of the PIC microcontroller.

the author and Nick Tile were carried out via the direct TX path (Nick says he has not found the switchable resistance facility to be useful). In this role, the signal amplitude across the TX probes is picked up by the RX probes simply as an alternating signal whose amplitude varies according to the soil density it has to pass through.

## RECEIVING CIRCUIT

The receiving circuit is shown in Fig.4. The twin RX probes and their received d.c. coupled signals are connected via buffering resistors R7 and R8 to the respective inputs of the differential amplifier, formed initially around op.amps IC4a and IC4b and having a gain of three. The outputs from these op.amps are summed, still as d.c. signals, by op.amp IC4c, which provides unity gain.

The resulting signal represents the difference between the two input signal levels. It is now a.c. coupled via capacitor

C6 to the amplifying stage around IC4d. Here the gain can be switched by S3 between  $\times 1$ ,  $\times 10$  and  $\times 100$ . In the prototype's garden tests, the  $\times 1$  gain was satisfactory across the maximum probe separation distance that the dense garden flower beds would allow (11 metres)! Nick says he prefers the  $\times 10$  setting.

At this stage the signal is swinging above and below 0V. It has to be shifted so that it only swings between 0V and +5V at the maximum extremes, to suit the PIC microcontroller's limits. This is achieved by a.c. coupling the signal via capacitor C7 to the level-shifting potential divider formed by resistors R22 and R23. Diodes D4 and D5 limit the maximum voltage swing then fed to the PIC, preventing it from swinging above or below the PIC's limits of acceptance.

It will be seen that two additional signal paths are provided from the output of IC4a/b and consist of resistors R16 and R17 plus diodes D2 and D3. These are not part of the required analogue processing circuit but were included for use during software development. Their function will be described presently.

## CONTROLLER CIRCUIT

The PIC-controlled processing circuit is shown in Fig.5. At its heart is a PIC16F876 microcontroller, IC5, manufactured by Microchip. It is run at 3-6864MHz, as set by crystal X1. The frequency may seem unusual, but crystals tuned to it are standard products. Its choice provides greater accuracy of the baud rate at which the logged data is output to the computer.

The software-generated 137Hz square wave pulse train is output via pin RA2, and fed to the TX op.amp IC3 in Fig.3.

Pin RA3 is the pin to which the levelshifted signal output from IC4d is input. The pin is configured by the software as an analogue-to-digital converter (ADC).

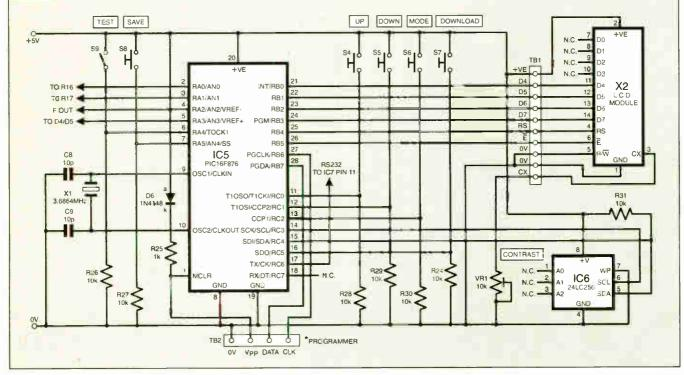


Fig.5. PIC-controlled processing, display and data storage circuit.

The PIC repeatedly converts the input signal to a 10-bit binary value which it outputs for display on the 2-line  $\times$  16-character l.c.d. X2, as a decimal number. As usual with the author's designs, the l.c.d. is controlled in 4-bit mode (and its pinouts on the printed circuit board are in his standard order). Its screen contrast is adjustable by preset VR1.

Pressing switch S8 causes the PIC to store (Save) the ADC's 10-bit binary output value to the 32 kilobyte (32768 bytes) serial EEPROM chip, IC6, at the address set by the user via switches S4 to S6. This chip is another Microchip device, and was first demonstrated by the author in his *PIC16F87x Data Logger* of Aug/Sep '99. Its device number, 24LC256, indicates that it has 256K single-bit memory locations. These are accessed as 8-bit bytes.

In other applications, the 24LC256 is capable of being multiplexed with seven others of its type, using its A0 to A2 inputs to set each device's multiplexed address. In this application they are left unconnected, leaving them biased internally. Resistor R31 is essential to the correct reading of the device's retrieved data output value.

The 24LC256 data sheet can be downloaded from Microchip's web site (www.microchip.com).

Data stored in the 24LC256 can be retrieved and downloaded serially to a PC via the RS-232 interface device (IC7) and socket SK5, in Fig.6. Transfer is initiated by pressing switch S7. Once started, all 32K bytes are sent to the PC in consecutive address order.

## DATA SAMPLING

The software controls the output of a train of square wave pulses at the 137Hz rate. Data sampling takes place on each phase of the output pulse (high and low). On each complete cycle, the minimum value received is subtracted from the maximum (to establish the received signal's amplitude) and the result stored to a 32-byte temporary memory block. So that maximum peak-to-peak values of the received square wave have stabilised, the synchronous sampling takes place at the end of each peak.

About once a second, the pulse train stops while the 32 sample values are averaged, and the l.c.d. display updated. The pulse train then recommences for another second. This gives the soil time to respond to the re-application of the a.c. waveform, and for the effects of any d.c. currents to be over-ridden.

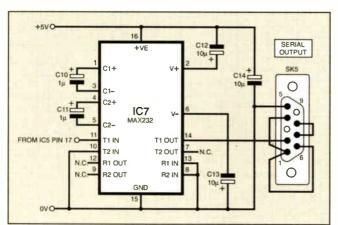


Fig.6. RS-232 interface circuit.

# COMPONENTS

| R21                                                                               | See       100k (12 off)       10Ω       10Ω       10Ω       10Ω       1k (4 off)       10k (12 off)       1M       carbon film or better                                                                                                               |
|-----------------------------------------------------------------------------------|--------------------------------------------------------------------------------------------------------------------------------------------------------------------------------------------------------------------------------------------------------|
| Potentiomete                                                                      | r                                                                                                                                                                                                                                                      |
| VR1                                                                               | 10k min. preset, round                                                                                                                                                                                                                                 |
| Capacitors<br>C1, C4 to<br>C6<br>C2, C3<br>C7<br>C8, C9<br>C10, C11<br>C12 to C14 | 22 $\mu$ radial elect. 25V (4 off)<br>100n ceramic, 5mm<br>pitch (2 off)<br>470n ceramic, 5mm pitch<br>10p ceramic, 5mm pitch<br>(2 off)<br>1 $\mu$ radial elect. 16V (2 off)<br>10 $\mu$ radial elect 16V (3 off)                                     |
| Semiconduct<br>D1<br>D2 to D6<br>IC1<br>IC2<br>IC3<br>IC4<br>IC5                  | ors<br>1N4001 rectifier diode<br>1N4148 signal diode<br>(5 off)<br>78L05 +5V 100mA<br>voltage regulator<br>ICL7660 voltage inverter<br>TL071 f.e.t. op.amp<br>TL074 quad f.e.t. op.amp<br>PIC16F876<br>microcontroller,<br>preprogrammed (see<br>text) |

#### Approx. Cost Guidance Only

£45

|               | exci. Dalls & case                                                                      |
|---------------|-----------------------------------------------------------------------------------------|
| IC6           | 24LC256 256 kilobit<br>serial EEPROM                                                    |
| IC7           | MAX232 RS-232<br>interface driver                                                       |
| Miscellaneou  | S                                                                                       |
| S1, S9        | s.p.s.t. min. toggle switch<br>(2 off)                                                  |
| S2            | 2-pole 6-way rotary<br>switch                                                           |
| S3            | 4-pole 3-way rotary<br>switch                                                           |
| S4 to S8      | min. push-to-make<br>switch (5 off)                                                     |
| SK1 to SK4    | 4mm single-socket,<br>1 each black, white,<br>yellow, green (see<br>text)               |
| SK5           | 9-pin D-type serial<br>connector, female,<br>chassis mounting                           |
| TB1, TB2      | pin-header strips to suit, or<br>1mm terminal pins (2 off)                              |
| X1<br>X2      | 2-2768/Hz crystal<br>2-line, 16-character<br>(per line) alpha-<br>numeric l.c.d. module |
| Printed circu | uit board, available from the                                                           |

Printed circuit board, available from the EPE PCB Service, code 388; plastic case with see-through lid, 190mm x 110mm x 90mm (see text); 8-pin d.i.l. socket (3 off); 14-pin d.i.l. socket; 28-pin d.i.l. socket; knobs (2 off); 4mm plugs, colours to match 4mm sockets (4 off); heavy-duty crocodile clips, with coloured covers to match 4mm sockets (4 off); robust cable for probes (see text); 9V PP3 battery and clip (see text); p.c.b. supports (4 off); nuts and bolts to suit l.c.d. mounting style (4 off each); internal connecting wire; solder, etc.

## TEST VALUE DISPLAY

Resistors R16 and R17, mentioned previously, allow the PIC to monitor the voltage on the outputs of IC4a/IC4b for test purposes, via its ADC inputs RA0/RA1. Diodes D2 and D3 prevent the PIC from receiving damaging negative voltages.

Originally, these outputs were intended purely for development use. However, their use has also proved beneficial in the outdoor monitoring environment and has been retained. The monitored values are displayed in decimal on the l.c.d. and provide indication of relative probe signal strengths, and of the loss of connection to one or more probes.

In relation to this test-motivated option, a second signal strength display option has been included via the software. The second

mode displays the upper and lower peak values of the signal applied to the PIC's RA3 input. The two modes are selected by toggle switch S9.

## SOFTWARE

In common with many other PIC designs, the facility has been provided to program the PIC *in situ*, via connector TB2. Diode D6 and resistor R25 prevent distress to the +5V line during programming. Software, including source code files, for the PIC unit and PC interface is available on 3.5-inch disk from the Editorial office (a small handling charge applies – see *EPE PCB Service* page) or it can be downloaded free from the *EPE* FTP site. The latter is accessible via the top of the home page of the main *EPE* web site at **www.epemag.wimborne.co.uk**. Click on "FTP Site (downloads)", then in turn on PUB and PICS, in which page the files are in the folder named **EarthRes**.

This month's *ShopTalk* page provides information about obtaining pre-programmed PICs.

The PIC program (ASM) was written in TASM, although the run-time assembly is supplied as an MPASM HEX file, which has configuration values embedded in it (crystal XT, WDT off, POR on, all other values off).

Regarding the PC interface, if you have Visual Basic 6 already installed on your machine, you only need to use files **EarthRes.exe** and **INPOUT.DLL**. Copy them into a new folder named **C:\EARTH RES**, or any other of your choosing on Drive C (the usual hard drive letter).

The ability to install to another drive letter, e.g. Drive E on a partitioned drive, has not been provided with this program. Although the author has previously offered the option with other VB6 programs, feedback from readers has indicated that the option is not always reliable with some systems. Consequently, it has been dropped from this program. Readers who know how this option can be reliably implemented with VB6 are invited to tell the author at *EPE*!

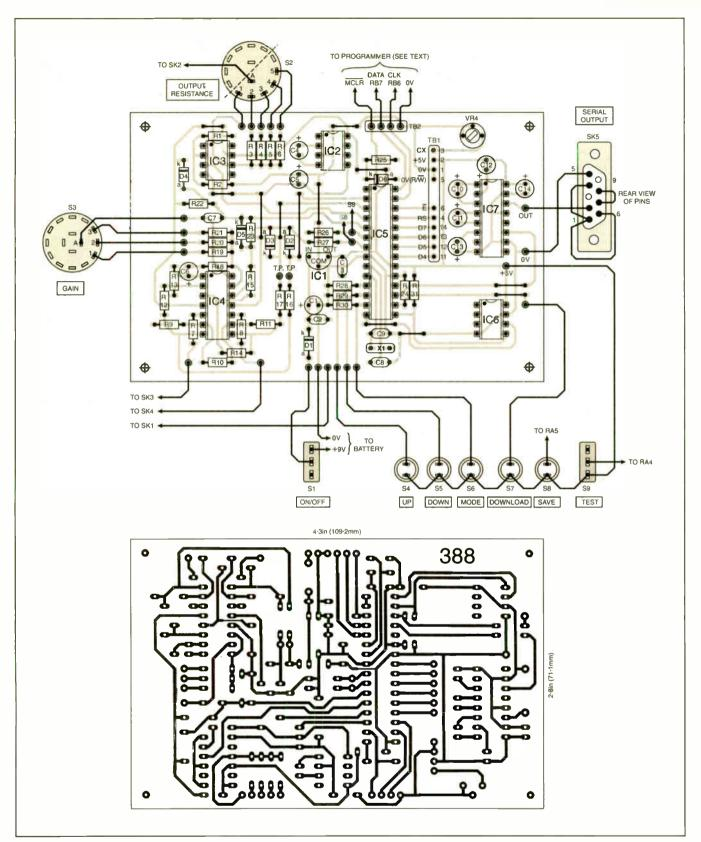


Fig.7. Printed circuit board component layout and full-size copper foil master track pattern for the Earth Resistivity Logger.

If you do not have VB6, you need three other files, **comdlg32.ocx**, **Mscomctl.ocx** and **Msvbm60.dll**, held on our 3.5-inch disk named Interface Disk 1, and in the Interface folder on the FTP site (they are also included with the *Toolkit TK3* software). These files must be copied into the same folder as the other Earth Resistivity files.

#### CONSTRUCTION


Details of the component and track layouts for the printed circuit board (p.c.b.)

Everyday Practical Electronics, April 2003

are shown in Fig.7. This board is available from the *EPE PCB Service*, code 388.

Assemble in any preferred order, ensuring that all the on-board link wires are included, and that all polarity-conscious components are the correct way round. The use of sockets for all the dual-in-line (d.i.l.) i.c.s is recommended; it is *essential* to use one for the PIC, IC5. Treat all i.c.s as static sensitive and discharge static electricity from yourself before handling them, by touching the bare grounded metal of an item of earthed equipment, for example. Double-check the perfection of your soldering and component positioning before applying power. Do not insert any of the d.i.l. i.c.s until the correctness of the +5V output from regulator IC1 has been proved.

To provide a degree of waterproofness, the prototype was mounted in a robust plastic box with a see-through lid. The l.c.d. was mounted below the lid on the inside. If a *metal* box with a see-through lid can be found, it would provide even greater durability.



The final prototype board prior to installation.

It is recommended that a case of at least 50 per cent larger than used in the prototype should be employed to allow a large 9V to 12V battery to be adequately housed.

Probe sockets were 2mm types on the prototype, simply because the author had them in stock. It is recommended that 4mm types should be used. These provide greater robustness of the plugged connections and allow them to be removed readily. Nick recommends the use of restraints near the sockets to prevent the connections pulling out during a survey.

The probe sockets should be colour coded, as should their respective plugs. Colour suggestions are shown in the circuit diagrams of Fig.3 and Fig.4, but may be changed to suit availability. It is important NOT to duplicate the colours – doing so could result in leads being incorrectly allocated to probes.

The use of crocodile clips with colourcoded plastic covers was found to facilitate the connection of leads to the probes themselves. Heavy-duty crocodile clips are recommended for ease of use (especially in cooler or wet weather!).

When testing the prototype, it did not appear to matter whether the probe leads were screened or not. Consequently, standard lighting or low current cable could be used. Twin-core mains cable was used by the author and Nick, but in long term surveys it might prove more convenient to have a mix of cable arrangements, of

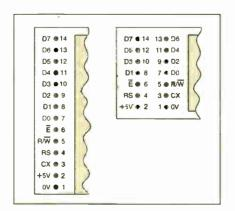


Fig.8. The two "standard" l.c.d. module pinout arrangements.

differing lengths and cores. Obviously the thicker it is, the lower the loss over long lengths. but 50m (say) of such cable is expensive, and heavy to drag about.

Details of constructing customised probes are given in Part 2, but in simple applications four thin metal rods of the type used in gardens as flower supports can be used.

#### TESTING

Having established that +5V is present on the output of regulator IC1, plug in the voltage inverter chip, IC6. and check that around -5V is present on its output. Naturally, always disconnect power before making component changes.

If all is well, the remaining i.c.s can be inserted and the l.c.d. connected. Typical pinouts for the latter are shown in Fig.8. It will probably be necessary to adjust its contrast using VR1 before a display will be seen.

With power switched on again, check that +5V and -5V are still present where they should be. Switch off immediately if they are not, and correct the cause of malfunction.

On line 1 of the l.c.d., the message "SOIL RESISTIVITY" will be displayed briefly before being replaced by some numerical values, with more on line 2.




L.C.D. display following switch-on.



Example display when carrying out soil monitoring with S9 switched on to test mode.

With Test switch S9 switched on, the first two values on line 1 show the monitored values present at the outputs of IC4a/IC4b, as detected by the PIC's ADC conversions. Respectively, they are suffixed by the letters B and A, indicating the op.amp to which they refer (as given in the circuit diagram Fig.4).

With S9 off, the values are the upper and lower peak values resulting from the ADC conversion of the output of IC4d. They are suffixed by the letters H and L (High and Low). Any value between 0 and 1023 could appear at this time for all four readings.



Interior of the case showing the relative positioning of the components. The p.c.b. is the first prototype which did not include the RS-232 device, IC7. The latter can be seen on its own sub-board to the left of the push-switches. It is recommended that a larger case is used to allow a heavier-duty battery to be inserted.

Everyday Practical Electronics, April 2003

At the top right of line 1 is another number, suffixed by a hash symbol (#). This is the processed value that, when Save switch S8 is pressed, is stored to the serial memory as a grid value for the coordinates on line 2. Switching between gain settings using S3, the value will change. (During a survey always keep S3 at the same setting.)

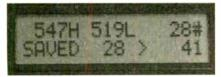
Note that if too strong an input signal is amplified, the op.amp's output may saturate (reach its maximum obtainable level). In practice, keep the value at the right of line 1 well below about 500. A value of 1023 is the maximum that can result from an ADC conversion, indicating that the ADC has received an input voltage equal to the power line voltage of +5V. This is an improbable event as the op.amp output is unlikely to swing that high.

## L.C.D. LINE 2

At the left of line 2 are shown the column and row values which represent the survey grid coordinates, and thus the location in the serial memory at which the processed IC4 value is stored. They are suffixed C and R respectively. An asterisk symbol (\*) will be seen to the right of one or the other of these coordinate values (more on setting coordinates in a moment).

At the right of line 2 is shown the value that is currently stored at the specified memory address. During the survey it will normally show 0 as each new coordinate is selected. When the Save switch S8 is pressed the display will change to repeat the number that has just been saved to the memory as a 2-byte value. At any time during the survey, the coordinate switches may be used to recall the values that are stored for each grid location.

There are three switches for coordinate setting. Two of them, S4 and S5, respectively increment or decrement the value beside which is shown the asterisk. The range is 0 to 127, rolling over to 0 after



Example of display when Save switch S8 is pressed. In this case saving 28 to EEPROM location 41.

incrementing beyond 127, or rolling over to 127 after decrementing below 0.

Pressing Mode switch S6 changes the position of the asterisk, thus allocating the +/- switches to that aspect of the grid, i.e. vertical (column) or horizontal (row).

### DATA TRANSFER SWITCH

Pressing Download switch S7 causes the PIC to send the contents of the serial memory to the PC at a rate of 9600 baud. As previously said, the values for each of the 16384 possible grid coordinates are stored as two bytes – the MSB and LSB of the 10bit ADC values.

No attempt has been made to be selective about which set of values is sent to the PC. All 32768 values are sent on each occasion that S7 is pressed. The transfer takes about 30 seconds.

During transfer, the top l.c.d. line shows the message "SENDING TO PC", with line 2 blank. Upon completion of the transfer, line 2 shows "SENDING FINISHED", and line 1 briefly displays the "SOIL RESISTIVITY" message again, before clearing to once more show the values being sampled.

Line 2 remains with its last message shown until the asterisk (Mode) switch S6 is again pressed, to once more show the coordinate values.



Example display when downloading stored data to a PC-compatible computer has been completed.

Check that all the switches perform as intended. It is not necessary to have probes connected at this time, and it does not matter that the serial download will not be destined anywhere – the PC's data reception side of things will be covered in Part 2.

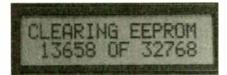
#### PROGRAMMED ASIDE

Incidentally, experiments were made using a graphics l.c.d. instead of an alphanumeric one, to see if survey data could be illustrated by the unit as an inbuilt  $20 \times 20$  grid display. However, the ability to display values as different intensity grey-scales was found to be too limited to justify the extra expense (at least another £30) and so the facility was dropped.

Had the result been acceptable, a PIC16F877 would have been used with the screen, in a manner similar to the author's Using Graphics L.C.D.s with PICs article of Jan '01.

### EEPROM RESETTING

The contents of the serial EEPROM can be reset to zero when required. As a security measure (to avoid resetting inappropriately!), the reset routine can only be called at the moment that the power is being switched on. With the power off, press and hold down Save switch S8, then switch on the power. When the message CLEARING EEPROM is seen, release S8.



Example display during serial memory resetting.

On line 2 will be a progress count display as the software writes zeros to all 32768 EEPROM data locations. It is a somewhat lengthy process, taking about three and half minutes. This is due to numerous essential delays that are built into the writing procedure.

The software for the EEPROM writing and reading was originally downloaded from Microchip's CD-ROM for use in the *PIC16F877 Data Logger* referred to earlier. It is recommended that you do not attempt to modify Microchip's coding to speed the resetting process!

On completion of the resetting, which also resets the column and row values, the screen briefly shows the SOIL RESISTIV-ITY message and proceeds in the normal way as described earlier.

## NEXT MONTH

In the final part next month, the PCcompatible Windows software is described and probing methods discussed.

| THE No.1 MAGAZINE FOR ELECTRONICS TECHNOLOGY & COMPUTER PROJECTS                                                                                                                                                                                    | <b>NEWSAGENTS ORDER FORM</b><br>Please reserve/deliver a copy of <i>Everyday</i><br><i>Practical Electronics</i> for me each month |  |
|-----------------------------------------------------------------------------------------------------------------------------------------------------------------------------------------------------------------------------------------------------|------------------------------------------------------------------------------------------------------------------------------------|--|
| Signed                                                                                                                                                                                                                                              |                                                                                                                                    |  |
| Name and Address                                                                                                                                                                                                                                    |                                                                                                                                    |  |
|                                                                                                                                                                                                                                                     |                                                                                                                                    |  |
|                                                                                                                                                                                                                                                     | Post Code                                                                                                                          |  |
| <i>Everyday Practical Electronics</i> is published on the second Thursday of each month and distributed S.O.R. by COMAG Make sure of your copy of <i>EPE</i> each month – cut out or photostat this form, fill it in and hand it to your newsagent. |                                                                                                                                    |  |

FREE Electronics Hobbylst Compendium book with Teach-In 2000 CD-ROM



The whole of the 12-part Teach-In 2000 series by John Becker (published in EPE Nov '99 to Oct 2000) is now available on CD-ROM. Plus the Teach-In 2000 interac-tive software covering all aspects of the series and Alan Winstanley's Basic Soldering Guide (including illustrations and Desoldering). Teach-In 2000 covers all the basic principles of elec-tropics from Obmol usu to Disense including on Aces

tronics from Ohm's Law to Displays, including Op.Amps, Logic Gates etc. Each part has its own section on the interactive software where you can also change component values in the various on-screen demonstration circuits.

The series gives a hands-on approach to electronics with numerous breadboard circuits to try out, plus a simple computer interface which allows a PC to be used as a basic oscilloscope

ONLY £12.45 including VAT and p&p

Order code Teach-In CD-ROM



## INTRODUCING ROBOTICS WITH LEGO MINDSTORMS Robert Penfold

vs the reader how to build a variety of increasingly sophis-Show Shows the reader how to build a variety of increasingly sophis-ticated computer controlled robots using the brilliant Lego Mindstorms Robotic Invention System (RIS). Initially covers fundamental building techniques and mechanics needed to construct strong and efficient robots using the various "cikk-together" components supplied in the basic RIS kit. Then explains in simple terms how the "brain" of the robot may be programmed on screen using a PC and "zapped" to the robot over an infra-red link. Also, shows how a more sophisticated Windows programming language such as Visual BASIC may be used to control the robots. Details building and programming instructions provided,

Details building and programming instructions provided, including numerous step-by-step photographs.

288 pages – large format Order code BP901 £14,99

## MORE ADVANCED ROBOTICS WITH LEGO MINDSTORMS - Robert Penfold

#### Covers the Vision Command System

Covers the Vision Command System Shows the reader how to extend the capabilities of the brilliant Lego Mindstorms Robotic Invention System (RIS) by using Lego's own accessories and some sim-ple home constructed units. You will be able to build robots that can provide you with 'waiter service' when you clap your hands, perform tricks, 'see' and avoid objects by using 'bats radar', or accurately follow a line marked on the floor. Learn to use additional types of sensors including rotation, light, temperature, sound and ultrasonic and also explore the possibilities provid-ed by using an additional (thrid) motor. For the less experienced, RCX code programs accompany most of the featured robots. However, the more adventurous reader is also shown how to write programs using Microsoft's VisualBASIC running with the ActiveX con-trol (Spirit, OCX) that is provided with the RIS kit. Detailed building instructions are provided for the fea-tured robots, including numerous step-by-step pho-tographs. The designs include rover vehicles, a virtual pet, a robot arm, an 'intelligent' sweet dispenser and a colour conscious robot that will try to grab objects of a specific colour. 208 pages Order COM

| 298 pages | Order code BP902 | £14. |
|-----------|------------------|------|
|-----------|------------------|------|

ANDROIDS, ROBOTS AND ANIMATRONS - Second

ANDROIDS, ROBOTS AND ANIMATRONS – Second Edition – John lovine Build your own working robot or android using both off-the-shelf and workshop constructed materials and devices. Computer control gives these robots and androids two types of artificial intelligence (an expert sys-tem and a neural network). A lifelike android hand can be built and programmed to function doing repetitive tasks. A fully animated robot or android can also be built and pro-crammed to pedperm a wide variety of function

fully animated robot or android can also be built and pro-grammed to perform a wide variety of functions. The contents include an Overview of State-of-the-Art Robots; Robotic Locomotion; Motors and Power Controllers; All Types of Sensors; Tilt; Bump; Road and Wall Detection; Light; Speech and Sound Recognition; Robotic Intelligence (Expert Type) Using a Single-Board Computer Programmed in BASIC; Robotic Intelligence (Neutral Type) Using Simple Neural Networks (Insect Intelligence); Making a Lifelike Android Hand; A Computer-Controlled Robotic Insect Programmed in BASIC; Telepresence Robots With Actual Arcade and Virtual Reality Applications; A Computer-Controlled Robotic Arm; Animated Robots and Androids; Real-World Robotic Applications. Robotic Applications.

Order code MGH1 224 pages £16.99

# DIRECT BOOK SERVICE

#### NOTE: ALL PRICES INCLUDE UK POSTAGE

The books listed have been selected by Everyday Practical Electronics editorial staff as being of special interest to everyone involved in electronics and computing. They are supplied by mail order to your door. Full ordering details are given on the last book page.

For a further selection of books see the next two issues of EPE.

# Radio

#### **BASIC RADIO PRINCIPLES AND TECHNOLOGY** lan Poole

Radio technology is becoming increasingly important in today's high technology society. There are the traditional uses of radio which include broadcasting and point to point radio as well as the new technologies of satellites and cellular phones. All of these developments mean there is a growing need for radio engineers at all levels. Assuming a basic knowledge of electronics, this book

Provides an easy to understand grounding in the topic. Chapters in the book: Radio Today, Yesterday, and Tomorrow; Radio Waves and Propagation; Capacitors, Inductors, and Filters; Modulation; Receivers; Transmitters; Antenna Systems; Broadcasting; Satellites; Personal Communications; Appendix – Basic Calculations.

263 pages Order code NE30

#### PROJECTS FOR RADIO AMATEURS AND S.W.L.S. R. A. Penfold

This book describes a number of electronic circuits, most of which are quite simple, which can be used to enhance

The circuits covered include: An aerial tuning unit; A simple active aerial; An add-on b.f.o. for portable sets; A wavetrap to combat signals on spurious responses; An audio notch filter; A parametric equaliser; C.W. and S.S.B. audio filters; Simple noise limiters; A speech processor; A volume expander.

Other useful circuits include a crystal oscillator, and RTTY/C.W. tone decoder, and a RTTY serial to parallel converter. A full range of interesting and useful circuits for short wave enthusiasts. Order code BP304

£4.45

£17.99

#### AN INTRODUCTION TO AMATEUR RADIO I. D. Poole

Amateur radio is a unique and fascinating hobby which has attracted thousands of people since it began at the turn of the century. This book gives the newcomer a com-prehensive and easy to understand guide through the subject so that the reader can gain the most from the hobby. It then remains an essential reference volume to be used time and easing. These neutrad isolute the beside be used time and again. Topics covered include the basic aspects of the hobby, such as operating procedures, jar-gon and setting up a station. Technical topics covered include propagation, receivers, transmitters and aerials etc

150 pages Order code BP257 £5,49

#### VALVE RADIO AND AUDIO REPAIR HANDBOOK Chas Miller

This book is not only an essential read for every profes-sional working with antique radio and gramophone equipment, but also dealers, collectors and valve techequipment, but also dealers, collectors and valve tech-nology enthusiasts the world over. The emphasis is firm-ly on the practicalities of repairing and restoring, so technical content is kept to a minimum, and always explained in a way that can be followed by readers with no background in electronics. Those who have a good grounding in electronics, but wish to learn more about the practical aspects, will benefit from the emphasis given to hands-on repair work, covering mechanical as well as electrical aspects of servicing. Repair techniques are also illustrated throughout. A large reference section provides a range of infor-

mation compiled from many contemporary sources, and includes specialist dealers for valves, components and complete receivers

Order code NE34

£20.99



288 pages

#### MULTIMEDIA ON THE PC

92 pages

.99

In this book, you'll find out what a CD ROM is, how it works, and why it is such a perfect add-on for a PC, allowing you to buy programmes, text, graphics and sound on a CD. It also describes the installation of a CD ROM drive and a sound card, pointing out the common probleme that arise and then shows how to use them to problems that arise, and then shows how to use them to create a complete multimedia presentation that con-tains text, photos, a soundtrack with your own voice recorded as a commentary, even animation and edited video footage 184 pages £12.95

#### Order code PC112

## HOW TO BUILD YOUR OWN PC - Third Edition

Morris Rosenthal More and more people are building the own PCs. They get more value for their money, they create exactly the machine they want, and the work is highly satisfying and actually fun. That is, if they have a unique begin-ner's guide like this one, which visually demonstrates how to construct a state-of-the-art computer from start to finish

Through 150 crisp photographs and clear but minimal Inrough 150 crisp photographs and clear but minimal text, readers will confidently absorb the concepts of computer building. The extra-big format makes it easy to see what's going on in the pictures. For non-specialists, there's even a graphical glossary that clearly illustrates technical terms. The author goes "under the hood" and shows step-by-step how to create a socket 7 (Pentium and non-intel chipsets) and a Slot 1 (Pentium II) computer couvring What it imp builder pend to II) computer, covering What first-time builders need to know; How to select and purchase parts; How to assemble the PC; How to install Windows 98. The few assemble the total total with the text as a subject, although badly outdated, are in steady demand. This one delivers the expertise and new technology that fledgling computer builders are eagerly looking for.

224 pages – large format Order code MGH2 £20.99

PIC YOUR PERSONAL INTRODUCTORY COURSE SECOND EDITION John Morton Discover the potential of the PIC controller through graded projects – this book revolutionise your electronics construction work! micro A uniquely concise and practical guide to getting up and running with the PIC Microcontroller. The PIC is one of the most popular of the microcontrollers that are transforming electronic project work and product

one of the most popular of the microcontrollers that are transforming electronic project work and product design. Assuming no prior knowledge of microcontrollers and introducing the PIC's capabilities through simple projects, this book is ideal for use in schools and col-leges. It is the ideal introduction for students, teachers, teachers, leges. It is the ideal introduction for students, teachers, technicians and electronics enthusiasts. The step-by-step explanations make it ideal for self-study too: this is not a reference book – you start work with the PIC straight away. The revised second edition covers the popular repro-grammable EEPROM PICs: P16C84/16F84 as well as the P54 and P71 families.

#### Order code NE36 270 pages £13.99

## UNDERSTANDING PC SPECIFICATIONS

A. A. Penfold (Revised Edition) If you require a microcomputer for business applica-tions, or a high quality home computer, an IBM PC or compatible is often the obvious choice. They are com-petitively priced, and are backed up by an enormous range of applications programs, hardware add-ons, etc. The main difficulty for the uninitiated is deciding on the specification that will best suit bis or ber coded. PCs specification that will best suit his or her needs. PCs range from simple systems of limited capabilities up to complex systems that can happily run applications that would have been considered beyond the abilities of a microcomputer not so long ago, it would be very easy to choose a PC system that is inadequate to run your applications efficiently, or one which goes beyond your needs and consequently represents poor value for money.

This book explains PC specifications in detail, and the subjects covered include the following: Differences between types of PC (XT, AT, 80386, etc); Maths co-processors; Input devices (keyboards, mice, and digitisprocessors; Input devices (keyboards, mice, and digitis-ers); Memory, including both expanded (EMS) and extended RAM; RAM disks and disk caches; Floppy disk drive formats and compatibility; Hard disk drives (including interleave factors and access times); Display adaptors, including all standard PC types (CGA, Hercules, Super VGA, etc); Contains everything you need to know if you can't tell your EMS from your EGA! 128 pages Order code BP282

Everyday Practical Electronics, April 2003

# **Theory and Reference**

## Bebop To The Boolean Boogie

By Clive (call me Max) Maxfield Specially imported by EPE - Excellent

value An Unconventional Guide to Electronics Fundamentals.

Components and Processes

This book gives the "big picture" of digital electronics. This indepth, highly readable, up-to-the-minute guide shows you

indepth, highly readable, up-to-the-minute guide shows you how electronic devices work and how they're made. You'll discover how transistors operate, how printed circuit boards are fabricated, and what the innards of memory ICs look like. You'll also gain a working knowledge of Boolean Algebra and Karnaugh Maps, and understand what Reed-Muller logic is and how its used. And there's much, MUCH more (including a recipe for a truly great seafood gumbol), Hundreds of carefully drewn alustrations clearly show the important points of each topic. The author's tongue-n-cheek British humor makes if a delight to read, but this is a REAL technical book, extremely detailed and accurate. REAL technical book, extremely detailed and accurate. A great reference for your own shelf and also an ideal gft for a friend or family member who wants to understand what it is you do all day...

BEBOPE

001E.N

470 pgs – large format Order code BEB1 £26.95

# BEBOP BYTES BACK (and the Beboputer Computer Simulator) CD-ROM

Clive (Max) Maxfield and Alvin Brown

This follow-on to Bebop to the Boolean Boogie is a multimedia extravaganza of information about how computers work. It picks up where "Bebop I" left off, guiding you through the fascinat-ing world of computer design



£7.45

and you'll have a few chuckles, if not belly laughs, along the way. In addition to over 200 megabytes of mega-cool multimedia, the CD-ROM contains a virtual microcomput-er, simulating the motherboard and standard computer peripherals in an extremely realistic manner. In addition to a wealth of technical information, myriad nuggets of triv-ia, and hundreds of carefully drawn illustrations, the CD-ROM contains a set of lab experiments for the virtual microcomputer pioneers. If you're he slightest bit inter-ested in the inner workings of computers, then don't dare to miss this! *Over 800 pages in Adobe Acrobat format* 

Over 800 pages in Adobe Acrobat format £21.95 including VAT and p&p

Order code BEB2 CD-ROM

#### ELECTRONICS MADE SIMPLE lan Sinclair

Assuming no prior knowledge, *Electronics Made Simple* presents an outline of modern electronics with an emphasis on understanding how systems work rather than on sis on understanding how systems work rather than on details of circuit diagrams and calculations. It is ideal for students on a range of courses in electronics, including GCSE, C&G and GNVO, and for students of other subjects who will be using electronic instruments and methods.

Contents: waves and pulses, passive components, active components and ICs, linear circuits, block and circuit diagrams, how radio works, disc and tape record-ing, elements of TV and radar, digital signals, gating and logic circuits, counting and correcting, micro-processors, calculators and computers, miscellaneous systems.

Order code NE23 199 pages £13.99

# SCROGGIE'S FOUNDATIONS OF WIRELESS AND ELECTRONICS - ELEVENTH EDITION

# AND ELECTRONICS - ELEVENTH EDITION S. W. Amos and Roger Amos Scroggie's Foundations is a classic text for anyone work-ing with electronics, who needs to know the art and craft of the subject. It covers both the theory and practical aspects of a huge range of topics from valve and tube technology, and the application of cathode ray tubes to radar, to digital tape systems and optical recording technical recording

techniques

Since Foundations of Wireless was first published over 60

years ago, it has helped many thousands of readers to become familiar with the principles of radio and electronics. The original author Sowerby was succeeded by Scroggie in the 1940s, whose name became synonymous with this classic primer for practitioners and students alike. Stan Amos, one of the fathers of modern electronics and the author of many well-known books in the area, took over the who have produced this latest version. £21.99

Order code NE27 400 pages

£9.95

#### GETTING THE MOST FROM YOUR MULTIMETER R. A. Penfold

H. A. Pentola This book is primarily aimed at beginners and those of limited experience of electronics. Chapter 1 covers the basics of analogue and digital multimeters, discussing the relative merits and the limitations of the two types. In Chapter 2 various methods of component checking are tapplied including the log for an analysis. Chapter 2 various memous of component checking are described, including tests for transistors, thyristors, resis-tors, capacitors and diodes. Circuit testing is covered in Chapter 3, with subjects such as voltage, current and continuity checks being discussed. In the main little or no previous knowledge or experi-ence is assumed. Using these simple component and cir-cuit testing techniques the reader should be able to con-fidentit, tekting actionation of most electronic networks.

fidently tackle servicing of most electronic projects.

96 pages Order code BP239 £4.49

DIGITAL GATES AND FLIP-FLOPS lan R. Sinclair This book, intended for enthusiasts, students and techni-cians, seeks to establish a firm foundation in digital elec-tronics by treating the topics of gates and flip-flops thor-oughly and from the beginning. Topics such as Boolean algebra and Karnaugh map-ping are explained, demonstrated and used extensively, and more attention is paid to the subject of synchronous counters than to the simple but less important ripple counters. counters

No background other than a basic knowledge of elec-tronics is assumed, and the more theoretical topics are explained from the beginning, as also are many working practices. The book concludes with an explanation of microprocessor techniques as applied to digital logic.

Order code PC106 200 pages

# Music, Audio and Video

#### QUICK GUIDE TO ANALOGUE SYNTHESIS

Even though music production has moved into the digi-Even though music production has moved into the digi-tal domain, modern synthesisers invariably use ana-logue synthesis techniques. The reason is simple – analogue synthesis is fiexible and versatile, and it's rel-atively easy for us to understand. The basics are the same for all analogue synths, and you'll quickly be able to adapt the principies to any instrument, to edit exist-ing sounds and create exciting new ones. This book describes: How analogue synthesis works; The essen-tial modules every synthesis works; The three steps to synthesis; How to create phat bass sounds. How to generate filter sweeps; Advanced synth modules; How to create simple and complex synth patcnes; Where to find soft synths on the Web. If you want to take youur synthesiser – of the hardware or software variety – past the presets, and program your own sounds and effects, this practical and well-illustrated book tells you what you need to know.

#### Order code PC118 60 pages

#### QUICK GUIDE TO MP3 AND DIGITAL MUSIC

QUICK GUIDE TO MP3 AND DigitAL MUSIC Ian Waugh MP3 files, the latest digital music format, have taken the music industry by storm. What are they? Where do you get them? How oo you use them? Why fave they thrown record companies into a panic? Will they make music easier to buy? And cheaper? Is this the future of music? All these questions and more are answered in this concise and practical bwok which explains everything you need to know about MP3s in a simple and easy-to-understand manner. It emplains

you need to know about MP3s in a simple and easy-to-understand manner. It explains: How to play MP3s on your computer: How to use MP3s with handheld MP3 players; Where to find MP3s on the Web; How MP3s work; How to fune into Internet radio stations; How to create your own MP3s; How to record your own CDs from MP3 files: Other digital audio music formats. Whether you want to stay bang up to date with the lat-est music or create your own MP3s and jon the on-line digital music revolution, this book will show you how.

Order code PC119 60 pages £7.45

#### **ALL PRICES INCLUDE UK POST** AND PACKING **CD-ROM prices include VAT** and/or postage to anywhere in the world

R. A. Penfold Whether you wish to save money, boldly go where no musi-cian has gone before, rekindle the pioneering spirit, or sim-ply have fun building some electronic music gadgets, the designs featured in this book should suit your needs. The ply have the building some electronic music gadgets, the designs featured in this book should suit your needs. The projects are all easy to build, and some are so simple that even complete beginners at electronic project construction can tackle them with ease. Stripboard layouts are provided for every project, together with a wiring diagram. The mechanical side of construction has largely been left to individual constructors to sort out, simply because the vast majority of project builders prefer to do their own thing in this respect. None of the designs requires the use of any test equip-ment in order to get them set up properly. Where any set-ting up is required, the procedures are very straightforward, and they are described in detail. Projects covered: Simple MIIDI tester, Message grabber, Byte grabber, THRU box, MIDI auto switcher, Auto/manual switcher, MIDI lad tester, Program change pedal, Improved program change pedal, Basic mixer, Stereo mixer, Electronic swell pedal, Metronome, Analogue echo unit.

ELECTRONIC MUSIC AND MIDI PROJECTS

unit

Order code PC116 £10.95 124 pages

## THE INVENTOR OF STEREO - THE LIFE AND WORKS OF ALAN DOWER BLUMLEIN

Robert Charles Alexander This book is the definitive study of the life and works of one of Britain's most important inventors who, due to a cruel set of circumstances, has all but been overlooked by histon

Alan Dower Blumlein led an extraordinary life in which his inventive output rate easily surpassed that of Edison, but whose early death during the darkest days of World War Two led to a shroud of secrecy which has covered his life and achievements ever since.

and achievements ever since. His 1931 Patent for a Binaural Recording System was so revolutionary that most of his contemporaries regard-ed it as more than 20 years ahead of its time. Even years after his death, the full magnitude of its detail had not been fully utilized. Among his 128 patents are the princi-pal electronic circuits critical to the development of the world's first electronic television system. During his short working life, Blumlein produced patent after patent breaking entirely new ground in electronic and audio engineering.

breaking entirely new ground in electronic and audio engineering. During the Second World War, Alan Blumlein was deeply engaged in the very secret work of radar development and contributed enormously to the system eventually to become 'H25' – blind-bornbing radar. Tragically, during an experi-mental H2S flight in June 1942, the Halifax bomber in which Blumlein and several colleagues were flying, crashed and all aboard were killed. He was just days short of his thirty-ninth birthday. ninth birthday.

420 pages



£16.99

VIDEO PROJECTS FOR THE ELECTRONICS CONSTRUCTOR

#### R. A. Penfold

Written by highly respected author R. A. Penfold, this book contains a collection of electronic projects specially designed for video enthusiasts. All the projects can be simply con-structed, and most are suitable for the newcomer to project

structed, and most are suitable for the newcomer to project construction, as they are assembled on stripboard. There are faders, wipers and effects units which will add sparkle and originality to your video recordings, an audio mixer and noise reducer to enhance your sound-tracks and a basic computer control interface. Also, there's a useful selection on basic video production techniques to get you started. Complete with explanations of how the circuit works, shop-ping lists of components, advice on construction, and guid-ance on setting up and using the projects, this invaluable book will save you a small fortune. Circuits include: video enhancer, improved video

Dook will save you a small iorrune. Circuits include: video enhancer, improved video enhancer, video fader, horizontal wiper, improved video wiper, negative video unit, fade to grey unit, black and white keyer, vertical wiper, audio mixer, stereo headphone amplifier, dynamic noise reducer, automatic fader, pushbut-ton fader, computer control interface, 12 volt mains power supply supply.

| 124 pages | Order code PC115 | £10.95 |
|-----------|------------------|--------|
|-----------|------------------|--------|

## PC MUSIC - THE EASY GUIDE Robin Vincent

116 pages

Hoom vincent How do I make music on my PC? Can I record music onto my PC? What's a sequencer? How can I get my PC to print a music score? What sort of a soundcard do I need? What hardware and software do I need? How do I connect a key-board to my PC?:

Doard to my PC?: Just a few of the questions you've probably asked. Well, you'll find the answers to all these questions, and many more, in this book. It will show you what can be done, what it all means, and what you will need to start creating your own music on your PC. It's an easy read, it's fully illustrated and it will help you understand how a computer can be used as a creative music tool.

as a creative music tool. It covers soundcards, sequencers, hard disk digital audio recording and editing, plug-ins, printing scores with notation software, using your PC as a synthesiser, getting music onto and off the Internet, using Windows, sample PC music set-ups, FAQs, a glossary, advice on hardware and software, and a list of industry contacts.

| Order code PC117 | £11.95 |
|------------------|--------|
|------------------|--------|

#### HIGH POWER AUDIO AMPLIFIER CONSTRUCTION R. A. Penfold

Practical construction details of how to build a number of audio power amplifiers ranging from about 50 to 300/400 watts r.m.s. includes MOSFET and bipolar transistor designs.

297

# Circuits, **Data and** Design

#### PRACTICAL ELECTRONIC FILTERS

Owen Bishop This book deals with the subject in a non-mathematical way. It reviews the main types of filter, explaining in simple terms how each type works and how it is used.

The book also presents a dozen filter-based projects with applications in and around the home or in the constructor's workshop. These include a number of audic projects such as a rythm sequencer and a multi-voiced electronic organ.

Concluding the book is a practical step-by-step guide to designing simple filters for a wide range of purposes, with **Circuit diagrams and worked examples** 

88 pages

DIGITAL ELECTRONICS -A PRACTICAL APPROACH

Order code BP299 £5.49

#### With FREE Software: Number One SOFTWARE Systems - EASY-PC Professional XM and Pulsar (Limited Functionality) **Richard Monk**

Covers binary arithmetic, Boolean algebra and logic gates, combination logic, sequential logic including the design and construction of asynchronous and synchronous circuits and register circuits. Together with a consid-erable practical content plus the additional attraction of its close association with computer aided design including There is a 'blow-by-blow' guide to the use of EASY-PC

Professional XM (a schematic drawing and printed circuit board design computer package). The guide also conducts the reader through logic circuit simulation using Pulsar software. Chapters on p.c.b. physics and p.c.b. production techniques make the book unique, and with its host of project ideas make it an ideal companion for the integrative assignment and common skills compo-nents required by BTEC and the key skills demanded by GNVQ. The principal aim of the book is to provide a straightforward approach to the understanding of digital electronics.

Those who prefer the 'Teach-In' approach or would rather experiment with some simple circuits should find the book's final chapters on printed circuit board produc-tion and project ideas especially useful.

250 pages (large format) Order code NE28 £19.99

#### A BEGINNER'S GUIDE TO TTL DIGITAL ICS

R. A. Penfold This book first covers the basics of simple logic circuits in general, and then progresses to specific TTL logic integrated circuits. The devices covered include gates, oscillators, timers, flip/flops, dividers, and decoder cir-cuits. Some practical circuits are used to illustrate the use of TTL devices in the "real world"

142 pages Order code BP332

#### HOW TO USE OP.AMPS

E. A. Parr

160 pages

This book has been written as a designer's guide covering many operational amplifiers, serving both as a source book of circuits and a reference book for design calculations. The approach has been made as non-mathematical as possible.

Temporarily out of print

£5.45

## PIC YOUR PERSONAL INTRODUCTORY COURSE

PIC YOUR PERSONAL INTRODUCTORY COURSE SECOND EDITION John Morton Discover the potential of the PIC micro-controller through graded projects – this book could revolutionise your electronics construction work! A uniquely concise and practical guide to getting up and running with the PIC Microcontroller. The PIC is one of the most popular of the microcontrollers that are transforming electronic project work and product design desian.

Assuming no prior knowledge of microcontrollers and Assuming no prior knowledge of microcontrollers and introducing the PICs capabilities through simple pro-jects, this book is ideal for use in schools and colleges. It is the ideal introduction for students, teachers, tech-nicians and electronics enthusiasts. The step-by-step explanations make it ideal for self-study too: this is not a reference book – you start work with the PIC straight away.

away. The revised second edition covers the popular repro-grammable EEPROM PICs: P16C84/16F84 as well as the P54 and P71 families.

| 270 pages | Order code NE36 | £13.99 |
|-----------|-----------------|--------|
|-----------|-----------------|--------|

## For a further selection of books see the next two issues of EPE

# **Project Building & Testing**

£5.45

#### ELECTRONIC PROJECTS FOR EXPERIMENTERS **B. A. Penfold**

Many electronic hobbyists who have been pursuing their hobby for a number of years seem to suffer from the dreaded "seen it all before" syndrome. This book is fairly and squarely aimed at sufferers of this complaint, plus any other electronics enthusiasts who yearn to try something a bit different. No doubt many of the projects featured here have practical applications, but they are all worth a try for their interest value alone

The subjects covered include:- Magnetic field detector, Basic Hall effect compass, Hall effect audio isolator, Voice scrambler/descrambler, Bat detector, Bat style echo location, Noise cancelling, LED stroboscope, Infra-red "torch", Electronic breeze detector, Class D power amplifier, Strain gauge amplifier, Super hearing aid.

#### Order code BP371

#### ELECTRONIC PROJECT BUILDING FOR BEGINNERS R. A. Penfold

138 pages

This book is for complete beginners to electronic project building. It provides a complete introduction to the practical side of this fascinating hobby, including the following topics:

Component identification, and buying the right parts; resistor colour codes, capacitor value markings, etc; advice on buying the right tools for the job; soldering; making easy work of the hard wiring; construction meth-ods, including stripboard, custom printed circuit boards, plain matrix boards, surface mount boards and wire-wrapping; finishing off, and adding panel labels; getting "prob lem" projects to work, including simple methods of faultfinding.

In fact everything you need to know in order to get started in this absorbing and creative hobby.

#### 135 pages Temporarily out of print

#### PRACTICAL FIBRE-OPTIC PROJECTS R. A. Penfold

While fibre-optic cables may have potential advantages over ordinary electric cables, for the electronics enthusiast it is probably their novelty value that makes them worthy of exploration. Fibre-optic cables provide an innovative interesting alternative to electric cables, but in

most cases they also represent a practical approach to the problem. This book provides a number of tried and tested circuits for projects that utilize fibre-optic cables.

The projects include: Simple audio links, F.M. audio link, P.W.M. audio links, Simple d.c. links, P.W.M. d.c. link P.W.M. motor speed control, RS232C data links, MIDI link, Loop alarms, R.P.M. meter

All the components used in these designs are readily available, none of them require the constructor to take out a second mortgage

Order code BP374 132 pages £5.45

## RADIO BYGONES

We also carry a selection of books aimed at readers of EPE's sister magazine on vintage radio Radio Bygones. These books include the Comprehensive Radio Valve Guides (five books with a Free copy of the Master Index) for just £15. Also Jonathan Hill's excellent Radio Radio, a comprehensive book with hundreds of photos depicting the development of the British wireless set up to the late 1960s.

The three volumes of our own Wireless For the Warrior by Louis Meulstee are also available. These are a technical history of radio communication equipment in the British Army from pre-war through to the 1960s.

For details see the shop on our UK web site at www.epemag.wimborne.co.uk or contact us for a list of Radio Bygones books

# BOOK ORDERING DETAILS

All prices include UK postage. For postage to Europe (air) and the rest of the world (surface) please add £2 per book. For the rest of the world airmail add £3 per book. CD-ROM prices include VAT and/or postage to anywhere in the world. Send a PO, cheque, international money order (£ sterling only) made payable to Direct Book Service or card details, Visa, Mastercard, Amex, Diners Club or Switch to:

# DIRECT BOOK SERVICE, WIMBORNE PUBLISHING LTD., 408 WIMBORNE ROAD EAST, FERNDOWN, DORSET BH22 9ND.

Books are normally sent within seven days of receipt of order, but please allow 28 days for delivery – more for overseas orders. Please check price and availability (see latest issue of Everyday Practical Electronics) before ordering from old lists.

For a further selection of books see the next two issues of EPE. Tel 01202 873872 Fax 01202 874562. Email: dbs@epemag.wimborne.co.uk Order from our online shop at: www.epemag.wimborne.co.uk/shopdoor.htm

## **BOOK ORDER FORM**

| Full name:                                                                                                                        |           |
|-----------------------------------------------------------------------------------------------------------------------------------|-----------|
| Address:                                                                                                                          |           |
|                                                                                                                                   |           |
|                                                                                                                                   |           |
| Post code: Telephone No:                                                                                                          |           |
| Signature:                                                                                                                        |           |
| I enclose cheque/PO payable to DIRECT BOOK SERVICE for £                                                                          |           |
| Please charge my card £ Card exp                                                                                                  | biry date |
| Card Number Switch Is                                                                                                             | sue No    |
| Card Security Code (The last 3 digits on or just below the signature str                                                          | ip)       |
| Please send book order codes:                                                                                                     |           |
|                                                                                                                                   |           |
| Please continue on separate sheet of paper if necessary<br>If you do not wish to cut your magazine, send a letter or copy of this | form      |

Everyday Practical Electronics, April 2003

# PCB SERVICE

Printed circuit boards for most recent *EPE* constructional projects are available from the PCB Service, see list. These are fabricated in glass fibre, and are fully drilled and roller tinned. All prices indude VAT and postage and packing. Add £1 per board for *airmail* outside of Europe. Remittances should be sent to The PCB Service, *Everyday Practical Electronics*, Wimborne Publishing Ltd., 408 Wimborne Road East, Ferndown, Dorset BH22 9ND. Tel: 01202 873872; Fax 01202 874562; Email: orders@epemag.wimborne.co.uk. On-line Shop: www.epemag. wimborne.co.uk/shopdor.htm. Cheques should be crossed and made payable to *Everyday Practical Electronics* (Payment in £ sterling only). NOTE: While 95% of our boards are held in stock and are dispatched within seven days of receipt of order, please allow a maximum of 28 days for delivery - overseas readers allow extra if ordered by surface mail. Back numbers or photostats of articles are available if required – see the *Back (ssues* page for details. We do not supply kits or components for our projects. *Please Check price and availability in the latest issue. A number of older boards are listed on our website.* Printed circuit boards for most recent EPE constructional projects are available from

A number of older boards are listed on our website.

Boards can only be supplied on a payment with order basis.

| boards can only be supplied on a paymont man         |                |                |
|------------------------------------------------------|----------------|----------------|
| PROJECT TITLE                                        | Order Code     | Cost           |
|                                                      | 292            |                |
| Doorbell Extender: Transmitter MAR 01                | 292            | £4.20<br>£4.60 |
| Receiver                                             | 293            | £4.00<br>£4.28 |
| Trans/Remote                                         | 294            |                |
| Rec./Relay                                           |                | £4.92          |
| EPE Snug-bug Heat Control for Pets APR 01            | 296            | £6.50          |
| Camcorder Mixer MAY '01                              | 299            | £6.34          |
| ★ PIC Graphics L.C.D. Scope                          | 300            | £5.07          |
| Hosepipe Controller JUNE '01                         | 301            | £5.14          |
| Magfield Monitor (Sensor Board)                      | 302            | £4.91          |
| Dummy PIR Detector                                   | 303            | £4.36          |
| ★PIC16F87x Extended Memory Software only             | -              | -              |
| Stereo/Surround Sound Amplifier JULY '01             | 304            | £4.75          |
| Perpetual Projects Uniboard-1                        | 305            | £3.00          |
| Solar-Powered Power Supply & Voltage Reg.            |                |                |
| MSF Signal Repeater and Indicator                    |                |                |
| Repeater Board                                       | 306            | £4.75          |
| Meter Board                                          | 307            | £4.44          |
| ★PIC to Printer Interface                            | 308            | £5.39          |
| Lead/Acid Battery Charger AUG '01                    | 309            | £4.99          |
| Shortwave Loop Aerial                                | 310            | £5.07          |
| ★Digitimer – Main Board                              | 311            | £6.50          |
| - R.F. Board                                         | 312            | £4.36          |
| Perpetual Projects Uniboard-2                        |                |                |
| L.E.D. Flasher — Double Door-Buzzer                  | 305            | £3.00          |
| Perpetual Projects Uniboard-3 SEPT 01                | 305            | £3.00          |
| Loop Burglar Alarm, Touch-Switch Door-Light          |                |                |
| and Solar-Powered Rain Alarm                         | 120310-        |                |
| L.E.D. Super Torches - Red Main                      | 313<br>314 Set | 00 10          |
| - Display Red                                        | 314 Set        | £6.10          |
| - White L.E.D.                                       | 315            | £4.28          |
| *Sync Clock Driver                                   | 316            | £5.94          |
| *Water Monitor                                       | 317            | £4.91          |
| Camcorder Power Supply CCT 101                       | 318            | £5.94          |
| PIC Toolkit Mk3                                      | 319            | £8.24          |
| Perpetual Projects Uniboard-4. Gate Sentinel, Solar- | 305            | £3.00          |
| powered Bird Scarer and Solar-Powered Register       |                |                |
| Teach-In 2002 Power Supply NOV '01                   | - 320          | £4.28          |
| Lights Needed Alert                                  | 321            | £5.39          |
| Pitch Switch                                         | 322            | £5.87          |
| Capacitance Meter - Main Board (double-sided)        | 323            | 040.00         |
| - Display Board (double-sided)                       | 323<br>324 Set | £12.00         |
| ★ ★ PIC Toolkit TK3 – Software only                  | -              | -              |
| 4-Channel Twinkling Lights DEC 01                    | 325            | £6.82          |
| Ghost Buster - Mic                                   | 326 Set        | £5.78          |
| - Main                                               | 327            |                |
| ★PIC Polywhatsit – Digital                           | 328 }Set       | £7.61          |
| - Analogue                                           | 329            | 27.01          |
| Forever Flasher JAN '02                              | 330            | £4.44          |
| Time Delay Touch Switch                              | 331            | £4.60          |
| ★PIC Magick Musick                                   | 332            | £5.87          |
| Versatile Bench Power Supply                         | 333            | £5.71          |
| ★ PIC Spectrum Analyser FEB '02'                     | 334            | £7.13          |
| Versatile Current Monitor                            | 335            | £4,75          |
| Guitar Practice Amp                                  | 336            | £5.39          |
| ★ PIC Virus Zapper MAR '02                           | 337            | £4.75          |
| RH Meter                                             | 338            | £4.28          |
| ★ PIC Mini-Enigma – Software only                    | <b>1</b>       | -              |
| * Programming PIC Interrupts - Software only         | -              |                |
| ★PIC Controlled Intruder Alarm APR '02               | 339            | £6.50          |
| PIC Big Digit Display     MAY '02                    | 341            | £6.02          |
| Washing Ready Indicator                              | 342            | £4.75          |
| Audio Circuits-1 – LM386N-1                          | 343            | £4.28          |
| - TDA7052                                            | 344            | £4.12          |
| - TBA820M                                            | 345            | £4.44          |
| - LM380N                                             | 346            | £4.44          |
| - TDA2003                                            | 347            | £4.60          |
| - Twin TDA2003                                       | 348            | £4.75          |
| World Lamp JUNE '02                                  | 340            | £5.71          |
| Simple Audio Circuits-2 - Low, Med and High          | 200928         | 2650075570     |
| Input Impedance Preamplifiers (Single Trans.)        | 349            | £4.60          |
| Low-Noise Preamplifier (Dual Trans.)                 | 350            | £4.75          |
| Tone Control                                         | 351            | £4.60          |
| Bandpass Filter                                      | 352            | £4.75          |
| Frequency Standard Generator - Receiver              | 353            | £4.12          |
| - Digital                                            | 354            | £6.82          |
| ★Biopic Heartbeat Monitor                            | 355            | £5.71          |
|                                                      |                |                |

| Simple Audio Circuits - 3     JULY '02       - Dual Output Power Supply     356       - Crossover/Audio Filter     357       Infra-Red Autoswitch     358       ★ EPE StyloPIC     359       Rotary Combination Lock – Main Board     360       _ Interface Board     361       ★ Using the PIC's PCLATH Command – Software only     -       Big-Ears Buggy     AUG '02       ★ PIC World Clock     363       Simple Audio Circuits-4     363       Low Freq. Oscillator     364       Resonance Detector     365       Vinyl-To-CD Preamplifier     SEPT '02       * Headset Communicator     OCT '02       Beadset Communicator     371       £ PIC AxE Projects-1: Egg Timer; Dice Machine;     371       Quiz Game Monitor (Multiboard)     373       ★ TPICAXE Projects-2: Temperature Sensor;     DEC '02       Yoltage Sensor; VU Indicator (Multiboard)     373       ★ Versatile PIC Flasher     377       * Voltage Sensor; VU Indicator (Multiboard)     373       ★ Versatile PIC Flasher     373       * PICAXE Projects-2: Temperature Sensor;     373       PICAXE Projects-2: Temperature Sensor;     373       * Atom Board     373       - Raber Monitor     373       * PICAXE Projects-3: Chaser Lights <t< th=""><th>PROJECT TITLE</th><th>Order Code</th><th>Cost</th></t<> | PROJECT TITLE                                  | Order Code | Cost   |
|---------------------------------------------------------------------------------------------------------------------------------------------------------------------------------------------------------------------------------------------------------------------------------------------------------------------------------------------------------------------------------------------------------------------------------------------------------------------------------------------------------------------------------------------------------------------------------------------------------------------------------------------------------------------------------------------------------------------------------------------------------------------------------------------------------------------------------------------------------------------------------------------------------------------------------------------------------------------------------------------------------------------------------------------------------------------------------------------------------------------------------------------------------------------------------------------------------------------------------------------------------------------------------------------------|------------------------------------------------|------------|--------|
| - Crossover/Audio Filter         357         £4.44           Infra-Red Autoswitch         358         £4.91           ★ EPE StyloPIC         359         £6.50           Rotary Combination Lock – Main Board         360         £5.39           _ Interface Board         361         £4.91           ★ Using the PIC's PCLATH Command – Software only         -         -           Big-Ears Buggy         AUG '02         362         £5.71           ★ PIC World Clock         363         £5.39           Simple Audio Circuits–4                                                                                                                                                                                                                                                                                                                                                                                                                                                                                                                                                                                                                                                                                                                                                           | Simple Audio Circuits – 3 JULY /02             |            |        |
| - Crossover/Audio Filter       357       £4.44         Infra-Red Autoswitch       358       £4.91         # EPE StyloPIC       359       £6.50         Rotary Combination Lock – Main Board       360       £5.39                                                                                                                                                                                                                                                                                                                                                                                                                                                                                                                                                                                                                                                                                                                                                                                                                                                                                                                                                                                                                                                                                 | - Dual Output Power Supply                     | 356        | £4.60  |
| ★ EPE StyloPIC       359       £6.50         Rotary Combination Lock - Main Board<br>- Interface Board       360       £5.39         ★ Using the PIC's PCLATH Command - Software only       -       -         Big-Ears Buggy       AUG '02       362       £5.71         ★ PIC World Clock       363       £5.39         Simple Audio Circuits-4       364       £4.44         Low Freq. Oscillator       364       £4.44         Resonance Detector       366       £5.71         ★ Freebird Glider Control       366       £5.23         Headset Communicator       OCT '02       369       £4.75         EPE Bounty Treasure Hunter       370       £4.75         ★ PIC-AckE Projects-1: Egg Timer; Dice Machine;<br>Quiz Game Monitor (Multiboard)       373       £3.00         ★ tePE Hybrid Computer - Main Board<br>- Atom Board       double-<br>sided       373       £3.00         ★ tePE Hybrid Computer - Main Board<br>- Atom Board       373       £3.00       \$75       £18.87         ★ PICAXE Projects-2: Temperature Sensor;       DEC '02       \$77       £5.07         ★ PICAXE Projects-3: Chaser Lights<br>- Atom Board       373       £3.00       \$75       £18.87         ★ EPE Hybrid Computer - Main Board<br>- Atom Board       377       £5.07       <           |                                                | 357        | £4.44  |
| Rotary Combination Lock – Main Board                                                                                                                                                                                                                                                                                                                                                                                                                                                                                                                                                                                                                                                                                                                                                                                                                                                                                                                                                                                                                                                                                                                                                                                                                                                              | Infra-Red Autoswitch                           | 358        | £4.91  |
| - Interface Board       361       £4.91         ★ Using the PIC's PCLATH Command – Software only       -       -         Big-Ears Buggy       AUG '02       362       £5.71         ★ PIC World Clock       363       £5.39         Simple Audio Circuits–4       364       £4.44         Low Freq. Oscillator       365       £4.28         Vinyl-To-CD Preamplifier       SEPT '02       366       £5.71         ★ Freebird Glider Control       367       £4.91         ★ Morse Code Reader       368       £5.23         Headset Communicator       OCT '02       369       £4.75         EPE Bounty Treasure Hunter       370       £4.77         ★ Digital I.C. Tester       371       £7.14         ★ PIC-Pocket Battleships – Software only       -       -         Transient Tracker       NOV '02       372       £4.75         ★ PICAXE Projects–1: Egg Timer; Dice Machine;       373       £3.00         Waitge Sensor; VU Indicator (Multiboard)       373       £3.00         ★ Violage Sensor; VU Indicator (Multiboard)       373       £3.00         ★ Volage Sensor; U Indicator (Multiboard)       373       £3.00         ★ Volage Sensor; U Indicator (Multiboard)       373       £3.00 </td <td>★ EPE StyloPIC</td> <td>359</td> <td>£6.50</td>                           | ★ EPE StyloPIC                                 | 359        | £6.50  |
| ★ Using the PIC's PCLATH Command – Software only       -       -       -         Big-Ears Buggy       AUG '02       362       £5.71         ★ PIC World Clock       363       £5.39         Simple Audio Circuits-4       364       £4.44         Low Freq. Oscillator       364       £4.44         Resonance Detector       365       £4.28         Vinyl-To-CD Preamplifier       SEPT '02       366       £5.71         ★ Freebird Glider Control       367       £4.91         ★ Morse Code Reader       368       £5.23         Headset Communicator       OCT '02       369       £4.75         EPE Bounty Treasure Hunter       370       £4.77       £4.71         ★ PIC-Acket Battleships – Software only       -       -       -         Transient Tracker       NOV '02       373       £3.00         ★ Theightal I.C. Tester       .       .       -       -         Quiz Game Monitor (Multiboard)       .       373       £3.00         ★ The Hybrid Computer – Main Board       .       .       .       .                                                                                                                                                                                                                                                                         | Rotary Combination Lock – Main Board           | 360        | £5.39  |
| Big-Ears Buggy       AUG '02       362       £5.71         ★ PIC World Clock       363       £5.39         Simple Audio Circuits-4       364       £4.44         Low Freq. Oscillator       366       £5.71         ★ Freebird Glider Control       366       £5.71         ★ Freebird Glider Control       366       £5.71         ★ Freebird Glider Control       367       £4.91         ★ Morse Code Reader       368       £5.23         Headset Communicator       OCT '02       369       £4.75         EPE Bounty Treasure Hunter       370       £4.77       £7.14         ★ PIC-Pocket Battleships – Software only       -       -       -         Transient Tracker       NOV '02       372       £4.75         ★ PICAXE Projects-1: Egg Timer; Dice Machine;       373       £3.00         Quiz Game Monitor (Multiboard)       373       £3.00         ★ ± EPE Hybrid Computer – Main Board       double-       375       £18.87         Atom Board       sided       373       £3.00         ★ versatile PIC Flasher       373       £3.00       \$75.07         ★ PICAXE Projects-3: Chaser Lights       JAN '031       373       £3.00         ★ Versatile PIC Fla                                                                                                                | - Interface Board                              | 361        | £4.91  |
| ★ PIC World Clock       363       £5.39         Simple Audio Circuits-4       364       £4.44         Low Freq. Oscillator       365       £4.28         Vinyl-To-CD Preamplifier       SEPT '02       366       £5.71         ★ Treebird Glider Control       367       £4.91         ★ Morse Code Reader       368       £5.23         Headset Communicator       OCT '02       369       £4.75         EPE Bounty Treasure Hunter       370       £4.77         ★ Digital I.C. Tester       371       £7.14         ★ PIC-Acket Battleships – Software only       -       -         Transient Tracker       NOV '02       372       £4.75         ★ DICAXE Projects-1: Egg Timer; Dice Machine;<br>Quiz Game Monitor (Multiboard)       373       £3.00         ★ Tuning Fork & Metronome       374       £5.39         * A EPE Hybrid Computer – Main Board<br>- Atom Board       double-<br>sided       373       £3.00         * Versatile PIC Flasher       373       £3.00       373       £3.00         * Versatile PIC Flasher       JAN '03       373       £3.00         * Versatile PIC Flasher       374       £5.97       £5.07         * PICAXE Projects-3: Chaser Lights<br>- Receiver       JAN '03       373                                                                   |                                                |            | -      |
| Simple Audio Circuits-4       364       £4.44         Low Freq. Oscillator       365       £4.28         Vinyl-To-CD Preamplifier       SEPT '02       365       £4.28         Vinyl-To-CD Preamplifier       SEPT '02       366       £5.71         ★ Freebird Glider Control       367       £4.91         ★ Morse Code Reader       368       £5.23         Headset Communicator       OCT '02       369       £4.77         EPE Bounty Treasure Hunter       370       £4.77         ★ Digital 1.C. Tester       371       £7.14         ★ PIC-Pocket Battleships – Software only       -       -         Transient Tracker       NOV '02       372       £4.75         ★ PICAXE Projects-1: Egg Timer; Dice Machine;<br>Quiz Game Monitor (Multiboard)       373       £3.00         ★ TPCAXE Projects-2: Temperature Sensor;       DEC '02       775       £18.87         Yoltage Sensor; VU Indicator (Multiboard)       373       £3.00       \$77       £5.07         ★ PICAXE Projects-3: Chaser Lights       JAN '03       373       £3.00       \$6-Channel Mains Interface       381       £5.08         EPE Minder – Transmitter       379       £5.39       \$79       £5.39                                                                                                       | Big-Ears Buggy AUG 02                          | 362        | £5.71  |
| Low Freq. Oscillator         364         £4.44           Resonance Detector         365         £4.28           Vinyl-To-CD Preamplifier         SEPT '02         366         £5.71           ★ Freebird Glider Control         367         £4.91           ★ Morse Code Reader         368         £5.23           Headset Communicator         OCT '02         369         £4.75           EPE Bounty Treasure Hunter         370         £4.77           ★ Digital I.C. Tester         371         £7.14           ★ PIC-Acket Battleships – Software only         -         -           Transient Tracker         NOV '02         372         £4.75           ★ IPC-Pocket Battleships – Software only         -         -         -           Transient Tracker         NOV '02         373         £3.00           ★ TepE Hybrid Computer – Main Board         double-         375         £18.87            Atom Board         sided         376         £11.57           ★ IPCAXE Projects-2: Temperature Sensor;         DEC '02             Voltage Sensor; VU Indicator (Multiboard)         373         £3.00            ★ Versatile PIC Flasher         JAN '03         373         £3.00 </td <td>+ PIC World Clock</td> <td>363</td> <td>£5.39</td>                                | + PIC World Clock                              | 363        | £5.39  |
| Resonance Detector         365         £4.28           Vinyl-To-CD Preamplifier         SEPT '02         366         £5.71           ★ Freebird Glider Control         367         £4.91           ★ Morse Code Reader         368         £5.23           Headset Communicator         OCT '02         369         £4.75           EPE Bounty Treasure Hunter         370         £4.77           ★ Digital I.C. Tester         371         £7.14           ★ PIC-Pocket Battleships – Software only         -         -           Transient Tracker         NOV '02         372         £4.75           ★ Digital I.C. Tester         373         £3.00           ★ Tuning Fork & Metronome         373         £3.00           ★ Tuning Fork & Metronome         374         £5.39           ★ APE Hybrid Computer – Main Board         double-         376         £11.57           ★ PICAXE Projects-2: Temperature Sensor;         DEC '02         Voltage Sensor; VU Indicator (Multiboard)         373         £3.00           ★ Versatile PIC Flasher         373         £3.00         6-Channel Mains Interface         381         £5.08           EPE Minder – Transmitter         - Tenceiver         378         £4.75         5.39                                                | Simple Audio Circuits-4                        |            |        |
| Vinyl-To-CD Preamplifier         SEPT 102         366         £5.71           ★ Freebird Glider Control         367         £4.91           ★ Morse Code Reader         369         £4.91           Headset Communicator         0CT '02         369         £4.75           EPE Bounty Treasure Hunter         370         £4.77           ★ Digital I.C. Tester         371         £7.14           ★ PIC-Pocket Battleships – Software only         -         -           Transient Tracker         NOV '02         372         £4.75           ★ PIC-AXE Projects-1: Egg Timer; Dice Machine;<br>Quiz Game Monitor (Multiboard)         373         £3.00           ★ TPCAXE Projects-2: Temperature Sensor;         DEC '02         373         £3.00           ★ TPCAXE Projects-2: Temperature Sensor;         DEC '02         373         £3.00           Voltage Sensor; VU Indicator (Multiboard)         373         £3.00         \$6-Channel Mains Interface         381         £5.08           EPE Minder – Transmitter         -         378         £3.00         \$6-Channel Mains Interface         381         £5.39                                                                                                                                                          | Low Freq. Oscillator                           | 364        | £4.44  |
| ★ Freebind Glider Control       367       £4.91         ★ Morse Code Reader       368       £5.23         Headset Communicator       OCT '02       369       £4.75         EPE Boundy Treasure Hunter       370       £4.77       £4.77         ★ Digital I.C. Tester       371       £7.14         ★ PIC-Pocket Battleships – Software only       -       -         Transient Tracker       NOV '02       372       £4.75         ★ PICAXE Projects-1: Egg Timer; Dice Machine;<br>Quiz Game Monitor (Multiboard)       373       £3.00         ★ Turning Fork & Metronome       374       £5.39         ★ EPE Hybrid Computer – Main Board<br>- Atom Board       double-<br>sided       376       £11.57         ★ PICAXE Projects-2: Temperature Sensor;       DEC '02       777       £5.07         ★ PICAXE Projects-3: Chaser Lights       JAN '03       373       £3.00         ★ Channel Mains Interface       381       £5.08         EPE Minder – Transmitter       378       £4.75         - Receiver       379       £5.39                                                                                                                                                                                                                                                            | Resonance Detector                             | 365        | £4.28  |
| ★ Morse Code Reader       368       £5.23         Headset Communicator       OCT '02       369       £4.75         EPE Bounty Treasure Hunter       370       £4.77         ★ Digital I.C. Tester       371       £7.14         ★ PIC-Pocket Battleships – Software only       -       -         Transient Tracker       NOV '02       372       £4.75         ★ PICAXE Projects-1: Egg Timer; Dice Machine;<br>Quiz Game Monitor (Muttiboard)       373       £3.00         ★ Turning Fork & Metronome       374       £5.39         - Atom Board<br>- Atom Board       double-<br>sided       376       £11.57         ★ PICAXE Projects-2: Temperature Sensor;       DEC '02       Voltage Sensor; VU Indicator (Muttiboard)       373       £3.00         ★ Versatile PIC Flasher       377       £5.07       ¥ PICAXE Projects-3: Chaser Lights       JAN '03       373       £3.00         ★ PEFE Minder – Transmitter       - Receiver       378       £4.75         - Receiver       379       £5.39                                                                                                                                                                                                                                                                                      | Vinyl-To-CD Preamplifier SEPT '02              | 366        | £5.71  |
| Headset Communicator       OCT '02       369       £4.75         EPE Bounty Treasure Hunter       370       £4.77         ★ Digital I.C. Tester       371       £7.14         ★ PIC-Pocket Battleships – Software only       -       -         Transient Tracker       NOV '02       372       £4.75         ★ DICAXE Projects-1: Egg Timer; Dice Machine;<br>Quiz Game Monitor (Multiboard)       373       £3.00         ★ Tuning Fork & Metronome       374       £5.39         ★ EPE Hybrid Computer – Main Board<br>- Atom Board       double-<br>sided       375       £18.87         ★ PICAXE Projects-2: Temperature Sensor;       DEC '02       77       £5.07         ★ PICAXE Projects-3: Chaser Lights<br>- Channel Mains Interface       373       £3.00         €-Channel Mains Interface       378       £4.75         EPE Minder – Transmitter<br>- Receiver       378       £4.75                                                                                                                                                                                                                                                                                                                                                                                                | + Freebird Glider Control                      | 367        | £4.91  |
| EPE Bounty Treasure Hunter       370       £4.77         ★ Digital I.C. Tester       371       £7.14         ★ PIC-Pocket Battleships - Software only       -       -         Transient Tracker       NOV '02       372       £4.75         ★ PICAXE Projects-1: Egg Timer; Dice Machine;<br>Quiz Game Monitor (Multiboard)       373       £3.00         ★ Turning Fork & Metronome       374       £5.39         ★ Turning Fork & Metronome       375       £18.87         ▲ Atom Board       double-<br>sided       376       £11.57         ★ PICAXE Projects-2: Temperature Sensor;       DEC '02       777       £3.00         Voltage Sensor; VU Indicator (Multiboard)       373       £3.00       6-Channel Mains Interface       381       £5.08         FPICAXE Projects-3: Chaser Lights       JAN '03       373       £3.00       6-Channel Mains Interface       381       £5.39         EPE Minder – Transmitter       379       £5.39       55.39       55.39       55.39                                                                                                                                                                                                                                                                                                         | ★ Morse Code Reader                            | 368        | £5.23  |
| ★ ★ Digital I.C. Tester     371     £7.14       ★ PIC-Pocket Battleships - Software only     -     -       Transient Tracker     NOV '02     372     £4.75       ★ PICAXE Projects-1: Egg Timer; Dice Machine;<br>Quiz Game Monitor (Multiboard)     373     £3.00       ★ Turning Fork & Metronome     374     £5.39       ★ AEPE Hybrid Computer - Main Board<br>★ ★ EPE Hybrid Computer - Main Board<br>★ terse Iropects-2: Temperature Sensor;     0     373     £3.00       ★ Voltage Sensor; VU Indicator (Multiboard)     373     £3.00       ★ Versatile PIC Flasher     377     £5.07       ★ PICAXE Projects-3: Chaser Lights<br>6-Channel Mains Interface     373     £3.00       EPE Minder - Transmitter     378     £4.75       - Receiver     379     £5.39                                                                                                                                                                                                                                                                                                                                                                                                                                                                                                                        | Headset Communicator OCT '02                   | 369        | £4.75  |
| ★ ★ Digital I.C. Tester     371     £7.14       ★ PIC-Pocket Battleships - Software only     -     -       Transient Tracker     NOV '02     372     £4.75       ★ PICAXE Projects-1: Egg Timer; Dice Machine;<br>Quiz Game Monitor (Multiboard)     373     £3.00       ★ TCAXE Projects-2: Temperature Sensor;     Moble-<br>sided     375     £18.87       ★ PICAXE Projects-2: Temperature Sensor;     DEC '02     373     £3.00       ★ Versatile PIC Flasher     377     £5.07       ★ PICAXE Projects-3: Chaser Lights     JAN '03     373     £3.00       6-Channel Mains Interface     381     £5.39       EPE Minder – Transmitter     378     £4.75       - Honcke Projects-3: Chaser Lights     JAN '03     373     £3.00       6-Channel Mains Interface     381     £5.39                                                                                                                                                                                                                                                                                                                                                                                                                                                                                                           | EPE Bounty Treasure Hunter                     | 370        | £4.77  |
| ★ PIC-Pocket Battleships - Software only       -       -         Transient Tracker       NOV '02       372       £4.75         ★ PICAXE Projects-1: Egg Timer; Dice Machine;<br>Quiz Game Monitor (Multiboard)       373       £3.00         ★ Turning Fork & Metronome       374       £5.39         ★ AFPE Hybrid Computer - Main Board<br>★ EPE Hybrid Computer - Main Board<br>★ torm Board       double-<br>sided       375       £18.87         ★ PICAXE Projects-2: Temperature Sensor;       DEC '02       Voltage Sensor; VU Indicator (Multiboard)       373       £3.00         ★ Versatile PIC Flasher       377       £5.07       ¥PICAXE Projects-3: Chaser Lights<br>6-Channel Mains Interface       381       £5.08         EPE Minder - Transmitter<br>- Receiver       378       £4.75       \$379       £5.39                                                                                                                                                                                                                                                                                                                                                                                                                                                                  |                                                | 371        | £7.14  |
| Transient Tracker     NOV '02     372     £4.75       ★ PICAXE Projects-1: Egg Timer; Dice Machine;<br>Quiz Game Monitor (Multiboard)     373     £3.00       ★ Turning Fork & Metronome     374     £5.39       ★ ★ EPE Hybrid Computer - Main Board<br>- Atom Board     double-<br>sided     375     £18.87       ★ PICAXE Projects-2: Temperature Sensor;     DEC '02     373     £3.00       ★ Versatile PIC Flasher     377     £5.07       ★ PICAXE Projects-3: Chaser Lights<br>- Channel Mains Interface     373     £3.00       6-Channel Mains Interface     381     £5.08       EPE Minder - Transmitter<br>- Receiver     378     £4.75                                                                                                                                                                                                                                                                                                                                                                                                                                                                                                                                                                                                                                               |                                                | -          | -      |
| Quiz Game Monitor (Multiboard)     373     £3.00       ★ Turning Fork & Metronome     374     £5.39       ★ ★ EPE Hybrid Computer - Main Board     double-<br>sided     375     £18.87       ★ PICAXE Projects-2: Temperature Sensor;     DEC '02     77     £5.07       ★ Voltage Sensor; VU Indicator (Multiboard)     373     £3.00       ★ Versatile PIC Flasher     377     £5.07       ★ PICAXE Projects-3: Chaser Lights<br>6-Channel Mains Interface     381     £5.08       EPE Minder - Transmitter<br>- Receiver     378     £4.75                                                                                                                                                                                                                                                                                                                                                                                                                                                                                                                                                                                                                                                                                                                                                     |                                                | 372        | £4.75  |
| Quiz Game Monitor (Multiboard)     373     £3.00       ★ Turning Fork & Metronome     374     £5.39       ★ ★ EPE Hybrid Computer - Main Board     double-<br>sided     375     £18.87       ★ PICAXE Projects-2: Temperature Sensor;     DEC '02     77     £5.07       ★ Voltage Sensor; VU Indicator (Multiboard)     373     £3.00       ★ Versatile PIC Flasher     377     £5.07       ★ PICAXE Projects-3: Chaser Lights<br>6-Channel Mains Interface     381     £5.08       EPE Minder - Transmitter<br>- Receiver     378     £4.75                                                                                                                                                                                                                                                                                                                                                                                                                                                                                                                                                                                                                                                                                                                                                     | + PICAXE Projects-1: Egg Timer: Dice Machine:  | 100000     |        |
| ★ Tuning Fork & Metronome     ★ Tuning Fork & Metronome                                                                                                                                                                                                                                                                                                                                                                                                                                                                                                                                                                                                                                                                                                                                                                                                                                                                                                                                                                                                                                                                                                                                                                                                                                           |                                                | 373        | £3.00  |
| ★★EPE Hybrid Computer - Main Board<br>- Atom Board       double-<br>sided       375       £18.87         ★PICAXE Projects-2: Temperature Sensor;       DEC '02       775       £11.57         ★Versatile PIC Flasher       373       £3.00         ★Versatile PIC Flasher       373       £3.00         ●Channel Mains Interface       381       £5.08         EPE Minder - Transmitter       378       £4.75         - Receiver       379       £5.39                                                                                                                                                                                                                                                                                                                                                                                                                                                                                                                                                                                                                                                                                                                                                                                                                                            |                                                | 374        | £5.39  |
| - Atom Board         j sided         376         £11.57           ★ PICAXE Projects-2: Temperature Sensor;         DEC '02         373         £3.00           ↓ Voltage Sensor; VU Indicator (Multiboard)         373         £3.00           ★ Versatile PIC Flasher         377         £5.07           ★ PICAXE Projects-3: Chaser Lights         JAN '03         373         £3.00           6-Channel Mains Interface         381         £5.08           EPE Minder – Transmitter         378         £4.75           – Receiver         379         £5.39                                                                                                                                                                                                                                                                                                                                                                                                                                                                                                                                                                                                                                                                                                                                 | ★ ★ EPE Hybrid Computer – Main Board ] double- | 375        | £18.87 |
| Voltage Sensor; VU Indicator (Multiboard)         373         £3.00           ★ Versatile PIC Flasher         377         £5.07           ★ PICAXE Projects-3: Chaser Lights         JAN 03         373         £3.00           6-Channel Mains Interface         381         £5.08           EPE Minder – Transmitter         378         £4.75           – Receiver         379         £5.39                                                                                                                                                                                                                                                                                                                                                                                                                                                                                                                                                                                                                                                                                                                                                                                                                                                                                                   | - Atom Board 🕽 sided                           | 376        | £11.57 |
| ★ Versatile PIC Flasher         377         £5.07           ★ Versatile PIC Flasher         373         £3.00           6-Channel Mains Interface         381         £5.08           EPE Minder – Transmitter         378         £4.75           – Receiver         379         £5.39                                                                                                                                                                                                                                                                                                                                                                                                                                                                                                                                                                                                                                                                                                                                                                                                                                                                                                                                                                                                           |                                                |            |        |
| ★ Versatile PIC Flasher         377         £5.07           ★ PICAXE Projects-3: Chaser Lights         JAN 03         373         £3.00           6-Channel Mains Interface         381         £5.08           EPE Minder – Transmitter         378         £4.75           – Receiver         379         £5.39                                                                                                                                                                                                                                                                                                                                                                                                                                                                                                                                                                                                                                                                                                                                                                                                                                                                                                                                                                                 | Voltage Sensor: VU Indicator (Multiboard)      | 373        | £3.00  |
| ★ PICAXE Projects-3: Chaser Lights         JAN '03         373         £3.00           6-Channel Mains Interface         381         £5.08           EPE Minder – Transmitter         378         £4.75           – Receiver         379         £5.39                                                                                                                                                                                                                                                                                                                                                                                                                                                                                                                                                                                                                                                                                                                                                                                                                                                                                                                                                                                                                                            |                                                | 377        | £5.07  |
| 6-Channel Mains Interface         381         £5.08           EPE Minder – Transmitter         378         £4.75           – Receiver         379         £5.39                                                                                                                                                                                                                                                                                                                                                                                                                                                                                                                                                                                                                                                                                                                                                                                                                                                                                                                                                                                                                                                                                                                                   |                                                | 373        | £3.00  |
| - Receiver 379 £5.39                                                                                                                                                                                                                                                                                                                                                                                                                                                                                                                                                                                                                                                                                                                                                                                                                                                                                                                                                                                                                                                                                                                                                                                                                                                                              | 6-Channel Mains Interface                      | 381        | £5.08  |
|                                                                                                                                                                                                                                                                                                                                                                                                                                                                                                                                                                                                                                                                                                                                                                                                                                                                                                                                                                                                                                                                                                                                                                                                                                                                                                   | EPE Minder – Transmitter                       | 378        | £4.75  |
| ★ Wind Speed Monitor 380 £5.08                                                                                                                                                                                                                                                                                                                                                                                                                                                                                                                                                                                                                                                                                                                                                                                                                                                                                                                                                                                                                                                                                                                                                                                                                                                                    |                                                | 379        | £5.39  |
|                                                                                                                                                                                                                                                                                                                                                                                                                                                                                                                                                                                                                                                                                                                                                                                                                                                                                                                                                                                                                                                                                                                                                                                                                                                                                                   | ★ Wind Speed Monitor                           | 380        | £5.08  |
| Tesla Transformer IFEB '03 382 £5.07                                                                                                                                                                                                                                                                                                                                                                                                                                                                                                                                                                                                                                                                                                                                                                                                                                                                                                                                                                                                                                                                                                                                                                                                                                                              |                                                | 382        |        |
| +Brainibot Buggy 383 £3.00                                                                                                                                                                                                                                                                                                                                                                                                                                                                                                                                                                                                                                                                                                                                                                                                                                                                                                                                                                                                                                                                                                                                                                                                                                                                        |                                                | 383        | £3.00  |
| ★ Wind Tunnel 384 £6.02                                                                                                                                                                                                                                                                                                                                                                                                                                                                                                                                                                                                                                                                                                                                                                                                                                                                                                                                                                                                                                                                                                                                                                                                                                                                           |                                                | 384        | £6.02  |
| 200kHz Function Generator MAR '03 385 £6.34                                                                                                                                                                                                                                                                                                                                                                                                                                                                                                                                                                                                                                                                                                                                                                                                                                                                                                                                                                                                                                                                                                                                                                                                                                                       | 200kHz Function Generator MAR '03              | 385        |        |
| Wind-Up Torch Mk II 386 £4.75                                                                                                                                                                                                                                                                                                                                                                                                                                                                                                                                                                                                                                                                                                                                                                                                                                                                                                                                                                                                                                                                                                                                                                                                                                                                     | Wind-Up Torch Mk II                            | 386        | £4.75  |
| ★ Driver Alert 387 £6.35                                                                                                                                                                                                                                                                                                                                                                                                                                                                                                                                                                                                                                                                                                                                                                                                                                                                                                                                                                                                                                                                                                                                                                                                                                                                          | + Driver Alert                                 | 387        | £6.35  |
| ★Earth Resistivity Logger APR '03 388 £6.02                                                                                                                                                                                                                                                                                                                                                                                                                                                                                                                                                                                                                                                                                                                                                                                                                                                                                                                                                                                                                                                                                                                                                                                                                                                       | ★Earth Resistivity Logger APR '03              | 388        |        |
| + Intelligent Garden Lights Controller 389 £3.96                                                                                                                                                                                                                                                                                                                                                                                                                                                                                                                                                                                                                                                                                                                                                                                                                                                                                                                                                                                                                                                                                                                                                                                                                                                  |                                                | 389        | £3.96  |
| + PIC Tutorial V2 - Software only                                                                                                                                                                                                                                                                                                                                                                                                                                                                                                                                                                                                                                                                                                                                                                                                                                                                                                                                                                                                                                                                                                                                                                                                                                                                 |                                                | -          | _      |

## EPE SOFTWARE

Software programs for *EPE* projects marked with a single asterisk  $\ddagger$  are available on 3.5 inch PC-compatible disks or *free* from our Internet site. The following disks are available: **PIC Tutorial** (Mar-May '98); **PIC Tutorial V2** (Apr-June '03); *EPE* Disk 1 (Apr '95-Dec '98); *EPE* Disk 2 (1999); *EPE* Disk 3 (2000); *EPE* Disk 4 (2001); *EPE* Disk 5 (2002); *EPE* Disk 6 (Jan 2003 issue to current cover date – excl. Earth Resistivity); *EPE* Earth **Resistivity Logger** (Apr-May '03); *EPE* Teach-In 2000; *EPE* Spectrum; *EPE* Interface Disk 1 (October '00 issue to current cover date).  $\ddagger$  The software for these projects is on CD-ROM. The 3.5 inch disks are £3.00 each (UK), the CD-ROMs are £6.95 (UK). Add 50p each for overseas sur-face mail, and £1 each for airmail. All are available from the *EPE PCB* Service All files can be downloaded free from our Internet ETP site: Service. All files can be downloaded free from our Internet FTP site: ftp://ftp.epemag.wimborne.co.uk.

| EPE PRINT                                                                                             | ED CIRCUI                                             | T BOARD S        | ERVICE  |  |
|-------------------------------------------------------------------------------------------------------|-------------------------------------------------------|------------------|---------|--|
| Order Code                                                                                            | Project                                               | Quantity         | Price   |  |
| Name<br>Address                                                                                       |                                                       |                  |         |  |
| Tel. No                                                                                               |                                                       |                  | •••••   |  |
| l enciose payment                                                                                     |                                                       |                  |         |  |
| Master Card Mas                                                                                       | Every<br>ractical E<br>sterCard, Ame<br>Club, Visa or | lectronics       |         |  |
| Card No                                                                                               |                                                       |                  |         |  |
| Card Exp. Date .                                                                                      |                                                       | Switch Issu      | ie No   |  |
| Card Security Co<br>(The last 3 digits                                                                |                                                       | er the signature | strip)  |  |
| Signature                                                                                             |                                                       | ••••••           |         |  |
| NOTE: You can also order p.c.b.s by phone, Fax, Email or via our<br>Internet site on a secure server: |                                                       |                  |         |  |
|                                                                                                       |                                                       | rne.co.uk/shopde | oor.htm |  |

Everyday Practical Electronics, April 2003

# WHETHER ELECTRONICS IS YOUR HOBBY OR YOUR LIVELIHOOD .... YOU NEED THE MODERN ELECTRONICS MANUAL and the ELECTRONICS SERVICE MANUAL

# THE MODERN ELECTRONICS MANUAL (CD-ROM VERSION ONLY)



## The essential reference work for everyone studying electronics

- Over 800 pages
- In-depth theory
- Projects to build
- Detailed assembly instructions
- Full components checklists
- Extensive data tables
- Manufacturers' web links
- Easy-to-use Adobe Acrobat format
- Clear and simple layout
- Comprehensive subject range
- Professionally written
- Regular Supplements

# EVERYTHING YOU NEED TO GET STARTED AND GO FURTHER IN ELECTRONICS!

The revised CD-ROM edition of the Modern Electronics Base Manual (MEM) contains practical, easy-to-follow information on the following subjects:

BASIC PRINCIPLES: Electronic Components and their Characteristics (16 sections from Resistors and Potentiometers to Crystals, Crystal Modules and Resonators); Circuits Using Passive Components (10 sections); Power Supplies; The Amateur Electronics Workshop; The Uses of Semiconductors; Digital Electronics (6 sections); Operational Amplifiers; Introduction to Physics, including practical experiments; Semiconductors (5 sections) and Digital Instruments (3 sections).

**CIRCUITS TO BUILD:** There's nothing to beat the satisfaction of creating your own projects. From basic principles, like soldering and making printed circuit boards, to the tools needed for circuit-building, the Modern Electronics Manual and its Supplements describe clearly, with appropriate diagrams, how to assemble a radio, loudspeaker circuits, amplifiers, car projects,

a computer interface, measuring instruments, workshop equipment, security systems, medical and musical circuits, etc. The Base Manual describes 12 projects including a Theremin and a Simple TENS Unit.

**ESSENTIAL DATA:** Extensive tables on diodes, transistors, thyristors and triacs, digital and linear i.c.s.

EXTENSIVE GLOSSARY: Should you come across a technical word, phrase or abbreviation you're not familiar with, simply look up the glossary included in the Manual and you'll find a comprehensive definition in plain English.

The Manual also covers **Safety** and provides web links to component and equipment **Manufacturers and Suppliers**. The most comprehensive reference work ever produced at a price you can afford, the CD-ROM edition of **THE MODERN ELECTRONICS MANUAL** provides you with all the **essential** information you need.

# THE MODERN ELECTRONICS MANUAL (MEM - CD-ROM version only)

**Revised CD-ROM Edition of Basic Work:** Contains over 800 pages of information in Adobe Acrobat format. Edited by John Becker. **Regular Supplements:** Additional CD-ROMs each containing approximately 500 pages of additional information on specific areas of electronics are available for £19.95 each. Information on the availability and content of each Supplement CD-ROM will be sent to you. **Presentation:** CD-ROM suitable for any modern PC. Requires Adobe Acrobat Reader which is included on the MEM CD-ROM.

Price of the Basic Work: £29.95 POST FREE.

# **ORDER BOTH MANUALS TOGETHER AND SAVE £20**

A mass of well-organised and clearly explained information is brought to you by expert editorial teams whose combined experience ensures the widest coverage Regular Supplements to these unique publications, keep you abreast of the latest technology and

Regular Supplements to these unique publications, keep you abreast of the latest technology and techniques if required

# **ELECTRONICS SERVICE MANUAL** (PRINTED VERSION ONLY)

#### EVERYTHING YOU NEED TO KNOW TO GET STARTED IN **REPAIRING AND SERVICING ELECTRONIC EQUIPMENT**

SAFETY: Be knowledgeable about Safety Regulations, Electrical Safety and First Aid.

UNDERPINNING KNOWLEDGE: Specific sections enable you to Understand Electrical and Electronic Principles, Active and Passive Components, Circuit Diagrams, Circuit Measurements, Radio, Computers, Valves and Manufacturers' Data, etc.

PRACTICAL SKILLS: Learn how to identify Electronic Components, Avoid Static Hazards, Carry Out Soldering and Wiring, Remove and Replace Components.

TEST EQUIPMENT: How to Choose and Use Test Equipment, Assemble a Toolkit, Set Up a Workshop, and Get the Most from Your Multimeter and Oscilloscope, etc.

SERVICING TECHNIQUES: The regular Supplements include vital guidelines on how to Service Audio Amplifiers, Radio Receivers, TV Receivers, Cassette Recorders, Video Recorders, Personal Computers, etc.

TECHNICAL NOTES: Commencing with the IBM PC, this section and the regular Supplements deal with a very wide range of specific types of equipment - radios, TVs, cassette recorders, amplifiers, video recorders etc..

REFERENCE DATA: Detailing vital parameters for Diodes, Small-Signal Transistors, Power Transistors, Thyristors, Triacs and Field Effect Transistors. Supplements include Operational Amplifiers, Logic Circuits, Optoelectronic Devices, etc.

# ELECTRONICS SERVICE MANUAL

#### (ESM – Printed version only)

Basic Work: Contains around 900 pages of information. Edited by Mike Tooley BA Regular Supplements: Unlike a book or encyclopedia, this Manual is a living work continuously extended with new material. If requested, Supplements are sent to you on approval approximately every three months. Each Supplement contains around 160 pages - all for only £23.50+£2.50 p&p. You can, of course, return any Supplement (within ten days) which you feel is superfluous to your needs. You can also purchase a range of past Supplements to extend your Base Manual on subjects of particular interest to you. Presentation: Durable looseleaf system in large A4 format

#### Price of the Basic Work: £29.95 (to include a recent Supplement FREE).

#### references and the second sec

## The essential work for servicing and repairing electronic equipment

- Around 900 pages
- Fundamental principles •
- Troubleshooting techniques .
- Servicina techniques
- Choosing and using test equipment
- Reference data
- Easy-to-use format .
- . Clear and simple layout
- . Vital safety precautions
- . Professionally written
- Regular Supplements
- Sturdy gold blocked ring-binder



Our 30 day money back guarantee gives you complete peace of mind. If you are not entirely happy with the Electronics Service Manual, for whatever reason, simply return it to us in good condition within 30 days and we will make a full refund of your payment - no small print and no questions asked. All we ask is that you pay the return postage. (Overseas buyers also have to pay our overseas postage charge). Sorry, but we can only make exchanges on the Modern Electronics Manual (CD-ROM version) if the CD-ROM is faulty, we cannot offer a money back guarantee on this product as the content can be printed out.

Wimborne Publishing Ltd., Dept Y4, 408 Wimborne Road East, Ferndown, Dorset BH22 9ND. Tel: 01202 873872. Fax: 01202 874562. Online shop: www.epemag.wimborne.co.uk/shopdoor.htm

| PLEASE send me       Image: Imag | ORDER FORM<br>Simply complete and return the order form with your<br>payment to the following address:<br>Wimborne Publishing Ltd, Dept. Y4, 408 Wimborne<br>Road East, Ferndown, Dorset BH22 9ND<br>We offer a 30 day MONEY BACK GUARANTEE<br>ON ESM – see the panel above for details.<br>POSTAGE CHARGES FOR ESM<br>MEM CD-ROM POST FREE TO ALL COUNTRIES<br>(Note we use the VAT portion of the MEM CD-ROM payment<br>to pay for overseas postage) |                                                                      |                                                             |
|----------------------------------------------------------------------------------------------------------------------------------------------------------------------------------------------------------------------------------------------------------------------------------------------------------------------------------------------------------------------------------------------------------------------------------------------------------------------------------------------------------------------------------------------------------------------------------------------------------------------------------------------------------------------------------------------------------------------------------------------------------------------------------------------------------------------------------------------------------------------------------------------------------------------------------------------------------------------------------------------------------------------------------------------------------------------------------------------------------------------------------------------------------------------------------------------------------------------------------------------------------------------------------------------------------------------------------------------------------------------------------------------------------------------------------------------------------------------------------------------------------------------------------------------------------------------------------------------------------------------------------------------------------------------------------------------------------------------------------------------------------------------------------------------------------------------------------------------------------------------------------------------------------------------------------------------------------------------------------------------------------------------------------------------------------------------------------------|--------------------------------------------------------------------------------------------------------------------------------------------------------------------------------------------------------------------------------------------------------------------------------------------------------------------------------------------------------------------------------------------------------------------------------------------------------|----------------------------------------------------------------------|-------------------------------------------------------------|
|                                                                                                                                                                                                                                                                                                                                                                                                                                                                                                                                                                                                                                                                                                                                                                                                                                                                                                                                                                                                                                                                                                                                                                                                                                                                                                                                                                                                                                                                                                                                                                                                                                                                                                                                                                                                                                                                                                                                                                                                                                                                                        | Price PER ESM F<br>Postal Region                                                                                                                                                                                                                                                                                                                                                                                                                       | PRINTED MAN<br>Surface                                               | UAL<br>Air                                                  |
| POSTCODE                                                                                                                                                                                                                                                                                                                                                                                                                                                                                                                                                                                                                                                                                                                                                                                                                                                                                                                                                                                                                                                                                                                                                                                                                                                                                                                                                                                                                                                                                                                                                                                                                                                                                                                                                                                                                                                                                                                                                                                                                                                                               | Mainland UK                                                                                                                                                                                                                                                                                                                                                                                                                                            | FREE                                                                 | _                                                           |
|                                                                                                                                                                                                                                                                                                                                                                                                                                                                                                                                                                                                                                                                                                                                                                                                                                                                                                                                                                                                                                                                                                                                                                                                                                                                                                                                                                                                                                                                                                                                                                                                                                                                                                                                                                                                                                                                                                                                                                                                                                                                                        | Scottish Highlands,                                                                                                                                                                                                                                                                                                                                                                                                                                    |                                                                      |                                                             |
| SIGNATURE                                                                                                                                                                                                                                                                                                                                                                                                                                                                                                                                                                                                                                                                                                                                                                                                                                                                                                                                                                                                                                                                                                                                                                                                                                                                                                                                                                                                                                                                                                                                                                                                                                                                                                                                                                                                                                                                                                                                                                                                                                                                              | UK Islands & Eire                                                                                                                                                                                                                                                                                                                                                                                                                                      | £7 each                                                              | -                                                           |
| SIGNATURE                                                                                                                                                                                                                                                                                                                                                                                                                                                                                                                                                                                                                                                                                                                                                                                                                                                                                                                                                                                                                                                                                                                                                                                                                                                                                                                                                                                                                                                                                                                                                                                                                                                                                                                                                                                                                                                                                                                                                                                                                                                                              | Europe (EU)                                                                                                                                                                                                                                                                                                                                                                                                                                            | -                                                                    | £23 each                                                    |
|                                                                                                                                                                                                                                                                                                                                                                                                                                                                                                                                                                                                                                                                                                                                                                                                                                                                                                                                                                                                                                                                                                                                                                                                                                                                                                                                                                                                                                                                                                                                                                                                                                                                                                                                                                                                                                                                                                                                                                                                                                                                                        | Europe (EU)<br>Europe (Non-EU)                                                                                                                                                                                                                                                                                                                                                                                                                         | £23 each                                                             | £30 each                                                    |
| I enclose cheque/PO in UK pounds payable to Wimborne Publishing Ltd.                                                                                                                                                                                                                                                                                                                                                                                                                                                                                                                                                                                                                                                                                                                                                                                                                                                                                                                                                                                                                                                                                                                                                                                                                                                                                                                                                                                                                                                                                                                                                                                                                                                                                                                                                                                                                                                                                                                                                                                                                   | Europe (EU)                                                                                                                                                                                                                                                                                                                                                                                                                                            | -                                                                    |                                                             |
| I enclose cheque/PO in UK pounds payable to Wimborne Publishing Ltd.         Please charge my Visa/Mastercard/Amex/Diners Club/Switch       Switch Issue No                                                                                                                                                                                                                                                                                                                                                                                                                                                                                                                                                                                                                                                                                                                                                                                                                                                                                                                                                                                                                                                                                                                                                                                                                                                                                                                                                                                                                                                                                                                                                                                                                                                                                                                                                                                                                                                                                                                            | Europe (EU)<br>Europe (Non-EU)<br>USA & Canada<br>Far East & Australasia<br>Rest of World<br>Please allow four <i>work</i>                                                                                                                                                                                                                                                                                                                             | £23 each<br>£28 each<br>£35 each<br>£28 each<br>£28 each<br>£28 each | £30 each<br>£39 each<br>£43 each<br>£52 each<br>C delivery. |



Everyday Practical Electronics reaches twice as many UK readers as any other UK monthly hobby electronics magazine, our sales figures prove it. We have been the leading monthly magazine in this market for the last eighteen years.

If you want your advertisements to be seen by the largest readership at the most economical price our classified and semi-display pages offer the best value. The prepaid rate for semi-display space is £8 (+VAT) per single column centimetre (minimum 2.5cm). The prepaid rate for classified adverts is 30p (+VAT) per word (minimum 12 words).

All cheques, postal orders, etc., to be made payable to Everyday Practical Electronics. VAT must be added. Advertisements, together with remittance, should be sent to Everyday Practical Electronics Advertisements, Mill Lodge, Mill Lane, Thorpe-le-Soken, Essex CO16 0ED. Phone/Fax (01255) 861161.

For rates and information on display and classified advertising please contact our Advertisement Manager, Peter Mew as above.



- Ni-Cad discussion: nicadfaq.zip and nicad2.zip
- Writing for EPE advice: write4us.txt

You can also enter the FTP site via the link at the top of the main page of our home site at: http://www.epemag.wimborne.co.uk

Shop now on-line: www.epemag.wimborne.co.uk/shopdoor.htm

Maplin X992A r.T. power meter 0-120w, 2.50, Cliff component preformer, £190; Parvalux 35W 240V 1 r.p.m. motor/gearbox, £75. Tel: Mr Stephen, 01395 274409. SMALL MOTORS AND GEARBOXES. A.C., D.C. and Stepper made to your requirements. Over 10,000 variations to suit your product. One off or one thousand off no problem! Camis Electronics, 01384 441402.

YOUR FUTURE LOOKS BRIGHT WITH ICS Make a real success of yourself by gaining the vital skills Electrical Contracting and qualifications you need with an ICS home study Electrical Engineering course. You learn in your own time, at your own pace and from the comfort of your home. And with over 13 C&G Basic Electronic C&G Basic Mechanici Electrical Engineering C&G Basic Electronic Engineering C&G Basic Mechanical Engineering million successful students, you'll be joining the most experienced home study school in the world. You can TV & Video Servicing Radio & Hi-Fi Servicing do it with ICSI So why not improve your job prospects Refirgeration, Heating & Air Conditioning today by calling us now or returning the coupon below. Motorcycle & ATV Repair FREEPHONE 0500 581 557 www.icslearn.co.uk Or write to: International Correspondence Schools, FREEPC/ST 882, 8 Elliot Place. Jydeway Skypark, Glasgow, G3 88R Tel 0500 581 557 or from Eire call 1800 620 490 Please send me my Free Information on your Technical Courses. Mr/Mrs/Ms/Mss (RLOCK CAPITALS PLEASE) Ł Date of Birth ł Address ł Postcode ł. Email ł From time to time, we permit other carefully screened organisations to write to you about Dept ZEEVC1C3

services. If you prefer not to hear from such organisations please tick box

## ELECTRONICS SURPLUS CLEARANCE SALE

A DIGITAL HANDHELD LCR METER. Measuring inductance, capacitance, resistance. LCD display. Range 2mH to 20H inductance. 2000pF to 200µF capacitance. 200 ohm to 20 megohm resistance. Brand new with test leads and manual £44.00. P&P £4.

12V D.C. TO 240V A.C. 300 WATT POWER INVERTER. Ideal for use in your caravan, car, boat, to run TV, lighting, fridges, recharge your mobile phone, etc. Compact size, brand new and boxed, fully quaranteed, £49,50, p&p £8,50.

MAGNETIC CREDIT CARD READER. Keyboard and lap top display system. Part of point-of-sale unit. Cost over £150. Our price £13.50. Carriage £7. Two units for £35 including carriage. DOUBLE-GANG 365+365pF TUNING CAPACITOR. Plessey, size 11/2/in. x 11/2/in. with slow motion drive. 11/2/in. long spindle. £5.00 each. P&P £1. Two for £10.00 post free.

EX-REUTERS DIGITAL SATELLITE SET TOP RECEIVERS. Suitable if authorised for weather maps and low res pictures. Otherwise sold for experimental purposes, 950-14,600mc/s. Needs dish and LNB. With manual. Used but in good condition. £29.50, carriage £10.00.

#### VALVE AUDIO COMPONENTS AND BOOKS

VALVE BASES. Octal B7G B9A. 50p each. HIGH VOLTAGE CAPACITORS. 0.1 1000V wkg mixed dislectric axial. 0.05 $\mu$ F 600V wkg axiai. 0.68 800V wkg Myler dipped axial. All 60p each. 1 $\mu$ F 250V wkg axial type, 10 for \$2.00. HIGH VOLTAGE ELECTROLYTICS. 10µF 250V wkg axial. 22µF 250 wkg axial. 47µF 385V wkg radial, All 500 each

HIGH VOLTAGE ELECTROLYTICS. 32 + 32µF 450V wkg. £5 each

VINTAGE CARBON ONE WATT RESISTORS, Useful values, Pack of 50 £3.00 VINTAGE CARBON 1/2 WATT RESISTORS. Pack of 50 £2.25

VA WATT METAL/CARBON FILM RESISTORS, 250 for £1.00.

FILAMENT TRANSFORMERS. 6-3V 1-5amp. mains input, £5.95. P&P £2.00. 6-3V lamp £4.95 P&P £2.00

MULLARD CIRCUITS FOR AUDIO AMPLIERS. Pub. Mullard circa 1955. Facsimile reprint. The ultimate Valve Amplifier book. Constructional details for power amplifiers, pre-amplifiers for mon-aural and stereophonic reproduction from microphone, radio, tape and pickup signals. 136 pages, laminated picture boards. Circuits and illustrations. £11.50.

MULLARD HIGH QUALITY SOUND REPRODUCTION MANUAL. Published by Mullard circa 1958. A constructional manual for building Valves, Amplifiers, Tuners etc. Contains full construc-tional details for 5W, 10W and 20W amplifiers. 48 large format pages. Facsimile reprint. £12:50 incl Post

MULLARD AUDIO VALVES. Full operating conditions and characteristics for each audio valve. 70 pages. Facsimile copy. \$8.50 incl. Post.

THE ELECTRONICS SURPLUS TRADER – This is a listing of new first class com-ponents and electronics items at below trade prices. Includes manufacturers' surplus and overstocks. Also obsolete semiconductors, valves and high voltage caps and components. Electronic components and books. Send for the catalogue FREE.

P&P £2 under £10. Over Free unless otherwise stated.



# STILL IN BUSINESS

Most items advertised or listed previously are probably still in stock, including the BT INSULATION TESTER with multimeter which internally generates voltage which enables you to read insulation directly in megohms. The multimeter has 4 ranges AC/DC volts, 3 ranges DC milliamps, 3 ranges resistance and 5 amp range. These instruments are tested and guaranteed OK, probably cost at least £50 each, yours for only £7.50 with leads, carrying case £2 extra. Order Ref: 7.5P4.



## SAME DAY DESPATCH FREE POST AND PACKAGING

Catalogues: FREE OF CHARGE to addresses in the UK. Overseas: CATALOGUE FREE, postage at cost charged to credit card

# SHOP EXTENSION NOW OPEN

Squires, 100 London Road, Bognor Regis, West Sussex, PO21 1DD

TEL: 01243 842424 FAX: 01243 842525

VISA

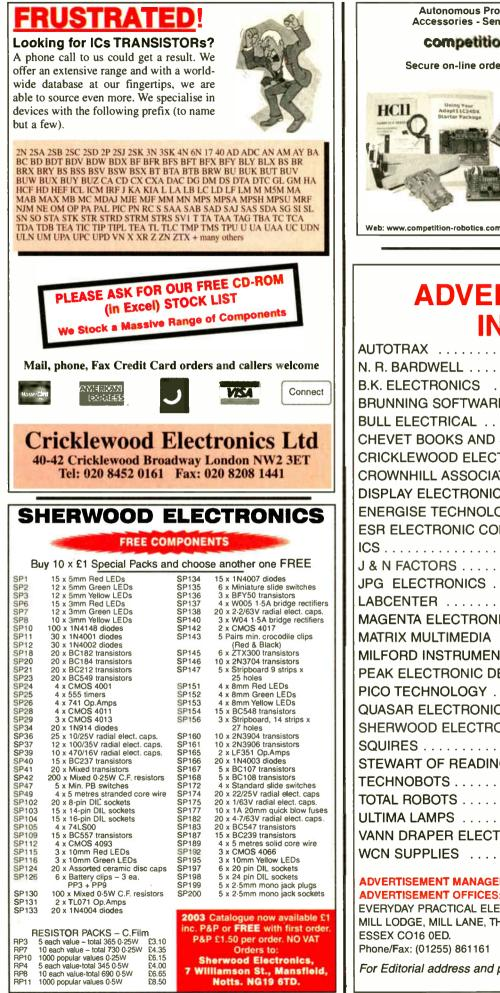


1

1

1

Everyday Practical Electronics, April 2003



Autonomous Programmable Robot Kits Accessories - Sensors - Controller Boards competition-robotics.com

Secure on-line ordering. Fast, friendly service.



# ADVERTISERS **INDEX**

| AUTOTRAX                    |             |
|-----------------------------|-------------|
| N. R. BARDWELL              |             |
| B.K. ELECTRONICS            |             |
| BRUNNING SOFTWARE           |             |
| BULL ELECTRICAL             | Cover (ii)  |
| CHEVET BOOKS AND SUPPLIES . |             |
| CRICKLEWOOD ELECTRONICS     |             |
| CROWNHILL ASSOCIATES        | Cover (iii) |
| DISPLAY ELECTRONICS         |             |
| ENERGISE TECHNOLOGY         |             |
| ESR ELECTRONIC COMPONENTS   |             |
| ICS                         |             |
| J & N FACTORS               |             |
| JPG ELECTRONICS             |             |
| LABCENTER                   |             |
| MAGENTA ELECTRONICS         | 240/241     |
| MATRIX MULTIMEDIA           |             |
| MILFORD INSTRUMENTS         |             |
| PEAK ELECTRONIC DESIGN      |             |
| PICO TECHNOLOGY             |             |
| QUASAR ELECTRONICS          | 236/237     |
| SHERWOOD ELECTRONICS        |             |
| SQUIRES                     |             |
| STEWART OF READING          |             |
| TECHNOBOTS                  |             |
| TOTAL ROBOTS                |             |
| ULTIMA LAMPS                |             |
| VANN DRAPER ELECTRONICS     |             |
| WCN SUPPLIES                |             |
|                             |             |

#### ADVERTISEMENT MANAGER: PETER J. MEW ADVERTISEMENT OFFICES:

EVERYDAY PRACTICAL ELECTRONICS, ADVERTISEMENTS, MILL LODGE, MILL LANE, THORPE-LE-SOKEN, ESSEX CO16 0ED. Phone/Fax: (01255) 861161

For Editorial address and phone numbers see page 243

Published on approximately the second Thursday of each month by Wimborne Publishing Ltd., 408 Wimborne Road East, Ferndown, Dorset BH22 9ND. Printed in England by Apple Web Offset Ltd., Warrington, WA1 4RW. Distributed by COMAG Magazine Marketing, Tavistock Rd., West Drayton, UB7 7QE. Subscriptions INLAND: £15.50 (6 months): £29.50 (12 months): £54 (2 years). OVERSEAS: Standard air service, £18.50 (6 months): £35.50 (12 months): £55 (012 months): £54 (2 years). Express airmail; £27.50 (10 months): £35 (12 months): £15.10 (2 years). Payments payable to "Everyday Practical Electronics", Subb Dept, Wimborne Publishing Ltd., Email: subs@epemag.wimborne.co.uk, EVERYDAY PRACTICAL ELECTRONICS is sold subject to the following conditions, namely that it shall not, without the written convent of the Publishers first having been given, be lent, resold, hired out or otherwise disposed of by way of Trade at more than the recommended selling price shown on the cover, and that it shall not be lent, resold, hired out or otherwise disposed of by way of Trade or affixed to or as part of any publication or advertising, literary or pictorial matter whatsoever.



# **Crownhill** Associates

smart electronic solutions

+44

Fax:

Broad Street, El



- ReWritten from the ground up
- Best Value For Money
- Most powerful entry level compiler
- 100% MPASM™ compatibility
- Windows<sup>™</sup> 98,ME,2000,NT & XP compliant
- Real-Time Syntax checking
- Integrated PIC Programmer driver
- Program with one keystroke
- View BASIC and the resulting Assembly
- Supplied with book "LET PIC BASIC Unleashed" by Les Johnson

## Free Evaluation copy from: www.picbasic.org

# LET PIC BASIC £65.00

# ACCESS THE WORLD OF

### PIC BASIC Smart Card Development system

nother First from Crownhill, access the world of SMART CARDS using PIC BASIC. This versatile development system provides a platform for the development of applications using SMART memory cards and SECURE memory cards. Detailed documentation describes all aspects of development using the sample cards supplied, source code and circuit diagrams are included.

- Includes card Reader Writer hardware and circuit
- Integrated Book Loader No programmer required
- Sample cards, Bocumentation
- Fully commented LICENSE FREE Source code

# Proton Smart from £59.95



2 x16 serial LCD display, supplied as a kit or ready assembled. PCB, PICmicro, LCD display, Circuit, LICENSE FREE commented source code

# Proton LCD £16.95

All prices subje Il major credit cards a



- Windows™ Integrated Development Environment
- Integrated serial bootloader software "program without a programmer!"
- Support for 12/14/18bit series devices
- Handles 32bit signed and unsigned variables
  - (numbers up to ± 2147483647)
- Specific commands for on-chip peripherals
- Comprehensive command set
  - Tighter code generation than MBASIC
     More functionality than MELABS PICBASIC Pro
     More flexible than all BASIC Stamps
- Integrates directly into Proteus VSM allows you to build a virtual circuit and see your BASIC code run in real-time - see www.labcenter.co.uk
- Easy macro Integration

(includes Floating pointmath example)

 Aimed at graduates, and professionals, all code produced is LICENCE FREE

# Free Evaluation copy from: www.picbasic.org

Crownhill PIC BASICv2 £125.00



PIC BASIC / InterNet Development System

he worlds First PIC BASIC InterNet development system allowing PIC BASIC projects to communicate across the WORLD via the InterNet. Development board includes RS232, Ethernet Interface and dedicated controller, LCD,

Prototype area, Power supply and full documentation.

# Proton Net £169.95







Full range of DEVELOPMENT boards, incl Graphics LCD's and Audio

- Www.labcenter.co.uk Proteus VSM Fully supported by PICBASIC Plus
- Infra RED TX and Rx development system, with experiments and source code

ect to Postage Packing and VAT Recepted, telephone, web or mail orde

