
THE AIRACOBRA

PRACTICAL 9: MEWNES 9: PACTICAL MECHANICS

MAY 1942



Have YOU Joined the Well-paid Ranks

TRAINED MEN?

MANY THOUSANDS MORE ARE URGENTLY NEEDED. PREPARE YOURSELF FOR A BETTER POSITION AND BETTER PAY

Ambitious men everywhere have succeeded through I.C.S. Home Study Courses. So also can you. We offer you the benefit of our 51 years' matchless ex-



perience as the creative pioneers of postal instruction. Since our establishment in 1891, nearly 1,000,000 Britishmen and women have enrolled for I.C.S. Courses.

The man with an I.C.S. Training in any one of the subjects listed below knows it thoroughly, completely, practically. And he knows how to apply it in his everyday work.

Accountancy
Advertising
Aeronautical Engineering
Aeronautical Engineering
Aero Engine Fitting
Aero Fitting and Rigging
Aeroplane Designing
Air-Conditioning
Architectural Drawing
Book-keeping
Book-keeping
Building Construction
Building Construction
Building Construction
Building Construction
Business Management
Cabinet Making
Carpentry
Chemical Engineering
Civil Engineering
Civil Engineering
Civil Engineering
Colliery Overman
Colllery Management
Commercial Art
Concrete Engineering
Cost Accountancy
Dissel Engineering

Draughtsmanship
Drawing Office Practice
Electrical Engineering
Engineer in Charge
Eng. Shop Practice
Fire Engineering
Fitzing and Turning
Forgeman
Foundry Work
Garage Management
Gas-Power Engineering
Ground Engineer
Heating and Ventilation
Hydraulic Engineering
Insurance
Joinery
Journalism
Machine-Tool Work
Marine Engineering
Mechanical Drawing
Mechanical Engineering
Mine Electrician
Mine Fireman
Mine Electrician
Mine Fireman
Mine Electrician
Mine Fireman
Mine Surveying
Mining Engineering
Mine Surveying
Mining Engineering

Motor Engineering
Motor Mechanic
Moulding
Patternmaking
Quantity Surveying
Radio Engineering
Radio Servicing
Refrigeration
Salesmanship
Sanitary Engineering
Secretarial Work
Sheet-Metal Work
Sheet-Metal Work
Structural Steelwork
Surveying
Telegraph Engineering
Telegraph Engineering
Teeplating
Textile Designing
Textile Designing
Textile Manufacturing
Toolmaking
Turner
Welding
Works Engineering
Works Engineering

And most of the Technical, Professional, Civil Service and Matric. Exams.

If you need technical training, our advice on any matter concerning your work and your career is yours for the asking—free and without obligation. Let us send you full information regarding the subject in which you are specially interested. DON'T DELAY. Make "ACTION" your watchword.

The successful man does to-day what the failure INTENDS doing to-morrow. Write to us TO-DAY.

INTERNATIONAL CORRESPONDENCE SCHOOLS LTD.

Dept. 95, International Buildings, Kingsway, London, W.C.2.

(Use penny stamp on unsealed envelope)





THE "FLUXITE QUINS" AT WORK

"After you, Cecil, old boy."
"No, after you, Claude,"
replied OI.
Yelled EH, "Cut it out!
Or you'll both get a clout.
That's a blow-lamp you've got,
not a toy!"

See that FLUXITE is always by you—in the house—garage—workshop—wherever speedy soldering is needed. Used for 30 years in Government works and by leading engineers and manufacturers. Of ironmongers—in tins, 4d., 8d., 1/4 and 2/8. Ask to see the FLUXITE SMALL SPACE SOLDERING SET—complete but substantial—complete with full instructions, 8/7. Write for Free Book on the ART OF "SOFT" SOLDERING and ask for Leaflet on CASE-HARDENING STEEL and TEMPERING TOOLS with FLUXITE.

TO CYCLISTS: Your wheels will NOT keep round and true unless the spokes are tied with fine wire at the crossings and SOLDERED. This snakes a much stronger wheel. It's simple—with FLUXITE—but IMPORTANT.

THE FLUXITE GUN is always ready to put Fluxite on the soldering job instantly. A little pressure places the right quantity on the right spot and one charging lasts for ages. Price 1/6, or filled 2/6.

FLUXITE Ltd., Dept. P.M. Bermondsey Street, S.E.I

ALL MECHANICS WILL HAVE

FLUXITE

IT SIMPLIFIES ALL SOLDERING



The Compound Slide Rest

Note the two-point location of the compound slide to ensure rigidity; micrometer dials to feed screws; generous dimensions of the cross slide. All slides are hand scraped and individually fitted. Please note that for the present we can only supply holders of M.T.C. permits.




S. TYZACK & SON LTD.

INCORPORATING GEO. ADAMS "LONDON'S FINEST TOOL SHOPS"



"ZYTO" Super Quality Sliding Tailstock Dieholder No. 1 M.T. shank, long barrel, precision finish. For 13/16in. O.D. dies. Price-8/9. For IIn. O.D. dies, 11/3. With No. 2 M.T. shank, 13/9.

DELIVERY FROM-STOCK



"ZYTO" New Pattern 4-way Turret Toolholder. With spring stop swivel base. Superior quality and finish. Now made in malleable unbreakable 47/6.

DELIVERY FROM STOCK.



ZYTO" Twist Drill Grinding Jig. Indispensable in the workshop for accurate grinding of twist drills. Capacity 1/16 in. to 1/2 in. drills, 18/6. Larger size for drills 1/2 in. to 1/2 in., 45/-.

DELIVERY FROM STOCK.

PLEASE SEND US YOUR ENQUIRIES FOR TOOLS AND MACHINERY

S. TYZACK & SON LTD., 341-345, OLD STREET, LONDON, E.C.1

Telephone: CLE 4004-5-6.



Have you sent for a copy of Johnsons free book?

This gives full instructions how to develop films CORRECTLY and make bromide and gaslight

lobnsons way is simple but very sure. Use AZOL for your films and AMIDOL for developing your

Write to-day to Dept. 41.

SPECIAL OFFER!

For a 213 P.O. Johnsons will send you post free (G.B. only) a trial set of Chemicals, including 1-oz. bottle of AZOL. to develop eight spools 2½ in. by 3½ in., 4-oz. tin ACID-FIXING, making 30-60 oz. solution, one packet AMIDOL DEVELOPER, enough for 2 to 3 dozen bramide or gaslight prints. Address: Dept. 41.



Tohnsous

OF HENDON



JOHNSON & SONS Manufacturing Chemists LTD., HENDON LONDON N.W.4

ENGINEERING WORKSHOP PRACTICE

Recent developments in engineering workshop practice have been so rapid that it has been found necessary to produce a new and revised edition. This new edition deals with the underlying principles, craftsmanship, machines, tools, measuring processes and machining methods of to-day, and it will prove indispensable to the engineer, draughtsman, mechanic, apprentice and engineering student. Its scope extends from simple hand tools and machines to the latest elaborate machines and methods employed for mass-production purposes.

SOME OF THE SUBJECTS

Files, Chisels, Scrapers, Shears, Punches, Burnishers, Hand Screw-cutting Tools, Spanners, Vices, Various Measuring methods. Verniers, Micrometers, Gauges, Optical Devices, Flute and Twist Drills, Grinding Angles, Drilling Data, Small and Large Drilling Machines, Electric Drills, Practical Lathework in all its branches. Machining of Metals and Synthetic Materials. Tungsten-carbide and Diamond Tools. Lapping, Honing, Cleaning, Polishing and Rust-protection of various metals. Grinding Operations and Machines, Milling Operations, Cutters and Machines. Planing, Shaping, Slotting and Broaching Operations. Special Machines for Slotting and Broaching Operations. Special Machines for Production Purposes. Plate and Bar Machines. Gears and Gear Cutting Methods. Templates, Jigs and Fixtures, Overhauling and Adjusting Machines, Millwright Work. Welding, Brazing and Soldering Metals. Forging Work. Sheet Metal Work. Foundry Work. Patternmaking Practice. Press Work. Engineering Steel and other Metals; their Properties, Testing, Hardening, Tempering and Annealing, Engineers' Drawings. Workshop Calculations, Data, Hints and Recipes. British and Foreign Screw-thread Tables.

THE ILLUSTRATIONS

The book is lavishly illustrated so that the explanations are rendered very clear with examples taken up from actual works practice in many instances. There are 24 full-page plates and 1194 line and photographic illustrations in the text.

ENGINEERING POCKET BOOK

In order to make the work even more comprehensive we have brought out a pocket book, which is supplied free to all purchasers. It contains many useful tables of Screw Threads, Tapers, Angles, Drill Speeds and Sizes, etc.

A FREE BOOKLET

To the Caxton Publishing Co., Ltd., 119, Clun House, Surrey Street, London W.C.2.

Please send me, free of charge, Illustrated Booklet describing "Engineering Workshop Practice."

| | orm in unsea | | | | |
|-------------|--------------|-------------|---------------|---------------|---------|
| Sena pins i | orm m dnsca | ijed envero | pe (i.g. stan | 11p), or a po | sicarų. |
| Address | | | , | | |
| | | | | | |
| G.28 | | | | | |

AMBITIOIS ENGINEER



HAVE YOU HAD YOUR COPY OF "ENGINEERING OPPORTUNITIES"?

Whatever your age or experience-whether you are one of the "old school," or a new-comer to Engineering anxious to hold your position in peace-time—you must read this highly informative guide to the best paid Engineering posts.

The Handbook contains, among other intensely interesting matter, particulars of B.Sc., A.M.I.C.E., A.M.I.Mech.E., A.M.I.E.E., A.M.I.A.E., A.M.I.P.E., A.M.Brit.I.R.E., CIVIL SERVICE, and other important Engineering Examinations; outlines courses in all branches of CIVIL, MECHANICAL, ELECTRICAL, AUTOMOBILE, RADIO, TELEVISION, AERONAUTICAL and PRODUCTION ENGINEERING, GOVERNMENT EMPLOYMENT, BUILDING (the great after-war career), "R.A.F. MATHS.," MATRICULATION, etc., and explains the unique advantages of our Employment Department.

WE DEFINITELY GUARANTEE O PASS—NO F

If you are earning less than £10 a week, you cannot afford to miss reading "ENGINEERING OPPORTUNITIES"; it tells you everything you want to know to secure your future and de-TEAR OFF HERE scribes many chances you are now missing. In your own interests we advise you to write (or forward the coupon) for your copy of this enlightening guide to well-paid posts, and subsequent matter, NOW—sent (post free) on receipt of 2¹/₇d. in stamps.

BRITISH INSTITUTE ENGINEERING TECHNOLOGY

Principal: Professor A. M. LOW. 410a SHAKESPEARE HOUSE, 17, 18 & 19, STRATFORD PLACE, LONDON, W.1

PILOTS OBSERVERS, ETC.

Special Rapid Homestudy courses in the essential branches of Mathematics. Details of this scheme and subsequent matter will be sent (post free) on receipt of 2½d. in stamps.

B.I.E.T. (Dept. M410) 17, STRATFORD PLACE LONDON, W.1.

BRITISH INSTITUTE OF ENGINEERING TECHNOLOGY. 410a, SHAKESPEARE HOUSE, 17, 18, & 19, STRATFORD PLACE, LONDON, W.1.

| Please forv | ward (post | free) your | Handbook. |
|-------------|-------------|-----------------|---------------|
| | | PPORTUNI | |
| subsequent | matter, for | which I enclose | e 2½d. stamp. |
| | | | |

| Name | |
|---|--|
| * - * - * - * - * - * - * - * - * - * - | |
| Address | |
| | |
| *************************************** | |
| State "Branch" of interest | |

SUBSCRIPTION RATES

Inland - - - - - IIs. per annum.
Abroad - - - IOs. 6d. per annum.
Canada - - - IOs. per annum.

Editorial and Advertisement Office: "Practical Mechanics," George Newnes, Ltd., Tower House, Southampton Street, Strand, W.C.2 "Phone: Temple Bar 4363

Telegrams: Newnes, Rand, London.

Registered at the G.P.O. for transmission by Canadian Magazine Post,

Copyright in all drawings, photographs and articles published in "Practical Mechanics" is specially reserved throughout the countries signatory to the Berne Convention and the U.S.A. Reproductions or imitations of any of these are therefore expressly forbidden.

PRACTICAL MECHANICS

Owing to the paper shortage "The Cyclist," "Practical Motorist," and "Hame Movies" are temporarily incorporated.

Editor: F. J. CAMM

VOL. IX. MAY, 1942 No. 104

FAIR COMMENT ———

BY THE EDITOR

Our Cover in the Services

THE paper on which our cover is normally printed has joined the Services, where we hope it will distinguish itself as it has done in portraying each month one of the leading features. Our readers may not recognise it in its new form, for it will appear as a cartridge case or one of the many munitions of war for which paper is used. This slight change has meant a modification in the preparation of our cover design. This is purely a war-time measure and our readers will join with us in the hope that the war will be speedily concluded when, like so many of our readers, our cover will be demobilised and return to its peace-time occupation.

Our Readers in the Services

MENTION of the Services reminds me that many thousands of our readers are either in the Navy, the Army, the Air Force, or one of the various technical branches of the Services, where they are conducting themselves with distinction. Many members of the staff of this journal are there, too. Readers may have met some of them and received instruction from them. I receive a large mail from readers in the Services. They come from all over the world. Here is one written by a reader at present residing on a written by a reader at present residing on a small island near the Equator. It is written to his parents: "Do I still receive PRACTICAL MECHANICS? Yes! Please keep on sending it every month; it is one of the most sought-for papers in the hut, and everyone asks me to hand it over. I think this speaks volumes for the nature of the magazine." Owing to paper restrictions periodicals are not now so robust as they were, but in spite of paper shortage and rising costs in all branches of periodical production we consider we have a duty to the war effort to continue production of this and our associated journals, Practical Engineering (every Thursday) and Practical Wireless (every month).

Hints to Contributors-

I AM always glad to give careful consideration to manuscripts sent in by readers provided that those manuscripts are prepared by those who have experience of the subject on which they write. When sending in manuscripts, therefore, contributors should state their qualifications to write on the particular subject. Manuscripts should be written on one side of the paper only, and sketches should appear on separate sheets. Where there are separate figures they should be numbered Fig. 1, Fig. 2 and so on, and referred to sequentially in the text. There should be a tin. margin on each side of the manuscript and sufficient space between the

lines to permit of sub-editorial corrections. The name of the contributor should appear on the top left-hand corner of the first page of the manuscript, as well as on each rough sketch. Headings should be inserted at every 200 words or so. Intending contributors should also note our style. We use in. for inch and inches, ft. for foot and feet, yd. for yard and yards. Where articles describe the construction of a device, a photograph should be sent to indicate that the device has been made. Accepted articles are promptly used and promptly paid for, and a stamped and addressed envelope should be enclosed for the return of unsuitable manuscripts.

-And to Querists

WILL querists please note that queries must be accompanied by the query coupon cut from the current issue, penny stamps, and a stamped and addressed envelope ? Queries on separate must be written on separate sheets of paper. The envelope in which queries are sent should have the word "Query" written on the left-hand top corner. We cannot undertake to answer questions over the telephone, nor can we undertake to answer legal queries. Those relating to patents should have the word "Patents" written on the top left-hand corner. We repeat that we cannot under any circumstances undertake chemical analysis, nor disclose the ingredients of commercial preparations. We know that many of these are not now obtainable. It is illegal to prepare and sell cosmetics without special permission to do so.

Bound Volumes

WILL readers please note that for the time being we are unable to undertake any further orders for the binding of the volumes of this journal. Indexes will continue to be issued, and readers should get their issues bound locally. An announcement will be made as soon as we are able to resume our previous binding arrangements.

Production

THE eighth report of the Select Committee on National Expenditure contains some interesting conclusions. It says that not enough attention has been paid to the importance of greater specialisation, and to distributing contracts so that each manufacturer may concentrate on a limited number of products suitable to him, thus providing a sufficient run on each type to make possible the most economical mass-production methods, with the further advantage of reducing the total amount of tooling required throughout industry as well as of skilled labour. In many cases manufacturers have been asked to make

too many varieties of articles; nor has enough attention been paid to directing contracts, labour and materials to the most efficient factories. There is a vast amount of efficient machinery which is not being used for anything near 24 hours in the day. The proper regulation of sub-contracting capacity still requires urgent attention. Main contractors are in many cases not kept sufficiently informed about Government plans such as impending changes which would enable them to prepare new lines of production in advance; nor sufficiently consulted on programmes and design which are under consideration. This results in lack of continuity and work, and leads to waste of time and energy in research for new work and the preparation of tenders which are often abortive. Nonessential industries are still not properly regulated and man-power is absorbed in pushing sales of non-essential products.

At all points can be seen the importance of appreciating that industry is run by human beings, not mechanical units. There is a general symptom of so-called idle time which has attracted widespread public attention, and many newspapers have referred to this as slacking. This idle time is usually caused by change of design, and a certain amount of interruption is inevitable. Other causes are air raid damage, accidents, interruptions of shipping or inland transport, and there are interruptions to flow of production due to faulty work of sub-contractors, failure by sub-contractors to deliver components, or by departments to supply materials. Other causes are lack of balance in the labour distribution between various undertakings, and lack of contracts.

There cannot be adequate efficiency in production without a programme planned sufficiently far ahead so that a proper flow of manufacturing processes can be organised. Each part of the programme must fit in to a national plan, to settle which cannot be the function of any single department.

Another suggestion which is commended for consideration is that each important industry or industrial group should have a liaison officer to work with the three main supply departments, and that these departments on their side should be arranged so that the liaison officers would have definite points of contact, through which they could obtain, without delay, either decisions or information. This suggestion might help, not only to sift out important points from mere trivial and embarrassing complaints, but also to give manufacturers a real understanding of the position and relieve them of that baffled feeling, which is so common, of being able neither to get explanations nor decisions.



The Central Telegraph Office about 1920. here to the South Coast.

By courtesy of the Postmuster-General. Messages in Morse were transmitted from

CEND Vs." to do with propaganda.

ND Vs." replaced this instrument, and elaborate and The request from one morse sometimes highly polished cabinet work telegraphist to another had nothing encased these early pieces of apparatus. Shorter needles introduced in 1862 were

(Left) Wheatstone's ABC "step-by-step" transmitter as used about 1839. (Below)Wheatstone's A B C telegraph instrument — about

An Interesting Early Telegraph

graphist was responsible for producing very fair imitations of roman characters on the strip of paper. The system worked success-fully between Liverpool and Manchester, and Paris and Boulogne.

Pollak-Virag Telegraph

We now come to the year 1898, when about 600 words a minute were transmitted

by the Pollak-Virag telegraph.

The writing of the original apparatus was in morse characters, and consisted of curves above and beneath a central line which represented the conventional "dots" and "dashes" of the telegraphic alphabet. Of course, it required the services of a skilled telegraphist, but because of this the inventors concluded that their rapid telegraph was "too fast." Nothing daunted, however, they set about making the machine write in ordinary Latin characters, and by 1900 were able to announce that they could transmit written characters readable to the man in the street at the rate of over 30,000 words an hour! They were eventually able to send 40,000 words an hour, or nearly 700 words a

minute! The Pollak-Virag instrument actually worked between London and Glasgow at a speed of over 600 words per minute. But beyond a trial between London and Paris, for some reason, nothing more seems to have been heard of this marvellous speed

apparatus.
Time marched on, and with it the struggle for telegraphic suprebecame more macv acute.

The Telewriter

Although its use has always been very limited, we must not forget yet another spectacular piece of work called the tele-writer. The instru-ment is exactly what its name implies-a writing telegraph—and it is very simple to operate.



Considered to be suitable for the purpose of tuning up faulty receiving apparatus, the letter "V" (three dots and a dash) has always been used since the birth of morse keys and sounders.

Early Needle Instruments

You might perhaps think that machine telegraphy—such as teleprinters—displaced morse within the last decade; and you would be right.

"Then why raise the point?" you will ask. Well, since 1844, the astounding fact is that morse and machine have been indulging in a thrilling neck-and-neck race. For in that year a printing telegraph operated between Nine Elms and Wimbledon—a distance of six miles.

And it was only seven years previously that the first electrical telegraph worked between Euston and Camden Town, spanning one and a quarter miles. This "model" used five wires. An earlier piece demanded

Five needles, however, were sufficient to convey telegraphic sense on the Euston-Camden Town line.

The wires were laid in grooves in baulks of oak and slips made from the same tree secured the baulks. This was satisfactory as long as the ground kept dry, but when it rained, trouble started. Insulation failed and rendered the system useless.

Early in 1840, however, the double needle

responsible for an increase in speed from seven to 45 words in five minutes!

By courtesy of the Postmaster-General.

Signals were transmitted by means of handles—one for dashes, the other for dots. Prior to 1864, M. Bonelli, of Turin, invented a telegraph which printed the message in roman type. Roughly speaking, the types were set up from a fount in much the same way as an old-time compositor would operate. Five metal teeth, connected with copper wires,

passed over the type and sent out currents.
At the other end of the line, a strip of paper, steeped in chemical solution, passed under five metal points. The sending tele-



By courtesy of the Postmaster-General Single needle telegraph instrument-1819.

FLOCITY

Description of Instruments

Using a stylo attached by metal arms to the body of the apparatus, the sender writes on paper which covers an electrically charged

At the receiving end, a pen, also supported by metal arms, reproduces exactly what the sending operator is doing-writes, scribbles and draws. At the will of the transmitter, it even dips its pen in an inkpot, always following the action of the pen at the distant station.

Telewriters are controlled through an automatic exchange operated by a private company. The system does not belong to the Post Office.

ABC Telegraph

All police stations were once interconnected by the ABC telegraph. Like the teleprinter, it was "untappable." The writer remembers visiting a station when about 12 years of age and watching a policeman operating one of these instruments. I gazed at him in wonder and awe, as he proceeded to inform the inspector that a certain gentleman was on his way to the station. After 34 years of telegraphic duties, this accomplishment, although still interesting, would not have

such an effect on me to-day. Incidentally, the ABC telegraph once functioned in the Post Office. Not so many years ago, the instrument could be seen at the C.T.O. One worked to Scotland Yard, and another to a well-known West End firm. The apparatus could also be seen in many a village post-office, where the postmaster was proprietor of the local store. On one occasion, one of these gentlemen received a visit from the Head Postmaster of the district. He (the sub.) was engaged at the moment on the telegraph instrument. The Head said "Good morning" and was proceeding to speak about some official detail, when his subordinate testily remarked, "Don't interrupt. Can't you see I have two or three messages in my head?"

Single Needle Telegraph

This instrument was also read at sight. The needle went to the left for dots and to



By courtesy of the Postmaster-General. Direct inker telegraph instrument—1854.

the right for dashes. Signals were sent by a handle or tapper. Very often the clicking of the needle was sufficient for the telegraphist. He could hear the dots and dashes and wrote the message without looking at the instru-ment. This was a serious offence and strictly


forbidden, until it was found that the operators could do their work more accurately

that way.

Up to a short time ago all British railways made great use of the single and double needle, be-cause of the large number of telegraph stations that could be worked on one wire.

Making a noise similar to a morse sounder, the double

But if a wire connected a large town or city, a double current morse key would be used. Whenever the traffic increased, the operators would work duplex—that is, one sent and one received at each end of the line; four in all at the same time. Technical im-



(Above) A Wheatstone transmitter of 1867. (Left) A Baudot operagraph message.

tor gumming up a teleprovements eventually

allowed for simul-taneous despatch of a greater number of telegrams over one wire.

Thousands of Post Office operators have had to send 26 words per minute on the inker. This is a morse

key connected to a recording tape. It showed us what our dots and dashes were like; good or bad.

Wheatstone Transmitter

By courtesy of the Postmaster-General.


The railways used

likely to be a lot of tele-

Although it took only a few months to learn to send and receive at this speed, there were other jobs which had to be done before a telegraphist could be fully qualified. One of these little jobs was operating the Wheatstone instrument named after the inventor.

Before a message could be sent by this process, a slip had to be prepared. These slips were perforated by what were known as punching sticks and the stick perforator.

The operator, with a stick in each hand,



By courtesy of the Postmuster-General.

A modern teleprinter with cover removed.

perforated at a speed of 25 words per minute. The slip contained a number of messages or a long newspaper message. It might, therefore, be several yards in length. When completed, the slip could be run through a Wheatstone transmitter to six or seven towns which were on the same wire. The sticks were eventually replaced by pneumatic perforators. These instruments perforated as many as eight slips at once, so that the message could be sent to, perhaps, 48 places at the same moment.

At the receiving stations the signals came out in morse on a blue paper tape at anything up to a working speed of 200 words per minute through a Wheatstone receiver. The receiving telegraphist used to tear off every few messages, which were handed to another operator to write up into telegrams from the dots and dashes.

Creed Re-perforator

But another instrument took the place of this receiver. It was known as the Creed Re-perforator and Printer. Instead of being received as morse characters, a perforated

(Above) A Wheatstone transmission slip. (Right) An undulator slip for wireless or cable as received from a Wheatstone slip at the transmitting station.

Gell, to perforate the Wheatstone slips.

Morse telegraphists have been very proud of their work, and some were better operators than others. A few could send 42 words per minute, and some have written this 'down from a sounder.

Humorous errors have often occurred through the morse, but, fortunately, the messages have always been corrected before they reached the addressees. A tele-



By courtesy of the Postmaster-General, The Gell perforator telegraph instrument of 1906.

LONDON

L O N D O N break

By courtesy of the Postmaster-General.

graphist was once astounded to know that "The Almighty has ordered two new bruisers." Had this been allowed to reach Fleet Street, the Admiralty, no doubt, would have felt flattered. Cruisers might very well be called "bruisers," too.

Some telegraph stations were not usually joined up to each other. Sometimes one had a lot of messages, or a long message for another, and they were then connected by means of a repeater. This saves a lot of time, as the messages did not have to be taken off and sent again. It also released two operators for other duties.

Band of Transmitters

About 50 years ago morse operators were introduced to a marvellous instrument which is not worked on the dot and dash


principle. It was invented by a Frenchman named Baudot, and eight operators can work this instrument at each end of the line, apparently simultaneously. In appearance

apparently simultaneously. In appearance it is like five pieno keys. The operator pushes these keys down with the first, second and third fingers of the right hand, and the first and second fingers of the left hand. The instrument itself is controlled by what is called a distributor, which sends a cadence to each key. The distributor is made so as to deliver the cadence at different moments, and the operator must keep time with the knocking every time he sends a letter. Many hundreds of these cadences are put to each key per hour, and the operator can send 60 short messages in that space of time.

The Teleprinter

Morse, Wheatstone and Baudot have gone to make way for the teleprinter, which is now the chief instrument for sending and receiving telegrams. An operator must be able to send 70 messages per hour. The received messages are printed on a tape, and this is gummed on to a telegraph form.

this is gummed on to a telegraph form.
Old-timers are proud that the letter "V" in morse has been ingeniously used as a simple yet most effective piece of propaganda.




By courtesy of the Postmaster-General.

A double plate sounder of 1836.

Wheatstone slip came out. This was put through the printer and the messages were then printed in roman letters and figures on another piece of slip, which was gummed

on to a telegraph form.

In their turn the pneumatic perforators were gradually replaced by machines which looked like typewriters. This seems to have been the inventor's idea—to turn everything into a typewriter. Thus, we had an instrument called the Kleinschmidt, and then the



By courtesy of the Postmaster-General

Hughes' printing telegraph instrument.

The World of Aviation

New American Fighter: Plastic Trainers: The Heinkel 113: All-Canadian Training: An Amphibian Aircraft



Lysander 'planes dropping containers by parachute to advancing troops. These containers hold ammunition and other supplies.

New American Fighter

PECIMENS of a new Rolls-Royce Merlin aircraft engine in large production at the Packard Works in America have arrived in Britain, and have won approval from the experts. This is one of the first practical results of the interchange of blue-prints between British and United States aircraft industries. The engine is similar to that in production here. Big contracts were placed for the production of the engine in America. According to American reports, one of the first 'planes to be equipped with the engine is the Curtiss Hawk P40F—the new fighter recently disclosed by the United States War Department. This machine is a development of the Kittyhawk. The new Rolls engine has increased the speed of the Curtiss Hawk P4oF by at least 50 miles an hour. The 'plane has also more formidable fire-power and a higher "ceiling."

Twin-engined Fighters

AN aircraft which has attracted the attention of designers for some time past is the twin-engined fighter, the Westland Whirlwind. This machine has four cannon and a reasonably good range. Both in this country and the United States the twin-engined fighter has always been regarded as offering certain special advantages. These advantages consist of suitability for night work, great range, and to the carrying of a work, great range, and to the carrying of a heavy load of cannon armament. Another twin-engined fighter is the Bristol Beaufighter, which is not so fast as the Whirlwind, but instead it has more powerful armament and a greater range. Also, we must not forget the Lockheed Lightning twin-engined fighter, which is in production in the United States.

The Lancaster Bomber

A MACHINE which we will soon be hearing a lot of is the Lancaster bomber, which is now in quantity production in Canada. Little is yet known about this bomber, but it

is considered to be the fastest of the heavy bombers. As they are produced these machines will presumably be flown across the Atlantic to this country.

The American Mustang

A NEW American machine which is now in operation with the R.A.F. is the Mustang. It is a single-engined fighter fitted with the ordinary bicycle and tailwheel undercarriage. The radiator of the Mustang is situated under the centre part of the fuselage.

Plastic Trainers


TRAINER aircraft made entirely of moulded TRAINER aircraft made entirely of moulded plastic plywood are to be turned out at the rate of 500 a month by the Langley Aviation Company of America and other U.S. aircraft firms. Very great economy in price and quickness of construction will be effected by using the plywood. No nuts or bolts are required in the assembly, and America has an unlimited supply of the necessary wood. The result should be a strong and efficient primary trainer. Twin-engined machines of this type have been tested over New York with complete success, and the Langley firm has an ambitious programme for a post-war switch-over to private aircraft of this build to sell at less than £200 each. The "moulded" trainer will be used both by the U.S. Air Force and the R.A.F.

Woman Test Pilot


MISS ALMA MEFLIN, of New York, is the only woman test pilot in America. She tests the 'planes of the Piper Aircraft Corporation before they are passed on to the U.S.A. army. To-day she has more than 1,100 flying hours to her credit, and has, for the control of the political property of the second for some life. a while, held the altitude record for small aeroplanes, one of which she took 21,050 ft. over the Rockies.

New Machine for Luftwaffe

A CCORDING to official reports the Heinkel 113 is considered one of the best machines in use with the Luftwaffe. It is said to have a speed of nearly 400 m.p.h., and its armament consists of two cannon and two machine-guns. This otherwise good machine is vulnerable to wing hits, however, where its cooling system runs. All German fighters now carry the formidable new Mauser cannon, possibly the best cannon in the world except for the Russian Schpitalmy tank-busting cannon.



A close-up view of the two starboard engines of the Douglas B-19 bomber. Each engine develops 2,000 h.p.



The Dornier 217, Germany's newest long-range heavy bomber. This machine is an improved "Flying Pencil," having a range of 4,500 miles and a speed of 300 m.p.h.

The Versatile Hurricane

OF all the fighters now operating in this war the Hurricane must be considered the most versatile. These fighter-bomber machines with their terrific fire-power have accounted for more enemy aircraft than any other type now in service with the R.A.F.

Torpedo Bomber

MR. A. V. ALEXANDER has stated that a new type of torpedo bomber is now coming into active production. It is a successor to the Swordfish and the Albacore; but is much faster than either of these machines. It is thought that the new machine will operate from aircraft carriers.

All-Canadian Training

THE first all-Canadian advanced trainer to be built in any quantity in Canada is the Fleet 60, which is now known as the Fort. No doubt, the 'plane gets its name from Fort Erie, where these machines are being built by the Fleet Aircraft, Ltd. The Fort is of allmetal construction, and is a two-seater lowwing monoplane. The rudder, fin, flaps and ailerons have fabric coverings and the machine has a fixed undercarriage.

An Amphibian Aircraft


THE Goose, which is the R.A.F. name for the Grumman G-21B, is one of the few amphibian aeroplanes operating in this country. It is a high-wing monoplane with a wing span of 49ft. and has a maximum speed of just over 200 m.p.h. It is used by the R.A.F. as an ambulance for Air-Sea Rescue Service. It has a crew of four, is armed with two machine-guns (one fixed, the other mobile) and bomb racks can be fitted under the wings. This machine is also used by the Royal Canadian Air Force for coastal defence work.

Examination of Aircraft Parts

ENGINEERS were not slow to realise the value of X-rays in the examination of metal parts, and this technique is now quite

common to arger manufacturers. The latest development is the installation at the Triplett and Barton Laboratories, U.S., of fully automatic units, to examine as a routine the castings used in Lockheed Hudson 'planes. Four machines are in operation, and radiograph 20,000 castings a day, mainly light alloys, such as those of aluminium and magnesium. The castings pass on a conveyor table under the X-ray beam, the latter unit being raised and lowered by a robot control to deal with each casting separately. The movement of the parts being examined is sypchronised with the switching on of the beam, one negative a minute being produced.

This mass examination technique has made it possible for Lockheed designers to legislate for more castings in their 'planes, an objection in the past being the difficulty of checking up on every small part for freedom from flaws. Ordinary inspection would not be able to detect internal flaws, at least not without a detailed examination. Steel and bronze parts which are too bulky for the automatic units are taken to manually-operated X-ray machines. But to examine castings of deep section it is necessary to use X-rays of considerable penetrating power, and with this object in mind the above Laboratories have installed a 440,000-volt X-ray outfit.



A naval airman receiving instruction in the Link Trainer, a device for training a pupil airman on the ground, under flying conditions. The Link Trainer is a safe method for teaching blind flying, and a naval airman can learn the rudiments of this art before he takes to the air.

THE AIRACOBRA



The U.S. Army Air Corps' newest fighting 'plane, the Airacobra.

THE illustration shows the newest fighting 'plane of the United States Army Air Corps—the Airacobra. It is manufactured by the Bell Aircraft Co., of Buffalo, N.Y., and is designed for a speed of 400 miles per hour at an altitude of 36,000ft. In addition to four machine-guns, the 'plane carries a 37 mm. cannon firing high-explosive shells, and all are operated automatically by a push-button in the pilot's cockpit.

Seven years ago the Bell Aircraft Co. laid it down as a policy that powerful cannons were necessary to give decisive fire power to

single-engine defensive fighters. Centre-line firing—firing through the nose of the 'plane—is the most accurate method, and so in the Airacobra the cannon is rotated where the engine is normally placed. The exceptional speed, the firing power of the 37 mm. cannon added to six of the usual .3 and .5 calibre machine-guns, the adaptability to volume production and many other features have proved the sound design of the Airacobra. The machine is being made for the United States and the British Air .Forces, and it is appropriately known as the "Cannon on Wings." It will be

seen from the photograph that the pilot has excellent vision, and tests show that the 'plane is easily manœuvrable, and that a high degree of streamlining has been adopted. It is fitted with tricycle landing gear which was pioneered in this country and developed more recently by General Aircraft, Ltd.

by General Aircraft, Ltd.

The Airacobra is the American counterpart of the latest Hawker Hurricane and Typhoon, which are fitted with cannon. Other details of the machine are not yet released for publication. It is expected that technical details will soon be available.

Efficient Gas Firing

A Brief Description of Turbulent Burners

FOR the gas firing of furnace settings of all types, large and small, in the engineering and metallurgical industries, whether using producer gas, coke oven gas, blast furnace or town gas, of outstanding value for economical working are the range of latest design "Gako" turbulent burners supplied by Liptak Furnace Arches, Ltd., of London (68, Victoria Street, S.W.I). These are available in a considerable number of sizes and modifications, although the basic principles of the design are the same.

the basic principles of the design are the same.

Essentially they consist of separate and independent valve control of the gas and air supply, which are also split up in the burner into a number of independent thin layers or streams, each of which is given a twisting or whirling motion by means of spiral guides or

passages. The result is an extremely intimate mixing of the gas and the air with rapid completion of the combustion, giving a short globular flame with high CO_2 and little excess air. Another feature is that the operation is under low pressure conditions, generally, 2-4in. w.g., which eliminates all "stratification," that is, non-uniform furnace_temperature.

Simplicity and Accessibility

Special features of all the designs are the simplicity and accessibility, with no moving parts of any kind, while all that is necessary is to open a hinged door for cleaning and full inspection without disturbing the burner casing and the pipe connections. Because of the design, resulting from extensive experience of a large number of installations, two gasealso of different qualities can be burned separately or together, such as town gas, coke

oven gas, producer gas, and blast furnace gas. Cold or preheated air can also be used, either at atmospheric pressure or slightly above, say up to 4in. w.g., already mentioned.

It is emphasised that no one design of burner will give the best results for all furnace conditions, and the main advantage of "Gako" construction is the range of modifications available, one or other of which will give maximum efficiency for specific installations. In this connection the long experience of the firm is also particularly valuable.

Another important development is the introduction of automatic control equipment including an integral electric motor supplying the low pressure air, which gives not only extremely efficient combustion of the gas, but enables both the latter as well as the air to be automatically regulated without difficulty, varying the speed of the motor and degree of opening of the gas supply valve. Automatic operation can be controlled by the temperature at any specific point in the furnace setting, and also in the case of steam boiler plant by the pressure.

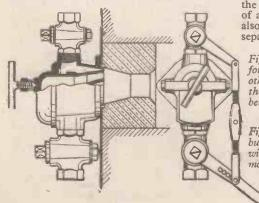
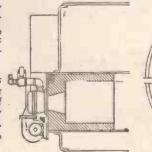
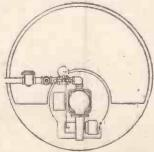


Fig. 1 (Left).—A "Gako" burner for coke oven gas, town gas, or other gas and pressure air supply, the gas and air control valves being connected together by linkwork.

Fig. 2 (Right).—A "Gako" gas burner of the forced draught type with automatic control and integral motor-driven fan for operating steam or hot-water boilers.

(Liptak Furnace Arches, Ltd., London.)





The Steam Engine

Its History and Development

THILE the principle of converting the potential energy of steam into mechanical power, by means of a steam engine, remains the same as it was in the days of Richard Trevithick, there has been a steady improvement in the design of this power unit over the intervening two centuries. The reciprocating piston and the crankshaft is still there, but to stand in front of a modern high-speed engine is to realise how much headway has been made; it is silent, smooth, and offers no external indication that steam is the source of power. One sometimes associates little jets of escaping steam with steam engines, and, indeed, leakages past the piston rod or from valves have not been an uncommon feature of them, but imperfect gland packings are signs of inefficiency in other quarters to-day, and can hardly be attributed to the design of engine.

That the steam engine should have been invented by a British subject is not surprising, and its development in a country where coal is indigenous is natural. Nevertheless, one may be excused for thinking that better use could be made of our coal supplies in the generation of steam and its use for mechanical power than has been the case, and steam engines should not be allowed to make way so wholeheartedly for diesel power. It is possible that the plentiful supply of fuel may have taken away some of the incentive to greater efficiency in steam generation, and made lowpressure steam rather more commonplace than it should have been in Great Britain, but in later years much progress has been made towards tightening up the outlook in this field.

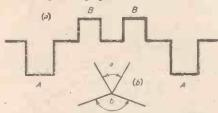


Fig. 2.—Diagram of a crankshaft for a four-cylinder unit.

To-day the British steam engine ranks among the best in the world, both for design and workmanship.

Basic Principles

One may be excused for being at first puzzled as to how steam operates an engine, until it is realised that the former is really energy in, as it were, gaseous form. convert water into steam a considerable amount of heat must be put into it, and the heat, which is a form of energy, passes into the molecules of water, and causes them to vibrate and expand. So one can think of steam as molecules of water which have acquired a considerable amount of energy. There is a tendency for these molecules to revert back to their liquid state, or contract to Thus, if steam is brought into water again. contact with a cool surface the agitated molecules give up their energy to that surface in the form of heat, and revert to the contracted state; that is to say, they condense to water. It is not difficult to regain the heat-energy from steam, in the sensible form, in this way.

But in the steam engine the heat is not recovered completely, but only in part. Let us assume that the steam enters the cylinder at 400 deg. F., or 235 lb. per sq. in. pressure. Now that pressure will drive the piston down in the usual way, and in doing so it will, naturally, expand, the idea being shown

diagrammatically in Fig. 1. When a gas—and steam may be considered as a gas—expands it cools, and so the steam falls in temperature. In effect, it has lost some of its thermal energy, that energy being yielded up as internal

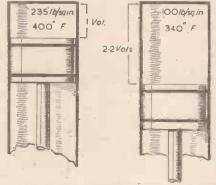


Fig.1.—Diagrams representing the expansion of steam in a steam-engine cylinder.

work. In this way the potential energy, or heat, is translated into work. If the expansion has resulted in a drop in steam pressure from 235 lb. per sq. in. to, say, 100 lb. per sq. in. gauge, the theoretical fall in temperature would be about 60 deg. F. In practice the amount of heat lost would depend also on the rate of conduction away from the cylinder, and such factors as the piston stroke and speed.

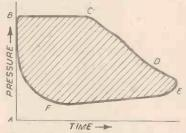


Fig. 3.—A typical indicator diagram.

General Types

Steam engines fall roughly into two major classes: vertical and horizontal. The former are often of the high-speed type, and smaller than the horizontal ones. These two broad than the horizontal ones. classes can then be subdivided into single-cylinder engines, compound, tandem-compound, and, a later development, the Uniflow engine. The steam may have its energy extracted more fully by what are called triple and quadruple expansion engines, which, as their names imply, expand the steam in three and four stages respectively. This enables as much of the energy to be utilised as possible, the steam being brought down to a low pressure for condensing to atmospheric pressure and return to the boiler as water. Reference to condensing brings one to a further division of engines into condensing and non-condensing types. The former pass the exhaust steam through a cooling device, and so enable it to go back to the boiler, thus conserving water, while the latter pass the steam into the atmosphere or to a process, without attempting to recover the water. The non-condensing engine usually consumes up to 50 per cent. more steam than the condensing type. Reference to the Uniflow engine will be made farther on in this article.

Some Design Considerations

Certain types of engine are more suited to

particular work, although they may not offer the best mechanical and thermal efficiency. Thus, for rolling mills, simple or tandem compound units are often employed, while for the generation of electricity small, highspeed engines are clearly indicated, it being presumed that the dynamo set is not large. This type, where it is a compound engine and fitted with Corliss valves, is highly efficient. Then again, certain types of valves are more suited to work of one class than another. There are poppet, slide, piston and Corliss valves, all of which may possess their own special advantage. The valve is a very important part of any engine, for it can make or mar efficiency, as will readily be understood. It is not sufficient to arrange for steam to be admitted to a cylinder and to drive the piston. The steam must have an unrestricted outlet, and it is here that the valve must operate cleanly, have a quick response and, of course, show minimum wear with time. Much thought has been devoted to this aspect of engine design, particularly with high-speed

It is not possible to do more than glimpse at the problem of engine design, and by way, of example, the crankshaft of, say, a four-cylinder unit will be considered. Clearly, if four cranks arranged as in Fig. 2 are allowed to rotate there will be primary and secondary forces to deal with as well as couples. These can be balanced by arranging for the crank weights A to bear a certain ratio to the inner crank weights B. The cranks will be arranged so that they make angles with each other as shown in Fig. 2 (b), which is an end view of the crankshaft. In addition, there will be an optimum distance between each crank or web along the crankshaft. When balanced, with the pistons also taken into account, an engine should run with little or no vibration, and where the latter is present to any extent it is an indication that insufficient attention has been given to the matter, although to-day, sufficient is known about the subject to enable designers to produce quite smooth-running engines, even at high speeds.

In slow-speed horizontal engines the problem of balancing crankshaft and piston tends to be simpler, but, owing to the greater masses involved, care has to be exercised. For large pistons of long stroke it is usual to provide guides for the piston rods, called crossheads, while slippers and guideways can also be brought in to help in the smooth functioning.

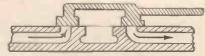


Fig. 4.—Section of a slide-valve.

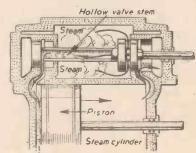


Fig. 5.—Sectional view of part of an engine cylinder showing a piston valve for controlling the distribution of steam.

How Efficiency is Measured

Generally speaking, the thermal or overall efficiency of an engine is measured by the ratio of steam input to power output. The mechanical efficiency ranges between 70 per cent. and 90 per cent. approximately, which represents the ratio of brake horse-power to indicated horse-power. The latter can be obtained from an automatic record of the pressure cycle in the cylinder, and a typical indicator diagram, as it is called, is shown in Fig. 3. The steam is admitted to the cylinder at a particular pressure, represented by the height on the graph, or indicator, AB. The piston is driven forward, the inlet valve being open, and the pressure remains sensibly constant to C. valve then closes and the piston is driven forward by the expanding steam, which is unable to make its escape. The expansion brings about a fall in pressure as seen from C to D, when the exhaust valve opens. The pressure now falls to a minimum value at E, when the exhaust stroke proper begins, the pressure remaining at a roughly constant low value until the exhaust valve closes at F, when the inlet valve admits a new charge of steam for the next cycle. The pressure rises rapidly to the maximum steam pressure being used; that is, back to B, for the whole process to be repeated. The area of the enclosed space of the indicator diagram so formed enables the I.H.P. to be calculated. The record of these pressure variations is plotted or traced on a card by means of a pen actuated by a link, which is in turn connected to the cylinder of the engine.

Power

The horse-power developed by an engine is proportional to the stroke and diameter of the cylinder, the steam pressure on the piston and the number of strokes per minute. In other words, the calculated horse-power, or I.H.P., is expressed by:
I.H.P. = PLAN

33,000

where L=stroke, in inches, A=area of piston, in inches, P=pressure of steam, lb./sq.in., and N=number of strokes per minute, while the denominator is the conversion factor for these values into horsepower, one h.p. being equivalent to 33,000 ft.lb. per minute. It will be seen that size and speed are the objects for which to strive if power output is the main consideration, but both of these are limited by design. In practice it is often found that a small highspeed engine is more suitable than a larger,

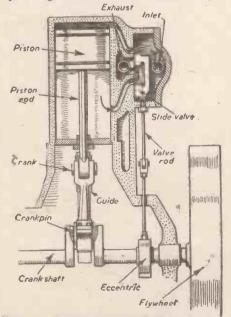


Fig. 7.—Section of a single-cylinder vertical steam engine, showing the chief working parts.

low-speed one, for the latter would not only entail greater cost to manufacture but would take up more room. The above equation holds for a single cylinder engine, but in a multiexpansion engine, that is to say, where the steam is fed into a succession of cylinders, each operating with a lower pressure than the previous one, the value of P is computed from the mean effective pressures in all of the cylinders.

Steam pressures vary according to the class of engine, and may be as low as 30 lb.

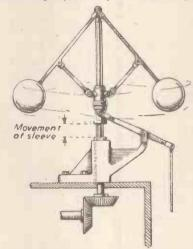


Fig. 6 .- The Watt-type governor, now superseded by the spring-loaded governor.

per sq. in for single-cylinder condensing units up to hundreds of pounds for multi-expansion engines. The first, or high-pressure cylinder, will take steam at about the pressure of the boiler in which it is generated, and the intermediate and low-pressure cylinders may bring it down to one-half and one-third respectively. Thus, if the boiler pressure is respectively.

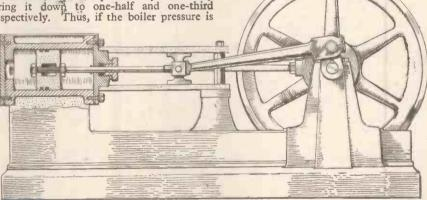


Fig. 8.—Part-sectional elevation of a horizontal steam engine.

lb./sq.in., the low-pressure cylinder would receive steam at about 75 lb./sq.in.

Valves

Reference has already been made to the importance of the valve in an engine. The three commonest types in use are slide, piston and poppet, the Corliss pattern also being widely employed. A typical slide-valve is illustrated in Fig. 4 from which it will be observed that, by one member or face sliding over the other, the steam port is exposed. This design offers the advantage of simplicity and ease of maintenance, but its fundamental characteristics sometimes preclude it from use on high-speed engines, although no general dictum can be given in this respect. A piston valve is shown in Fig. 5, which explains itself. The Corliss pattern may take more than one form, and may consist of a cylindrical valve face or a disc type, but its operation is characteristic, in so far as the valves are opened and closed by an eccentric, the closing of the inlet, however, being effected by a trigger mechanism.

cylinder. Nowadays the steam fed into a vertical engine is usually superheated, and cylinder jackets, as in the internal-combustion engine, are seldom employed. The idea of the jacket is not to cool the cylinder, as with the petrol unit, but to keep it hot and prevent condensation. This trouble is surmounted by the use of a high degree of superheat and the fitting of steam traps. In some instances the steam is led first of all around the cylinder, so that any condensate may be led away before the steam passes into the cylinder.

Fig. 8 gives an idea of a larger horizontal engine, of the type widely used in the past. The connecting rod is supported, as it were, by a cross head, and slippers run along slides as the piston moves to and fro. The speed is often low, and whereas a vertical engine may run at 2,000 r.p.m., the larger horizontal engine will sometimes have a speed of only 50 r.p.m. Lubrication is carried out as a rule with drip oilers, and a feature of these slow-speed units is their longevity and freedom from maintenance.

Governors

Before discussing engines themselves a brief mention should be made of the governor, which is intended to regulate the speed of the piston. In effect, it is a device that throttles the steam when the engine speed passes a pre-arranged figure, and if the inlet pressure should fall slightly it opens the steam supply valve to compensate. The earliest kind of governor employed the centrifugal principle, in which the engine was linked to a pair of balls arranged as in Fig. 6. higher the speed the farther out would move the balls, and this would result in the collar being raised. This collar, being attached to a further linkage, would actuate the supply valve. The Watt governor has been modified since its introduction, to make it a sensitive piece of equipment, but the principle remains. Other designs have been adopted in more recent years, but space forbids a description of them.

Some Engine Types

Having discussed some of the essentials of a steam engine, we can now examine the engine itself. As stated above, there are many classes and types and, for convenience, only three will be referred to, including the Uniflow, which embodies original ideas. A simple, single cylinder unit is shown in section in Fig. 7, from which the resemblance to an internal-combustion engine will be quickly apparent. The piston operates a crank, which is coupled to a flywheel. In modern engines of this type, usually high-speed, lubrication is effected by filling the crankcase with oil, and feeding the lubricant to the cylinder by splash. Another method is to inject the lubricant into the inlet steam line, by means of a special lubricator, which atomises the oil, or breaks it up into fine droplets, so that it is swept by the steam into the

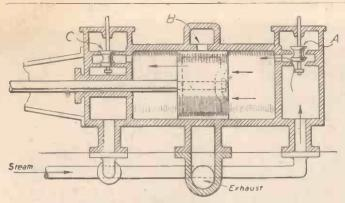


Fig. 9.—Section of the cylinder of a Uniflow engine.

The Uniflow Engine

This represents a new departure in design, and has brought about an appreciable increase in efficiency in steam power generation. In the usual type of engine the steam flows into the cylinder on the power stroke and is then pressed back over the same path and through the exhaust valve, on the exhaust stroke of the

in the Uniflow engine the steam flows in one direction only. This is obtained by having an inlet steam port at either end of a twosided piston, as in Fig. 9. The exhaust ports are arranged around the wall The sequence of opera- a diesel diagram. tions is then as follows:

steam enters at the port or valve A and drives the piston forward, until it uncovers the exhaust ports at B, through which the steam makes its exit. At this position the piston will have completed its stroke, when steam makes its entry at the port C, and drives the Britain, while the engineers also are indigenpiston back, until the exhaust ports at B are ous, so one might reasonably expect that this again uncovered, making its exit therefrom. country will maintain its lead in this field.

piston. In other words, It will be seen that the steam always flows the steam flows over in one direction; that is, from inlet to the cylinder walls outlet, but never comes back over the same twice; when it is hot path. Hence, the name Uniflow for this type and when it has per- of engine. This arrangement makes for better formed its work and is exhausting and other features. The engine is being exhausted. But characterised by its smooth operation, and a moment's consideration will show that, because the inlet ports or ends of the cylinder are never traversed by exhaust steam, they are always hotter and, likewise, the exhaust ports are constantly cooler. Such factors are reflected in a better thermodynamic efficiency; that is, a higher output of power for a certain input of steam. Another point about the centre of the cylinder Uniflow engine is that its indicator is not like circumference. that for other engines, but more resembling

> Continued progress is being made in the field of steam power, and just as the Uniflow engine represents a step forward in engine design, so one might expect yet further developments. Coal there is in plenty in Great

Points About Scissors

A Few Interesting Tests

HERE are many points about the construction of scissors which it is well to know if they are to be put to any special uses. A good pair of scissors will, of course, cut better than an inferior pair of the bazaar type.

Simple Tests

One of the first things to look for is whether the cutting edge on each blade is properly "set"; that is, it should "stand up proud," as the cutler calls it. Not only should the two surfaces of the blades that cross cach other in the act of cutting be hollowed slightly, as arises from the curvature of the grinding wheel on to which they had been pressed, but in addition the edge can be "set by a blow from the setter's hammer, correctly given to increase the rising up of the edge.

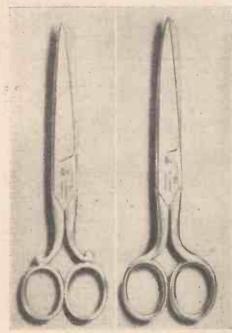


Fig. I .- Two pairs of ladies' cutting-out scissors.

Hold an ordinary pair of scissors by onehandle, vertically; open it by lifting the other handle, which you then release. The scissor will shut of its own accord, but the point of the test is, how far does it shut? A cheap A cheap pair of scissors will practically close itself, for the simple reason that the "binding" of the one blade upon the other is so slight, and loose, that the scissors close almost to the tip.

Try the test on a better make of scissors, and it will be found that the edges are in such

contact, from the very start near the screw, that the scissors remain open. In other words, the cutting action has no slackness, due to nature of the the workmanship.

Sheffield-made

Scissors shows two Fig. pairs of ladies' cuttingout scissors from large selection made by an old-established Sheffield house, Christopher Jo (Cutlers), Ltd. Johnson The firm's range includes scissors for all kinds of purposes, including hairdressers' scissors for gents or ladies, made from specially

high-grade steel, with smooth, easy-working cutting edges. In the "C.J." mark, the firm have attained a standard in weight, shape, balance and cutting qualities equal to the best imported lines, so proving that Sheffield can produce a hairdressers' scissor of first-class merit.

In ordinary household shears, in the usual sizes from 41 in. upwards, the styles are in heavily plated nickel silver or in steel finish. The heavier type of shears, with cranked or straight japanned handles, runs from 6in. to 12in. overall, the largest size giving a 6½in. cut. Varieties in these shears give the option of nickel-plated blades or nickel-plated bows and shanks.

In Fig. 2 are shown two types of scissors; the Bodkin, distinguished by its round blade, and the Double Bow, used for heavier work where two fingers are needed.

Description of Parts

The following description should be noted with reference to the various parts indicated in the illustration.

Bodkin.-Type of scissors having one blade with rounded point.

Double Bow .- Large enough to allow two

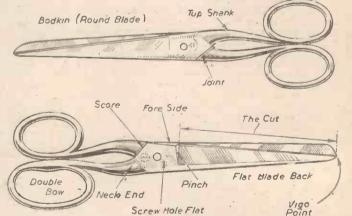


Fig. 2.—The names of the various parts of scissors are given in these illustrations.

fingers instead of one. Chiefly in tailofs' scissors for extra leverage.

Fore Side.—Bevelled edge of screw hole

Neck End.—Where neck of shank joins the blade.

Pinch.-The step down between the screw hole flat and the thin portion of the blade.

Score.-A line or nick scored on scissors, sometimes with a file, to give a little decoration or relief.

Tup Shanks of scissors grow out of the blade to join the bows, like the horns of a tup or ram.

Vigo Point.—Straight or strong point. Probably from Latin: Vigor—strong. Chiefly used on tailors' and heavy scissors.

PHOTOGRAPHY

Improving Faulty Negatives

The Process of Reduction Explained

By JOHN J. CURTIS. A.R.P.S

AVING considered some methods "thin" negatives can be whereby improved by intensification, let us now turn our attention to the treatment of those which constitute the opposite class, namely, too "thick." This fault usually through over-exposure or over-development, and gives unsatisfactory prints lacking in tone or gradation; it is also advisable to include in this group those negatives strong in contrast which yield prints with a paucity of half-tones, and consequently of very little value for the making of pictorial prints.

Most amateurs will have some negatives which are so dense that they are almost opaque when viewed by transmitted light, and when attempts are made to print them it is found that either a very strong light or much time is required in the exposure to get even the semblance of an image on the paper, yet when the negative is held to a strong light and can be seen through, it is possible to discern an image which gives one the impression that it will or can produce a reasonably good print.

Howard-Farmers' Reducer

The conclusion is that it requires some general reduction; it has got to be made "thinner" so as to give the operator some means of making a print. For this work the most satisfactory formula is that known as the Howard-Farmers' Reducer, sometimes referred to by its chemical contents as the Ferricyanide formula.

There are two solutions required, and these

are made as follows:

(1) Soda hypo, 2½ ozs.; water to make 20 075.

(2) Potassium ferricyanide, 2 ozs.; water

to make 20 ozs.

This reducer is particularly fast in its action, and therefore has to be closely watched to guard against excessive reduction; further, the mixed solution will not keep for more than a few minutes at most, consequently it has to be prepared just when it is required for use. To prevent the action going too far the work should be done near a tap where running water can be used to flood the chemical solution from the surface of the film occasionally, in order to watch the progress.

The effect should be noted in the shadow details as the action is slightly quicker on the weak deposits than on the denser parts.

Thorough Soaking Essential

As with all after-treatment methods the negatives to be reduced must be well soaked beforehand to ensure even action over the

whole surface.

Take I oz. of the hypo solution No. I and add to it about 40 drops of the ferricyanide solution, No. 2. The colour of the mixed liquid should be yellow, about the depth of a lemon colour; pour this over the film and sack the dish, and at the end of film and rock the dish, and at the end of It minutes make an inspection. If not complete return the film to the dish for a short time and inspect again; when you are satisfied that the negative has been reduced sufficiently, wash for 20 minutes, then dry it by hanging it to a shelf.

Should you desire to speed the action of this bath it is only necessary to add more of the No. 2 solution, up to 60 drops; on the other hand, for slower work, reduce it to 25 drops, but always remember that the mixed solution does not retain its activity more than a few minutes.

It is quite easy to see when the solution is no longer functioning, for it changes its colour to a blue green tint, and at this stage it is useless; a fresh bath must then be made if more negatives are to be treated. Do not use the same bath for more than one negative.

Should you have the misfortune to fog a film, either through light or chemical action, and this fog is over the whole of the negative, then it is possible to make a considerable difference to it by treating it with this Howard-Farmers' Reducer. If the work is done carefully the fog can be so removed as to make the negative quite printable, but do not carry it too far, otherwise the image will also be reduced.

H. W. Bennett's Formula

The second method or formula is that known as the Persulphate Reducer, the most useful for those negatives which are termed "hard," because they give contrasty prints, patches of black and others of almost white, the shadows printing right out, while it is

and pour the mixed solution on and watch This can easily be detected, for a its action. slight milkiness will appear, which is the result of the reaction of the persulphate on the silver image; at this stage it is very rapid, so, after a few seconds, remove and examine the film, and if you are satisfied that the reduction is sufficient, place the film in a weak fixing bath made up of hypo 1 oz. dissolved in 5 ozs. of water. Leave the film in this for one minute only, and then wash it for 15 minutes in running water, and allow it to dry.

Most of you by now will have realised that it is not always easy to judge the density of a wet negative as to how it will appear when it is dry; this is apparently even more difficult when using these after-treatment processes. Therefore, a word of warning: do not be afraid to stop the work before going too far, for with most of the methods, certainly with those I have explained, it is possible to repeat the intensification or reduction if found to be insufficient when the time comes to print from the treated negative. If the reduction has been taken too far it is possible to intensify by the redeveloper process, and, in fact, some workers will, if a negative is too contrasty, use



A pleasing print from a negative after reduction:

impossible to get anything out of the highlights; it is these latter which have got to be reduced, so it is necessary to find a reducer with a selective action, and persulphate will be found to respond in this manner. It must be remembered, however, that it will also operate on the shadows if there is any silver image on which it can work. The formula which is given below is one that is known as H. W. Bennett's formula, and is generally accepted as the best. If made up as given it serves as a stock solution, and will keep for a long time, but for use you must dilute one part of this with one part of water, and in this diluted state it will not keep.

Formula: Ammon persulphate, 240 grains; soda sylphite cryst., 45 grains; acid sulphuric 10 per cent. solution, ½ oz.; water to make IO OZS.

For a film 3½ by 2½ take I oz. of this solution, add I oz. of water, and having soaked the film for an hour in water pass it to the dish the persulphate reducer, and then intensify in order to put more body into the image.

Negative Dye

In one of the articles I made mention of a preparation known as Johnson's Negative Dye. believe that with a bottle of this and one or two good brushes, say a number oo, o, I and 2 sable hair quality, we can add to the work of reduction and intensification, or even at times dispense with those processes. Let me give an example: a negative which is contrasty yet has a fair amount of detail; in the ordinary way such a negative would want a bath of persulphate reducer, but if it was given only a very short time in this it would reduce those high-lights without affecting the shadows. When the film was dry it could be placed in the retouching frame, and with a very weak solution of the negative dye a wash could be placed carefully over the shadows so as to hold back the printing of these parts.

THE MONTH IN THE WORLD OF

Science and Invention

on the magnets or on the large grid area, which is magnetically

energised by the flux of the magnets. Cleaning

is rapid and is facili-

tated by the fact that the grids become nonmagnetic when re-moved from the proxi-

mity of the magnets,

allowing the iron particles to be removed

Synthetic Rubber A NUMBER of well-

firms have laid down plants for the production of 120,000 tons of synthetic rubber per

year. In order to make this possible U.S.

chemists are at present investigating the ex-

traction of rubber from

the cactus, which occurs very widely in the Southern States, and which, it is de-clared, could possibly

yield vast quantities.

A Mexican cactus
plant called lguayule

is being developed at

experimental farms in Arizona, Texas and

California.

known American rubber manufacturing



A sound-locator, with its crew of three, at an anti-aircraft station somewhere in England. One man works the course-finding bowl, whilst the other two listen-in on the large sound detectors.

Life-saving Suit

MR. THOMAS METCALFE, who is in charge of life-saving appliances, War Transport Ministry, has invented a bright yellow suit of rubberised material, which is claimed to have saved many lives at sea. The colour makes the wearer easily seen from rescue ships or aircraft.

New Type of Furnace

A N American engineering firm has marketed a new type of furnace for nitriding 10,000 tank track pins at a time. It is gas-fired and measures 38in. diameter by 54in. deep, ammonia gas being admitted through the cover. Losses due to radiation are cut down by circulating air at high pressure and speed. A specially-designed cylinder has the track pins stacked on it in five rows of 2,000 each.

A Flaming Bomb.

THE Japanese are now using a new type of bomb. It is one which bursts in the air, and emits huge flames.

Magnetic Oil Filters

A MAGNETIC oil filter has been produced which effectively removes iron particles from lubricating-oil systems of internal combustion engines and reduction gears. The magnets, it is stated, are made of "Nipermag," an alloy of nickel-aluminium-titanum-iron. A series of grids, made from a high-permulbility alloy, and between these magnets, are enclosed within a pair of bronze tubes, which are used to direct the flow of oil.

Augmenting Petrol
APPARENTLY powdered coal is not of much use in augmenting petrol, according to an American scientist, who has carried out a number of experiments in this field. He found that there is a tendency to detonation with 2 per cent. of coal in the petrol, the particle size ranging from 1-74 microns, and an excessive amount of carbon and tar is formed in the cylinder. The engine tested was a four-cylinder unit running at 1,200

Aircraft Armour

THE limitations on aircraft weight necessitate the armour plate being made as light as possible, consistent with effective resistance to projectiles. Thus, aeroplane armour, according to an Air Ministry Abstract, ranges up to 44in. by 44in. by ½in., most of it being in ¼in., ¾in. and ½in. thicknesses. Armour plate is essentially a nickel-alloy steel. It must be exceedingly hard on the exposed side; tough but more ductile on the interior

side.
The requisite hardness is obtained by carburisation of the exposed surface. As much as 50 hours may be required for a complete heat for in. plate. In the new line 24 hours. The carburising treatment is accomplished with a liquid salt bath in an electric furnace. This equipment enables the work to be charged and removed quickly, brings the plates up to the desired tempera-ture quickly and makes accurate control of the temperature possible.

Magnetic particles of iron flowing into the filters are held either ACCORDING to an artic

ACCORDING to an article in Fairplay it seems certain that the nuisance of the singing propeller—which was practically unknown until bronze propellers of aerofoil section came into general use for ships—is caused through vibration of the propeller blades. A device which is claimed to damp out the vibration which causes singing in the propeller blades consists of small flanges attached to the tips of the blades. It is also claimed to improve the propeller thrust by directing the column of water from the propeller straight astern.

New Type of Extensometer

AN extensometer, to measure the increase of length of small lengths of material subject to strain has recently been perfected. Four wires are fixed to the specimen, which are strained when the latter increases its length. Their electrical resistance alters as a result, and by employing a Wheatstone bridge and using a balancing arrangement in the wires, the extension of the specimen of as low as a millionth of an inch can be measured.

Steel of Tinfoil Thickness

AS aluminium is becoming increasingly short in America, the steel industry over there has produced a paper-thin high-tensile stainless steel for use in aircraft construction. It is similar in appearance to tinfoil, but has a tensile strength of 185,000 lb./sq. in. From official reports it is these times as strong as the learned that it is three times as strong as the aluminium alloy now used for making aeroplanes. This paper-thin steel will not rust; is not affected by the degree of heat at which aluminium melts, and is twice as difficult to bend as duralumin. It has one drawback, however, as it is expensive, costing about £200 a ton, which is about twice as much as aluminium.

Automatic Welding

A FIRM of electrode manufacturers have recently taken out a patent for a new method of automatic welding. Plates to be joined have their edges bevelled in the usual way and a long covered electrode is laid in the groove. Over the joint is placed a heavy backing section, the protruding part of the electrode being accommodated in the longitudinal recess. A carbon pencil is used for tudinal recess. A carbon pencil is used for striking the arc between the electrode and the plates, and the welding process continues automatically until the electrode is finished. It is stated that welds up to 30ft. in length can be made successfully by this method, the welding speed being about Ift./mm.

Bridge Types

FOLLOWING the destruction by storm of the Tacoma bridge, American engineers are reviewing the designs of several other suspension bridges. From the official report it is evident that the bridge was too light and flexible to withstand aerodynamic effects, and the new bridge is to be wider and heavier. with higher towers and the bridge deck at a lower elevation. Two new types of such bridges have been developed by engineers of experience, and the United States Army engineers have developed plans for portable cableways for military purposes.

New Types of Electrical Gauge

THE General Electrical Company, Schenectady, have developed an electrical gauge for measuring the thickness of non-magnetic metals when only one side of the metal is accessible. Accurate to within 5 per cent., the gauge measures thicknesses up to 1½in., and can be used for measuring thicknesses of non-magnetic metals that are backed by magnetic metals.

Large Hydro-electric Plant

THE Grand Coulee Dam, on the Columbia River, in the State of Washington, has taken eight years to build, and is reputed to be the largest plant of its kind in the world. It is designed to supply power for operating huge water turbines connected to electric generators having a total maximum output of 1,974,000 kilowatts.

This power is furnished by 18 of the world's largest generators, one of which recently commenced to operate; it develops 108,000 kilowatts and will help to supply power for aluminium works and other industries in the north-west area of the United States.

It is significent that the lake formed behind the Grand Coulee Dam extends for 150 miles to the border of Canada; this lake will irrigate over one million acres of land which is now barren and dry.

Australian Tommy Gun

THE Owen gun, invented by an Australian, and being mass produced in Australia from Australian materials, has proved under thorough tests to be the best light submachine-gun of the war. With a lower trajectory over 300 yards, it is far more deadly than other sub-machine-guns, and fires with greater velocity, deeper penetration and less recoil. It is mud-proof and sand-proof. In tests it maintained a hail of fire when choked with sand and smothered with mud. Under parallel tests a Thompson gun stopped working and a Sten gun blew up.

The Owen gun can fire 30 rounds in three seconds. A flick of the finger gives either automatic or trigger control. Ingenious but extremely simple catches allow spent magazines and hot barrels to be replaced in an instant. The Owen gun weighs 10½ lb. and costs only a fraction of the price of the Thompson sub-machine-gun. The gun's inventor, 27-year-old Evelyn Owen, a mortar mixer before the war, was on point of sailing with an A.I.F. contingent when the value of his remarkable invention was recognised. Extreme simplicity and unequalled efficiency are the features of this revolutionary Tommy

gun, which proves the vast Empire arsenal that is Australia can not only make war weapons equal to the world's finest, but can invent better ones.

Light Buoy

THOSE in peril on or in the sea have adopted many methods to attract the attention of passing ships. We have previously described in these pages a number of marine rescue appliances, yet another has now hove in sight.

The new apparatus is the device of an inventor who points out that he is aware of the existence of a lifebuoy with a selfigniting flare in which calcium carbide is employed as a source of gas which, when lit, provides both light and smoke. Consequently the signal is visible day and night. He mentions the fact that one objection to such a signal is that, owing to its self-igniting character, it is a source of danger to an inflammable cargo on the ship which is fitted with it. For that reason a signal device of this description is not permitted on vessels such as oil tankers.



Illuminating the target. R.A.F. flare bombs—one of which is seen going into the chute—enable our heavy bombers to register hits on vital German targets at night.

Smoke Signal

THE inventor also acknowledges the existence of a buoy or float with an automatically operated electric light. While this certainly has the advantage of not being so likely to cause fires, it is practically invisible by day

His idea is to combine with a float an electric light signal and a device for emitting smoke without producing externally a temperature tending to cause combustion of inflammable liquids and gasés.

He mentions that, in order to make the smoke signal appear, various means can be adopted. For example, there may be contained in separate receptacles a strong solution of ammonia and one of hydrochloric acid. An arrangement may be provided to cause these solutions to mix automatically when the float is set adrift from a vessel. This results in heavy, dense white fumes which are easily seen by day. If preferred, there may be emitted nitrogen peroxide—a dark brown gas.

Mechanical Tinker

THE travelling tinker is not now a common object in our streets. Nevertheless, we know one of these itinerant craftsmen who has passed the alleged allotted span. His workbench on wheels is refulgent with polished brass, and we have more than once entrusted a penknife to him, and in a few minutes its edge has been delightfully keen. But, as far as one branch of his work is concerned, he now has another rival in the form of an improved mechanical knifesharpening machine. This is the production of an inventor whose aim has been to devise an effective knife-sharpener which is easy to work and one requiring little skill to manipulate expeditiously.

This knife-sharpener comprises a rotarydriven abrading wheel, the power being derived from an electric motor. There is a guide for receiving the blade of the knife and presenting the edge to one side face of the abrading wheel.

The machine is capable of adjustment by means of which the life of the abrading wheel is prolonged. It has few working parts and knives of different size and character may be sharpened.



The Owen gun can be fired either from the shoulder or hip.

The Fourth Dimension



A telescopic view of a star cloud far out in the depths of space. Journeying in three-dimensioned space, it would never be possible for us to reach interstellar regions, but by voyaging in the fourth dimension such a feat might one day become possible.

CCORDING to mathematical con-A ceptions, a point is merely a position in space. It has neither length nor breadth nor thickness. A moving point will generate a line.

Now, a line has one dimension—that of It has no breadth, neither has it length. depth or thickness.

Surfaces have two dimensions, viz., length

and breadth. A straight line moving parallel to itself may be imagined to trace out a surface.

A little reflection, however, will convince the reader that mere points, lines and surfaces are intangible things, for, after all, it is extremely difficult to imagine a point which has no dimensions whatever, or a line which is totally devoid of breadth. The finest pencil line which can be inscribed on paper has both breadth and thickness, for it is composed essentially of a string of heaped-up carbon atoms, each of which can be proved to possess very definite length, breadth and thickness. Points, lines and mere surfaces, therefore, are mathematical abstractions which can be real enough to the theoretical mathematician, but which are nowhere to be come across in our ordinary experience.

Three-dimensional Objects

It is obvious that every material thing must be three-dimensional in nature. That is to




Fig. 1.—Showing how a two-dimensioned square is obtained by folding-up o one-dimensioned line.

say, it must exist in three separate dimensions contending factions. Even the psychical re-length, breadth and thickness. We cannot search workers and the spiritualists have, at possibly imagine a material thing which is devoid of any of these dimensions. Further, of a fourth dimension, since it has been lines he would not be able to get out of it.

of these dimensional and other dynamic entities. attributes.

The tiniest electron constitutes a definite particle of something. What exactly this something is we are not yet perfectly sure. if an electron is a particle, it must have size, that is to say, size in three dimensions. It must possess length, breadth and thickness. And if, by an effort of the imagination, one conceives an electron rapidly growing in size until eventually it fills the whole of interstellar space (for example, until it becomes of infinite size), even when it attains that incommensurable magnitude our former electron particle will still exist in three dimensions.

It would seem that existence in the three dimensions is in no way connected with a body's actual size. An atom exists in three dimensions. So, too, does the largest star of which we know. Both of them have the property of being material, and it is just this property which signifies their existence in three dimensions. You cannot

have a material substance without its existence in three dimensions any more than you can have a solid body without mass or weight.

Hyper Solids

Such facts are, of course, entirely in-controvertible. There are, however, scientific

thinkers who have almost instinctively refused to believe that only three dimensions are available or possible for material existence. Such individuals have postu-

lated the existence of a fourth dimension, a dimension extra to length, breadth and thickness, which solid, material bodies can exist in. Needless to say, this postulation involves the necessity of imagining a new type of space for fourdimensional bodies to exist in. hypothetical space is nowadays termed (for want of a better word) hyper-space, and the material things which are supposed or assumed to be capable of existence in it are referred to as huper-solids.

The supposition that a fourth dimension is possible has, from time to

time, given rise to a great deal of scientific controversy, and even to considerable cientific vehemence and bitterness. The existence of the fourth dimension has been attacked and defended with acrimony by the

B

we cannot even imagine a considered that such a variety of space may space which is not possessed well constitute the abode of intelligent spirits

Tim e as Fourth Dimension

"Hyper-space" and its Perplexing Problems

> Some people have been apt to imagine that Time constitutes the fourth dimension. They say that all material things must have length, breadth, thickness—and *Time*. That is quite true, because Time appears to be an entirely essential attribute of material things. You cannot, for instance, imagine a timeless cube. Any cube, for example, which you care to bring to mind, must have length, breadth, thickness and Time for the simple reason that without these attributes the cube simply cannot exist in our ordinary world.

> But Time is no more a dimension of an object than the actual colour or hardness or softness of the latter. The three dimensions, length, breadth and thickness, are all at right angles to one another. But you cannot say that Time is at right angles to thickness or to depth. As a material (or extra-material) dimension, Time has nothing to do with the case in point. Time is simply a nondimensional attribute of material things, and it might be quite possible for even nonmaterial creations to exist in Time. Clearly, the fourth dimension (if it exists at

> all) must bear some definite relationship to length, breadth and thickness. The case for its existence rests mainly upon arguments from analogy. The arguments are these:

> Imagine a surface which is populated with intelligent two-dimensional beings, that is to say, with creatures which are possessed of only length and breadth. The name "Flatland" has been given to such an entirely imaginary world. Now, these beings have length and breadth only. They have no thickness whatever. Their bodies may take the form of squares, rectangles, triangles,

circles, etc., but they are not solids, for the reason that a solid requires a three-dimensional world in which to exist.



2.- A three-dimensioned cube formed by the folding-up of a two-dimensioned pattern or figure.

Well, our race of "Flatlanders" will naturally be utterly unconscious of the existence of any third dimension. They will be inherently unable to comprehend the nature of space as we ourselves know it, for, of their very nature, they are two-dimension dwellers, inhabitants of Flatland, able to move freely enough backwards and forwards, right and left, but not up and down, since up and down implies a third dimensional space which simply does not exist for them.

The "houses" of our imaginary race of

Flatland creatures will consist of straight or curved lines. Such "houses" might very well be thousands of square miles in area or, alternatively, their areas might be only microscopical in magnitude. But the point to note is that if, for example, a refractory Flatland dweller were confined to a "prison comprising merely a square, a triangle, or some other figure made by an enclosure of

If one of us, however, being three-dimensional beings, were to descend upon Flatland we could readily enable the imprisoned Flatlander to break out of his place of confinement simply by lifting him up into our threedimensional space and by thereby removing him beyond the extent of the enclosing lines which confined him.

To his Flatland gaolers, the prisoner would appear to have been spirited away, for the enclosing "doors" would still remain closed and the "walls" of the prison cell would have

been untampered with.

If, by any chance, a human being were seen during a visit to Flatland, he would appear as a sort of ghost, as an apparition, for he would be able to reveal himself within the Flatlander's houses without having actually passed through their walls. Of course, the Flatlanders would not see our human earth-dweller as he actually was. Being restricted to acting and thinking and perceiving things in two dimensions only, the scared Flatlanders would merely see the outlines of successive cross-sections of the human visitant's body. The whole manifestation would, indeed, be one of the highest mystery, and, to the poor Flatlanders, no matter how intelligent they were, it would comprise a wellnigh insoluble problem.

Now, arguing from analogy, it has been suggested that if there exists a fourth dimension, we must inherently be almost as incapable of clearly apprehending its real nature as our hypothetical race of Flatland dwellers would be of appreciating the realities and the spacial arrangement of three dimen-

sions.

Certainly, it would seem that if a threedimensional prisoner in his cell knew how to move about in the fourth dimension he would at once be able to make an unimpeded escape from his place of confinement without actually passing through its walls. movement in the fourth dimension does not imply motion in either length, breadth or thickness. The fourth dimension does not (if it exists) lie, as it were, alongside ordinary The fourth dimension does not or three-dimensional space, It transcends such space, and it must surely be able to exist within and without the three-dimensional world of ordinary solid bodies in which we ourselves live.

A Formidable Problem

How are we to get at fourth dimensional space? How are we even to attain to some partial comprehension of the character of this supposed "hyper-space"? The problem is, indeed, a highly formidable one, yet its almost unassailable perplexities have engrossed and fascinated many clever minds, with the result that some highly ingenious methods of attaining a knowledge of "hyper-space" (or four-dimensional space) have, from time to time, been put forward.

Imagine a line (which is a one-dimensional unit), AB (Fig. 1). If to this line we add at each end of it another line of equal length (BC and AD) and then one more line beyond it (CE), we obtain the figure DABCE. Now, this figure or line (which, theoretically, exists in one dimension, having length only) can, by folding, be converted into a clearly twodimensional figure, to wit, a square, having

length and breadth.

Take, now, a square, which is two-dimensional in nature. If this square is "developed" in the same way as the line was, that is to say, if the square has one additional square developed on each of its sides, and if, then, one more square beyond is added to one of the developed figures, we obtain the figure illustrated at Fig. 2. This figure is clearly two-dimensional, and, by a race of Flatlanders, it could never be conceived as being anything else. Our own experience, however, indicates that it is readily possible for us to fold this two-dimensional figure up into a three-

dimensional pattern and so to form a cube. By so doing, we convert a two-dimensional object into one of three dimensions.

Now, by exact analogy, the fourth-dimension enthusiasts contend that just as it is possible to "develop" from a two-dimensional square a figure or pattern which, when correctly folded up, will produce a three-dimensional figure (a cube) so, also, is it possible to "develop" from a cube the three-dimensional figure or pattern of a fourth-dimensional

The "Hyper-cube"
Thus, by "developing" an additional cube on every face of an existing cube, and then by adding one more cube beyond, we obtain the figure shown in Fig. 3. To this mysterious geometrical figure the names "tesseract" or "hyper-cube" have been given, and it is considered to be an exact

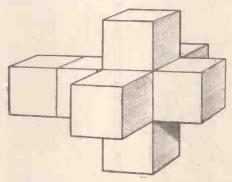


Fig. 3.—The "Tesseract" or hyper-cube, which is considered to be a three-dimensional plan of a fourth-dimensional object, correctly folded up, this figure should produce a fourth dimensional solid. Can you do it?

counterpart of the two-dimensional plan of the three-dimensional cube shown at Fig. 2.

The analogy, of course, is a perfect one. But, unfortunately, the difficulty arises in that we do not know how to fold up the tesseract correctly in order to form the required fourdimensional figure. In this respect, we are like the imaginary race of Flatland dwellers confronted with the "plan" cube shown at Fig. 2. If such a race of beings had any clear notions of the "up and down" nature of three-dimensional space, their difficulties with regard to the correct folding of the "plan" cube (Fig. 2) would vanish. So, too. "plan" cube (Fig. 2) would vanish. So, too, in regard to ourselves. It is considered that if we could attain to some perception of the intrinsic character of four-dimensional space, the correct folding up of the "hyper-cube" or "tesseract" would at once become child's play to us.

And here, from a practical standpoint, at any rate, is where our present knowledge of the fourth dimension ends. Many serious scientists assail the whole question of such a dimension on the grounds that the analogies drawn from hypothetical two dimensional beings and "Flatlanders" are false ones. They say that existence in two dimensions alone is not merely impossible, but, also, unthinkable. Such conclusions, however, are by no means wholly satisfactory.

Again, if one concedes the existence of a fourth dimension, contend these opponents, why stop there? If there does actually exist a fourth dimension in some way connected with our well-known three dimensions, why, then, should there not exist a fifth dimension -and a sixth and a seventh and even an eighth dimension? In fact, why should there not exist an nth dimension, which means, of course, why should there not be an infinitude of dimensions all capable of existing within the others and each successively higher dimension transcending its previous ones?

To all such queries that answer echoesmockingly, perhaps-why not? Questions such as these seem to transcend the borderland of our human reasoning powers. Seemingly, if a fourth dimension exists (it is certainly possibility) there is really no reason why an nth dimension should also not exist.

An Exciting Possibility

The world nowadays is far too busily engaged in severely practical concerns to admit of much time for speculative apparently highly impracticable thinking. Yet, sooner or later, the entire subject will be resurrected and re-examined once again, for, in regard to this fourth-dimension speculation there is at least this one almost exciting possibility: that with the proof of the existence of fourth dimension and some knowledge of its manipulation and essential characteristics, we might, once and for all, become able to master the long-dreamt-of problem of space-voyaging. To travel from problem of space-voyaging. the earth to the stars out in space, even at the speed of light (186,000 miles per second), would take, in many instances, hundreds and even hundreds of hundreds of centuries. If, however, by some means or other, we could step into the fourth dimension (assuming that it exists) we might conceivably be able to perform that journey in an instant. We might even be able to travel in Time, and perhaps, indeed, even to overtake Time!
But all such ideas are only wildly imaginative

ones. The intellect of mankind will necessarily have to advance considerably before any such problems can be attacked. Yet, instinctively, one is inclined to believe in the presence of actual possibility behind all such

imaginings.

African Stamp

Africa has been recognised by the issue of a special postage stamp. This indicates that the Union is not lagging behind other countries in the use of this new industrial giant in the construction of her ships, tanks, aircraft and similar equipment.

Afrikaans and English

The photographs, supplied by The Lincoln Company Ltd., of Welwyn Garden City, Herts, show two of the stamps which are of 6d. value. Each stamp is printed both in English, as shown on the right, or Afrikaans, as on the left. This is the case with all stamps issued in South Africa. The stamp depicts a welder using modern shielded electric arc equipment, and dressed in protective head shield, gloves and other special clothing.

THE tremendous part are welding is playing in the war effort of the Union of South they know, this is the first time that such a Lincoln Electric officials say that, as far as stamp has been issued in the history of either



South African stamp printed in Afrikaans and English. The new

The Story of Chemical Discovery

No. 14-Madame Curie and the Discovery of Radium

FRAIL-LOOKING, somewhat dim-inutive, woman was Madame Curie, a personage who not unfrequently gave the impression of having been permanently saddened in her life. Yet, within a few short years, her towering scientific ability took her to the front ranks of the world's scientists and resulted in her name becoming almost a "household word" among the everyday rank-and-file of scientific workers. Madame Curie was one of the very first of female scientists. Others, nowadays, follow in her footsteps, but none of them has ever approached her pinnacle of fame.

Madame Curie, although she brought the revolutionary knowledge of radium and of radioactivity generally to the world, despite, indeed, the benefactions which her pioneering and indisputably brilliant work conferred upon science in general, and upon chemical and physical science in particular, lived a hard and at times a drear life.

Madame Curie was a Pole. She was born in Warsaw in 1867, her unmarried name being Marie Sklodowska. Her father was a poor, underpaid, hard-working teacher, and after receiving a high-school education in her pative town, who immediately become the immediately. native town, she immediately began to give lessons herself as a means of eking out the scanty exchequer of her family.

Arrival in Paris

In 1891, after having displayed a rather dangerous interest in Polish political affairs, she decided to join her sister and her brotherin-law in Paris. In that city she began to study mathematics, physics and chemistry in real earnest. Her life at that period was nothing if not frugal. Listen to what Marie Sklodowska herself has to say about it:

"The room in which I lived was a garret, very cold in winter, for it was insufficiently heated by a small stove which lacked coal. During a particularly rigorous winter it was not unusual for the water to freeze in the basin at night. To be able to sleep I was obliged to pile all my clothes on the bed-covers. In the same room I prepared my meals with a spirit lamp and a few kitchen utensils. These meals were frequently reduced to bread with a cup of chocolate. I had no help in housekeeping, and I myself carried the little coal I used up the six flights of stairs to my room."

Yet Marie Sklodowska somehow managed to keep cheerful throughout this drab existence. In 1893 she obtained her degree in physical science, and, in the following year, in mathematical science.


It was in 1894 that Pierre Curie first came into the picture. He was a poor scientist, a teacher, yet, like Marie, he had a brain which he had kept well out of the scientific rut of the day. The acquaintance between the two deepened. Each admired the other's ability. In the July of 1894, Pierre and Marie married, the latter thereby becoming the now world-famous Madame Curie.

Fame, however, had not come to the Curies at that stage of their existence. Pierre Curie was a teacher of physics in the City of Paris School, and Marie assisted him in his laboratory. In this occupation she received ample dis-couragement. The presence of women



Madame Marie Curie.

Fortunately Pierre Curie lived to change his views, for, although his name is coupled with that of his wife in their subsequent investigation of the mysteries of radium and radioactivity, it was undoubtedly Madame Curie herself who displayed the greater genius



Typical apparatus for the extraction of "emanation" from radium salts and compounds.

in the colleges and universities was, if any-thing, definitely frowned upon by the insight and perception in her subsequent academic authorities of the period. remarkable properties of this new element.

Radium constitutes one of the landmarks of chemical science. Its discovery introduced a new epoch into chemistry and into physics alike, for, by investigating radium and the extraordinary phenomena of radioactivity, it became possible to penetrate still deeper into that fundamental mystery, that of the exact constitution or make-up of the atoms of

The history of radium begins in 1895, the year following the marriage of Pierre Curie and Marie Sklodowska. A French chemist, Henri Becquerel by name, fired to a pitch of enthusiasm by Professor Rontgen's then recent announcement of his strangely penetrating ray (which, for the want of a better term, and to signify their unknown constitution, he dubbed "X-rays"), drew attention to the fact that the compounds of uranium also evolved mysterious rays which were capable of affecting a photographic plate. The Curies were particularly interested in the matter, and they decided to take up Becquerel's line of investigation, and to search for other ray-evolving compounds. Madame Curie herself performed most of the work, for her husband was more absorbed in his own researches in physics.

Madame Curie took advantage of the facts that the "Becquerel rays" evolved by uranium compounds have the property of ionising or rendering electrically conductible the air in their vicinity. She therefore devised a special type of gold-leaf electroscope with which she was able to obtain an approximate estimate of the actual intensity of the rays.

She proved that heat and light had no effect whatever on these rays and that their intensity was solely dependent upon the quantity of metallic uranium present in the compound under review.

Thorium Rays

She next examined other elements to see whether they exhibited this strange phenomenon. Only one other element, however, was found to evolve similar rays, and that element was thorium. Here again, Madame Curie found that the thorium rays were dependent for their intensity solely upon the actual quantity of metallic thorium present in the compounds.

The emission of tangible "rays" by uranium and thorium compounds was an entirely new phenomenon. Madame Curie searched around for a suitable term to describe the new effect. She coined the word "radio-activity" for this purpose, a term which, of course, has, for many years, become universally recognised and used. It should be noted, however, that the expression "radioactivity" was invented by Madame Curie before she had any real conception of the existence and nature of the element radium.

The next step which Madame Curie took in her search for more intense sources of the mysterious Becquerel rays was to investigate certain minerals containing uranium and thorium. She discovered that all such minerals evinced a greater ray-emitting power than did pure thorium or uranium compounds themselves.

"I then made the hypothesis," wrote

Madame Curie, in after years, "that the ores of uranium and thorium contain in small quantity a substance more strongly radioactive than either uranium or thorium. substance could not be one of the known elements, because these had already been examined; it must, therefore, be a new chemical element. I had a passionate desire to verify this hypothesis as rapidly as possible. And Pierre Curie, keenly interested in the question, abandoned his work on crystals to join me in the search for this unknown substance.

Pitchblende

The Curies selected pitchblende as the mineral most likely to contain appreciable amounts of the new element, since this ore was at least four times more radioactive than uranium itself.

Then followed a programme of intensive chemical extractive work by the two Curies,

husband and wife.

"We passed our days in the laboratory," records Madame Curie, "often eating a simple student's lunch there. A great tranquillity reigned in our poor, shabby apartment. Occasionally, while observing an operation, we would walk up and down, talking of our work, present and future. When we were cold, a cup of hot tea, drunk beside the stove, cheered us. We lived in a preoccupation as complete as that of a dream.

Discovery of "Polonium" and "Radium"

The chemical process of decomposing the uranium ore (pitchblende) and of separating it into various portions or "fractions," each one of which was separately tested for its rayemitting powers by means of the Curie electroscope, was a tedious one in the extreme. Thousands of separate operations were required. Eventually, however, the Curies were able to show that there actually did exist in pitchblende an unknown element which was many times more powerful as a ray-producer than either uranium or thorium. This element Madame Curie discovered in July, 1898. She called it "polonium" in honour of her native country.

In the December of the same year, Madame Curie announced the existence of another element in pitchblende. This she happily named "radium" (from the Latin, radius, a ray") in view of its extraordinary ray-

emitting power.

At this stage, the work of the two Curies seemed likely to finish prematurely, for their scanty stock of pitchblende ran out, and they did not possess the financial means to acquire more of the valuable ore. The whole of the supplies of pitchblende of that period came from a mine at Joachimsthal, in Bohemia, which was owned by the Austrian Government, which worked it for the extraction of uranium. Through the good offices of the Vienna Academy of Sciences, the Austrian Government sold a few tons of their pitch-blende ore to the Curies, who provided a proportion of the purchase price of the material themselves—the remainder of the amount being subscribed by several interested bodies in Paris.

For two whole years, the Curies worked incessantly upon their stock of Austrian pitchblende, concentrating it and gradually extracting from it the precious elements, polonium and radium. The apartment in which all this work was carried out was a disused storeroom in one of the Paris colleges, the scientific equipment of which was practi-

cally non-existent.

Success, however-and, frequently, brilliant success-has a habit of supervening upon work carried out under great difficulties. The case of the Curies proved to be no exception to this well-recognised rule. Eventually, their long months of tedious and super-exacting abour resulted in their gathering together a

few grains of a radium salt in a chemically pure state. This they began to study without delay.

Radium Salts

There was no doubt that Madame Curie's new element, "radium," constituted a most remarkable entity. Even its salts were more



A quantity of radium bromide contained in a silica basin. This photograph was taken by means of the luminescence emitted by the radium salt.

than a million times more radioactive than the salts of uranium. One ton of pitchblende was shown to contain substantially less than half a gram of radium (about 0.37 gram, to be exact). From this figure, the amount of chemical processing and extracting carried out by the two Curies during their pioneer work on their few tons of Austrian pitch-blende can be imagined. Superhuman efforts were, indeed, required of them, endeavours which only scientific ardour and enthusiasm of the very highest and keenest order could

ever hope to bring to a successful conclusion.

After the sensational discovery of radium by the Curies, the whole of the scientific world became, as it were, "radium crazy." Radium salts and their properties were minutely examined by the Curies and by numerous other investigators. It was shown that, uninfluenced by any external influences, a fragment of radium salt steadily evolved three types of rays: the alpha rays, which were found to comprise positively charged helium ions; the beta rays, which are electron streams shot out from the

radium atoms, and the gamma rays, which are very much akin to X-rays.

Furthermore, it was quickly noticed that radium salts and compounds, besides being perpetually luminous, spontaneously evolve heat, so much so that a quantity of radium salt is always a little warmer than its immediate surroundings. Measuring this evolved heat, it was found that a quantity of radium salt evolves during half an hour sufficient heat to melt its own weight of ice.

One by one the many mysteries of radium and of radioactivity were mastered. It became obvious that, in radium, we are confronted with an element which is actually undergoing violent decomposition under our own eyes. A radium atom is virtually an exploding atom. The alpha, beta and gamma rays which it hurls out from itself are the atomic "flak" of its explosive disintegration.


Pierre Curie happened to spill a little of the precious radium salt on to his hand. It produced a burn which took many months And Henri Becquerel, parent of the "Becquerel rays" emitted from uranium salts, carried about in his waistcoat pocket a tiny tube of radium bromide which had been given to him by Madame Curie. radium rays burned a hole clean into his skin, and it was a long time before the wound healed completely. Looking at this fragment of radium salt in after years, Becquerel was wont to exclaim: "I love it, but I owe it a grudge!

Honours now began to fly fast to Madame Curie and her husband. The scientific institutions of the world competed with one another in showering their most coveted awards upon the Curies. Even the parsimonious French Government asked the Curies what official decorations they would like to have. To which Madame Curie replied: "I pray to thank the Minister and to inform him that I do not in the least feel the need of a decoration, but I do feel the greatest need for a laboratory!"

Personal Sorrow

At the height of her scientific triumphs' a great personal sorrow suddenly descended upon Madame Curie. On April 19th, 1906, her husband, Pierre Curie, was knocked down by a motor vehicle and killed instantly.

Courageously, his widow refused to abandon her scientific work. Despite the fact that she was left with two small children to bring up and to educate, she struggled bravely on, attending to both her family and her scientific duties. But she was not alone in her efforts. A special laboratory (known as the Curie Institute) was built and equipped for her in Paris, and here she continued to work almost daily until her death in 1934. Her



Heavily lead-lined processing booths in a radium factory. In these isolated apartments radium salts are progressively concentrated by chemical means.

scientific work she gave freely to the world, and, in return, the world, or, rather, the scientific world of Paris, just managed to maintain her in frugal comfort to the end of her days.

As she grew older, Madame Curie, still harbouring the sadness consequent upon the early death of her husband, became embittered. Radium, for her, brought little material rewards, although others prospered exceedingly out of it.

Marie Curie died a disappointed woman, despite the fact that through her discovery new era of chemical and of physical science was entered into.

Filtration

Metafilters—Their Uses in Various Industries




Fig. 3. T.8 Portable Metafilter Unit. Can deal with 80/100 g.p.h. of transformer or carbonised switch oil. Oil is completely clarified and maximum B.D.V. obtained with one passage through the filter.

ILTRATION is of interest, in varying degrees, to every trade. Chemical manufacturers, engineers, oil com-panies, laboratories, electric supply com-panies, brewers, and hospitals are a few of the concerns which have their filtration problems. Water filtration is another example of wide application, as clean and pure water is a necessity in many and diverse circumstances. Mineral-water makers, chemists, dairies, hotels, domestic users—all these immediately come to mind as requiring pure water. Varnish, insulating and

lubricating oil must be filtered before it is ready for use.

Various forms of filters have been in use for centuries, but the simple and efficient filters manufactured by The Metafiltration Company, of Hounslow, Middlesex, are the product of many years of chemical research.

Renewable Bed Filters

One of the earlier models of the Metafilter is known as the Ring Type, in which the filterbed is held on an immovable foundation, but is easily thrown off for reforming. The rings (Fig. 1) are not more than Iin: diameter, and are of great mechanical strength. There are Fig. 1. A filter unit strength. There are about 30 rings to each, of rings built up on a central drainage rod. strength, each ring having an internal and external diameter of § in. and in. respectively. It is necessary that there should be a regular channel between each ring, and these channels are obtained by forming a number of embossings on each side of alternaterings. A column or pack of rings built up in this manner on a central drainage rod or tube may be a filter when covered with filterbed and fitted in a suitable container; or may be one of a number, each of a predetermined length, mounted on a drainage manifold, and contained in the filter body (Fig. 2), forming a larger filter.

Filter Beds

The materials forming the filterbeds in a Meta-

filter are selected with great care to ensure that the best results are obtained. variety of materials is available, including powdered charcoal, Kieselguhr, decolorising carbon, magnesium carbonate and silica, There is also a specially selected filter-bed known as Metasil, of which there is a grade for every class of filtration undertaken.

Filter-bed Formation

The formation of a filter-bed on the Metafil ter strip frame or ring packs is simple and fool-A suitable material is mixed with the liquid to be filtered, the already filtered liquid, or other liquid, such as water, oil, or solvent, as circumstances permit. It is necessary to keep the filter-bed in suspension and pass it through the Metafilter units, by pressure or under vacuum. As the liquid and suspended filter-bed endeavour to pass through the accurate spacings between the rings or strips, the suspension is evenly strained out, and leaves a perfectly even bed over the surface of the strong retaining structure. If the liquid used is different from the prefilt, it may be desired from the Strong retaining structure. it may be drained from the filter body, leaving the filter-bed securely held in position and intact, and it is only necessary to commence forcing the liquid to be filtered through the bed. Where the bed has been formed with the prefilt the operation of filtering is straightforward and the run need not be stopped until the bed is completely choked.

The filter-bed will withstand very high pressure, but normally it is economical to form a new bed when the pressure required to pass liquid through reaches 100-150 lb./sq. in., but this may be modified in special circumstances.

Filtration of Oils

The regular periodic filtration of transformer and switch oils is necessary in order to

eliminate water, and to maintain their correct acid value.

Transformer oil contaminated with moisture, dust, sludge, and microscopic fibres is common. The oil must be relieved of these impurities to retain its high electric strength. Moisture alone has little effect on the breakdown voltage of an oil, but in conjunction with other impurities—especially if hygroscopic—it reduces the electric strength of the oil to a low and unsafe figure.

Switch oils may have the same character-istics as transformer oils and the impurities collected in them may be practically the same as in transformer oils, except for one important factor—the effect of continuous circuit breaking and the opening of switches on heavy overloads. In this case, and particularly with overload operation, some portion of the oil is cracked—leaving the oil in the chamber contaminated with carbon and metal particles. The carbon is very finely divided and part of it is in the colloidal state. This impurity is of such a character that it is difficult to remove by ordinary methods, but it is essential to maintain the oil entirely free from suspended impurities. Centrifuges, filter presses, paper filters, and chemical methods all have dis-advantages, but the Metafilter can restore the oil to its original condition in a single, simple filtration.

Metafilters are built having a wide range of output—from 10 gallons per hour to 1,000 gallons per hour. The smaller sizes, which can be portable, are very suitable for factories of sub-stations; the larger units are designed specially for power stations or sub-stations

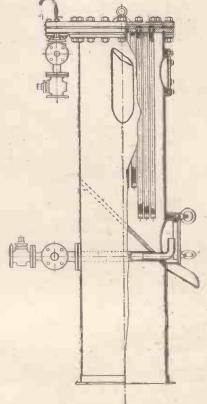
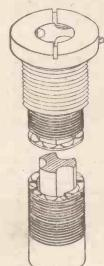


Fig. 2. Part section of a Metafilter showing internal construction. Note the long filter packs in the top chamber.



with heavy transformer and switch gear requiring filtration plant capable of dealing with large quantities of oil.

Constructional Details

In Fig. 3 is shown a portable unit for dealing with transformer, or carbonised switch oil. The general construction of the unit is as

A cylindrical upright mild steel container is divided, by a sloping plate, into the filter chamber above, and the mixing chamber below. The filter chamber is provided with a quick-opening sludge door for filterbed and sludge removal. In the filter body is mounted the requisite area of filter pack to give the desired output. The filter packs are constructed in brass and the filtered oil is

delivered through a mild steel division plate at the top of the filter into a mild steel header which is equipped with a sight glass and delivery pipe with sampling tap. The mixing chamber is provided with a Metasil introduction port and measuring scoop and has hand-operated mixing gear. A silent pump is supplied driven by an electric motor.

A water separator is also fitted, and this is seen on the left, in Fig. 3. This separator is arranged to be on the suction side of the pump to prevent emulsification of water with oil and thus facilitate settling in the separator. Final dehydration of the oil is ensured by the absorptive qualities of the special filter-bed. As filtration proceeds, and removed impurities accumulate on the filter-bed, the pressure will when this has reached a desirable maximum (100 lb./sq. in.) the filter-bed should be discarded, the filter cleaned, and a new bed deposited, if necessary. The removal of a filter-bed and extracted impurities takes a few minutes only. The filter is simply backflushed with a small quantity of clean oil, the filter-bed with collected impurities falling to the sloping base of the filter chamber and being discharged from the sludge door.

Low Running Costs

The cost of filtration is very low. The only power required is the small motor for driving the pressure pump, which forces the oil through the filter. The cost of the filtering material Metasil is only a fraction of a penny per gallon, even when dealing with heavily carbonised oil.

NEW SERIES

Odd Jobs in House and Garden

2.—Adjusting Ball Valves, Renewing Tap Washers, and Cleaning Sink Traps

By "HANDYMAN"

In most small houses there, are several simple plumbing jobs which can easily be carried out by the householder, such as remedying faults in cisterns, renewing tap washers, repairing ball valves, and clearing sink traps.

Adjusting a Ball Valve

When water persistently drips from the overflow pipe of a flushing tank or water cistern (Fig. 1) it indicates that the ball the ball is noticed very low in the water, valve has failed to cut off the water when it as when in good condition it floats well above the water level. To make When water persistently drips from the

Ball Float Overflow Water Inlet Syphon

Fig. 1.—Sectional view of a flushing cistern showing ball-float and syphon.

reaches the correct high level. This may be due to a faulty washer, or the arm of the ball valve may require bending down so that the water supply will be cut off earlier.

The first thing to do is to turn off the water supply to the tank, and remove the cover. Take out the split pin at the hinge end of the ball arm, which can then be lifted out. A simple method of bending the arm is to put one end in a dresser drawer, opened about 3in., as shown in Fig. 2. Do not press on the ball, but hold the arm as shown in the diagram, and carefully press downwards.
After slightly bending the arm, replace it in the tank and turn the water on. If it still does not shut off the water soon enough, take it out again and repeat the bending operation.

Insufficient flush of water indicates that the ball valve is shutting off the water too soon, and preventing the tank from filling to its correct capacity. In this case it is necessary to slightly bend the ball lever upwards.

Leaky Ball Float

The ball float is made of thin spun copper and a small pin-hole is sufficient to allow water to enter which has the effect of counteracting the buoyancy of the float and rendering

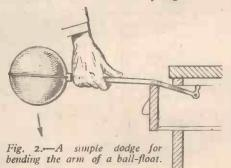
> good the leak, remove the ball and arm, and slightly enlarge the hole with the tang of a small file to drain all the water out. Place the ball arm in a vice, as in Fig. 3, and after cleaning with fine emery cloth, apply a little flux and run a spot of solder on the hole to seal it.

> If the repair is water-tight, the ball when replaced in the tank should float in its correct position above the water level, and not below it.

Fitting a New Washer

When a valve in a flushing tank or water cistern fails to shut off the water properly when the ball float is in its highest position, a faulty washer is indicated. The replacing of this is a very simple matter. Turn

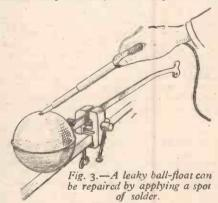
off the water supply, as before, remove the ball arm, and withdraw the plunger. Fig. 4 shows a section of a cistern valve with the plunger A in



position. Remove the old washer from the socket in one end of the plunger, and press in new one. These small washers are of hard red rubber, and a c obtainable at any ironmonger's shop. After replacing the ball arm and pushing in the split pin which holds it in position, the water should shut off properly when it reaches the correct level. finally inserted in place, the ends of the split pin should be slightly opened out with a screw-driver to prevent the pin working out. All the moving parts should be well greased before being replaced.

Renewing Tap Washers

Replacing a faulty tap washer only takes a few minutes, provided that a spanner of the correct size, or an adjustable one, is at hand.



In the case of a tap with a domed top, a pair of pipe grips will be necessary.

After turning off the water, unscrew the nut A (Fig. 5) with a spanner, and remove the top half of the tap with the handle and screwed spindle B. Pull out the "jumper" C, and remove the worn washer by unscrewing the small nut which holds it in place. Slip on a new washer, tighten up the small nut, and after replacing the "jumper," turn the tap handle to full open position, and screw on the top part of the tap again, fairly tightly. on the water supply, and then turn the tap "off" slowly. After the tap is completely shut down there should then be no sign of leakage. The washers are obtainable with a central hole ready for fixing. Brass "jumpers" complete with a thick hard rubber washer, as shown at D, are also obtainable.

Sink Traps

The purpose of sink traps is to prevent bad-smelling gases from coming up the waste

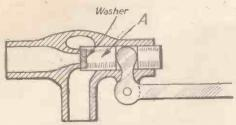


Fig. 4.—Details of a cistern valve with plunger and washer in position.

pipes into the house. There are many forms of trap, but the principle of all of them is the same. A small part of the waste water remains in the trap, as shown in Fig. 6, thus sealing the waste-pipe and preventing any bad odours from entering the house. It is important that these traps should be periodically cleaned, as they are liable to become coated with grease and other substances. A good method of cleaning the trap is to dissolve 1 lb. of washing soda in a quart of boiling water, and pour the hot solution down the waste pipe. Allow the solution to remain in the trap all night, and flush out with water the next morning. Unscrew the plug which is just below the bend, and scour the inside of the trap with a small wire brush. Replace the plug, and fill the trap again by turning on the water tap.

Rainwater Gullies

In addition to the traps connected with the ordinary sanitary fittings of a house, the rainwater pipes outside the house discharge over gullies which are also connected to the drainage system. Gullies are also provided to carry off the waste water from baths, and these gullies are trapped in the usual way, and are liable to become unsealed, owing to evaporation, during long spells of dry weather, especially in the summer months. To remedy this, water should be poured down the gullies occasionally. The grids

covering the gullies should periodically be cleared of dead leaves and other refuse which collects on them. If they are left too long attention the rainwater cannot drain away quickly enough, and will overflow,

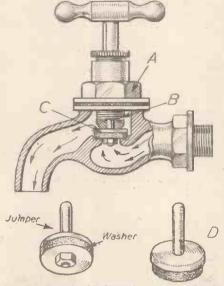


Fig. 5 .- Sketch of a domestic water tap showing working parts.

thus causing the brickwork of the house at that particular spot to become damp.

Cleaning Cisterns
Water from a cistern in the loft of a house is sometimes used for filling saucepans or kettles, as the subsequent boiling sterilises the water. It should always be borne in mind, however, that dirty sediment forms in the bottom of such cisterns unless they are cleaned out at regular intervals.

It is a good plan to clean out a roof cistern at least once a year. Turn off the water at the main, then open one or two taps and empty the cistern in the usual way. Before disturbing the sediment plug the pipe-holes with tightfitting corks, and then remove the sediment and any remaining water in a pail. After this use a heavy cloth and a pail of clean water for swabbing down the inside of the cistern. Finally, remove the corks, and give the cistern a good flushing down with a couple of pails of clean water, before turning on the water supply again. Another important point to remember is that a loft cistern should always be fitted with a cover of wood, or other material.

Noisy Filling

Some cisterns fed direct from the water main are often under such pressure that the rushing water can be heard all over the house when the cistern is filling. A simple remedy is to always keep the supply tap in

the kitchen only half turned on. Failing another this. good plan is to fit a length of pipe on to the outlet of the cistern valve. The The pipe should be sufficiently long to reach to within a couple of inches of the bottom of the tank, where the end is soon covered with water, and the rushing sound conseque ntly reduced.

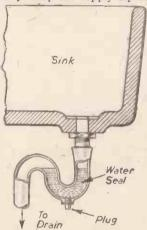


Fig. 6.—Section of a sink trap showing the water seal.

Items of Interest

Fast Piston Buffing

A NEW automatic polishing machine for buffing an aluminium aero engine piston in 15 seconds, instead of the usual 10 minutes taken by hand, is announced by the Udylite Corporation, Detroit. It consists essentially of a circular index table fitted with twelve of a circular index table inted with twelve chucks for holding the pistons. The table revolves and a piston is brought opposite the appropriate buff, which is fitted at such an angle as to buff either the top of the piston or the side, the latter being revolved slowly as the table turns. There are six buffing pedestals, the wheels being operated from V-belt drives.

To Fortify Footballs

IN one respect a football resembles a bicycle tyre; it has an inner rubber ball and an The victim of innumerable kicks, outer case. the cover requires to be sufficiently strong to resist the rough treatment it receives. have seen a football kicked over a fence on to the road, where a brewer's dray has passed over There occurred a report resembling a feeble imitation of an exploding bomb. therefore essential that the outer cover should be fortified against perpetually "getting the

To attain this end there has recently been designed a football casing specially qualified to resist rough usage, and it is the subject of an application for a patent in this country. The casing consists of at least 13 sections, the majority of which are tee-shaped. When sewn together they are arranged to form zig-zag seams

Hay Lifter

FOR many centuries the pitchfork, with its twin prongs and long ash handle polished by the toil of the farm labourer, was the sole implement for lifting hay on to the farmer's cart and rick. In times of rebellion it was occasiondiverted from peaceful avocation to be commandeered as a weapon in civil war. Eventually it superseded by mechanical elevator, which facilitated and expedited the lifting of the hay. inventor now contends that he has improved upon this contrivance.

The new invention combines a framework with ground wheels, an endless conveyor furnished with tines and carried to pulleys, and an inclined trough along which hay can be moved by the tines from the ground to a discharge position. There is a blower which delivers a blast of air under the hay for engaging it with the tines. And means are provided for driving the blower and conveyor.



A.T.S. girls, training for radio work in the West of England, are here seen starting up a Piesel generating plant which sup-plies current for the radio apparatus.

MASTERS OF MECHANICS

No. 74.—The Brothers Montgolfier and the Beginnings of Ballooning

the 17th century a Jesuit missionary, Francis de Lana by name, who was keenly interested in the possibilities of human

flight.

A stone drops to the ground, reasoned de Lana, because it is decidedly heavier than air. Obviously, therefore, anything which is lighter than air must tend to rise in the air. Hence, if you could contrive a number of vessels containing something lighter than air and attach these to a light structure, it ought to be possible to get the latter to ascend into the atmosphere.

De Lana's "Flying Machine"

What, however, would be lighter than air? De Lana considered that a vacuum (since it was devoid of air) would necessarily be lighter than anything else obtainable. Consequently, he drew up a plan for making a vessel to sail in the air. The projected aircraft was to comprise a sort of light sailing-boat having three or four thin copper globes exhausted of air. This, in the main, was de Lana's flying machine.

But de Lana himself was aware that his airship proposition was full of snags, and eventually he indulged in some remarkable predictive philosophy concerning artificial

flight in general.

After his death few, if any, serious projects were put forward for the construction of flying

wachines for at least a century.

We now come to another clergyman, the Rev. Joseph Priestley, an Englishman this time, who in the 18th century made a name for himself as a chemical pioneer. He was a sort of reactionary, in that he sided with the French Revolutionists, which in those days was about as bad as siding with Hitler. Consequently, for such opinions Priestley had eventually to emigrate to America and to end his days there.

Among the several brilliant discoveries which Priestley made was that of oxygen, the vital gas of life. This energetic clergyman and experimenter wrote several scientific treatises, one of which was entitled "On the Various Kinds of Air." This became a famous book and was translated widely, one of its translations being into French.

It was this French translation of Priestley's treatise on Air and Gases which happened, about 1782, to fall into the hands of Joseph and Etienne Montgolfier, sons of Pierre Montgolfier, a rich paper manufacturer of Vidalon-lez-Annonay, in the French Department of Ardèche. The brothers were actively engaged in the paper-making business.

Joseph was the elder of the two, having been born in 1740, five years before the birth of

Both the Montgolfier brothers were vitally interested in physics and mechanics, for both these branches of science were constantly cropping up in their family trade of papermaking. Joseph, in particular, was impressed by the Rev. Joseph Priestley's book on the different kinds of "air." He was especially interested in Priestley's observation that it was possible to make a gas (afterwards called "hydrogen") which was the lightest thing known, being only 1/14th as heavy as air.

The Montgolfiers' Experiments

A year or two previously, the two Montgolfiers had amused themselves by various conjectures concerning the practical possibility of flying. They had tried to make clouds-by means of steam-and to enclose

HERE lived in Italy towards the end of these in large paper bags, but naturally, the 17th century a Jesuit missionary, owing to the condensation of the steam, such endeavours were hopeless failures.


Then Joseph Montgolfier conceived the idea of generating some hydrogen and of sealing it up in a bag. The brothers generated the hydrogen by the action of vitriol (sul-phuric acid) on iron filings, but somehow or other the experiment was not successful. The hydrogen-filled balloon failed to rise in the air. In all probability the little paper balloon was only half filled with very impure



Portrait of the brothers Montgoiner reproduced from a contemporary medallion-plaque.

hydrogen gas, the experiment being done in a very rough and haphazard manner, which was really a pity, for it robbed the ingenious brothers of the chance of making themselves the joint inventors of the gas balloon, which even to-day has its many important and, indeed, vital uses.

The Montgolfier brothers, however, were not the people to lament over small failures. Joseph-who was always the more active of



The "flying machine" suggested by Francis de Lana about 1670. It was to be supported in the air by means of four vacuous copper spheres.

the two-had another brain-wave shortly It occurred to him that smoke rises and that if he could seal smoke within a canvas bag, the bag itself might be caused to rise. The brothers, therefore, acting at once, constructed a spherical balloon out of taffeta, and when it was finished to their satisfaction they filled it with smoke generated by the slow burning of sheep's wool and damp

This time, the experiment was quite successful. The balloon (and other subsequent ones which they made) rose gracefully to the ceiling of their room and remained

there for some time.

The Montgolfiers were at a loss to account for the rise of their balloons. Electricity was coming into scientific fashion at that period, and for this reason the enterprising brothers may, perhaps, be excused for alluding to the "electric smoke" which held up their balloons. For a long time, however, they failed to realise the fact that it was not any "electricity" of smoke which was the cause of their balloons' ascents, but simply the relative lightness of heated air.

The initial Montgolfier balloons succeeded just as well in the open air as they did indoors. They even got a balloon to rise to a height of

about 300ft.

First Public Display

The Montgolfier brothers then decided that they must have a public display of their balloons. Their first "entertainment" was balloons. I heir first "entertainment" was held in the Montgolfiers' native village of Annonay, on June 5th, 1783. A large, paper-lined sack was, in the presence of a considerable number of people, held, by means of a frame, over a fire in which wool and straw were allowed to smoulder.

Gradually, the sack was filled with heated air and as it became distended it slowly swelled into the shape of a globe. As the proceedings progressed it took more and more men to hold the balloon down, and when, eventually, the smoke-filled sphere was released, it shot up instantly in the air to a height of several thousand metres, so that it eventually appeared little more than a tiny floating speck in the sky. After a short career in the clouds, the balloon gracefully descended and landed a mile or two away from the

place of its ascent.

So far as history records, this "entertainment" of June 5th, 1783, is the first authenticated instance of a balloon ascent. The activities of the two Montgolfiers rapidly became noised about, and the news concern-ing them quickly reached Paris. That city became agog with excitement and the Pari-sians demanded a balloon exhibition of their own. Before long, they were treated to such a demonstration by Professor Cesar Alexandre Charles, of the French Academy of Sciences, who used a hydrogen-filled balloon which ascended successfully and spectacularly in the presence of many interested and enthusiastic spectators.

Charles, being a professional scientific man, had succeeded in filling a balloon with hydrogen, whereas the Montgolfier brothers, mere amateurs in science and mechanics, had

strangely failed in that task.

The fame of the Montgolfiers, however, quickly spread, despite the progress of the competing Professor Charles. Etienne was summoned to Paris to give lectures before the French Academy of Sciences, whilst Joseph stayed at home and built a larger hot-air balloon, which was 72ft. high, 41ft.

in diameter and weighed about 1,000 lb. The exterior of this balloon (as afterwards became the general rule) was very finely decorated with brilliantly-coloured designs and emblems.

Balloon Ascent with Load

It was taken to Paris and, on September 12th, 1783, it was exhibited before the members of the French Academy of Sciences. Loaded to the extent of between 400 and 500 lb., the balloon ascended easily, although

in its descent it was damaged.

The ascent of the balloon with a considerable load attached to it was indicative of the fact that balloons of this type were capable of taking human cargo with them into the air.

The Montgolfier brothers, however, held back from being the first human beings to ascend into the air. Perhaps the possibility of some unexpected failure in their "aerostatic machine," as they termed it, was the reason for their lack of daring in this respect. Instead, therefore, of going up into the air themselves, they decided, first of all, to adopt the principle of "trying it on the dog."

The balloon ascents in Paris had interested the French Royalty in this new branch of science. The Montgolfier brothers were summoned to Versailles to give a demonstration before the King and Queen of France and the members of their Court. This time the brothers placed "on board" a duck, a cock and a sheep. The balloon ascent was perfectly satisfactory and all the animals landed safely and unharmed in a country field about two miles away.

It was now obvious to all that if any

progress was going to be made in the technique of ballooning, somebody must volunteer to risk their lives in an ascent in a balloon.

It was not long before volunteers for a balloon ascent presented themselves, and the first human being to ascend into the air by means of a balloon was a young Frenchman, François Pilâtre de Rozier by name. This individual made several 300ft. ascents in captive balloons in order to satisfy himself as to the general buoyancy of the balloon.

First Balloon Passengers
In his first "free" flight, de Rozier took with him another enthusiast, the Marquis d'Arlandes. For this purpose the Mont-golfiers built a special balloon. It was 74ft. high and 48ft. in diameter. The bottom opening of the balloon (through which the heated air from the fire rose into it) was 15ft. across, and this opening was surrounded by a gallery, made of light wickerwork. A brazier was suspended below the balloon by means of wrought-iron chains. Into this it was the duty of the balloonist to throw fuel from time to time, for the Montgolfiers had now realised that, in order to keep their balloon in the air for any length of time, the supply of hot air must be maintained.

It was on November 21st, 1783, that the historic balloon ascent took place. The brothers Montgolfier had found ways and means of dissolving rubber and of impregnating their balloon fabric with it, thereby imparting a greater degree of impermeability to the fabric. The balloon ascent was perfectly successful, and even, it would seem, enjoyable, to the world's first airmen, the Marquis d'Arlandes and Pilâtre de Rozier. Afterwards the Marquis d'Arlandes gave a brief account of this aerial trip:

"Our departure was at fifty-four minutes past one, and occasioned little stir among the spectators. Thinking that they might frightened and stand in need of encouragement, I waved my arm. M. de Rozier cried, 'You are doing nothing, and we are not rising. I stirred the fire and then began to scan the river, but Pilâtre cried again, See the river. We are dropping into it! We again urged the

fire, but we still clung to the river. Presently I hear a noise in the upper part of the balloon, which gave a shock as though it had burst. The balloon by now had many holes burnt in it, and I cried out that we must descend. My companion, however, explained that we were over Paris and must now cross it. Therefore,



The Montgolfier fire-balloon used by the Marquis d'Arlandes in 1784. (From a contemporary print.)

raising the fire once more, we turned south till we passed the Luxembourg, when, raking out the flame, the balloon came down spent and

A Giant Balloon

The prosperous silk town of Lyons was the next to catch the ballooning craze. The town authorities collected funds for the acquisition of a large Montgolfier balloon. Even Montgolfier senior, parent of Joseph and Etienne, was called into the project, and



The ascent of Joseph Montgolfier in a fire balloon from Lyons, on January 19th, 1784. (From a con imporary print.)

eventually the Montgolfiers produced an enormous balloon having a capacity of about half a million cubic feet. On January 19th, 1784, this balloon ascended with seven passengers on board. Actually the monster was capable of lifting about 18 tons dead weight. It ascended to about 3,000ft., and at that height the fabric developed a large rent. Fortunately, the envelope managed to hold together, but the occupants of the balloon were given an ultra-rapid descent.

As the science of ballooning extended, there evolved a technique of balloon construction and also one of balloon manipulation. brothers Montgolfier concentrated all their attention on the construction and improving of their fire-balloons, leaving others to attend to the actual technique of aerial voyaging.

That the Montgolfier brothers were eminently successful there is little doubt. were granted free Letters Patent by the French king. Honours were showered upon them from all over the world. Even Napoleon appointed them to various official offices. They wrote a few technical works on the theory and construction of balloons. "Les Voyageurs Aeriens," published in 1784, was the best known of these.

Despite the greater convenience, to say nothing of the greater safety, of the hydrogen balloon, initiated by Professor Charles, the vogue of the fire-balloon—dubbed for many years the "Montgolfier"—persisted.

Record Flights

Many record flights were made with "Montgolfiers" of varying types, and it was, indeed, for the most part these crude fireballoons which performed the pioneer work of exploring the earth's atmosphere.

Ultimately, of course, the Montgolfier fire-balloons became completely obsolete, but such a state of affairs did not set in before the fire-balloons had, despite their almost alarming insecurity and hazards, done much to initiate "air-mindedness" among many nations of the world.

The younger Montgolfier-Etienne-died in 1799, just before the close of the 18th century. His elder brother, Joseph, lived on until 1810.

Books Received

Aero-engine Theory Simply Explained: Aero-engine Practice Simply Explained. By Group Captain Coats. Published by Sir Isaac Pitman and Sons, Ltd.

38 pages. Price 6d. each. HESE two small handbooks are written especially for those who have inclina-tions towards flying, and the author assumes that the reader has no previous knowledge of the subject. The first book covers in simple language what may be termed the A B C of aero-engine theory, and deals with such subjects as: What an Engine Is; Elementary Heat Engine; the "Four-stroke Cycle"; the Crankshaft; Compression Ratio; Brake
Horse Power; Supercharging; and Ignition.
In the second book practical points in the
design and working of the modern aero engine

are explained, and an interesting insight is given into its component parts, testing, maintenance, and overhaul.

Aerobatics Simply Explained. By Wing-Commander R. Cravell. Published by Sir Isaac Pitman and Sons, Ltd.

40 pages. Price 6d.
THIS useful little book tells you all about aerobatic flying which, to-day, is acknowledged to be an essential part of every pilot's training. The author explains the various manoeuvres in an interesting manner and explains the precautions which have to be taken to bring the aircraft again on its normal course. The book is illustrated with several diagrams.

Our Busy Inventors

Easier Shaving

THE fashion of the clean shave imposes upon mankind a daily self-performed minor operation, and since the morning scrape cannot be avoided, it is important to have an effective razor.

To keep the safety razor blade in condition is the object of an improved strop, which has been submitted to the British Patent Office. It consists of a curved sheet of leather or other appropriate flexible material, mounted on a similarly curved backing sheet of cardboard or like substance, covered with any suitable material such as leather cloth or paper.

The inner face of the leather sheet constitutes the operative surface. One part of this is grooved, scored or roughened and treated with abrasive paste to produce a sharpening surface. The other part presents a smooth, velvet-finished strop. If desired, the grooving may be dispensed with and the whole of the inner face be used as a stropping medium.

Bandied Bird

A SURVEY of inventions recently submitted to the British Patent Office does not reveal anything of a striking, original character, but there is a steady attempt to improve existing devices. These inventions are by no means restricted to the subject of the war. I note that players of games have been catered for. That oscillating member of the feathered world, the shuttlecock, has been considered capable of improvement. In the course of its aerial career to and fro, the shuttlecock should be qualified to put up with many hard knocks. Occasionally it endures the indignity of being trodden upon. At the same time it must be as light as Ariel.

In order to fit the shuttlecock for its exacting experiences, an inventor has so formed the body of the "bird"—as it is sometimes termed—that it will immediately return to its normal condition when distorted by undue pressure. He has further provided an improved arrangement for anchoring the feathers in the elastic body of the "bird."

The shuttlecock, as is well known, plays an important rôle in the game of badminton, and it has, for many generations, been associated with the battledore.

De-icing Device

AN improved method of preventing iceformation on aeroplane propellers is the subject of an application for a patent in this country.

The inventor remarks that the formation of ice on the spinners of aeroplane propellers interferes in a marked degree with the movement of propellers, particularly those of the variable pitch blade type. This, he states, is owing to the fact that, when flying under ice-forming conditions, liquid particles in the air-stream congeal on the spinner. They also tend to collect and solidify around the roots of the propeller blades, preventing proper functioning of the pitch-changing mechanism. Moreover, ice on the spinner and nose of the fuselage materially augments head resistance. And, as a result, the speed of the aeroplane is definitely retarded.

To obviate this obstruction, the inventor provides for surfaces exposed to ice-forming conditions a flexible shield mounted for rotation.

By "Dynamo"

Darning Needle Threader

A HANDY appliance, which is very welcome at the present time, is a darning wool needle threader for which a patent in this country has been applied. The gadget is a simple device consisting of a thin strip of steel having a narrow hooked end capable of

The information on this page is specially supplied to "Practical Mechanics" by Messrs. Hughes & Young, Patent Agents, of 7, Stone Buildings, Lincoln's Inn, London, W.C.2, who will be pleased to send free to readers mentioning this paper a topy of their handbook, "How to Patent an Invention."

being thrust through the eye of a needle. The hook is double clawed, and the operation is completed by engaging the hook with the wool, which is then drawn through the eye without any difficulty. Preferably the hook should be made of rustless steel.

Anti-blast Bricks

THE sandbag, a common object in our streets during the present war, is not impregnable against the relentless attrition of the weather. To obviate this drawback is one of the aims of an inventor who has devised a protective brick. It is made by loosely packing together in a mould a number of laminations of plastic clay, e.g., strips shaved

the laminations. The effect will be that the missile will lose its impetus and, as a result, there will be greater protection than is the case with a barricade of sandbags.

Land and Water Vehicle


A RECENT invention is an improved amphibious vehicle which can be used on land or water for war purposes, but is also suitable for commerce.

This vehicle combines a buoyant body having a power unit and propelling wheels, an endless track arrangement, and means to propel the vehicle through the water, all designed to be operated by the power means. and the propelling wheels are qualified to move the vehicle over soft ground.

Landing Gears for 'Planes

A MONG recent applications for patents in this country concerning aircraft is one relating to landing gear. It particularly has reference to a ski apparatus.

The inventor has aimed to construct a ski unit which may be easily and rapidly attached to the ordinary undercarriage without necessitating the removal of the wheels. He asserts that hitherto an objectionable characteristic of this type of ski is that, although the principle applied has usually been correct, the involved nature of the construction has inevitably produced structural weakness, excessive weight, and similar handicaps. It is one of the objects of the design to overcome these undesirable features.



A sectional model of the giant 200-inch telescope observatory erected on Mount Palomar, in Southern California. In the illustration Sam Orkin, the creator of the observatory, is seen pointing out the workings to Charles Correl.

from a block of clay or clay rods, bars or strips formed by extrusion or other method. This formation is afterwards fired or baked.

This formation is afterwards fired or baked.

It is maintained that a structure erected with these bricks will be unaffected by weather conditions, and will indefinitely retain its original shape. The structure will remain dry and, as a consequence, will be far more hygienic than one built with sandbags.

A further advantage claimed is that a

A further advantage claimed is that a missile striking the erection will be deflected in many different directions. This is due to the loosely packed and irregular disposition of


A further object is to retain the shockabsorbing qualities of the undercarriage and pneumatic tyres.

The inventor has also had in view facility in the replacement of parts, low manufacturing cost, and a maximum of streamlining in conjunction with a maximum of strength.

The ski mechanism includes a yoke hinged

to the wheel axle of an aircraft undercarriage at one end and hinged to a ski at the opposite end. There is a cable practically plumb between the wheel axle and the ski. And fore and aft of the ski are cheek cables.

THE WORLD OF MODELS By "MOTILUS"



The Mayor of Northampton introducing the First Lord of the Admiralty, the Rt. Hon. A. V. Alexander, on the occasion of Northampton's Warships Week.

AR Savings Weeks and War Weapons Weeks are the feature of every city, town and village in the United Kingdom to-day, and I suppose there never was such a demand for the loan of models of warships to stimulate the efforts.

Unfortunately, commercial model making, except on work of national importance, is now at a standstill, and most goods that were stock have long since been disposed of, so the only models available are those privately owned.

Some towns, as, for instance, Northampton, featured a full-size model of the deck of a Our illustration shows the quarter deck of H.M.S. Laforey, which was built up on the Market Square at Northampton. The Warships Week was opened by a visit from the First Lord of the Admiralty, the the Rt. Hon. A. V. Alexander, who addressed the huge crowd assembled, from the bridge.

Another idea that has quite recently been developed is the promotion of competitions among schools in the district for the making of model warships, aircraft and other war weapons which lend themselves to modelling. A Fine Model Display

At Rushden-a small town in Northamptonshire—a really fine display was made. Entries came from four Rushden schools and three A Display of Ship Models for Warships Week

destroyers, mine-layers, cruisers, submarines and other small craft. The drawings for this and other small craft. The drawings for this competition were supplied by the National Savings Committee of London, and have been issued specially for use in competitions of this sort. The drawings I have seen are of the Ark Royal, a naval sloop, a motor torpedo-boat, and a trawler. They are very carefully laid out, and the instructions on the back of the drawing contain useful informa-

tion.

Two of the illustrations on this page give a fair idea of the Rushden display, which was judged by Mr. W. J. Bassett-Lowke and Mr. H. W. Franklin, of Bassett-Lowke, Ltd. Mr. A. Woodhead, H.M. Inspector of Schools, and Alderman C. W. Horrell were present at the judging, and the six pounds prize money was the gift of Mr. Horrell and Mr. A. Miles. The prize-winners were: Over 14—Kenneth Sugars, of Higham Ferrers; 13 years—Gordon Wilby, of Rushden Alfred Street School; 12 years—Frank Tandy, of Rushden Intermediate School; 11 years—A. Lomas and W. Baegan, of Raunds; and



Some of the prize-winning models at Rushden's Warship Week.

others in the district, with the result that for the Warships Week there were over 150 ship models—all made by scholars from 11 to 14 years of age—and including all manner of warships, aircraft-carriers, sloops, corvettes,

under 11-Brian Tarry and Margaret Spencer, of Rushden Alfred Street School.

of Rushden Alfred Street School.

The display was on for a week only—with copper for admission—and raised over ten pounds. It was evidently a very popular feature, and it appears that scores of small children compelled their parents to attend!

The organiser of the exhibition was Mr. S. A. Lawrence, headmaster of the Alfred Street School; and the total amount raised during the week was over £200,000, and the destroyer H.M.S. Quorn was adopted.

In addition to models in wood and metal, there were also book-ends and titles from the

there were also book-ends and titles from the Alfred Street School pottery class, featuring ships or parts of them. There were also ships or parts of them. There were also models of aircraft loaned by the R.A.F., and ship models loaned by the Rev. Macklin, of Iver, Bucks.

Now, here is a splendid idea by which the education authorities can help the Warships Weeks in providing exhibitions, and also at the same time instruct boys at school in the useful hobby of model making.


War-time Offer

Some of my friends who are not "OO" gauge enthusiasts, but still cling to gauges I and 2 (which certainly have "points" where space is available), complain that it is time they had a war-time offer of goods rolling stock. So I thought it rather opportune when I was in Bassett-Lowke's Holborn shop the other week that they were offering some pregrouping 2-inch scale model goods brake vans



A general view of the fine model display at Rushden.

When taken from the mould this hull was



Launching of a model "Queen Mary" by the Mayoress of High Wycombe. This is one of the models built by Mr. J. R. L. Aldridge, of High Wycombe.

at the very attractive price of 14s. for three vehicles—their 10-ton G.W.R., L.N.W.R. and M.R. goods brakes—plus postage. Certain of the vehicles they are offering separately at 5s. each, plus postage. Although these are gauge 2 scale, they can also be supplied with the wheels altered to gauge I without extra charge. They are the standard pre-war lithographed tinplate vehicles fitted with cast wheels, and are excellent value.

Two Fine Model Liners
This war has seen the loss of many large and beautiful ships, the most recent being the French super-liner Normandie. At the time of writing it is not certain whether she

when taken from the mould this hull was given two coats of good lead paint inside and out. A transom was fixed inside the bottom of the hull to save "breaking its back." Bulkheads were fitted, and also stringers alongside the hull, held in position by girders and columns. These were spaced to allow the batteries and motor to come into position. Everything on these models has been made from scrap, -using all manner of material; the decks were made from piano sound-boxes and lined out with indian ink. The funnels were made on a former. They are banded, and have eyes for stays in quite the correct way. All lifeboats have blocks and tackle, each one has in. propeller and removable rudder; each winch has seven pieces, and to put these together is quite an enjoyable job. The ventilators are built up with grid fronts, and the fairleads and bollards are also built up; the model took nearly two years to complete. The only-things bought were the hand rail wire and stanchions from Bassett-Lowke's at Northampton. The model was launched by the Mayoress of High Wycombe on July 1st, 1939—some 4,000 people being present.

The model " Queen Elizabeth," built by Mr. J. R. L. Aldridge.

and this had a piece of steel $\frac{3}{4}$ in. x $\frac{1}{8}$ in. thick shaped to the correct curve, and all plates were soldered to this, making a very strong job. For a distance of 18 ins. from the stem a double bottom was plated and made water-



The three 2-inch gauge wagons which were being offered at a bargain price.

many other readers."

will become a total wreck or whether America's workmen will be able to salvage and recondition her for war purposes.

There are two ships we hope will survive the war, and these are the Cunard-White Star liners Queen Mary and Queen Elizabeth, and here are models of them made by Mr. Joseph R. L. Aldridge, of High Wycombe, to a scale of 1 in. to the foot.

Mr. Aldridge tells me his Queen Mary model was begun on Whit Monday in 1937. He says: "I first made a large wood mould semi-solid—of old timber taken from a house that was pulled down in the village. I then cut some stout tin ribs, about 1 in. wide, and fixed them on to the mould, starting on the stern and spacing them 2 ins. apart. When I had worked on these to the extent of about 3 ft. I obtained some tins from a friend, cut them into strips and shaped them to fit, soldering them on to the ribs, each plate overlapping the other. When I came to the stern I cut a kerf with my hand-saw right down the centre line,

"Queen Elizabeth" Model

When Mr. Aldridge decided to make a Queen Elizabeth model there wasn't a drawing available, but he saw in the papers that Bassett-Lowke, Ltd., had made a large model for the British Pavilion at the World's Fair in New York. He wrote to them immediately for assistance, and they sent him six photographs of their model during its various stages of progress. With these he set to work on his of progress. With these he set to work on his model, and the result shown on this page is a splendid effort—II ft. long and 19½ ins. in the beam. Her Majesty Queen Elizabeth has accepted a similar picture of this model.

Mr. Aldridge is 58 years old, and served in the last war in the R.F.C. His latest effort is a 10 ft. 6 in. destroyer, which his wife presented to the naval cadets at High Wycombe recently. His Queen Mary and Queen Elizabeth models have been on exhibition many times for war charities.

Melting Aluminium

A READER, D. Cook, of Victoria, Australia, writes Beakers Porcelain or Fire Clay Detachable Too as follows: "I noticed in a recent Charcoal issue, in the Queries Enquiries Carbon Rod and Larbon Rod columns, that a reader wanted to know how to Metal melt aluminium, and also brass. I have not yet tried to melt any other Thich metal. The accompanying sketch gives details of the electric furnace I 1250 used. Trusting this Fire Clay information will help or Cement

Section through a simple electric furnace for melting aluminium.



Ballasting a Model Ship

AM making a model of an old-time sailing ship and I want advice on how to ballast it. Should I fix a weight, equal to the weight of the spars, sails and rigging on to the lower "top" of the main mast and get the ship to float on an even keel like that, or should the weight be placed higher up? If it should be higher up, please tell me where to put it.

The weight of the masts, spars and sails is about 60z., and as I want the ship to float correctly, I intend to put a temporary weight on the main mast, and then put some permanent ballast in the hold. The weight would then be removed and when the ship is fully rigged it would float correctly. I would not put on the sails until I had ballasted it, as they would get in the way. What I want to know is exactly where the temporary weight should be put.—J. D. Wild (Mill Hill).

IT would appear to be the obvious thing to do to make the yards and sails—as they will have to be made eventually—and to hang them on the masts in a temporary manner. In any case you will need to know the approximate weights of them. The total weight of them will be the amount to place on the masts and the approximate positions, dis-tributed over the three masts, will, in a ship

of the Great Michael type, be just about where you suggest, viz., in the "tops."

Actually there is no need to go to this trouble at all, unless you are going to make sails and yards which are excessively heavy.

You must bear in mind that wind pressure on the beam is by far the greatest capsizing factor, and it is this which the hold ballast is required to counterbalance.

Inter-geared Shafts at Right Angles

HAVE to lay out a sound job, using two crankshafts parallel to one another, driving a mainshaft at right angles, as shown in the sketch. Another job would have an extra pair of crankshafts arranged below the mainshaft in the same relative positions as the crankshafts shown.

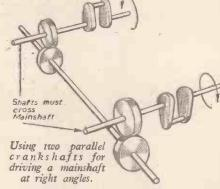
The gearing would have to be as silent as possible at 3,000-4,000 r.p.m., and reversible, and about 50 h.p. is contemplated for the smaller size job; a reduction of about 2-1 is desirable from crank-

shaft to mainshaft.

Freedom from backlash and consequent "getting out of phase" of the two crankshafts presents the biggest problem to me. On what lines would you recommend this problem to be tackled ?-A. G. Fenn (Bristol).

WE recommend that the drive be taken from one crankshaft to the other through spur gears. So far as can be judged from your sketch the simple procedure of mounting one spur gear on each crankshaft and allowing them to mesh directly would probably demand undesirably large diameters. The alternative in that case is to provide two intermediate idler gears so that the crankshafts have opposite directions of rotation. A stamped addressed envelope, three penny stamps, and the query coupon from the current issue, which appears on back cover must be enclosed with every letter containing a query. Every query and drawing which is sent must bear the name and address of the reader. Send your queries to the Editor, PRACTICAL MECHANICS, Geo. Newnes, Ltd., Tower House, Southampton Street, Strand, London, W.C.2.

This same general scheme could also be adopted in the case of the larger machine which has four crankshafts. There would be two idler gears arranged with their centre lines on a horizontal plane half-way between the two horizontal planes containing the centre lines of the crankshafts.



In order to ensure quiet running, profile grinding of the teeth would probably be necessary, and if arrangements could be made to provide the necessary thrust bearings, a further improvement would be effected by the use of single helical teeth.

Circle of Confusion

WILL you please tell me what is the circle of confusion of my camera? I have a dolly taking 27 film, of 2in. focal length, Xenon f2, Compur shutter to 1/300th, focusing down to 3ft.—R. Woodward (Eltham).

POINT of light when projected by a lens will on the image show as a dot of small diameter, and it is the diameter of this dot that is referred to as the circle of confusion. It should, of course, be as small as possible. If a point appears as a dot less than 1/100in. diameter, the picture will appear reasonably sharp on a contact print. If the negative is

for enlargement, a sharper image would be required, say 1/200in. Modern miniature cameras produce much sharper images than this, the circle of confusion being smaller than the silver grains in the plate, unless special fine grain film is used. Negatives made with such cameras and film will stand great enlargement.

Bottled Gas for Cars!

CAN you tell me if town gas can be stored in calor gas cylinders for use in a car, and, if so, how many cubic feet of gas could be introduced into one container? What mileage could be expected from a thousand cubic feet of

gas ?—J. W. Boot (Sutton).

IT is not practical to use bottled gas cylinders for town gas. The cylinders are of light construction for pressures of the order of 30 to 35lb. per square inch, and they are usually tested to 200 lbs. per square inch. At 35lb. per square inch a bottled gas cylinder would hold about 6 cubic feet of town gas, equivalent to 1/50 gallon of petrol. For transport purposes town gas is usually stored at 3,000lb. per square inch, a pressure which requires cylinders of very much heavier construction.

Practical tests show that 250 to 300 cubic feet of town gas of 500 B.Th.U. per cubic foot calorific value are equal to one gallon of petrol. A thousand cubic feet of town gas will, therefore, be equivalent to between 3.3 and 4 gallons of petrol. On a ten horse-power car this would be roughly equivalent to 100 to 120 miles per 1,000 cubic feet of gas.

Making Liquid Glue

FOR some time I have been attempting to make a liquid glue.

I had in mind something like the glues

sold in tubes for universal repairs, etc. Any help you could give me, or any recipe would be much appreciated.—

G. Cropper (Greenock).

MANY of the published formulæ for making liquid glue are woefully wrong. In the main, gelatine glues are liquefied by

means of formic acid.

Take a quantity of ordinary fish glue and soak it in water for 24 hours to allow it to swell up to a maximum. After this time, heat the glue in the usual way, aiming at making a very strong, thick solution. Whilst this is still hot, add from I to 2 per cent. of its weight of strong formic acid (commercial strength). Stir well and allow the glue to cool. It will remain liquid, its degree of fluidity depending upon the amount of formic acid incorporated.

formic acid incorporated.

You may have a difficulty in obtaining formic acid. If so, you can obtain this acid from Messrs, A. Boake, Roberts & Co., Ltd. (emergency address), "Ellerslie," Buckhurst Hill, Essex. If for any reason you cannot have been sent acid acid and he used obtain formic acid, acetic acid may be used

in its place.

THE P.M. LIST OF BLUEPRINTS

F. J. CAMM'S PETROL-DRIVEN MODEL AEROPLANE 7s. 6d. per set of four sheets, full-size.

The "PRACTICAL MECHANICS" \$20 CAR
(Designed by F. J. CAMM)
10s, 6d. per set of four sheets.

" PRACTICAL MECHANICS " MASTER BATTERY CLOCK Blueprints (2 sheets) 2s,

The "PRACTICAL MECHANICS" OUT-BOARD SPEEDBOAT 7s. 6d. per set of three sheets.

A MODEL AUTOGIRO Full-size blueprint, Is.

SUPER-DURATION BIPLANE Full-size blueprint, Is.

The P.M. "PETROL" MODEL MONOPLANE Complete set, 5s.

The I-c.c. TWO-STROKE PETROL ENGINE Complete set, 5s.

STREAMLINED WAKEFIELD MONOPLANE-2s.

A LIGHTWEIGHT GLIDER Full-size blueprint, 2: WAKEFIELD MODEL Full-size blueprint, 2s.

LIGHTWEIGHT DURATION MODEL Full-size blueprint, 2s.

P.M. TRAILER CARAVAN Complete set, 10s. 6d.

The above blueprints are obtainable post free from Messrs.G.Newnes, Ltd., Tower House, Strand, W.C.2



VOL. X

MAY, 1942

No. 243

All letters should be addressed to the Editor, "THE CYCLIST," George Newnes, Ltd., Tower House, Southampton Street, Strand, London, W.C.2.

Phone: Temple Bar 4363
Telegrams: Newnes, Rand, London

By F. J. C.

Comments of the Month

THE National Association of Cycle Traders has decided by a majority to drop the motor-cycle side of the Association, and to concentrate entirely on the cycle side of the industry. It has, therefore, dropped the motor-cycle portion of its title, and now becomes the N.A.C.T. This move, in conjunction with the new Institute which will grade dealers according to their ability, is a move which has been long overdue. How far it will overlap the work of the Manufacturers' Union we do not know. The Manufacturers' Union has for many years worked for the improvement of the cycle industry, and traders generally have benefited by that work, which thereby also benefits the public.

But retail cycling has been in need of a cleansing of the Augean stables for many years, for almost anyone could sell bicycles and accessories, and there was little thought for public service. Few dealers dealt entirely in bicycles, for the sale of motor-cycles was found to be more profitable. In the early days of bicycles, before the motor-cycle and the motor-car were anything more than practical possibilities, a dealer perforce dealt only in bicycles and accessories, with perhaps petrol as a sideline at 10d. a gallon. Even in those days, however, cycle repair was anybody's job. Usually it was the work of a local blacksmith, who hammered the cranks straight, or replaced a spoke. For some reason cycle repair has never been regarded as a profession, or even as a trade. A bieycle is a simple device, the mechanism of which can be mastered in a few weeks. Such repairs as can be undertaken more cheaply than replacement can certainly be mastered in a year. These consist chiefly of brazing and soldering, and the replacing of bearings. There is no great skill required, and there is little wonder in an industry which for the past quarter of a century has developed price lines-producing bicycles more cheaply each year—that few, if any, have considered the bicycle trade as one which provides prospects for a living.

Sidelines

NO one wishes to be apprenticed as a cycle mechanic, and there are many dealers who could not exist on the cycle trade alone; therefore they have sidelines such as motorcycles, gramophones, wireless sets and similar articles in ready demand.

Whilst the new institute of cycle repairers is a good move, it must be many years before it makes its presence felt. The present generation of cycle repairers are not likely to go out of business because they are not able to pass an examination. If they become members of the institute by virtue of their long association with the trade, and hence without examination, even though they may be incompetent as cycle mechanics, the position is as before the institute was formed. The institute, in other words, will not put out of business those which it feels ought not to be in business. The institute is rather aiming to improve matters for posterity, and even then it will only succeed if bicycles are made to some extent irrespective of price where service fees can extend beyond the few pence at present charged, so that adequate wages can be paid.

Cycles Only

Some blame attaches to manufacturers for this state of affairs. They have presumed that bicycles have reached finality in design when there are many portions of a bicycle which need to be improved. We have drawn attention to many in past issues of this journal. There is reason to believe that post-war bicycles will be a different mechanism to what we now know. Many firms will leave the cut-price market, and enter the quality market, and, we think, wisely. Bicycles have been too cheap, and quite often they have been nasty.

Defects in Bicycle Design

IT may be that many of the defects in bicycle design and in the selling of bicycles is due to the fact that those responsible They may hang on to office too long. presume that what was good enough 50 years ago is good enough to-day. Perhaps their ideas have not been kept up to date. A little fresh blood here and there might do good. There has been talk of a formation of an institute of cycle repairers for 30 years or so. Now it is an accomplished fact time alone can prove the justification for its existence. There was such an institute, but it went out of existence, having, as it was then thought, outlived its period of usefulness.

It will only attain its ideals if it works in close co-operation with and not antagonistic to the Manufacturers' Union. The interests of the manufacturer and the dealer are as one, and if in the past the dealer has regarded the manufacturer as his natural enemy we cannot blame the manufacturer too much for that. If the present institute, and the decision of the National Association to concentrate entirely on the sale of bicycles and to ensure that those who sell them are really qualified, is an earnest of a new order at a time when all countries are thinking of new orders, then it must operate for the good of the cycling public. We believe that that is the intention, and therefore we advise the National Association, which has also sponsored the new institute, to forget the old traditions and the old personalities, and to introduce some new blood into the body into which they desire to infuse new life. We wish the N.A. and its infuse new life. efforts well.

The Problem of Helpers

THE new restrictions on the use of petrol which will come into force a few weeks hence will provide problems for promoters of Opens. In past years it has been the custom to enlist the use of cars for transporting the various helpers round the course. The feeding, the sponges, and the drinks are weighty items in a field of 100 or so. Before motor-cars were used it was the custom for the helpers to arrive the night before, and to sleep in the open if necessary to await the riders in the morning. Lack of cars will not hamper road sport. We shall revert to the old system even though it be at some inconvenience to those who during the war are working long hours and have not the necessary leisure

to spare to make a Saturday and Sunday event of it. The help has always been forthcoming in spite of the difficulties. The R.T.T.C. might usefully consider forming a panel of helpers through their District Councils so that any club experiencing difficulty in the matter of help can appeal to the secretary for it. That in itself might create a difficulty during particular week-ends when a number of important events is being run at the same time.

Perhaps during the war feeding could be dropped, or the riders themselves make their own arrangements for feeding. In the earlier days of road trials that is what the riders did, and those were days when trials were harder, if slower, than they are to-day.

Trade Discipline

THE National Association has set up a Trade Disciplinary Committee upon which we adversely commented in the previous issue. The National Association, according to its announcement, intended to haul before its Committee any dealer guilty of a breach of trade ethics or unprofessional conduct, and we pointed out that it had no authority to do this; especially is this so in the case of a man who is not a member of the N.A. We pointed out that the existing Cycle Trade Union already had powers to deal with the matter. This Union was founded to encourage, promote and protect the cycle and motor-cycle and cycle car industry, and to safeguard the general interest of users of cycle and motor-cycle goods, and of firms and persons engaged in the wholesale and retail sides of those industries, against the opera-tions of scrupulous traders. The Union still carries on this work, but has had no occasion to exercise its disciplinary powers in recent No one wishes to support an unscrupulous trader and we are all in favour of bringing him to book. At the same time we are equally opposed by any attempt of any body to arrogate to itself the powers of a dictatorship, and to attempt to exercise control over people where they have no right of control. An unscrupulous trader can be brought to book through the process of the courts, as well as by placing him on the Stop

Dissension in a New Club

IN our issue dated January, 1942, we referred to the formation of a club for cyclists, and adversely commented upon the fact that the election could only be by a unanimous vote. After but a very period of existence a circular letter has been sent to every member of the club, in which the chairman, secretary and committee tender their resignations. Apparently the committee are objecting to the interpretation of the rules. . Many important members of the cycling industry and pastime who have applied for membership have been blackballed, and quite naturally the secretary. objects to writing frequent letters to rebuffed applicants. It is difficult to understand the position, since the committee must have had a large hand in framing the rules. We shall deal with this matter more fully next month.



MODEL RAILWAY SCENERY

for gauge "0" and gauge "00" railways. Specially designed backgrounds (36in. x 9\frac{3}{2}in.), depicting (1) Pastureland; (2) Sea Coast; (3) Mountains. 2i3 per sheet. Postage Id.

HAVE YOU

any second-hand model railway equipment in good condition—either T.T.R. "00" gauge or "0" gauge Bassett-Lowke? If so send particulars to Northampton or call at London or Manchester with details.

BARGAINS FOR GAUGE 1 AND GAUGE 2 OWNERS

We have a limited pre-war stock of Goods Brake Vans, as illustrated, suitable for either gauge 1 or gauge 2 railways.

These vehicles are excellent value for the money—the bodies being stamped out in best South Wales tinplate, lithographed in correct colours, and fitted with cast

The set complete, consists of

I G.W.R. 10-ton Brake Van. 8½ins. long.

I L.N.W.R. 10-ton Goods Brake Van, 7½ins. long.

I M.R. 10-ton Goods Brake Van, 8½ins. long.

(Postage and packing 1s, extra.)

We can also offer two of these items separately, while the supply losts, as follows:

G.W.R. 10-ton Brake Van. M.R. 10-ton Goods Brake Van. Price 51- each.

Postage (on each vehicle), 8d.

BASSETT-LOWKE LTD. NORTHAMPTON.

London: 112, High Holborn, W.C.I. Manchester: 28, Corporation St.

ELECTRADIX

FRACTIONAL H.P. MOTORS, D.C. 50 to 70 volts, enclosed 1/40 h.p., 2.506 revs, 15/2-, 50 volts shut 1/20 h.p., \$(Ab) h.p., \$(Ab) revs, 24/-, 50 volts shut 1/20 h.p., \$(K.B., 2.000 revs, 24/-, 50/70 volts shut, 1/6 h.p., \$(CYP) h. 1,500 revs, 27/6. 110 volts shut, 1/12 h.p., \$(CYP) h. 1,500 revs, 27/6. 110 volts shut, 1/2 h.p., \$(CYP) h. 1,500 revs, 26/-, 110 volts shut, 1/2 h.p., \$(CYP) h. 1,500 revs, 26/-, 110 volts shut, 1/3 h.p., \$(CYP) h. 1,500 revs, 26/-, 110 volts shut, 1/6 h.p., \$(CYP) h. 1,500 revs, 26/-, 110 volts shut, 1/6 h.p., \$(CYP) h. 1,500 revs, 26/-, 110 volts shut, 1/6 h.p., \$(CYP) h. 1,500 revs, 26/-, 110 volts shut, 1/6 h.p., \$(CYP) h. 1,500 revs, 26/-, 110 volts shut, 1/10 h.p., \$(CYP) h. 1,500 revs, 26/-, 110 volts shut, 1/10 h. 1,500 revs, 26/-, 110 volts shut, 1/10 h. 1,500 revs, 1/10 h. 200 revs, 1/10 revs, 1

75.—
ALTERNATOR.—Perm. Magnet Alternator. Hand drive, 80 volts, 25 m/a. Useful tester, 10/6.

8-WAY Lucas-Rotar. Switch boxes, 8 levers and fuses for charging, etc., 3/6. 6-way Push Button.

1. P. switches. 9/9.

flues for charging, etc., 3/6. 6-way Fush button-RAP.

RAP. Switches, 2/9.

MORSE TAPPER SIGNAL KEYS. Type B.I., 5/-.

Type M. 6/8. Type P.F., 9/6. Type I.V., 12/6.

Type B2, back contacts, 9/8.

THE CAMBRIDGE TOWNSEND BUZZER is the highest note and smallest Buzzer made, used by Government on waveneters, and has ample platinum contacts. Ideal for key work, 10-0ther Buzzers: Practice bakelite-cased, 3/6.

Square brass-cased Buzzer, 4/6. Heavy type bakelite cased, 5/6. Few D11 Buzzers, multivinidings, no contacts, 5/6.

bakelite cased, 5/6. Few D1!! finances, multi-windings, no contacts, 5/6.
DICTAPRONE SOUND AMPLIFIERS and horn for loud use with buzzers, 7/6.
MORSE RECORDERS for home training. Seriec model grams drive, Morses direct on paper tape with dead key fitted, £3/10/s. G.P.O. transmitting Recorders, £10. Both Ex W.D. cost dooble. A.C.D.C. MAINS MAGNETS, 2 wound poles, 110 or 220 volts, 5/6. Small 12-volt solenoids, 2ln. x jin. planger, 6/6.

220 volts, 5/6. Small 12-volt solenoids, 2li or 4 in. planger, 6/6. Scott tripod, 5 lenses. 12ms. long, 6/3. Celling Roses, with struit connectors, 6/4 doz. Pocket Chinical Thermometers, in metal case, 2/6.

E LECTRADIX RADIOS
19, Broughton Street,
Queenstown Road, London, S.W.8

Telephone: Macaulay 2159

HEGHT



The Challoner Company regret that owing to scrious lack of supplies of certain important ingredients, we cannot for the time being guarantee supplies of our FAMOUS

Beight Improvement TABLETS

We hope this is only a state of temporary state of affairs, and it will be a wise precaution to keep our address for future reference. Watch for future announcements in this journal.

THE CHALLONER CO., DEPT. F81, HYDE HEATH - AMERSHAM - BUCKS



KLAXON CAPACITOR



Supplies are getting short and many normal lines are out of stock. We can still provide much, however, to help the home craftsman, and you should write about your needs to Hobbies Ltd. (Dept. 70), Dereham, Norfolk, or call at one of their Branches in London, Glasgow, Manchester, Sheffield, Leeds, Hull and Birmingham.



SIR WM. BURNETT & CO. (CHEMICALS) LTD. Gt. West Rd., Isleworth, Middx. Hounslow 0476

JUBILEE WORM DRIVE



The long-life clip with the ever-tight grip

The Best Known

Radiator Joints, Air, Oil and Water Hose Joints We guarantee a

Tight Joint L. ROBINSON & Co.

25, London Chambers, GILLINGHAM, KENT



BE MANLY

BE MANLY
I positively GUARANTEE to
give you Bobust Health,
Doubled Strength and 10-25'
more muscle in 30 days or
return your money in full.
The famous STEBBING 4-in-I
Course consists of four great
courses in one, yet costs only
5/- post free. It has been
proved (1) The most effective
HEALTH and ENERGY system ever devised; (2) It quickly builds NORMAL WEIGHT
and VIRILE MANGOD;
(3) It develope a Strong Will,
rigid SELF-CONTROL; and
(4) It includes an amazing
SUCCESS and PERSONAL
MAGNETISM course.
Complete Course 5/No extras, no appliance to
supporter.

No extras, no appliance purchase.

LIONEL STEBBING, STEBBING INSTITUTE, Dept. A.S., 28, Dean Road, London, N.W.2



Easily made from our cast-ings, from 15/- per Set J. HALLAM & SON, Upton, Poole, Dorset.

MINIATURE PETROL ENGINES for Aeroplanes and Speed Boats, I to 60 c.c. Send 4d, for particulars.

This space will be used to advertise the 'ADEPT' LATHES and SHAPERS in the happier times coming, when we hope to be able to give more prompt deliveries. Mean-time we would assure all our friends that we are making strenuous en-deavours to give deliveries of the orders we have on hand and ask their kind indulgence.

When replying to Advertisers, please mention "Practical Mechanics"

HIGHSTONE UTILITIES

CRYSTAL SETS. Our latest Model is a CRISTAL SETS Our latest model is a REAL RADIO REDEIVER and is fitted with a PERMANENT CRYSTAL DETECTOR. WHY NOT HAVE A SET IN YOUR OWN ROOM OR AS A STAND-BY ?—9/6, post 3d.

DETECTORS 2/6, post 3d.

HEADPHOMES, for use with the above, 10/6, 12/6, or reconditioned 'phones 7/6 and 8/6 per pair.

BELL TRANSFORMERS



MORSE

Practise on a regulation size Tapping Key. Our heavy brass model is mounted on a wooden base, has an adjustable gap and nickel contacts. Key is wired-to-work buzzer or flash lamp by using a 41-volt tattery or the transformer illustrated above. BRASS KEY 6/9, Chromium-Plated 7/6. W.O. Model with heavy brass bar and the addition of a front bfacket 9/6. Chromium-Plated 10/6. The above keys are supplied to the Bervices for Morse instruction. Slightly smaller Key 5/-. Jumior Key, mounted on a backlite base together with a buzzer, flash himp but of the consists of a heavy key mounted on a large polished board together with a buzzer, flash himp but of the control of the consists of a heavy key mounted on a large polished board together with a buzzer, flash himp but of the control of the consists of a heavy key mounted on a large high control of the consists of a heavy key mounted on a large high control of the consists of a heavy key mounted on a large high consists of a heavy key mounted on a large flash with a buzzer, flash himp but of the consists of a heavy key mounted on a large flash with a buzzer, flash himp but of the consists of a heavy key mounted on a large flash with a buzzer, flash himp but of the consists of a heavy key mounted on a large flash with a buzzer flash himp but of the consists of a heavy key mounted of the consists of a heavy key mounted on a large flash with a buzzer flash himp but of the consists of a heavy key mounted on a large flash with a buzzer flash himp but of the consists of the c



MICROPHONES

Just the thing for impromptu concerts, room to room com-munication, etc. Bakelite table model 6/9. Suspension type as Illustrated 8/6. Post 6d. Instructions included.

BUZZERS. No. 2.
Square single coil model 2/6,
No. 3 HEAVY DUTY, double coil, 4/9.

GENERATORS, triple magnet P.O. type, can either be turned by hand (handle not supplied) or pulley fitted and power driven. Gives 70-90 volts, can be used for ringing bells, lighting bulbs, or as a shocking coil, 3/6, post 8d.

STRONG MAGNETS, 9d. each, post 4d.

ASK FOR OUR NEW LIST B.P. OF USEFUL ELECTRICAL ACCESSORIES. Money refunded it net completely satisfied. Letters only. Please include postage, any excess will be refunded. HIGHSTONE UTILITIES

58 New Wanstead, LONDON, E.11

SPECIAL OFFER

A SAMPLE PARCEL CONTAINING MANY USEFUL PIECES OF

CHEMICAL APPARATUS

A WIDE RANGE OF
EQUIPMENT AND REAGENTS
For Experiments at Home
can be chosen from our
PRICE LIST
FREE ON APPLICATION BECK (Scientific Dept. A), 60, High St., Stoke Newington, London. N.16



Club Members Back
NELSON WHEELERS have welcomed back to
membership T. Crowther, who has been riding
for the Derbyshire Road Club, and W. O. Jackson,
holder of Lancashire Road Club 50-mile competition
record.

Well-known Tourer's Death
ABRAHAM WREN RUMNEY, one of the most
notable figures in the history of cycle touring,
has died. He had toured in various parts of Europe and
the Middle East.

A Promising Youngster
C. F. VALENTINE, Southgate C.C., is a youngster to be watched. Already he has figured prominently in time trials in the London area.

THE annual Clarion Meet was held at Leicester at Easter. It was the 47th of the series.

Diamond Jubilee

To mark its diamond jubilee. University C.C. is staging three open events this season.

Crack Riders Join Up SEVEN of the crack riders who made up the formidable array of hilf-climbers in the Barnet. C.C. have joined up.

Anfield B.C.

THE president of the Anfield B.C., H. Green, attended each of the club's 1941 fixtures. Over 150 Anfielders are now serving with H.M. forces.

Club Members in R.A.F.

HARRY HIGH, former hon. treasurer of the Steelopolis C.C., and G. F. Clark, North Worcester Road Club, are both in the same R.A.F. squadron in the Near East.

Cyclists in Middle East

GEORGE NIGHTINGALE, Charlotteville C.C., winner of many open events and one of the country's fastest 25-milers, is with the Middle East Forces, and has met other cyclists, including a clubmate (H. Burdock) and N. Heathcote and W. Carvey (Swindon Wheelers).

Jimmy Purves Missing
JIMMY PURVES, well-known Vegetarian C.C.
Middle East, is again starred as missing. Six months ago he was "captured." by Vichy French in Syria and subsequently released.

Manchester N.C.U.

H. S. ANDERSON has been elected chairman of the N.C.U. Manchester Centre for the 16th consecutive year.

Essex N.C.U. Secretary

D. W. BRUNWIN, Brentwood Wheelers, has taken over the secretaryship of the N.C.U. Essex

South London Road Club
THE old-standing 13th Wheelers C.C., has changed its name to the South London Road Club.

Committeeman for 25 Years

PERCY BRAZENDALE has served on the committee of the C.T.C. Liverpool District Association for 25 years

Prisoner of War

HARRY WILKINSON, Oldham CenturyRoad Club, is a prisoner of war in

Bradford Club Carries On
PENNINE C.C. (Bradford) is still carrying
on although 40 of its members are serving
with H.M. Forces.

Scottish Open Events
WEST of Scotland T.T.A. and the MidScotland T.T.A. plan 27 open events

Lanark R.C. Disbands
THE famous Lanarkshire Roads Club has
disbanded for duration.

Cyclists Safe in Far East NEWS has been received that H. Burgess, Bronte Wheelers, and B. Williamson, Pennine C.C., are safe after troublesome times in the Far East.

Clarion Member Missing

J. DENHAM, Southampton centre of the Clarion, an observer in the R.A.F., has been posted as "missing" in the Near East.

Liverpool Association Time Trials

RUMOURS that the Liverpool Association will not be staging time trials this year can now be disregarded.

Paragrams

Comforts for the Forces

ANFIELD B.C. members have spent £42 on parcels of comforts for serving members.

Southgate C.C. Club Events
SOUTHGATE Cycling Club have reduced entry
fees to club events from 2s. 6d. to 1s. and abolished
medals and prizes for duration. All winning rides will
be certified.

Ilford R.C. Carrying On.
ALTHOUGH their active membership has been greatly decreased, Ilford Road Chib are determined to carry on.

C.C. Attached to Fleet Air Arm

DUNDEE and District T.T.A. have been notified
of a new club in their area. It is attached to the
Fleet Air Arm!

Prisoner of War

DAVE BREWSTER, Lochee member of the C.T.C.,
is known to be a prisoner of war in Italy. He was
"missing" for months.

Vice-President of Priory Wheelers

CAPT. L. D. GAMMANS, M.P., has accepted vicepresidency of the Priory Wheelers.

Cyclist Boxer
GEORGE LEM, Steelopolis C.C., who is with the
Royal Artillery in Scotland, won the Highland
Division light-heavy-weight boxing championship.

Clubman in B.D.S.

ENTHUSIASTIC member of the Glamorgan Road
Club, Lt. G. A. Gwilliam now serves in the Royal
Engineer Bomb Disposal Squad.

Cyclist Has a Memorial
A GLASGOW A.R.P. cyclist messenger, Neil Leitch,
who lost his life during a blitz on Clydeside,
recently had a memorial erected to his memory. Sir
Patrick Dollan unveiled the memorial.

Still a Shilling
REPRESENTATIVES of the 21,000 cyclists and hikers in the Scottish Y.H.A., meeting in Edinburgh, decided to keep the one shilling per night fee. St. John Catchpool, secretary of the Y.H.A. of England and Wales, was present.

Films for Publicity

THE youth hostels movements are using films for publicity to a greater extent than formerly. Two colour films of Scots hostels events in 1941, and of tours in the Lake District and the Trossachs, have just been released.

Police Watching Norwich Cyclists

SPECIALLY detailed police have been set to watch
for cycling offenders at Norwich. This has resulted
in the number of accidents being reduced by 50 per
cent., according to a report given by the Chief Constable.

Hostels Hunts

CYCLISTS in Lanarkshire are holding organised "Hostels Hunts" to add to the number of youth hostels in Scotland. They scour the countryside in search of empty buildings which might make good hostels.

American Soldiers Buy British
MEMBERS of the American Forces at present in
the British Isles are buying British bicycles.
They are attracted by the speedy lines and easy running
of machines made in Britain.

No Lights in Moonlight

AT a Home Counties court recently, two cyclists told the magistrates that they rode their machines without lights early one morning because the moon was

Touring in the North

TOURING in the North of Scotland is now possible again. The Government has lifted the ban on travelling in much of the area north and north-west of

Bicycle Tyres in Black Market

EIRE has a black market in bicycle tyres. According
to a Dublin report, £5 has been charged for a 9s.
cover.

New Hostel Opened A NEW youth hostel was opened in time for Easter at Tun House, Whitwell, Hertfordshire.

Awkward Corner on End-to-End

 $A^{\rm N}$ awkward corner at Dunblane, on the End-to-End route, has been removed by the making of a new bridge and approach roads.

Cycling Poachers

EAST Anglian magistrates have warned cycling poachers that they are being watched, and will be severely dealt with in future.

Devon Inn Damaged

THE Old Ship Tavern, at Bideford, Devon, which figured in "Westward Ho," has been damaged by fire. The inn is well known to tourists.

Highland Hostels Available!

EVERY effort is being made to reopen the youth hostels at Ullapool, Achiltibuie, and Badbea, in the North-west Highlands, in time for summer.

Society of Cycling Antiquarians
THE suggestion has been made that a Society of
Cycling Antiquarians, to cater for people
interested in old bicycles, should be founded.

Sussex Acres for State
A BOUT a thousand acres of woodland at Goodwood, in Sussex, have been left to the nation by Sir Francis D'Arcy Cooper, chairman of Lever Bros.

Cyclists Run "Brains Trust"

EARLY in April Scottish cyclists ran the first session of a "Brains Trust" in Glasgow, in which a team representing various cycling interests answered questions by an audience of wheelmen.

By-passes Only Partial Solution
SPEAKING at Edinburgh last month, Mr. W. A.
Macartney, Burgh Engineer, said that by-passes
were useful, but only a partial solution of the congestion
problem, although cheaper in effect than the widening
of roadways in densely-populated areas.

Cumnock Rally News

THERE is to be one speaker only at this year's Cumnock Rally. Other arrangements, including camping fees, are to stand as in past years. Already national and local trade interests have donated prizes.

Soviet Soldier Cyclists

THE bicycle is playing a great part in the war on the Eastern Front. All Russian machine-gunners, tank busters, automatic riflemen and nurses, must know to ride a bicycle, according to a recent order. In Moscow, the Committee for Physical Culture has begun to train special cyclist groups. For summer campaigning, cyclists are to replace the mobile ski units.

New Hostels Handbook

THE 1942 edition of the handbook of the Youth
Hostels Association of England and Wales contains full details of some 170 youth hostels at present
open. There are also special items dealing with wartime travel, while the cover is in itself an invitation to

cycle.
Copies are obtainable from the Y.H.A., 16, Meadow Way, Welwyn Garden City, Hertfordshire.

Scots Girl Weds

NAN MUIR, the leading Scots time trialist in pre-war days, was married recently to Bob Charles, who is serving in the Royal Navy. The new Mrs. Charles clocked the fastest 25 ever done on the road by a Scots girl just before the war. Both Mr. and Mrs. Charles are members of Thornliebank (Glasgow) Clarion C.C.



A quaint corner of Dartmouth, South Devon.

Around the Wheelworld

By ICARUS

In Honour of the Editor

A LUNCHEON was given by a number of the older members of the Bath Road Club at a West End restaurant recently in honour of the services of the Editor of this journal, Mr. F. J. Camm. Those present included the founder member, W. G. James, Percy Beardwood, J. Dudley Daymond, S. M. Vanheems, J. Callway, E. Coles-Webb, J. Westaway, T. E. Osborne, W. Hinds, A. H. Bentley, C. A. (Bath Road) Smith, Reggie West, J. E. Rawlinson, Frank Smith and H. Frost. Of these, no fewer than four were ex-editors of the Bath Road News, the oldestablished journal of the Bath Road Club, which in recent months has been made even which in recent months has been made even more famous by its past editor, who was the guest of honour on this occasion. W. G. James is the only living founder member of the club who was present at that historic meeting at the New Inn, Ham Common, in 1886. Daymond, Vanheems, W. G. James and Beardwood are vice-presidents; while the famous C. A. (Bath Road) Smith, who did so much for the Bath Road Club, and founded and edited the Bath Road News, is the first and edited the Bath Road News, is the first and only hon, life member of the club, whose rules were specially changed in order that the honour might be conferred upon him. He was President for many years. Past editors present were: S. M. Vanheems, T. E. Osborne, C. A. Smith and Frank Smith. No fewer them 14 speckers and significant in the second of the s fewer than 14 speakers paid tribute to the guest of honour.

Arising out of this luncheon was an interesting suggestion, of which more later.

The Charlotteville " 50 " ONE of the most attractive and representative entries for many years rewarded the promoters of the classic Charlotteville "50" which was run off on the Bath Road course on Easter Sunday. Of the starters no fewer than 10 had accomplished 2 hrs. 10 min. over the course, and 22 clubs had teams riding. The conditions were not ideal and the going was hard. This is apparent from the fact that only 14 of the 85 starters beat evens to the turn. The event was noteworthy for the number of punc-Palmer, for example, had three each, and last year's winner, L. Thorpe, also had three. Pope had one, Pape had one, and Roberts two. Fleming was afflicted with a slow puncture, but changed machines.

The win at 2 hrs. 14 min. 33 sec. by E. Gale, of the Leamington C. and A.C., provided a surprise for all At the turn he was in fifth place, but on the return journey he was almost a minute faster than any other rider, while Doody, his club mate, went up from 11th place at the turn to sixth at the finish. The Leamington club had a lead of 5 min. over Ealing Manor in the team race. Fastest to the turn race. Fastest to the was Fleming, at I hr. 10 min. 5

sec., Pape beingsecond at I hr. II min. 24 sec. Eachofthese punctured

Gorman was third on the return journey. at the turn at I hr. II min: 41 sec., while Roberts was fourth at 1 hr. 12 min. Gorman picked up three minutes on Fleming on the way home and thus ran into second place way nome and thus fan into second place at 2 hr. 15 min. 44 sec., with Fleming third at 2 hr. 16 min. 51 sec. Vic. Jenner, of the Charlotteville, did not start owing to a cold. Unfortunately, Paul's entry was received too late. Twenty-seven did not finish, and there were 15 non-starters. The Leamington C. and A.C. (Gale, Doody, Sargisson) won the team race at 6 hr. 54 min. 50 sec.; Ealing Manor was second at 6 hr. 59 min. 44 sec., and Addiscombe third at 7 hr. 6 min. 48 sec.

Herne Hill Track

WE understand that Herne Hill Track has been leased by the N.C.U. for a period of 21 years from the owners, Dulwich College.

New N.C.U. Judge

JACK SIBBET has been appointed as N.C.U. judge. This old member of the Manchester Wheelers, so closely associated with the Fallowfield meetings and now a veteran, still maintains his keen interest in Fifteen or so years are Sibbet the pastime. Fifteen or so years ago Sibbet was famous as a competitor on the track, and he has raced all over the world. With Ernie Chambers he competed in tandem events, and the pair were national champions on six occasions between 1928 and 1937. He was N.C.U. five-miles champion in 1922, sprint champion in 1925, and also in 1931 and 1932.

The Cycle Engineers' Institute

T is not generally known that a trade association known as the Cycle Engineers Institute existed many years ago and it did a vast amount of research work in connection with the bicycle. It later became the Institution of Automobile Engineers.

In spite of the investigation into bicycle design, which had been made not only by trade associations but by such authorities as the late Paul Renouf, and particularly by Prof. Sharpe, who wrote the standard book on the subject, it is surprising that there are still many defects in bicycle design. No one has yet foiled the cycle thief by means of a device incorporated in the bicycle itself. We are still using antiquated cone bearings, which are screwed on to a spindle, and cannot possibly be accurate. My colleague, C. A. Smith, has already drawn attention to defects in chain-wheel design. After the war, however, I am quite certain that there will be some really high-grade bicycles made irrespective of price, which will break away from the traditional assembly of standard parts which comprises many of our modern machines; especially should annular bearings be used. I know that experimental work is proceeding along these lines. The bicycle in later years has always made its appeal on the question of price, but I believe there is a large potential market for a machine which is not made down to a price, but made up to a standard of quality. I am not decrying the mass-produced bicycle as distinct from the bash-produced bicycle, or the cash-produced bicycle. are all good value for the money. I think it is wrong, however, to presume that everyone who wants to ride a bicycle wants to spend the smallest possible sum in purchasing it. This cannot be true, otherwise expensive watches would not be made, nor expensive motor-cars, nor expensive clothes or

I hope the trade are thinking along these lines, too, because it is absurd to presume that bicycles have reached finality in design and that there is no room for further improvement.

A MINISTRY OF SUPPLY Order will soon make it impossible for cyclists to obtain oil in tins, and the County Chemical Company point out that this Order will affect the supply of their well-known tins of Nonclog Oil with spout. Oil will be supplied in future in one of two ways, either from the agents in bulk, or in bottles, so that every cyclist should preserve his present oil tin, and have it re-filled from time to time.

Dynamo Lighting

ONE of my readers, Mr. P. Colborne, of Swindon, in a letter, replies to Frank Urry's criticism of dynamo lighting. This reader says that the weight of dynamo at present in use is about 1½ lb., which compares with 1½ lb. of a good quality long-life battery lamp. Permanent fixture gets rid of rattles; with a battery lamp, rattles and vibration are fatal both to lamp and battery. The battery lamp incorporates at least three contacts or more if a dimming switch is used. pressure is 3 volts, which is insufficient to overcome a high resistance caused by bad contact, corrosion or rust. The dynamo of 6 or 8 volts has all contacts of the terminal type if the two-wire system is used. Dynamo drag can be reduced by fitting a large size pulley or a ring on the existing pulley. Such a ring riveted to the pulley and carrying a small section of rubber tyre has been found quite satisfactory, and the light emitted is only slightly reduced at 10 miles per hour for half the drag. It is suggested that a dimming switch fitted to the handlebar should be useful to fast night riders.



couple of delays, which was higher than the average over many years, due to the abnormal amount of broken glass, on the roads. Now, this combination of utility and pleasure riding has never been, in my opinion, fully exploited, nor is it likely to be so long as the trade and the rider is content to say, in effect, "that bicycle is good enough for the workman." If we want cycling to prosper them we must aim at selling the best a man can afford, and so give him a chance to enjoy this mode of travel. There will always be utilitarians whose interest in cycling will be confined to convenience; the folk who, having used their machines for six days a week, do not want to see them again until Monday morning. I have no quarrel with them; they are good customers to the trade within their limits, but, lack, the "wanderlust" that is in the make-up of most people, but too often lies dormant for I ack of opportunity, or advice, to indulge it. Give this type the right bicycle, fitting snugly to the needs of the buyer, point the way to make fuller use of it than the limitations of the home and work journey, and you have done a good deal for cycling.

Glancing Backward

SUCH is the idea I have on the question of cycle expansion after the war, when for a certainty we shall all be poorer, and the need for cheap transport will be greater than ever. When cycling started to attract the public we sold the pastime with the machine. No one bought a bicycle or tricycle unless they wanted to ride and tour. Slowly, as we came closer to manufacturing perfection, the bicycle became cheaper and

Etimund Crane (Hercules) that he realised this soon after the close of the last war and built accordingly. To him more than any other single man we owe the increase in the number of riders from a trifle over three millions in 1921 to well over ten millions in 1930. He taught a fifth of the population of these islands the convenience and economy of cycling; now we ought to go a step farther and teach the cycling and non-cycling populace the pleasure and economy of cycling, and I think it can be done if the pleasure part—without detriment to convenience, indeed with the addition of comfort and ease—is wedded to the propagation of a desire to buy the very best one can afford.

Make the Best of It

Make the Best of It

AND now let us remember that April is here and all the long days are ahead. They will be busily occupied by most of us and our leisure hours will be few and far between; but there will be some, when we can perch ourselves on a saddle and go and look at the ever-changing countryside, as the beneficent hand of the seasons soothes the rolling shires. Some of us may get a few days' release, when a cruising journey on a bicycle is not only a perfection of freedom in itself, but gives a vision of the glorious land for which we are righting and working. These short retreats from the noise and grind of the daily task provide a refreshment far more beneficial, in my opinion, than the unsatisfying restfulness of inertia with its boring tendency to grumble at the last meal and speculate on the next. Take your luck in your hands and, if you can persuade one, a friend of like mind, the small adventures of food and accommodation can be overcome. Carry iron rations in case of need, but I do not think you will need them, for my experience on winter rides has been one of pleasant surprise that so many of the old houses of call are doing so excellently for the casual wanderer. You may not be able to travel far, or leave your trail over new country, but every one of us lives within easy distance of open country where the winds blow freely and the great waves of sunshine paint a gigantic landscape. The very thought of these chances to come make me keen to taste once more the freedom of the road that for ever calls the wanderer over the next hill to a harbourage for the night, when the sunset is playing a colour symphosis of end a glorious day.

Take Care of Tyres

Take Care of Tyres

A GAIN let me issue a note of warning in reference to the supply of tyres. They will be short, and possibly of one type only. There may still be time for you to obtain replacements of your favourite cover, and I advise you to act accordingly. I do not think there

WAYSIDE THOUGHTS

By F. J. URRY

The Disinterested Attitude

The Disinterested Attitude

THERE seems to be a tendency at home to consider that the utility cyclist does not need what is called a high-class machine for his daily pergrinations. The standard pattern will do the job for him, and that's that, and there is no reason to consider the matter further. Probably this notion has arisen to some extent because the war output of bicycles is likely to be confined to the utility type of machine, with most of the specialities like speed-gears, light tyres, the best saddles, the best brakes—that go to equip the high-class bicycle—withdrawn from the market. But that reason is not wholly true, because it has been recently said that the standard bicycle is 'the survival of the fittest' for the daily journey, as no man would dream of going to work in a factory attired, say, in holiday costume. But I think such an analogy is false, because the bicycle does not go to work: it merely performs the office of helping to transport the rider more swiftly than walking, more cheaply than any other form of travel. One might just as readily say of the motorist who drives to work that he would be wise to do so in the cheapest type of car he could buy. It is further said by the retail trader that the utility cyclist is the easiest customer to serve; and I've no doubt that is true, for the simple reason that, unfortunately, many dealers take the line of least resistance in selling the article, and do not realise they are, or should be—selling something of far greater importance—cycling. Many retailers do not like the racing man, with his numerous fads and fancies, his untutored criticisms, and his ever-changing interest in changing fashions; and I admit he is frequently a nuisance to the busy man, for often he has invested himself with an importance which only a mirror can reflect. Yet I think most traders know how to deal with this type; and, in any case, he is not numerous.

The Ideal Combination

The Ideal Combination

I RAISE this question of the standard bicycle for theutility rider now because I do not want the facts
as recited above lost sight of when peace returns, and
we can once more buy the best, and so give ourselves
the fullest sense of comfort in cycling. I am a utility
rider as well as a pleasure cyclist, and have daily ridden
to work and home again for more than 45 years. My
daily mileage is just over 15, and my annual total,
including pleasure cycling, between eight and nine
thousand, of which over three thousand is city travel.
I ride the best bicycle I can buy and thoroughly enjoy
my daily journeys, because they give me the freshest
airs blowing and keep me fit. I enjoy these daily
journeys because I do them so easily aboard bicycles
that represent the very best the factories can make,
and the fitness they acquire in me makes pleasure riding
a still greater joy. My roadside troubles are wholly
concerned with punctures, and in 1941 amounted to a


the number of riders increased. Then Dunlop with his tyre invention brought comfort and ease to the game, the free-wheel made attraction greater and brought the rim brake, then speed gears, and the end of cycle design advance almost seemed in sight with the rise of the motor-car and motor-cycle. For a few years the bicycle was neglected; everyone in the trade thought its day had passed. A few folk still retained faith that so simple and healthy a means of travel could not die. But the use of the bicycle for both utility and pleasure was definitely switched over to the working classes, and we owe it to the forensic ability of Sir

is any risk of cycle tyres going out of manufacture, but those of us who have known the comfortable value of the best and lightest makes do not want to be standardised in this matter of equipment if we can avoid it. The other obvious thing is to care for the tyres now in use. Frankly, I admit tyres have never troubled me. When a cover has shown signs of wear or a cut has developed into a slight bulge, then a new one replaced it; but now I am looking for the weak spots and attending to their early repair before they get into the wreckage stage, not as a matter of economy, but for the reasons already given.



For greater confidence and safety in all emergencies -





FERODO LIMITED . CHAPEL - EN - LE - FRITH

Cycle Tyre Economy

Rubber is a vital munition of war. Now that supplies are limited every cyclist is asked to exercise great care to avoid undue tyre wear.



INFLATION



Cycle tyres should be inflated hard. " If this recommendation is adopted tread wear is reduced to a minimum. The tyre tasts longer, costs voil less per mile and the country saves rubber.

Slow Punctures

Punctures however small should be repaired immediately, otherwise even though the punctured tyre is inflated before each journey, falling pressure will gradually bring about casing fatigue and subsequent failure.

Valve Rubber

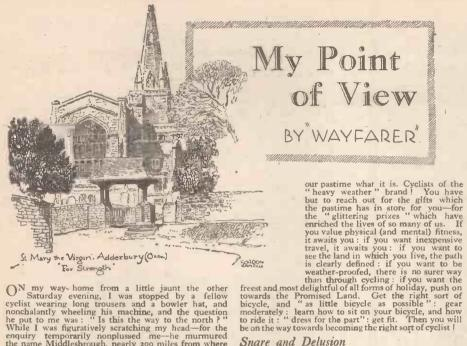
This does not last indefinitely and should, theretore, be tested with a view to replacement if pressure is being lost.

DUNLOP CYCLE TYRES

last longer

★ Make them last longer still and so save even more rubber

2H/303



ON my way home from a little jaunt the other Saturday evening, I was stopped by a fellow cyclist wearing long trousers and a bowler hat, and nonchalantly wheeling his machine, and the question he put to me was: "Is this the way to the north?" While I was figuratively scratching my head—for the enquiry temporarily nonplussed me—he murmured the name Middlesbrough, nearly 200 miles from where we stood. Then—without going into too much detail!—I assured him that he was travelling in the right direction. It is to be hoped that he has reached his destination by now. Had time permitted, I would have liked to ask why he was off to Middlesbrough, and in that garb, and at that time of night.

Ageing Rapidly

ON a recent half-day jaunt, when I paused for tea at a familiar house of call in Shropshire, the caterer's small daughter admitted me, and then went through to the kitchen department to announce my presence, which was done in these terms: "Mummie! It's that very old man!" I seem to be ageing rapidly, it being only six months since I was referred to, at a Berkshire guest-house, as "the old gentleman." Well, V.O.M. or O.G.—you can pick where you like!—I am still able to cycle my century, or walk my 20 miles, in a day.

"Heavy Weather"

WHAT "heavy weather" many cyclists make of the greatest of road games, to be sure! They seem ome to do everything in the hardest possible way. I make bold to assert that a majority of bicycle-owners are still using over-large and unduly heavy mounts, accompanied by excessive gears—despite the gallons of ink which have been ladled out on these topics within the last few years. I also make bold to say that the same majority have never bothered in the least to find and adopt the most effective position, nor have they tried to get fit. It may further be said that thousands of bicycle-owners—again perhaps a majority—are not interested in "dressing for the part."

I speak from intimate experience of these things, because I have been "through the mill." In my time I have used over-large and unduly heavy bicycles: I have been "through the mill." In my time I have used over-large and unduly heavy bicycles: I have pushed excessive gears: I have sat awkwardly on bicycles: I have clothed myself unsuitably. Thank heaven, I have "turned from the error of my ways." I have lived up to the gospel of "as little bicycle as possible," which I adopted many years ago, my frame-height now being some 6ins. shorter than in the days of long ago, while at least a third of the weight has been cut out. About 20 years ago I adopted, as standard (and as "the only wear"), a gear of 63½, and I remain faithful to it; and I have an idea that I do know how to sit on a bicycle. In the matter of clothing the greatest possible advance has been made. At one time I could not stand hot weather for cycling, but now I revel in it, and this is mainly because I am "dressed for the part." Shorts are a tremendous advance on plus-fours: an open-neck shirt is a delight: a very light jacket aids and abets the process of standing up to blazing sunshine. It is partly because of the sane clothing policy now followed that the last few years have seen me at my best in such hot weather as has been vouchsafed to us. Discomfort has vanished, and I get

Snare and Delusion

HENCEFORTH I am going to be extremely suspicious of people who prate about the quietude of the countryside. I have been kept awake at night by the "musical" performances of the gentle corncrake: I have been disturbed in the early morning by the vociferousness of poultry and cows, and by the crashing together of milk-churns: and now this happened: I cycled away to a farm at the back of beyond, achieving a delightful 83 miles in the process of getting there. The farm lies at the end of a cul de sac (pudding-bag lane, they call it in the city where I dwell), in a village remote from what we term "civilization." Hitherto, I have gone to bed there in a deadly but most acceptable silence, but on the occasion of which I write I stayed awake for half the right—quite unintentionally, of course—listening to the passage of aircraft overhead. How I longed for the relative peace and quietness of the vast industrial centre in which I live!

So people who now talk to me about the peaceful charm of the countryside had better beware!

That " Travet" Talk

That "Travel" Talk

AT last a common-sense word has been spoken in connection with all the loose talk which has been going on in high places in discouragement of "travel," and it was Mr. Noel Baker, Parliamentary Secretary, Ministry of War Transport, who said it. After dwelling on the difficulties confronting public transport, owing to war conditions, he expressed the hope that people would avoid long railway journeys, and spend their holidays "either in the neighbourhood of their homes or in walking or cycling," a view which we feel bound to commend. Meanwhile, Mr. Baker's parliamentary master, Lord Leathers, has spoken in the usual vague terms against "travel," particularly at Easter, and one of our contributors, who admits that he has little respect for people in elevated positions, wrote the Minister a frank letter on the subject, pointing out that he, himself, "travelled" to the extent of thousands of miles every year, that he intended to "travel" as much as possible at Easter, that he had not been in a railway train formonths, that he kept out of trams and buses as much as possible, and that, as far as he could, he went everywhere per bicycle. Lord Leathers sent back the "soft answer which turneth away wrath," saying that he hoped his exhortation to people not to travel at Easter would not be interpreted as a request to cyclists to refrain from using their machines, as he "would certainly not wish to discourage this form of healthy exercise." Further, he "appreciated that people who used bicycles rather than buses and trams were acting in the public interest." So now, perhaps, folks in authority will say exactly what they mean when speaking of "travel."

No Need for Alarm

No Need for Alarm

SOME cyclists still show a great deal of concern because, on waking up in the morning after a day's ride, they are liable to feel stiff and sluggish. We do not believe that there is the slightest need for alarm, and we happen to number among our acquaint-ances cyclists of very long and intense experience who always "suffer" in this way, and they are quite unconcerned about it. No doubt the stiffness which follows a strenuous day in the saddle can be neutralised to some extent by indulgence in a sharp walk before going to bed, a change of exercise being notoriously as good as, if not better than, a rest; and a before-breakfast tramp in the morning is also a good investment. When this stiffness occurs during a tour, the real cure is "a hair of the dog which bit you"; in other words, the stiffness which follows cycling can be disposed of by more cycling! It will be found that, soon after the journey has heen resumed, the aches and pains have disappeared and one is conscious of a growing feeling of fitness. So that, as we have said, there is no need for alarm because of morning lassitude. Enquiry of sportsmen of other types will reveal that they, too, have their aches and pains after a strenuous game—but nobody apparently suggests (as is done with cyclists) that they are "overdoing it"!

Notes of a Highwayman By LEONARD ELLIS

Hoax and History

IN these days of devastated buildings it is queer to realise that in the past one or two misguided people have spent much money and even more effort in manufacturing "ruins." On the very summit of Mow Cop, in Cheshire, and visible for miles around, is an imposing ruin that stands to-day substantially as it was built by one Randle Wilbraham, of Rode Hall, in the eighteenth century. To be charitable he may have had a good reason for his freakish action—perhaps altruistically he was providing a shelter for those who followed him to admire the views he must have loved so well. And it is certainly true that there are times when a shelter on the summit of Mow Cop is highly desirable. It must be admitted that sightseers make good use of his ruin and the unglazed windows are in great demand.

History is also here, as on this spot Primitive Methodism was born. Here in 1807 the first English Camp meeting, convened by Hugh Bourne, a Stoke wheelwright, was held. The Methodists remember the birthplace of their religion and in 1937 ten thousand of them congregated on Mow Cop, and held a service to mark the acquisition of the height by the National Trust. Scattered around are numerous freaks in stone, one looking very much like a map of Scotland in profile.

Cheshire's Glories

Cheshire's Glories

Cheshire's Glories

ONLY two miles away as the crow flies, but longer and more arduous as the cyclist usually travels, is Little Moreton Hall, or Moreton Old Hall as it is popularly called, one of the chief glories of Cheshire. This is said to be one of the most beautiful examples of Elizabethan black and white architecture in the country. It is complete with moat and bridge and is open to the public on set days. I have not seen the old place since the war began and often wonder how much survived a disastrous fire that occurred some little time ago. Cheshire is, of course, famous for its "magnie" architecture and Moreton is by no means an isolated example. Not many miles distant is Gawsworth, where there is a splendid fifteenth-century vicarage and fine old Hall. At Lower Peover, in the same country, there is a church built partly in the black and white style. The

county town of Chester provides many fine examples among which God's Providence House is world-famous. This dates back from the seventeenth century and is elaborately carved all over its black oak beams. Two other houses in Chester are Bishop Lloyd's House, and the Bear and Billet Inn.



A curious rock on Mow Cop

PERCIVAL MARSHALL & CO. (ASSOCIATED WITH ELECTRICAL PRESS LTD.) imited

The "MODEL ENGINEER"

OUR PRESENT supplies of the "Model Engineer" to newsagents and booksellers cover regular orders as in August, 1941.

A READER who had a standing order placed with an agent in August, 1941, should still be able to obtain his copy.

IF YOU HAVE difficulty in obtaining your copy regularly, write to us. We may be able to help you, but we cannot accept new direct subscriptions. Every available copy of the "Model Engineer" is allocated,

OUR AGENTS are facing immense difficulties. Do not change your supplier unless you are forced o do so by moving into a new district.

Cordwallis Works

• Maidenhead •

Berks.

THE WORLD FAMOUS-

"KING'S ENGLISH" DICTIONARY

* SPECIAL OFFER

FOR ONE MONTH

30/- DICTIONARY FOR 25/-

TO READERS OF "PRACTICAL MECHANICS"
THE BEST ONE VOLUME DICTIONARY

Thoroughly Revised and Upto-Date.

HISTORY OF LITERATURE.
MAPS. WORLD HISTORY.

Many New and Important Features.

INTRODUCTION by the Rev. Dr. C. A. ALINGTON, former-

ly Headmaster of Eton.
DICTIONARY OF HEALTH.
A Healthy Diet. Medicines in
Common Use. Prescriptions.
FIRST AID IN THE HOME.
DICTIONARY OF COMMERCE.

MOTORING, AVIATION, WIRELESS.

MAPS. WORLD HISTORY.
SYNONYMS & ANTONYMS.
AGUIDE to COMPETITIONS.
DICTIONARY OF ALTERNATIVES.
CORRECT SPEECH AND
HOW TO WRITE ENGLISH AND DEFINITIONS
OF OVER 150,000 WORDS.
Illustrations include Army,
Navy, and Air Force subjects. Difficulties in Usage

Let Us Send You The Dictionary And You

and Spelling.

| | Can | Examir | ie It | At Home | Without | Obligation |
|-----------------|-----|--------|-------|---------|---------|------------|
| *************** | | | | | | |

To BOOKS OF DIGNITY AND SERVICE, LTD.,
34-40 LUDGATE HILL, LONDON, E.C.4.
Please send me The "KING'S ENGLISH" DICTIONARY (New Edition) for 5 days' FREE examination. I will return it on the sixth day; or, if I desire to purchase it, I will remit a first payment of 3s. and 3s. per month until 25s. is completed.

| NAME | • | | |
|------|---|------|--|

ADDRESS

P.M.43

During the National Emergency hardly any supplies of

VITALITY BULBS

are now likely to be available.

If your dealers cannot supply you with the type you require, let us have full particulars, together with their name and address, because it might just happen that we know of Factors who might be able to supply them.

NEVILLE HOUSE,
NEVILLE PLACE, WOOD GREEN, LONDON, N.22

New and Revised Edition

NEWNES MOTORING ATLAS OF

GREAT BRITAIN & IRELAN

Containing 47 clearly printed maps and Road classification in Colour (Scale: Gt. Britain B m. to 1 in.—Ireland 10 m. to 1 in.).

3/6 Net (By Post 3/9.)

Of all Booksellers or by post* rom

GEORGE NEWNES, Ltd.

(Book Dept.),
TOWER HOUSE. SOUTHAMPTON ST., STRAND, W.C.2.

The Grasshopper Mind

YOU know the man with a "Grasshopper Mind" as well as you know yourself. His mind nibbles at everything and masters nothing.

At home in the evening he tunes in the wireless-gets tired of itthen glances through a magazine -can't get interested. Finally, unable to concentrate on anything, he either goes to the pictures or falls asleep in his chair. At the office he always takes up the easiest thing first, puts it down when it gets hard, and starts something else. Jumps from one thing to

another all the time.

There are thousands of these people with "Grasshopper Minds" in the world. In fact, they are the very people who do the world's most tiresome tasks—and get but a pittance for their work. They do the world's clerical work, and the routine drudgery. Day after day, year after year—endlessly they hang on to the jobs that are smallest-salaried, longest-houred, least interesting, and poórestfutured!

What is Holding You Back? If you have a "Grasshopper Mind" you know that this is true. Even the blazing sun 'can't burn a hole in a piece of tissue paper unless its rays are focused and concentrated on one spot! A mind that balks at sticking to one thing for more than a few minutes surely cannot be depended upon to get you anywhere in your years of life!

Half fees for serving members of His Majesty's Forces (Apply for Services Enrolment Form)

The tragedy of it all is this; you know that you have within you the intelligence, the earnestness, and the ability that can take you right to the high place you want to reach in life! What is holding you back? One scientific fact. That is all. Because, as Science says, you are using only one-tenth of your real brain-power.

What Can You do About It? Here is the answer. Take up Pelmanism now! A course of Pelmanism brings out the mind's latent powers and develops them to the highest point of efficiency. It banishes such weaknesses and defects as Mind Wandering, Inferiority, and Indecision, and in their place develops strong, posi-tive, vital qualities such as Opti-mism, Concentration, and Reli-ability, all qualities of the utmost value in any walk of life.

The Pelman Course is fully explained in "The Science of Success." The Course is simple and interesting and takes up very little time. You can enrol on the most convenient terms. The book will be sent you, gratis and post frée, on application to-day to :

Pelman Institute, (Established over 40 years)

130 Albion House, New Oxford St., London, W.G.1

PELMANISM BUY, EXCHANGE OR SELL GALPINS

Advertisements are accepted for these columns at 5d. per word (minimum 12 words at 5s.—advertisements of less than 12 words are charged at the minimum rate of 5s.). TERMS:—Cash with order. Cheques, Postal Orders, etc., should be made payable to George Newnes, Ltd. The Proprietors reserve the right to refuse or withdraw advertisements at their discretion. All advertisements must be received on or before the 5th of the month preceding date of publication and should be addressed to the Advertisement Director. "Practical. Mechanics," George Newnes, Ltd., Tower House, Southampton Street, Strand, W.C.2.

NEW MACHINERY, For Government Work only. Electric Motors, Band Saws, Drilling Machines, Pumps, Grinders, Welders, etc.—John P. Steel, Bingley.

WATCHMAKING .

WATCH & CLOCK REPAIRERS. Send 9d. for complete list of materials and tools.—Blakiston & Co., Ainsdale, Southport.

MISCELLANEOUS

SHOULD YOU DESIRE help with your drawings or models produced from drawings and specifications, apply—THE KENBARA DRAWING OFFICE, Cornwall Gardens, Brighton 6.

DYNAMOS

ROTAX DYNAMOS for wind or belt drive. Bargain for Amateurs. 6 or 12 volts; 8 amps.; 3rd brush; bailbearings. Nearly new. Size 8in. by 4in., weight IIIb.; for 15s.—ELECTRADIX, 19. Broughton St., Battersea, London, S.W.8

MUSICAL INSTRUMENTS

Links of the Baude.

BAND GUIDE. Hints on the Bugle, Drum, Flute, Staff-Parade formation, etc. 6d, post paid,—Potter's (Manufacturers), West Street, London, W.C.2.

West Street, London, W.C.2.

LITERATURE

WELDING ENGINEERS should possess
"The Welding Engineer's Pocket Book,"
covering every phase of welding, and
methods of testing welds.—Of all Booksellers, 6/- net, or by post 6/6 from George
Newmes, Ltd. (Book Dept.), Tower House,
Southampton St., Strand, London, W.C.2.

WIRE & WIRE GAUGES

By F. J. CAMM

3/6

(By post 3/9)

An invaluable volume in handy vest-pocket size, giving all the British, American and Continental standard wire gauges with details of wire manufacture, wire ropes, wire splicing, etc.

Of all booksellers or by post from

GEORGE NEWNES, LTD. (Book Dept.), Tower House, Southampton Street, London, W.G.2

BETALL
Your Height increased in 14 days or money back. The amazing Stebbing System soon brings 3-5 inches increase and new energy. The first, original, and the one GENUJNE GUARANTEED Height increase System. Recommended by Health and Efficiency. Complete Course St., or Booklet free, privately. STEBBING SYSTEM, Dept. M.P., 28, Dean Road, London, N.W.2.

HOW TO STOP SMOKING

and permanently overcome that cease-less craving for tobacco. Booklet of world-famous method FREE. Write Secretary, The Stanley Institute, Ltd. (Dept. 32), 265 Strand, London, W.C.2.

TECHNICALLY QUALIFIED ENGINEERS

Key Men of the War Qualify by home-study with The T.I.G.B. for Big Pay Technical Posts in Wartime Engineering—Aeronautical, Mechanical, Engineering—Aeronautical, Mech Electrical, Chemical, Wireless, etc.

How to Qualify
Take a recognised Engineering Qualification such as A.M.I.Mech.E., A.M.I.E.L.,
A.F.R.Ae.S., A.M.I.Chem.E., etc., in
which professional examinations T.I.G.B.
Students have gained 25 FIRST PLACES
and Hundreds of Passes.



to-day for "The Engineer's Guide to Success containing world's widest choice of engineering courses covering all branches and quali-fications.

LARGE DEPT. FOR TECHNICAL BOOKS

* BOOKSELLERS TO THE WORLD * New and secondhand Books on Engineering and other subjects.

113-125, Charing Cross Rd., W.C.2 Open 9 a.m.-6 p.m., including Saturday Telephone: Gerrard 5660 (16 lines)

BLUSHING

to all sufferers, particulars of a proved home treatment that quickly removes all embarrass ment that quickly removes all embarrass-ment, and permanently cures blushing and flushing of the face and neck. Enclose stamp to pay postage to Mr. P. TEMPLE, 51, Tenterden Drive, Hendon, London, N.W.A. (Cannot at present be supplied to N. Ireland.) (Est. 41 yrs.)



Post this coupon or write on plain paper Without obligation, send me details of Ross System. I enclose 6d. stamp.

-ELECTRICAL STORES

21, WILLIAM ST., SLOUGH, BUCKS.

'Phone: SLOUGH 20855

TERMS: Cash with order

DYNAMO, 110 volts, 60 amps. shunt wound, interpole, ball bearing, speed 1,750f r.p.m. continuous rating. Price £15, carriage forward.

EX G.P.O. MORSE INKER AND TAPE RECORDER, complete with actuating relay and tape reel, mounted on mahogany base, clockwork model, in good clean condition and perfect working order. Price \$12, carriage paid.

SHEET EBONITE, size 12ln. by 11in. by 1/32in., best quality. Price 4/- per doz., post free,

ELECTRIC LIGHT CHECK METERS, well-known makers, first-class condition, electrically guaranteed; for A.C. Mains 200/250 volts 50 ey. 1 phase 5 amp. load, 10/- each; 10 amp. load, 12/6; carriage

D.C. ELECTRIC LIGHT CHECK METERS, 200/250 volts, 5 and 10 amps., in new condition and electrically perfect; 7/6,

AUTO. CHARGING CUT-OUT AND VOLT-AGE REGULATOR, ex-R.A.F., suit any dynamo up to 20v. at 15 amps., fully adjustable, with wiring instructions, complete in metal case, 3/6, post 9d.

X-RAY TRANSFORMER, 110/220 v. A.C. input: output 45,000 volts at 7 milliamps, as new, small portable type. 212/10/-, carriage forward.

AUTO TRANSFORMER, 1,500 watts, tappings 0-110-200-220 and 240 volts for step-up or step-down. Price £5, carriage paid.

110 V. BULSS 150 C.P. Ediswan screw fitting, half watt gas-filled, 2/6 each, post free, or 22/6 per doz., post free.

LARGE TRANSFORMERS for rewinding, rating unknown, size 1 kW. auto. Price 176, carriage paid.

LARGE TRANSFORMERS for rewinding, size 2 kW. auto., rating unknown. Price 30/-, carriage forward.

HIGH FREQUENCY TRANSFORMERS, 75 v. A.C. input at 300 cycles; output 5,000-0-5,000 v. at 500 watts. Price 45/carriage forward.

10 K.W. AUTO TRANSFORMER in case, 110 v. to 220 v. or vice-versa, in new condition. Price £15, carriage forward.

AIR PRESSURE GAUGE, 9 in. dia., scale 0-4,000 lbs. per square inch, in gunmetal. Price £4 each.

4-PIN BASE BOARD VALVE HOLDERS. PYE WAVE CHANGE SWITCHES, 2-Band,

2/6 each, post free. SMALL TRANSFORMERS for rewinding,

wire not guaranteed, 3 6 each, post free 3 K.W. AUTO TRANSFORMER, tapped from 0 to 100 and then every 10 volts up to 300 volts, condition as new. Price £10.

ROTARY CONVERTOR, D.C. to D.C.; Input 220 volts D.C.; Output 12 volts at 50 amps. D.C., ball-bearing, condition as new. Price £10 carriage fotward, or 17/6 passenger train.

DOUBLE OUTPUT GENERATOR, shunt wound, ball-bearing, maker "Crypto," outputs 60 volts at 5 amp, and 10 volts at 50 amps., condition as new. Price £10 carriage forward, or 20 - passenger train.

ALTERNATOR, output 220 volts, 50 evdes, 1 p.h. at 190 watts, will give 1 amp. easily, speed 3,000 r.p.m., self-exciting, condition as new. Price 28 carriage forward, or 15 - passenger train.

TRANSFORMER, input 230 volts, 50 cycles, 1 p.h.; output 1,100-0-1,100 volts at 229 milliamps, and 6 volts C.T. three times, earth screen, wound to B.S.R., weight 32 lbs. Price £6; carriage passenger train 7,6.

Free Guide - Success in Engineer

One of the following Courses taken at home in your spare time can definitely be the means of securing substantial promotion in your present calling, or entry into a more congenial career with better prospects.

ENGINEERING, ETC.

Wireless - Telegraphy - Telephony - Welding -Aerodynamics - Electrical Engineering - Television Electric Wiring—Talking Picture Work—Generation and Supply—Works Management—Metallurgy—Refrigeration—Planning, Estimating, Rate-fixing— Time and Motion Study-Aero Inspection-Automobile Engineering-Sheet-metal Work-Engineering Draughtsmanship—Aero Draughtsmanship—Jig and Tool Draughtsmanship—Press Tool and Die Draughtsmanship — Structural or R/F Concrete Draughtsmanship — Sanitary Engineering — R.A.F. AND R.N. PILOTS AND OBSERVERS.

GENERAL

Matriculation—College of Preceptors—Chartered Institute of Secretaries—Aircraft Apprentice— Emergency Commissions (Army).

MUNICIPAL SERVICE

School Attendance Officer-Handicraft Teacher-Registrar-Relieving Officer-Sanitary Inspector-Weights and Measures Inspector-Inst. of Mun. and Cy. Engineers-P.A.S.I.

THE BUILDING BOOM-SECURE YOUR SHARE!

The Free Guide also gives particulars of our extensive range of modern Building and Structural Courses, Building Draughtsmanship, etc. The great post-war Building programme offers unlimited prospects to technically trained men

BECOME A DRAUGHTSMANor AERO INSPECTOR AND EARN BIG MONEY

Men and Youths urgently wanted for reserved occupations as Draughtsmen, Inspectors, etc., in Aero, Jig and Tool, Press Tool, Electrical, Mechanical and other Branchesof Engineering.



Mechanical and other Branches of Engineering.
Practical experience is unnecessary for those who are willing to learn—our Guaranteed "Home Study" courses will get you in. Those already engaged in the General Drawing Office should study some specialised Branch such as Jig and Tool or Press Tool Work and so considerably increase their scope and earning scope and earning capacity.

NATIONAL INSTITUTE ENGINEERING

(Dept. 29)

148, HOLBORN, LONDON, E.C.I

FIFTY-SEVEN YEARS OF CONTINUOUS SUCCESS

SOUTH AFRICA BRANCH : E.C.S.A P.O. BOX 8417 JOHANNESBURG.

"PRACTICAL ENGINEERING" said-

We recommend all readers interested in improving their position to apply for a copy of this valuable book. "Success in Engineering" is not a pamphlet. It is a 124-page book, containing valuable and vital information on all branches of engineering . . . There are many engaged in engineering who owe their success to The National Institute of Engineering.

The FREE GUIDE explains:

- Openings, prospects, salaries, etc., in Draughtsmanship, Inspection, and opportunities in all other branches of Engineering and Building.
- How to obtain money-making technical qualifications through special RAPID FULLY-GUARANTEED COURSES.

Write now for your copy of this remarkable publication.

A.M.I.E.E., A.M.I.Mech.E., A.M.Brit.I.R.E., A.M.I.P.E., A.M.I.C.E., A.M.I.Struct.E., A.M.I.A.E., A.F.R.Ae.S., A.M.I.S.E., M.R.San.I., London B.Sc., Degrees.

Fully guaranteed postal courses for all the above and many other examinations. Fully described in the Free Guide.



THE ACID TEST OF TUTORIAL EFFICIENCY SUCCESS—OR NO FEE

We definitely guarantee that if you fail to pass the examination for which you are preparing under our guidance, or if you are not. satisfied in every way with our tutorial service—then your Tuition Fee will be returned in full and without question. This is surely the acid test of tutorial efficiency.

If you have ambition you must investigate the Tutorial and Employment services we are able to offer. Founded in 1885, our success record is unapproachable.

Why not fill in and post the attached coupon NOW for further details and Free Authoritative Guide (free while present stocks last) to openings in Engineering and Building? This book contains a mine of valuable and exclusive information and may well prove to be the turning point in your career.

KREE COUPON

To NATIONAL INSTITUTE OF ENGINEERING (Dept. 29), 148, Holborn, London, E.C.1.

Please forward your FREE Guide to:

NAME ADDRESS....

My general interest is in: (1) ENGINEERING (Place a cross against the branch in which you are interested.) The subject or examination in which I am especially interested is

FOUNDED 1885 To be filled in where you already have a special preference.

OVER 85,000 SUCCESSES

"Practical Mechanics" Advice Bureau COUPON
This coupon is available until May 30th, 1942, and must
be attached to all letters containing queries, together with 3 penny stamps. A stamped, addressed env.lops
must also be enclosed.

Practical Mechanics. May, 1942.

Published about the 30th of each month by GEORGE NEWNES, LIMITED, Tower House, Southampton Street, Strand, London, W.C.2, and Printed in England by The Newness and Pearson Printing Co., Ltd., Exmoor Street, London, W.10. Sole Agents for Australia and New Zealand—Gordon & Gotch, Ltd. Sole agents for South Africa—Central News Agency, Ltd. Subscription Rates t. Inland Ils., per annum. Abroad, 10s. 6d. per annum. Caunda, 10s. per annum. Registered at the G.P.O. for transmission by Canadian Magazine Post.