
POWER MODEL AIRCRAFT

DRACTICAL 9º MECHANICS

EDITOR - F. J. CAMEN

SEPTEMBER 1948



THE NEW 30 MEV (MILLION ELECTRON VOLTS) SYNCHROTRON (SEE PAGE 387)


PRINCIPAL CONTENTS

An Ingenious Puzzle
Elements of Mechanics

Practical Pottery Repairing
Gas Water Heaters
Slide Rule Magnifier

Trade Notes
World of Models
Cyclist Section

LET TERRYS SOLVE YOUR Clip PROBLEMS



of sizes to grip from 1" to 2"

We show here just a few from our enormous selection of specially made clips our research department can design any clip you require to your own specification (93 years of clip-making is at your disposal).

HERBERT TERRY & SONS LTD. REDDITCH · London · Birmingham · Manchester





341-5, OLD STREET, LONDON, E.C.1.

Telephone: CLErkenwell 4004-5-6.

Telegroms: Tuesday

Manufacturers of DRAWING and SURVEYING INSTRUMENTS

SLIDE RULES


DRAWING MATERIALS

DRAWING OFFICE
STATIONERY

A. G. THORNTON LTD

Drawing Instrument Specialists

41 GARTSIDE ST. MANCHESTER 3



of every description for every purpose

Are you INTERESTED in . . . Model locomotives, railway equipment, ships (full-hull and waterline), motor-boats, sailing yachts, engines and boilers; architectural, display and museum models; drawings, castings and parts for the amateur model-maker? If so . . . send Id. stamp for (BP/I2)

"BASSETT-LOWKE PUBLICATIONS"

a NEW Brochure giving details of all catalogues, booklets etc. devoted to models and modelmaking.

Drawings, Castings and Parts supplied by Bassett-Lowke Ltd. are of the finest quality.

BASSETT-LOWKE LTD

NORTHAMPTON

LONDON SHOWROOMS: 112, HIGH HOLBORN, W.C.I. MANCHESTER: 28, CORPORATION STREET.

Visit our London and Manchester Branches, where our staff is at your service.



DEVELOP YOUR FILMS IN DAYLIGHT WITH THIS NEW

JOHNSON J-20 TANK

Made of hard plastic for the popular SIZE 20 roll film spools. Very economical in use. Only needs TEN OUNCES of developing solution. There are four working parts. ONE-PIECE SPIRAL to hold the film. Tank body with light-proof locking-on lid and a stirring rod. Has a deep central tube for easy filling and temperature testing. Films are fixed and washed in the tank after development. Pouring lip enables solutions to be emptied away without splashing or mess.

ASK YOUR DEALER TO SHOW Price YOU THE NEW J-20 TANK Complete 21/-

JOHNSONS OF HENDON LONDON, N.W.4
PHOTOGRAPHIC CHEMICALS AND APPARATUS

EVER MADE A TELESCOPE? It's by no means too ambitious for an enterprising amateur to build himself a mirror-type astronomical telescope, and a good one at that. All he needs is a capable pair of hands, the know-how* and the right materials. If

you think you can provide the first two commodities, we'll supply you with the glass-Chance White Crown in precision annealed disc form. We can also supply blanks for making achromatic objectives for astronomical telescopes of the refracting type. The Astronomer Royal could not obtain better glass.

* See the March and April issues of Practical Mechanics.

CHANCE BROTHERS LIMITED Glass-makers since 1824 Head Office: Smethwick 40, near Birmingham. London Office: 28 St. James's Square, S.W.1. Branch Works at Glasgow, St. Helens and Malvern.

U.S. ARMY MINE DETECTORS

The famous SCR 625 equipment offered for the first time in the U.K. Brand New and COM-PLETE in original manufacturers' containers for only £10 10s. CARRIAGE PAID!

An invaluable aid to mining, electrical and sanitary engineers, surveyors, plumbers, farmers, Municipal authorities and the general mechanic for the accurate detection of all types of metals under ground or water by both audible and visual means.

The U.S. Forestry service has recommended procedure for using this equipment to find concealed metal in tree logs and other timber products.

The equipment comprises :-(a) A battery operated weatherproof 3 valve Amplifier (type BC 1141) complete with 2 IN5GT and I IG6GT valves.

(b) A control box incorporating o-I milliammeter giving visual

batteries.

*Post Orders to 3, Robert Street, Hampstead Road, London, N.W.1. MAIL ORDER SUPPLY Co. Dept. PM 24. New Road, London, E.I.

Stamped. Addressed Envelope complete Barrains,

Send

4-VALVE SUPERHET RECEIVER for short waves, complete. Needs only batts. and 'phones. Packing and insurance 25. Suitable H.T. Battery, 9'-, Matched 'phones, 9'-, pair. 29/6

TRIPODS, 3ft. high when erected. Fitted brass thread and cap, web sling for carrying. In wood or metal. Suitable for Surveyors, projectors, cameras, display purposes, etc. 4/6 14/6

PHOTO - ELECTRIC CELL.
Dozens of applications, e.g., burglar alarms — counting — 14/6

24-VOLT MOTOR. Shunt wound small size. These motors also run quite well at reduced speeds from 6 to 12 volts.

7/6

12 Assorted ELECTRO-MAGNETIC RELAYS and CONTACTORS. [7] 12/9

PUMP for exhausting, compressing or liquid pumping—heavy brass construction—spring loaded—fitted mon-return valve and manual valve—Length 6lin., diameter, lin.

PRESSURE
GAUGE
reads 0-150 lbs.
Fitted good
length of copper
tubing. 7/6

0-1 MILLI-AMMETER Bakelite case; flush mounting. Diameter 21in. Moving coil. 13/6

MULTIMETER. 17 ranges. A.C./D.C. volts, m/amps & ohms. New and £7 perfect.

TELESCOPIC DINGHY MAST. Extended, 9ft. Ideal fishing rod, etc. Post free, 10/-

Write (Dept. K) NO C.O.D. UNDER £1. INSTRUMENT

244 Harrow Road, London, W.2



BEESTON . NOTTINGHAM . 'Phone: 54222 (3, lines)

right shoulder. (Type M356.) A spare resonator is also provided. (d) A search coil disc with handle

indication of detection (type

(c) A resonator (earphone) for

audible signal. This straps to the

BC 1140), with handle.

and cables, completely waterproof.

(e) A shoulder pack with straps.

(f) A portable wooden chest to hold all the above securely locked in position for carrying.

(g) Two sets of technical manuals giving FULL assembly, operating, maintenance and fault location details, circuit diagrams and component lists.

The weight of the complete equipment less carrying chest is 15 lbs. or packed in chest 38 lbs. Dimensions of chest 281in. x 81in. x 15in. Dimensions of amplifier 14in. x 6in. x 5in. (Wt. 5 lbs.) The amplifier operates on 2 11 v. and I 100 v.

Subscription forms now available for the M.O.S. NEWSLETTER.

Stepney-Green 2760-3906

TOOL NEWS IS OUT

TOOL NEWS is now on sale and a limited number of new subscribers are Invited. This handsome quarterly is something entirely new in house journals: chatty, informative and helpful.

To the beginner it offers a valuable guide to practical engineering and modern workshop practice. To the advanced it is a valuable herald of new products of the industry, providing a friendly forum for discussion of production problems. Unfortunately, circulation is limited and early application is essential-5s. 0d. per annum, post free to any address in the world. Our latest Stock Bulletins are available for 21d. stamp.

T. GARNER & SON, LTD., Redbrook Works, Gawber, BARNSLEY



Workshop Sizes 4/10 - 6/9 each

MULTICORE SOLDERS LTD.,

Mellier House, Albemarle Street, London, W.I.

• Tel.: REGent 1411.

Happy Craftsman uses one of

A Hobbies Outfit provides a practical set of tools for all sorts of things in wood. Plans, instructions and kits are supplied for hundreds of interesting things to make for your home, as gifts for your friends, as toys for the kiddies. A happy and profitable pastime. Complete Outfits at popular prices, so you can begin right away.

TOYS · MODELS FRETWORK, etc.

Ask for Hobbies at Ironmongers, Stores, or Toyshops. Hobbies' own Branches in London, Glasgow, Manchester, Birmingham, Sheffield, Leeds, Hull, Southampton. Or free illustrated leaflets from Dept. 7, Hobbies, Ltd., Dereham, Norfolk.



RIGHT THEORY

CARTON

.. means RIGHT in Practice

Theoretical Knowledge and Practical Knowledge you must have if you are to "make the grade" as a qualified technician. Through the medium of special postal courses, the Pitman College of Technology can provide you with the right theoretical training which will not only materially assist your progress on the practical side, but will enable you to qualify more easily for a well-paid technical post when your apprenticeship is completed.

Flementary Engineering Course:— Workshop Calculations Workshop Training Engineering Science (Mechanical & Electrical) Engineering Drawing Mechanics General Science

Heat, Light & Sound

Single Subject Courses include: Wireless Engineering Motor Engineering Diesel Engines **Plastics** Radio Communication Elements of Structural Engineering Electricity&Magnetism Elements of Quantity

Write at once for free prospectus to:

COLLEGE OF TECHNOLOGY

177 SOUTHAMPTON ROW, W.C.1 Principal: H. R. Light, B.Sc. (Lond.), F.C.I.S.

You have only to press the trigger!

No longer is it necessary to go about jobs of painting, distempering, whitewashing, etc., in the old laborious way.

Now you only need to connect the "Crystal" Spray Gun to your electric cleaner, and press the trigger, to complete such jobs without mess or effort and at the same time obtain a much superior finish. For re-cellulosing cars, cycle frames, etc., it is ideal.

The "Crystal" Spray Gun will be forwarded by return, post free, on receipt of remittance with order stating make and type of cleaner. A special connector, desirable with all and essential with some cleaners, is available at 316d, extra.

Write for full details of the NEW Crystal "Flock" Gun. You will be intrigued with the finish imparted by this new process to almost any material—wood, glass, metal, paper, etc. Many HOME uses—no skill required.

PARK

Dept. P.M

DOMESTIC SUPPLY

COMPANY LONDON, N.3 ROAD.

complete

341, REGENT'S (Near Finchley Central Station)

Tel: Finchiey 5190

HIGHSTONE UTILITIES



Crystal Sets.
Our latest Model
is a real radio
receiver, which is
fitted with a permanent crystal
detector. Why
not have a set in
your own room?

detector. Why
not have a set in
your own room?
He post 8d. Da
Luxe Receiver
In polished oak
cabinet. 18/6
post 8d. Da
Luxe Receiver
In polished oak
cabinet. 18/6
post 8d. New
Headphones. 10/- a pair, post 6d.
New Headphones. 10/- a pair, post 6d.
New Headphones. 10/- a pair, post 6d.
New Headphones. 10/- a pair, post 6d.
New Headphones. 10/- a pair, post 6d.
New Headphones. 10/- a pair, post 6d.
New Headphones. 10/- a pair, post 6d.
New Headphones.
New Headphones. 10/- a pair, post 6d.
New Headphones.
New

ampliner, 2:-extral. Ditto, less valves, 10:one valve amplifier, complete with valve,
9/6. post 1:Hand Microphones, with switch in handle,
and lead, 4:-, Similar instrument, moving
coil, 7/6, post 6d.
Sparking Plug Neon Testers, with vest
pocket-clip, 33, and with gauge, 3/6, post 3d.
Telephone Sets, with ringing hand generator, twin bells and G.P.O. type handcomb,
30:- cach, carr. 2/6. 57/6 patr. carr. 3/6.
New handcomb sets, 7/6, post 6d. Telephone
hand generator, with handle, 9/6, post 1/6
Helt. 4/6, post 6d.
Meters. 0-1 m/a. 2in. m/c, 10:-; 30 m/s,
2in. m/o, 7/8, 3.5 amp. 2in. T.C., 7:-, 4 amp.
2in. thermo coupled, 7/6, 600 m/a, 3in.
m/c, 12:6. 15 volt, 2in. m/c, 9/6; 30 amp.
am/c, 12:6. 15 volt, 2in. m/c, 9/6; 30 amp.
fin. m/l, Switchboard mounting, 35:Post extra. Mon- refunded if not complete.
ly satisfied. Letters only. Now illustrated
List enclosed with all orders on request,
with 1d. stamp.

HIGHSTONE UTILITIES,

HIGHSTONE UTILITIES, New Wanstead, London, E.II.

I.C.S. TRAINED MEN are in Greater Demand

than Ever-Maximum production depends on high technical skill, such as that acquired by I.C.S. Students

> TENS OF THOUSANDS MORE TRAINED MEN ARE URGENTLY NEEDED NOW-BUT THERE IS NO WORTH-WHILE PLACE FOR THE UNTRAINED

Ambitious men everywhere have succeeded through I.C.S. Home-Study Courses. So also can you.

The man with an I.C.S. Training in any one of the subjects listed below knows it thoroughly, completely, practically. And he knows how to apply it in his everyday work.

Accountancy Advertising Aeronautical Engineering Air and Vacnum-Brakes Air-Conditioning Architecture Architectural Drawing Auditing Boiler Engineering Book-keeping Building Construction Building Specifications Business Training **Business Management** Carpentry
Chemical Engineering
Chemistry, I. & O.
Civil Engineering Clerk of Works Coal Mining Colliery Examiner's Colliery Overman's Commercial Art Concrete Engineering Cotton Manufacturing

Diesel Engines Draughtsmanship (State which branch) Drawing Office Practice Electrical Engineering Electric Power, Light-ing, Transmission, ing, Transmission, Traction Eng. Shop Practice Fire Engineering Free-Lance Journalism Fuel Technology Heating and Ventilation Hydraulic Engineering Hydro-Electric Illumination Eng. Industrial Management Internal Comb. Eng. Joinery Lettering Machine Designing Machine-Tool Work Marine Engineers Mechanical Drawing Mechanical Engineering Mine Surveying Mining Engineering

Motor Engineering Motor Mechanic Motor Vehicle Elec. Municipal Eng. Plastics Plumbing Quantity Surveying Radio Engineering Radio Service Eng. Refrigeration Sales Management
Salesmanship
Sanitary and Domestic

Engineering Sheet-Metal Work Short-Story Writing Steam Engineering Structural Steelwork

Surveying
(State which branch)
Telegraph Engineering
Textile Designing Welding, Gas and Elec. Woodworking Drawing Woollen and Worsted Manufacturing Works Engineering

And most of the Technical, Professional, Commercial and Civil Service Examinations.

(I.C.S. students preparing for Examinations are coached till successful)

If you need technical training, our advice on any matter concerning your work and your career is yours for the asking—free and without obligation. Let us send you our special free booklet on the subject in which you are specially interested. DON'T DELAY. Make ACTION your watchword

The successful man DOES to-day what the failure INTENDS doing to-morrow. Write to us TO-DAY

..... Use this Coupon

INTERNATIONAL CORRESPONDENCE SCHOOLS LTD.

Dept. 95, International Buildings, Kingsway, London, W.C.2

Please send me the free booklet describing your Courses in


0.00.0.00000000000000000000000000000000	
Name(USE BLOCK LETTERS)	Age
Address	

Addresses for Overseas Readers
Australia: 140, Elizabeth Street, Sydney.
Egypt: 40, Sharia Malika Farida, Cairo.
India: Lakshmi Bldgs., Sir Pherozsha Mehta Rd., Fort,

Bombay. New Zealand: 1821 Wakefield Street, Wellington. South Africa: 45. Shortmarket Street, Cape Town.



THE BOWDEN BULLET



24in. span Sports Control Line Model. Designed by Lt.-Col. C. E. Bowden, A.I.Mech.E. A comprehensive kit containing: Ribs and formers cut to shape, ample good quality balsa wood, cement, paste, wire, etc., and 2in. rubber control line wheels. Price 29/6, Post 1/- extra. Plan-only, 5/- post free.

Other Bowden-designed kits include: White Wings (6ft. 6in. span) and Meteorite (45in. span). Send S.A.E. for catalogue to Manufacturers: WELBECK MODEL AIRCRAFT PRODUCTS (H. WELCH), 85, Church Street, Preston, Lancs. Designed by: B.M. Models (C. E. Bowden), 43, Westover Road, Bournemouth.

Air Ministry Surplus BOMBSIGHT COMPUTOR

This amazing piece of electro-pneumatic machinery contains the largest assortment of gears ever made available in one instrument. Original cost over £300. Weight 90lbs., and contains over 100 ASSTD. GEAR WHEELS, 2 motors, reversing friction 24v., with reversing friction clutches and reduction gears, 800 asstd. nuts and bolts, etc. (mostly 2, 4, and 6 B.A.), gyro instrument, many aneroid capsules, sylphon tubes, axles, switch, pneumatic tubing, anti-vibration mounts, etc., etc. This complex machine has to be reen to be believed. ett. This complex machine has to be seen to be believed. Parts can be adapted to hundreds of model-engineering laboratory uses—many thousands sold throughout Gt. Britain and all have given every satisfaction.

HEOSTAT

Front View, Cover Removed

65/-

MODEL MAKERS MIXTURE

Three entirely different selections of mixed mechanical and electrical conponents and complete instruments, gears, motors, relays, axles, etc., all ex Air Ministry and built to rigid standards of quality.


There is no catch in it. We do this to clear our shelves of lines too short to mall order.

No rubbish, practically all new parts.

Original value of each parcel often over £100. Selections "A." "B" or "C." Net weight approx. 14lbs.

(Postage and packing 116.) 15/- each selection.





AIR POSITION INDICATORS

with repeater motor, over 30 asstd. boxes, gear wheels, 4 Veeder counters, ball races and 3 infinitely variable roller gears. We have sold many hundreds to model engineers throughout the world. Can be used as the basis of mechanical calculating machines, etc.

(Postage and packing 3/6) 35/-

AERO SPARES CO.

(Dept. 31), 71, High Holborn, W.C.I. Tel.: AMBassador 4856 (all depts.).

Head Office: 69, Church Street, Edgware Road, N.W.8. Please quote P.M. when ordering.

A PFLMAN TRAINED MIND

WHY, amongst the brainiest and most successful men and women in England to-day, are

why does being a Pelmanist lift you right out of the rut?

The answer to these and to many other questions relative to Your Success and its assurance through Pelmanism will be found in "The Science of Success." In this book you will read accounts by Pelmanists themselves of how whole lives have been changed for the better by Pelmanism.

What Pelmanism Does

Pelmanism brings out the mind's latent powers and develops them to the highest point of efficiency.

It eliminates such defects as :-

Shyness Depression Forgetfulness Morbid Thoughts

Timidity Indecision Pessimism Indefiniteness Procrastination Unnecessary / Fears

which interfere with the effective working power of the mind, and it develops such valuable qualities as :-

-Courage

-Indement

-Initiative -Ambition -Reliability

-Optimism -Perception Will-Power

-Confidence -Self-Control

Your Unsuspected Self

Pelmanism teaches you to rely on yourself. Every man and every woman has within himself and herself a mine of abilities that lie dormant, ready to be brought into service through the proper training of the mind. This is the time to bring them forth and to use them for the benefit of yourself, your dependants and your associates.

Half fees for serving and ex-Service members of His Majesty's Forces (Apply for Services Enrolment Form)

The Pelman Course is taught by correspondence only. There are no classes to attend. The problems of each Pelmanist are considered separately by highly trained, sympathetic instructors. Under this understanding system, even the most timid gains self-confidence immediately.

Remember-Everything you do is preceded by your attitude of mind.

The Pelman Course is fully described in "The Science of Success." The Course is simple and interesting and takes up very little time; you can enrol on the most convenient terms. The book will be sent you, gratis and post free, on application to :-


PELMAN INSTITUTE

(Established over 50 years).

130, Norfolk Mansions, Wigmore Street, London, W.1:

Callers welcomed. Callers velcomed.

PELMAN (Q'ERSEAS) INSTITUTES:
PARIS, 176 Boulevard Haussmann. AMSTER.
DAM, Damrak, 68. NEW YORK, 271. North
Avenue, New Rachelle, MELBOURNE. 396,
Flinders Lane. IOHANNESBURG. P. O.
Bor 4928. DURBAN. Natal Bank Chambers
P.O. Bor 1489). DELHI, 10, Alipore Road,
CALCUTTA. 102, Clive Street



MAKE OU CAN Make these, and and make money! other models with

Knights in Armour. Indians. Farmyard Animals. Lions. Elephants. Cannons: etc.

the aid of our and fast-drying toy casting moulds, and enamels. Full instructions fast-drying about enamers. Full instructions about this fascinating hobby and profitable pastime with every first order. Send S.A.E. for full details. Write to-day.

COMPLETE FOR BEGINNERS KIT

We pack a complete working outfit—the "Progress Special Casting we pack a complete working outhin—the Progress special Casting Kit," comprising Two moulds, different models (Moulds in Brass or Hard Aluminium Alloy), Eight jars of Quick-drying, non-poisonous Toy Paint. One Squirrel Painting Brush. Two small Pigs of special Toy Metal. Four Handles (Wooden). Complete with full instructions. Price £2.2.0. Cash with Order.



TOY CO KIRBY RD BLACKPOOL S.S.

Offer Special

1. Hand operated A.C. Generator; this will light lamps, work relays, act as a shocking coil, etc. etc.
2. Electric Bell; this will operate off the above hand generator or off standard A.C. mains:
3. Superior Morse Tapper (key switch).
4. 3 three-position Key Switches.
5. 7 heavy brass Terminals mounted on ranel in pairs.

5. 7 heavy brass Terminals mounted on panel in pairs. 6. 2 Metal Rectifiers. 7. 3 Mansbridge Condensers 1.5 mfd. 8. 100 ohm Variable Resistance. 9. Transformer. 10. Three-position 6-pole Yaxley Switch. 11. High Speed Relay. Make and Break.

12. 2,000 ohm Relay.
13. Four-pin Outlet Plug.
14. Double Telephone Outlet Jack.
15. 2 Knobs, one Pointer type.
16. Excellent metal box, size 10in. x
10in. x 6in.
17. Miscellaneous small Resistors and

17. Misconaire Condensers. 18. Rubber enlosed Outlet Plug. 19. Chassis sildes into metal box. 20. Dozens of very useful nuts, bolts, etc.

You should not miss this exceptional bargain. PRICE for 20 lots as listed is 12/6, plus 3/6 carriage. Order CONTROL UNIT "F."

MORE EXCEPTIONAL BARGAINS

BATTERY CHARGER
TYPE 21. This is an excellent unit fitted with heavy duty mains transferred as the content of t

MOTOR ALTERNATOR.

Giving normal 230 voit
50 cycle A.C. from 12 v.
car bathery. These units,
where the control of the cycle of the cycl

MOTOR TYPE 5DY. Made by the "American General Electric Company," very neat, very small (overall size 44 in. x 3 in. x 3 in), will run as a motor of 24-30 volts, or off the mains A.C. or D.C. Note: To run as a malns motor the field is put in series; we can supply the wiring details where required. As a rotary converter the output from 28 volt D.C. is 250 volts 60 m.a. PRICE 7/8.

PRISMS. Small glass prisms as used in opera glasses, telescopes, experi-ments, etc. 1/6 per pair.

AMP.-METERS, 0.25. As used on charging boards, generators, etc. Flush mounting medium 2/in. size. Bakelite case. PRICE 7/6.

TELEVISION SET N SET MADE GOVERNMENT BOOKLET SURPLUS. CIRCUIT GRAMS, 7/6:

PETROL ENGINES
The famous J.A.P. 14 horsepower, single cylinder, four-stroke, mounted on bed plates and coupled to 18 volt generator, complete with petrol tank and guard rails, in perfect workinglorder. An ideal unit for lighting or to drive compressor pump, circular saw, etc. PRICE £17/10/-, carriage 15/-. WAR DEPT. SURPLUSES (Open Sat. till 5 p.m.) W. D. SALES, 1, Electron House, Windless Ruislip Manor, Middlesex.

GALPIN'S

ELECTRICAL STORES

408, HIGH STREET, LEWISHAM, LONDON, S.E.13

'Phone : LEE GREEN 0309.

TERMS : CASH WITH ORDER.

EX-GOVERNMENT (G.E.C.) ELECTRIC FANS, 12 volts, A.C.ID.C. laminated field, complete with 5in. Impeller. New, boxed, 201- each, post 11-. Transformer to suit, 230 volts input, 12116 volts at 4 amps. output, 3216 each.

MAINS VARIABLE RESISTANCES MAINS VARIABLE RESISTANCES, ex-Government (new) slider type, 4,000 ohms, .25 amps., 351- each. Worm Wheel Control, slider type, 60 ohms, to carry 1½ amps., 2216 each; 5.7 ohms, to carry 3216 each. Dimmer Resistances, Stud Switch Arm Type, 2,700 ohms, to carry .27 amps., 301- each.

MAINS VARIABLE RESISTANCES (slider type) provided to the control of the control of

(slider type), new, ex-Govt., 14 ohms, carry 1 to 4 amps., graduated, useful as dimmers, etc., 251- each, another, 0.4 ohms, carry 25 amps., 251- each, post 116. Ex-Govt.-Moving-coil Cell Testers, 3-0-3 volts (new), 251- each.

EX-GOVERNMENT (NEW) MAINS TRANSFORMERS, 2001250 volts, 50 cycles, 1-phase input, 525-0-525 volts, 150 mlamps, 6.3 volts, 5 amps, 5 volts 3 amps. output, standard rating, 351- each, post 21-Mains Smoothing Chokes, 10 Hy, 150 mlamps., 180 ohms, D.C. Res., 816; ditto, 100 mlamps., 516 each, post 9d. All the above can be offered in large quantitles. Please write for special quotation.

EX-R.A.F. MICROPHONE TESTERS (new). These consist of a Ferranti 0 to 450 m/amp., 2½in. scale meter shunted to 1 m/a. incorporated Westinghouse Rectifier the whole encased in polished teak case, call-brated at present 0 to 10 volts, 32/6 each.

SPECIAL OFFER METERS, all new boxed. Moving Coil, first grade instruments, 0 to 20 volts, 101- each, or 3 for 251-z to 40 volts, 1216 each; 0 to 10 amps., 151-each, all 2in. scale. 0 to 20 volts, A.C., calibrated, 50 cycles, 251- each, 0 to 4 amps., thermo-coupled, 251- each.

MAINS TRANSFORMERS, as new, input 230 volts, 50 cycles, output 12 volts at 8½ amps., A.R.P. shelter transformers, 251- each, post 21-.

EX - NAVAL (SELF - ENERGISED)
TELEPHONE HANDSETS, 1016 each,
post 11- or Complete Telephones, Magneto
Ringing and Neon Light, at. 351- each,
post 216.

mains and reconsisting, at. 351- each, post 216.

MAINS TRANSFORMERS (AUTOWOUND). Voltage Changers tapped 10, 20, 25, 90, 130, 150, 190, 210 and 230 volts, all at 1,000 watts, a combination of 34 voltages can be obtained from this transformer, new, ex-Government Stock, \$\$1101-each, carriage 51-. Mains Booster Transformer, tapped 0, 6, 10, 19, 175, 200, 220, 225, 240 and 250 volts at 1,500 watts (new, ex-Government). \$\$151- each, carriage \$1-. Another 200 volts input, 240 volts output at 2,500 watts, \$\$71101-, carriage 716. Another 20 volts output, or vice versa, at 4,000 watts, \$\$121101-, carriage 101-. Another 230 volts input, tapped output 40, 41, 42, 44, 46, 47, 49 and 52 volts at 100 amps, \$15 each, carriage 101-, the latter two are double wound. Another Auto Wound, tapped 0, 110, 150, 190, 210 and 230 volts at 1,500 watts, \$\$\$21101- each, carriage 51-. Ditto 2,000 watts, \$\$\$7151-, carriage 51-.

ELECTRIC LIGHT CHECK METERS (Watt Hour). A.C., 50 cys., 200/250 volts, 5 amp. load, 18/6, bost 21-; 10 amp., 211-, post 21-; 20 amps., 251-, post 21-; also a few only Pre-payment 11- slot type, 20 amp. load, less coin box, complete with synchronous Motor, 351- each, carriage 3/6.

EX-R.A.F. RF UNITS (new) packed, containing 6 valves, all 6.3 heaters, including grounded grid triode, also a miniature 24-volt motor (universal) and approx. 80 resistances and condensers, all mounted on silver-plated chassis, to clean, 3716 each, carriage pald.

EX-R.A.F. TEST SETS, type (211), consisting of 4 EF 50s., etc., new, 27/6 each, post 2/- Ex-R.A.F. Crystal Monitors, frequency depending on sxstal used, 6/each. Very useful for components, post 1/-

EX-R.A.F. IFF UNITS. As new, these units contain 10 valve S.P. 41s, EF 50sp EA 30s, etc., also approx. 100 resistances and condensers, also complete with motor generator, 12 or 24 volts input, 450 volts at 50 mlamps. output. To clear, 24-volttype, 851-; 12-volt type, 3716, carriage 316.

ENGINEERING

OPPORTUNITIES"

PREPARE FOR COMPETITION-NOW!

As the Engineering Industry swings into its normal stride, the inevitable competition for the secure and well-paid posts will return. It is the man who stands out from the rest because he is technically trained who will be in the happy position of taking over the more responsible, more secure, and better paid positions. "ENGINEERING OPPORTUNITIES" will show you how to get this all-important technical training quickly and easily in your spare time. This 100-page book is full of valuable information and explains the simplest way of preparing for recognised Examinations. Among the courses described are:

MECHANICAL ENGINEERING GROUP

A.M.I.Mech.E.
A.M.I.E.D.
City & Guilds
General Mechanical Eng.
Diesel Engines
*Draughtsmanship & Tracing
Works Management
Press Tool Work
Pattern Making
Foundry Practice

Mining Practice
Estimating
Foremanship
Jig & Tool Design
Viewing & Inspection
Welding
Sheet Metal Work
Maintenance Eng.
Metallurgy
Refrigeration

COMMERCIAL ENGINEERING GROUP

A.M.I.P.E. Commercial Eng. Cost Accounts

CIVIL ENGINEERING GROUP

A.M.I.C.E. Inst. Mun. Engineer A.M.I.Structle. M.R. San.i. City & Guilds Sanitary Inspector' Specification Structural Design

Mining Surveying
Road Eng.
Hydraulics
Municipal Eng.
General Civil Eng.
Structural Eng.
Reinforced Concrete
Railway Eng.

SURVEYING AND BUILDING GROUP

A.R.I.B.A. F.R.I.C.S.. A.M.I.H. & V.E. L.I.O.B. F.A.I. Costing & Valuations
Heating & Ventilating
Clerk of Works
Surveying & Levelling
Building (all branches)

ELECTRICAL ENGINEERING GROUP

A.M.I.E.E.
City & Guilds
General Electrical Eng.,
Alternating Currents
Power House Design
Traction
Mains Eng.,
Mining Electrical Engineering

Electricity Supply Electrical Meters Electrical Design Illumination Installations Telegraphy Telephony

WIRELESS GROUP

A.M.Brit.I.R.E.
C. & G. Telecommunications
General Wireless
Short-wave Wireless

Advanced Wireless Radio Serylcing Television Sound-film Projection Eng.

AUTOMOBILE ENGINEERING GROUP

A.M.J.M.J.
City & Guilds
Automobile Repairman
Course

General Automobile Eng. Garage Management Electrical Equipment High Speed Diesels

AERONAUTICAL ENGINEERING GROUP

A.F.R.Ae.S. R.A.F. (Maths.) Pilots' Licences A.R.B. Licences Aero Engines Navigators' Licences Aeroplane Design Meteorology

UNIVERSITY DEGREES

London Matriculation School Certificate University Entrance Intermediate B.Sc.

Our Diploma is accepted for Graduateship of the Inst. of Engineering Draughtsmen and Designers.

WE DEFINITELY GUARANTEE WE DEFINITELY GUARANTEE NO PASS—NO FEE

If you are earning less than £10 a week you cannot afford to miss reading "ENGINEERING OPPORTUNITIES"; it tells you everything you want to know to make your future secure, and describes many chances you are now missing. In your own interest we advise you to write for your copy of this enlightening guide to well-paid posts NOW—FREE and without obligation.

BRITISH INSTITUTE OF ENGINEERING TECHNOLOGY

410A, SHAKESPEARE HOUSE, 17, STRATFORD PLACE, LONDON, W.1

THE B.I.E.T. IS THE LEADING INSTITUTE OF ITS KIND IN THE WORLD

SUBSCRIPTION RATES

(including postage)

Inland - - - 10s. 6d. per annum.
Abroad - - 10s. per annum.
Canada - - 10s. per annum.

Editorial and Advertisement Office: "Practical Mechanics," George Newnes, Ltd.

Tower House, Southampton Street, Strand, W.C.2
'Phone: Temple Bar 4363

Telegrams: Newnes, Rand, London.

Registered at the G.P.O. for transmission by Canadian Magazine Post.

Copyright in all drawings, photographs and articles published in "Practical Mechanics" is specially reserved throughout the countries signatory to the Berne Convention and the U.S.A. Reproductions or imitations of any of these are therefore expressly forbidden.

PRACTICAL MECHANICS

Owing to the paper shortage "The Cyclist," "Practical Motorist," and "Home Movies" are temporarily incorporated.

Editor: F. J. CAMM

VOL. XV SEPTEMBER, 1948 No. 179

FAIR COMMENT

By THE EDITOR

More About Inventions

N a previous issue I dealt with the New Inventions Bill and drew attention to the long delays which occur in the grant of a patent. I suggested that the time was opportune to overhaul and reorganise the archaic machinery of the Patent Office, and that patent fees are in need of revision.

Two of my friends closely associated with inventors, Sir Arrol Moir and Prof. A. M. Low, have written to me on the subject. Sir Arrol congratulates the Government on its new Bill which will assist in the development of the inventive talent and help to keep ideas worthy of industrial development within the Mother Country and the British Empire, selling them to other countries after full development at a price equal to their work instead of allowing many of them to go abroad for some other country to reap the creative as well as the financial credit for them.

During the first World War Sir Arrol's father, the late Sir Ernest W. Moir, formed the inventions branch of the Ministry of Munitions. Although many ideas were sent in only about 5 per cent. were worth attention. These inventions, of course, related to methods of destroying the enemy. In peacetime the subject field is far greater, and there is the element of opposition from established trades.

A Suggested Organisation

Sir Arrol suggests an organisation divided into three main sections.

(1) Investigation for selection or rejection with a sound unbiased report. The introduction of those selected to trade at home or abroad through the medium of correspondence, interview and exhibition, the latter to be in the order of about four per annum given in twelve industrial centres, thus providing each with an exhibition once in three or four years.

- (2) Practical and theoretical investigation of ideas, which have started wrong in commerce, on a cost plus per cent. basis of contract; the means by which the Mellon Institute built up its financial strength in just over a quarter of a certury, moving into a building bigger than Buckingham Palace at the beginning of the second World War, turning work away, together with the carrying out of the research necessary to the development of some inventions, which is definitely different to the research necessary for the maintenance and improvement of established constructive commerce.
- (3) The collection and tabulation, for quick and economic distribution, of current data published in the best of technical and commercial periodicals, and provided by our technical institutions and similar bodies in lectures and discussions.

The Institute of Patentees

All this can be achieved by the cooperation of our existing public bodies, the results being submitted to our new Government Department for adaptation and financial assistance as thought fit.

Section I could be undertaken by the Institute of Patentees, a public body which has been in existence for this kind of work since 1919. Enlargement and recognition is all that is required, as its basic principles are correct and the work done for its members active and extensive, although hampered by lack of support from industry and inventors whose ideas are sure of recognition and capital achievement. Co-operation with the patent agents and other public bodies could be extended to the advantage of all.

Section 2 could be undertaken by the Departments of Scientific and Industrial Research and Universities on a contract basis, assisted financially by the new Government Department when thought fit by the Board of Trade.

Section 3 could be achieved by our various technical and commercial institutions adopting a loose-leaf system of analysis of the best of current publications on the subjects akin to the profession or trade that they represent, selling short abstracts under classified headings at so much per sheet. A body like ASLIB could become a central collecting house for comparison with foreign publications once the system has become established. The extra work involved would only mean the addition of two or three intelligent personalities to the staff, and the money obtained would soon pay for the extra expense involved, with much to spare.

Probable Results

With such organisation and co-operation it can easily be seen that very soon results would more than pay for the cost of establishment and subject maintenance, and, with the Government financial backing, would be well provided for.

The finance provided by the Government could be amply covered by the profits of the Patent Office, which it is felt still run at a high figure, i.e., well over 50 per cent.

Suggestions Invited

These are a few preliminary notes put forward as shortly as possible to promote discussion, criticism and further suggestions on practical lines, which is the surest way to perfect the right and rapid development of a Government step, which will fill a long needed want, in the maintenance of the economic development of our export trade throughout the industrial world.

Professor A. M. Low, who is closely associated with the Institute of Patentees, writes making suggestions somewhat similar in character. The subject is an important one and I throw it open for discussion among my readers. Please mark envelopes "Inventions."

Power Model Aircraft—1




Fig. 2.—This little diesel-driven 18in. span model, fitted with thin, solid balsa wings, is tricky to land.

Control-line Models

THIS series of articles will deal with power model aircraft. This includes petrol, diesel and jet, free flight, control-line and waterplanes. I am starting off with control-line, for control-line flying has swept the American model world for the past few years, and is now intriguing people in our country.

High speeds of over 150 m.p.h. have been recently reached by the top line people in the U.S.A., and stunt flying has also been the order of the day. The winners of the stunt competitions put in as many hours practising as winning golf champions. Pure speed has a fascination for the engine enthusiast, but to the average modeller speed alone becomes rather boring and a trifle dizzymaking. There is a far greater thrill in controlling a model so that it performs spectacular figures in the air, something like the real thing. There is also a lot of fun to be got from mild stunting, allied to steady controlline flying, as a side line to free flight.

The fact that the pilot is limited by his length of line and having to fly around a circle definitely limits the thrill, but, neverand properly balanced. model's reactions to the "stick" movements can be seen even better than when flying a full-sized aeroplane. There is the background of trees, etc., to set off the manœuvres.

There are many different types of model aircraft that can be control-lined, although I regret to note that most of the model designers, and journals, too, foster one type only, which to my mind loses half the charm of experiment. One can, for instance, rig

up a really large model of 8ft. span and fly it slowly fitted with wing tip slots and even flaps, or one can fly a little screamer round at terrific

Control-line Models : Wing Sections : Small-sized Models

By C. E. BOWDEN, A.I.Mech.E.

theless, there is a great stimulation to be got out of skilful control-line flying, and as an old "full size" pilot I can assure any reader who has not yet tried this form of fun that there is a very real kick to be had from measuring one's skill in flying a model at the end of control - lines, provided the model is a sound one For one thing, the

scale speeds, powered by a large motor. One can try out many ideas which can be watched closely when control-line flying, as well as observing the effect of different wing sections, different pitch propellers at take off and during flight. Retractable undercarriages that work, bombs that can be dropped, and balloon bursting can all be indulged in. There is a first-class view by the pilot from inside the circle. There is also a method that allows the pilot to control the model from outside the circle, but we will content ourselves in this description with direct control from the centre of the circle so that newcomers to the game can easily grasp it.

It should be mentioned that all the above points form useful data when designing free flight models. Control-line flying particularly

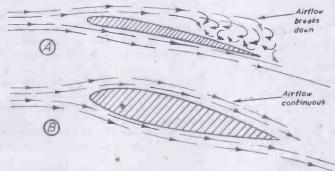
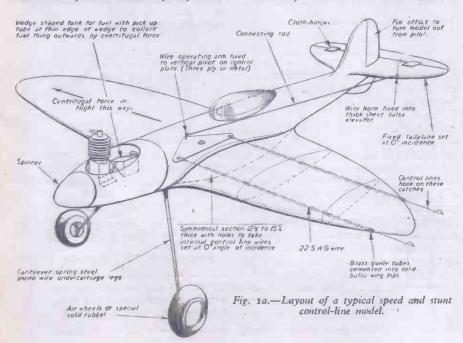


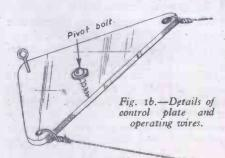
Fig. 1.—Control-line Wing Sections. (A) The solid balsa thin wing is critical and air flow easily breaks down at other than low angles of incidence. (B) The "thick" symmetrical wing section (built-up) is far less critical—flies with greater smoothness of control, is faster and lands better. Is now used almost universally in America for speed and stunt models.

suits the scale enthusiast, for practically any full-sized aircraft can be scaled down and will fly successfully as a control-liner. Lateral stability is taken care of by the outward pull on the lines, due to centrifugal force, and all the pilot has to worry about for the safe handling of his cherished scale job is the manipulation of his elevator for fore and aft stability.

"Stunt" Flying

The Americans started control-line flying, and we in this country are now rapidly becoming enthusiasts for the sport. There is still, however, a great deal of misconception over the subject in some quarters over here. As the Americans have put in a great deal of time on the subject, and have got leading results in speed and stunting, it behoves





us to study their methods that have been evolved from hard experience. We are really only feeling our way over here. The Society Aeronautical Engineers, the governing body of model aeronautics in Great Britain, have recently got out rules for control-line speed records, which will contests and add incentives and provide standards to aim at. The lack of really "hot" motors of the larger size in Britain is our trouble at the moment. Except for those of us who happen to be the fortunate possessors of the larger American motors which have been highly developed for this sport, and model car racing, we are short of suitable engines to catch up the all-out speeds that the Americans have attained. There are, however, one or two large motors on American lines being developed here now, and we do definitely excel in well-developed small and mediumsized diesels, which make very useful power units for the smaller control line models. Again, we are coming along with the glowplug motor, which, like the diesel, has the advantage of great simplicity, as well as cutting out the weight of ignition gear when in flight. I will deal with this form of motor

At the British Nationals this year some really first-class stunt control-line flying was attained by entrants using the small type British diesels. Peter Cock won first place with a 2 c.c. E.D. diesel "Competition" model. His stunts included five consecutive loops, outside loops, figure eights, and two laps of inverted flying. That repertoire is not too bad when using such limited horse-power. The second place was gained by D. Allen, using a 10 c.c. American Super Cyclone petrol motor, the model weighing 28 oz. The motor was mounted with its cylinder on its side.

its side.

I am fortunate in having a suitable garden control-line circuit on a close-cropped lawn, so that I can fly whenever opportunity and inclination dictate. A convenient summer house beside the flying ground acts as a nearby hangar. Thus no time is wasted, and there is always the temptation at hand to fly, and many people visit me with flying aspirations. All this leads to many new designs and plenty of practice, kept stimulated by having access to the doings on the other side of the Atlantic, where control-lining is really a hot number Although speed and stunting are the chief preoccupation over there, which puts us on to many valuable ideas in design, I feel that there are many other sides to control lining that suit the natives of this less highly specialised land. For instance, general purpose and scale models, and experimental machines

all intrigue. These offer a great deal of interest and fun to newcomers to control-line flying, and, indeed, to many a free flight enthusiast who only takes to control line work as a side-line, for, in my opinion, free flight takes a lot of beating, because of its adventurous uncertainty of where the flight is going to take the model. Once one has mastered C.L. flying it is more a matter of trying new models that one has conceived, unless, of course, one aspires to become a stunt champion, when daily practice will keep one's nose to the grindstone of ambition.

It is usual to find that a newcomer to control lining starts off with a small model, and this soon grows to more power and greater size. Anyway, I propose to discuss various aspects of control line models, and not limit myself to only one type. Our new friends can then decide for themselves what most interests them.

Wing Sections


Before one starts control-lining it is essential to decide on the type of performance that is required; the size of engine and model, and particularly the kind of wing section. I seldom see this wing-section business made

slightly coarse angles, and then lift becomes uncertain and drag sets in. Drag pulls up a model aircraft, and makes it fly badly and with uncertain control. Furthermore when landing time arrives and speed drops, the lift dies suddenly, and the model drops like the proverbial brick. How often. I have seen modellers turn their cherished model over onto its back when landing, and they accept this as a necessary part of the game. Also what a frequent sight it is to observe a model with a touchy, wavy flight path. None of these things need happen if a good wing section of nearly symmetrical or completely symmetrical shape is used. The latter is best for a speed machine, and the former for other types. The section must be fairly thick.

The Americans now use this type of section on all their real speed and stunt models. Since I tried the section I find the "flat plate" solid wing is dull to fly and difficult to land, and I have therefore discarded it for my own models. The advantages, sweet landing, and excellent handling features of the thicker symmetrical wing with a real section make such a vast difference to enjoy-

ment of control-line flying.

Fig. 3.—The small model shown has the same wing span as the machine seen in Fig. 2, but has the advantage of a thicker built-up wing section, and as a result flies under better control with greater speed range, and lands well. It is also faster. (See Fig. 1 for reasons.)



much of in British journals, and yet it makes or mars a control-line model. It makes the model's performance, and particularly it makes flying, easy or difficult. So let us first understand what a particular wing section does, and then we can proceed with detail design and operation. There are many people quite extensively, and have not yet learnt the American lesson of the importance of wing section for control-line flying. It was at first thought that a control-line model should have a very high wing loading as in full-sized fighter aircraft practice. Centrifugal force loads were over-

loads were over-looked. The thin wing of the "flat plate" variety was thought to be the thing and often still is. As a result, most of the early models had heavy fuselages, very small and very thin solid balsa wings, which led to many people dubbing a control-line model as a brick being whirled on the end of a line. If a good wing section is fitted there is no feeling of such an elementary article in operation.

Most aeromodellers will know that a "flat plate" type of wing is critical to angles of incidence. The air flow soon breaks down at even The thin wing made of solid balsa is useful for quick construction, and often for cheapness to suit certain kit models, but otherwise the keen modeller will do well to take a leaf out of the American book of experience, and use a "section." The illustration, Fig. 1, will make the section idea clear. Should a really slow flying model of the converted free-flight type be required, a normal free-flight section is suitable. In these cases I use a Clark Y or my own special section

The construction of a built-up sectioned wing is not difficult if done on the system described later in this article. The accompanying photographs will iron out any doubts the reader may have. Let us sum up by saying that small models can be quickly produced with the solid wing sanded to a thin section of the almost "flat plate" type, but that larger models are far superior flying machines if the thicker symmetrical, or nearly symmetrical sectioned wing is used. Even small models are usually nicer to fly when fitted with the latter kind of wing, with its built-up thicker section, and in America, the birth place of control-line flying, this section is used on all hot models irrespective of size. I have just completed a really tiny hot little speed model that flies delightfully, with a built-up wing, and powered by the famous baby American Arden glow-plug engine of terrific performance and light weight.

Fig. 2 shows a little solid balsa-winged model fitted with a 1 c.c. diesel. The wing span is 18in. This model is difficult to land without a fairly frequent turn over onto land without a fairly frequent turn over onto land without a fairly frequent turn over onto land without a pilot is experienced, whereas the same span model fitted with a wing section, as seen in Fig. 3, can be relied upon




Fig. 4.—Here we have a small 15in. span control line model fitted with a tiny 0.8 c.c. AMCO diesel engine. This model of the writer's was made in a couple of evenings from solid balsa. The component parts can be seen in Fig. 5.

to land right side up on all reasonable occasions, and furthermore the model is faster, although approximately the same dimensions and provided with a motor of the same

Weight

Weight must be considered, particularly if the reader wants to try manoeuvres like looping, which can be done even with small motors around the 1 c.c. diesel size, such as the "Frog 100," and the "Mills" 1-3 c.c. engines. A heavy model flies in a groove and requires considerably more energy, due to inertia, to move it rapidly from its path when stunting. So if the reader wishes to stunt fly he should design and build light, within reason. This does not suggest that we should build horrid paper-covered rubber duration affairs. Such models will spend most of their lives under repair or on the rubbish heap as crashed wreckage. It is quite possible to build a model lightly and yet robustly as explained in this article. "Paper bag" models are necessary for the smaller rubber duration models but show a lack of designing skill and experience when applied to power.

Small-sized Models

When considering sizes of models we must speak broadly, but it is possible to give rough indications. These dimensions will naturally vary according to design. Let us look at a few general examples of control-line model pictorially. This will help the newcomer to control-line work to get a sound impression. We have seen examples of 18in. and the even smaller 15in. models. The next popular size is the 24in. span model. This makes an excellent general purpose type of small model that is easy to transport and can be powered by motors that can be easily obtained in




Fig. 6.—The writer's "Bowden Bullet" 24in. wing span monocoque control-liner is fitted with a wing section that gives a large speed range. The model can be flown slowly without dropping out of the air when landing time comes along, or it can be speeded up by merely manipulating the control line handle.

put on the market as a kit. The model can be flown slowly with nose slightly up, but as soon as the nose is put down the speed rises assisted by its very clean aerodynamic form. The fuselage can be made from solid balsa or planked. The method of planking is shown later in these articles by photographs of the model under construction. The same model is also shown being

built from balsa block for those who prefer this method. The block is, of course, hollowed out for lightness. Contrary to popular belief planking in my opinion is the most simple method, and. therefore I chose it for the kit.

Before we resume discussion on the larger sizes of model, it is as well to explain points in connection with control-line length, for this affects the size of the model. Naturally a larger model has more weight which affects centrifugal




Fig. 5.—The baby model seen in Fig. 4 is here seen in its component parts when under construction. All parts are of solid balsa. Little models like this can be made very rapidly and can be flown in restricted spaces with short lines of about 25ft.

Britain, between I c.c. to 2-5 c.c. The size force problems and suits alonger line. gives us a range of many suitable and popular engines such as the Frog 100, I c.c. diesel or the larger Frog 180 diesel, the Mills 1-3 c.c. diesel, the E.D. 2 c.c., and the E.D. 2-4 c.c. Mark III diesels. The Majesco E.D. 2-4 c.c. Mark III diesels. The Majesco 2-2 c.c. diesel and a riumber of other diesels around these capacities are also well developed in Britain today. Then there is the Frog 160 glow-plug motor, and the E.D. Mark III which is also supplied as a glow-plug motor, and of course those fortunates who have a choice of American engines can get many glow-plug types.

Fig. 6 shows a model that I developed for this range of engines, and which has a wing section to provide for flying fast or slow to suit all kinds of people and yet provide a model with a modern streamlined new monocoque look! I call the model the "Bowden Bullet" and it has recently been

Control-line Length

Control-line lengths of 30ft. are useful for the small model, thus giving the operator a circle of 60ft. across. Longer lines of 55 to 60ft. are best for stunt work when larger models are used, because it gives the pilot greater space in a skyward direction in which to manoeuvre. Lines of this greater length require a more powerful motor to overcome drag. People unused to control-line models do not realise how great the effect of line drag is. It has a very large bearing on the ultimate speed of a racing model. Thus for the longer line a 5 c.c. diesel or a 9 c.c. petrol or glow-plug motor is the minimum for efficiency. A small model finds difficulty in carrying the weight and drag of the longer lines, and so keeping them taut. Lines that

are not taut lose control of the model and are quite useless. On the other hand too short lines make the operator dizzy and fail to give a sense of flying. The whole affair degenerates to the lump of lead on the end of a string status.

Speed models with large motors and jet models such as those using American Dynajet, which travel at speeds in excess of 100 m.p.h. should use wire-lines of 70 feet in length.

Provided a small model is built light it is quite possible to stunt it on the smaller lines of 30ft., although it means the operator has to do some smart stepping back on occasion to keep control.

Full Throttle

The best way to ensure that the model does not come in on the pilot is to fly with plenty of power at full throttle, when centrifugal force will do its work, and also matters can be assisted by offsetting the fin about 10 degrees outward against the circle. It is more effective and creates less drag to offset the entire fin than to have a trim tab which bends the air into undesirable eddies. In addition, it is advisable to have the motor looking slightly outwards. The latter can be altered so that there is just a nice steady pull on the lines. The pull should not be overdone.

(To be continued.)

TWO VEST-POCKET BOOKS!

WIRE AND WIRE GAUGES

By F. J. CAMM 3/6, or by post 3/9

NEWNES' RADIO ENGINEER'S POCKET BOOK

By F. J. CAMM 3/6, or by post 3/9

Obtainable from booksellers, or by post from George Newnes, Ltd., (Book Dept.), Tower House, Southampton Street, Strand, W.C.2.

Atomic Energy Research

Particulars of the New Research Establishment at Harwell



Atomic Energy Research Establishment. View showing two ex-R.A.F. hangars. A corner of the Chilton pre-fab site is on the right. (Crown copyright reserved.)

HE Ministry of Supply Atomic Energy Research Establishment was founded by a decision of the Government in November, 1945, and Professor Sir John D. Cockcroft was appointed director in January, 1946.

In order to provide a nucleus of accommodation and a prepared site, the permanent R.A.F. airfield of Harwell was allocated to the Establishment, and the building work

began in April, 1946.

Harwell was chosen because of its convenient geographical location, combining reasonable access to London with nearness to a large university (Oxford), for it was considered to be important that staff should have good opportunities for discussions with university colleagues.

Workshop and Laboratories

The permanent buildings of the airfield are being very fully used. The four hangars house large machines and piles and a central workshop. All save two of the barrack blocks have been converted into laboratories for physics, chemistry and biology. The navigational trainers house a high-voltage generator, diffusion columns for the separation

of isotopes, and chemical engineering work.
The "Link Trainer" houses the glass
blowers; the airfield workshop is used for nachining graphite to high precision, the water tower houses long columns for the production of "heavy carbon" for biological esearch.

In addition to this conversion of existing buildings, much new building has been done: Laboratories have been built along the sides of the great hangars. A large and very complex new laboratory is being built for work on the chemistry of radio-active materials. addition, brick hutting of a semi-permanent character is being erected to provide early accommodation for metallurgical, health and medical work.

A good deal of living accommodation existed n the airfield. The Officers' and Sergeants' Messes and two converted barrack blocks house single staff. The 80 or so permanent houses have been supplemented by two colonies, of too prefabs., whilst permanent mental Pile), was designed to develop 6,000 kilowatts of heat in its uranium metal bars. It is a slightly larger unit than Gleep but is a much more complex engineering structure. Owing to its 60 times larger power, the intensity of radiations inside is correspondingly higher and greater precautions have to be taken in its operation to prevent the escape of these radiations.

The large amount of heat developed is removed by swiftly moving air, which is sucked through the pile by a battery of fans and discharged through a high chimney stack. This pile will be used for testing the effect of pile radiations on the structural and physical properties of materials which will be used in future piles. It will be the main source of radioactive isotopes for this country,



General view of the A.E.R.E. workshops, for which one of the hangars is used. shop is in the foreground. (Crown copyright reserved.)

houses are being built in the nearby towns of Abingdon and Wantage.

The Establishment was designed to carry

out fundamental research and development in atomic energy. It is responsible also for providing scientific and technical information to the Controller of Production of Atomic Energy, Lord Portal of Hungerford, and his engineering organisation at Risley, which is engaged in the construction of higherpowered piles in Cumberland for the production of plutonium.

Atomic Piles

The first requirement for an atomic energy programme of this nature is to build piles. The first pile, GLEEP (Graphite Low Energy Experimental Pile), a simple unit designed to develop about 100 kilowatts of heat, was completed in August, 1947. It is being used for measurement of the properties of atomic nuclei, for testing the nuclear properties of materials used in the construction of piles and for the production of radioactive isotopes for biological, medical, scientific and industrial research.

The second pile, BEPO (British Experi-

and will make it possible to extend the supply of isotopes to members of the British Com-

monwealth and other overseas countries.

Its higher intensity will make possible many investigations in nuclear physics and chemistry which are beyond the capacity of Gleep.

The work of the establishment also includes fundamental research in nuclear physics. For this work, several machines are being built for the acceleration of nuclear particles. A tower used by the R.A.F. for navigational training houses a "Van de Graaff" generator. This machine consists of a high pressure vessel housing a moving belt machine which can generate 5 million volts. Inside the vessel are vacuum tubes through which hydrogen nuclei are shot and speeded up. They emerge into a pit below, where they are used to study the properties of atomic nuclei. A cyclotron is being built in one of the larger hangars.

Production of Isotopes

In addition to radioactive isotopes, the Establishment will produce separated stable isotopes of many of the elements. An element, such as carbon, consists of two varieties, having atomic weights of 12 and 13. The separate varieties, or "isotopes," have different nuclear properties, and it is often desirable to separate them for study. The separated isotopes are also of great use in biological and medical research since they are effectively labelled atoms, and the labels enable their life history in the body to be determined.

The Establishment is already producing separated isotopes of oxygen and carbon.

A small scale electro-magnetic separator

A sman scale electro-magnetic separator for other elements has been built and a much larger instrument, capable of separating the isotopes of any elements, is being erected in one of the hangars.

The chemical and chemical engineering problems are amongst the most difficult in the atomic energy programme. When uranium metal is placed in a pile, the new element plutonium is produced, together with radioactive forms of at least 30 elements, the fission products. The plutonium has to be separated from uranium, and the intensely radioactive fission products.

This radioactivity, together with the toxicity of the plutonium, requires great

Flectronic Instruments

An atomic energy project requires a great many electronic instruments. They are used for control of piles; for helping the work of radiochemists who follow their operations by measuring the radioactivity of their samples; for experiments in nuclear physics, and for the protection of health.

Portable instruments are at the hand of

Portable instruments are at the hand of experimenters to check the radiation intensity they are exposed to; fixed instruments in laboratories record the total dose obtained by operators in a day and ring alarms if the dose rises to too high a value; instruments in wash rooms record the radioactivity on hands, shoes and coat, whilst long recording tubes by doors record any undue radioactivity as a beemist leaves a building.

A Health Physics Group is responsible for the monitoring of scientists and their laboratories for radioactivity and radiations. The group also measures the radioactivity in the effluent from the Establishment, and sees that it complies with the rigid specifications laid down by the Medical Research Council.

A Medical Division is responsible for

the health of all workers in the Establishment. All are given a thorough medical examination on joining and this is repeated periodically. Workers exposed to radiation have their blood examined from time to time to see whether any change occurs in the number of cells due to undue exposure to radiation.

The Medical Research Council has established a radiobiological research unit at Harwell to carry out fundamental investigations into the effect of radiations on living matter. This group is now building up its facilities and staff. It will carry out researches on the possible effects on staff of continuous exposures to weak radiation as well as on the effects of large doses of radiation and possible countermeasures.

The work of the establishment is carried out by research divisions in theoretical physics, nuclear physics, general physics, chemistry, chemical engineering, engineering and metallurgy. Each of these is about the size of a large University research department and is directed by a scientist of the general standing of a University professor.

The problems of atomic energy are characterised by requiring the work of many sciences so that interdivisional working groups are formed for all major projects.

formed for all major projects.

In addition to the technological problems of the establishment, a good deal of basic research is carried out which is non-secret. This work is discussed at non-secret scientific meetings and published freely. A weekly colloquium is held at Harwell, and about half of these are non-secret, and are attended by outside scientists.

by outside scientists.

The establishment has very close links with the universities and industry. Many senior members of the project during the war returned to take charge of university departments. These scientists are now consultants to Harwell and some of them serve on the technical committee which advises the Department of Atomic Energy.

300 Million Volt Synchrotrons

A group at Malvern is directing the development of synchrotrons producing electrons of energies up to 300 million volts. It has recently completed the construction of a linear accelerator which produces electrons of four million volt energy by pushir g them along on the crest of a travelling electron wave.





Fig. 3.—General view of the 110in. cyclotron magnet during erection. The magnet contains 700 tons of steel. Some of the copper windings have been installed on the lower pole. There will be six pairs on each pole when the magnet is completed, containing a total of 70 tons of copper. At maximum power, a current of 600 amps. at 500 volts is passed through the coils. The gap between the pole faces is 40in. and it is in this gap that protons or deuterons are accelerated. (Crown copyright reserved.)

precautions to be taken to protect the health of the chemists. For this work, a new radiochemical laboratory, locally known as the "hot laboratory," is being built. This provides methods of shielding the chemist from radiations whilst intense ventilation sweeps away any radioactive dusts, and prevents their inhalation.

Buildings are also being erected for chemical engineers who have to translate the work of the chemists into semi-scale work leading to full scale engineering plant. The chemical engineers have also to study methods of extraction of uranium from the many kinds of ores in which it is found in different parts of the world, and suitable equipment is being provided.



General view of one face of Gleep. A neutron spectrometer, in which neutrons from the pile are diffracted by a crystal, can be seen in the foreground. (Crown copyright reserved.)

The Elements of Mechanics and Mechanisms—11

The Lever-Wheel and Axle-The Gear-Pulleys

By F. J. CAMM

(All Rights Reserved)

TONGS and shears are double levers of the third order. In digging with a spade the latter is used as a lever of the first order, the back of the spade forming the fulcrum, the load of earth on its upper surface the weight, and the power being applied to the handle. A pair of pincers forms a double lever of the first order, the pin on which the two handles turn being the common fulcrum. The resistance is produced by the cohesion of the nails. When the nail is dragged out by pressing the pincers sideways the latter acts as a single lever, the resistance being caused by the friction of the wood against the nail, and the fulcrum being the point where the jaws rest upon the wood.

A good example of a lever of the first order is a pair of scales, which consist of a beam having equal arms. If weights of equal mass

are suspended in each pan of the balance they will balance each other and the beam will assume a truly horizontal position. Most balances consist of a beam, a knife-



Fig. 1.—Beam scales—an example of a lever of the first order.

The Steelyard

Another example of a lever of the first order is the steelyard, in which the arms vary in length according to the mass of the substance which is being

weighed. The ordinary steelyard, invented by the Romans, consists of a steel bar, uspended by a steel ring or hook, while second steel ring carrying a hook is attached, as shown in Fig. I. A weight slides along the steel bar and the distances between the weight suspended and the fulcrum, and the fulcrum and the balance weight varies according to the weight suspended. These two distances virtually form the two arms of the lever, and the length of the power arm can be increased by sliding the weight farther from the fulcrum.

The steelyard is, of course, graduated by experiment. There are many other forms of the steelyard, including the Danish, in which the weight or counterpoise is fixed at one end of the lever, while the fulcrum slides along the bar. The object to be weighed is suspended from the end and the fulcrum is moved along the bar until it produces equilibrium. The

weight is indicated by the mark or line on the bar where the fulcrum is then situated.

Wheel and Axle

It should be obvious from what has been said that the lever is only practicable for moving a load through a comparatively small distance. If, however, we require to raise the same load from the ground to the top of a high building, the lever would not provide

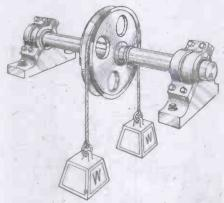
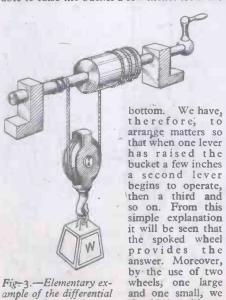


Fig. 2.—The wheel and axle, an example of a small weight lifting a larger.

a suitable means of doing it. There are many other examples where the lever in the form in which it has been dealt with would be unsuitable. For example, we should not raise an anchor from the bottom of the ocean by means of a simple lever. So devices have been produced which are really adaptations of the lever, or multiplying levers. We could, for example, use a rope to connect the bucket at the bottom of a well with a lever resting on the top of a well, but with any simple lever, say 5ft. or 6ft. long, we should only be able to raise the bucket a few inches from the



wheel and axle.

should be able to

gain all the advantage obtained from using a large number of separate levers. In Fig. 2 will be seen a grooved wheel mounted upon an axle running in bearings or plummer blocks. A rope passes round the large wheel and another rope passes in the opposite direction round the small wheel or shaft. When power is applied to the large wheel it will cause it to rotate, thus carrying with it the axle on which is wound the second rope. It will be found that whatever weight is suspended from the large wheel will raise a much greater weight attached to the smaller. The lever in this case will be provided by the distance from the centre of the large pulley to the centre of the shaft, and the radius of the shaft, in other words, the leverage ratio will be the radii of the two shafts. The axis of rotation is, of course, the fulcrum. If we consider that the ratio of diameters is 3: I we shall find that a weight of 1lb. applied at the circumference of the larger wheel will exactly balance a weight of 3lb. at the circumference of the smaller. If the weight at the circumference of the larger wheel is slightly increased it will cause the wheel to move round and the rope to uncoil, and in doing so it will cause



Fig. 4.—An example of the windlass, a form of the wheel and axle used for raising weights.

the other rope to be coiled on the shaft and thus the larger weight will be raised. It will be clear, therefore, that a wheel and axle acts entirely as a lever of the first order. Once the wheel starts to move the action will continue until every part of the wheel and the axle has played its part as a lever, until, in fact, the weight is raised it touches the axle.

A windlass is a good example of the use of the wheel and axle. Such a device is used for raising water from a well (Fig. 4). The crank represents the radius of the large wheel, and when this is turned by muscular force it causes the rope to unwind or to wind up on the cylinder. The ratio of leverage, as before, is the ratio of the radii.

The capstan used on board ship for raising the anchor is a further example.

The Differential Wheel and Axle

Fig. 3 shows an elementary example of the differential wheel and axle. Now we can increase the power of the wheel and axle in two ways—by increasing the size of the wheel or by diminishing the diameter of the axle. Finally, of course, the wheel would become too large for practical application, or the axle would become too thin to carry the weight; so that if we require a small power to raise a

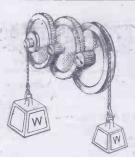


Fig. 5.—A train of wheels, showing how a small power or weight will balance a much larger weight.




Fig. 6.—The mainspring balance and fusee as used in some watches and clocks to provide a varying leverage.


great differential windlass or gear must be used. An inspection of the diagram shows that the axle is of two diameters, the rope being coiled

parts in opposite directions, so that as it is uncoiled from one it is coiled on to the other.

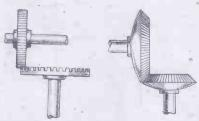
The weight is suspended from a pulley, and when power is applied to the handle or crank (which represents the radius of the wheel) and the bar is revolved one complete revolution the weight will be raised by an amount equal to the difference between the radius of the large part of the axle and the radius of the small.

The Fusee

In all watches and clocks, except those Fig. 8.—A crown and of the cheaper variety, the mainspring is spur wheel gearing



A large variety of mechanisms today make use of gears or toothed wheels for transmitting power from one shaft to another shaft. It is not necessary, however, in all cases for the wheels to have teeth. If the load is very light the wheels can be in the form of flat-faced pulleys, the circumferences of which are pressed into contact with one



with one another.



Fig. 9.—Bevel gears.

another and drive by means of friction Indeed, one or two of the early motor-cars had friction gears instead of the toothed gearbox as we know it to-day.

In factories machinery is driven by means of belted pulleys—a further example of gearing by means of friction drive (Fig. 7).



The more usual method, however, of transmitting power from one wheel to another is by cutting teeth on the circumference of each wheel. Let us examine Fig. 5. It will be seen that this is a train of wheels with weight applied to the grooved pulley on the right. The power is transmitted by the first pinion to the first gearwheel which carries another pinion meshing with another gearwheel. If the first pinion has five teeth, and the first gear 25 teeth, it will be obvious that the first gear will turn round once for every five turns of the first pinion. If the second pinion has five teeth, this will revolve five times for every one revolution of the final gear.

Now as the formula for calculating the ratio of gear trains is:

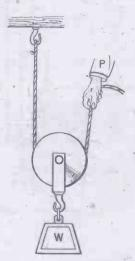


Fig. 10.-Movable pulley. coiled within a barrel. In some of the earlier watches, before the compensating balance was produced, the barrel was connected by a chain with the fusee (Fig. 6), which has a grooved conical body. The fusee is really a number of wheels of different sizes laid one upon the other, the largest being at the as that due to a small force applied to the rim of a small wheel. As the spring uncoils, its strength diminishes, but the fusee moves round at the same speed, for although the actual force exerted by the spring is less, yet it has more leverage because it acts on the rim of the larger wheels as the spring unwinds. In this way the fusee is made to revolve with uniform speed, although the actual force applied to it by the mainspring gradually becomes less. The gear at the bottom of the

The fusce is still fitted today to certain high-grade chronometer watches and clocks.

fusee, of course, drives the works of the

watch or clock.



Fig. 11 .- Single fixed pulley:

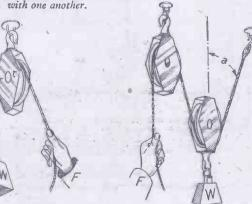


Fig. 12.—Oblique fixed pulleys used together.



Fig. 13.—Fixed and movable pulleys used together.

Drivers multiplied together Driven multiplied together,

it is obvious in this case the ratio it $\frac{1}{25}$

Such an arrangement would be called a compound train of gears, since it consists of more than one pinion and one gear; the smaller gear of two meshing gears is always called the pinion. Compound trains are always employed when a single pair of gears would be too unwieldy to accommodate in a given space. For example, if we required a reduction ratio of 25: I and calculation showed that a pinion of Iin. in diameter would be necessary, we should require a gearwheel 25in. in diameter to obtain the correct ratio. So we should use two pinions and two gears having a 5: I ratio, and as

$$\frac{1}{5} \times \frac{1}{5} = \frac{1}{25}$$

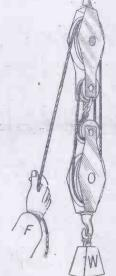
we have obtained the desired reduction ratio

by the use of smaller gears.

The wheel and axle, as we have seen, is an example of a continuous lever, and applying what we have learned about the lever we can see that a force of 1lb. applied in the case cited would exert a force of 25lb. on the axle on the final drive. The power may be still further increased by letting it



Fig. 14.-Double movable pulley.



- Another 15. double movable pulley.

act on the circumference of a pulley attached to the first driving pinion, and if this pulley is five times the diameter of the pinion, the final force exerted will be 125 lb., ignoring

frictional losses, of course.

Now there is a rule for finding the relation between the power and the weight in a train of wheels. Since in any train of wheels the number of teeth on any wheel is proportional to its radius, we can find out the relation between the power and the weight when there is equilibrium by multiplying together the number of teeth on the wheels and also those on the pinions, and then dividing the former by the latter.

When the teeth are at right angles to the

axle the wheel is called a spur wheel. If they are placed parallel to the axle it is called a crown wheel (see Fig. 8). By the use of two such wheels force can be transmitted at right angles, but by the use of bevel gears (Fig. 9) in which the teeth are inclined to the axis the force may be transmitted

at any angle.

Rack and Pinion

In some scientific instruments, such as cameras and microscopes, the tubes are sheave, whilst the framework in which the sheave revolves is catled a block.

When the pulley as a whole remains in the same position (Fig. 11), while the weight is being moved, it is called a fixed pulley, for the sheave revolves but the block does not move up or down. There is no mechanical advantage in using a fixed pulley; it is purely a contrivance of convenience, for there is neither a gain of power nor speed.

When a weight is suspended by a single rope the tension of the rope is proportional to the weight, the weight pulling downwards with a certain force while the rope pulls upwards with an equal but opposite force. If we double the weight we shall double the

tension of the rope.

Presume, however, that we hang the pulley up with two ropes or, what is tantamount, pass the lower end of a single rope round a pulley (Fig. 10) and suspend the rope from the pulley, then, if the two ropes hang parallel to each other, the tension of each will be equal to one-half of the weight. If we take hold of the free end of the rope and pull upwards, we shall thus be able to support

Let " represent the number of pulleys. Then:

 $W = P \times 2^n$

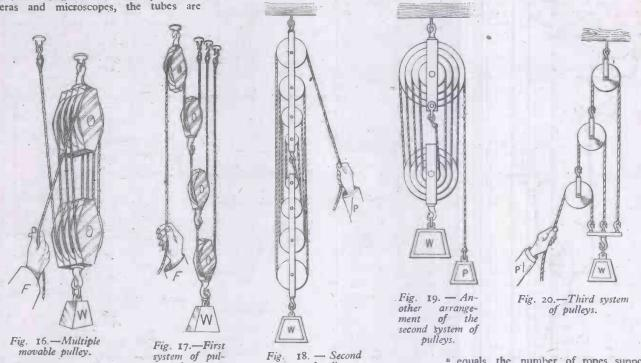
Let the number of movable pulleys be three, then:

 $W = P \times 2^3$ $W = P \times 2 \times 2 \times 2$ $W = P \times 8$

Hence, with three movable pulleys, any given power or force is able to support eight times as great a weight or resistance, ignoring friction. If the number of pulleys be increased to six, a given force or power would be able to support a weight 64 times as great—that is, 2 raised to the sixth power.

Second System of Movable Pulleys

This is shown in Fig. 18, from which it will be observed that the same rope passes round all the pulleys. As the tension of the rope is the same in every part, it will be noted that the weight is supported by eight ropes, so that each rope will only have to bear one-eighth of the weight and, consequently, the power applied need only be one-eighth of the weight in order to produce equilibrium. If



moved in and out by means of a rack and pinion. The rack is a toothed bar, and it may be considered as part of a gear of infinite radius, since a part of the circumference of a gear of infinite radius would be for all practical purposes a straight line. Some jacks, as used for hoisting weights, make use of a rack and pinion.

There are many forms of gears which will be dealt with later on.

The Pulley

We have already seen that by means of a rope we can alter the point of application of a force. Usually a rope is employed to change the direction of the force and its magnitude. It is often necessary, for example, to raise weights from the ground to a considerable height. We could tie the end of the rope to the weight and throw the other end over a beam and then pull on the end of the rope, thus changing the point of application of the force as well as its direction. But there would be considerable loss of power due to friction over the beam, and that is why pulleys are employed. The wheel is called a

a weight of 200lb, with a power of 100lb., and when the weight rises the pulley will rise with it. Hence, by using a movable pulley we have gained power. This gain is accompanied by a loss in space, because to raise the weight Ift. we must shorten each side of the rope Ift., and to do this the power applied must move upwards through a space of 2ft. Thus, what is gained in power is lost in space or speed, as we saw

system of pulleys.

First System of Pulleys

We have already considered the three orders of levers and it is now necessary to study the three systems or combinations In the first system (Fig. 17) there of pulleys. are several movable pulleys with separate ropes, one end of each rope being attached to the supporting beam and the other to the The topmost or fixed pulley can next pulley. be ignored, since it does nothing more than to change the direction of the force. In such an arrangement, when there is equilibrium, the power need be only one-eighth of the weight, as will be seen from the following rule.

e equals the number of ropes supporting the weight:

 $W = P \times n$

In this diagram the pulleys for the sake of clarity are shown spaced apart. In actual practice, however, it is far more convenient to dispose them side by side as in Fig. 19, because it permits the weight to be raised through a considerable distance before it is stopped by the pulleys coming in contact with one another.

Third System of Movable Pulleys

Fig. 20 shows another way in which several movable pulleys may be employed to raise a weight. It will be seen that all the ropes are fastened to the weight by any convenient means. The other end of each rope passes over a pulley and is fastened to the pulley next to it. The weight is supported by the three ropes, but not equally by each one. If the power be Ilb., then the tension of the rope on each side of the lowest pulley is 1lb., but the tension of the next rope will be 2lb. on each side, and similarly the tension on the parts of the rope which passes round the high pulley will be 4lb.

Gas Water Heaters—2

Their Construction, Operation and Installation

(Continued from page 363, August issue)

N a previous article we considered construction and operation of instantaneous gas water heaters in a very general way. It is the intention to delve rather more deeply into the intricacies of design in this article. Firstly, let us consider the automatic valve, which is divided into two sections: (1) the water section, and (2) the gas section. The water section offers a means of accepting water from the house supply (whether it be town's water or tank water), doing useful work with some of the water pressure and forcing the water through the body with most of the remaining pressure. The useful work which is done is correlating the flow of water and gas when a water-tap is turned on. Other

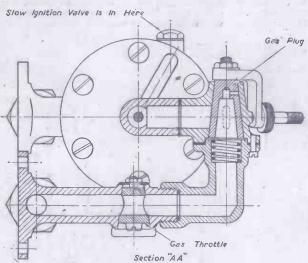


Fig. 6.—Section on line AA. (Fig. 7.)

objects which can be achieved in the water section are: adjustment of the water rate by means of a water throttle or water governor; a means of ensuring slow ignition of the gas supplied to the burner, thereby preventing rather disturbing minor explosions or "bangs." Another effect which can be obtained by means of using a water section is variation of temperature of the water whilst the heater is working. This occurs only in designs which incorporate a temperature selector.

Let us now pass to consideration of the gas section. This offers a means of accepting town's gas, ensuring that gas flows at the same time as water, and passing the gas on to the burner for ignition. Other objects achieved by the gas section are: adjustment of gas rate by means of a gas throttle or gas governor; also supply of by-pass gas to feed a pilot-light, which enables the burner to light immediately the main gas flow commences. The burner is considered as part of the gas section. Burners are generally of the luminous flame type, i.e., there is no primary air supply as, for instance, in the case of a bunsen burner. In the best designs of heater, the pilot is made to play on a bimetallic strip which, in turn, controls a safety valve. The effect is, of course, to cut off a supply of gas to the burner if the pilot flame should be extinguished.

Operational Details

It would be as well at this stage if we related the foregoing remarks to a particular design. This is shown in Fig. 7. Water enters the inlet and passes through a filter. It proceeds through a venturi along to a water throttle

detailed construction of the slow-ignition valve is shown in Fig. 7. will be seen that a small ball is free to move in a closed tube, which has a hole at one end and some holes on the ry. When water periphery. When water is pushed from the top of the diaphragm, pressure and velocity cause the ball to seat on the hole in the end of the tube. Water is then forced past! the small aperture left between the tapered portion on the outside of the tube and the step in the water section body. This aperture can be adjusted by means of a screw thread on the front portion of the valve. Adjustment is usually effected When by screwdriver. water flow ceases, i.e., when the tap is turned off, pressures on the top and bottom of the diaphragm become equalised. The gas valve spring spring then forces the diaphragm to assume its original position. This sucks back water into the space above the diaphragm. This action has to be accom-

By C. LANGFORD

and so out via a union to the body. The slow-ignition valve is inserted in a passageway connecting the throat of the venturi with the water space above the diaphragm. The diaphragm is best made from a soft rubber. A plate on the top half of the diaphragm ensures that any movement is transmitted to the plunger, which passes through a stuffing box and then operates the gas valve. The principle of operation is this: water under

pressure passes through the venturi; by Bernoulli's theorem, increase of velocity in the throat causes a decrease of pressure at that position. This decrease of

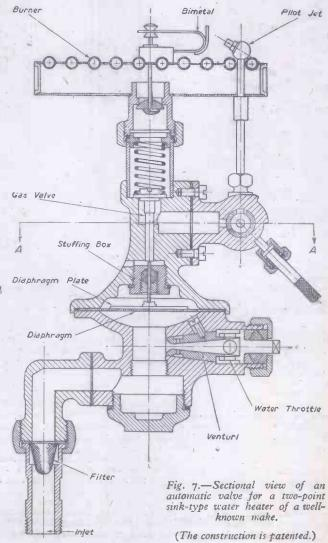
pressure is transmitted to the space above the diaphragm, with the result that a pressure difference is set up between the bottom and top of the diaphragm. As the diaphragm is free to move, this causes an upward movement of the plate and of the plunger. The speed of this movement is controlled by the slowignition valve. A more

plished as quickly as possible, and so the little ball is permitted to roll away from its seat and thus allow a greater volume of water to flow per second.

The water throttle can be incorporated in a number of ways, but its principle must be either that of the plug tap or the screw down tap. It is, therefore, not proposed to say any more about this component.

Gas Section

That brings us to the gas section. We have seen that when the hot water tap is turned on and water flows through the heater, a plunger in the water section operating through a stuffing box imparts motion to a springloaded gas valve. If we assume that the pilot light had previously been lit and that the main gas had been turned on, then gas is able to flow from the inlet through the filter and gas throttle, through the main gas plug past the gas valve, past the safety valve into the burner, then through the very small pinholes in the burner (about 100 in a heater), whence it is ignited by the pilot flame. Some form of interlocking device between main gas and pilot gas is advisable. In the illustration this takes the form of a combined handle and spring-loaded plunger, which, when moved, rotates the gas plug and at the

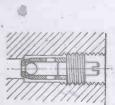


appropriate positions comes up against stops. At the "pilot on" position the handle needs to be pulled outwards when further angular movement is possible, thus permitting the main gas to be turned on.

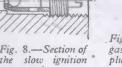
When the pilot is lit it plays on a hairpin bimetal, the ends of which gradually close as the bimetal becomes hot. A valve spindle is connected to the top end whilst the bottom end is firmly secured to the burner. effect, as the ends close, is to open the safety valve in the burner. This heating up process takes about half a minute and until the safety valve has opened the burner cannot The gas throttle consists of a function. tapered plug in a tapered housing. Through the plug is a hole equal to the bore of the The plug can be rotated to effect inlet pipe. adjustment in the gas rate. A screwdriver is needed to adjust the throttle (see Fig. 6). A cap ensures that after setting it is not easily interfered with. The gas plug supplies both main and pilot gas (it must be pointed out that this is not usual on all water heaters; most types embody separate main gas and pilot plugs, although one well-known make does incorporate a combined gas valve and main gas plug, as in Fig. 8). This gas plug should be spring-loaded and greased so as to prevent seizing.

There are one or two points of interest about this part of the gas section which should be mentioned before passing to consideration of the burner. One is that some means must be found for preventing water from entering the gas section if a leak should occur in the

stuffing box above the gas section. For instance, a drilled hole can be used for this purpose. Another point is the rather accurate strength of spring required for the gas valve; too strong a spring means increased force to open the valve which, in turn, means increased head pressure to operate; too weak a spring means that the valve may not be returned to its seat.



valve.



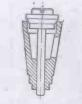


Fig. 9.—Combined gas valve and gas plug. (An "Ascot" patent.)

Consider another point. On the underside of the valve head is an enlarged diameter which almost coincides with the diameter of the gas passageway. This is made use of, together with the slow ignition valve in the water section, to ensure that no bang occurs when the burner lights up. There is, in fact, quite a distinct "two-stage" ignition.

The Burner

Now let us turn to the burner. This consists of a number of small pipes brazed

together on to a horizontal main supply pipe. In the centre of this main supply pipe is an adaptor which enables the burner to be attached to the gas section by means of a union nut. This adaptor also contains the seating for the safety valve. As mentioned earlier in the article this safety valve is controlled by the movements of a hairpin bimetal and whether or not the bimetal moves depends upon the pilot light; if the pilot is alight the bimetal opens the valve; if it is out the bimetal closes the valve. The small tubes are drilled with very small holes (about .025in. diameter) whose spacing must be carefully determined with respect to air supply. The best way of doing this is by experiment.

The relative position of pilot and bimetal is of great importance because of the need easily to light it up. The pilot, shown in Fig. 7, is fixed to the burner because of the need for accurate positioning and also because of the reduced chance of damage when the burner is removed from the gas section. This can be done by unscrewing the large union nut on the main supply pipe, and also the small union nut on the pilot pipe. The observant reader may have wondered why the pilot head is tilted at an angle. The answer is that products of combustion falling from the body in the form of powder and small flakes tend in time to block up the very small hole in the pilot jet.

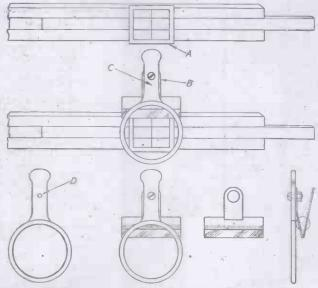
Consideration of the body must be left to future article.

(To be continued)

A Slide Rule Magnifier

By H. D. SMITH

MOST slide rules on the market to-day have a noticeable fault, viz., the glass of the cursor slide (A) is not too clear, and some magnification of the same is needed if a slide rule is used a great deal. The gadget shown in the accompanying illustration remedies the defect. All that is needed is a small Perspex hand magnifying glass (C) about 12in. diameter, and a paper clip (B) about 11in. long. Most chain stores stock these commodities, and they are Having provery cheap. cured the paper clip, place it on the cursor of the slide rule, then lay the magnifying glass on the slide rule and paper clip, note the position and drill the hole (D) to take a 4 B.A. screw and nut. The idea is so simple that, after a



Details of a simple magnifier attachment for a slide rule.

test is made, one finds that this gadget can be other instruments where great accuracy in used for attaching to vernier calipers and measurement is required.

WORKSHOP CALCULATIONS TABLES AND FORMULÆ

Eighth Edition

by F. J. CAMM

A handbook dealing with methods of calculation, solution to workshop problems, and the rules and formulæ necessary in various workshop processes. It contains all the information a mechanic normally requires.

From all booksellers, 6/- net, by post 6/6 from the publisher,

GEORGE NEWNES, LTD. (Book Dept.), Tower House, Southampton St., W.C.2.

Aviation Notes

"Bristol" New Type 170

FIRST of three "Bristol" New Type 170 Mk. XXIA "mixed" version aircraft to be put into passenger and freight services with the Societe Indo-chinoise de Transports Aeriens, recently made its delivery flight to Saigon, Indo-China. The flight of 7,100 miles, with night halts at Athens, Baghdad, Bahrein, Sharjah, Karachi, Calcutta and Bangkok, was completed in 46 flying hours. Indo-China is another addition to the ever-growing list of countries where Type 170 aircraft are operating.

The need for an aircraft capable of carrying a mixed cargo of passengers and freight, yet convertible for a full payload of either, is admirably met by the Mk. XXIA which can be changed in a few minutes from a 32-seater air-liner to a freighter capable of lifting

a payload of five tons.

The Handley Page Hastings

THE "Bristol" Hercules-engined Handley Page Hastings, which left England on March 11th last on a demonstration tour of Australia and New-Zealand, has returned after approximately 160 flying hours, during which the aircraft covered more than 35,000 miles.

An outstanding feature of the flight was the consistently high cruising speed of the Hastings which, on the outbound flight, bettered by some hours the best time previously recorded by any aircraft operating the route on a regular air-line schedule.

viously recorded by any aircraft operating the route on a regular air-line schedule.

An example of high-speed cruising was logged on the stage between Karachi and Ceylon when the aircraft, flying at an allup weight of 77-78,000lb., covered the 1,790 miles in five hours ten minutes. This represented an average of 347 m.p.h. at 20,000ft. on an engine power of 1,000 to 1,050 b.h.p. Other performance figures obtained during

Other performance figures obtained during the flight reveal that at 10,000ft. a horse-power output of 800 per engine gave the aircraft—while loaded to the all-up weight—a true air speed of 249 m.p.h. or 185 knots.

Ingenious Puzzle

THE puzzle described below became a world craze during the latter part of the last century. It was invented by Sam Loyd, who, like the late Henry Dudeney, was a self-taught mathematician with a kink for creating problems, puzzles and posers.

He contributed extensively to the magazines

on the subject of puzzles, which were sometimes mechanical and sometimes mathematical. It was in 1896 that Loyd, who was then on the staff of the Brooklyn Daily Eagle, evolved, under the title of "Get Off the Earth Puzzle Mystery," the puzzle here shown.

A large prize was offered for the correct solution but no energy work.


solution, but no one won it!

It will be seen that there is a disc of card eyeletted to a rectangular piece of card, and printed eccentrically around the disc are some Chinamen, part of each Chinaman appearing on the outer card and another part on the disc. In one position there are 12 Chinamen. When the disc is revolved around one-twelfth of a turn there are 13! Study their faces, their postures, their swords, pigtails, ears, or any other feature.

In one position there are 12 pairs of eyes, 12 pigtails, etc., and in the other 13. The puzzle is, where does the extra Chinaman

come from !

The puzzle was launched at a time when there was great hostility towards the Chinese, and Loyd evolved the idea of his puzzle with the dual purpose of providing entertainment and drawing public attention to what was then



Thirteen Chinamen are here seen.


termed the Yellow Peril. Many hundreds of thousands of these puzzles were sold, and Loyd must have made a good thing out of it. People could be seen in trams, buses and trains endeavouring to find the solution, and indulging in fierce arguments, often ending in blows. It was not until some years later that

Loyd gave away the solution.

Another of his puzzles was the famous "Fifteen Block Puzzle." A shallow tray about 4in. by 4in. contained 15 blocks each 1in square, and numbered 1 to 15, leaving one vacant space so that the blocks could be shifted around. The puzzle was to place the blocks in higgledy-piggledy, and by sliding blocks in higgledy-piggledy, and by sliding them around to get them into their correct numerical order in four rows: 1, 2, 3, 4; 5, 6, 7, 8; 9, 10, 11, 12; 13, 14, 15. Almost invariably, after a lot of juggling with the blocks, the first three rows could be got into order, but the last three would be in the order 15, 13, 14. Loyd offered a big prize to anyone who could solve that position. He was, of course, perfectly safe in doing so, since two transpositions are necessary in since two transpositions are necessary in order to get the blocks in their correct order, and there is only one space in which to do it.

Loyd had announced that the puzzle could be solved, and so it can by means of a trick. All the competitors had presumed that the figures in the blocks had to be arranged in their numerical order horizontally. When Loyd published the solution of the 15, 13, 14 position, it was found that they could be placed in their correct numerical order vertically!

But the puzzle here shown beat the "Fifteen Block Puzzle" in popularity, and it was helped on its way, as stated earlier, by the intense world hatred of the Chinese at that



A slight turn of the disc and there are only twelve Chinamen.

time. Readers may care to make up one of these puzzles.

Construction

Cut out the two parts on this page and carefully stick them down on a piece of stout cardboard. Place them under pressure until the glue is quite dry, and then punch a hole suitable for a small shoe eyelet in the centre of the circular disc. Punch another hole in the centre of the white space and eyelet the two together. Adjust the positions according to the asterisk on the left-hand side. If necessary, a simple stop can be fitted to restrict the movement between the limits of the 12 and 13 positions.

How many readers can find the solution to this puzzle? I shall not give it away this month, but I offer book prizes to the senders of the first six correct solutions opened.

Envelopes containing the solutions opened.

Envelopes containing the solution should be addressed to "Chinese Puzzle," c/o The Editor, Practical Mechanics, George Newnes, Ltd., Tower House, Southampton Street, Strand, W.C.2.

The solution does not necessitate readers sending in the complete puzzle. F. J. C.

Automatic Telephony for the Blind

Details of St. Dunstan's Novel Device

THE increased number of men of the Second World War who have been maimed, that is, the loss of one or both hands, as well as being blinded, received at St. Dunstan's has imposed an interesting and at the same time difficult task upon the Technical and Research Department of that organisation in order to give the sufferers an objective in life. Artificial limbs have in many ways supplied substitutes for hands and have enabled the war-blind-maimed to perform many normal operations.

St. Dunstan's has recently developed an ingenious telephone arrangement which enables the blinded-handless man to be entirely independent of help in the use of the instru-

ment.


The basic principle is that instead of raising the portable receiver to the ear, the ear is placed to a fixed receiver, whilst the operation of making contact, when the bell rings, and of ringing-off on the conclusion of a conversation, is done by means of a foot unit, containing two pedals, one for each of the above operations.

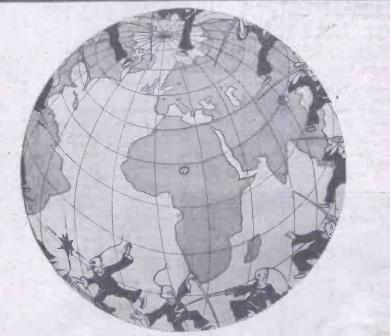
The new telephone is supplementary—an extension if you like—to the ordinary G.P.O. instrument, being connected with a flex. It consists of a firm wooden base into which is fixed a perpendicular steel rod about 2ft. high. To this is attached the ordinary telephone receiver fixed in a carrier which can be raised or lowered to any point vertically or laterally at will. A flex connects this unit with the ordinary telephone. On the floor is the foot lever unit connected with the table unit by a flex.

Thus, when the blind-handless person hears the bell ring announcing an incoming call, he places his ear to the fixed receiver and simultaneously he presses one of the pedals with his foot and carries on conversa-tion. Pressure on the second foot pedal restores the whole mechanism to normal when the conversation is finished.

If he wishes to initiate a call he depresses one of the pedals and also a plunger inserted in the wooden base which dials "O," thus calling the exchange operator whom he invites to get his number for him, which, being done, the caller carries on his conversation, depressing the second pedal when he has finished.

But he can be independent of the exchange





The two parts forming the "Get off the Earth" Puzzle.

operator entirely by the use of a mechanical key sender, which is connected with the wooden base and performs the functions of "dialling." The "sender" is a miniature typewriter with ten keys. This is worked by the artificial metal "finger" with which every handless man is supplied for the purpose of typewriting. He has memorised the ordinary dialling apparatus and adapts it to the numbers on his key sender.

This apparatus has proved most successful

for the blinded amputees who carry on business which involve frequent telephoning.

A number of St. Dunstaners, blindmaimed men, are conducting successful businesses as motor haulage and motor hire transport.

As stated above this telephone apparatus is supplementary to the ordinary telephone, and does not impede the sighted person using the standard telephone installed in the normal way.

Practical Pottery Repairing

Some Hints on the Materials and Methods Used

By J. F. STIRLING

N times past, no one ever bothered greatly about the repair of articles of china, pottery and other ceramic objects unless, of course, they were of an antique description or in some other way, sentimental or otherwise, particularly valuable. The common cup, the dish, the basin, plate or saucer when it "came apart" was usually discarded with very great promptitude into the ever-waiting dustbin. For pottery and china in those days were commendably cheap and easy to obtain.


But now things have changed. Potteryfor the home market, at any rate—is no longer plentiful. Neither can it be obtained at a low price. Furthermore, the pleasing colours and designs in which domestic china and crockery used to be turned out by the manufacturers are denied to us at home, although such articles are showered on to the overseas markets.

That is why good crockery is at a premium these days. That is why it is now being looked after and cared for more than ever it was before. For a good and a pleasing article of pottery, no matter whether it be of the best and the most decorative china or merely a well-formed but more utilitarian household dish or jug is, to all intents and purposes, when broken, a thing which is "lost and gone forever." It cannot be replaced.

A pottery object which has been dropped and smashed into a hundred or more pieces is, indeed, beyond redemption, unless, perchance, it happens to be an article of extreme value, such as an ancient Chinese vase, in which case the fragments may be collected and sent off to an expert for "invisible mending," the cost, in this instance, being only of small consequence.

Ceramic Surgery

But there are many ceramic articles of everyday use, to say nothing of those more valuable pieces which have an antique or decorative value which, in the course of time, succumb to the effect of "wear and tear." They develop cracks, become badly chipped, have large pieces knocked out of them and suffer other and varying types of injuries.



A decorative Italian jug which was accidentally.damaged.

Sometimes a cup or bowl will be broken cleanly two halves, or a may have a hole knocked in its side. decorative pottery figure may be unfortunate enough to have one of its arms or legs knocked off. The more humble domestic teapot may suffer spout-fracture or some similar trouble. Even your best china store jar, a Victorian product of doubtfor sentimental reasons, has long lain on the top shelf of the kitchen store cupboard, may, in one way or another, accidentally suffer mechanical damage.

Well, all these everyday injuries which are apt to occur to the domestic crocks can, provided they are not too extensive, generally be remedied by one process or another of what we may term "ceramic surgery," whereby pottery pieces are carefully prepared and cemented together, bits are wired or riveted on, missing pieces are skilfully filled in with a sort of artificial porcelain, surface defects are painted over and other injuries made good. Of course, it all takes time

and care, but handy, deft and skilful fingers can often work wonders in the technique of ceramic surgery.

Mending a Plate

The easiest task in the art of pottery surgery is to mend a plate, a cup or dish which has been broken cleanly in two.

First of all, the two pieces should be very carefully washed in soap and water, great care being taken to avoid all grease contamination. When the pieces are quite dry (and not before) they should be fitted together to make sure they will join up correctly when cemented together. This having been done, the contacting surfaces are lightly smeared with a very thin film of cellulose cement. The cement is rubbed into the contacting surfaces with the finger-tip and it is then left to dry—preferably overnight. This provides each surface with an effective "keying" layer.

To join up the pieces, give the prepared surfaces a light smearing over with cellulose cement. Then fit them together and hold them together under slight but effective pressure for a few hours. In applying this necessary pressure, be very careful to see that the two pieces are not pushed out of position. Often enough, a strong elastic band round the two articles is all that is required. A very light press may sometimes be used instead, and, with care, the two pieces forming the complete article may merely be wrapped round with damp string—damp because when the string dries it contracts and thus tightens up, thereby keeping a firm



ful beauty and utility which, A close-up view of the upper edge of the damaged Italian jug, for sentimental reasons, has



filled in with a sort of The same jug edge neatly repaired by moulding and awaiting artificial porcelain, surface skilful repainting of the moulded portion to match the surrounding defects are painted over and

No Animal Glue

Do not use any type of animal glue for pottery cementing. It is messy stuff for this job. It stains—often indelibly. Its holding powers are not very great in these circumstances and, worst of all, it is not waterproof. A casein/glue can be used, but generally it is more trouble, in these instances, than it is worth. Ordinary cellulose cement is the best. It can be purchased in tubes almost anywhere, and a little of it goes a long way when used in the manner described above.

If you wish to make this cement for yourself, you can do so by dissolving clear scrap celluloid in a mixture (about equal parts) of amyl (or butyl) acetate and acetone. Alternatively, you can dissolve the celluloid in the liquid which is known as "cellusolve," this being a clear, water-white liquid of high solvent powers.

The solution of the celluloid must not be made by heating the solvents. Cut the celluloid up into thin shreds. Place it in a bottle, and half fill the bottle with the solvent. Cork the bottle and leave it to stand overnight. During the next day shake the bottle frequently. The celluloid will dissolve to a thickish liquid. For cementing purposes, the solution should be about as thick as glycerine, if not a little thicker.

There are two other cements which can be used for pottery repairs. The first is a comparatively new and unknown one, consisting, as it does, of a simple solution of clear Perspex in trichlorethylene. This is made up in just the same way as above, and it forms a thick, almost rubbery solution.

The other cement is Canada balsam, long


the favourite of microscopists and all optical workers. Canada balsam is a natural crystal It is soluble in benzene, chloroform, naphtha and other liquids. It forms a highly viscous solution which will stick glass, pottery and other smooth objects. Its joints are up the white filling which you have placed therein.

Decorative china and other ceramic articles which become cleanly fractured are usually riveted together in addition to being cemented up. The rivets give additional strength, and,

being fitted at the back of the plate or dish, they do not show. A good example of pottery riveting will be seen in one of the photographs accompanying this article. In this particular instance; by the way, the rivets were put in about 30 years ago, and they have lasted ever since. The cement used in addition to the rivets was a "natural" one. Its formula sounds rather extravagant in these food-shortage days of ours, the composition of this cement being stated to have comprised: Ioz. finely grated cheese, loz. finely-powdered quicklime, these two ingredients being made into a paste with the white of an egg. There is no doubt that this composition would be effective, since it combines in the one formula albumen and casein, together with lime, which induces a setting and hardening action, but, as you will see from the photograph, the actual cementing of the pieces was badly done-most probably owing to the thickness of the cement-leaving an objectionable and dirt-gathering line between the joinedup pieces.



A decorative Willow-pattern plate, to all appearances whole and



Rear side of the plate shown above, giving a close-up view of the extensive riveting procedure.

strong, but it has the disadvantage of taking about a month to set and to harden, during the whole of which time the contacted fragments must be under continual pressure in a warm atmosphere.

All the above cements are waterproof and have good adhesive strengths, even when used on an edge-to-edge joint. They are, also, non-poisonous after setting.

Treating a Crack

Sometimes an ominous crack may develop in a piece of china or pottery. Even if such an article does not come to pieces within a few days the crack will grow. It will gather dirt and will become unsightly. The best way to deal with such an occurrence is to adopt prompt measures. With the tip of the little finger, work a little precipitated chalk, or, better still, magnesium carbonate (which is "the whitest thing on earth") into the crack, and afterwards, with the same finger-tip, work some of the class callulates as a second of the class callulates. work some of the clear cellulose cement along the line of the crack. Most of the cement will remain on the surface, but a little of it will seep down into the crack and will seal

Riveting Pottery

Expert china repairers use a diamond-tipped drill for making rivet holes in pottery. With care, howpottery. With care, how-ever, the necessary rivet holes can be drilled with a small Archimedian drill, using a very fine tip. Again, a small three-cornered file can be hardened by heating it in a fire to red heat and then by plunging it in cold water. The file is then ground to a fine point Such an article is of great

on a grindstone. use for making a tiny scratch on the pot surface for the purpose of "starting" the drill, but, with great care, the file-point itself can be used as a drill. In this instance much care is necessary to guard against undue hand pressure, which would only result in an irregular hole being made and its edges splintering, or the article breaking altogether.

Generally, the drilling can be done "dry," but, if a lubricant is necessary, use turpentine - the genuine stuff, not the nowadays ubi-quitous "turps. sub.," which is merely a fancy name for thin white spirit and, often enough, for paraffin oil.

to let the drill go right through. It is suffi-cient to stop when the drill is about threequarters way through. This will prevent unsightly protrusions of the rivet-ends on the "face" of the plate or dish.

Having made all the necessary rivet holes, pack, them loosely with a suitable rivet cement (to be described afterwards), and gently insert and push down the rivets, which, ordinarily comprise merely U-shaped pieces of wire-either iron or copper, the latter being

Although no one has ever done it, it ought to be possible to use rivets of a transparent plastic, such as Perspex, cementing these in their holes with the special Perspex cement described above. Metal rivets, in the course of time, often tend to stain their surrounding parts, but plastic rivets would not be liable to this disadvantage.

Sometimes when a dish, plate or other vessel, ornamental or otherwise, is riveted-up, some of its parts may be missing. Such gaps, however, provided they are not too extensive, can usually be filled in by the process to be described later in this article.


Missing Handles and Spouts

When a handle is knocked off a jug or when a spout unfortunately comes apart from its teapot, the extent and the success of a possible repair must be governed by the extent of the damage. With care a handle may be riveted to a jug or other container, but, in this case, it is always advisable for the rivets to go right through the walls of the vessel so as to give maximum strength. is usually possible to rivet a spout to a teapot, the edges being joined up in the usual manner and two or three rivets being inserted in the sides of the spout. In this case, the rivet holes should not go right through the spout owing to the difficulty of cementing them up afterwards and of making them liquid-tight. Additional strength could be given to this assembly of the spout by tightly binding the outside with fine wire and carefully painting over the wire turns with a suitable cellulose paint, which, when put on in two or three coats, would withstand a lot of washing before it began to wear.

"Crazed" Crockery

Many readers will have noticed that pottery articles, although they manage to remain whole and unbroken, gradually become "dirty" or, at least, discoloured. Very little can be done about this. The whole effect is due to a surface-crazing of the pottery, the enamel, owing to its brittleness; breaking up into an immense number of small

(To be continued.)



When drilling a china A rough method of lengthening the life of a plate. A strong plate, dish or saucer from piece of calico has been cemented over a bad crack. Subsequently its underside, take care not several coats of paint are laid over the fabric.

Defeating the Dark

A Review of the "Darkness Into Daylight" Exhibition at the Science Museum, South Kensington

HILE not wishing to take away anything from such human benefactors as Davy, Holmes, Sprengel, Swan and Edison, the first section of this Exhibition, which was opened by the King, was to me even more romantic than the un-believably rapid progress of lighting in the

last hundred years.

I like to picture the first Caveman to get the idea that the sun's going down every night was an infernal nuisance. Infuriated to a degree by the fact that after sunset he could neither admire the beauty of his wife or gauge the temper of his guest in his cave, he presumably decided that something had to be done about it, and thus joined the ranks of the anonymous immortal inventors alongside the man who first thought of the wheel and Kipling's Tegumai who (according to the "Just So Stories") was the first man to have the idea that thought could be conveyed by other means than speech.

we enter the Exhibition we see various forms of this cave-dwelling gentleman's attempts to beat the sunset. we see his first attempt-a hollow stone with

fibre burning in animal fat.

There are various other very early forms of lighting, and I was interested to see that Until two stormy petrels are exhibited. comparatively recent times the Shetland Islanders inserted a wick through the body, thus using the natural fat of the dead bird for lighting purposes.

We' need not dwell longer on this section of primitive lighting. Let us pass to the Middle Ages, when the real quest for better

lighting began.

Here we get in reconstructed scenes rushlight of peeled, dried rushes dipped in tallow. These, presumably, gave the inventor of the candle his inspiration, and the candle gave rise to the need of protection. Hence the first lanterns which are on view in the Exhibition.

At this point let me say that it will be quite profitless to quote me Exodus, chapter 25, verse 31, about the seven-branched candlestick. As far as is known this was a float-wick lamp burning olive-oil. suppose that I must allow you a mysterious object in the British Museum which is dated 5th century B.C. (Etruscan), and certainly does look like a candlestick. You can also argue about Phœnician candles in the 4th century A.D. if you are that way minded.

Nothing really happened very much until Leonardo da Vinci, in the 15th century, discovered, in intervals of inventing the aero-plane and a few other trifles, that if you placed a metal chimney above a flame the upward draught considerably improved

Argand Tubular Wick

In the 18th century there was only one really important development. Argand discovered, in 1774, that with a tubular wick and a glass chimney, air could be drawn up through a tube inside the wick to aerate the flame. On a par with this, although quite different, a certain Mr. Spedding found out that by piping coal-gas to his offices at Lord Lonsdale's Whitehaven coal mines, he could use it for illumination. That was in 1765, and the magistrates of Whitehaven refused his offer of street-lighting.

The next section of the Exhibition deals with the development of gas-lighting which made big news in the early part of the last century, but the oil-lamp and the candle remained for many years the means by which By THE MARQUIS OF DONEGALL

the great majority of humanity fought the

While oil-lamps and candles were being improved gas-lighting caught the imagina-tion of the public out of all proportion to its efficiency. We see a diorama of the exterior of a house with the gas-lighting of 1860. Also primitive burners and the Steatite orifice, which invention really made gas-lighting a practical proposition. As early as 1805 Samuel Clegg had installed gas-lighting in some cotton mills near Halifax, in Yorkshire. For many years gas remained one of the favourite subjects of the cartoonists and the happy hunting ground of mushroom finan-

Meanwhile, in 1810, Sir Humphry Davy managed to demonstrate the electric arc between carbons at the Royal Institution. For this purpose he used 2,000 voltaic batteries to light his arc for a mere matter of Even in 1846, two years after the minutes. first industrial electric machine had been Woolrich in Birmingham, the produced by Paris Opera House still preferred the old method of lighting scenes with power obtained from Bunsen cells.

Electric Filament Lamp

Thus we come into the section of the Exhibition that deals with the development of the electric filament lamp. But before doing so an inspection of the lighting fittings in a series of six showcases and designed to illustrate the fittings used in the dioramas of the previous section is well worth while.

In chronological order there are three main categories of electric light. First, the light from an arc-discharge between carbon electrodes; secondly, filament lamps in which a carbon or metal filament glows in a vacuum or in gas; and, thirdly, lamps in which the light comes from electronic activity resulting from an electric discharge in gas or vapour. As far as I can make out it was Hawksbee, in 1709, who first noticed that a frictional electric machine would produce a glow in the nearest he could get to a vacuum. 1751 a Dr. Watson made an arc inside a mercury barometer. But even when, as we have mentioned, Sir Humphry Davy demonstrated it, the whole thing was far from being a practical proposition owing to the lack of proper means of generating electric power. It is said that de Moleyns of Cheltenham took out the first patent for a filament lamp in 1840. It didn't work, but in the same year Grove is said to have been able to read with a contraption powered by Bunsen cells which he made with a platinum wire covered by a glass tumbler upside down in a saucer of water.

Next comes an American gentleman, Mr. Starr, who patented in England the idea of a carbon filament inside a vacuum. idea was demonstrated by Staite and is said to have inspired Swan to begin his researches culminating 30 years later, in 1878, in practical electric lamps. Edison worked independently and patented his lamp in 1879.

In the meantime we must not forget pioneers, such as Holmes, whose arc lamp began to radiate a thousand candle-power from the South-Foreland Lighthouse in

In the section we are now dealing with we can see a modern 10,000 watt lighthouse lamp and the smallest existing lamp for medical use. Swan's original carbon-filament

lamp is also on view.
In America Edison imported Ludwig Boehm, a German glass-blower, and, in England, Swan found C. H. Stearn, whom he employed in the same capacity. closely were Swan and Edison running neck and neck that the outcome might have resulted in one of the greatest legal battles of all time. But fortunately they decided to pool their benefactions instead of squabbling, with resulting benefit to us all. Now, of course, the filament lamp is on its way out and will eventually devolve into the obscurity into which it pushed the arc lamp, in favour of the discharge lamp.

So we leave behind the diorama of Sir William Armstrong's staircase at Craigside, which was electric-lit by Swan in 1880, and pass to the sections dealing with fluorescent lighting and the lighting of the future.

Fluorescent Lighting

I read somewhere that the Japanese discovered that by mixing calcined oyster shells with their pigments they could obtain luminescence visible only at night. Somebody told the Chinese Emperor, Taitsung, of this in about A.D. 1,000. After that everybody seems to have forgotten about it for some 800 years; although Goethe added something to the field of human knowledge in this branch, it was Dr. Watson's creation of a discharge in a mercury barometer tube in 1751 that really marks the birth of fluorescent lighting.

A panel on which the visitor can push buttons shows the effects produced by various gases: Neon, a red glow; helium, whitish; carbon-dioxide, near-daylight; argon, blueish; krypton, purplish; xenon, whitish; and

mercury-vapour, blue.

Probably the first practical application of the new methods was neon lighting used for advertising purposes shortly after the 1914-18 war. Apart from testing the colour value of fluorescent as compared with filament lamps, the visitor can test the difference in heat of the two types giving out the same amount of light. Fluorescent is palpably cooler. You can make laboratory colour tests by blending the different colours to your fancy.

There is a diorama of the fluorescent street lighting in Kingsway and the xenon arc lamp of 5,000 watts and water-cooled. It is claimed for it that it is the nearest to daylight yet achieved by science.

The lighting of to-morrow section has as its main exhibits the living-room of the future and application to coal-mines. the set piece of the living-room the application of light to architecture is demonstrated. Lighting from invisible sources gives the

effect of daylight.

The final diorama is a full-size model of the face of a coal-mine, fluorescently lit. The miner is seen working 1,600 feet below the surface in what appears to be brilliant sunlight. Other exhibits in this section are the Davy safety-lamp of 1815, Joseph Swan's electric hand-lamp of 1883 and the electric head-lamp of 1923. The new fluorescent lighting for mines is operated by an air generator so that the lamp provides its own light by compressed air with the result that protective switch-gear are wiring and eliminated.

Fortunately this most interesting exhibition is continuing until September. It is

well worth a visit.

Letters from Readers

Moulds for Plaster Ornaments

SIR,—I would like to inform your reader, F. Gortside (Guernsey, C.I.), whose enquiry (June issue) concerned plaster and wall plaque modelling, that he would most likely obtain materials for moulding from Homecrafts, Albion St., Broadstairs, Kent. This firm advertises a material called Vinamould hot-melt compound, which they claim can be melted and used to cast plaster objects by dipping the master object to be reproduced, and consequently forming a flexible mould which when no longer required can be used again simply by remelting the material.—R. Evans (East Kirby).

SIR,—I offer the following criticism of the above-named articles the above-named article in your June issue, based principally on information from

back numbers of your paper.

(1) The statement that a pendulum oscillating at constant amplitude is an almost perfect time-keeper is at variance with your article on the battery-operated clock in which the amplitude is permitted to decrease to a predetermined amount; what matters is that the time of a given cycle of swings shall be constant.

(2) In your articles by Mr. Bowell and Mr. Leechman it is made quite clear that impulses should be given only at or near the centre of motion of the pendulum, to avoid "forced oscillations," so that the pendulum (or helance wheel in a watch) is quite from the or balance wheel in a watch) is quite free to swifig as far as it "wants" each way, to ensure "free oscillations." The magnetic escapement described is not only "forced." but appears to be also magnetically

" damped."

(3) It is not possible to measure the efficiency of an escapement by the timekeeping quality of the clock, because many other factors enter into good time-keeping; it appears that a fairly efficient magnetic escapement could be produced by having a soft iron, specially shaped toothed rim fixed to the escape wheel which would be rotatable by steps between the jaws of a permanent magnet secured to the pendulum, using the mainspring energy to rotate the wheel and also to separate the magnet from the soft iron at each side of the centre of pendulumswing, to ensure "free oscillations" of the pendulum, and to lock the train magnetically while the pendulum was swinging freely each side of the impulse arc.—G. H. CHILD (Hove).

SIR,—I should like to congratulate both you and the Marquis of Donegall on the fine article in the June issue describing our

magnetic escapement.

There is one small error which might confuse some readers if it is not corrected. Page 302, third column, six lines down, the word "increases" should read "decreases." I saw a proof of the article, so I share the blame for this error.—C. F. CLIFFORD, (Horstmann Clifford Magnetics, Ltd., Bath).

Testing Petrol Engine Exhaust: Space Flight

SIR,—The exhaust gas analyser to which Mr. S. Byatt refers in his letter in the Mr. S. Byatt refers in his letter in the July issue, was known as the Cambridge Fuel/Air Ratio Indicator, and was, I believe, fitted to Harvard and Hudson aircraft and possibly others.

It was as Mr. Byatt says operated on the Wheatstone bridge principle, but the method of creating an unbalance was slightly different.

The four platinum wires were heated by the current passing through them and their

temperature depending on the rate of conduction of heat away from them.

One leg of the bridge was enclosed in a chamber, to which the "sample" flow of exhaust was conducted through a small diameter tube, this being formed into a coil and exposed to air to cool the gases and then through a filter to remove carbon.

Now the chemical composition of the

exhaust gases varied with the richness of the mixture from the carburettor, and contained more oxygen with rich mixture than with

This increased the conduction rate of the medium surrounding the analysis cell resistance wire, so reducing its temperature, changing the resistance, and upsetting the bridge balance.

The "reference" arm of the bridge was

contained in another chamber which contained

cool, moistened air.

I hope the foregoing remarks will be of

some interest to readers.

There is also one other point I would like to query. That is concerning Prof. A. M.
Low's remark in his article on space flight.
Now the Professor states: "To overcome
the gravity of the earth and 'escape,' the

space-ship must still attain a speed of 12,000ft. a second." If I remember rightly, the escape velocity of Earth is something like 10 kms./sec. or roughly seven miles/ sec., which is more like 35,000ft./sec. and likely to prove even more uncomfortable to the poor space traveller.

However, I seem to remember hearing of German experiments of acceleration human beings; and one subject withstood an acceleration of 9 gs. for 12 mins., which, if true, indicates that man might be able overcome that obstacle fairly easily.-

R. F. WISEMAN (Norwich).

Electric Door Chimes

SIR,—Having completed the electric door chimes as described in the May issue of Practical Mechanics, I feel compelled to write in appreciation of same.

They work splendidly and the construction has given me many pleasant hours of interesting work.-A. Morris (Tottenham).

Telescope Lenses

SIR,—I am interested in the article on an Inexpensive Telescope, in the May issue, but I feel that anyone making a refractor to the instructions given will be disappointed, unless he is extremely lucky in his pick of lenses.

I have tried several objectives, using onehalf of old R.R. lenses, and in nearly every case under the shadow (Foucault) test they looked more like dog biscuits, etc.

However, picking out one, half a 20in. R.R., gave me a fair achromat which, with a in. E.P., gave a star like a bluebird with red wings.

I uncemented the pair and found one surface astigmatic, so I repolished and also retouched the others, recemented (and centred) and retouched again. Now I have a really fine f16, 39in. objective, possibly not quite corrected for colour, but giving beautiful diffraction patterns as Taylor's "Telescope Objectives" describes.—W. E. CLULOW (Gatley).

Electrically-operated Garage Doors

SIR,—For the benefit of interested readers, the official specification of the motor used in my article is as follows: 5U/3287 gear assembly oil cooler; Klaxon type L.R.D. Spec. 1155. These motors may be obtained from Messrs. Franks, of Oxford Street, W.I., and C. J. Emms, Ltd., 26A, Coleherne Mews, Earls Court, London, S.W.IO.—A. R. TURPIN (Ranslead) (Banstead).

Club Notes

Talbot House Model Engineering and Crafts Club

'HE first Annual Model Engineering and Crafts Club Exhibition, which was held from June 19th to 28th, 1948, was quite a success, both financially and in that it aroused a good deal of interest in the public, also gaining for the club several new members. A list of the prizewinners is given below. The prizes were presented by Col. R. S. Chipchase, C.B.E., M.I.N.A.

Owing to pressure of work Mr. V. G. Pearson has had to resign, and the new secretary is Mr. Cyril Johnson, of 37, Highfield

Drive, South Shields.

LIST OF PRIZEWINNERS

Marine Models-Power Driven. rst Prize and Silver Cup.—Awarded to Mr. J. W. Pattison, of T.H.M.E.C.C., for motor-yacht "Elizabeth" I.C. engine.

Marine Models-Sail.

1st Prize.—Awarded to Mr. D. Leith, T.H.M.E.C.C., for sailing yacht, Marble Head class.

Locomotive Models-Road and Rail.

1st Prize.—Awarded to Mr. R. F. Carlin, S.M.B.E.C., for unfinished American "Austerity," 2½in. gauge.

1st Prize.-Awarded to Mr. J. W. Charlton, of Newcastle, for precision drilling machine. Aeroplanes.

1st Prize.-Awarded to Mr. W. Cooper, of Newcastle, for freelance biplane, 1.24 c.c. C.I. engine.

1st Prize.-Awarded to Mr. C. Raeburn,

T.H.M.E.C.C., for his 15 c.c. four-stroke

petrol engine.

N.B.—The Silver Cup, which was donated to the club by an anonymous well-wisher, is to be presented annually for the best workmanship of the year.

The Northwich and District Models and Handicrafts Club

THE first exhibition of the above club, staged for the Northwich Hospital Saturday Gala Day on June 26th, was very successful. There were over 30 models entered for the competitions and also a number of exhibition models, the most notable of these being three very kindly lent us by Mr. E. Wilcox, of Northwich, including his 1946 Stevens Cup winner.

The prizewinners were as follows:

Handicrafts
Mr. N. Eachus, of Northwich, with a beautiful leather handbag. Engineering Models

Mr. Melville, of Northwich, with a horizontal mill engine.
Concours D'elegance

Mr. K. Sutton, of Northwich, with an A. S. R. launch made from matchsticks.

Model Aircraft
Mr. J. Bowser, of Sandbach, with his high-wing cabin plane "Black Magic.
The first-class award of a Silver Cup was

taken by Mr. G. Barber, of Northwich, with his magnificent model of "Westward," ocean-cruising yacht.

Altogether nearly 900 people saw our show,

and we handed over £6 ros. to the hospital.
Further particulars of this club can be obtained from David Hughes (Publicity Officer), 73, Chester Road, Castle, Northwich, Cheshire.

THE WORLD OF MODELS

The Activities of Swiss Model Railway Clubs

By "MOTILUS"

Y occupation necessitates a fairly regular annual visit to Switzerland and, as even a business tour must have its moments of relaxation, I took the opportunity this year of spending any spare time I had in visiting as many of the Swiss Model Railway Clubs as I could. As readers probably know, I already had several friends among modelmakers in that prosperous and industrious country, but this prosperous and industrious country, but this year I made many more, and was pleased to find that interest in models, especially model



Fig. 2.—Left, Mr. P. Werthemann, president of the Basel Model Railway Club, and right, Mr. E. Nussbaum the club's "steam expert."

railways, was increasing by leaps and bounds. Leisure for these visits was, of course, strictly limited, but the officers of the various clubs were most kind in arranging to meet me in such time as I was able to spare. I was sorry I was unable to get in touch with any of the members of the two prominent clubs at Bern and Winterthur, but hope I will remedy this unavoidable omission on a later occasion.

My first visit was to the Model Railway Club, Basel, where members have the advantage of an excellent clubhouse, at one time a canteen for the Swiss Federal Railway employees at the Güterbahnhof on the outskirts of the city. The scenic railway built by the members here is quite unique, not only for the variety of mountain scenery and lineside buildings, but also because it incorporates three different tracks—gauges I, o and oo (Fig. 1.). The whole room is some 700 sq. ft., so there is plenty of scope for the ambitious display. The gauge I track is, as may be expected, on the outside, with gauge o describing a smaller circuit and gauge oo in the centre, close to the



Fig. 1.—A portion of the permanent model railway in the headquarters of the Basel Model Railway Club: the layout includes tracks for gauges 00, 0 and I.

"mountains," where they are now building a model oo gauge mountain rack railway. The gauge I track has electric siderail and also overhead electric contact, while the smaller gauge o track has overhead contact only, and all points are mechanically operated.

The mountain scenery, built chiefly from cork and plaster, practically fills the central space and is enhanced by a fine railway bridge, engine sheds with a transport bridge, an avalanche shelter and other realistic additions that are to be seen on a railway ride in Switzerland. This is a great asset to the model railway, and evidence of the unfailing enterprise of Swiss modelmakers.

Among the members I was privileged to meet were Mr. P. Werthemann (Fig. 2), President of the club and a gauge I fan, Mr. O. Muff (club Secretary), Mr. Schneider, Mr. Nussbaum (who was introduced as the "steam expert," an unusual claim for a Swiss model railway enthusiast!), and Mr. von




Fig. 3 (Top).—A group of electrically driven gauge 1 locomotives with steam outline. (Below) A group of gauge 1 Swiss electric locomotives of the latest types. Photos kindly supplied by the Basel Model Railway Club. All models made by their members.

Alfred Moser, a retired locomotive engineer who has written a book on the "Steam Operation of the Swiss Railways, 1847-1936." It hese gentlemen and their comrades in the club had made some contribution to the locomotives and rolling stock for the various gauges, as well as helping to build the track, lineside equipment and scenery. The locomotives included a gauge o working steam locomotive, as well as two steam models constructed for electrical operation (Fig. 3), and a fine gauge I electric model—the work of Mr. Werthemann—of a locomotive such as is used on the famous Swiss Lötschberg Railway.

between them all. At Schaffhausen the members have, for the past two years, had at their disposal a fairly large room on the top storey of an old building, which enables them to keep a few tools and a table for communal use, as well as installing a "round the room," 2-rail layout for gauges o and I. The club President, Mr. H. Knill and the secretary, Mr. Lüthi, demonstrated for me the performance of some of their electrically-driven models, which included one steamtype locomotive (Fig. 4), made in 120 hours by a Mr. Lehmann, with a permanent magnet motor and a device for bringing smoke to the chimney by means of a pipe-bowl




Fig. 4.—A gauge 0 model steam locomotive, electrically driven, built by Mr. H. Lehmann, of the Schaffhausen Model Railway Club. Realistic smoke issues from the chinney when the locomotive is in action, the "smoke" being provided by an ordinary pipe, fitted into the tender.

Altogether I found the visit to the Basel Model Railway Club most stimulating, and the enthusiasm of these people certainly made me determine to see as many other clubs as I possibly could during my brief stay.

Railway Amateur Club

My next visit was to the "Railway Amateur Club" at Schaffhausen, when I had the pleasure of being accompanied by Mr. W. Siegwart, President of the Schweizerische Eisenbahn Amateur Klub, Zürich, and who assists in the publishing of the "Eisenbahn Amateur," a monthly magazine recording the notes and news of all the Swiss Model Railway Clubs, and which does a great deal towards strengthening the unity

with a short stem being concealed in the tender, tobacco being burnt in the pipe and the smoke being compressed through to the chimney. For the lighting of passenger coaches, they had used an old but effective device: press-studs attached to the electric wire carrying current to the coaches. The goods rolling stock included some excellent wood wagons made by Mr. A. Hofer: these were without springs, but irregularities in the track were allowed for by the use of a compensation frame constructed on a central bar.

On the gauge I track were displayed some beautifully-made models of locomotives and coaches, made by Mr. Lüthi. One represented the "Mammut" (Mammoth), the largest locomotive in Switzerland, and was




Fig. 5.—An unusual view of Dr. A. Oswald, emerging from one end of the new tunnel he has added to his electric model railway at Dietschiberg: he is lying full length on one of the model timber wagons. The new loop tunnel is 325ft, long and part of it runs underneath Dr. Oswald's home on the estate.

made of sheet iron. There was also a wooden model of an early Swiss locomotive, "Sargans," used on the Winterthur-Schaffhausen railway opened in 1857, and as a contrast one of the latest goods engines, 2-10-0, of the Swiss Federal Railways, electrically-driven.

Model Making in Lucerne

I could not resist calling at Lucerne, which as well as being an attractive tourist centre, is also the home of two of the Brast brothers, those enthusiastic and diligent garage proprietors, who have built the largest number of working steam model locomotives in Switzerland. As I was in Lucerne on a Sunday, I was able to go to Horw in the afternoon, where the brothers are still running their 7 in gauge railway, on Sundays and holidays, for the entertainment of young and old. The track has had to be shortened slightly and its path altered owing to nearby building operations, but this has not lessened the appeal of the model railway, or the vast number of visitors.

When in Lucerne, I was also pleased to renew my acquaintance with Dr. A. Oswald, at Dietschiberg. Here I found Dr. Oswald still improving, altering and adding to his



Fig. 6.—Mr. A. Güdel, president of the recently formed model railway club at Biel, known as the "Biel Railway Friends." Mr. Güdel is holding his partly finished gauge 1,'4-6-0, Swiss steam locomotive.

large electric model railway that runs round his estate. This has been described fully in previous issues of Practical Mechanics, but I must mention one special feature about which Dr. Oswald is becoming increasingly enthusiastic: that is the plans for north and south "loop lines" with "loop" tunnels. One of these tunnels is now finished, is 325ft. long and runs right underneath the lovely chateau where Dr. Oswald lives with his mother. Despite impatience to be "on with the job," Dr. Oswald diplomatically waited until his mother had gone to Spain to visit another son before he started work on the tunnelling under the house; when Mrs. Oswald returned the tunnel was complete and it was too late for protest regarding this deviation in the track of the model railway!

The illustration, reproduced in Fig. 5, shows Dr. Oswald emerging from one end of this loop tunnel, lying full length on one of the timber wagons—a unique experience in the history of this railway, which is not usually at the disposal of "passenger-traffic." The railway can now be controlled from two points, on either side of the extensive track, and plans are going forward for a further loop tunnel near the second control panel.

The "Railway and Model Building Friends" at Lucerne are not twelve months old, and as yet have no club room of their own, so I visited their President, Mr. R. Haffner, at his home in Lucerne. The "Friends" meet regularly at a local cafe to discuss news and exchange notes on their modelmaking progress and difficulties. Mr. Haffner told me that they are an enthusi-



Fig. 7.—The gauge 0 model railway that Dr. O. Werder has built in his home at St. Gallen. A portion of this railway was exhibited at Bern in 1943. Dr. Werder is President of the St. Gallen Model Railway Club.

astic group of young men and he is sorry that this autumn he will have to leave Lucerne to go to Olten. However, Olten is a manufacturing and engineering town, where there should be a good chance for Mr. Haffner to start another model railway club.

"Biel Railway Friends"

One of the Swiss towns I always admire is Biel, a small town near Bern and one of the centres, of watch making and light engineering in Switzerland. In Biel this year I met Mr. A. Güdel, President of the "Biel Railway Friends," who at present are some thirty strong. Mr. Güdel is an electrical engineer and in him I found another gauge I worker. He is at present-building a gauge I, 4-6-0, steam locomotive, to his own designs, of which only the framework and cylinders were finished when I was there. (Fig. 6). This was sufficient, however, to indicate what an excellent piece of workmanship the finished model would be.

My last visit before leaving Switzerland

My last visit before leaving Switzerland was to St. Gallen where I met Dr. Otto Werder, President of the "Railway and Modelbuilding Friends," and two other members of the club, Mr. V. öppel and Mr. G. Egli. This is one of the older clubs, having been established nine years ago, and the members are of all ages, the youngest being

Fig. 8.—Two models in the tourist office at St. Gallen. One is a model Swiss coach, built by a member of the St. Gallen Model Club, and alongside is a model 1,600 h.p. locomotive built by a member of the Swiss Federal Railway staff. Both models are to a scale of one-tenth full size.

seventeen. Most of the members are clerical workers, not engineers or technicians, and are only interested in the model railway for their hobby activities. They have no communal workshop, but meet twice a month for discussions.

What impressed me most at St. Gallen was my visit to the Technical College for Postal, Customs and Railway Services where Dr. Werder showed me some excellent work that has been carried out by 12 members of the "Modelbuilding Friends." A large room in the College has been set aside for a comprehensive layout in gauge o (Fig. 7) of an

gauge o (Fig. 7) of an electrical system incorporating all the various problems relating to railway operations, for use in training railwaymen. The structural work had been done by the College, but all the model railway equipment was planned by Dr. Werder and built by members of the club, with the help of students in the College. As a recognition of their services, they were all paid at a flat rate of 1.50 fr. an hour for their work, in whatever branch of the work they were engaged. The total length of track is 37 metres (nearly 118ft.), with 4,194 sleepers, 104 overhead supports, one complete goods and one complete passenger train, and all the semaphore and colour light signals. The system is run on 20 volts D.C. with 36 volts A.C. for points.

Full-size Instruments

All the operations on this railway are controlled by full-size instruments, supplied by the Swiss Federal Railways. These represent the three most important stages of progress in railway controls. First a large, heavy, signalling gear of 1900; next an improved and simplified mechanism such as was used between 1915 and 1935, and last but most important, the new electrical system, consisting of a neat cabinet where all operations are effected by the pressing of

buttons. This latter system is now being Swiss clubs are doing.

installed in all railway stations and has been in use in many districts since 1936.

I was most intrigued with this admirable use of amateur modelmakers' work, but at last had to make a reluctant departure. Before I left the town I just had time to see some of Dr. Werder's own models in the workshop at his home, and also the gauge o model railway built by Mr. Köppel in a spare room of his house, for his young son. In the Tourist Office at St. Gallen, I was shown some more work of two of the "Modelbuilding Friends," a model coach to a scale of 1/10th full size. Alongside was a model of a Swiss 1,600 h.p. locomotive of the Bodensee-Toggenburg railway, a private line near St. Gallen: this was a "museum" model, and had been built by a member of the railway staff (Fig. 8).

Although I was not able to meet my many friends of the "Swiss Railway Amateur Club" at Zürich, I had the pleasure of the company of Mr. W. Siegwart, their President, several times and I did see one or two of the other members during my stay. was pleased to hear that the club is as prosperous and flourishing as ever. Judging from the displays in the model shops in Zürich, such as Messrs. Weber's and Mr. Feucht's shops in the Bahnhofstrasse, there seems to be a more comprehensive supply of model railway equipment, both for gauges o and oo, than we have in this country. Nowhere else have I seen shops with such an excellent variety of electrical "bits and pieces" for the modelmaker. This is probably because there is no restriction on the importation of goods into Switzerland. a result, the Swiss can examine and purchase models and parts of Swiss, British, American, French, German, Belgian and Italian model railways, mostly in o and oo gauges. Nearly all of them, of course, are for electrical operation, steam only having a limited appeal to those interested in gauge I and the larger gauges.

I would like to record my personal thanks to Mr. W. Siegwart who, as well as his "model" responsibilities, is Public Relations Officer to Messrs. Brown-Boveri, the large, well-known engineering firm at Baden. Despite heavy engagements, Mr. Siegwart always seems to be able to find time to meet model railway enthusiasts-who visit Switzerland and who are anxious to know what

Trade Notes

Exhaust Gas Analyser

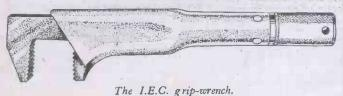
THE Crypton exhaust gas analyser has been introduced to provide a speedy and accurate method of testing and adjusting all types of carburetters for maximum efficiency and lowest fuel consumption. The instrument is a self-contained test set, built to laboratory standards, and can be used with

The Crypton analyser. .exhaust

any petrol-driven vehicle, either in the service shop or on the road, Extremely simple in use, it is connected to the exhaust pipe by means of a rubber hose and special attachment. Only two simple adjustments are needed when the analyser will give an immediate indication of the air/fuel ratio and efficiency of combustion on a specially calibrated scale. This shows at a glance if the mixture is too rich or too lean, and whether adjustments are needed. The results of any adjustments made are immediately indicated. Special features of the instrument are portability, glass sealed analysing cells, new type totally enclosed rheostats and moving-coil type galvanometer with jewelled movement. Further particulars are obtainable from Crypton Equipment, Ltd., Bridgwater, Somerset.

I.E.C. Grip-wrench

THE new grip-wrench marketed by International Engineering Concessionaires, Ltd., 25a, Kensington High Street, London, W.8, represents a new principle in wrench design.



Provided with ratchet action, it grips instantly and retains its grip without being Other features include tommy-bar tightening for extra grip, fine screw adjustment in the handle, and hardened steel jaws. Although slim in outline, the new tool is compound and shaped for in-particularly strong in use. The 11in. size patterns of fluorescent fittings.

sells at 14s. in blued steel finish and 15s. 6d. in rustless bright chromium finish. Larger in rustless bright chromium finish. sizes of the grip-wrench are in preparation, and further particulars can be obtained from the address given.

New "oo" Gauge Model Railway Cata-

logue

HE well-known firm of model engineers, Bassett-Lowke, Ltd., of St. Andrew's Street, Northampton, have recently introduced a new catalogue dealing entirely with model "00" gauge model railways and accessories. It includes a comprehensive selection of the

best makes of equipment in this gauge, thus pre-senting a survey of current production.

Permanent - way materials are made to uniform dimensions, and the important measurements of wheel treads and flanges have been similarly standardised. In addition to locomotive building kits and motors and mechanisms, the catalogue also includes a range of locomotive wheels, permanent-way track parts, rectifiers and controllers, signals and accessories, waggon construction parts, and stations and lineside buildings. As is usual with Bassett - Lowke publications, this new catalogue is profusely

catalogue is profusely illustrated with line-drawings and half-tones.

Plessey Fluorescent Lighting Control Units

LUORESCENT lighting units designed and developed by The Plessey Co., Ltd., Ilford, which are now available to handlebars, will be supplied with liners to fit 7 in. handlebars. Liners for 15/16in. handlebars. The retail range of fluorescent lighting accessories which the company is developing.

The complete range of control units cover all standard tubes from 20w. to 80w., while provision has been made for series twin and single lamp installation for use on A.C. 50

cycle electricity supplies.

Since it is important that lamps operate at the makers' rating, special attention has been paid to the design of the choke coils. High silicon electrical steel has been used for the cores while the coils are wound from high conductivity copper wire with paper inter-leaving between each layer. The coils are leaving between each layer. finally vacuum impregnated.

Each coil, after being assembled to the iron core, is carefully adjusted before im-


pregnation and is not only checked at each stage of assembly but also as a complete unit. Power factor and phase changing condensers are provided with leak resistances to obviate the possibility of shock, while an earthing terminal is provided on

the metal case. Extensive research has also been carried out to reduce noise and stray magnetic flux, resulting in a remarkable freedom from both. All components are housed in a pressed aluminium case filled with a bitumen compound and shaped for inclusion in most To obviate potential handling damage, loose leads have been eliminated and all connections are made to a compact terminal block conveniently mounted to give easy access. The cases are normally sprayed black or grey and are clearly marked with all necessary details and the relevant wiring diagram.

The range of units now available is suitable for supply voltages from 200v. to 250v., and in order to provide a high operating efficiency this is covered in three steps, 200-210v.,

220-230v. and 240-250v.

New Resilion Alloy Brake Lever
THE "Resilion" Co., Ltd., of 200, Liverpool
Road, London, N.I, have recently
marketed a new alloy brake lever of improved
design and approximately 50 per cent. lighter



The brackets, which are made to fit Iin. bars are obtainable on request. The retail price of the new lever is 10s. 6d.

NEW SMOKE ELIMINATOR

A SMOKE eliminator, designed and developed at the Fuel Research Station of the Department of Scientific and Industrial Research, was on show at the Engineering and Industrial Equipment Exhibition held recently at the Royal Horticultural Hall, Westminster. Fitted to an ordinary boiler, it has been found to save at least 10 per cent. of the fuel consumed, at the same time eliminating much of the smoke which pollutes the atmosphere and wastes fuel.

The smoke eliminator is a simple furnace door which regulates the flow of air over the fuel bed. By allowing the usage of the maximum amount of combustible gas the eliminator is making a great contribution to the fuel saving campaign, still a vital factor in national

WATCH , YOUR DUSTBIN.

Waste paper, cartons, cardboard should be kept separate, dry and clean for salvage.

QUERIES and ENQUIRIES

A stamped addressed envelope, three penny stamps, and the query coupon from the current issue, which appears on page 96 (THE CYCLIST), must be enclosed with every letter containing a query. Every query and drawing, which is sent must bear the name and address of the reader. Send your queries to the Editor, PRACTICAL MECHANICS, Geo. Newnes, Ltd., Tower House, Southampton Street, Strand, London, W.C.2.

Puncture-sealing Preparations

I UNDERSTAND that there is a liquid compound which is injected into pneumatic tyres and which has the property of effectively sealing small punctures as they occur.

Would you please let me know the formula, method of manufacture on a small scale, quantities to use and method of filling, etc.?

Would the use of such a compound be effective, over a long period of time, and would it be safe to use with all types of valve?—B. J. Jackson (Coventry).

PUNCTURE-SEALING preparations have been marketed for many years, and many varieties have been advertised. We cannot, of course, initiate you into the manufacture of these compounds, nor can we, in common fairness, reveal proprietary formula in respect of these compounds. For such purposes you will have to make your own trials and experiments. In general, however, a puncture-scaling compound is injected into the inner tube (through the air valve), and it acts by providing a temporary filler for any small puncture which may afterwards occur. Note our complasis on the word "small." There is no puncture-scaler which was ever intended to prevent or rather, to scal up a really bad puncture.

A characteristic formula for a puncture-scaling preparation is:

Bentonite (or China clay)

Magnesium oxide

100 parts (by weight)

Bentonite (or China clay) 100 parts (by weight)
Magnesium oxide 2 " " "
Fine asbestos powder 50 " "
The above to be made into a thin cream with water, and injected into the inner tube.
Another type of puncture-sealing compound has the composition:
Castor oil 16b.
Talc 16cz.
Wood flour 16cz.
Water 110z.
Gum arabic 20cz.

Water

Water

Gum arabic

Gum arabic

Benzene

Clove oil

Dissolve the gum arabic in the water. Mix the castol oil, clove oil and benzene. Add the gum arabic solution to this mixture. Then work in the remainder of the ingredients.

These puncture-sealers may be used with all types of valves, but it cannot be said that they can be guaranteed to remain effective over long periods.

Restoring Einish of Brass Plaque

WILL you kindly inform me how to restore the original finish of a brass plaque that has become tarnished due to age?—W. J. Barker (Prestwich).

WE take it that the brass was bright-lacquered, in which case you will have to remove the old and deteriorated lacquer coat on the plaque by boiling the whole article in a solution made by dissolving I part of caustic soda in 4 or 5 parts of water. The plaque will be effectively stripped and degreased by this

will be effectively stripped and degreased by this treatment.

It will now have to be polished with a fine abrasive—metal polish will do—and placed in an oven so as to become just perceptibly warm—not hot.

In this condition, the transparent or golden lacquer is thinly applied with a brush. It dries very quickly. You can purchase these transparent and coloured lacquers from the jewellers' and clockmakers' shops in the Shudchill district of Manchester. Alternatively, you can make up the following transparent lacquer for yourself, obtaining the necessary materials from Messrs. J. W. Towers & Co., Ltd., 44, Chapel Street, Salford (near to Victoria Bridge):

Transparent celluloid (film scrap) . 15 grams.

15 grams 15 grai 17 c.cs 25 ,, 60 ,,, 3 33 (Industrial or meth. spirit)

Removing Green Stains from a Bath

COULD you please suggest any methods of removing green stains from a bath? These stains are directly underneath the geyser, and I

presume that they are copper oxide stains—the underneath parts of the geyser were quite thick with corrosion, due, I think, to the fact that the tap was incorrectly adjusted and the geyser continuously overflowing during use.—A. Austin (Northernean)

(Northampton).

You do not tell us what type of surface finish your bath has, whether it is a painted or porcelain surface. On the type of surface depends to some extent the treatment which should be applied for the removal of the green stains.

The stains in question are not due to copper oxide, but to a copper salt of variable composition. It is just possible that the copper composition. It is just possible that the copper compound may be soluble in petrol or paraffin, in which case a cloth saturated with either of these liquids will remove them.

If not, you should make up a solution of ammonia by diluting 2 parts of strong ammonia with one part of water. Apply this with a clean cloth repeatedly to the stained areas, and, if possible, keep the ammonia-charged cloth in contact with the stains for some time. The ammonia will turn the stains blue, but the blue compound will be soluble, so that a good application of hot water will bring much of the colouration away. Repeated application of this method should clear the stain entirely, although ammonia will soften a painted or paint-enamelled surface.

If the bath surface is of porcelain, and if, owing to a roughness or undue porosity of the surface the stains have formed below the porcelain or in it, they will be very difficult to eradicate. In this event, use strong ammonia and apply it repeatedly, day after day, subsequently washing it away with plenty of water.

Readers are asked to note that we have discontinued our electrical query service-Replies that appear in these pages from time to time are old ones, and are published as being of general interest. Will readers requiring information on other subjects please be as brief as possible with their enquiries.

Only in this manner can the stains be removed, or at

Re-silvering a Mirror

I WISH to re-silver a mirror that has become clouded with patches of damp. Can you give particulars of a method for removing the old coating and putting on a new one?—R. Hughes (Watford).

GLASS silvering is no easy job, and it should not be tackled lightly. It calls for care in working skill and experience. However, for your information, here is the process:

The old silver is removed from the mirror by means

Phe old silver is removed from the mirror by means of strong ammonia or water dilute nitric acid. After the silver has been removed the glass should be cleaned with a paste of chalk and water, rinsed in water and then completely immersed in water until the silvering

mixture is ready.

The silver solution is made up in two separate liquids:

(a) Silver nitrate, 6 grams.

Distilled water, 75 c.cs.

To the above solution add ammonia drop by drop. A copious precipitate will be formed. On continuing to add ammonia this precipitate will re-dissolve, and the ammonia addition (drop by drop) should continue until the precipitate has just re-dissolved (but no more than this).

than this).

(b) Glucose, ro grams.
Distilled water, 100 o.cs.

Mix equal parts of (a) and (b). The mixed liquid is poured into a tray large enough to hold the mirror to be silvered or, alternatively, it can be poured directly on to the back of the glass.

Just before silvering, the glass is flooded over with a 10 per cent. solution of tin chloride (stannous chloride)

(i.e., to parts of tin chloride dissolved in 100 parts of water). The tin chloride solution is drained away and, without further rinsing, the glass is immersed in the silvering liquid or the latter is poured directly on to the glass. The tray (or the glass) is heated by the steam from a vessel of boiling water. Care must be taken to see that an equal heating is obtained. Within a minute or two the silvering begins and it is usually complete in about six minutes. The mirror is then carefully rinsed in water and allowed to dry in the air. Heat must not be used for this drying.

It is of the utmost importance that at all stages the most scrupulous cleanliness of hands, liquids and dishes is observed. The slightest trace of grease, dirt or oil will ruin the silvering operation or will give rise to silvering which is not adherent to the glass. The tin chloride treatment can be omitted if desired, but it aids the good adhesion of the silver film to the glass and it improves the whiteness and brilliancy of the mirror.

the mirror.

Polished Surface on Cement work

CAN you advise me on how to get a good polished surface on cement plaster work?

I want to leave the surface of the cement work without the use of a finishing coat of Keene's cement, but with as good a surface finish.—

G. E. Simper (Beccles).

To is very difficult to get a really good polish on cement plaster work. In fact, it is next to impossible. Your best plan is to rely on the gentle abrasive properties of a paste of Portland cement and water. Rub this well on to the surface of the plaster work with a smooth pad, rubbing in straight lines only—cither up or down or sideways. A little finely-powdared brick may be added to the cement paste and, finslly, a paste of whitening may be used for giving the maximum smoothness to the surface.

Hypersensitising a Film

Hypersensitising a Film

COULD you please furnish me with answers
to the following queries:

(1) Is it possible to hypersensitise a film after
exposure, and before development, using mercury
or mercury vapour? If so, under what conditions and in what quantity?

(2) Is it possible to hypersensitise a film before
exposure by any method, and how?

(3) I possess several negatives which are unsuitable for enlargement, due to harsh grain, caused
by using an M.Q. "Universal" developer. Is it
possible to process the negative in any way, in
order to obtain a fair degree of "fine grain"?—
E. A. P. Swainsbury (Dulverton).

SOME workers have stated that they have obtained hypersensitisation of plates and films after exposure and before development by treatment with mercury vapour, but we consider that the degree of hypersensitisation thus obtained is more imaginary

hypersensitisation thus obtained is more imaginary than real.

However, for what it is worth, the treatment recommended is to expose the plates (after light exposure in the camera) to the vapour of mercury for from four to six hours, the plates being secured to the inside lid of a light-tight wooden box on the bottom of which is a porcelain dish containing a little mercury. The post-exposure hypersensitisation is considered to be brought about by the preferential adherence of particles of mercury to the light-struck areas of the emulsion.

(2) A similar treatment has been recommended for the hypersensitisation of a plate or film before exposure line the camera. Alternatively, treatment with very dilute ammonia has been recommended for the same purpose. In this case, the unexposed plate or film is bathed for 10 minutes in a very weak solution of farmonia—say, 1 part ammonia in 200 parts of water. It is street of the same of the s

a day.

The speed of plates can be increased about 25 times

THE P.M. LIST OF BLUEPRINTS

"PRACTICAL MECHANICS" 12 FT. ALL-WOOD CANOE. New Series. No. 1. 3s. 6d. "PRACTICAL MECHANICS" 10-WATT MOTOR. New Series. No. 2. 3s. 6d. "PRACTICAL MECHANICS" COMPRESSED-AIR MODEL AERO ENGINE. New Series. No. 3 5s. "PRACTICAL MECHANICS" "SPORTS" PEDAL CAR. New Series. No. 4. 5s. F. J. CAMM'S FLASH STEAM PLANT. New Series. No. 5. 5s. "PRACTICAL MECHANICS" SYNCHRONOUS ELECTRIC CLOCK. New Series. No. 6. 5s. "PRACTICAL MECHANICS" SYNCHRONOUS ELECTRIC CLOCK. New Series. No. 6. 5s. "PRACTICAL MECHANICS" ELECTRIC DOOR-CHIME. No. 7. 3s. 6d."

"PRACTICAL MECHANICS" ELECTRIC DC
"PRACTICAL MECHANICS" \$20 CAR
(Designed by F. J. CAMM),
10s. 6d. per set of four sheets.
"PRACTICAL MECHANICS" MASTER
BATTERY CLOCK*
Blueprints (2 sheets), 3s. 6d.
"PRACTICAL MECHANICS" OUTBOARD
SEFEROAL

SPEEDBOAT

10s. 6d. per set of three sheets.

A MODEL AUTOGIRO*
Full-size blueprint, .2s.

SUPER-DURATION BIPLANE®
Full-size blueprint, 2s.
The I-c.c. TWO-STROKE PETROL ENGINE®

Complete set, 7s. 6d.
STREAMLINED WAKEFIELD
MONOPLANE—3s. 6d.

LIGHTWEIGHT MODEL MONOPLANE Full-size blueprint, 3s. 6d.

P.M. TRAILER CARAVAN* Complete set, 10s. 6d. P.M. BATTERY SLAVE CLOCK*

The above blueprints are obtainable, post free, from Messrs. George Newnes, Ltd., Tower House, Southampton Street, Strand, W.C.2.

An * denotes constructional details are available, free, with the blueprint.

by bathing the plate or film in a dye solution containing silver. At the same time, the plate or film, if it is non-orthochromatic, becomes partially colour-sensitive

orthochromatic, becomes partially colour-sensitive (but not to red).

The stock silver solution is made up as follows:
Silver nitrate, 25 grains.
Distilled water, 1 oz.
Hydrochloric acid, to minims (or drops).
Strong ammonia, 2½ oz.
Mix in the order named. The addition of the hydrochloric acid will create a copious precipitate of silver chloride which will re-dissolve on the addition of the ammonia.

chloride which will re-dissolve on the addition of the ammonia.

For use, prepare the following bath:
Distilled water, 18 oz.
Stock silver solution (as above), 5 minims (or drops).
Pinacyanol solution (I in 1,000), 18 minims (or drops).

The plates or films are bathed in this solution for five minutes (in complete darkness), after which they are dried. After this treatment, the material must be exposed within a fortnight.
Pinacyanol solution (or pure pinacyanol) can be obtained from Ilford, Ld., Ilford, London, or from Kodak, Ltd. (Wratten Division), Kingsway, London, W.C.2.
(3) It is not possible to decrease the grain size of an

W.C.2.

(3) It is not possible to decrease the grain size of an existing negative. You may, however, minimise it in an enlargement, either by using a condenserless enlarger or by placing a sheet of ground glass behind the negative in the enlarger. Use a light of low intensity (with correspondingly increased exposure) and a lens of maximum aperture. These conditions will all tend to decrease the graininess of the enlargement.

Another way is to copy the enlargement on a reduced scale and then enlarge the copy negative.

Cleaning Tiles

Cleaning Tiles

I HAVE a multi-coloured, mosaic-patterned, tiled porch which has become badly soiled and discoloured due to workmen engaged on rebuilding on the premises treading cement, plaster, etc., in and cut of the house.

I would be greatly obliged if you could tell me of some method whereby these tiles could be cleaned and restored to their original state. I have tried scrubbing with soap and hot water, various proprietary brands of soap powders and scouring powders, but all to no avail.

The majority of the tiles still retain their original smooth surface though others seem to be scratched.—K. C. Thomas (Upper Eastville).

be scratched.—K. C. Thomas (Upper Eastville). YOUR best plan is to brush over the tiles a mixture of equal parts of hydrochloric acid and water. This will remove mineral matter, and if the action is too slow you can use the acid undiluted. If possible, do not let the acid make contact with the cement between the tiles, and after a few minutes remove the acid from the tiles by swabbing off with a wet rag. This treatment together with a little abrasive treatment by means of a medium fine glass paper will remove the mineral matter.

The paint may be removed by repeatedly rubbing over it a rag soaked in behzene. Distemper will not respond to this benzene treatment, but may be removed by abrasion.

respond to this benzene treatment, but may be removed by abrasion.

Soaps and powders are worse than useless for the job. If the tiles have been badly scored and scratched we are afraid that there is nothing you can do about them—other than replacement. You will probably find that the mineral matter has been ground into the surface of the tiles and it is precisely here that the careful hydrochloric acid treatment should be successful.

Casein Glues

CAN you inform me of any books giving information on the manufacture of casein glues? Also, is there any way of preventing the softening which takes place when such glues are immersed in water?—A. Thomas (Trowbridge).

in water?—A. Thomas (Trowbridge).

LITERATURE on the practical aspects of casein products is very sparse. The only books which we can trace on this subject are the following: Sutermeister and Browne: Casein and its Industrial Applications. 1939 (32s. 6d.); C. H. Teesdale, Modern Glues and Glue Testing (6s.). (Figures in brackets represent pre-war net prices.)

It is just possible that Messrs. Wm. Bryce, 54, Lothian Street, Edinburgh, might be able to obtain an American book on this subject for you.

To some extent, surface softening of a casein product when placed in water may be prevented (or lessened) by treatment of the material with formalin. Dilute 1 volume of commercial formalin solution with 3 volumes of water. Brush this solution on to the casein surface and allow it to dry.

Electrolyte for Iron Plating

I SHALL be glad if you will give me some information concerning the solutions required for iron plating.—F. R. Cannon (Coningsby).

THERE are several solutions which can be used for iron plating. One of the simplest and the most popular is the following:

Ferrous ammonium sulphate ... 23lb.

You will be able to obtain all requirements for this plating process from Messrs. Wm. Canning and Co., Ltd., Great Hampton Street, Birmingham. A useful book dealing with this topic is "Electroplating," by S. Field and A. D. Weill (Pitman, 15s.


Rewinding a 1 h.p. Motor

HAVE a \(\frac{1}{4} \) h.p. motor, originally intended for 230 volts D.C.; it is built \(\text{ûp of laminations,} \) all except the end plates. There are no windings on it at present and I wish to rewind it to run on A.C. 230 volts 50 cycles.

The length of the armature is I\(\text{in.} \); diameter of the armature, 2\(\text{in.} \)

There are 15 slots (\(\text{in.} \) deep) and 30 commutator segments. I enclose a sketch of the field magnet. The amperage on the D.C. 230 volts was 1.2 amps. I would be much obliged for the winding data as I have met with no success after two or three attempts at rewinding.—G. Roughley (St. Helens).

WE suggest each field coil be wound with 115 turns of 22 s.w.g. S.S.C. enamelled wire, the two coils being connected in series so as to create poles of opposite polarity, and in series with the armature. The armature should have 15 coils, each with 112 turns of 29 s.w.g. D.S.C. wire, a loop being brought out from the



Field magnet for a 1 h.p. motor (G. Roughley).

centre of each coil for connecting to the commutator.

Use a coil span from slots 1 to 8, etc.

With the armature placed so that slots 1 and 8 are equi-distant from the centre of one pole face, number the commutator segment on which the nearest brush lies, number 2. Clockwise numbering at the commutator end. For reversible operation connect the start of the coil in slots 1 and 8 to segment 1, the loop to segment 2, and finish of the coil to segment 3. Connect the start of the next coil in slots 2 and 9 to segment 5, and so on. For fixed clockwise rotation at the commutator end add 2 to the numbers given above for the coil connections, and for fixed counter-clockwise rotation subtract 2.

Parchmentising Paper

CAN you supply me with details for making imitation parchment of a light shade, and also the darker buff shade as used for lampshades, etc. ?—H. J. Watts (Bristol).

etc. ?—H. J. Watts (Bristol).

THERE are two ways of parchmentising paper:

(a) The Sulphuric Acid Method. With this method, the paper is immersed for 10 seconds in pure sulphuric acid of 77 per cent, strength (specific gravity 1.7) at a temperature not exceeding 17 deg. C. The paper is afterwards well washed and allowed to dry without heat.

This is a cheap method of parchmentising paper, but it will work satisfactorily only with good quality paper. If the paper is of poor quality, it will become blackened or browned.

(b) The Thiocyanate Method.—This is an excellent method which is well under control and which can be applied to all types of paper.

method which is well under control and which can be applied to all types of paper.

Equal parts of calcium thiocyanate and calcium chloride are dissolved in water in amounts sufficient to make up a solution having a boiling-point of 155-157 deg. C.

The paper is immersed for 30 seconds in this solution at a temperature of 130 deg. C. It is then washed, dried slowly and ironed with a hot iron or hot rollers.

Please note that all the temperatures and solution concentrations detailed in the above methods must be adhered to rigorously, otherwise the results will suffer. Calcium thiocyanate is manufactured by The Manchester Oxide Co., Ltd.; Miles Platting, Manchester, 10. These people were interested in the application of calcium thiocyanate to the parchmentising of paper, and some years ago they published a booklet entitled "Practical Effects of Calcium Thiocyanate on Cellulose." If you can get a copy of this it would be of great help to you.

Possibly the above firm might be willing to supply you with the mixed calcium thiocyanate-chloride solution ready for use.

Colouring Teazel Heads

COULD you please tell me how to colour teazels red, green and purple ?—D. Potter (Chesham).

red, green and purple?—D. Potter (Chesham).

TEAZEL heads are usually painted for decorative purposes, a cellulose paint applied very thinly being the most suitable for this purpose. With care, however, they can also be dyed. For this purpose, the teazels are slowly dried until they are of a light-brownish colour. They are then dyed in a strong dye bath. Any household dye can be used for this purpose, but the dye solution should be double the usual strength. The teazels should be immersed in the dye bath cold. The bath should be slowly warmed to a temperature at which the fingers cannot comfortably be held in the bath. After this the bath should be allowed to cool and the teazels removed and well rinsed.

Even if the teazels are to be painted with a celulose paint they must be slowly dried before treatment. Freshly gathered teazels are not suitable for painting or dyeing.

Polished Concrete Floor

HAVE a small concrete floor which has a good smooth surface and is practically dust free. How can I treat it in order to give it a perfectly smooth surface which would take a non-slip wax polish?

Can you give me the recipe for a suitable polish, and details of where to obtain the ingredients?—J.F. Gooding (Loughborough).

paraffin in its place.

We think in your case that you would get better and easier results if you applied to your concrete floor a wax colloidal preparation, such as Autogloss, which is manufactured by British Asphalt & Bitumen, Ltd., The Docks, Preston, Lancs. Another preparation of a like kind is Sposs, which is prepared by Simmons Products, Ltd., Trading Estate, Slough.

" Tawing" and "Currying" a Sheepskin

I SHALL be glad of any information you can give on the following subject:

I wish to use a sheepskin as a rug, but so far I have not been able to soften the skin to the texture of the commercially-sold article. I would be grateful if you could tell me of any process by which I can achieve this condition.

I have already scraped and washed the sheepskin—A. Macdonald (Epsom).

A. Macdonald (Epsom).

SINCE you have already scraped the skin, we presume that you have got it in a perfectly clean condition, free from flesh, fat, loose tissue and so on.

What you have now to do is to "taw" it. This is done by immersing the skin in a solution containing 1lb. common alum and ilb. salt per gallon. Place in the solution about quarter peck of bran, and immerse the skin, allowing it to remain therein for a day or two, during which time the bran will swell considerably. This preserves and cures the skin, the "tawing" being completed when a clean white line is seen when a part of the skin is sharply folded over and pinched between the fingers.

The skin is now removed from the liquid, allowed to drain and stretched on a wooden frame or over a door, and "curried." This operation is effected by scraping the skin in every direction with a blunt knife, the purpose of currying being to ensure the removal of all remaining dead tissue.

Finally, after the skin has been allowed to dry slowly

Finally, after the skin has been allowed to dry slowly Finally, after the skin has been allowed to dry slowly (slow drying is important), every square inch of the skin is taken between the fingers and rubbed, kneaded or otherwise worked until it becomes soft and pliable: This is a job requiring much patience, but it is essential if a good skin is required. It is advisable to rub a little neatsfoot oil into the skin at this stage in order to help in its softening. Do not, however, overdo the oil may be used instead of neatsfoot oil, and so, also, may olive oil.

ELECTRADIX RADIOS FOR FIRST-CLASS BARGAINS



I4 ohms, 5 amps., 251-.

WIRELESS CONTROL UNITS, exR.A.F., contain Yaxley switch and knob,
connection strips, fuse and holder, coil
socket and connections, 216, postage 9d.
Larger model with 2 Yaxley switches and
pilot lamp, 41-, plus 11- postage.

SWITCHES. Dewar Key switches, 7pole C.O. with top plate, 51-, Lucas 8-way
switch box, 316, 6-way, 31-.

MORSE KEYS. Here is the Key you
have been waiting for, a solid job for the
Transmitter, bakelite base 3½in. x 1½in.
insulated arm and large knob, heavy adjust-



smooth action, beautifully made

insulated cord and Jack plug, 211-. We have also a lighter model of similar design with brass arm and insulated knob (without cord and plug), 151-.

DYNAMOS. 12 volt 10 amp., enclosed, 1,400 r.p.m. as new, \$2,5.0. 30 volt, 5 amp., 1,500 r.p.m., \$4,10.0. 50170 volt 10 amp., 1,000 r.p.m. shunt wound. \$15. 12 volt, 30 amp., 2,000 r.p.m., \$4. 24 volt, 30 amp., 2,000 r.p.m., \$5.

HAND MAGNETO GENERATORS.



4 or 5 magnet type. Approx. output 120 v., 50 m.a. A.C. perm. Steel

METERS. Iron clad 4in. S.IB. meters. 0.40 amps. and 0.50 volts A.C. by G.E.C., 45I- each. Sin. IIC ammeter, 0-14 A.C. SIB type, 50I-. Crompton IIC switch-board meters, 6\frac{1}{2}in. x 6\frac{1}{2}in. x 4\frac{1}{2}in. with lamp on top to illuminate dial. 0-50 amps., 60I-. 0-75 volts, 55I-. DIMMERS. Panel dimmere enclosed, for values.



SEWING MACHINE MOTORS. 230 volts A.C.ID.C. square construction, totally enclosed with pulley, belt and bracket,

MOTOR BLOWERS, by Keith Black-man, 24 volts D.C. 5in. inlet and 5in. outlet,

#55.
TELEPHONES. Wall type constructors'
comprising cabinet 8in.



switch and long 4-way cord, 151- each, 251- pair. Ex-G.P.O. moulded bakelite sound power hand coms. with switch cord and plug, 211- each, 401- pair.

MAGNETS. D.C. Electric magnets, weight 10 oz., lift on 2 vots 1½ lb., 4 volts 3 lb., 6 volts 4 lb., new, surplus, 716 each. Permanent powerful flat bar magnets, 21in. x lin. x lin., drilled 2 holes each end, and any pole pieces, 21- pair. The wonder Midget magnets. Alni perms steel disc.; lin. daim., lin. thick, with 3116in. centre hole, 316 each. Large stock of Horseshoe magnets. Send for special Magnet Leaflet, "P.M."

PARCELS. 10 lb. useful oddments for the lunk box. All clean, dismantled from Government and other surplus apparatus, 717 post free. (Not for Overseas buyers.) Please include postage for mail orders.

ELECTRADIX RADIOS

214, Queenstown Road, London, S.W.8
Telephone: MACaulay 2159.

QUALIFY FOR BETTER POST

by Post!

Let the most progressive, most successful College in the world coach you by correspondence. Choose your career or be advised by us. We take a personal interest in all our students and provide the friendly individual training that quickly leads to success. Make the first move NOW-write for free particulars.

* CHOOSE YOUR CAREER

WE WILL TRAIN YOU QUICKLY

Accountancy Examinations
Advertising and Sales Management Agriculture Agriculture
A.M.I. Fire E. Examination
Applied Mechanics
Auctioneers and Estate Agents
Aviation (Engineering and Wireless) Aviation (Engineering and Wireless)
Banking
Blue Prints
Boilers
Book-keeping, Accountancy and
Modern Business Methods Builders' Quantities Building, Architecture and Clerks of Works Cambridge Senior School Certificate Carpentry and Joinery Chemistry
Civil Engineering
Civil Service
All Commercial Subjects
Common Prelim. E.J.E.B.
Concrete and Structural Engineer-Draughtsmanship, all Branches Engineering, all Branches, Subjects and Examinations General Education G/P.O. Eng. Dept. Heating and Ventilating Institute of Housing Journalism Languages Mathematics Matriculation
Metailurgy
Mining, All Subjects

Mining, Electrical Engineering
Motor Engineering
Municipal and County Engineers
Naval Architecture
Novel Writing
Plastics
Play Writing
Plumbing Play Writing
Plumblng
Plumblng
Police, Special Course
Preceptors, College of
Press Tool Work
Production Engineering
Pumps and Pumping Machinery
Quantity Surveying—Inst. of Quantity Surveyors Exams.
Radio Service Engineering
Radio (Short Wave)
Road Making and Maintenance
Salesmanship I.S.M.A.
Sanitation Sanitation School Attendance Officer School Attendance Office Secretarial Examinations Sheet Metal Work Shipbuilding Shorthand (Pitman's) Short Story Writing Social Welfare Speaking in Public, Structural Engineering Structural Engineering Surveying Teachers of Handicrafts Telecommunications (City and Guilds) Television Transport Inst. Examinations Viewers, Gaugers, Inspectors Weights and Measures Inspectors Welding
Wireless Telegraphy and Telephony
Works Managers.

If you do not see your own requirements above, write to us on any subject. Full particulars free.

COUPON. CUT THIS OUT

IF YOU ATTEND TO THIS NOW IT MAY MAKE A WONDERFUL DIFFERENCE TO YOUR FUTURE

DEPT. 76 THE BENNETT COLLEGE LTD. SHEFFIELD, ENGLAND,

Please send me	(Free of Charge)		1	
Particulars of	******************		(Cross out	
Your private ad-	vice about			which does not apply.)
41	PLEASE WRIT	TE IN BLOCK LET	TERS	1
NAME				MA 1 0-13
ADDRESS				

SENSATIONAL OFFERS:-



Ex-W.D. BINOCULARS

Dollond, Kershaw, Ross, Bauch and Lounh; also French and German makes from 5 Gns., plus 2s. 6d. postage and packing. Cases 7s. 6d. extra. Mono's 22 17s. 6d. each. Ex-R.A.F. NEW



i h.p., suitable for A.C. 200-250,25s, each, plus 5

Ex-W.D. BICYCLES

including makes such as Raleigh, B.S.A., etc. B. S. A., etc. Gents' 22 15s. 0d. each, Ladies' 23 5s. 0d. up to 200 miles 7s. 6d.

MOTORS

Ex-R.A.F.

ASTRO COMPASS

used by R.A.F., cost 224. Ex-cellent for teaching navigation, suitable for sea-seouts, R.A.F. cadets, complete in box with full instruction book. 10s. 6d., plus 2s. 6d. postage and packing.

SCIENTIFIC INSTRUMENT CO. Dept. B. 174, Hook Road, Surbiton. Surrey, Elimbridge 4666 Also Dept. R. Ridgway Garage, 20, Thornton Road, Wimbledon, S.W.19. Wimbledon 1638

"Wot? No Lathe!

by K. N. Harris who tells you how tobuild your own

There is a saying that it "takes a lathe to make a lathe." In his brilliant and lucid article, K. N. Harris blows this defeatist attitude sky-high. By following Mr. Harris's instructions in the current issue of Modelcraft Magazine, you will find that you open up whole new fields for yourself in future modelmaking and other work, as well as setting yourself a satisfying task for the autumn. This is just one article in an exceptionally interesting number, with a List of plans, kits and accessories longer and more tempting than ever. Make sure of your copy

Modelcraft MAGAZINE & LIST September Issue

(No. 7) POST FREE (or from your model shop)

Modeleraft Ltd. 77 (L), Grosvenor Road, London, S.W.1.

MEADPHONES WHICH UPHOLD BRITISH PRESTIGE



TYPE 'K'

S. G. BROWN, Type 'K'

Moving Coil Headphones, supply that High Fidelity Reproduction demanded for DX work, monitoring and laboratory purposes, etc.

OUTSTANDING CHARACTERISTICS

D.C. RESISTANCE 47 Ohms.

IMPEDANCE 52 Ohms at 1,000 c.p.s.

SENSITIVITY, 1.2 x 10-12 watts at 1 kc. .0002 Dyne/cm².

PRICE £5.5.0 PER PAIR

Your local dealer can supply.

Descriptive Literature on request.


For details of other S. G. Brown Headphones (prices from 301- to 631-) write for illustrated Brochure "P.M."

Telephone: Watford 7241





SHAKESPEARE STREET, WATFORD, HERTS.



SIR WM. BURNETT & CO. (CHEMICALS) LTD. GREAT WEST ROAD, ISLEWORTH, MIDDLESEX

BELFAST . TORONTO · MELBOURNE · WELLINGTON N.Z. JOHANNESBURG

From Stock

100g BALANCE, sensitivity 1 mgm., with rider beam and mahogany base, without case, £6 15s. 0d.

250g. BALAMCE, on board, £10.

200g. ANALYTICAL BALANCE, sen-0.1 mgm., complete in mahogany case, £38.

We can offer most Items from Stock of "PYREX" brand Laboratory Glassware.

Laboratory Metalware:

BUNSEN BURNER, 7/16in., 28/8 doz., 3/-each.

TRIPODS, 5in. triangle, 241- doz., 2/6 each.

RETORT STANDS, CLAMPS, BOSSES, etc., etc.

STUDENTS write Dept. ES for Apparatus and Chemical List enclosing stamp.

Book "Easy Home Chemistry," 2/-Offices and Showrooms:

VICSONS LTD.

148, Pinner Road, Harrow, Middlesex UNDerhill 0906



EASILY MADE FROM OUR CASTINGS J. HALLAM & SON UPTON, POOLE, DORSET MINIATURE PETROL ENGINES for Aeroplanes, Boats and Race Cars. Send 6d. for New List.

DOMENDEDERS

FOR THE TURNER:

Lathes, 3\frac{3}{4} and 4\frac{1}{4} S.S. Bench Millers. Drilling Machines. Hand Bench Shaping Machines.

FOR THE WOODWORKER:

Wood Turning Lathes, 21" and 51" centres. 4in. Planers. Saw Benches. Sanders. Spindle Moulders.

Pedestal Jig and Fret Saws.

Perspex - All sizes and colours in stock.

NUTTALL'S (LATHES) LIMITED. MANSFIELD, NOTTS.

TELESCOPIC

DINGHY MAST
(ex.R.A.F.)
Telescopic Aluminium, 15in, long, opens to 9tt. Terrifically strong, yet weighs less than 1lb. Makes lecal fishing-rod, etc., 10/6 post

GLASS PRISMS, small, as fitted in opera glasses, etc., 1/6 pair.

MAINS OR BATTERY MOTOR
Fitted with reduction gearbox,
ideal for driving small to
medium size models. Runs off
6 or 12 voit batteries, or 200-230
A.C. or D.C. mains. Size approx. 8in. x 4in. x 4in. Post free, 30/-

MERRIBULL PRODUCTS, 44, Cromwell House, Wood End, Green Road, Hayes, Middlesex.

"PERIMET" ELECTRODE SOL-DERING and BRAZING TOOL. Operates from 4 or 6 Volt Accumulator or Transformer.





PERFECT PASTIMES Modern Materials for CRAFTS AT HOME

Plastercraft — Leatherwork — Lampshade making — Plastics Models — Toys — Patterns.

Send II- for specimen copy of the Magazine Craftworker and Catalogue of instructions, tools and materials.

HOMECRAFTS (Dept. 2), Albion Street, Broadstairs, Kent

COMPRESSORS!! UNREPEATABLE OFFER!

SMALL AIR COMPRESSOR units suitable paint spraying, tyre inflation, etc. Can be driven by 4 hp. motor or treadle. £3 18s. £d. Post paid. COM-PETITION CARS, LTD., "The Old Maltings," Nayland, Nr. Colchester, Fessey.

ELECTRIC ENGRAVERS.—Powerful instruments in cylindrical case, on stand with spring attachment and switch. Suitable for dog collars, tool marking, etc., 4-6 volt model, price 50/-; A.C. Mains model, 200-240 volts, 60/-; A.C. Engraver only, 50/TELEPHONE SETS, comprising 2 G.P.O. hand 'phones, 2 bells, 2 pushes and 80ft, twin wire, Price 65/-, post free. Single instrument, 25/6. 6 inch Brass Brackets, iin, thread, 1/9. S.B.C. Fancy glass shades, 1/9. Circular resistances on china base 10 ohm., 2/-, Screwplates for threading 0.2 4 B.A., 4/6. MOTOR.—4-6v, dry battery driven, well made, powerful, 11/6. Illustrated list, 6d. Carbon Diaphragm 1/-each and carbon granules 8d. packet. BATTERY CHARGING 2-volt accumulators at a mp. Parts with diagram, 12/6. Complete 21/6: Postace 10d.
FOR TRICKLE CHARGING CAR CELLS, parts with diagram, 12/-6. parts with diagram, 12/6. parts with diagram, 12/6. parts with diagram Output 11 amps, for 6v. cells, 30/- tet. For 12v. cells, 35/- set. Larger sizes quoted for. MINIATURE HEAD-ELECTRIC ENGRAVERS.—Powerful

12v. cells, 35/- sct. Larger sizes quoted for MINIATURE HIFAD-PHONE. Reproduces equal to best 'phones. Fits into ear, does not require headband, Two nippies, large and small, 10 ohm or 1,000 ohm Black or fiesh en-amelled. 4ft. cord. Price 30/-

Price 30'-. ECONOMIC ELECTRIC CO., 64, London Road, Twickenham, Middlesex. Tel.: POPesgrove 1318

WORM DRIVE JUBILEE HOSE CLIPS




The long-life clip with the ever-tight grip

The Best Known For Radiator Joints, Air, Oil and Water Host Joints

We guarantee Tight Joint

L. ROBINSON & Co. 25. London Chambers, GILLINGHAM, KENT



POST RADIO SUPPLIES

OFFER FROM STOCK :-COPPER INSTRUMENT WIRE. ENAMELLED, TINNED AND FUSE.
COTTON AND SILK COVERED. LITZ WIRES.

Most gauges available.

B.A. SCREWS, NUTS. WASHERS, soldering tags, eyelets and rivets. EBONITE AND LAMINATED BAKE-LITE PANELS, TUFNOL ROD. PAXOLIN TYPE COIL FORMERS AND

TUBES, ALL DIAMETERS.
COVERED WIRES, FLEXES, etc.
PERMANENT DETECTORS, CRYSTALS, EARPHONES, etc.
Latest Radio Publications. Full Range

Available

Send stamped addressed envelope for comprehensive lists. Trade supplied,

POST RADIO SUPPLIES

33, Bourne Gardens, London, E.4. Callers to 39S, Queensbridge Road, Dalston, E.B.

WHY NOT YOU?

Hundreds of Amateurs have made up my

LATHE

with great satisfaction from diagrams and instructions supplied.

Only 3/6, post free.

P. M. BARHAM, Bridge Avenue, St. Sampsons, Guernsey, C.I.

PLASTIC MOULDING! An INTRIGUING HOBBY or a PROFITABLE BUSINESS!!

Any Plastic articles—from Brooches to Radio Cabinets can be moulded in a beautiful range of colours by means of "PLASTICAST" —a liquid Thermo Setting Plastic. The necessary moulds are readily and easily made from "PLASTIMOULD." This material forms perfect flexible moulds by pouring over the required pattern.

The sign of a good tyre

Send 21d. stamp for full details and instructions.
"PLASTIMOULD"—12/6 per lb.
"PLASTICAST"—2 oz. 2/-, 4 oz. 3/6, 8 oz. 5/6, 1 lb. 9/6, 10 lb. containers 7/6 per lb.

ACCELERATOR. For setting PLASTICAST—216 (sufficient for 1 lb.), 516 (sufficient for 3 lbs.).

Please allow 1/6 extra on orders for carriage.

Now available: The British equivalent of the Dynajet, £6 13s. 6d., including carriage. Weight 20 ozs. Static thrust 3lbs., 2 h.p., at 125 m.p.h. Orders taken in strict rotation.

SOLCRAFT PRODUCTS.

372, Portland Road, Hove, Sussex. Phone: PORTSLADE 7204.

RADIO - CYCLE - SERVICE

RADIO. We specialise in supplying complete kits and individual component parts for all ctrouits described in this fournal, and other technical publications, Send 2dd. stamp for list of our Practical How-to-Build-it Books, complete instructions and designs for the HOME CONSTRUCTOR.

CYCLES. We undertake complete overhauls, cycles resprayed, bright parts replated. We carry large stocks of accessories, send S.A.E. for our cycle list.

NORTH ROAD Upturn Handlebars, complete with roller brakes. Chrome, 30/-. Black, 27/6.

LIGHTWEIGHT CARRIERS (Black)

BLUEMEL'S" FEATHER WEIGHT"

BRINLOCK. The perfect Cycle Lock, Fits to Frame. (Same as caliper brake).

NON-SPILL, Ashtray and combined Perpetual Calendar, in Beautiful Black Moulding (approx. 4im. x 6in.), ideal for the office and home, 6 6. (Worth double.)

POCKET VOLTMETER, moving coil ranges 0/15 and 0/250 volts D.C., 186.

PETO SCOTT All-Dry Portable 4 valve. 2 waveband superhet in near wooden cabinet finished in leatheratte. Overall size 10in. x 12in. x 4in., weight com-plete with batteries 14ibs., £15/18/8 or on H.P. TERMS Deposit £3/39 and 12 monthly payments of £1 3/11.

ALUMINIUM CHASSIS (22-gauge), 8in. x 6in. x 2in. undrilled, 5i-, drilled to own specification at extra cost. Postage, packing, etc., on all orders under £1, 6d. extra.

HENBEST BROS., LTD.

26 Green Lanes, London, N.13

Telephone: BOWes Park 6289

CHEMISTRY APPARATUS

Send Stamp for COMPLETE PRICE LIST



DUNLO

Booklets: "Experi-ments" 7d. "Formulas"

FH/394

" Home Chemistry '

(Scientific Dept. A) BECK 60 HIGH STREET, Stoke Newington, London, N.16

TELEVISION COMPONENTS

SCANNING UNIT to "Electronic Engin-eering" Spec., 30'- each. LINE TRANSFORMER to match, 30'-

FOCUSING COIL (Electro Magnet) 364-

FOCUSING COIL (Electro Magnet) 364-cach.
SET OF THREE ABOVE, 24.15'0, complete, carriage paid.
Complete set of Blueprints and Drilling Templates ready shortly for Home Constructors of Television Receivers. S.A.E. for details.
EX. R.A.F. ELECTRIC MOTORS. 6,000 revs., approx. i h.p. Will work on 12. 27, 200-259 volts A.C. or D.C. Brand New. 35- post paid.
DOUBLE REDUCTION GEARED MOTORS. Size approx. 2in. x 2in. x 3iin. Dustproof. Very powerful. Works on 12 volts A.C. or D.C. Ideal for driving models. 17:6 post-paid.


volts A.C. or D.C. Ideal 10.
17:6 post paid.
ALSO RADEO BOOKS AND MANUALS.
Send 21d, stamp for booklet describing
over 50, From.
MORTONS

13, Gamden Rd., Walthamstow, London, E17

PERSPEX CRAFTSMEN
These easily constructed machines will
streamline your hobby. Sets of clear
drawings and instructions for:
(1) JOINTER and SHAPER, for flawless

(i) JOINTER and SMAPER, for numbers joints, etc., 2/6.
(2) BALLBEARING SANDER and POLISHER for a professional finish. 2/6. All Post Free. No difficult processes involved. No hard-to-get materials required. Satisfaction Guaranteed.

7. SINCLAIR (Dept. M), 5, Buss Craig Rond, Eyemouth. Berwickshire



VOL. XVI

SEPTEMBER, 1948

No. 318

All letters should be addressed to the Editor, "THE CYCLIST," George Newnes, Ltd., Tower House, Southampton Street, Strand, London, W.C.2.

Phone: Temple Bar 4363 Telegrams: Newnes, Rand, London

Comments of the Month

By F. J. C.

The Affairs of the B.L.R.C.

UR disclosure last month that the chairman of the B.L.R.C. had, according to Mr. H. R. Lintern, of the Ministry of Transport, stated in an interview with him that "the highway was not the right place for massed start cycle racing . . . and that in his view the members of the League could find what they wanted if closed circuits off the highway could be made available to them," has caused concern and consternation amongst members of the League.

We at once wrote for confirmation or denial to Mr. Durman, chairman of the B.L.R.C., but we have not received a reply to our letter, which was dated June 17th.

Our Plebiscite

We have, therefore, conducted a plebiscite among B.L.R.C. Clubs. We wrote to every secretary asking him to place our letter before his committee and to let us know the result. Our letter asked whether there had been any change in League policy, and whether the members were aware of the facts as set forth in this journal last month.

Many clubs have already considered the matter and we give below a summary of the

Dawley Velo Club.-The matter was put before a meeting of our club and the result was a unanimous vote in favour of road racing.

Total agreement L.R.C. remains as Stonbridge Coureurs .that the policy of the B.L.R.C. already stated in the 1947 Handbook. Re changes made in the officials of the League and League N.E.C. we are not in full agree-ment with these, as until a national ballot is conducted a true perspective of what the average club wants cannot be obtained. Delegates have not attended the A.G.M. and the S.G.M. and the voting was therefore swayed by the extremists.

East Dorset Coureurs.—We stick by the original policy and we feel strongly with regards to the dismissal of Mr. J. Kain who has done great work for the League. We believe that the recent turmoil in the League has been caused by an anti-B.L.R.C. element that has been allowed to enter our ranks.

Notts Olympic R.C.C.—Our policy is as it has always been with the exception that we no longer desire to affiliate to the U.C.I.

B.L.R.C. Western Section.—I express surprise at the contents of your letter. best of my knowledge no change is contemplated in League policy, and certainly no change has been discussed at any N.E.C. meeting I have attended. It will be interesting to know the official concerned as he would be acting in an unconstitutional man-To-day the League is suffering from a surfeit of such officials [sic], and they are all in the London section. The salvation of the League lies in getting all national officials away from London. This almost happened at the last S.G.M.

Chiltern R.C.-I placed your letter before

our committee and it was unanimously agreed that the League adhere to its original policy.

Rhos-on-Sea C.C.-I placed your letter before my club and a 100 per cent. vote was passed in favour of the continuation of the eague's original aim. Our club seceded from the N.C.U. because I was able to present to them a good picture of its bankrupt Please make it clear to your readers that we do not support, and have no knowledge of the statement which Mr. Lintern makes concerning a change of policy.

Birmingham Premier R.C.—All members of our club insist that massed start racing is quite safe if run under our rules. not wish the League to alter its policy.

ot wish the League to ancient of Leicester Pegasus R.C.—You are, of Leicester Pegasus R.C.—You are, of Leicester Pegasus R.C.—You are, of course, entitled to conduct a plebiscite. policy of the League has not changed.

Ealing C.C.—We thank you for your

interest and the matter is under close investigation.

R.I. R.C. National Executive. original policy in regard to Road Racing under B.L.R.C. rules is being very zealously perpetuated In this our resolve has never been stronger than it is at present, and we have never deviated from it. In support of this I refer you to our open letter to Mr.

Lintern, of the Ministry of Transport.
Our attitude to N.C.U., U.C.I., and the
Ligue Internationale de Cyclisme is clearly defined in our letter of 14.6.48, to Mr. Rene Chesal.

The change of officials was considered necessary and was confirmed constitutionally by the majority vote of the Special General Meeting held in Birmingham on 30.5.48.

Confirmation

We shall publish further replies as soon We have received confirmation as rêceived. from Mr. Lintern of the statements made to him and which we reproduced in last month's issue. We received one splenetic letter only, and that came from the Hon. Gen. Sec. of the London Section.

In the meantime the dissension within the League continues.

Cycle Exports

IN the first half of the year almost thrice the number of British bicycles (855,156) were exported as during the corresponding period before the war (288,230). crease in the number of motor cycles sold abroad is even more striking, 36,988 as against 9,886. The value of these bicycles and motor cycle exports for the six months was £9,311,950 as against £1,243,086 in

The greatest increase was shown by British Malaya which bought 113,723 bicycles, compared with 8,994 for the corresponding period in 1938. Other striking increases in countries where foreign currencies are desired were Switzerland (751 to 4,525); Egypt (613 to 15,427); Iran (1,965 Venzuela (1,628 to 18,995).

U.S.A. bought only 57 British motor cycles in the 1938 half-year. This year the number

was 6,122. Even Australia, always a good customer of Great Britain's, had increased from 3,172 to 9,583. Switzerland took 53 in 1938, and 3,533 in 1948. South Africa, India, British Malaya, Canada, Sweden, Belgium and the Argentine all increased their

"The contribution which these sister industries are making to the country's economic recovery," said Mr. George Wilson, O.B.E., president of the Manufacturers' Union, "can best be measured by recalling what Sir Stafford Cripps told us at the Guildhall on July 9th. If by 1952, he declared, the balance of our exports and imports was to be at a level that would provide a better standard of living than we had to-day, we should have to sell nearly double the volume

of exports sold, before the war.
"We are still four years from 1952, and already the bicycle and motor cycle industries have practically trebled the volume of their pre-war exports; in value the increase is seven times the 1938 figure. What better proof could there be that the whole world appreciates the value of British craftsman-

Harris, the N.C.U. and the Olympics

THE deplorable dispute between Harris and the N.C.U. over the location of his training, resulting in the suspension of Harris from the Olympic team, the reinstatement of Harris and the resignation of the team manager, W. J. Bailey, provided a further example of N.C.U. incompetence. The matter should have been discussed and a solution reached without the matter appearing in the press. The incident provided adverse publicity for British cycling as well as for the N.C.U. Apparently one N.C.U. committee can suspend a rider and another committee can override the first!

A study of the history of the N.C.U. for the past 50 years shows that it has consistently adopted a dictatorial and autocratic attitude, finally ending in its giving way after having made a mess of things.

It is high time that club cyclists got together and put this "controlling" body in order or abolished it and formed a fresh one. This has been done before in cycling circles. The N.C.U. is quite out of touch with the times and, in our view, has not the support of the majority of sporting cyclists. It is also our considered view that fresh blood is needed in the cycling move-

Whether the dispute affected Harris's riding only Harris knows, but the fact is that a race which he regarded as a certainty provided him with second place to Mario Ghella, a 20-year-old Italian,



For Investigation

WHEN reference was made at a meeting of Grimsby
Road Safety Committee to the fact that examiners will now carry out inspections of children's cycles
in the local schools, the chairman said he had received
a number of reports from parents regarding a certain
Grimsby man who hires out unsafe cycles to children
at a charge of od. each. The chairman said enquiries
were being made into the man's activities.

Humbler Members

A GRIMSBY town councillor, speaking at the July council meeting, asked that arrangements should be made for the benefit of "the humbler members of the Council who own cycles and not cars," to provide a special parking place near the Town Hall where councillors could leave their cycles while attending meetings. It was agreed that arrangements should be made to provide such a parking place.

Crashed in Flames

A PETERBOROUGH cyclist the other day gave an unexpected demonstration in the street when he went round a corner too fast. He collided with a pedestrian who was just crossing the road, nose-dived over his handlebars and landed in a heap with smoke and flames coming from his jacket and trousers. He leaped to his feet and beat out the flames, making a mental vow that if he ever carried matches in his trousers pocket again they would be safety matches.

Training Grantham Children

Police SGT. T. N. LEDGER, a traffic officer in the Grantham division, has prepared and presented to Grantham Road Safety Committee a scheme which he considers will train local school-children in road safety. The scheme is based on the rule: "A child shall do no foolish, foolhardy, thought-less or selfish thing in any street or highway which might cause injury to himself or others." Children who observe the rule will receive badges and other rewards, while the child and his school will be penalised by any breaches. It is suggested that the penalties and awards should be under the control of a "schools street-safety sense committee."

£20 for Not Halting

KETTERING magistrates have decided to get extremely tough with cyclists who disregard halt signs in future. After hearing four cases the other day the chairman said: "Unless there is an improvement in this respect we must seriously consider increasing the fines. Penalties can go up to £20 for this offence. These signs must be obeyed, and it is high time cyclists realised it." Three of the cyclists were fined £1 each and the fourth, with a previous conviction for a similar offence, was fined £1 10s.

That Humber Bridge

That Humber Bridge
THE report of the Ministry of Transport's Committee on Ferries, just published, suggests various improvements to the Hull-New Holland ferry crossing, but emphasises that a permanent bridge is needed because of present and potential traffic across the Humber. The committee state: "We regard the ferry service as only a temporary means of cross-river communication, which should be improved in the meantime." The Ministry of Transport put into cold storage over a year ago plans for building a £6,000,000 bridge over the Humber, and permission was not even granted for the preliminary experimental work to be done.

Pedalling Through Europe

THE American Young Friends' Fellowship has organised cycling trips for young American students through England and Ireland and across to the

Continent, as an extension of the normal curriculum. Each party spends about six weeks on the trip and there are 18 or so members in each party. One of the ideas of the organisers of the scheme is to give the 'students some idea of the ways of 'life in other countries and the difficulties Britain and other countries are now struggling against.

Tired of Pedalling?

Tired of Pedalling?

An American firm has put on the market a small power unit to be attached to any bicycle, with a single pedal control for starting, accelerating and stopping. The engine, which drives through a roller chain to a sprocket on the rear wheel, develops 3 h.p. It is a 4-cycle aircooled petrol engine, giving a top speed of 45 arcooled petrol engine, giving a top speed of 45 miles to the gallon. A 5in. diameter internal expanding brake for fitting to the rear wheel is also supplied with the unit.

The makers say they hope to have 100,000 of these power units on the market before the end of this year.

Speed Up North

THE open "25" just run off by Thorne Paragon Cycling Club at Thorne, Yorks, is claimed to have been the fastest trial in the north this year. The winner was Jack Simpson, of Hemsworth Wheelers, with a time of 50 minutes 57 seconds, and Hemsworth Wheelers won the team prize with an aggregate of 3 hours, 4 minutes, 22 seconds, which was the best time ever recorded in a Yorkshire "25."

Please Fine Me!

HUNTINGDON Borough magistrates smiled a legal smile when their clerk read to them a letter received from a European volunteer land-worker who had been caught cycling without a rear lamp. The cyclist wrote: "As it is my wedding day I am unable to be at the Court. Please fine me, for I am guilty." The magistrates imposed a 10s. fine.

Old Cycling Blue

MR. GEORGE DENNIS DAY, who has just died at his home at St. Ives, Hunts, aged 88, was a well-known cyclist in his younger days. He was a pioneer of cycle racing at St. John's College, Cambridge, and gained his Blue. He rode for Cambridge in events against Oxford from 1880 to 1884 and became noted for his riding in races of 25 miles or over. He once rode in an event at the Crystal Palace to see if a cyclist could reach a speed of 20 miles an hour and although he crashed he broke a world's record for 13 miles. Mr. Day was admitted a solicitor in 1885 and practised in St. Ives, where he held many public offices.

On the Grand Scale

Two Loughborough brothers, charged with cycle stealing, appeared, according to the evidence given at the Magistrates' Court, to have joined the ranks of big business. One brother was alleged to have said in a statement to a police constable: "I have been pinching bikes for four years but have only been pinching them for my brother for about two or three months." On a police search the brothers' home appeared like a graveyard of missing cycles. Hundreds of parts from all kinds of machines were found and the method appeared to be to make up new hybrid machines from the various parts, repaint them and sell them at auction sales and elsewhere.

Not Enough Training

Local residents who watched an old crocks cycle race at St. Neots, Hunts, were surprised at the short distance ridden by the winner of the pennyfarthing cycle race before he came off. The night before the race two youths had been taking it in turns to ride a similar machine and they put up a far better show. The winner of the old crocks race, open to all types of old machines, was the rider of an 80 years old boneshaker. It was an improvement on the type that had pedals working direct on the front wheel as it had a pedal arrangement driving the rear wheel by means of two cranks, but it was just as uncomfortable and heavy to ride.

Another Slander

"CYCLISTS are people you can never guess right about," the chairman of Peterborough Bench told a London lorry driver who was fined £5 with 7s. 6d. costs for driving without due care, following a collision with a cyclist. The driver said he saw the cyclist, "a steady old plodder," riding in front of him, and he had the impression that he was going to pull in behind a stationary car. The cyclist, however, turned to pass the car and the following lorry caught him and knocked him under the car bumper.

In a Big Way

A GERMAN prisoner agricultural worker, who was fined £1 ros. at Loughborough Police Court for cycling without a rear light, admitted that he had ridden 75 miles without lights and had been stopped altogether by seven policemen, but had ridden away from them all. He was finally caught at the sleepy hour of three o'clock in the morning by a not-so-sleepy constable.

The Living Sign

The Living Sign

IF all goes well, travellers through Grantham on the Great North Road will soon once again be seeing the town's famous "living sign" at the Beehive Inn. In a tree outside the inn there is a beehive which forms the sign, and this is to be restocked by the secretary of the local Beekeepers' Association. For many years there was always a swarm of bees in the hive, but one year they were all killed off by the Isle of Wight disease. An attempt was made to restock the hive two years ago, but the bees took rather a poor view of their new home and refused to stay. A sign outside the Beerive bears, the words: "Grantham, two rarities are thine; a lofty steeple and a living sign."

Cycling to Stardom

Cycling to Stardom

BARRY LETTS, 23 years old Leicester film aspirant, is being given a chance to show what he can do in the new J. Arthur Rank comedy, "A Boy, a Girl and a Bike," which is being made at the Gainsborough studios. He takes the part of a crack cyclist, a member of a Yorkshire club, and the cycling scenes are being shot in the Halifax district. He has previously appeared in films, including "San Demetrio, London," "Frieda," "Scott of the Antarctic," and several others, and has been under contract with the Rank Organisation since he was released from the Royal Navy.

Full-time Job

NORTHAMPTONSHIRE County Council have appointed a full-time district organiser for road safety at a salary of £405 a year, rising to £435. The appointment of a full-time worker had previously been opposed, but the objection was withdrawn when it was found that in six divisions of the county there were no volunteers willing to work as part-time organisers, and without the present appointment there would have been no safety organisation in these districts.

Blasting Back!

A LOS ANGELES man, tired of being chased about the road by the raucous horns of ill-tempered motorists, is now using a horn of his own invention. From war surplus materials and two long horns he has built himself a portable "blaster" worked from a compressed air cylinder fitted at the top which has a range of a mile. Motorists hearing this reply to their hooting nearly jump out of their skins, but, unfortunately for this method of hitting back, it is possible that the police will soon step in with a ban.

Hold My Bike!

A GRIMSBY woman cyclist, wishing to visit a fish shop in a one-way street in the town, got off her machine and started to wheel it towards the shop. "Hi!" shouted a large policeman. "You can't do that!" But the constable should have known better than to interfere with a wild housewife in pursuit of food, for she thrust the cycle into his hands, said, "I've got to get the fish so you had better hold this for me," and vanished down the street and into the shop. And the policeman had to keep an eye on the cycle until she reappeared.

Keeping Them Amused

A KENSINGTON borough councillor, Mrs. Helen Newhouse, suggests that if only children are kept well occupied they will not get into mischief, and she wants her borough to organise a miniature speedway track. Cycle races would be arranged for the younger children, while the older ones would ride motor-cycles. She has prepared a detailed scheme for submission to the Council, and she considers the Council could quite easily afford to provide a track and even supply a few machines, too, if necessary, for those children who cannot afford their own.

Peterborough By-pass?


ARRANGEMENTS have been made by Peterborough City Council for the holding in the city during August of a traffic census in an attempt to discover whether there is a need for a by-pass road to be built to avoid busy streets. Road users will be stopped at various points and asked where they have come from, where they are going, what route are they taking through the city, and would they avoid the city if they could. The census will last for 24 hours, and it is hoped that it will provide useful data for the City Council to work upon.

Cycling Chimp that Wasn't

WITH the death of Tarzan, a cycling "chimpanzee" who toured the country with circuses for nearly 50 years, it has been disclosed that this trick cyclist was not a monkey at all but a Lambeth-born dwarf, Leonard Jackman. Jackman, who died at Ayr at the age of 62, made up so convincingly before each performance in a chimpanzee skin, with special make-up, monkey-like false teeth and outsize ears, that not a single member of his many audiences ever realised they were watching a man.

Around the Wheelworld

By ICARUS



The Harris-N.C.U. Dispute

TT is deplorable that with so many foreign sportsmen in this country and foreign correspondents, the N.C.U.-Harris dispute should have got into the press. It is typical of the N.C.U. Surely if Harris wished to train in a manner which suited him better than that prescribed by the N.C.U. a concession could have been made? Instead of that the N.C.U. determined to wield the big stick and air its authority and once again it made a mess of things.

Diamond Jubilee of the Pneumatic Tyre TOHN BOYD DUNLOP patented the pneumatic tyre on the 23rd of July, 1888. The Diamond Jubilee was celebrated at Fort Dunlop and elsewhere. The cycle, motorcycle and motor industries would not have existed without the pneumatic tyre as its foundation. Tyres now use 70 per cent. of the world's rubber, the consumption of which has increased from 30,000 tons to 1,000,000

has increased from 30,000 tons to 1,000,000 tons a year, and it is still rising.

Mr. E. F. Mitchell, Dunlop's Regional Manager for the Midlands, disclosed these facts at a meeting of the Solihull Rotary Club, when Bob Carlisle, who saw Dunlop test his first pneumatic tyre in Belfast in 1888, was present.

"The Roadfarer"

THE Roadfarers' Club has just published the first issue of its official organ-"The The first number contains a Roadfarer." The first number contains a summary of all of the highway legislation from 1285 to date. The Editor of "The Roadfarer" is Mr. F. J. Camm, one of the founder members of the club.

Regarding the summary of Highway Legislation, it is often stated that the Locomotives' on Highways Act, 1896 repealed, so far as "Light Locomotives" were concerned, the requirement in the Locomotives Act, 1865, with regard to red flags, and I see that this statement is repeated in the summary of road vehicle legislation in the first

Actually, the red flag requirement was abolished as regards all locomotives England and Wales by Section 29 of the Highways and Locomotives (Amendment) Act, 1878, and in Scotland by Section 4 of the Locomotives (Amendment) (Scotland) Act of the same year.

Clubmen

THE present-day clubman is wery much a slave to fashion; his bicycle has to conform to the accepted type laid down by current thought.

His bicycle has an upright. frame in order to bring him farther over the bracket. I fail to understand why, as he, in most cases, has never learned to pedal correctly - he fixes toe-clips and straps, and by sheer brute strength forces himself over the ground.

A Bidlake or Artaud would turn in their graves to see such sights as are presented on any main road at the week-end.

To be a really pukka clubman these days you must have a French gear; never mind

whether it works or not, so long as its French you're in the fashion; the change lever is always fitted on the down tube, as this looks very smart and necessitates an acrobatic feat reach it; the brake cables-yards of them—should preferably be silver coloured, to assume the appearance of twin fountains, and will guarantee you being stamped as a clubman by the cognoscenti. The levers should be "hooded," and of course you must have sprints or at least "Pressures." If you don't have these things there's always the danger of being mistaken for a "Tuggo," and that would never do, as it's been my experience that the average so-called "Tuggo" covers far more miles and appears to enjoy himself more than the sheep-like folds one sees on the roads to-day.

Having arrived at the tea place the fashion is to talk as loudly as possible in the current slang irrespective of whether there are any other members of the public present; ignorance being the handmaiden of the braggart, they regale all and sundry with the adventures of the day.

I wonder if any of these chaps have ever thought what the general public think of them; no wonder so many tea places are their doors to cyclists, and if we want them to welcome us again we must all improve our manners.

The public are not interested if you did a I-I in the day's "25," it just doesn't mean a thing to them and they don't want it thrust down their throats by a noisy and sweaty mob who invade the premises and proceed to make everyone else uncomfortable. After all, the clubman and his organisations have not a lot to be proud of. The nation has produced a Harris in spite of the N.C.U. and not because of them. It doesn't look to me as if the current clubman's brand of roadmanship will ever produce a world champion roadman, so save your bragging until you .do.

"Accessories"

THE quality of some present-day accessories leaves a lot to be desired. It is said that a nation always gets a Government it deserves. Acting on that assumption, perhaps we cyclists are getting the accessories we deserve. We must be more discriminating in our demands.

Take lamps as an instance. The modern battery lamp which should show the results of over fifty years' progress from the old "Arabian" of 1895 fails to do so in several directions. The bodies of modern lamps are far too flimsy, the contacts are crude and inefficient, the "black spot" which all these lamps show on the road should not be there and, above all, the method of attachment to the lamp bracket is barbarous and stupid; most cyclists strap their lamps on, otherwise they would fall off over rough ground.

I am convinced that there is a demand for a really good battery lamp made to a standard and not down to a price. We want the body of stainless steel or brass, the contacts substantial, rustless and positive in their action, the reflector and bulb to be scientifically designed to show a good light without black spots or shadows, the attachment to the bracket to be by means of a spring lock, as was used successfully for years on the best grade oil lamps.

The price of such a lamp would probably be 25s. or so, and I am sure if it were really well made it would sell well; the same remarks apply to rear lamps. I have spent hours trying to get these crude productions to light and stay alight, and surely in this day and age of progress something could be done; the cyclist should be able to fit and forget his lamp.

Similarly, some modern calliper brakes could be improved. The welded-on type are the worst offenders; to get them to "take off" is almost an engineer's job; also, some of them chatter, due to the whip which occurs. The arches are—with one exception—unsupported.

I am in favour of a brake which is attached to the stays by substantial clips as well as being bolted through the crown and bridge respectively. The arched spring should be assisted by two tension springs on the forks and stays, and in this way we would have a brake which would leave the rim when the lever was released, instead of rubbing on one side as is so often the case now.

Above all, we want a return of old-time quality which existed when a bicycle by a leading maker was made by men who took a pride in their work and were jealous of the reputation they created.


It should not be forgotten that many of the leaders in the motor and aircraft industries were once cycle makers whose productions were bought by the discriminating cyclist and ridden without trouble for years. The only outlet for these men's brains today is in the motor and aircraft industries; the latter, in particular, calls for a very high degree of skill, yet it may surprise the present-day cyclist to know that such firms as Lea-Francis, Centaur, Rover, etc., used an equal degree of skill at the turn of the century on their

cycle productions.

If we cyclists want a return of such productions we must demand them and show by our knowledge what we want; let's raise the standard of cycles, accessories, and our conduct so that our machines and ourselves will command the respect of the general public and make us a force to be reckoned with in any future legislation which may affect us.

Wayside Thoughts

By F. J. URRY



Conterbury The lovely collected from Christchurch Gate (1517)

A Lost Summer

A Lost Summer

PATE has intervened at last, and I'm due for a long rest. I've no complaints, because 69 years of active healthiness has been a benediction, and it would be churlish to make a fuss now. Besides, I am promised a new lease of activity once the alterations and repairs are finished, so to that period I'm looking forward at the cost of a lost summer in order that the coming ones shall be gay for the welcome of a grizzled lad along the road. Yet it is no use pretending I am not annoyed, for at the very moment when I was due to join three other friends on a rediscovery of northernmost Scotland, the probability is I shall be staring at the blank wall of a bedroom and wondering—I hope—how the trio are faring. But it will be worth the changed circumstances when the jewel of health is restored to me, and in the process of recovery I can trace again the gallant days along the road under the spinning joy of a couple of dainty wheels. There is great compensation in that thought, for it projects the mind forward to the gold of autumn when, mayhap, in a quiet way I'll be trickling through the bronzing lanes of Warwickshire, a very sedate cyclist in the process of acquiring touring fitness once again. Of course, my friends glibly throw at me that panacea of health, "ride a bicycle," the phrase that so often came from my tongue when men complained of their aches and pains. They but pay me in my own coin, and in so doing make it the more easy for me to prove my own recipe for health once this present trouble is removed. For this halting business in the run of life has nothing to do with cycling; it is just one of those disabilities that occur, for what reason not even the experts know.

In Fersey

In Jersey
I AM writing these lines in Jersey, whither I've been despatched to fill myself with ozone, and never in my life have I spent so idle a holiday. And I don't like it, for a touring cyclist is a restless being who wants to see what is around the corner, to change his vision with his miles and take with him always that splendidly illuminating phrase, "the luck of the road." It does not suit me to stay put for a couple of days together when there are visions to be gathered, which is one reason why we hired a car to get away from the scattered suburbia of St. Helier and go trickling in slow metier around the innumerable bays of this island. Candidly, I don't like St. Helier or its immediate environs. It has slopped 'tay'' f along the beaches

in a manner that is often disorderly, and while the sea, the clean beauty of the green and violet Channel, is always a restful satisfaction, a glance inland anywhere within five miles of the sea-bordered capital gives me a feeling that here is a land the confines of which have been misused and its beauty smirched. But shake yourself free of Gorey to the west, and St. Aubin to the east, and you have a coastline of great beauty and often a hinterland reminiscent of Devon lanes in miniature, with tiny verdant valleys and coombs where the earth is luxuriant. You can circle the island in some 40 miles, as we did, but if you delve to the sea from the higher cliffs where the big roads run, maybe the mileage is almost doubled, but so is the beauty, and therefore the seeing cyclist can find great joy in this green and golden jewel. It is astonishing how many roads and lanes there are on this small mound of earth, and the wide differences between them and the districts they serve. Lovers of the island may not bless me, yet it is true from my angle that the place is too small to hold a cyclist with an easy 200 miles of travel within his week's dalliance; he would be over-running himself too often, and the spirit of cycle touring—always an expedition—would languish.

The Sense of Cycling

The Older I grow the greater becomes my liking for the straight tour, the day along the road and its adventure of food, and at the setting of the sun the homeliness of a welcome lodge. We have had so little of it these late years, spending so much time in arranging and discovering that our hours along the way have always been slightly troubled regarding the needful hospitality. And here was a summer when this same possibility of accommodation may have been resolved for me because the flow of petrol will be too meagre to take great crowds of holiday-makers into the remote places; or so I imagine. That was why we chose northernmost Scotland for our playground; and now I cannot go, indeed, I could not make the journey under my own power if the urgent cure could be postponed; I know that now, yet a few weeks ago I would have laughed had anyone so prophesied. But Scotland will still be there next year, and perhaps the waiting will make the visit all the more delipitful and act as a prelude, I hope, to many a season along the road. I have known and loved so many beautiful journeys awheel, from my first venture into Wales in 1893, that I can say with confidence to every youngster, and, indeed, to anyone who can ride a bicycle with grace and ease, there is no way of life to match this virile travel that keeps the mind alive and the body fit. These last weeks I have been motoring because I must, or lie still and dormant in the spring sunshine. To me the iourneys are not comparable; cycling is alive, muscularly and mentally; motoring—except for the driver—is somnolescent, stiff with a sense of idleness, and always too fast to gather the diminutive wayside delights. Doubtless most folk will count me a heretic on the ground that the new travel religion is not to be denied, and perhaps they are right; but the older ones of walking, and specially of cycling, which, after all, is geared walking from a restful posture, will retain my affection to the end. I ride a bicycle because I must, the call cannot b

Cure This Ignorance

Cure This Ignorance

RECENTLY, a schoolmaster of my acquaintance rang me up for advice on saddles, and the conversation resulted in lending him a first-class leather seat for trial. Within a week he came along to say he was totally ignorant that saddle choice could make so much difference to the comfort of cycling. He is one of millions sitting on perches unsuitable for anything more than a few miles' journey, and even in that distance creating a sense of discomfort. During our talk he asked me to tell him the difference between the hack bicycle and the best of its type, and my reply was to examine his machine. As hacks go it wasn't a bad machine for all its 45lb., but the posture of the rider aboard it was genuinely distressful, as indeed you may expect of a schoolmaster. So we had a long talk on the subject of cycling and the bicycle, and I confess amazement that an erudite man should have been so utterly ignorant of the very rudiments of the pastime. The industry has much to answer for in so neglecting to teach the public the art of cycling. It has reduced the

game to merchandise and neglected to make cyclists as well as bicycles, and had it not been for the club and sporting side of cycling I believe the industry could have suffered a severe decline. The upshot of the matter resulted in the loan of one of my machines, and a revokation of what position, gearing and quality can mean to an active man with a keen sense of country lore and a real desire to achieve freedom from the little irritations that must repel the carelessly mounted rider. He wanted to buy the bicycle, which is about the bighest compliment a man can pay to a machine.

With the Trade

With the Trade

IT was during the latter part of April that, together with 30 members of the cycle industry, I saw springsmooth the contours and paint the rugged little lanes in the shire of Montgomery. Four days of golden sunshine bathed the party on their journeys around that famed land of Powis, in the centre of which is the model factory where J. A. Phillips and Co. make bicycles for the world, and whose guests we were under the hospitable leadership of T. J. Boulstridge, the firm's managing director. These rather ancient lads of the trade ride bicycles far better than the average citizen and see mingly enjoy "time off" for the purpose, and when men in their middle years, turning the scales at 16 stones, batter their way up the long rises from Newtown to Llangurig, returning over the long hill from Llanidloes under Oakley Park to gain the view of the silver Severn in its young lustiness, there is nothing mean or little in their performances. True our hosts did a generous thing by sending out the works wagon with liquid refreshment to replace the lost moisture consequent on climbing; and in the afternoon, a few miles short of Caersws staged a picnic tea the like of which I have not tasted for a decade. How it was accomplished I do not know, but the receipt of it was very gratifying to a considerable company. Primrose and violet, wood anemones, ground ivy garlanded our lanes and woods, the cuckoo bade us welcome and the gorse embossed the hillsides with gold. One glorious morning we went to the summit of the Kerry Hills to see "the coloured counties" rolling away to the blue hills, and at the end of that 10 miles of climbing I counted 22 warm cyclists gathered round the Phillips refreshment van in active praise of this thoughtful fulfilment of a comforting requirement.


The Greatest Joy

The Greatest Joy

The Greatest Joy

IT was after that jolly week-end that I knew of the verdict touching the cancellation of my Scottish tour. I went on riding and enjoyed my short spins, but knew as the small miles collected, that a long tour at the moment was out of the reckoning. But the next best thing will happen, my latest bicycle will go on the journey under the pilotage of one of my oldest cycling friends, and with its low gear of 40in, and 50 years of riding experience in the saddle, I shall still have some little share in the enjoyment. And it comes to me that if this war-weary world could only gain once more the spiritual pleasures of simple things like cycling and a decent day's work, how happy we could be. I kno it is the easiest thing in the world to dogmatise on the questions, but if we had no faith in the things that realty my own little niche in this great pastime, its variety freedom, fine beauty and virility, and have preached that material gospel in season and out. What I cannot understand now is why so many people have missed it and all that its worship connotes. Perhaps the world is too much with us, and we have tangled ourselves with its problems to such an extent that excitement is our only cure—or so we think. I have discovered the balm that eases the wrack of living, brings to you the intimacy of the seasons and leaves in your nostrils the faint perfume of the field and the forest. If you ride never allow the accomplishment to grow stale in you if you don't, try it, but try it properly, and give to yourself a new country, a country you call your own but have never yet known with the intimacy of a thing beloved.

The Ostrich



-A corner of the upstair passage -The last door on the right leads to Dick Turpins



APEX "SUPERLITE" CELLULOID PUMP

15 × ½" BLACK

Thick Celluloid Beautifully Polished

Light of Weight but of

robust construction

SUPERLITE 15in.
CELLULOID (with solid drawn brass plunger tube) each
WHITE 5/6

'LASTWEL' CELLULOID (with steel split plunger tube) 15in., 4/6



PUMP

15 × §" BLACK

Steel Lined

Celluloid Covered

Lining is Solid drawn teartridge fashion, the ends being solid with the barrel.

BRASS PUMP, Nickel Plated or Black enamelled (with steel split 4/- plunger tube) each



NOTE

Apex Celluloid Mudguards are again obtainable

in Ordinary or Narrow Section. Plain or ribbed, 11/6 pair. Fitted Reflector, 13/6 pair.

CELLULOID MUDGUARD

PROV. PATENT 28479/30

APEX INFLATOR Co. Ltd.
ALDRIDGE ROAD, PERRY BARR,
BIRMINGHAM 22B



THE "FLUXITE QUINS"
AT WORK

"I'll mend this by hook or by crook,

It's a tip I've just read in a book.

When a spot of FLUXITE
Puts this old dummy right
Your dresses will have the new
look!"

For all SOLDERING work—you need FLUXITE—the paste flux—with which even dirty metals are soldered and "tinned." For the jointing of lead—without solder; and the "running" of white metal-bearings—without "tinning" the bearing. It is suitable for ALL METALS—excepting ALUMINIUM—and can be used with safety on ELECTRICAL and other sensitive apparatus.

With Fluxite joints can be "wiped" successfully that are impossible by any other method

Used for over 40 years in Government works and by leading engineers and manufacturers. Of all Ironmongers—in tins, 10d., 1/6 and 3/-.

TO CYCLISTS! For stronger wheels that will remain round and true, here's a timetested tip. Tie the spokes where they cross with fine wire AND SOLDER. It's simplewith FLUXITE—but IMPORTANT.

THE "FLUXITE"
GUN puts "FLUXITE" where you
want it by a simple
pressure.

Price 1/6 or filled

ALL MECHANICS WILL HAVE


FLUXITE

IT SIMPLIFIES ALL SOLDERING

Write for Book on the ART OF "SOFT" SOLDERING and for Leaflets on CASE-HARDENING STEEL and TEMPERING TOOLS with FLUXITE.

Also on "WIPED JOINTS." Price Id. Each.


FLUXITE LTD., Dept. P.M., Bermondsey Street, S.E.I



'No other Cycle tyre really satisfies me now'

The Firestone cycle tyre has an insulated cord body, with deep tread for long life, safe riding and easy rolling. Tubes are circular-moulded—tailor-made to avoid





A light grasp here

FERODO all weather brake blocks ensure an instant velvet-smooth response to your brakes

means a sure grip

FEROI

ALL WEATHER BRAKE BLOCK

FERODO LIMITED · CHAPEL-EN-LE-FRITH A Member of the Turner & Newall Organization

FERODO

CYCLORAMA H. W. ELEY



The Late A. J. Wilson ("Faed")

MY recent references to "Faed" brought me one or two letters from old friends of that gallant and noteworthy cyclist and advertising man. One of my correspondents did not know that "Faed" has passed over, and I was able to give some information about his later years, and also was glad to be able to record that Mrs. Wilson, once renowned in the advertising world as Miss Sayer, was still with us. I met her at a function some months ago, and it was good indeed to chat about the old days! and recall some of the achievements of her late husband. Nobody who knew him will ever forget "Faed"—his memory is enshrined for all time wherever cyclists gather.

"Season of Mellow Fruitfulness"

ON an early September morning, when the mist rolls over the stubble fields, and the lanes and highways are starred with scarlet berries, and the fruit hangs heavily on the gnarled old trees in the orchard, how readily the words of Keats come to the mind! It is a joyous, mellow month indeed, and there is no better time of the year for a ride into the English countryside. See those changing tints of the trees . . the rich golds, and browns, and russets; in the silent wood, gaze at those brightly coloured fungi—some edible, but some deadly poisonous; lean over a gate, and watch the partridge foraging over the fields; and down the tangled lane where, despite the fact that bird-song is almost stilled, the linnet still lingers; enjoy the beauty of the black-

berries gleaming in the sun. It is a quiet month, with summer just preparing to depart; not yet is therethe decay of autumn, and we should do well to revel in these September days. . . .

Another Good Advertising Idea

S OMEHOW, Dunlop people always seem to hit upon happy ideas in connection with their cycle tyre publicity, and I like particularly that present series which features "signs" from the ordnance-survey maps. The sign of a ford, the sign of a toll, the sign of a bridge, the sign of a church—all these familiar indications shown on ordnance-survey maps have been featured with quite captivating illustradufte captivating intestra-tions, and the Dunlop advertising note comes in at the bottom ... "Dunlop— the sign of a good cycle tyre." I believe I am not by any means alone in regarding some of the present-day advertising in connection with the cycle and allied industries as most interesting -- and instructive. How far we have advanced from the old days of advertising, when it appeared to be considered necessary to be blatant and crude! The technique is more

subtle now, with benefit to the reader, and to the advertiser.

Page From the Past

THE other day, whilst I was rummaging among some old papers and documents, I came across some old cycle catalogues, and among them was one featuring "Royal Ruby" cycles: the name was once famous; the machine was made in Manchester, and although I never possessed a bike of this old make, I knew it well... and the sight of that old catalogue, designed in a way which now looked distinctly old-fashioned, brought back memories of other makes famous in the old days... the Premier, the Monopole, the Dursley-Pederson... and the one American

bike which never made a really bold bid for popularity over here—the Mead. Many of these names have disappeared, but they are not easily forgotten by "the old brigade."

I Ride in Rural Essex

SSEX—the county which, I always think, receives quite inadequate praise from writers who dwell upon the beauties of the English countryside. To most people Essex means flatness; and rarely have I heard any eulogies about this county so near to London. And yet, if one will but explore and search out its places and scenes, one will find that it has much charm. Recently, I rode around the Hanningfields, some nine miles from Chelmsford, and revelled in the picturesque landscape, enjoyed a peep-at one or two typically Essex churches, and found peace and contentment in some fine old inns. Not a bad plan, if you seek new pastures, to put the bike on the train at Liverpool Street, and do a bit of touring around the places I have mentioned. Life in those little Essex villages seems to have stood still, and they spell welcome escape from the noise, and bustle, and frets of the

The Great "Get Together"

AM thinking of the forthcoming Cycle Show which, from all I hear, will be as good and successful as any of the past. Every cycle-manufacturer, and the tyres and accessories' makers, too, will soon be busy with plans for exhibits and stands, and I personally look forward to the Show as an occasion when one meets many old friends, renews many good "contacts"—and sees, under one roof, the magnitude and splendour of an industry which is deservedly proud of its post-war record. It is certain that there will be a wonderful array of bikes, and I believe that colour will be one of the dominant notes. Nothing drab about the modern bike! Colour—and lightness—these are the watchwords of the manufacturer to-day.

Nature in September

FOR the naturalist, the man who loves the ways of animals and birds, and who takes delight in watching the ever-changing pageant of the year, September is a good month: how full of interest those ponds where the frogs and toads now begin to hibernate; how thrilling to watch a badger leave its lair under the old sandy bank, and go forth in search of supper; what interest there is in watching the birds get together, as if in council assembled, to make their plans for the long journey to sunnier climes. The rabbits are now getting sizable and ready for sport with the gun; I watch them at feeding-time near the plantation, and promise myself a good day with my 16-bore—some quiet week-end when I can slip away from town and enjoy my favourite bit of countryside. Yes! September is truly the crown of the year, and I shall be out on my bike on every possible occasion. . .

-BOOKS FOR

Screw Thread Tables, 51-, by post 513.

Refresher Course in Mathematics, 816, by post 91-.

Gears and Gear Cutting, 61-, by post 616.

Workshop Calculations, Tables and Formulæ, 61-, by post 616.

Dictionary of Metals and Alloys, 1016, by post 111-.

Wire and Wire Gauges (Vest Pocket Book), 3/6, by post 3/9.

ENGINEERS.

Screw Thread Manual, 61-, by post 616.

Compressed Air in Engineering Production, 1716, by post 181-.

Newnes Metric and Decimal Tables, 3/6, by post 3/9.


Plant Engineers' Pocket Book, 61-, by post 616.

Published by

GEORGE NEWNES, LTD., TOWER HOUSE, SOUTHAMPTON STREET, STRAND, W.C.2

My Point of View

By "WAYFARER"



That Little Knowledge

That Little Knowledge

O'NE of the motoring organisations recently reported that "the road between Tremadoc and Pen-y-gwryd" was flooded. How could it be, I thought, seeing that Tremadoc is at sea-level, while Pen-y-gwryd (14 miles away) stands at an altitude of about 900 feet. A case of a little knowledge being a dangerous—or an unsatisfactory—thing! Similarly, or thereabouts, the evidence printed in the newspapers in connection with a recent railway accident recorded that, on reaching the summit of Shap, the train was 15 minutes late. The driver "applied the brakes fully as soon as he saw a man waving a red lamp." You are led to believe that the accident occurred on Shap. Actually, it took place in Cheshire, about 100 miles farther on. How useful to be an observant cyclist, and to know something of localities!

Traffic Discovered

Traffic Discovered

I MADE a kind of vow some years ago that never again would I go to bed in a house fronting on to a main road, I having had a "benefit" from such an experience, 30 miles out of London. The vow has not been scrupulously kept. I broked accommodation the other night at a small private hotel which had been commended to me, and I was dismayed to find that it stood on one of our busiest main roads. I have often wondered as to the whereabouts of the heavy traffic concerning which people in the know (perhaps) continually prate. I wonder no longer! Underneath my window at that hotel were two continuous streams of traffic all night long. Lorry after lorry sped by, and although I did secure some sleep, the experience caused me to revive and refurbish that old-time vow about putting up at main-road houses.

Two Conversations

TWO recent talks with motorists are worth recording. I told the first man, in the course of a friendly yarn, that in my view the hazards of the road were greatly exaggerated, and that the only danger which I, personally, feared was in connection with the opening of the offside door by thoughtless motorists—a careless habit which, I felt, was tending to diminish. I expressed the view that a cyclist could meet with an extremely unpleasant accident through this cause. Then

my friend made a remark which I thought was curious. "I expect," he said, "that you approach with considerable care stationary motorcars on the nearside of the road." I do that, but there is no reason why this need for extra precautions should be thrust upon me. I quite agree that, generally speaking, the avoidance of accidents is a matter of co-operation; but the flinging open of offside doors is so manifestly hazardous that it ought never to be done. The danger which it involves should not be created, through want of thought or otherwise.

which it involves should not be created, through want of thought or otherwise.

The second motorist is one who has done a certain amount of cycling, and he dilated on the extreme freedom which is always associated with the touring aspect of our great game. Indeed, it might have been I, and not he, who was doing the talking. He spoke with conviction, too, and although he has never done cyclerouring on the basis which I adopt, and probably (as and when the petrol' position cases) will never tour again, he was obviously quite satisfied that the real road to freedom on holidays lay through the medium of cycle-touring. Which is what I have always preached.

Correct Interpretation

Correct Interpretation

I FOUND a curious police case reported in a Shropshire newspaper a few days ago. This is it in brief: A cyclist, having paused at a "Halt" sign, apparently dismounted and proceeded to push his cycle along a street "which was closed to traffic going in that direction." A policeman pointed out that this was irregular, but the cyclist proceeded on his way, saying that he did not see why he should not do so. The case was dismissed on payment of costs. A great many people, including cyclists, think that it is in order to wheel a cycle against the traffic in a one-way street. Such is not the case, as a perusal of the relative order will prove. Admittedly the police as a rule take no action, but it is obvious that to ignore the rule on anything like a large scale would dislocate traffic and would provóke the police into getting busy. We are all prone to commit this "offence" and I expect that the cyclist above referred to was "crimed" because he insisted on carrying on after he had been spoken to by the policeman. I have not previously come across a prosecution such as this. The policeman correctly interpreted the law. The position is the same in connection with automatic signals.

The Restful Change

The Restful Change

I HAVE always insisted that the best method of resting after taking exercise is to take exercise in some other form. After cycling, walking; after walking, cycling. At the end of a long ride I almost invariably go for a brisk walk and, while I walk to business most mornings, I make a special point of doing so on Monday mornings, having regard to the journey I have achieved on two wheels on the previous day. Conversely, on those occasions when I used to cross the Berwyn Mountains pretty frequently, what a joy it was, after stamping the moors for a couple of hours, to mount the bicycle and ride away!

In these latter days my business causes me to do a tremendous amount of walking, and when Saţurday mid-day comes, I sometimes wonder whether I am not too tired to go on a bicycle. Experience shows that such is not the case. I set forth and thoroughly enjoy my 50-mile Saturday afternoon jaunt, followed by my 70-75-mile Sunday run. I am undoubtedly weary at the commencement of the ride, but the change of exercise quickly puts me right.

Isolated Figure

A CCORDING to my newspaper, more than one in every three casualties on the roads in the Metropolitan Police District during last May was what is known (officially) as a "pedal" cyclist. Considered by itself, that isolated figure might be a cause for concern. When, however, it is related to the vast number of cyclists using the roads in question, it is not so alarming.

Moreover, one has to bear in mind that the bicycle is the frailest and most vulnerable vehicle on the road, and that other people very often fail to give cyclists a square deal.

Buying Experience

Buying Experience

WE cyclists know perfectly well that it is folly to go for our meals to establishments which obviously cater for the motoring fraternity. The amount of fuel provided for motorists, who are not getting any exercise, is hopelessly inadequate for the cyclist, who is providing his own power. Despite this knowledge, which is constantly in the forefront of my mind, I went the other day to a motoring establishment and asked for a plain tea which, it was advertised, would cost me 1s. 6d. There was really no need for me, of all persons, to be buying experience in this respect. However, I wanted to sample this particular place and I now feel that "I've had it." The meal, in its origin, consisted of two small pieces of bread and "butter," a small portion of jam, two small scones, two small cakes and a pot of tea, which yielded just two-and-a-half cups. When I saw the spread, I at once asked if I might have some more bread and "butter," the quantity not being sufficient (as I told the waitress) "for a growing lad." A further lot, consisting of four small pieces, was at once (and quite willingly) brought. On paying the bill, was I asked for 1s. 6d. ?—Oh! no: "you had more bread and butter hadn't you! Two shillings, please." There is no lesson here to be stressed; it merely needs remembering! I nm y case, it will be borne in mind, and I shall not attempt to buy-any more of that sort of experience.

Protest

ONE day recently, when I was quietly meandering along the deserted road between Knighton and Pen-y-bont, a voice out of the blue suddenly said, "Morning!" and a brother cyclist, gaily attired, flashed by, almost scraping my elbow. I have previously condemned this ill-mannered habit, adopted by certain folk, of overtaking other cyclists with as little margin of space as possible, and I now reiterate my condemnation. On wide, unpeopled roads there is not the slightest need for us practically to brush against one another as we pass, and I da wish that a stop could be put to this. Let us cyclists act towards one another—and, indeed, towards all other road-users—as we would wish others to act towards us. That way lies comfort and safety for all.

Discouraging

Discouraging

THAT Sunday (June 6th), which was the first Sunday on which our motoring friends exchanged basic "for "standard" was certainly not one of the better days, and I, for one, found not the slightest inconvenience arising through the return to the road (in theory) of many motorists. In my part of the world "flaming June" let us down badly, and, as the day wore on, conditions worsened. I had on woollen gloves and heavy pullover most of the day, and in the evening I found that many of the roads were ornamented with twigs and branches which rude Boreas had violently removed from the trees, while here and there small floods across the road gave me aquatic exercise. A poor day from the motoring point of view, but I was perfectly satisfied with the 64 iniles recorded by my cyclometer.

The Answer

AT the moment of going to press I am being "chivvied" in the home circle because of my refusal to take what is known as a "proper" holiday. It is thought that at my present rate of work, with its very long hours, I ought to take at least a fortnight, whereas I am trying to make do with a week. The answer I return to the "chivvying" is that as I am proposing to take a cycling holiday (not unusual with me!) my projected week is much superior to the other man's fortnight. Indeed, I make bold to assert that a cyclist, using an ordinary week-end intelligently, can enjoy himself more fully (and extract much more benefit) than the non-cyclist in the course of a week's holiday.

SAVE THAT CARTON

Every empty breakfast food, sugar, cigarette, soap-flake packet is urgently needed for salvage.

"Practical Mechanics" Advice Bureau COUPON

This coupon is available until Sept. 30th, 1948, and must be attached to all letters containing queries, together with 3 penny stamps. A stumped, addressed envelope must also be enclosed.

Practical Mechanics

September, 1948

Published about the 36th of each month by GEORGE NEWNES, LIMITED, Tower House, Southampton Street, Strand, London, W.C.2, and Printed in England by W. Speaight & Sons, Ltd., Exmoor Street, London, W.10. Sole Agents for Australia and New Zealand—Gordon & Gotoh (Ayisa), Ltd. Sole Agents for South Africa—Central News Agency, Ltd. Subscription Rates (including postage): Inland, 10s, 6d. per annum. Abroad, 10s, per annum. Canada, 10s, per annum. Registered at the G.P.O. for transmission by Canadian Magazine Post.

CONDITIONS OF SALE AND SUPPLY: This periodical is sold subject to the following conditions, namely, that it shall not, without the written consent of the publishers first given, be lent, re-sold, hired out or otherwise disposed of by way of Trade except at the full retail price of 9d.; and that it shall not be lent, re-sold, hired out or otherwise disposed of in a mutilated condition or in any unauthorised cover by way of Trade: or affixed or on a spart of any publication or advertising, literary or pictorial matter whatsoever.

MIDLAND INSTRUMENT CO. OFFER.

OFFER:

MAINS TRANSFORMERS, 230 v. output 50 v. at 11 amp, or with little alteration 190 v. at 51 amp, 25/-, carr. 5/-. ENGINE-DRIVEN GENERA-TORS (D.C. dynamos), fitted shaft, output 12 v. 550 watt. 20/-, carr. 5/-. SWITCH BOXES, 7in. x 4in. x 2in. contains 16 on/off toggle switches, also slide and rotary switch, 7/6, post 11d. CAMERA MOTORS, 12/22 v. Ac./D.C., 3-5 amp., fitted overload clutch and 1 yd. fiexthle drive, brand fiew, boxed, 20/-, post 1/4. BALANCED ARMA-TURE, reed type inserts, 2in. da., makes ideal midget speaker, self-energised microphone, etc., 2/6, post 3d. DIFFERENTIAL type carbon microphones, fitted switch, 1/6, post 4d. energised microphone, etc., 2/6, post 3d. Differential L type carbon microphones, fitted switch, 1/6, post 4d. STARTER MCMURNS, D.C., 28 h.p., 24 v., 150 amp., brand new, 30/- carr. 7(6. HOOVER MOTORS, fitted central control of the post 4d. BURGESS MICRO
SWITCHES, make and break 1/6,
post 3d. MAGNETIC COMPASSES,
Type P-8, alcohol fluxgate, luminous
points, ring locking device, Sitn. dla.,
3in. high. brand new in wood carrying
case. 10/r, post 1/- MOVING COIL
HEADPHONES. with moving, coil
microphone fitted switch, brand new,
boxed, 10/r, post 3d. HEADPHONES.
CORDS, fitted matching unit with
switch in bakelite case, for high
or low resistance phones, brand new,
2/6, post 9d. AMMETECHS, 0-9 amp,
hot wire, 7/6, post 6d., moving coil
0-300 v., 5/r, post 4d. (4, 0-350 mA. R.F.,
2/6, post 3d. MAINS TRANS.
FORMERS, 250 v. output 2v. c.t. t.
7/ SUD. 10/r post 3d.
MAINS TRANS.
2/10, post 3d.
MAINS TRANS.
2/10, post 3d.
All migh. 1/1, wide, 10/r, post 6d., ditto
fitted gearbox, with final drives of 3 and
30 r.p.m., 12/6, post 3d.
Also hundreds of other items, send
for our new July/August lists, 2d. with
sa.e. Orders over 30/r post paid, carr.
extra. Our C.O.D. service is cancelled
for the time being. SWITCHES, make and break, 1/6, post 3d, MAGNETIC COMPASSES,

MOORPOOL CIRCLE, BIRMINGHAM, 17. Cel.: HARborne 1308 or 2664. Tel.

Will Teach You to Play the Piano



London E.C.4

TRANSFORMERS
Of Greenwich (Estb. 1897)

MODEL POWER

MICHEL - C		-	
Kemp Hawk Diesel, .2 cc.			75/-
Kemp Eagle Diesel, 1 cc.			78/6
E.D. Mark II, 2 cc			84/-
Electrotor, 3/6 volt	0.40		8/-
Taycol 41/9 volt, Reverse			18/6
Racecar, Yacht, Aircraft Kit			
for Modelmakers. Send 60	. for	40	-page
Catalogua			

BEVERLEY PRODUCTS, 28, Oakwood Avenue, Leeds, 8

pint Spray Guns ... £3 10 0
pint Spray Guns ... £9 0 0
pint Spray Guns ... £9 0 0
pint Spray Guns ... £9 0 0
pint Spray Guns ... £9 10 0
pint Spray Guns ... £7 10 0
pint Guns ... £7 10 0
pint Spray Guns ... £7 10 0
pint Guns .

NO MAN CAN KNOW TOO MUCH OF HIS PRODUCT

The Ultra Lens is a revealing eye of six actual diametrical magnifications, which brings out points of strength or weakness, and enables the most minute measurements to be gauged accurately.

Whether you are engaged in manufacturing, buyer of the manufacturing in the property of the manufacturing is the manufacturing. For the close scrutiny of every conceivevery conceivable object, metals, tools, fabrics, fibres, minerals, precious Actual Size 64° x ing or selling, it stones, paint, is an ally of stones, paint, print, manu- BRITISH MADE scripts, biological and botanical specimens, cutting edges, fractured surfaces, raw materials, powders, granules, and innumerable other purposes, the ULTRA LENS is Invaluable, and presents in many instances hitherto unsuspected data which can be used to advantage. real value, ment you can buy will more quickly justify and pay for itself. FULL PARTICULARS ON REQUEST

THE ULTRA LENS COMPANY. 75, Finsbury Court, Finsbury Pavement, London, E.C.2.



TOY-CASTING MOULDS -DEEP CUT

Soldiers, sailors, airmen, ships, planes, tanks, cars, farm animals, wild animals and keepers. Sample mould 3/6. Plastercraft Metal Moulds.-Wall plaques, galleons, brooches, dog ornaments, etc. Sample mould of brooch 3/6. German flat moulds from 3/6. S.A.E. for List. 9d. for Illustrated Catalogue.

NUTHALL, 69, ST. MARK'S RD., HANWELL, LONDON, W.7

"TITANS" L.M.S. 2/-, G.W.R. ... 1/6
"The 20,000 British Locomotives" 2/6
"Studies in Steam" ... 2/6
Loco Valves and V Gears ... 5/"How to Build Good 00 Loco" ... 5/6
"Model Railway Hobby" ... 10/6
New Developments in Rly. Model-15/-USEFUL PARTS 60 0

| Round Spring Buffers | 94. | 94. | S./L. or 3 Link Couplings, pair 5+d. | 1/2 | S./L. or 3 Link Couplings, pair 5+d. | 1/2 | 1/2 | Motor Bogies 12 v.d.c. | 1/2 | 42/6 | Ex.R.A.F. 5 point Switches | 22/6 | Ex.R.A.F. 16-Switch Penels | Now 2/6 | Postage extra. | 90 or or 0 or Parts List

TYLDESLEY & HOLBROOK (M.E.T.A.) 109. DEANSGATE, MANCHESTER, 3

Free Electricity from the Wind for Your Radio, Workshop, or Bungalow. COMPACT WIND-CHARGER TURN-TABLES (to fit any Car Dynamo) Complete with all parts required. EASILY MADE at very low cost from quickly obtained parts.

DIAGRAMS and INSTRUCTIONS, 3/3

J. Maker, 22, Ditton Road, Surbiton, Surrey

Ex R.A.F. B.T.H. AIR COMPRESSORS

suitable for making paint spraying plants, etc.

Just the thing for the Garage or Workshop.

Guaranteed, 22/6, plus 2/6 packing and postage.

S.A.E. for list of other bargains.

POSTAL TRADERS Off Mill Lane, Blackburn

CRAIG'S LATEST

Radio Circuit. Personally designed, tested and guaranteed. No experience needed to build this Super T.R.F. 4-valve set. M.W. ACIDC High Quality Output. Clear Diagrams. Detailed Instructions. Parts Diagrams. D List, etc., 3/6.

H. CRAIG 64, CONYERS RD., STREATHAM, S.W.16

TECHNICAL TRAINING

TECHNICAL TRAINING
The Institute of Practical Radio Engineers have available Home Study Courses in every phase of radio and television engineering, specialising in the practical training of apprentices in the retail trade. Enrolments limited. Fees moderate. The Syllabus of Instructional Text may be obtained, post free, from the Secretary, I.P.R.E., Fairfield House, 20, Fnirfield Road, Crouch End, London, N.S.

ZEOLITE

WATER SOFTENER REFILLS
Refills for water softeners at reasonable
charge. This Zeolife is of a high
charge. T

SAILOR SAM'S SECRET

(Reg. Trade Mark).
How to make
SHIPS IN BOTTLES
COMPLETE KITS, 516 and 61-, from all
good-class Model, Sports and Toy Stores
(Dealers Write for Terms.)

COOPER - CRAFT, LTD. The BRIDEWELL, NORWICH

ADANA PRINTING MACHINES



Adama (Printing Machines), Ltd. 15/18. Thurch St., Twickenham, Middx

WEBLEY AIR PISTOLS

Marvellously accurate for target practice.

No licence required to purchase.

Senior Mark I Junior Webley Air Rifle

Write for List. WEBLEY & SCOTT LTD., 106, Weaman Street, Birmingham, Eng.

* Multicraft CATALIN Material *

Rods, Cylinders, Sheets, Sections Kits for Book-ends, Tablelamps, etc. The most versatile of all materials, Beautiful colours, easily worked, Sample Box 10'-. Parcels 25'- & 50'-. For details send large stamped addressed envelope.

Dept. PM, COULDEN & SMITH, 230. The Avenue, West Wickham, Kent.

NEW MACHINERY. Electric Motors, and Saws, Drilling Machines, Pumps, rinders, Welders. etc.—John P. Steel, Band Saw Grinders,

SPARKS' DATA SHEETS

Provide detailed Instructions with Simple, Full-size Constructional Prints of Tested and Guaranteed Designs.

THE "CRUISER"

An All-dry, High-efficiency 3-valve T.R.F. Circuit.

Three Pentodes, Fine range, power and quality. Low cost. Good selection of stations on M/L waves with short aerial. Designed for those wanting a compact, all-dry, trouble-free design for the home, caravan, camping, yachting, etc. 2/6

yachting, etc. 2/6

THE "OLD FOLK'S TWO."
An AC.DC. 2-Valver Plus Rect. for those who cannot be bothered with tuning. 3 station Selection by Switch.

L/M Waves. 3! Watts O/Put. 2/9

THE "CUB." A Fine little AC.D.C.
2-Valver, Plus Rect. M/L Waves receiver.

Powerful, Inexpensive and Simple to Build. 3! Watts. Good response ... 2/6

THE "C A D-E T" A.C./D.C.

AMPLIFIER. The youngest addition to my famous range of Amplifiers.

A full 3! Watts. Output. Vol. and Tone Controls. Idea! for F.U. ... 2/6

THE "CHALLENGER" PORT
ARLE. An Amezing A.C.D.C. Portable.

T.R.F. 3-Valve plus Rect. M/L Waves.

Rappe and Quality 2/6

A.C. TWO-VALVER (Plus Rect.).

M/L Waves. 3! Watts Output. 1.2/6

A.C. THREE-YALVER (Plus Rect.).

T.R.F. CIPCINET. 3 Valves plus Rect. M/L Waves. 2/9

A.C. SUIFERHET. 3 Valves plus Rect. T.R.F. Circuit. M/L Waves 2/9
A.C. SUPERHIET. 3 Valves pine.
Rect. All-wave. 4 Watts Output... 2/6
A.C.8 WATT QUALITY RADIOGRAM. A.C. M/waves only. Quality
rather than range. P.P. Neg. F/Bk. 3/6 BATTERY ALL-DRY PORTABLES.
Tiny Two. Med. waves. Local station on 24in. Speaker 2/6 THE PORTABLE M/L
Waves A very popular Set. 2/6
THE PORTABLE FOUR. Med.
waves only. T.R.F. Circuit 2/6

MANY OTHER DESIGNS for Sets and Amplifiers. Stamp for List and with order. Prompt Service. COMPONENTS SUPPLIED.

L. ORMOND SPARKS (M), 9, Phoebeth Road, Brockley, S.E.4 (Nearest Station: Ladywell, S.R.) ('Phone: Lee Green 0220.)

Willy needlessly handicap yourself and watch other people winning success and security? Whatever your age, you can how prepare for the all important Matriculation Examination at home on "NO PASS—NO FEE" with now for our windship. at home on "NO PASS—NO FEE" terms. Write now for our valuable "Guide To MATRICULATION" which explains the easiest and quickest way to matriculate—FREE and without obligation.

BRITISH TUTORIAL INSTITUTE. (Dept. 160), 356, Oxford Street. LONDON, W.1.

"NO PASS-NO FEE"

CATALIN

We hold large stocks of the wonder cast resin. Gorgeous colours in rods, cylinders, sheets, shapes, etc. S.A.E. Lists. Sample Table Lamp parcel 94- post free.

NEW

Plastic Resin Glue. Heat- and waterproof. Sticks anything, 3% post free. TOWN BOOKSHOP, Enfield. 'Phone: ENF. 4948.

RATCHET & REVOLUTION COUNTERS

Ask for Leaflet No. 18/5 Speed up to 6,000 r.p.m.

B. & F. CARTER & Co. Ltd., Selton 5

PLASTERCRAFT
The discovery of a new Flexible Moulding Compound makes it possible to produce Hundreds of perfect castings in Plaster, Cement, or Cold-set Resins at a fraction-of provious costs. Send 3/- fof specimen mould and full information. A cast is presented FREE with every mould. We make moulds to your requirements. PLAXIT
(Dept. 2) PLAXIT. 3. Albion Street, Broadstairs, Kent.

Free Guide - Success in Engineering

One of the following Courses taken at home in your spare time can definitely be the means of securing substantial promotion in your present calling, or entry into a more congenial career with better prospects.

ENGINEERING, AERO, ETC.

Plastic-Radio-Aero Engines-Aircraft Design-Welding—Aerodynamics—Electrical Engineering—Television—Electric Wiring—Diesel Engineering—Generation and Supply—Works Management— Metallurgy-Refrigeration-Planning. Estimating. Rate-fixing-Time and Motion Study-Aero Inspection—Automobile Engineering—Sheet-metal Work— Engineering Draughtsmanship—Aero Draughtsmanship—Jig and Tool Draughtsmanship—Press Tool and Die Draughtsmanship—Structural or R/F Concrete Draughtsmanship-Sanitary Engineering

GENERAL

Matriculation-College of Preceptors-Chartered Institute of Secretaries-Aircraft Apprentice.

MUNICIPAL SERVICE

School Attendance Officer—Handicraft Teacher— Registrar—Housing Manager—Sanitary Inspector— Weights and Measures Inspector-Inst. of Mun. and Cy. Engineers-A.R.I.C.S.

THE BUILDING BOOM-SECURE YOUR SHARE!

The Free Guide also gives particulars of our extensive range of modern Building and Structural Courses, Building Draughtsmanship, etc. The great post-war Building programme offers unlimited prospects to technically trained men.

BECOME A DRAUGHTSMAN. QUALIFY AT HOME

Men and Youths urgently wanted for well paid positions as Draughtsmen, Inspectors, etc., in Aero, Jig and Tool, Press Tool, Electrical, Mechanical and other Branches of Engineering.



Practical experience is unnecessary for those who are willing to learn—our Guaranteed "Home Study" courses will get you in. Those already engaged in the General Drawing Office chould study of the course will get you in. should study some specialised Branch such as Jig and Tool or Press Tool Work and so considerably increase their scope and earning capacity.

NATIONAL INSTITUTE ENGINEERING

(Dept. 29)

148, HOLBORN, LONDON, E.C.I

OVER SIXTY YEARS OF CONTINUOUS SUCCESS

SOUTH AFRICAN BRANCH : E.C.S.A. P.O. BOX 8417 JOHANNESBURG.

FOUNDED 1885-FOREMOST TODAY-OVER 100,000 SUCCESSES

"PRACTICAL ENGINEERING" said-

We recommend all readers interested in improving their position " Success in to apply for a copy of this valuable book. Engineering" is not a pamphlet. It is a 132-page book, containing valuable and vital information on all branches of engineering. . . . There are many engaged in engineering who owe their success to The National Institute of Engineering.

The FREE GUIDE explains:

- Openings, prospects, salaries, etc., in Draughtsmanship, Inspection, and opportunities in all other branches of Engineering and Building.
- How to obtain money-making technical qualifications through special RAPID FULLY-GUARANTEED COURSES.

Write now for your copy of this remarkable publication.

A.M.I.Mech.E., A.M.I.E.E., A.M.Brit.I.R.E., A.M.I.P.E., A.M.I.C.E., A.M.I.Struct.E., A.M.I.Mun.E. M.R.San.I., A.M.I.E.D.. A.F.R.Ae.S.. London B.Sc., Degrees.

Fully guaranteed postal courses for all the above and many other examinations. Fully described in the Free Guide.



...............

THE ACID TEST OF TUTORIAL EFFICIENCY SUCCESS—OR NO FEE

We definitely guarantee that if you fail to pass the examination for which you are preparing under our guidance, or if you are not satisfied in every way with our tutorial service—then your Tuition Fee will be returned in full and without question. This is surely the acid test of tutorial efficiency.

If you have ambition you must investigate the Tutorial and Employment services we are able to offer. Founded in 1885, our success record is unapproachable.

Why not fill in and post the attached Coupon NOW for further details and Free Authoritative Guide to openings in Engineering and Building? This book contains a mine of valuable and exclusive information and may well prove to be the turning point in your career.

PROMPT TUTORIAL SERVICE GUARANTEED

FREE	COUPON

To NATIONAL INSTITUTE OF ENGINEERING (Dept. 29), 148, Holborn, London, E.C.1.

Please Forward your Free Guide to
NAME
ADDRESS
••••••••••••••••
My general interest is in: (1) ENGINEERING (2) AERO (3) RADIO (4) BUILDING (5) MUNICIPAL WORK (Place a cross against the branches in which you are interested.)

The subject or examination in which I am especially interested is

To be filled in where you already have a special prescrence. (1d. stamp only required if unsealed envelope used.)