**NEWS AND TECHNOLOGY = INSTALLATION = SERVICING = DEVELOPMENTS** 

# AND CONSUMER ELECTRONICS

SEPTEMBER 2004

£3.20

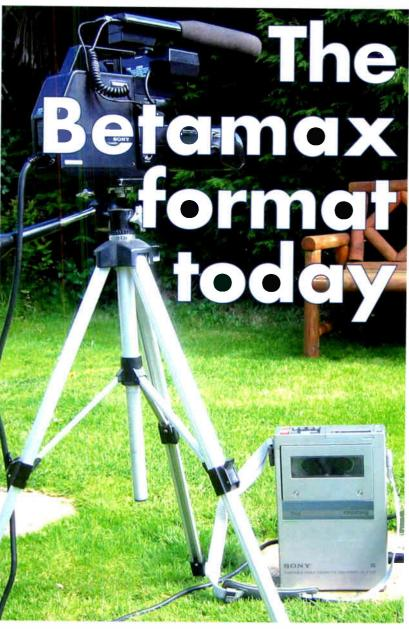
## Test report:

**Roberts Gemini 6** DAB/FM radio



# Plasma panel problems

Vintage tuning indicators



An AV/IT glossary





With over 4 million Freeview box's sold the market for remote controls offers your business enormous potential. Remember, for most Freeview box's you need the remote to operate interactive services and EPG navigation.

Classic now have the solution. A range of remotes which carry out all the functions of the originals and are designed to be user friendly.

Classic remotes for the models listed are available now. Additional handsets for Freeview receivers are in development

To order your remotes contact your Classic distributor. For up to date cross reference information or for more information on the Classic range visit our website www.classic-serviceparts.com, phone us on 01635 278678 or email us at uksales@classic-serviceparts.com



Måke	Model	Classic remote
Alba	STB1X1	IRC83079
Black Diamond	BD65DSF	IRC83079
Bush	DFTA1	IRC83079
Ferguson	FDT2000	IRC83077
Ferguson	FDT500	IRC83077
Goodmans	GDB1	IRC83079
Goodmans	GDB2	IRC83079
Goodmans	GDB3	IRC83079
Goodmans	GDB4	IRC83079
Grundig	GDT2000	IRC83077
Matsui	DTR1	IRC83079
Nokia	121 T	IRC83078
Nokia	221T	IRC83078
Techwood	TWDFV1	IRC83079
Thomson	DTI1000	IRC83080
Thomson	DTI550	IRC83080

# CONTENTS

September 2004

Vol. 54, No. 11

#### 643 Comment

Dumb channels.

#### 644 News

Analogue switch-off delayed. High-definition TV. LCD glass. HD DVD news. DAB recording module. Portable video player from Goodmans. DVD update. New DAB radios. Teletext Games.

#### 646 The Beta format today

There is still business to be done with Beta recorders, which are nowadays often worth far more than VHS ones. Enthusiasts value them, and a lot of transfer of recordings to DVD is being carried out.

**650 Plasma panel problems**What sorts of problems could you encounter with plasma panels? Stephen Williams has had considerable experience with this type of display. He describes typical faults and provides advice on handling the panels.

#### 651 College course on Plasma TV

#### 652 Vintage radio: Tuning indicators

Tuning indicators were often a feature of the more up-market receivers that graced the nation's homes from the Twenties to the Seventies. Several different types were used over the years. J. LeJeune describes their mode of operation and circuitry.

#### 654 Test report: The Roberts Gemini 6 FM/DAB radio receiver



Roger Bunney tries out this mains-operated radio that provides FM (Band II) and DAB (Band III) reception.

#### 656 Reminiscences of a TV engineer's wife

Elaine Everest reflects on her time served as wife of a TV engineer and the changes she has seen.

#### 658 Letters

Power saving. Mains supplies. DTT reception. ESR meter. A holiday at Murphys. The Televideo mail group.

#### 660 Help wanted

#### 667 Bench notes

Adrian Gardiner describes line output stage problems with the Vestel 11AK52 and Thomson TX807CS chassis.

#### 668 What a Life!

Some fishermen call in – with TV sets. More TV faults then a return to Spain. Donald Bullock's servicing commentary.

**670** An AV/IT glossary
With the increasing convergence of consumer electronics and computer technology many additional terms - for new formats, features and systems - have appeared in the AV world. Acronyms and abbreviations such as VHS, Scart, Nicam and PDC have been joined by a host of newcomers. If you find it a bit confusing this glossary, compiled by George Cole, should help.

#### **676 DX and Satellite Reception**

Terrestrial DX and satellite TV reception reports. Broadcast and satellite TV news. The new DVB-S2 standard. Roger Bunney reports.

680 Audio faults

682 VCR clinic

684 TV fault finding

#### 688 Books to buy

The Television book service, with details of some of the titles you can order.

#### 690 Extended fault reports

A few longer reports on complex or tricky TV

#### 692 DVD and home cinema fault reports

693 Test Case 501

#### 694 Satellite notebook

Digital reception without a card. Digital channel update (28·2°E). Eurovision feeds. Digibox fault reports. A replacement job.

#### 697 Web service

Useful websites for TV professionals, technicians and enthusiasts.

698 Monitor faults

699 Next month in Television

#### Editor

John A. Reddihouah TVeditor@highburybiz.com

**Deputy Editor** Tessa Winford

#### **Production Editor**

Jane Massey

#### **Production Executive**

Dean Turner 01322 6110206

#### **Group Advertisement** Sales Executive

Steve Morley 01322 611 289 Fax 01322 616 376

#### **Editorial Assistant**

Caroline Fisher 01322 611 274

#### **Managing Editor**

Bill Evett

#### **Publishing Director** Tony Greville

Note that we are unable to answer technical queries over the telephone and cannot provide information on spares other than that given in our Spares Guide.

We work hard to ensure that the information presented in Television is occurate. However Television's publisher - Highbury Business will not take responsib lity for any injury or loss of earnings that may result from applying information presented in the magazine. It is your responsibility to familiarise yourself with the laws relating to dealing with your custamers and suppliers, and with salety practices relating to working with electrical/electronic circuitry porticularly as regards electric shock fire hazards and explosions.

#### Next issue, dated October, on sale September 15

#### LTSGROVE

35/38 River Street, Digbeth, Birmingham B5 5SB

TEL: 0121 772 2733 - FAX: 0121 766 6100



e-mail: sales@wiltsgrove.co.uk http://www.wiltsgrove.co.uk

Opening Times: 9:00am - 6:00pm (Monday - Saturday) **OFFER VALID UNTIL THE END OF SEPTEMBER 2004** 

	N	EW REPLAC	EMENT	REMOTE C	ONTRO
Make/Model	Price(£)	Make/Model	Price(£)	Make/Model	Price (£)
AIWA		JVC		PANASONIC	
HVDH1EK	7,95	AV32WFT1EK	6 95	TX29AS1C	5 45
HVDH1K	7.95	AV32WFT1EKS AV32WFTIEK	6.95 6.95	TX32DK1 TX32DK20	5.45 5.45
AKAI		AV32WRFT1EKS	6.95	TX32DT40	5.45
CT2010TXT (B20)	5.95	C421	5.95	TX32PB50	5 45
CT2110	5.95	CV14EKB	5.95	TX32PF10	5.45
CT2110T	5 95	CV14EKB/W	5.95 5.95	TX32PG50 TX32PK1	5.45 5.45
CT2110TXT	5.95	CV14EKS CVT14	5.95	TX32PK25	5.45
ALBA	3	CVT14EKB	5.95	TX32PK3	5.45
DVD108XI	9 95	CVT21	5 95	TX32PL1	5.45
BUSH /		CVT21EK CY21	5.95 5.95	TX32PL10 TX32PS12	5.45 5.45
6692D	6.95	CY21EK	5.95	TX32WD5DP	5.45
6693D	6.95	CY21EX	5 95	TX33AK10	5.45
7692D	6.95	RM-C51	6.95	TX36PB50	5.45
7693D DVD45	6.95 5.95	VT14 VT21	5.95 5.95	TX36PF10 TX36PF10F	5.45 5.45
DVDHS2	8 95	V121	0.50	TX36PG50	5.45
DVHS1	8.95	LG		TX36PG50F	5 45
DVHS2	7.95	DC593NIQ	7.95	TX47PT1F	5.45
DAEWOO		DV1000 DV1010	7.95 7.95	TXW28D4F TXW28D5F	5.45 5.45
DV6T721P-AP4	8.95	DV1010	7.95	TXW28R4	5.45
SD8100P	8.95	5100.00		TXW28R4F	5.45
		LUXOR		TXW32D4F	5.45
DANSAL	AV 0.05	337117	5.95 5.95	TXW32D5F TXW32R4F	5.45 5.45
DVD955 with DISPL	AY 9.95	338127TX 518127TX	5.95	1XVV32R4F	5.45
FINLUX		31012717	5.50	SCHNEIDER	
14B61TX	5.9 <b>5</b>	ORION	324	DVD855	9.95
20B61TX	5.95	DVC5000	8.95	DVD856	9.95
21B61TX	5.95	PACE	133	SHARP	
GOOOMANS		DSR200	5.95	DVNC55H	8.95
GDV132	9.95	DTR730-IM	5.95	DVNC60H	8.95
GTV66W2DT	6.95	DTR735IM	5.95	DVNC70H	8.95
GTV69W2DT KGT1T313Z1	6.95 6.95	DVR500 DVR500 G4	5.95 5.95	SONY	
KQD1T497Z1	6.95	DVR500 G6	5.95	KD28DL10U	5.95
TB1540	6.95	DVR501	5.95	KD28DX100U	5.95 5.95
TD1540	6.95	DVR501G2	5.95	KD28DX150U KD28DX40U	5.95
TDVD1450 TVD1540	6.95 6.95	PACIFIC	li i	KD28DX50U	5.95
	0.93	DVD1002	5.95	KD28L10U	5.95
GRUNDIG	0.05	DVD750	9.95	KD32DX100 KD32DX100U	5.95 5.95
GR1000	8.95	PANASONIC		KD32DX150U	5.95
HUMAX		TX21AS1	5 45	KD32DX40	5.95
CI5100	5.95	TX21CK1C	5.45	KD32DX40U	5.95
CI5100C CR3510	5 95 5.95	TX21MD4C TX21MK1CM	5.45 5.45	KD32DX50 KD32DX50U	5.95 5.95
CRC15500	5.95	TX25AS1	5.45	KE32TS2E	5 95
CRCI5500	5.95	TX25AS10	5 45	KE32TS2U	5.95
FI3000	5.95	TX25CK1C	5.45	KE42TS2E	5 95
FI5000 FIFOX	5 95 5 95	TX25LD4 TX25LD90	5.45 5.45	KLV15SR1 KLV17HR1	5 95 5 95
FTV5600	5 95	TX25LK1	5.45	KV24LS35	5.95
IRC15400	5.95	TX25MD4C	5.45	KV24LS35B	5.95
IRC154002	5.95 5.95	TX25MK1	5.45 5.45	KV24LS35E KV24LS35U	5.95 5.95
NACI5700 NACI5700T	5.95	TX25MK1C TX25SL1F	5.45	KV28DX40	5.95
NAFOX	5.95	TX25XD4	5.45	KV28DX40U	5 95
RG3000	5.95	TX25XD90	5.45	KV28FX68U	5.95
RS101P	5.95 5.95	TX28CK1C TX28DK1	5.45 5.45	KV28LS35 KV28LS35B	5.95 5.95
RSO101P VA3210	5.95	TX28DK20	5 45	KV28LS35E	5.95
VA5200	5.95	TX28LD4	5.45	KV28LS35U	5.95
VACI5300	5.95	TX28LD4DP	5 45	KV28LS36	5.95
VAFOX	5.95	TX28LD90 TX28LK1	5.45 5.45	KV28LS36U KV28LS60B	5.95 5.95
ITT		TX28MD4C	5.45	KV28LS60E	5.95
37H2	5.95	TX28MK1CM	5.45	KV28LS60U	5.95
37H2VT	5.95	TX28PB50	5.45	KV29FX64B	5.95
51D30VT	5.95	TX28PK1 TX28PK10	5.45 5.45	KV29FX64E KV29FX64K	5.95 5.95
51H2 51H20	5.95 5 95	TX28PK20	5.45	KV29FX66E	5.95
51H20VT	5.95	TX28PK3	5.45	KV29LS30E	5.95
51H2VT	5.95	TX28PK3F	5 45	KV29LS30K	5.95
55D30VT 55H2	5.95 5.95	TX28PL1 TX28PL10	5.45 5,45	KV29LS30U KV29LS35B	5.95 5.95
55H20	5.95	TX28PS5	5 45	KV29LS35E	5.95
55H20VT	5.95	TX28SL1F	5.45	KV29LS35K	5 95
55H2VT	5.95	TX28XD4	5.45	KV29LS60B	5.95
JVC		TX28XD90 TX29AB50	5.45 5.45	KV29LS60E KV29LS60K	5.95 5.95
AV24WT5EKB	6 95	TX29AD90	5.45	KV32FX68B	5.95
AV24WT5EKS	6.95	TX29AK1	5.45	KV32FX68E	5.95
AV28CT1EKB AV28T25EK	6 95 6.95	TX29AK10F	5 45	KV32FX68K	5.95
AV28T25EKB	6.95	TX29AK20 TX29AK3	5.45 5.45	KV32FX68U KV32LS35B	5 95 5.95
AV28WFT1EK	6.95	TX29AK3F	5.45	KV32LS35E	5.95
AV28WFT1EKS	6.95	TX29AK40	5.45	KV32LS35U	5.95
AV28WT5EK AV28WT5EKB	6.95 6.95	TX29AL1	5.45	KV32LS36U	5.95
AV28WTSEKB	6.95	TX29AL10 TX29AL30	5.45 5.45	KV32LS60B KV32LS60E	5.95 5.95
AV32WFT	6 95	TX29AS1	5.45	KV32LS60K	5.95
AV32WFT1	6.95	TX29AS10	5.45	KV32LS60U	5.95

		L.O.P.	T. TRAN	SFORMERS
Make/ Model	Price(£)	OEM No.	Price(£)	OEM No.
SONY		AFS256	10.95	1142508
KZ32TS1E	5.95	AFS261	12 90	11425081
CZ42TS1E	5.95	AFS304	11.25	11921007
RM932	5.95	AFS314	11.25	1342.0006
RM933	5.95	AFS359	12.95	13420006
		AFS360	11.45	1342.0006B
TOSHIBA	-	AT2078/21	10.85	1352.5006
21N21B	5.95	AT2078/21591	12.95	13525006
24W33B	5.95	DE50H0000177	12.90	1352.5006R
28N13F2	5.95	FSA36012M	12 90	1352.5008E
28N23B	5.95	FSA28013M	12.90	1352.5008
28N33F	5.95	FSR28A005	11.25	13525008
28W23B	5.95	F2015BM	10.90	13525016
28W27B	5.95	F2018BM	10.90	13525033
28W33B	5.95	F2025BM	10.90	13525033B
28W33G	5.95	KF58395S	10 90	13525048
28W37B	5.95	M12137	12.95	1352.5058
28WT98B	5.65	OP0124	12.95	13525058
28ZD26B	5.65	RQ166	11.25	30002064
28ZD26P	5.65	RO686	12.95	3021115
28ZH36P	5.65	RTRNF2015BMZZ	10.90	30564
28ZT29B	5.65	RTRNF2018BMZZ	10.90	3311107
29N23	5.95	RTRNF2025BMZZ	10.90	3311166
29N23B	5.95	SO65621400	12.95	3491001
29N23G	5.95	S065621409	12.95	3.12E+11
29V24B	5.95	TR166	11 25	4030002064
29V24D	5.95	TR686	12.95	4031800111
32W33B	5.95	058534EL2	12 95	4031800113
32WH37G	5 95	100887	11.45	40327-13
32WT98B	5.65	10091350	10.90	4032713
32ZD26B	5.65	103595.6	12.95	4032713C
32ZD26P	5.65	105595.6	12.95	40348-02
32ZD36P	5 65	105936.4	14.45	40348A-01
32ZH36P	5.65	1059363	11 45	40348A-02
32ZH37P	5.65	10593640	14.45	40348A-03
32ZP18Q	5.65	10612280	12.95	441154
32ZP38B	5.65	11425057	12.90	50H0000152
32ZT29B	5.65	114 <b>2</b> 50 <b>5</b> 72	12.90	50H0000167
33H24G	5.95	1142.5077A	12.90	50H0000177
34VH26P	5.65	11425079	12.90	50H000181

AFS256 1 AFS261 1 AFS304 1 AFS314 1 AFS359 1	DEM NO D.95 1142508 2 90 1.25 1.25 1.25 1.26 1.342.000 1.45 1.342.000 0.85 1352.500	12.90 1 12.90 7 11.25 6 14.45 6 14.45
AFS261 1 AFS304 1 AFS314 1 AFS359 1	2 90 11425081 1.25 11921007 1.25 1342.000 2.95 1342.000 1.45 1342.000 0.85 1352.500	1 12.90 7 11.25 6 14.45 6 14.45
AFS261 1 AFS304 1 AFS314 1 AFS359 1	1.25 11921007 1.25 1342.000 2.95 13420006 1.45 1342.000 0.85 1352.500	7 11.25 6 14.45 6 14.45
AFS314 1 AFS359 1	1.25 1342.000 2.95 13420006 1.45 1342.000 0.85 1352.500	6 14.45 6 14.45
AFS359 1	2.95 13420006 1.45 1342.000 0.85 1352.500	6 14.45
	1.45 0.85 1352.500	
4.500000	0.85 1352.500	6B 14.45
AFS360 1		
AT2078/21 1		6 12.95
AT2078/21591 1	2.95 13525006	6 12.95
DE50H0000177 1	2.90 1352.500	6R 12.95
FSA36012M 1	2 90 1352.500	8E 10.95
FSA28013M 1	2.90 1352.500	8 10.95
	1.25 1352500	8 10.95
F2015BM 1	0.90 13525010	6 12.98
F2018BM 1	0.90 13525033	3 11,45
F2025BM 1	0.90 1352503	3B 11.45
	0 90 1352504	8 12.95
M12137 1	2.95 1352.505	11.45
OP0124 1	2.95 1352505	8 11.45
RO166 1	1.25 30002064	4 14.45
RO686 1	2.95 3021115	11.25
RTRNF2015BMZZ 1	0.90 30564	12.95
RTRNF2018BMZZ 1	0.90 3311107	11 25
RTRNF2025BMZZ 1	0.90 3311166	12.95
SO65621400 1	2.95 3491001	14.45
S065621409 1	2.95 3.12E+11	1 10.85
TR166 1	1 25 4030002	064 14.45
TR686 1	2.95 4031800	111 14.45
058534EL2 1	2 95 4031800	113 14.45
100887 1	1.45 40327-13	10.90
10091350	0.90 4032713	10.90
103595.6	2.95 4032713	C 10.90
105595.6	2.95 40348-02	2 14.45
105936.4	4.45 40348A-4	01 11.45
1059363	1 45 40348A-	02 14.45
10593640	4.45 40348A-	03 12.95
	2.95 441154	10.90
11425057	2.90 50H0000	12.90
	2.90 50H0000	
1142.5077A	2.90 50H0000	12.90
11425079	2.90 50H0001	81 10.95

#### DVR 4 CHANNEL REAL TIME

order code

AV-6076 - DVR 4 Channel real time

AV-6077 - DVR 4 Channel real time with LAN

£299.00

£345.00

REAR VIEW



¥Device can be performed as a VHS system with live, playback & video recording.

¥Supports various types of cameras with real, live mode display.

\*Device operates in hardware base with no operating system necessary for more reliability & stability.

¥Contrast, hue and brightness are adjustable for each camera individually

¥Supports up to 2 hard drives (HDD) from 40GB to 120GB compatible.

¥Support for both colour and monochrome cameras. ¥Playback record can be searched by time or by event list.

¥Selectable recording qualities (best/high/medium/low).

¥Recording can operate manually or gets activated automatically when alarm is triggered.

#### SPECIFICATION:

Image system		NTSC	PAL
Resolution	Display	720 x 480	720 x 576
	Record	640 x 224	640 x 272
Video input		BNC x 4	
Video looping outp	out	BNC x 4	
Video ouput		BNC x 1	
Display frame		4 x 30 FPS	4 x 25 FPS (field per second)
Recording frame r	ate (QUAD)	Max 30 FPS	Max x 25 FPS
Recording frame ra	ate (MUX)	Max 30 / 4 FPS	Max x 25 / 4 FPS
Storage media		Max 2 IDE Hard Disk	
Image format		M-JPEG	
Compress rate		Low: 8k bytes/field	Medium. 10k bytes/field
		High 15k bytes/field	best. 20k bytes/field
Recording Mode		Manual / Alarm / Schedule	
Playback speed		Fat forward x2 x4 x6	
		Fast reverse x6	
		Frame by frame forward playb	ack
On screen display	& setup	Time/date/setup menu	
Alarm input		x4	
Relay output		NO or NC programmable cont	act x1
Password control		one for HDD format	
Motion detection		Yes	
Buzzer		Yes	
Video loss		Yes	
Key lock		Yes	
Power input		AC 90-260 V input (60/50Hz)	
Dimensions (H x V	√xD)	55 x 432 x 321 mm	
Weight		4.5Kg	

#### **COPYRIGHT**

C Highbury Business, 2004. All rights reserved. No part of this publication may be reproduced, stored or transmitted in any form or by any means without the written permission of the publishers.

All reasonable precautions are taken by Television to ensure that the advice and data published are reliable. We cannot however guarantee it and we cannot accept legal responsibility for it.

#### CORRESPONDENCE

All correspondence regarding advertisements should be addressed to the Advertisement Manager, Television, Highbury Business, Media House, Azalea Drive, Swanley, Kent, BR8 8HU. Editorial correspondence should be addressed to Television, Editorial Department, Highbury Business, Media House, Azalea Drive, Swanley, Kent, BR8 8HU.

#### **INDEXES AND BINDERS**

Indexes for Vols. 38 to 53 are available at £3.50 each from SoftCopy Ltd., who can also supply an fifteen-year consolidated index on computer disc. For further details see page 699. Binders that hold twelve issues of Television are available for £6.50 each from Modem Bookbinders, Pringle Street, Blackburn, BB1 1SA. Telephone: 01254 59 371 Make cheques payable to "Television Binders".

#### **Newstrade Enquires**

Seymour Distribution Ltd

ISSN 0032-647X

#### **SUBSCRIPTIONS**

Highbury Fulfilment Services, Link House, 8 Bartholomew's Walk, Ely, Cambridge CB7 4ZD. Telephone 01353 654 431 Fax 01353 654 400 Email hbc.subs@highbury-wyvern.co.uk Please notify change of address.

#### **Subscription rates:**

UK 1 year £33.80 2 years £54.00 3 years £71.00

Republic of Ireland 1 year £38.95

2 years £62.00

3 years £81.85

Mainland Europe 1 year £49.00

2 years £78.40

3 years £102.90

Rest of World 1 year £63.50 2 years £101.00

3 years £133.00

Cheques should be made payable to Television.

#### **BACK NUMBERS**

If available issues are £4.00 each



## Dumb channels

istory has a habit of standing things on their heads: what might be true at one point in time becomes decidedly not so at some stage later. In short, things change. Take television. At the beginning of the TV era we had just one channel. That was all there was room for. It's probably forgotten today how low-band VHF was at the very cutting edge of technology in the Thirties. Along with EMI, the other major contributor to the initial development of TV in the UK was the Marconi Company, which set up a television research group in 1930. By 1932 it had developed a transmitter that operated at 44.7MHz and could carry 250kHz modulation. The company was well on the way to its future success in the TV transmission field.

That early restriction to a single channel was the origin of the 'public service' concept in TV broadcasting. When spectrum space was limited, it was considered desirable that optimum use of it for the public's general benefit should be a requirement before issuing a licence to broadcast. Hence the insistence on carrying a percentage of news, religious programming, educational programming and so on. It still seems right that our leading broadcasters should be required to observe a duty towards the community. But in today's conditions the problem is too many channels, not too few.

What to do with all those channels? It seems to be felt that they must be filled with something or other. Digital technology has exacerbated the problem, providing a multiplex of channels in the spectrum space previously occupied by just one. Nowadays the smaller-audience channels seem to come and go at random, as those who follow our Satellite Notebook feature will be aware. There are some channels that seem hard to justify, apart from the assumed need to fill them with something. There are, in fact, better ways (the internet) of catering for the more arcane channel uses. Some channels could be described as being pretty dumb. Have we just come to the dumbest?

I refer to a channel devoted to advertising alone! Remember the great battle in the Fifties to try to prevent any advertising at all on TV? Yet here we have Sky TV introducing a channel devoted to repeats of 'classic' advertisements. The Advert Channel will feature programmes about commercials for 24 hours a day, with only nine minutes an hour devoted to current advertisements. It seems that there are people who prefer ads, well the better of them anyway, to the programmes themselves. According to one of those who have been planning the new channel, "we

will be showing ads as a form of entertainment and also from the artistic, creative and cultural viewpoint". A column on the subject in the Financial Times analyses the sociological significance of TV advertising, and concludes that if the Sky channel doesn't do it well enough "a rival channel must start up"!

There is no doubt that many advertisements have been very popular - and successful, since an advertisement doesn't succeed if it fails to capture attention. But a whole channel just for adverts? Well, we shall have to see whether it succeeds or is just another of those that soon falls by the wayside.

One point this does raise is how much time people have to devote to the media, since for us all time is limited. Some interesting research on the use of the media by the public has just been released in the US (Communications Industry Forecast & Report, published by Veronis Suhler Stevenson, a New York-based media merchant bank). It found that US consumers devoted more than ten hours a day to the media in 2003, an increase of almost an hour a day in comparison with five years previously. How can so much time be devoted to media consumption? The answer seems to be that people are increasingly using more than one form of media at the same time, for example using the internet while listening to the radio or reading while listening to music. Tom Freston, co-chief operating officer of Viacom, says that about thirty per cent of viewers of the company's MTV channel are online at the same time. Furthermore new technology, such as portable music and video players, is enabling us to consume media material under conditions where it would have been difficult before. The Walkman has been around for many years of course, and the portable phone is becoming a multimedia device.

Is there no way of getting away from it all? Public places are full of the media in one form or another, but perhaps if you stare at the floor and don't avert your eyes? Might that work (though there would be the danger of bumping into things!)? Not if The Egg Factory, a US-based group that specialises in bringing innovative technology to the market, has success with IntelliMat. This is a multimedia digital display on which you can walk. IntelliMat is a wear-resistant portable LCD screen that hooks up to a standard PC, measures three by four feet, and is half an inch thick. It's being tested in Sony's flagship New York store. Now that could, I suppose, be a use for dumb channels!

# Analogue switch-off delayed

The government has decided to delay for a couple of years, to 2012, the planned final analogue TV switch off in the UK. This follows warnings from the broadcasters, including the BBC, that they didn't think the previously planned 2010 switch-off was realistic. It also follows an apparent warning from the Treasury that funding for the planned public information campaign, some £300m, might not be forthcoming. A massive pub-

licity campaign to make sure that the public is fully aware of what is involved had been seen as a key to achieving a rapid digital TV take-up. The start of the switchover period has also been delayed, from 2006 to 2007.

The government has also announced that from September retailers will be required to include a label with all TV sets for sale explaining the switchover plans. In effect this will amount to an expiry date

for analogue TV sets, unless used with an adapter.

A threat to analogue radio has now been added, with the suggestion that analogue radio signals could similarly be switched off. It's a more insidious threat. Radio continues to be as popular as ever, and as popular as TV. Digital will not improve on the quality provided by FM, though more channels can be packed into the bandwidth available. But radio has

traditionally had an international as well as a local flavour (remember Lord Reith's "Nation shall speak unto Nation"). With analogue transmissions you can tune into foreign stations with no questions asked. It would be a pity for that to be no longer possible unless an expensive, special receiver is bought. Broadcasting and industry executives might favour such a move, but the overall benefits for listeners seem dubious.

#### **High-definition TV**

The HD Forum, an association that aims to promote high-definition TV, has been launched.

Initial members include Darty, Envivio, Eutelsat, Fnac, HBS, M6, Noos, Panasonic, STMicroelectronics, Sharp, Sagem, Samsung, Sony, TDF, Thomson, TF1 and TPS all manufacturers, publishers, broadcasters, producers or distributors in the audiovisual sector.

The main aims of HD Forum will be to keep people informed about the status and development of HDTV throughout the world; to encourage the setting up of production complete distribution chains through all types of media, including ADSL; and to raise technical questions on the choice of standards. The Forum says that fifty per cent of flat-screen TV sets today already have resolution that's compatible with HDTV broadcasting, and that the figure will rise to 100 per cent in the near future.

On July 27 Metro Broadcast, Bow Tie TV and NTL worked together on the first UK live, commercial HDTV transmission. Destination was Japan, via satellite, using MPEG-4:2:2 encoding.

## **HD DVD** news

During July Toshiba, NEC and Memory-Tech held a three-day "HD DVD Showcase" in Tokyo to promote the new, next-generation, high-definition DVD format, which uses a blue laser and advanced video-compression technology to enable more than eight hours of high-resolution video to be recorded on a single 30GB, double-layer ROM disc. Current DVD-ROM discs can store up to 8.5GB of data on a single-sided, doublelayer disc. Hardware prototypes such as HD DVD players and PC ROM drives were demonstrated at the Showcase, with film clips from major studios authored and recorded on HD DVD for technical evaluation. The aim is to launch HD DVD hardware and discs next year.

Last November the DVD Forum approved version 0.9 of the physical specification for the HD DVD ROM format. This was followed by release of the specifications Book version 1.0 in June. Last February the Forum approved version 0.9 of HD DVD rewritable, with final approval expected this autumn. Technical studies have also been completed for HD DVD-R, a write-once recordable version of the format: disc evaluation tests are being conducted by the DVD Forum in preparation for possible adoption of version 0.9 in September.

In June the DVD Forum selected MPEG-4 AVC (H.264) and VC-9 (Microsoft Windows Media 9 technology) as mandatory video-compression systems for HD DVD. Both provide three times the compression efficiency of MPEG-2, which is used for current DVDs. The Advanced Access Content System Licence Administrator has been formed to develop an advanced copy

protection system for next-generation optical discs. It consists of eight major US and Japanese firms in the entertainment, IT and CE industries.

Supporters of the format claim that HD DVD has compatibility with DVD because it uses the same 0.6mm disc structure, bonded back-to-back. As a result, disc producers will be able to use their current manufacturing lines with only minimum upgrades. A dual manufacturing (DVD and HD DVD) line achieves a cycle time of 3.5 seconds for 30GB dual-layer HD DVD discs and three seconds for current DVD discs, with a high yield of more than 90 per cent. The switch from DVD to HD DVD discs takes only five minutes. The monthly production capacity of Memory-Tech's four dual manufacturing lines is 3.3m DVD discs and 2.8m HD DVD discs.

#### **New DAB radios**

The big companies are now starting to release DAB radio equipment. Sony has announced a stylish receiver with remote control, Model XDR-S1. Crown has announced two receivers,

Models CDR140 and CDR240. The CDR140 is for mains operation. It has a two-line LCD display, DAB auto-tune, an additional FM tuner and a telescopic aerial. Suggested price is about £70. The CDR240 at

about £90 is for mains/battery operation and includes a headphone socket. Panasonic has released a portable, Model RF-D1, at about £130 and a micro hi-fi with DAB, Model SC-EN9, at about £200.

#### **DVD** update

Matsushita (Panasonic) has launched, in Japan, the world's first DVD recorder that can record on singlesided, dual-layer Blu-ray discs. These have a capacity of up to 50GB. Model DMR-E700BD can record digital high-definition and analogue programming.

Up to 45 hours of digital HD programming or up to 63 hours of analogue programming can be recorded on a BD disc.

The recorder has built-in tuners for DTT, digital satellite and analogue terrestrial transmissions. It also uses DVD-RAM and DVD-R discs. and has an EPG. No UK launch data has been announced.

A new Panasonic portable DVD player, Model DVD-LS50, has been launched in the UK. It includes HighMAT technology, which makes it easier to play back material that has been downloaded or transferred from a PC.

HighMAT (High-performance Media Access Technology) has been developed by Panasonic and Microsoft it provides faster start-up times and intuitive play lists for music tracks or images viewed through on-screen navigation. Other features include a 7in. widescreen panel with VGA resolution, built-in stereo speakers and Advanced Virtual Surround Sound, It sells for about £400 and is compatible with DVD-RAM, DVD-R, DVD-Video, DVD-Audio, CD, CD-R/RW, VCD and SVCD discs and MP3 and WMA files.

Sanyo's new slimline DVD player, Model SL40, has a three-disc memory, a multilanguage facility parental lock. It's compatible with DVD, DVD-R, DVD+R, VCD, SVCD, CD, CD-R/RW and JPEG (Kodak picture CD) discs.

### Portable video player from Goodmans

Goodmans has announced a portable (pocketsized) video player. Model GPDR1, that can record two hours of video material on a 256MB memory card using MPEG-4 compression. It can alternatively record ten hours of MP3 music or 3,000 JPEG pictures. As the



The GPDR1 is expected to sell for about £220.

#### **LCD** glass

Ever thought about the glass used in LCD displays? It's very special, having characteristics shared with the ultra-pure silicon required for semiconductor chips. Complex physical and chemical processes are used in its manufacture, and only a handful of companies worldwide have the technology. The glass has to be extremely smooth, so that electronic components can be laid down on it. Coming claims to have about half the market, the next largest producer being Asahi of Japan with an estimated twenty per cent.

About 43,000 tonnes of high-purity glass for LCD screens were produced in 2003, in sheets about 0.7mm thick. World output this year is expected to be about a third higher. The largest sheets made at present are about 1.5 x 1.8m. Coming, which has been working on the technology since the Sixties, plans to start producing 1.9 x 2.2m sheets by the end of the year. The company thinks that sheets as large as 3 x 3.5m could be produced within a few years, but any larger size would run into road transport problems. According to Pete Bocko, director of technology strategy at Coming's display division, this could for practical reasons be the limit. The alternative would be for glass manufacturers to build plants within the factories of LCD screen companies.

#### Narrow-field LCD

While most LCD panel manufacturers strive to develop screens with as wide a viewing angle as possible, Toshiba has developed a screen with a narrow field of view. The technology is designed to enhance privacy when viewing information or entering data with touch-screen displays in public places - such as a bank ATM or cash machine. It could also be used for personal devices such as mobile phones or personal digital assistants, providing a display that can be widened to accommodate more people or narrowed to reduce the number

recordings are only temporary,

The system uses a special filter that's placed over the display area and a small circuit that's built into the display controller for pixel alignment. When this circuit is activated, anyone viewing the screen from the side sees a reticulate pattern instead of the bright, clear image seen by the user. In addition the user can control the viewing angle, widening or narrowing it by means of a single control. Depending on the pixel arrangement, an LCD is either darker or brighter when viewed from an angle.

Toshiba expects the new displays to be available during the second half of this year.

#### DAB recording module

RadioScape has announced a digital radio module. type RS300L, which provides recording, pause and rewind of live

broadcasts, and listening to one station while recording another and decoding a third data channel for say travel information and news. It's able to do the latter because it can decode three DAB radio channels in one

multiplex simultaneously. It can also provide an EPG of stations and their programme schedules. Dab radio sets fitted with the module could be available by Christmas.

In addition the module provides service linking, i.e. the radio will switch automatically to an associated station when the one being received goes out of range or off air. The link can be from one DAB station to an

associated FM station.

RadioScape has also announced a module, type RS350A, for the DAB car radio market. It has many of the same features as the 300L and can even be programmed to provide one channel for those in the front of a car and another channel for those at the rear.

Both modules are based on the Texas Instruments' TMS320 -DRE310 digital signal processor chip.



Photo 1: Mechanical monsters may be repairable, but often don't give the best results and are not valuable.

There is still business to be done with Beta recorders, which are nowadays often worth far more than VHS ones. Enthusiasts value them, and a lot of transfer of recordings to DVD is being carried out

# The Beta format today

t is very difficult today to make a profit from servicing VHS recorders. Even HiFi stereo VHS machines can be bought new for less than a modest repair charge. So, for the most part, we've given up repairing all but the most expensive machines. Strangely however a small opening for profitable VCR repairs exists with Beta (often known as Betamax) machines, which can be surprisingly valuable. They are sought by video collectors and enthusiasts, and are also needed by those who wish to transfer Beta videotape memories to DVD. The tables have turned: a good used Beta video recorder is now likely to be worth ten times as

much as a similar VHS machine.

You might like to consider renting out a good Beta VCR from your workshop, perhaps along with a DVD recorder. A similar situation could occur with V2000 machines, but these are much harder to obtain and are less likely to be needed today. Beta was the preferred choice over VHS in the early days of home video cameras, so there are many collections of treasured memories on Beta tape waiting for the chance to be transferred to DVD.

#### Background

In the early Nineties Beta VCRs were being dumped, befalling

'accidents' for insurance claims and were generally discarded. Fortunately some people were wise enough to store away unwanted machines rather than destroy them, and now there's money to be made. Beta machines are starting to appear at eBay and other auction sites, and are getting to see the light of day again.

Some machines have stood the test of time better than others. This article may awaken your interest in Beta video recorders as money earners, not just as a trip down memory lane. It's probably also a good time to check whether you have a few useful machines stashed away yourself.

Most of us who have been in the video servicing game for a number of years will remember the various models and some of the faults to which they were prone. You may not have seen some models for a long time however, while the availability of parts and reliability issues can nowadays be more important than ever.

#### Which machines to consider?

The main Beta format brands were Sony, Sanyo and Toshiba. Other manufacturers, such as NEC and Aiwa, sold small numbers of Beta VCRs in the UK, and there are some that were simply clones of other brands. You are most likely to come across Sony and Sanyo machines today, so these are the



Photo 2: Most Sanyo reel idlers are easy to replace.

ones I'll discuss with respect to their being worth servicing for customers, or for selling or renting, or better avoided.

#### The Sanyo range

The models in the Sanyo range were sold at keen prices and were sometimes less elaborate than their Sony counterparts. You get the feeling that the two companies may have worked together to avoid treading on each other's toes! Picture quality, at the extreme, was probably not quite as good as the best that Sony could offer, but nevertheless clearly outshone anything that VHS could offer, with low video noise and good bandwidth. Though Sony commanded higher prices in the good Beta years, in 1983 Sanyo had the top selling model - it outsold every VHS machine as well.

Sanyo models are slightly noisy mechanically, but were astonishingly well put together. This makes them a real prospect for use today. Many parts are still readily available.

The earliest models included the huge and heavy VTC9300. see Photo 1. It suffered from 12V regulator failures and slipping belts, but these machines are too ancient to be worth the trouble today. Though they are quite reliable and solid, they don't attract the interest of enthusiasts and the picture quality is a little average.

Model VTC5300 and the very similar VTC5400 were a step forward in size and weight, but were still fairly heavy with average performance. Parts availability is not as good as with later models. They were the last of the Sanyo Beta machines to remain laced up during fast forward/rewind. Probably not the best models to attempt to revive today.

Sanyo's model numbering system jumped about. The next model was the VTC5000, followed by the very similar VTC5150. We are now on to a winner. These were very popular, lightweight top-loading machines, and you are still likely to see them around today. They and subsequent models adopted the VHS approach of unlacing for FF/REW, which reduced head wear and strain on the idlers.

The electronics are very reliable, and the mechanics are easy to service. Reel idlers (see Photo 2), pinch rollers and belts are easy to change and are readily available from Grandata and other parts suppliers. Replace them as a matter of course. Occasionally a reel motor



Photo 3: Beta HiFi and SuperBeta machines are very valuable and well worth servicing. This Sanyo Model VTC-M40 Beta HiFi machine is an excellent proposition.



Photo 4: There is altogether too much of everything in a Sony SL-C7.

will need to be replaced, and this may be a little harder to find. Symptoms include dead spots or white flashes that mar playback. There is a modification to rectify low reel-motor torque, see 'links' later. Video heads are as simple as VHS ones to replace – head failure is not too common.

Sanyo went on to produce an excellent range of front-loading models that shared many parts with the VTC5000, though the reel idlers are more prone to wear. The front-loading machines are not only a good bet in terms of being repairable for customers but also fetch good prices. Beta HiFi models such as the VTC-M40 (see Photo 3) usually sell for over £300 at eBay but, if new HiFi video heads are required, you probably won't be able to obtain them.

Sanyo tended to set the drop-out compensator (DOC) rather conservatively: now that tapes and heads are perhaps a little less than perfect, slight adjustment of the DOC control can work wonders for the playback results.

In my opinion, all Sanyo frontloading machines represent the pick of the bunch in terms of looking presentable, being simple to service, and reliable.

#### The Sony range

In general Sony machines tend to be more in demand by Beta enthusiasts but are probably not the best choice for regular use today. Video enthusiasts prefer the technical prowess of the Sony models, but they are far less reliable than Sanyo machines. The mechanics are more fragile, and the electronics are



Photo 5: The Sony SL-C5 looks similar to the sophisticated SL-C7. It's basic, heavy, unreliable and unloved.

prone to random component failure. You often have to get involved in real component-level fault-finding. In addition parts can be extremely difficult to find. Even simple faults are compounded by not having a source of replacements. But there's no telling some Betaphiles that Sony machines are a pain, they just love them anyway.

If you need to replace the video heads you will have to set up the eccentricity when installing them. Actually this doesn't take long and, with practice, can be done by eye just as well as with an eccentricity gauge or dial-test indicator.

A Hall-effect sensor on the lower drum in all models from the C9 onwards can fail, though the cause may just be dirty glue on the pins. If glue removal doesn't help, it can be the end of the machine. All consumer Sony Beta machines remain laced up during FF/REW, which with many models provides the added feature of 'peep search' during tape winding. But it can increase wear on the video heads and mechanism. So, are any of them worth trying to repair?

Though ancient mechanical monsters do exist, the oldest Sony models you are likely to encounter today are the SL-C7 and the simplified SL-C5, see Photos 4 and 5. Some collectors like the SL-C7 because it is so sophisticated, but you certainly wouldn't consider renting one out because you would spend the rest of your days maintaining the old lump. It's way overcomplicated, far too many capacitors fail, there are complex power supplies, the clock buttons jam, you get random electronic failures, the mechanics are poor and the thing is heavy. It's an enthusiast-only

model. Since the SL-C5 is almost as unreliable and doesn't have the sophistication, these machines are unloved and have low value.

The SL-C6 is a heavy, front-loading model. A couple of  $0.22\mu$ F electrolytic capacitors (of Sanyo manufacture as it happens!), C7 and C8, were an unfortunate choice in the capstan circuit. When the capstan speed is wrong or varying, they are best replaced with non-electrolytic capacitors. Apart from that the SL-C6 is relatively reliable for a Sony Beta machine, and might just be worth considering if you can get idlers and belts, of which there are many.

The SL-C9 is a fairly slim frontloading model that was quite sophisticated for its day. These machines are a practical proposition, just about, if you can find one that needs little work or parts. They are quite collectable, especially with the original remote-control unit. But failure of a DC-DC converter, front-loading mechanism weaknesses and common Sony electronic failures mean that your chances of finding a good one are as slim as the machine itself!

Models SL-C20, SL-C30 and SL-C40 (see Photo 6) are slightly newer than the SL-C9. The mechanics are fairly reliable apart from the reel idler, which is no longer available, and front-loading problems. Electronic stock faults include failure of the bias oscillator coil and capacitors in the power supply – at least the latter are easy to replace.

Later Sony machines are quite sought after. HiFi models such as the SL-HF100 are worth over £300 when perfect. SuperBeta models are also valuable. The SuperBeta HiFi SL-HF950 is worth a mint, so you will probably never see one. Faults are many and various, including defective (and unrepairable) LED VU meters, loading problems, defective bias oscillator coils, faulty reel idlers and other problems that were common throughout the Sony front-loading ranges.

Sony used its professionalequipment expertise well in pushing the Beta format for homemovie use, see Photo 7. You will find that the SL-F1 portable machine turns up from time to time, often with video camera. These are not the ideal choice for tape-transfer tasks. The SL-F1 suffered not only from the other myriad Sony reliability problems but from cracked flexicables between PCBs as well. A system with camera and accessories may still fetch a good price amongst enthusiasts, but you probably won't get rich messing about with these.

The SL-Fl had a niche market however: it was used by music recording studios, in conjunction with a PCM adaptor, as a means of getting very high-quality audio



Photo 6: Older Sony front-loading machines may be unreliable but provide very good results.

recordings from one location to another. In common with some other Beta recorders, the SL-Fl's tuner-timer unit includes a switch that disables the dropout compensator for use with a PCM adaptor. The cameras, which have a certain 'pro' look about them, are slow to respond to fast-moving events, so only collectors are interested in them today.

Sony went on to invent the first camcorders, Beta of course, and enthusiasts may pay good money for a working example. One even uses a CCD image-sensor instead of a Trinicon tube, clearly the way of the future. If you have the equipment and expertise to service camcorders however you probably won't want to be spending time with these. They are maybe best left well alone – unless you find a near-perfect example.

#### Toshiba

Toshiba produced only a few Beta models, which are fairly basic. Occasionally you find a Bushbadged one. Top-loading machines (see Photo 8) are heavy and mechanically complex, whereas the front-loading models are primitive and suffer from head wear. Few Toshiba Beta machines remain in existence: if you do by chance come across one, you will have to assess it on its merits.

#### In general

For transfer of Beta HiFi recordings you will of course require a HiFi player, not a linear stereo model such as the SL-C9 or SL-C40. Most HiFi models have only a manual, analogue tracking control, in common with VHS recorders of the period, and you may have forgotten that tracking was sometimes a compromise between picture and HiFi audio

track performance. You might need to make this clear to anyone you rent a machine to for transfer of HiFi recordings to DVD.

New blank Beta tapes are still available, but it's assumed that most users will be looking for playback solutions rather than making recordings. Indeed a video recorder with a recording or tuner faulty might be OK to sell or rent out as-is.

You need to be careful that any machine you rent out will be used with consumer Beta-format tapes (typically Betamax, Betamovie or Betacord) and not professional Betacam-format tapes. Early Betacam tapes are safe to use with consumer Beta machines, and people occasionally did so, but later Betacam tape formulations will destroy the video heads in no time.

This particular time provides a chance to make some money from servicing, selling, auctioning or renting Beta video recorders. People are now moving over to DVD, and thus want to transfer recordings to the new format. There is clearly no point in transferring recordings to VHS, as this will only create a new problem with the rapid demise of VHS. Sky Plus, other hard-disk recorders and affordable DVD recorders are rapidly taking over from analogue videotape. In addition the film rental and purchase market has almost completed the transition from VHS to DVD, further accelerating the VHS downturn. As Beta found out to its cost, this market does not like having two formats when one of them is much more popular. Even digital videotape looks dated compared to DVD, hard-disk and solid-state recording. In fact all consumer videotapes will eventually succumb to the march of progress.



Photo 7: Portable equipment is of interest to Beta collectors provided it is in good working order. These old cameras certainly look the part!

While the consumer Beta format faltered in the late Eighties and Nineties, the professional Betacam format, which was in part designed to be compatible with consumer Beta tapes, has gone on to become a major force in TV studios throughout the world. Betacam has undergone continuous development, including digital variants. At least in this sense it's interesting that Beta will have outlived VHS.

#### Links

There are a number of helpful websites on the subject, and also a lot of rather useless "why Beta was better" type ranting. The largest amount of Beta-format information is held at the outstanding www.palsite.com which has to be seen to be believed. I have a site myself, at www.colin99.co.uk/beta.html which provides information on Sanyo reel drives in particular.

There's a large list of fault causes at:
http://users.bigpond.net.au/vidcam which covers Beta models very well.



Photo 8: Toshiba Beta machines are relatively uncommon today. This Model V5480 has been retained because of its multi-standard operation.



What sort of problems could you encounter with plasma panels? Stephen Williams has had considerable experience with this type of display. He describes typical faults and provides advice on handling the panels

ver the past few years manufacturers have been discouraging the repair of high-tech products such as plasma TV sets. We've nevertheless encountered quite a few plasma panel problems, both in our workshop and in customers' homes. The following is a summary of our servicing experiences to date.

#### Picture size

The first problem we encountered was excessive height and width with a nice new silver plasma set. We soon discovered, at the customer's home, that there was no geometry adjustment with the model concerned. So the panel and the associated media box were taken to the workshop.

After some head scratching we decided to phone the shop where the panel had originally been purchased, and discovered that they had in their service department a similar plasma panel. Only this one had reduced height and width!

At this point the penny dropped. All the format conversion required to drive the panel is carried out in the media box. Here, incoming TV and PC signals are converted to digital formats and then reformatted to match the resolution of the particular plasma screen. The two screens differed in that one was a 32in. type and the other a 42in. type. So the resolution also differed. Although the two media boxes looked identical, there was a slight difference in the model number, one being specifically for 32in. and the other for 42in. screens.

Swapping over the two media boxes cured the problem. We don't expect it to be the last time we come across this type of 'sales' problem.

#### Pixel problems

A complaint we still get quite often with plasma panels is of pixel dropout. If you examine a plain red, blue or green raster, you may well notice an occasional 'dead' pixel that shows as black. This is entirely normal with a plasma panel: currently no manufacturer is prepared to guarantee plasma panels against dead cells.

These are actually sub-pixel errors. With a white raster a missing red sub-pixel shows up as a tiny cyan pixel that's not easy to see at a reasonable distance.

The same thing occurs with LCD/TFT screens. A number of

sub-pixel errors are allowed despite the price of the screens. If you are not prepared to accept an occasional sub-pixel error, don't buy a plasma or LCD screen.

#### Buzzing

We occasionally get the complaint that a plasma panel buzzes. Highenergy scan-drive panels often generate an audible buzz, which can be made much worse when the panel is installed near wood panelling or on a wooden AV cabinet.

On one occasion I had to fit a length of felt beneath an annoyingly audible plasma panel after its owner had paid a small fortune for an AV cabinet of antique design, and then found that it amplified the scan buzz very effectively.

#### Screen burn

Plasma panels can suffer from screen burn or, to quote one manufacturer, 'image retention'. Unlike a projection set however the burn is usually not permanent. The gases in a plasma panel can overcharge in the bright areas of a stationary picture, leaving a faint after-image that lasts for maybe some hours. Some panels have a

screen-wash facility, available via the user menus, to counteract this. It can be activated to remove any afterimage quickly.

Plasma panels that do not have this facility can simply be used with normal moving pictures for a few days, after which the image should disappear. If the image is still there after a week of normal use however the panel has suffered an irreversible phosphor burn. The only cure is to replace the panel.

#### Single lines

A problem we've encountered a few times is single-line defects on a plasma panel, either horizontal or vertical. This means one thing only: a defective gas plasma display. Such panels are returned to the manufacturer by the appointed agent. Repair is then attempted by replacing the relevant addressing IC on the flexible connectors or by repairing the track to the glass display. If this fails, a replacement plasma display will be required, usually costing more than the original complete panel.

#### Installation issues

When our shop sells a plasma panel, the installation is carried out by the manufacturer's local agent. This often results in a follow-up call out for various reasons, the main one being a poor picture.

A CRT TV set generally doesn't have great focus, especially as it gets older. A plasma panel always has perfect focus however, even when it ages – only the brightness decreases. This of course emphasises any imperfections with the aerial installation, especially when it's a 42in. screen.

Add to this an installation that's arranged on a composite-video basis and you will see, in addition, amplified dot crawl and patterning on edges and lettering. Most plasma panels will provide a greatly improved picture when configured on an RGB basis.

So most of our follow-up call-outs involve selling the customer a new aerial installation complete with solid-screened cable and a Freeview receiver of some type that provides an acceptable RGB picture.

If the customer has a Sky installation it should be set to RGB and widescreen via the installation menu, and the dish should be checked for alignment and signs of rust.

Another means of improving the off-air picture where Freeview is not available could be to sell the customer a DVD recorder, as these generally have RGB outputs from an analogue tuner.

An additional sales opportunity is to sell a five-channel surround-sound system to complement the plasma panel installation. If it includes a DVD player, make sure that there is an RGB option – not all surround systems have this.

Finally, to finish the job off properly good-quality, individually-screened scart leads should always be provided.

#### Transportation warnings

Because they are very thin and rigid, plasma panels should always be transported vertically. If they are laid down, they may flex when jolted or knocked. This can cause irreversible damage. Symptoms vary from greatly increased sub-pixel drop-out to no display at all if the glass is fractured.

Also bear in mind that there is approximately twothirds of an atmosphere of gas inside a plasma display panel. Do not fly panels anywhere unless they are in a pressurised container, as this can also cause irreversible damage. For the same reason most manufacturers limit plasma panel installations to below 2,650-3,000m (depending on manufacturer).

# PLASMA TV SERVICING COURSE



The College of North West London has added a plasma television servicing course to its extensive list of courses, which include digital television, DVD servicing, satellite and terrestrial reception and integrated reception systems. The course,

which starts in September, is designed for practising engineers as well as those studying electronics and telecommunications, and leads to a Level 3 City and Guilds qualification.

Fawzi Ibrahim, senior lecturer and course tutor, points out that the course is the only one of its kind apart from those run by manufacturers for training purposes. During three hours a week over a period of 36 weeks,



participants will learn the basic principles and operation of plasma screens, review the principles and practice of terrestrial and satellite digital television, and carry out testing and fault-finding with popular models.

The college also plans to provide short plasma TV courses for industry, and is developing these.

To find out more and/or enroll, contact Fawzi Ibrahim at the College of North West London, Denzil Road, London NW10 2XD,

or email: Fawzi.Ibrahim@cnwl.ac.uk

The college is conveniently situated near Dollis Hill tube station in Willesden

# Vintage radio: tuning indicators

Tuning indicators were often a feature of the more up-market receivers that graced the nation's homes from the Twenties to the Seventies. Several different types were used over the years. J. LeJeune describes their mode of operation and circuitry

really necessary with the AM receivers that graced the nation's homes from the Twenties to the Seventies. They were nevertheless often a feature of the better class of receiver, along with pushpull output stages and, in later models, band-spread tuning on some wave ranges.

#### **Early indicators**

The very first indicator was the Tuneon. This was a long, thin neon

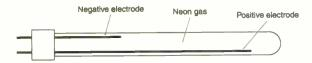


Fig. 1: The Tuneon neon tuning indicator.

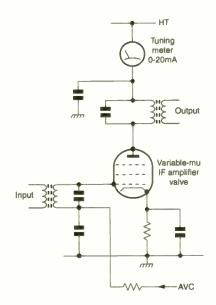


Fig. 2: Tuning meter in the anode circuit of a variable-mu IF amplifier valve.

lamp with two wire electrodes inside, a fairly short one and another that extended almost the length of the tube, see Fig. 1. One electrode was grounded while the other one was connected via a resistor to the anode of a variable-mu IF valve to which AVC (automatic volume control, i.e. AGC) was applied.

The negative-going AVC voltage increased as a station was tuned in, biasing back the valve and thus reducing its anode current. As the valve's anode voltage rose, the length of the glowing neon gas increased. So you tuned in for maximum length of the orange-pink glow. The arrangement worked fairly well, but reduced the effectiveness of the AVC action because of the change in anode voltage required to operate the indicator.

Less troublesome was the simple current-meter connected in series with the anode of the gain-controlled IF valve, see Fig. 2. The meter was at full-scale deflection under no-signal conditions, the needle sliding back as a station was tuned in. You simply tuned for a minimum meter reading.

#### The magic-eye

By the Thirties the magic-eye tuning indicator had become extremely popular. This was a thermionic device, basically a triode with a conical anode. The open end of the cone faced the top of the glass envelope, which was coated with a fluorescent powder on the inner surface, similarly to a CRT screen. The grid was a pair of wires or, sometimes, small blades that were spaced 180° apart and close to the cathode. It was connected to either the AGC line or the output from the AM detector circuit. The latter was generally preferred, a high-value

resistor being included to reduce loading on the detector circuit. When the grid voltage became more negative, an increasing shadow was cast over the fluorescent anode coating. As a result the 'eye' closed. A small disc at the centre of the aperture hid the hot cathode from the user's view. Fig. 3 shows the display and Fig. 4 a typical circuit. The most common types used were the EM4, EM34 and Y61. After a time the fluorescent coating lost is brightness and the eye began to dim.

#### FM tuning indicators

A variation on the magic-eye device appeared in the US to enable FM receivers to be tuned accurately. Its type number was 6AL7GT. The end of the glass envelope was again coated with fluorescent powder, but inside there were two tetrode electron guns side by side. They produced a pair of illuminated green strips on the 'screen'. The anodes of the guns were connected to a supply of some 250V. Fig. 5 shows the idea. The grids controlled the brightness of the strips, while the deflection plates varied their length.

The grids were biased so that the beams were cut off when no signal was present. This was easy to arrange, using the AGC line and



Fig. 3: The magic-eye display.

a polarity-inverter stage. When a viable signal was found the grids were driven positively and the screen was illuminated. The deflector electrodes were connected to each side of the FM ratio detector circuit so that, when the tuning was slightly off to one side of the centre frequency, one deflector was more positive than the other, making the illuminated strip longer. As the correct tuning point was reached, the two fluorescent strips became of equal length. Should the tuning drift to the other side of the centre frequency, the strips would change in length in the opposite sense. The user of this type of tuning indicator would know whether the receiver was tuned high or low of the correct point.

These indicators were never used in the UK, despite being a very useful addition to a domestic FM receiver. The moving-coil meter with a centre-zero took over from this indicator which, as with the magic-eye type, suffered from display fading with time. The meter arrangement is shown in Fig. 6.

#### **Battery-operated receivers**

Before the advent of the LED, battery-operated receivers used the DM70, DM71 and DM160 indicators, which had 1·4V filaments. The DM70 and DM71 had a display like an exclamation mark, which was actually the shape of the control-grid aperture through which the fluorescent strip could be seen. The single filament passed directly in front of the aperture, so that the fluorescent display was viewed through it.

The DM160 could be classed as a sub-miniature display and was again a triode. But instead of an aperture-plate grid it had a helical grid between the filament and the fluorescent anode. At only 5 x 25mm the DM160 fitted easily into the miniature receivers of the day. The DM70/71 were 9 x 45mm. Fig. 7 shows the two types with a Y61 magic-eye indicator for comparison.

#### Tape recorders

For a time these indicators and the EM80 series were very popular both as tuning indicators and as inexpensive recording-level indicators in domestic tape recorders. The EM80 had a fluorescent strip along the side of the envelope. This narrowed as bias was applied to the control grid. In tape recorders the

two separate illuminated ends moved towards each other until the edges met, indicating excessive recording level.

In many recorders these devices were replaced by a cheap moving-coil meter movement, often driven from simple transistor circuitry. A meter didn't deteriorate and need replacement. The advent of reasonably good automatic level control in cassette recorders finally eliminated the need for a record-level meter

#### **Tuning-scale indication**

There were other arrangements of course, but perhaps the one most worthy of mention was that used in some early valve receivers. It appeared as a strip of light across the top of the tuning scale. As a station was tuned in, the length of the strip varied. The shutter that produced it was a curved vane of lightweight material which was painted black. This was mounted on the needle of a moving-coil meter: when there was no signal, the vane (shutter) blocked the light from a dial bulb - the light from this was projected through a slot aperture on to the rear of the translucent tuning dial.

As a station was tuned in, the meter needle moved and the shutter allowed light to reach the tuning scale: the length of the illuminated strip varied with signal strength. The meter movement was, of course, included in the anode circuit of a variable-mu IF valve.

#### In conclusion

These are all now relics of a bygone age. In radio sets they were marks of a 'de-luxe' receiver, along with other desirable accessories that were aimed at tempting prospective purchasers to spend a little more than they had originally intended.

A look at today's audio equipment shows that little has changed in this respect. Marketing people call them "features" and, amongst themselves, speak of "bells and whistles", the product being a "mug's eyeful". Ostentatious in presentation, and when in operation flashing like a fairground in full spate, much modern consumer audio equipment works well enough without any need for such extras – which can make servicing a nightmare.

In comparison, the old tuning indicators were examples of good taste and moderately useful extras.

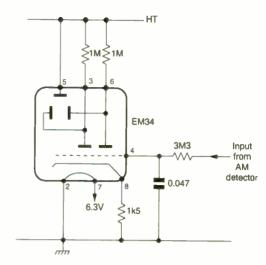


Fig. 4: Typical EM34 magic-eye indicator circuit. Grid drive could be obtained from the AVC line or the output from the AM detector.

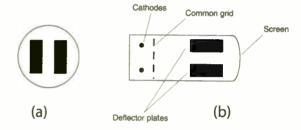


Fig. 5: The US dual-beam indicator for tuning FM receivers, (a) display, (b) internal arrangement of the indicator.

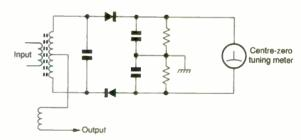


Fig. 6: FM tuning-meter connections in a ratio-detector circuit.




Fig. 7: Three generations of thermionic tuning indicator: a Y61 (top), a DM70/71 type (centre) and a DM160 (bottom).

### TEST REPORT:

# The Roberts Gemini 6 FM/DAB radio receiver

Roger Bunney tries out this mains-operated radio that provides FM (Band II) and DAB (Band III) reception

nitially the options for receiving DAB radio transmissions in the UK were to use either a portable-type receiver or a full-blown HiFi tuner, the latter being expensive and requiring an audio amplifier to drive the loudspeakers. A combined FM (Band II) and DAB (Band III) tabletop, mains-operated receiver has recently been launched in Europe however. It's available in the UK as the Roberts RD6/Gemini 6 and elsewhere in Europe as the Sangean DDR3. The specification suggested that it had considerable potential, so I decided to buy one and give it a try. While the Band III DAB facility was the main reason for the purchase, for a DXer its Band II range provides the bonus of SpE monitoring. The frequency allocations for DAB are in Bands III and L. The Gemini 6 is not fitted with a Band L (1.452-1.491GHz) tuner however as only the French are testing this at present.

#### **Initial impressions**

Initial impressions were encouraging. Though present UK DAB transmissions are within the multiplexes 11B-12D (see Table 1), the RD6's coverage is from multiplex 5A through to 13F, i.e. the whole of Band III. The receiver displays the multiplex number and the frequency of the multiplex. A rear-mounted, plug-in telescopic whip aerial is provided, with connection via a standard F socket. So a large, outdoor aerial can easily be connected for DAB-DX.

#### **DAB** operation

DAB operation is relatively easy once the rather rudimentary handbook has been read. The receiver is mains-operated via a two-metre standard Telefunken (figure-of-eight) lead. Push the 'on' button and 'Roberts' appears in the orange LCD screen. The 'band' button selects either FM (RDS) or DAB, while the large right-hand 'tuning' control provides simple



Front view of the Roberts Gemini 6 DAB/FM radio.

scroll detent tuning up or down the band.

When the tuning button is depressed, 'manual tune' will be displayed. In the DAB mode you can then tune through the Band III multiplexes – the LCD screen confirms the multiplex number and frequency. Having found a multiplex with activity – say a programme is heard with multiplex 12B – you press the tuning knob to retain the multiplex and rotate it to scroll through all the radio programmes in the multiplex. With my local Rowridge transmitter, multiplex 12B contains all the BBC radio channels.

More information on a given DAB radio channel can be obtained by depressing the 'info' button repeatedly: a scrolling text message appears with the programme content, e.g. pop music; the multiplex name; a signal-strength bar; and the time and date. Up to five programme channels can be stored in memory in both the FM and DAB modes – there are five 'station preset' buttons on the front panel. The



Rear view of the Roberts Gemini 6 DAB/FM radio.

nearby 'auto tune' button provides a lowto-high or high-to-low frequency scan in both modes, stopping at signals of 'sufficient strength'.

DAB performance was an experience when faced with three strong local multiplexes (5kW ERP) from the Rowridge transmitter some 25 miles away, all providing full signal-scale readings. The nil-

gain discone aerial I use is far from being suitable for DAB-DXing at a valley location under 'flat' conditions, and wouldn't lead to decoding of signals from other regions even with the help of a Mutek preamp. The total Band III coverage is a decided advantage for future DAB-DXing from Europe as DAB coverage gradually expands.

#### FM operation

The FM coverage, 87.5-108MHz, is tuneable in the 'manual tune' mode, with the frequency shown to two decimal points, e.g. 103.75MHz. RDS is provided for station identification and, in general, the DAB controls are replicated for FM.

FM performance is reasonable, and I found that fringe reception was possible using my discone aerial. This is not a truly selective receiver however when a local power-house FM transmission and an adjacent fringe-level distant transmission are present: the FM facility should be regarded as a bonus to the DAB facility. Currently the Sony SA3ES is perhaps the best FM DXing receiver, with its dual-selectivity when narrow-band filtering for DXing is used – check at www.dxradio.co.uk/sony/

#### **General comments**

The LCD screen illumination can be switched on or off. There are front volume and tone controls and a rear slide-switch for 'deep bass boost' (DBB). The latter is next to a 3·5mm stereo headphones socket, which can also be used for feeding a hi-fi system. An optical output Toslink covered socket is provided for use with equipment that accepts an optical input. The output from the 75mm  $8\Omega$  speaker is quoted as 3W. The DBB switch, stereo socket and aerial input F socket are all in a recessed section of the rear panel. Powering is AC mains only.

Listen closely with either headphones or the loudspeaker and you will hear a very low hum plus sharp buzzing when no programme is present. This doesn't increase as the volume-control setting is advanced, suggesting a power supply and synthesiser design anomaly. I spoke to Roberts' technical support about this and was told that the noise was "fairly normal"!

The moulded replica-wood (looks like teak) cased RD6 weighs 2·3kg, its dimensions being 240mm wide, 115mm high and 155mm deep – allow a further 50mm at the back for plugs. As an alternative all receiver operations can be carried out using the remote-control unit, which measures approximately 88mm long, 55mm wide and 6mm deep.

The Roberts RD6 costs about £180. In late June it was available from John Lewis at £179. The Sangean version is advertised at ¤199 in Holland. A Google check at the kelco site led to QED-uk.com where the cheapest price quoted



Illuminated LCD screen with multiplex details.

was £141.65 including delivery in the UK (phone 08700 620 500).

I recommend that anyone interested in DAB should go to the British FM and TV Circle website at www.skywaves.inco/dab.html where there is detailed practical discussion on DAB, equipment, aerials etc.

A detailed listing of UK transmitters, output powers etc. will be found at the BBC Online radio reception site, which is at www.bbc.co.uk/reception/radio\_transmit-

ters/digital\_radio.shtml

#### **DAB** frequency allocations

Table 1 provides a complete list of the European Bands III and L DAB multiplex frequency allocations. Only part of Band III is allocated to DAB in the UK (see above). Band L is currently not used other than for experimental transmissions in parts of France.

Our thanks to the Benelux DX Club for this information.

Table 1: Europea	n DAB	multiplex	frequency	allocations
------------------	-------	-----------	-----------	-------------

Multiplex	Frequency	Multiplex	Frequency
5A	174-928MHz	12D	229-072MHz
5B	176-640MHz	13A	230-784MHz
5C	178-352MHz	13B	232-496MHz
5D	180-064MHz	13C	234-208MHz
6A	181-936MHz	13D	235-776MHz
6B	183-648MHz	13E	237-488MHz
6C	185-360MHz	13F	239-200MHz
6D	187-072MHz		200 EUDIVIII IE
7A	188-928MHz	LA	1-452960GHz
7B	190-640MHz	LB	1-454672GHz
7C	192-352MHz	LC	1-456384GHz
7D	194-064MHz	LD	1-458096GHz
8A	195-936MHz	LE	1-459808GHz
8B	197-648MHz	LF	1-461520GHz
8C	199-360MHz	LG	1-463232GHz
8D	201-072MHz	LH	1-464944GHz
9A	202-928MHz	LI	1-466656GHz
9B	204-640MHz	IJ	1-468368GHz
9C	206-352MHz	LK	1-470080GHz
9D	208-064MHz	II .	1-471792GHz
10A	209-936MHz	LM	1-473504GHz
10B	211-648MHz	LN	1-475216GHz
10C	213-360MHz	LO	1-476928GHz
10D	215-072MHz	LP	1-478640GHz
11A	216-928MHz	LQ	1-480352GHz
11B	218-640MHz	LR	1-482064GHz
11C	220-352MHz	LS	1-483776GHz
11D	222-064MHz	LT	1-485488GHz
12A	223-936MHz	LU	1-487200GHz
12B	225-648MHz	LV	1-488912GHz
12C	227-360MHz	LW	1-490624GHz

# Reminiscences of a TV engineer's wife



Elaine Everest reflects on her time served as wife of a TV engineer and the changes she has seen

hat's this then? A woman writing in Television and Consumer Electronics! How come? Well, stop and think for a moment. Who's been there all through your years of training? Who takes the phone calls for all you self-employed TV engineers? Who keeps the dinner hot while you fit in that 'one last call' on the way home? I'll tell you. It will be either your wife, your mum, your partner, your sister, your gran or maybe 'er indoors. Nine times out of ten it will be a woman.

As a time-served TV engineer's wife, I've been reflecting recently on the changes I've seen in this industry – from the female angle.

#### Apprenticeship

I began my apprenticeship at the early age of fifteen, my new boyfriend being one year into a five-year apprenticeship with one of the major electronic repair companies of that time. "Five years!" I hear the younger of you exclaim. But that's right. And during every year there were day releases, evening classes, exams, visits to head office for appraisals – and a forty-five hour working week as well.

Apprenticeship papers meant that the company had more control of your soul than the devil himself. If, back then, you tried to get out of an apprenticeship it involved a legal wrangle. Fathers also had to sign on the dotted line to guarantee that their sons would fulfil the five years. Luckily apprentices were paid at that time – they hadn't always been. My boyfriend received the princely some of £3.4s.6d (£3.23) each fortnight. It was paid into his bank account.

When we started courting he was still learning to drive, which was another requirement of the job - fortunately the company did pay for this. He had to spend his own time travelling long distances by public transport to the college. Once he passed his test however he could borrow one of the vans to get to classes until the time when we had our own car. This was a brilliant cream-coloured Morris Oxford with leather upholstery. The bodywork was held together with filler that we religiously rubbed down and painted every Sunday.

Once he'd passed his driving test the company wanted its second pound of flesh: evening calls. When he'd finished the shift at 10 p.m., the van had to be returned to the workshop and our car collected. During much of our courtship I was picked up at six and map read for my budding engineer. I read a book by torchlight, in all weathers, while he attended to his calls – heating

and lighting not being provided in most of the inside of a TV engineer's van. By the time we had collected the car it was time to go home, my curfew time being 10.30 p.m. Any later was not allowed for good girls in those days.

#### **Prospects**

All TV engineers were time-served in the late Sixties: it would have been unthinkable to take on an untrained engineer. But it was a very good job to get into. You had prospects, a comfortable future to look forward to. How little we knew about the impending Japanese invasion. First the sets began to appear in the shops. Eventually they took over most of the UK manufacturers.

This all took place at the time when transistors were replacing valves in TV sets, first in the signals stages and then throughout. Reliability increased, so the need for servicing decreased. The cost of sets started to fall relative to other goods, and the time eventually came when they could be picked with the weekly groceries at throwaway prices.

Other changes affected us. Takeovers within the UK rental industry meant that we all started to



work for only one or two big corporations. Then there was the decline of the rental market: how many people do you know who rent a TV set nowadays?

#### Colour

But I'm getting ahead of myself. A big divide amongst technicians occurred when colour TV sets first came on the market. Those with colour-TV qualifications were more in demand than those who could handle only black-and-white sets. Until recently we still knew elderly engineers who never made the transition and stayed with mono sets.

A big perk of being an engineer was that you could borrow a set for special occasions. My mother was given this honour one Christmas when my husband, as he was by then, brought home a colour set. She was so terrified of this monster in her living room that it spent the whole holiday covered in her best tablecloth in case someone should dare touch it. She never once

switched it on. And she didn't live to see the first colour set dad bought. It came complete with a highly-decorative wooden cabinet and brass handles, reminiscent of a mausoleum. We would all sit there watching the horse racing, amazed at the greenness of the grass – it was very green, as the colour control was set to maximum in order to get value for money!

#### **Problems of yesteryear**

I must admit that I much prefer a simple wooden cabinet to the black or silver plastic you usually get with today's models. One problem that engineers came across was the number of people who used the warmth produced by a set to dry nappies. As a result the wood warped and cracked. And for all the high-tech specifications thrust down our throats today, the old sets had a much better sound system. The reason for this was the use of very large diecast speakers and valve sound.

Speaking of valves, I also recall the amount of equipment engineers in the field had to carry. One large suitcase would contain the vast array of valves you might need. Strange that customers always thought just two valves were made – the 'sound valve' and the 'picture valve'. It makes me laugh when I hear today's anorak brigade rave on about valves in high-fidelity amplifiers. Sorry, been there, done that, and got the dustpan-and-brush for the broken glass!


#### It wasn't so bad

All in all I feel that TV engineers were treated much better forty years ago, not only by customers but also by their employers.

We still have memories of a fifteen-shilling (75p) merit pay rise. It was awarded after a letter of gratitude had been sent by a satisfied customer. This gave us the opportunity to be within the pay scale that enabled us to buy our first home, for £7,000. But that's another story!



# **LETTERS**



Power saving

In the Toshiba C8SS power supply arrangement shown in the May issue (Fig. 1. page 401) a relay (SR81) is used to short out the soft-start surge-limiting resistors (R820/1) during normal operation, to avoid unnecessary power consumption. I've noticed that in power supplies in other items of equipment it's more usual to find a thyristor used for the purpose, instead of a relay and contacts. The problem with this is that if the thyristor isn't triggered, because of a fault in its drive circuit, the surge-limiting resistor(s) burn out. Small electrolytics in the thyristor's drive circuit are sometimes the cause of failure of the device to be triggered.

I am at present repairing an Icom 970 transceiver power supply that uses this arrangement.

Mark Garton,

Mark Garton, Broomsgrove.

#### Mains supplies

I clearly recall the Wylex plugs mentioned by Bill Wright in his letter (June): the 13A (15A?) plug did indeed have a piggyback 5A socket on the cover. They were commonly seen around the Swansea area, where I worked in the radio/TV trade in the 1950s. There were two large pre-war housing estates nearby. Townhill and Mayhill, where houses were fitted with unfused 5A and 15A plugs and sockets of the type once common all over the UK, and still found in certain Commonwealth countries. What was uncommon about these ones however was that not only the patresses but also the insulated parts of the connectors were turned out in wood. I haven't made that up! The standard Bakelite types were fast replacing them of course, but there were still quite a lot of wooden ones around.

I also remember the DC mains supply at Llanelli, Carmarthenshire. DC supplies were on the way out, and a major burn-up could occur when equipment fitted with a Send letters to "Television", Highbury Business, Media House, Azalea Drive, Swanley, Kent, BR8 8HU or e-mail t.winford@highburybiz.com using subject heading 'Television Letters'.

Please send plain text messages. Do NOT send attachments. Be sure to type your full name, address, postcode, telephone and e-mail address (if any).

Your address and telephone number will not be published but your e-mail address will unless you state otherwise.

mains transformer was accidentally plugged in. AC supplies at 50Hz were not universal: I seem to recall that Blackpool was at 44Hz, and that other places had odd frequency supplies.

Who remembers the Rediffusion system that piped the BBC Home Service and Light Programme around the houses at AF via two closely-spaced pairs of insulators, hopping from chimney to chimney on brown china insulators? Subscribers paid a few pence a week to hire a loudspeaker with a tapped transformer matched to the 100V line. Japanese transistor radios knocked that on the head. I also met the system in Hong Kong, where a mix of BBC and Rediffusion-sourced (commercial) programmes was distributed in English and Chinese.

I could go on about what passed for electricity on ships in Swansea docks, but perhaps not!

Jon Talbot,
Tewkesbury, Glos.

Editorial note: We feel we just have to get in on this interesting correspondence! Amongst the various publications on the editor's bookshelf there's a treasured copy of The Trader yearbook for 1939. This contains, along with a huge amount of other information, a list of the mains supplies in the UK (and elsewhere!) at that time. Places with non-standard frequency AC mains supplies included: Altringham 100/200V 80 c/s Ambleside 100/200V 100 c/s Blackpool 200V 50/83 c/s Bolsover 240V 30 c/s Caerphilly 230V 25 c/s Crook 250V 40 c/s Keswick 100V 100 c/s Killarney 100/200V 100 c/s Lynton and Lynmouth 100/200V 100 c/s Newcastle upon Tyne 240V 40 c/s Tynemouth 240V 40 c/s Windermere 100/200V 100c/s

In the spirit of things, we've kept to c/s. Newcastle upon Tyne had two suppliers.

#### DTT reception

In the July Satellite Notebook Hugh Cocks wonders why an old ONdigital receiver wasn't successful in finding the Spanish DVB-T signals. The reason for this is that the UK was a very early adopter of DVB-T. Early ONdigital receivers can demodulate only COFDM signals that use a 2,048-carrier FFT (Fast Fourier Transform). All non-UK implementations of DVB-T use COFDM with an 8,192-carrier FFT.

The FFT is the way in which a DVB-T channel uses thousands of carriers (the Frequency Division Multiplex) so that the effects of reflections and pulse interference can be mitigated. Each piece of data is transmitted on several carriers distributed throughout the channel: if one carrier is corrupted, the data can still be extracted from one of the other carriers. Because the allocation of data to carriers is deliberately not regular, there is an extremely high level of immunity to reflection.

Larger FFTs are more expensive in terms of silicon, and would have made ONdigital receivers even less competitive with satellite DVB (DVB-S) which uses a simpler modulation technique (QPSK/QAM). Use of COFDM with a higher number of carriers means that interference from noise and reflections can be handled in a more finely-grained way, providing an increase in coding gain. Later DVB-T implementations generally use an 8,192-carrier FFT.

Confirmation of this can be seen in Hugh's off-screen picture of the channel-search sequence (Fig. 10, page 566). This describes the modulation parameters, including the crucial FFT mode.

Jasmine Strong,
Received via e.mail

#### **ESR** meter

Jim Littler's idea (Letters, August) of adding an inductor across the test leads of my ESR meter design to provide protection is, to my knowledge, unique and also a good one. It's important to use the lowest value that you can without getting a meter reading when there is not a capacitor under test. Although a relatively high-value inductor, in the mH region, will show as open-circuit and give no meter deflection due to its high impedance at the test frequency of 100kHz, it will also present a high impedance to the rapid initial surge of the discharge process. To

reduce the amplitude of this spike a value of  $150\mu\text{H}$  is appropriate: a suitable high-current inductor is available from CPC at about £2, part no. PW00037.

It cannot be stressed enough that diode protection (two diodes back to back) as recommended in my original article should continue to be included. Avoid hefty diodes - type 1N4007 is OK. Fit them on long leads so that they can be snipped off if they need replacement. With diode protection included, the only damage that will occur will be limited to R4 (2.7 $\Omega$ ). To avoid damage elsewhere. this resistor should not be uprated. If damaged, replace it with one on long leads. Replacement of components on stripboard is a bit fiddly. Symptoms of R4 being open-circuit and/or the protection diodes short-circuit are full-scale deflection with the buzzer sounding. Check by measuring the resistance across the test leads with the meter off. Allowing for the combined test lead resistance, the reading should be a little over  $4\Omega$ . If R4 has changed value (gone high) because of damage, the symptom will be that all capacitors tested give quite noticeable low ESR readings.

A golden rule is: don't use an ESR meter to check the main smoothing block! There are better ways to test this particular component. Although it's best to avoid live checks, this one is the exception. Get used to the voltage readings, both AC (ripple voltage) and DC, directly across the block. If this capacitor is failing, the ripple voltage will be high and the DC voltage low.

An updated ESR meter design will be published in these pages shortly. Alan Willcox, Cardiff.

#### A holiday at Murphys

A correction note in the July issue (page 543) referred to some errors in my earlier article, as published, on training at Murphy Radio in the early Fifties. In fact I didn't supply the pictures that accompanied the article. The set involved was actually Model V118, which was a console with full-length doors (see the accompanying photograph). It was fitted with a 12in. CRT, type CRM121.

I believe it was the first superhet TV receiver that Murphy had produced, previous models having been of the TRF type. The local oscillator could be tuned by inserting a screwdriver at the back to adjust the core.

The front of the set could be removed by taking the knobs off, unscrewing the brass surrounds for the preset controls then inserting your fingers in the holes. The entire birch plywood front could then be sprung out of the cabinet. You had to do this to clean the CRT and the glass safety screen, which was regularly required.



The Murphy V118 console model, which dates from the early Fifties.

The CRT and valves were of Mazda manufacture. There were numerous 6Fls on the IF deck. A gas-filled triode (thyratron) was used in the field generator stage, while the line timebase used a blocking oscillator.

The bottom chassis held the heavy stuff. There was a huge transformer, a UU8 HT rectifier valve (which would often arc over at switch on because of the heavy current surge), a U26 EHT rectifier valve for the mains-derived 6kV supply, and huge smoothing capacitors.

I hope this clears the air! Ron Bourne, Cheddleton, Staffs.

#### The Televideo email group

It has become much more difficult, with the ever decreasing number of service engineers, to get help when you have a 'stinker' in for repair. In older days you could in many cases pop round to the opposition's workshop for a cuppa and ask the resident sage. There is nowadays much less chance of two businesses being active in one area.

Fortunately the internet provides a modern way for us to help each other — with advice and general discussion based on a specialised email group. The Televideo group now has nearly 150 engineers who swap tips and supply help to one another, and we are always looking for new members. Our discussions cover only products in the PAL areas of the world: overseas members are welcome, but those in NTSC lands will probably find little of interest to them.

Some other internet help groups now charge an annual fee. Our group feels that help should be given freely however. We make no charge for membership, relying on the goodwill of members to help each other out when they can. Freeloaders who ask but never help others are discouraged.

Don't be put off if you don't have a shop. Many of our group work part-time or from home. Applicants should however be able to demonstrate a good understanding of their speciality, whether this is TV, video, satellite or audio (or all four!), and be prepared to help other members if they can. In exchange, you can pick the brains of some 150 experienced engineers, one of whom may have just solved your present problem!

If you would like to join the fellow engineers in the Televideo group, please drop me an email outlining your experience. I will then be in touch.

Robert Philpot, televideo@horstedkeynes.com

#### Reception problems in earlier times

Many years ago I heard about an extraordinary TV reception problem in a Yorkshire town where there were numerous back-to-back and other terraced houses. One lady was delighted with her TV set. But it worked properly for only six days a week, not on Mondays when reception was terrible. Why? A set-top aerial was in use, providing excellent reception except on Mondays. It was mounted on the wall as this was found to be an ideal position.

By luck the engineer who was investigating the problem had an idea, washday being the clue. The couple next door were old-fashioned in many ways, and still used a large galvanised bath for bathing, washing etc. This had a hook on the shared wall and, being a foot from the aerial on the other side, acted as a massive reflector that played havoc with TV reception when moved.

I seem to recall another similar case, where replacement of a metal water tank with a plastic one caused problems for a neighbour. The metal one had been acting as an efficient reflector.

I have many memories of TV reception in fringe areas, or lack of it, in those days. In the Fifties I did business with a part-time engineer in Felixstowe, where reception from London, at about 90 miles, was problematical. Ted solved the problem by using a telegraph pole as the aerial mast. Delivery and installation were a challenge! The pole was mounted in a cradle by the house, to permit maintenance, painting etc. It could be lowered by means of ropes operated from the upper windows. I shudder at the thought of the weight!

The telegraph pole served its purpose well and was never affected by the high coastal winds. Its use became unnecessary when the Mendlesham transmitter opened.

Philip H. Bearman, New Barnet, Herts.

# HELP WANTED

The help wanted column is intended to assist readers who require a part, circuit etc. that's not generally available. Requests are published at the discretion of the editor. Send them to the editorial department – do not write to or phone the advertisement department about this feature.

Wanted: Semiconductor type PG965. or does anyone know of a source of this device? The only source I've found has a £50 minimum order. Alternatively has anyone data on his device, which appears to be a high-power FET, or a diagram of the control electronics of the Booster Town and Country mobility scooter. for which the device is required? Good price paid. Tony Blakemore. 26 Jubilee Avenue, Ripley, Derbyshire, DE5 3GP. Phone 01773 746 385.

Wanted: Old half-inch diameter ferrite rods. Must be six inches or more long. Will pay very good money for them. Peter Tankard, 16A Birkendale Road, Sheffield, S6 3NL. Phone 07931 463 823 (mobile).

Wanted/for disposal: Require a working panel for a 32in. Bush set fitted with the 11AK19 chassis. Have the following for disposal: a quantity of EHT trays, all new, some universal; some new panels for the Philips G11 chassis; and some new line output transformers for the Philips G8 and G11 chassis. Peter Hackett, 20 Harold Road, Southsea, Portsmouth, Hampshire, PO4 OLR. Phone 02392 811 105.

For disposal: A Decca CTV Model CS2032 (Bradford chassis); a JVC CR-6000E U-matic VCR; and the following unused CRTs A66-510, 560DYB22 (56-001) and 560BWB22. Free for collection (South Normanton, Derbyshire). Phone Michael Ashley on 01773 813 569 or email mick@mickash.fsnet,co.uk

Wanted: Truvox R102 or R104 open-reel recorder, dating from the late Sixties. I would also like the deck mechanism for one of these machines. I believe this was manufactured by Magnavox and sold separately for those wishing to build their own system. It's characterised by a row of function keys that, unusually, run north-to-south on the left-hand side. Peter Dolman, Berhill's Lane Farm, Sells Green, Seend, Melksham, Wilts, SN12 6RR. Phone/fax 01380 828 524 or email peterdolman@beeb.net or dolmanav@beeb.net

Wanted: Practical Television issues dated January and February 1969 – would buy whole year if available. Ted Jones, 12 Bryngwyn Road, Six Bells, Abertillery, Gwent, NP13 2PD. Phone 01495 320 648. Web address tyted@tiscali.co.uk

For sale: Television magazines from 1987 to 1992. Total 62 copies (a few issues missing). Contact Mike on 01758 613 790.

For disposal: Copies of *Television* from 1975 to 2003, U-View circuit books,

manuals, parts and test equipment. Phone David Miles on 01519 321 419 (Merseyside) for details.

Wanted: Volume control for a Ferguson hi-fi System 30 stereo amplifier Model 3943. Please phone Mr England on 01277 630 534.


For disposal: Because of an impending house move I have for disposal a large quantity of TV sets and VCRs for spares or repairs. Phone Brian Pinches on 01743 878 511 (Shrewsbury, Shropshire).

Wanted: Quad 44 preamplifiers and 303 or 405 power amplifiers for spares, also boards and modules for these, in any condition. Contact Mike on 01758 613 790.

For disposal: Grundig 2x4 Plus VCR (Video 2000 system). Records and plays OK but has control-panel fault. Also second machine for spares and photocopy of the service manual. All free if collected (Shropshire). Phone Steve Sheppard on 01588 660 519 for more information or email

steve@sca72.free-online.co.uk
For disposal: Free to a good home.
working Sony KV2022UB TV set. One
owner since new (1981). Excellent condition with mint remote-control unit and
original instruction manual. Space needed. Phone Steve Cunio on 0774 0098616
or email me at steve.cunio@bt.com

# Make sure of your copy of Television



It can be difficult finding a copy of *Television* at local newsagents. The number of magazines being published keeps increasing, which means that newsagents have less shelf space for the display of individual titles. Specialist magazines in particular get crowded out.

There's a solution to the problem. Most newsagents provide "shop-save" and/or home-delivery services. There's no charge for a shop save. You simply ask your newsagent to order a copy for you: it will be kept on one side each month ready for you to collect. Home-delivered copies are ordered in the same way, but generally incur a delivery charge.

A newsagent can order any magazine for you, whether or not the shop normally stocks it.

If you buy your copies of *Television* from a newsagent and want to make sure you get every issue, just ask at the counter.

# Grandata Ltd

distributor of electronic components

Port No	Godo	Prior	Part No	Godo	Price	Part No	Codo	Priss	Port No	Godo	Price
<b>3</b>	NEWS		60	odmans		MAINTA	REXcont	mmad	HANTAR	73X	าใช้กากกล
		£16.50	1142 5057	LOT1164	£15 00	28029390		£20.00	AT 2079 / 40		
	LOT1814				£15 00				AT 2079 / 99		
105936 4		£19,00		LOT1164			itachi	- 1	0.0	0.000	
10593640 10593640.P2	LOT1148			LOT1164			LOT23			<i>IARP</i>	
	LOT1148			LOT1147			LOT84		RTRNF 1220 CEZZ		£5.
10612280				LOT1147 LOT1148			LOT23		RTRNF 2001 CEZZ		
	LOT1545			LOT1148			LOT33		RTRNF 2006 CEZZ.		
10655220				LOT1167			LOT405		RIKNF 2023 CEZZ	LO1310	£11,0
106699	LOT2184	£16.00		LOT1934			LOT251		80	DWY	
0669900			1352.5027	LOT1270	£16.00		LOT90		1-439-332-41		£10.0
10669900-P1				LOT1270		45150504	LOT362	£16.00	1-439-332-42		
		£16.00		LOT1934			LOT1986		1-439-332-52	LOT100	£10.0
	LOT2184			LOT1262			LOT1986		1-439-387-11		
10696660.P1 11030936351000 .		£16 00		LOT1148			LOT23		1-439-387-21		
11030936351000 .				LOT1148			LOT1149		1-439-416-11		
11040102331136				LOT1148			LOT1986		1-439-416-12		
				LOT1148			LOT1986		1-439-416-21 1-439-416-23		
B	eko	- 1		LOT2262		D** 00231		£30.00	1-439-416-41		
57.834 TR 2		£26.00		LOT2262			L.G.	- 1	1-439-416-51		
	LOT2238	£26.00	1352.5006	LOT1814	.£16 50	057.834 TR 2	LOT2238	£26.00	1-453-308-11		
58.834 TR 1		£26.00	1352.5006 A	LOT1814	.£16 50		LOT2238		1-453-308-21		
58.834 TR 2		£26.00		LOT1814		058.834 TR 1	LOT2238	£26.00	1-453-308-31		
058.834 TR 5				LOT1814			LOT2238		1-453-310-11		
		£26.00		LOT1167			LOT2238		1-453-314-21		
	LOT2238			LOT1933			LOT2238		1-453-372-11		
3313110	LOT2238			LOT1933			LOT2238		8-598-834-00		
	LOT2238			LOT1933			LOT2238		8-598-834-10		
/ 12-130				LOT1545			LOT2238		8-598-834-20		
	LOT2238			LOT1545			LOT2238		8-598-834-30 8-598-834-40		
	LOT2238			LOT2184			LOT2238		8-598-834-50		
		£26.00		LOT2184			LOT2238		0-030-034-30		
/12130	LOT2238	£26.00		LOT2184			LOT2238		THO	MSON	1
/12133	LOT2238	£26.00	1352.5058	LOT1933	£19 00		LOT2238		105009.8	LOT1505	
И12138			1352.5058 A	LOT1933	£19 00	M12133	LOT2238	£26.00	10500980	LOT1505	
M12157				LOT1933			LOT2238		10500980.P1		
	LOT2238			LOT1262			LOT2238			LOT1505	
		£26.00		LOT2262			LOT2238		1	LOT1505	
R 682 R 685	LOT2238			LOT2262			LOT2238			LOT1505	
K 003	LU12230	£26.00		LOT2262 LOT2262		TR 682	LOT2238		10566060.P2		
FER.	GUSON			LOT2262		IK 685	LOT2238	£26.00	105660060		
73197		£11.00		LOT2262		(a)	rega			LOT1505	
06 D-3-084-001		£8.00		LOT2262		40153201		.£17.50	10588080.P2		
6 D-3-087-001		83		LOT2262		1 1 1 1 1 1 1 1 1 1 1 1 1 1 1 1 1 1 1 1			151128140		
6 D-3-088-001			1372.0062 A	LOT2262	£22.00	PAN	ASONI 6		151281.4		
6 D-3-093-001			1372.0066	LOT2262	£22.00		LOT39	£5.00	15128140		
6 D-3-508-003				LOT2262	£22.00	TLF 14520 F	LOT40	£8.50	153144.6	LOT1505	£19.0
6 D-3-512-001	LOT204	£16.00	1372.00662	LOT2262	£22.00	TLF 14521 F	LOT39	£5.00	15314460	LOT1505	£19.0
02706					£16.50	TLF 14567 F	LOT39	£5.00	1531447 A		
	LOT1262				£16.50	TLF 14568 F	LOT40	£8.50	1532873 A		
02706E0		£16.50		LOT1262 LOT1262			HILIPS			LOT244	
	LOT1262			LOT1262				C44 00		LOT244	
		£16.50		LOT1933		1	LOT73		l .	LOT244 LOT244	
03194.1				LOT1148			LOT57				
03194.11				LOT1545		1	LOT57		708	HIBA	
03194.8			40348A-01	LOT1933	£19.00		LOT57		23236098		£11.0
03194.B0				LOT1148		3122 138 36923	LOT57	£9.50			£11.0
0319410				LOT1814		3122 138 37050 .			23236255	LOT289	
	LOT1262			LOT1545			LOT90				£11.0
	LOT1262		I	LOT2184		3122 138 37992			23236428	LOT289	£12.0
03194B0 04061 2	LOT1262			LOT1148		3122 138 38040					
04061 6			7U340M-12	LU12184	£16.00		LOT90				
	LOT1262		6.3	RUNDIG			LOT1577				
	LOT1262			LOT1987	£18 00		LOT1577				
04525.2				LOT1987			LOT90				
04525.3	LOT1262	£16.50		LOT1987		4812 140 10421					
			1				LOT57	- 11			
0452520											
	LOT1262	£16.50		ntarex		4822 140 10381 .	LOT128				
		£16.50	1242.0178	ソケムは含义 LOT1153 LOT1158		4822 140 10381 . 4822 140 10406		£10.00			



We are stockist of both
Konig and HR Diemen LOPT's
This is just a selection of the LOPT's that we
stock....Please call on 020 8900 2329 for a
copy of our latest LOPT catalogue



K.P. House , Unit 15 , Pop in Commercial Centre , Southway , Wembley , Middlesex . HA9 0HB England

Tel: (020) 8900 2329 Fax: (020) 8903 6126 Email: sales@grandata.co.uk

# Transistors / Linear IC's

# Grandata Ltd distributor of electronic components

2SC5027£1 00 BU508AF£0.60 RFBC30£1 10 STK0100 II£12 00 STK419-130£15 00 STK6972£1.80 STR452£4.00 STV2102B£5.00 STV2102B£5.00 STV2102B£5.00 STV2102B£5.00 STV2110B£5 00	Part No.	Price	Part No.	Price	Part No.	Price	Part No.	Price	Part No.	Price	Part No.	Price	Part No.	Price	Part No.	Price
Section																
200	2N2369	£0.15	2SC5331	. 6 00	BU508DR	£1.30	IRFD9220	£1 00	STK080	£5 50	STK4199 II	£6 50	STK7225	£5 00	STR470	£2.00
March   Marc		£0 40	2SC5411	£3 50	BU808DFI .	£2 50	IRFIBC40	£1 00	STK084	£6.00	STK4211 II	210 00	STK7233	£7 00	STR50092	£5.50
							IRFP054	. £4 00	STK086	£10 00	STK4221 II	00 83	STK7253	£6 50	STR50112A	£3 00
March   Marc												£12 50	STK730-020	£5.00	STR50115	£5 00
10.00   10.0	2N2907	£0 18	2SD1207	£0 10	BUH515D	£2 50	IRFP150	£2.40	STK1049							
10.00   10.0	2N3053	£0.18	2SD1441	. £2 20	BUH517D	£1 75	IRFP250	£2.80	STK1060	£6 50	STK4274	£3 00	STK730-090			
Section   Color   Co	2N3055	.£0.50	2SD1555	£1 50	BUK436 / 800B	£2 75	IRFP340	£2 50	STK2028	£5 00	STK433	£3 00	STK7308	£2 00	STR50330	£3.00
Section   Color   Section	2N3375	£15.00	2SD1577	£2 50	BUK437 / 600B	£3 00	IRFP360	. £8.00	STK2030	. £7 00	STK435	£3 00	STK7310	£2.70	STR51041	£3.50
1965    1965				£0 60	BUK444 / 500B	£2 00	IRFP460	£4 00	STK2058 IV	C0 813	STK436	£4 30	STK73410	£2.00	STR51424	£7.00
1968   1969												£4 00	STK7348	£2.00	STR53041	£2.50
Section   Color   Section	2SA1016	£0 15	2SD1880	£3 60	BUK446 / 800B											
1969   1969	2SA1085	£0 50	2SD2144	£0 35	BUK455 / 600B	£2.00	IRFPC60	63	STK2240	£7 40	STK4392	£4 00				
200.000	2SA1294	£4 50	2SD2391Q	. £0 45	BUK456 / 600A	£2 00	IRFPE50	£4 50	STK2260	£9.50	STK442-120	£11 00	STK73907	£7 00	STR56041	£5.50
200500   1000   200000   1000   100000   100000   100000   10000   100000   100000   100000   100000   100000   100000   100	2SA1302	£3 00	2SD2499	£1 50	BUK456 / 800A	£2.00	IRFPF50	£4 50	STK3082	£4 00	STK443	£7.00	STK7402	£4.00	STR59041	£3.00
Section   Column		.£0 45		£4 00		£2.00	IRFS840	£1 25	STK3156	. £5 00	STK457	£3 00	STK7408	£4 00	STR6008X	£5.75
2007    100   20000   100															STR61001	£3.00
Section   Column	2SA1943	£2 75	2SD600	£0.30	BUL381D											
	2SA872A	£0 20	2SD669	£0 35	BUT11AF.	£0 35	MJ1000	.£1.00	STK400-040	8 00						
200100	2SA970	£0 25	2SD756	£0.40	BUT12	20 80	MJ10005	£4.00	STK401-050	00 83	STK4793	£5 50	STK7561A	£7 00	STR8124	£3.00
	2SB1109	£0 20	2SD863	£0.23	BUT12AF	. £0 90	MJ10012	£2 00	STK401-120	£10 00	STK4813	£5 50	STK7563	£4,00	STR83159	£4 00
2001-100   100	2SB1237	£0 20	2SD921	£3.20	BUT18A	£0 80	MJ11015	. £2 50	STK401-140	. £12 00	STK4843	£7 20	STK7573	£1.80	STR9012	£2 00
2015    2015	2SB1243	£0 40				£0 65		00 83	STK4019	£3 00	STK488-010	£8 00	STK760	£4 00	STRD1005T .	£3 00
	2SB1370	£0 25	BFQ162	£1 00	BUT56AF	£2 00	MJ11033	83		£7 00	STK488-020	.£6 50		£2.80		£3 50
258500	2SB1560	£4 00	BFQ235A	£0 75	BUZ71AF	£1.00	MJ15004	23.00	STK402-071	27 00		£10.00				
258866   1.0   1979	2SB554	£1 50	BFQ255A	£0 75	BUZ72AF	£1 00	MJ15016 .	£3 50	STK4021	£3 80	STK490-040	.£5 00	STK772	£5 00	STRD1816	£3 50
258886	2SB631	20.40	BFR90	£0 85	BUZ73AF.	£0.60	MJ15023	. £4 00	STK402-120	£9 00	STK490-310	£7.00	STK780 .	£2.70	STRD3035	£2 30
	2SB649	£0 35	BFY50	£0 14	BUZ77A	.£2 00	MJ15025	£3 00	STK4025	£5 30	STK5314	£3.00	STK78617	£24.00	STRD4420	£2.00
250772   0.02		£070	BFY56	.£0 25	BUZ80	£1.35	MJE13004	£1.00	STK4026II	£4 80	STK5323	£4.00	STK79917	£4.00	STRD5095A	£6 00
28887 CT 97 BUSSBAX LT 35 BUZSBAX LT 35 BUZS						£2 00			STK4036V	00 83	STK5325	£3.00	STK8250	£5.00	STRD5541	£3 00
28889														£4.00		£3 00
28882 D3 8 UJ456 T 10 D UJ2505 T 10 D M 51531 £ 400 STACAGA	258824	£0 60	BU1508DX	£1.05												£4 00
28988 F. 0. 30   \$102000   f. 1. 30   \$1020000   f. 1. 30   \$102000   f. 1. 30   \$102000   f. 1. 30   \$1020000   f. 1. 30   \$102000   f. 1. 30   \$102000   f. 1. 30   \$1020000   f. 1. 30   \$102000   f. 1. 30   \$102000   f. 1. 30   \$1020000   f. 1. 30   \$102000   f. 1. 30   f. 300000   f. 30   \$102000   f. 30   \$1020000   f. 30   \$10200000   f. 30   \$1020000   f. 30   \$1020000   f. 30   \$1020000   f.	2SB892	£0 25	BU184	£1 00	BUZ905	.£10 00	MJE15031	.£4 00								
Section   Col.   Sect	2SB986	£0 30	BU208D	£1.30	BUZ906	£16 00	MJE18004	£1.25	STK4050 II	£16	STK5337	£2 00	STR1195	£3.50	STRD6801	£2 50
Secciones   Col. 5   Buyzones   Col. 5   Buy	2SC1740	£0 10	BU2506DF	£0 90	BUZ90AF	£2 80	MJE18008	£1 50	STK405-040	£6 50	STK5342	. £1 00	STR1229	£3.25	STRF5654	26 00
2007   2007	2SC1846	£0.35	BU2508A	£1 00	BUZ93	. £1 50	MJE253	£0 85	STK405-070A	00 83	STK5352	£2 50	STR15006	£4 00	STRF6523	£7 00
2007-09-10-10-10-10-10-10-10-10-10-10-10-10-10-	2SC2023	£0 70	BU2508AX	£1 30	IRF130	£4.75	MJE350	08 03.	STK4050V	£15 00	STK5361	£3.75	STR17006	£5.00	STRF6535	£6 50
28C2249 D 04 S BUZSZORF E 170 I BPZ50 E 5.75 MJF 1920 E 175 S TACMOS E 69.0 S TRS373 E 2.2 D STREODIS E 1.00 S TRF6665 E 8.0 D S 28C2299 D 04 D BUZSZORF E 170 I BPZ50 E 5.0 D MJF 1920 E 5.0 D M	2SC2078	£0 95	BU2508DF	£1.20	IRF230	.£5 50	MJF18004	£1 75	STK405-120	£11 00	STK5364	£1 50	STR20012	23.00	STRF6653	£7 00
28C2299 E 04 0 BUSZSZOF			BU2520AF	£1 70	IRF250	£3 75	MJF18008	£1 75	STK4065	£6 50	STK5373	£2 20	STR20015	£3.00	STRF6655	£4 50
28C2334												£5 00	STR2012	£2.60	STRF6707	00 83
2822322														£3.50		£5 00
28C2597 fp 60 BUZ252AF	2SC2362	10	BU2522AX	£1.50												
25C2821   C.0.36   BU25250   C.2.46   IRF530   C.0.75   PANBOF P. C.2.00   STK441-210   C.10.00   STK5446   C.3.00   STR30120   C.2.50   STR80123   C.2.50   STR30120   C.2.50   STR80123   C.2.50   STR8012	2SC2546	£0 10	BU2525AF	£2.20	IRF450	£6.50	P3NA60	£1 50	STK4111	£3 00	STK5441	£2.60	STR2124			
25C2823	2SC2621	£0.30	BU2525AX	£1 90	IRF520	£0 75	P4NB80	£2.50	STK411-210	£10 00	STK5446	£3 50	STR30115	£2 75	STRM6511	£7 50
2SC2288	2SC2632	£0 35	BU2525DF	£1 75	IRF540	£1.00	P4NB90FP	£4 00	STK411-230	£12 00	STK5461	£3.00	STR30123	£3.50	STRM6545	£5 00
2SC2921 £250 BUZ5Z70X £2 00 BF610 £0 P5NB80P £2 00 STK4121 £4 80 STK5467 £4.00 STR3113 £2 25 STRM6559 £3.00 STK412-150 £18.00 STK5467 £4.00 STR3113 £2 25 STRM6559 £3.00 STK412-150 £18.00 STK5467 £4.00 STR5404 £3.00 STK5467 £4.00 STR5404 £3.00 STK5470 £1.00 STK5470 £1.	2SC2688	£0 15	BU2527AX	£2.50	IRF5740	£3 00	P4NC60FP	£2 00	STK412-010	£12 00	STK5464	£2.50	STR30130	£2.50	STRM6547	£4 50
SC20988	2SC2921	£2 50	BU2527DX	£2 00	IRF610	£0 80	P5NB80	£2 50	STK4121	. £4 80	STK5467	£4.00	STR3113	£2 25	STRM6559	£3 00
SCG1982	2SC2988	21 00	BU2708AF	£2.00	IRF620	£1 00	P6N60	. £2 00	STK412-170	. £18 00	STK5471	£5 00	STR3123	£4 00	STRS5041	£3.00
2SG3298	2SC3182	£1 20	BU2708DF	. £2 00	IRF630S	£2.00	P7NB60FP	£2 00	STK4130 II	. £5.00	STK5474	£2 50	STR3126	£3.50	STRS5141	£3.00
SC32325	2SC3198 2SC3203	£0 30 £0 25	BU2708DX BU2720AX	£2.00	IRF840	£1 50	P9NB60FP	£4 00	STK4132 II	00 83	STK5477	£4.00	STR3135	£2.50	STRS5241	£5 50
SC3284	2SC3225	0 50	BU2720DF	£2 00	IRF644	£2.00	S2000A	£1.75	STK4133 II	£7 50	STK5478	£1 75	STR3212	£2.75	STRS5641	26 00
2SC3303	2SC3264	. 23 90	BU2722AF	£3 30	IRF710	£1 50	S2000AF	09.03	STK4141 II	£4 20	STK5481	£3.00	STR3215	£2.75	STRS5706	£6.00
2SC3423   £0 60   BU2727AF   £2 00   IRF740F   £3.00   S2530A   £1 50   STK4150   £8 50   STK5488   £3 50   STR380   £3.50   STR385   £3.50	2SC3303	£0 20	BU2725DF	£2 00	IRF730	£1.25	S2055A	£1.75	STK4142	£5 30	STK5483	£3.00	STR370	£2 50	STRS5717	23 00
2SC3566	2SC3423	£0 60	BU2727AF	£2.00	IRF740F	£3.00	S2055N	£1 50	STK4150 II	£8 50	STK5488	£3 50	STR380	£3.50	STRS5841	£5 50
2SC3688   £2 00   BLJ406D	2SC3506	£1 00	BU326A	£0.75	IRF830	£0 85	STA301A	£2 00	STK4151V	£10 00	STK563	£3.00	STR383	£3 10	STRS6301	00
2SC3855 £ 0.05 BU408 £ 0.05 [RF9230 £ 1.00] STA403A £ 2.70 STK4161 £ 8.50 STK5730 £ 2.50 STR41090A £ 6.50 STR5850.9 £ 6.00 STS4350 £ 2.00 STR41090 £ 0.00 STA403A £ 2.70 STK4161 £ 8.50 STK583 £ 3.20 STR41090 £ 0.00 STR4161 £ 0.00 STK4161 £ 0.00 STK4161 £ 0.00 STK5850 £ 0.00 STK4161 £ 0.00 STK5850 £ 0.00 STK4161 £ 0.00 STK5850 £ 0.00 STK4161 £ 0.00 ST	2SC3688	£2 00	BU406D	20 85	IRF840	20 85	STA401A	£2 20	STK4152	£6 50	STK5720	£2.50	STR40090	£3.50	STRS6307	£3.50
2SC3856 £0.60 BL408D £0.75 IRF9510 £1.50 STA434A £2.70 STK4161V £8.50 STK583 £3.20 STR41090 £3.30 STR56525 £12.00 SZC3856 £0.60 BL408D £0.75 IRF9510 £1.50 STA441C £2.20 STK4162 £5.50 STK6318 £3.00 STR4121 £3.15 STR56545 £4.50 SZC3953 £0.20 BL415A £1.70 IRF9520 £1.50 STA471A £2.20 STK4164 II £11.75 STK6324B £3.80 STR4211 £3.15 STR56545 £4.50 SZC4123 £11.00 BL415B £1.70 IRF9530 £1.55 STA471A £2.20 STK4171 £6.50 STK6327 £4.00 STR43111 £4.00 STR56705 £5.00 SZC4123 £1.10 BL415B £1.70 IRF9530 £1.25 STA471A £2.20 STK417-1.20 £10.00 STK6328 £2.80 STR444 £9.50 STR56705 £6.00 SZC4124 £1.10 BL426A £0.70 IRF9531 £2.00 STA901M £2.80 STK417-1.30 £15.00 STK6431 £3.80 STR444 £9.50 STR56707 £6.00 SZC4137 £0.40 BL4508AF £2.00 IRF9540 £1.75 STK0025 £4.20 STK417-1.20 £0.80 STK6670 £4.00 STK6471 £3.50 STR56707 £6.00 SZC4128 £0.60 BL4505 £9.00 IRF9540 £0.00 STK0040 £5.20 STK417 £6.80 STK6722 £5.50 STR4411 £3.50 STR56708 £5.75 SZC4138 £0.60 BL4505 £9.90 IRF9640 £0.95 STK0040 £5.20 STK4181 £6.80 STK6722 £5.50 STR4415 £4.75 STR56709 £5.00 SZC4429 £2.75 BL4505 £0.90 IRF9620 £0.85 STK0040 £5.20 STK4181 £9.90 STK68732 £5.00 STR442 £9.00 STR275152 £1.00 SZC4793 £0.60 BL4506 £1.00 IRF9630 £1.30 STK0050 £8.00 STK4181 £9.90 STK68732 £3.60 STR4451 £4.00 STR2752 £6.50 STR275152 £1.00 SZC44793 £0.65 BL4506 £1.00 IRF9640 £2.30 STK0050 £8.00 STK4181 £9.00 STK6932 £3.60 STR4511 £4.00 STR2752 £6.50 STR275152 £1.00 SZC44793 £0.65 BL4506 £1.00 IRF9620 £1.30 STK0050 £8.00 STK4191 £9.00 STK6932 £3.60 STR4511 £4.00 STR2752 £6.50 STR275152 £1.00 SZC44793 £0.65 BL4506 £1.00 IRF9640 £2.30 STK0050 £6.00 STK4191 £1.00 STK6982 £3.00 STR4511 £4.00 STV21028 £5.00 SZC44794 £2.50 BL4508AF £0.60 IRF8620 £1.10 IRF9640 £2.30 STK010 II £1.20 STK4191-30 £1.50 STK6982 £3.00 STR4551 £4.00 STV21028 £5.00 SZC44794 £2.50 BL4508AF £0.60 IRF8620 £1.10 STK010 II £1.20 STK4191-30 £1.50 STK6982 £3.00 STR4551 £4.00 STV21028 £5.00 STV212028 £5.00 STK4191 £2.00 STK6191-30 E1.50 STK	2SC3851	00 13	BU407D	£0.75	IRF9140	£10.00	STA403A	£2 70	STK4161	£6 50	STK5730	£2.50	STR4090A	26.50	STRS6309	00 03
SC3940	2SC3856	£0 25 £0 60	BU408D	£0.75	IRF9510	£4 00 £1 50		£2 20		£5,50	STK6316	£3.00	STR4142	£4.50	STRS6533	£4 00
2SC4123   E1 10   BL415B   E1 70   IRF9530   E1 25   STA8012   E2 70   STK417-120A   E1 0.0   STK6328A   E2 80   STR440   E3 0.0   STR56706   E8.00   SSC4124   E1 10   BL426A   E0 70   IRF9531   E2 0.0   IRF9541   E2 0.0   STK417-130   E1 5.00   STK6471   E3 80   STR4411   E3 5.0   STR56706   E8.00   SSC4138   E0.75   BL4525AX   E3 0.0   IRF9541   E2 0.0   IRF9541   E2 0.0   STK039   E8 0.0   STK4171V   E8 0.0   STK6672   E5 5.0   STR44111   E3 5.0   STR56708   E5 75   STR56708   E	2SC3940	040	BU409	£0 85	IRF9511	£1.50	STA451C	£2 80	STK4164 II	£11.75	STK6324B	£3 80	STR4211	£3.15	STR\$6545	£4 50
2SC4137   £0 40   BL450BAF   £2 00   IRF9540   £1 75   STK0025   £4 20   STK4171V   £6 80   STK6670   £4 00   STK414111   £3 50   STR56708   £5.75	2SC4123	110	BU415B	£1 70	IRF9530	£1 25	STA8012	£2 70	STK417-120A	£10 00	STK6328A	£2 80	STR440	00.83	STRS6706	00.83
2SC4429	2SC4137		BU4508AF	£2.00	IRF9540	£175	STK0025	£4 20	STK4171V	83	STK6607	£4.00	STR44111	£3 50	STRS6708	£5.75
2SC4793 £0.65 BU506 £1.00 IRF9622 £2.00 STK0505 £8.00 STK4182 II £9.00 STK8875 £3.50 STR4511 £8.00 STK2752 £6.50 STK493 £3.60 STK4932 £3.60 STK45111 £4.00 STK0042A £6.80 STK2752 £6.50 STK4191 X £14.00 STK6962 £3.60 STK45111 £4.00 STK0540 £9.00 STK05540 STK05540 £9.00 STK05540 £9.0	2SC4278	08.03	BU505	£0 90	IRF9610	£0 95	STK0040	£5 20	STK4181	£6 80	STK6732	£5 00	STR442	29.00	STRZ1502	£11.00
2SC4924 £2.50 BU506DF £1.00 IRF9640 £2.30 STK0080 £6.00 STK4191 X £14.00 STK6962 £2.75 STR4512 £4.00 STV0056A £9.00 2SC5027 £1.00 BU508AF £0.60 IRF9C20 £1.10 STK0100 II £12.00 STK419-130 £15.00 STK6972 £1.80 STR452 £4.00 STV2102B £5.00 2SC5143 £2.00 BU508AP £0.60 IRF9C30 £1.20 STK0100 II £1.20 STK419-140 £16.00 STK6981B £3.50 STR453 £4.00 STV2110B £5.00 2SC5197 £2.00 BU508AXI £0.90 IRF9C30 £2.10 STK020 £1.10 STK020 £1.00 STK619-150 £10.00 STK6982 £3.00 STR454 £3.00 STV2112B £8.50	2SC4758	600	BU505DF	£0 90	IRF9622	£2.00	STK0050	83	STK4182 II	00 63	STK6875	£3.50	STR451	00.83	STRZ2752	£6.50
2SC5143£2 00 BU508APH£0 60 RFBC30£1.20 STK015£4 40 STK419-140£16 00 STK6981B£3 50 STR453£4.00 STV2110B£5 00 2SC5197£2.00 BU508AXI£0 90 RFBC40£2.10 STK020£11 00 STK419-150£10 00 STK6982£3.00 STR454£3.00 STV2112B£8 50	2SC4924	£2 50	BU506DF	£1.00	IRF9640	£2 30	STK0080	60 00	STK4191 X	.£14 00	STK6962	£2.75	STR4512	£4.00	STV0056A	£9.00
2SC5197£2.00 BU508AXI£0.90 IRFBC40£2.10 STK020£11 00 STK419-150£10 00 STK6982£3.00 STR454£3.00 STR454£3.00 STR454	2SC5143	22 00	BU508APH	£0.60	IRFBC30	£1.20	STK0100 II STK015	£12 00 £4 40	STK419-130 STK419-140	£16 00	STK6981B	£3 50	STR453	£4.00	STV2110B	£5.00 £5.00
	2SC5197	£2.00	BU508AXI	20 90	IRFBC40	£2.10	STK020 .	. £11 00	STK419-150	£10 00	STK6982	23	STR454	£3.00	STV2112B	£8 50

# Grandata Ltd

distributor of electronic components

Part No.	Price	Part No.	Price	Part No.	Price	Part No.	Price	Part No.	Price	Part No.	Price	Part No.	Price	Part No.	Price
STV2118B	£7 00	TA8424F .	. £1 50		£1 00	TDA3566A	£3 00	TDA4665	£1 00	TDA7266	£1 80	TDA8179S	£7 50	TDA8843	£15 00
STV2145	£3 00	TA8427K	£2 00	TDA2009	£1 00	TDA3567	£1 50	TDA4670	£2 50	TDA7269	£5 00	TDA8180	£6.00	TDA8844	£10 00
STV2151A	£10 00	TA8428K	£3 50	TDA2010	£0 75	TDA3569	£3 00	TDA4671	£1 80	TDA7269A .	£2 75	TDA8190	£1.45	TDA9102C	£1 50
STV2155	£12 00	TA8432	£2 00	TDA2020	£0 70	TDA3570	£1 50	TDA4680 .	£2 20	TDA7293V	£5 50	TDA8205	£4 00	TDA9103	£1 70
STV2246	£6 00 £7 00	TA8432K	£0 80	TDA2030	£0 80	TDA3576B	£10 50	TDA4681	£1 75	TDA7294V	£5 50	TDA8212	£1.50	TDA9105	£3 00
STV2246C	£7 00	TA8445K TA8449P	£1 00	TDA2030H	£1 00	TDA3650	£6 75	TDA4685	£1 80	TDA7295	£4.00	TDA8214B	£10,50	TDA9109	£10 00
STV2248	£7 00	TA8605N	.£3 50	TDA2040	£1 40	TDA3651	£2 00	TDA4686 .	£5 00	TDA7296	£5 00	TDA8215B	£2.25	TDA9141	£6 25
STV5109	£4 50	TA8606N	£1 70 £3 50	TDA2048 TDA2050V.	£3 25	TDA3651A	. £3 50	TDA4687	£5 00	TDA7297	£3 50	TDA8215H	£3 00	TDA9143	£2 00
STV5112	£3 00	TA8607P	£1 80	TDA2050V.	£2 00	TDA3652	£1 50	TDA4700A .	£4 00	TDA7300.	£5 50	TDA8217	£2 25	TDA9144	£12 00
STV5180D	£3 25	TA8611AN	£1 00	TDA2052V	£2.00	TDA3652TX10 TDA3653	£3 00	TDA4710H	£4 50	TDA7302	£4 50	TDA8303	£1 25	TDA9151	£11 00
STV5730A	£10 00	TA8701AN	£1 40	TDA2054M	. £0 80	TDA3653B	£1 50:	TDA4714C	£3 50	TDA7310	83	TDA8304	£4 00	TDA9160A	£9 50
STV6400	£4 80	TA8718N	£4 00	TDA2107	£0.50	TDA3653C	£0 85	TDA4718C		TDA7312.	£4 50	TDA8305	£2.00	TDA9162	£11 00
STV7778S	£5 50	TA8720	£1 20	TDA2140	£5 20	TDA3653CQ	£1 50	TDA4725	£6 80 £7 50	TDA7313	£1 50	TDA8305A	£2 00	TDA9170	£7 00
STV8223B	£2.75	TA8721SN	£2 00	TDA2148	£0 50	TDA3654	£1 50	TDA4780	27 30	TDA7330A	£2 00	TDA8310	£6,00	TDA9176	£6 50
STV8224A	£4 00	TA8725AN	£7 00	TDA2170	00 83.	TDA3654Q	£1 50	TDA4800.	£3 00	TDA7340	£8.00	TDA8350Q	£2.75	TDA9177	00 83
STV8225	£2 75	TA8739P	£3 50	TDA2501	£1.80	TDA3724	£1 50	TDA4810	£2 70	TDA7350	£1 50	TDA8354Q	£2 75		£2 00
STV9306.	£3 00	TA8808BN	.28 00	TDA2506T	£8 00	TDA3725	£3 00	TDA4850	£2 00	TDA7359	23 00	TDA8356	£2.00	TDA9302HTDA9350	00 13
STV9379	£2 80	TA8859CP	£4 00	TDA2507	£2 50	TDA3730	£2 00	TDA4851	£1 70	TDA7360	£1 50	TDA8360N3	£8.00	TDA9350	£14.00
STV9379A	£2 80	TA8867AN	£3 50	TDA2510	£4 50	TDA3740	£2 60	TDA4852	£3 25	TDA7362	£4 50	TDA8361AN3	£8 00	TDA9353	£14 00
STV9379F	£4 50	TDA1170N	£0 85	TDA2520-1	£9 00	TDA3750	£4 00	TDA4854	£3 50	TDA7365	£1.50	TDA8361N3	69 00	TDA9403	£0 80
STV9379FA	£4 25	TDA1170N SGS	£4 00	TDA2521	£6 00	TDA3770	£7 75	TDA4855	£2 60	TDA7370V	£1 30	TDA8362AN	£12.00	TDA9500	£7.50
STV9422P	£6 50	TDA1170N TFK	£3 50	TDA2522	. £3 00	TDA3771	£2.40	TDA4856	£3 00	TDA7372A .	£4 50	TDA8362AN3	£7 50	TDA9503	£7 00
SV12004C .	£43 00	TDA1420	8 00	TDA2523	. £8 50	TDA3803A	£3.40	TDA4858	£3 50	TDA7374V	.£3 50	TDA8362BN3	£8.50	TDA9513	£1 50
SVI3101D	£34 00	TDA1470	£12 00	TDA2525	£4 50	TDA4400	£1 10	TDA4860	£1 00	TDA7375V	£5.25	TDA8362N3	£12 00	TDA9610H	£5 50
SVI3102D	£36 00	TDA1514A	£12 00	TDA2530	£1 70	TDA4420	.£0.75	TDA4861	£1 80	TDA7376B	£10 00	TDA8362N4	£9 00	TDA9614H	£8 00
SVI3205B	£31 00	TDA1547 TDA1552Q	£2 50 £3 50	TDA2548	£0.75	TDA4421	£2 00	TDA4866	£1 25	TDA7377	£4.50	TDA8362N5	£12 00	TEA1060	£2 25
TA8201AK	£1 20	TDA1553AQ	£3 25	TDA2549	£1 10	TDA4422	£2 00	TDA4880	£4 50	TDA7381	£11 00	TDA8366N2 .	£15.00	TEA1061	£0 80
TA8202	£2 50	TDA1553CQ	£3 00	TDA2560Q	£1.00	TDA4427 TDA4429T	£3 00 £20 00	TDA4918A	£17 00	TDA7384A	£8 00		£11 50	TEA1062	£0 55
TA8202K	£2 50	TDA1554Q	£3 00	TDA2574V	£3,50	TDA4431	£20 00	TDA4930	£5.00	TDA7385	£10 00	TDA8370	£5 50	TEA1062A	£3 00
TA8205AH	£1 20	TDA1555Q	£2 00	TDA2576A	£9.00	TDA4474	£1 60	TDA4935	£1 50	TDA7366	£11 00	TDA8372A .	£16.50	TEA1064	£1 10
TA8207K	£1 75	TDA1556Q	£3 25	TDA2577A	£2.00	TDA4480	£3 00	TDA4940 TDA4941	£1 00 £0 60	TDA7391	£4 25	TDA8374	.£10 00	TEA1064A	£1 30
TA8208H	£1 20	TDA1557Q	£3 00	TDA2578A	£2 50	TDA4481	£0 80	TDA4942	£1 10	TDA7393	£10 00	TDA8375A TDA8380A	£12 50	TEA1067	£1 50
TA8210AH	£1 20	TDA1558Q	£3 00	TDA2579A	£2 10	TDA4482	£11 00	TDA4950	£1 00	TDA7396	£2 50	TDA8390A	£1,00 £3.00	TEA1068	£3 50
TA8211AH	£2 00	TDA1560Q	£3.50	TDA2652	£48 00	TDA4483	£1 00	TDA4951	£1 00	TDA7429S	£4 25	TDA8390A	£3.00	TEA1080	£1 00
TA8213K .	£4 50	TDA1561Q	£3 50	TDA2653A.	£4 50	TDA4500	£2 30	TDA5010	£3 00	TDA7431	£7 00	TDA8442	£2 00	TEA1087	£0.20
TA8214K	£1 10	TDA1562Q	.£5 50	TDA2710-1	£4 00	TDA4501	£2 80	TDA5400	. £6 00	TDA7439	£4.00	TDA8443	£2.10	TEA1090	£5 00
TA8215	£3 00	TDA1580	£4 25	TDA2820M	£1 00	TDA4502.	£4 00	TDA5500	£4 00	TDA7560	£10 00	TDA8444	£1 00	TEA1091	£3 00
TA8215H	£2 00	TDA1599	£4 00	TDA2822M	£0 30	TDA4502A	£4 00	TDA5610-2	£7 50	TDA8000	.£2 50	TDA8560Q	£4.25	TEA1093	£4.75
TA8215L	£3 00	TDA1670A	£1 40	TDA3190	£1 20	TDA4503	£1 80	TDA5620 .	£2 00	TDA8116	£3 50	TDA8561Q	£5.25	TEA2018A	£1.20
TA8216H	. £3 00	TDA1675	£2 50	TDA3301B	£16 00	TDA4504B	. £8 00	TDA5702	£13 00	TDA8120B	£3 00	TDA8562Q	£5 00	TEA2019	6.00
TA8217P	£0 80	TDA1675A	£2 00	TDA3303	£2 00	TDA4505A	£1 50	TDA5830-2	£11 00	TDA8137	£2 00	TDA8563Q	£4,75	TEA2025B	£0 75
TA8218AH TA8220H	£4 25 £3 50	TDA16833	£2 00	TDA3501	£1 60	TDA4505E	£6 50	TDA6101Q	£1 20	TDA8138	£2.00	TDA8565Q	.£11.00	TEA2026CV	£10.50
TA8221AC	£6 00	TDA16846.	£2 00	TDA3502	£3.00	TDA4510	£2 00	TDA6103Q	£1 00	TDA8138A	£1 30	TDA8566Q	£5 50	TEA2028	£3 25
TA8221AH	£5 00	TDA1701	£10 00 . £7 50	TDA3504	£1 00	TDA4556	£2.00	TDA6106Q	£1 25	TDA8138B	£0 75	TDA8567Q	£4.00	TEA2028B	£3 75
TA8223K	£2 25	TDA1771	£2 00	TDA3507	£4 50	TDA4557	£1 80	TDA6107Q	£3 00	TDA8139.	£0 75	TDA8568Q	.£6.00	TEA2029A	£2.00
TA8225H	£4 75	TDA1870A	£1 40	TDA3521 TDA3560	£7 50	TDA4560	£1 80	TDA6108JF	. £3 00	TDA8140	£6 50	TDA8569Q	8 00	TEA2029C	£8.50
TA8232H	£4 00	TDA1872A	£1 90	TDA3561	£3 00 £1 00	TDA4565 TDA4568	£1 50	TDA6111Q	£2 25	TDA8143	£1 80	TDA8571J	00 03	TEA2031A	£1.25
TA8233H	£3 00	TDA1908A	. £0 80	TDA3561A	. 21 00	TDA4580	£2 50	TDA6120Q	£5 50	TDA8145	£1 20	TDA8579	£1.50	TEA2037	£1.25
TA8238K	£2 00	TDA1910	£0 50	TDA3561B	£1 30	TDA4600	£10.00	TDA6160-2S	£2 25	TDA8146	.£1 20	TDA8702	£1.50	TEA2037A	£1 25
TA8248K	£2 00	TDA1940	£1 00	TDA3562	£2 80	TDA460011	£1 60	TDA6160-25	£2 50	TDA8153 TDA8170	£10 00	TDA8703	£5.00	TIPL760A	£1.00
TA8251AH	£7 00	TDA1941	£3 00	TDA3562A	£2 60	TDA4601	£1 20	TDA7052	£2 50	TDA8170	£2 30	TDA8708	£3.00	TIPL761A	£2.50
TA8255AH	£4 00	TDA2003	£0 65	TDA3563	£2 60	TDA4601D	£0 65	TDA7262	£3 25	TDA8171	£2 30	TDA8808T	£1 20	TIPL762A	£2.00
TA8256H	£4 50	TDA2004	. £0 70	TDA3563A	£4 00	TDA4605	£1 90	TDA7263	£3 50	TDA8173	£1 00	TDA88081	£1 20	TIPL763	£2.00
TA8403K	£1 15	TDA2005	£0 50	TDA3564	£2 80	TDA4610	£2.40	TDA7263M	£4.00	TDA8174AW	£2 00	TDA8840	£7 00	TIPL/63A	
TA8410K	£2 00	TDA2006	£0 50	TDA3565	£2 20	TDA4650	£3.00	TDA7264	£2 50	TDA8177	£3 00	TDA8841	£7 00	HELENALW	£0.80
TA8410P	£0 80	TDA2007.	£1 20	TDA3566	£15 00	TDA4651	£8 00	TDA7265	£5 00	TDA8177F	£3 50	TDA8842	£7 00		
							20.00		2000		. 2550	1 D/10042	E/ UU		

Please note that this a very small selection of the transistors and IC's that we stock.

We stock a full range of Japanese Transistors 25A,25B, 25G,25D,25J,25K series , Diodes , GMOS , TTL Logic ICs , Computer ICs , Zenor Diodes...etc

#### Semiconductor Cross Reference CD Rom



This CD ROM database covers 115,000 different devices (transistors, diodes, thyristors and ICs) including the salient data, manufacturers and - where possible - appropriate replacement types.

In addition to pin assignments of all discrete semiconductors this CC-ROM version contains the pin assignments for all standard CMOS 4000/7400, TTL 7400 circuits, many operational amplifiers and some Audio- and Video IC's.

The program permits searching and selecting according to type designations, kind or casing. The extensive help system and high-definition function keys make the program easy to use for anybody.

#### System requirements

PC Pentium generation with min. 16MB main memory as well as Windows 3.1/95/98/NT/2000/XP and a CD-ROM-Drive.

Multilingual: German, English, French, Spanish

#### Order Code : VRTCDROM Price : £ 35.00 + vat



Jaeger 2004 Semiconductor Comparison Book

This pocket sized (A5) comes with 795 pages of vital references on 43,000 different types of semiconductors.

It lists alternatives, descriptions and base connections.
Plus 25,500 types cross referenced to Jaeger alternatives.

Order Code: BOOK04 Price: £ 23.00 - No VAT
(Plus £ 2.00 + vat Postage)

K.P. House, Unit 15, Pop In Commercial Centre, Southway, Wembley, Middlesex. HA9 OHB England
Tel: (020) 8900 2329 Fax: (020) 3903 6126 Email: sales@grandata.co.uk

# Grandata Ltd

distributor of electronic components

ake Model	KUT TYPE	CODE	MAKE KIT TYPE & MODEL	GODE	DIAKE I	KIT TYPE	CODE		PSU .	
	ALBA		GRUNDIG		MANTERNA	BISHI	48	59FW53H	PSU & EV	NMODKI` وورا
		CANAVAKIT						& Model		991
52T 27T		ONWAKIT	CUC 2059PSU			TDA 8178S TDA 8178S		G #19030		
	PSU	ONWAKIT				PSU		SH	ARP	Mannad
	PSU		CUC 7350	SKUNDIGKITT	MD SERIES	P30			PSU .	
	PSU	1	(BUZ90)PSU	PRINDICKITA	ME		\n		PSU .	
	PSU		CUC 7301/3	SKUNDIGKITZ					PSU .	
	PSU		(MJF18004)PSU	SBLINDIGKIT3		PSU			PSU & DOI	
	STANDBY		(MSF 18004)	SKONDIGKITS		PSU			PSU & E\	
	STANDBY		HINARI	,	C28F41FXN	PSU	NIKKAIKITT		PSU & DOI	
	STANDBY				70/4	VIA GOVIII		1	PSU & E	
	PSU		HIT14RCPSU	ONWAKIT		nasoni		76FW53H	PSU & DOI	BY MODKI
	PSU		00.00	_		TDA 8175	No.	76FW53H	PSU & E	WMODKI
	PSU		JVC			VERT OUTPUT		76FW54H	PSU & DOI	BY MODKI
52T	PSU	ONWAKIT	AV29SX1EKFIELD O/F		TC28XD60			76FW54H	PSU & E	WMODKI
99TX	STANDBY .	MODKIT37	AV29SX1ENFIELD O/F	1		VERT OUTPUT		DA-100 CHA	SSISPSU & E	WMODKI
V17	STANDBY .	MODKIT37	AV29SX1EN1FIELD O/F	1	TX29XD70					
TV501	PSU	ONWAKIT	AV29SX1PFFIELD O/F		TX-W26D3	VERT OUTPUT	PANKI12		SONY	•
	PSU		AV29TSIE1FIELD O/F		_			SLV715HB	VCR - PS	
	PSU		C14E1EKPSU			MILIPS		5	VCR - PS	
	PSU	- 1	C14T1EKPSU			PSU	1			
TV485	PSU	ONWAKIT	C21ET1EKPSU			PSU		9	THOMS (	DM
			CS21M3EKPSU	ONWAKIT		PS <mark>U</mark>				
	ARAI		20.0000	_						
T1417	PSU	ONWAKIT	matsu.						PSU .	
[2159U	PSU	ONWAKIT	1455PSU						PSU . SISTDA 8178	
	PSU		1496R/T (H3N90)PSU						SISFRAME	
	PSU		1496R/T (BUZ90)PSU	MODKIT44					SISTDA 8178	
			1498PSU						SISFRAME	
DBC	GAVTATO	บทล	2086PSU						SISEAST/WE	
	PSU		2096R/T (H3N90)PSU		11-				SISPSU	
	STANDBY		2096R/T (BUZ90)PSU						VD)PSU	
0000			2098PSU			SOPS		M .	PSU .	
@6	DLDSTA	VP	21V1N (BUZ90)PSU					R4000	PSU .	ТНОМК
	FRAME		21V1T(MJF18004)PSU			SSOPS SOPS			SSISEAST/WE	
	FRAME		TVR180R/208STANDBY			SOPS				
	FRAME		TVR185TSTANDBY	MODKIT39		SOPS		1	veste	r_
	FRAME	3	98955689	annn		SOPS		11AK31 CHA	SSISPSU	
	FRAME		MITSUBIS			SSOPS				
	FRAME		AV1 SERIESPSU			SOPS				
200721			CT1M5BPSU			SOPS		1		
<b>6</b> 0	DODMAR	MQ.	CT21M5BTPSU			SOPS				
	PSU		CT25M5BTPSU CT21A2STXTDA 8178			SOPS				
	PSU		CT21A2STXPSU		LSM VIDEO	SOPS	PHILKIT7		3/1/60	
	PSU		CT21A3STXTDA 8178			SPSU			421	k .
	PSU	_	CT21AV1BSPSU		ll .					10
	PSU		CT25A2STX TDA 8178		S/	MSUNG	3		The same of	4
50T	PSU	ONWAKIT	CT25A3STXTDA 8178		C15944	FRAME	SAMKIT2	/=	hoer	7
55TS	PSU	ONWAKIT	CT25A4STXTDA 8178		CI6844	FRAME	SAMKIT2	45	3 2 2 2	
	PSU		CT25A6STXTDA 8178		VIK310	PSUSA	MSUNGKIT	Elect	ronic Upgra	ade Kits
29T	PSU	ONWAKIT	CT25AV1BPSU		VIK320	PSUSA	MSUNGKIT			
29TA	PSU	<mark>O</mark> NWAKIT	CT25AV1BSPSU			PSUSA		1,17	श्रंट स्रा	na let
	PSU		CT25AV1BDPSU			PSUSA				
	FRAME		CT25AV1BDSPSU	MITSK T3		PSUSA		0	ह रार्धे है	ゼリリ こ
	LINE		CT28AV1BPSU	MITSKIT3	WINNER 1	PSUSA	MSUNGKIT			
	PSU		CT28AX1BDPSU	MITSKIT3					द्रशाहर	
16	VIDEO	GOODKIT1	CT28AV1BDSPSU	<mark>MITSKIT</mark> 3	8	SHARP		200	st situe	4001
_			CT29AS1TDA 8178		51CS03H					ديد حر د
	RUNDI		CT29A4TDA 8178			<mark>PSU</mark>			हरिरो	
	PSU		CT29A6TDA 8178	_	56FW53H					
	PSU		CT29B2TDA 8178			PSU				
UC 2058	PSU	MODKIT48	CT29B3TDA 8178	SMITSKIT2	59CS05H	PSU	SHARPKIT2			
തുതുത്ത് കു	ADG.	DOTAG	ADDED CORE	DOLOG		5000	Denez	OP BED	CARP.	DOM:
rder c	UUE	Price	order code	Price	order co	300	Price	ORDER	SOUR	PRIC
OODKIT1	**************	£ 11.00	MODKIT39	£ 8.50	NIKKAIKIT	1	£ 12.00	PHILKIT!	9	£ 7
	(IT1		MODKIT40						10	
	(IT2		MODKIT41						CVIT	
	(IT3		MODKIT44						GKIT IT1	
			MODKIT44						IT2	
			MODKIT46						IT3	
			MODKIT47						Г1	
ODKIT30	)	£ 10.00	MODKIT48	00.8 3	PHILKIT5 .		£ 5.75	THOMKI	T2	£ 12
	**************		MODKIT49					THOMKI		
								I HOWKI	14	£ 4
ODKIT36	***************************************	£ 5.00	MODKIT50	£ 18.00	PHILKIT7 .	*****************	£ 7.60 £ 4.25		τ4	

# Konig Replacement Remote Controls

# Grandata L

Part No.	Code	Part No.	Code	Part No.	Code	Part No.	Code	Part No.	Code	Part No.	Code
AKAI		FERGUSONcom	ntinued	HITACHIcontinu	had	PANASONICcom	tinund	SHARPcontinu		TOSUNDA	
CT2582E		C59NX	IR9639	CL2156TAN	IR9983	TC1785UR	IR9826	DV25073S	IR9711	IOSHIBAc.	IR9852
CT2585 CT2885	IR9700	C68NX	IR9639 IR963	CL24W1TAN CL2556TAN	IR9983 IR9983	TC2185DR\$	IR9826	DV25081S DV25083S	. IR9711	1440TBT	IR985
CT2885E	IR9700	ID59F	IR9639	CL2586TAN	IR9983	TC2185IR. TC21R1C TC21R1U	IR9826	DV28037S	IR9711	1440TBT 1450RB 1450RD 1480RB	IR9852
RC556	IR9397	D59N	IR9639	CL2856TAN	IR9983 IR9983	TC21R1U TC21S1R	IR9826 IR9834	DV28071S DV28081S	IR9711 IR9711	1480RB 1480RBT	IR995:
RC85	IR9700	D78N E51N	JR9639 JR9639	CL28W1TAN CL28WD2TAN	IR9983	TCC23PFR	IR9826	DV28083S	.IR9711	1480RBW	
AMSTRA		E59R8	IR9639	CL32WD2TAN	IR9983 IR9983	TNQ1410 TNQ8E0421	IR9826 IR9826	DV3750S DV3760S	IR9788 IR9788	1480TB	
SRD550 SRX510	IR9386	RCU1734	IR9584 .IR9584	CLE871A	IR9602 IR9602	TNQ8E0422	. IR9826 IR982€	DV5160S	IR9788	1480TBW	IR9953
AE6001	IR9352	RCU1785	IR9594	CLE874A	.IR9602	TNQ8E0430	IR982	DV5403S DV5432S	IR9711	1480TBY 1480TBZ	IR9953
B&O		RCU1789	IR9594	CLE874B CLE876	IR9602 IR9476	TNQ8E0432 TNQ8E0435	IR9825 IR9836	DV5465S DV5470S	IR9711 . IR9711	1510RBT	IR9962
Beolink 100	IR9843	RH885 RHT01 RHT10	IR9325	CLE876C	IR9477	TNQ8E0436	IR9836	DV5935H	IR9711	1510RT	IR9962
BEKO	1	RHT10	IR9259 IR9639	CLE876D	IR9477 IR9477	TNQ8E0441	100024	DV6301S	100744	155R9B	IR9962
RC51321	IR9398 IR9398	RHT30	IR925	CLE902A	IR9677 IR9677	TX14S1T	IR9834	DV6311S	IR9711	155R9BW	IR9962
RC61331	IR9398	T49N	IR9639	CLE903A	.IR9677	TX21S1T	IR9834 IR9834	DV6311S DV6311S DV6332S DV6336S DV7001S	IR9711	155R9BZ	IR9962
BLAUPUNI	KT	T51F	IR9639	CLE921A	IR9983	TX21S1TC	IR9834 IR9826	DV6336S	IR9711	156R9B	IR9962
8669493	IR9188 IR9503	T59F	IR9639	CLE922A	IR9982	TX25A2C				100110044	IR9962
1570-46	IR9516	T59N	IR9639 . IR9639	CLE922B	IR9982 IR9477	TX25A2CI	IR9836 IR9836	DV7003S DV7011S	IR9711 IR9711	1720RB	IR9962
8627 105 463 8668813000	IR9188 IR9516	T742 T752	IR9584 IR9584	CP2146TA CP2546	.IR9677	TX25W2C	IR9838	DV7024S	IR9711	1732TD	IR9852
1555-46 1563-46		T758	IR9584	CP2546TA	IR9677	TX25W2CI TX28A1D	IR9836 IR9826	DV7032S DV7036S	IR9711	2100RB	
IIB16	IR9504	T789 T78DPL	IR9594 IR9639	CP2556TAN	IR9983 IR9677	TX28A2C TX28A2CI	IR9836 IR9836	SHARPcontinu RRMCG0662PESA	ed IR9487	2100RBT	IR9962
IC16	IR9504			CP2856TA	IR9983	TX28W2	. JR9836	RRMCG0739BM5A	IR9711	2102RBZ	IR9962
ID32	IR9503	105-068 GOLDSTAF	IR9403	CP2856TA CP2856TAN CP2886TAN	IR9983	TX28W2C TX28XDP1C	IR9836 IR9835	RRMCG1014BM5A	IR9711	2121RD	IR9962
IM32 IM55-16	IR9503	105209B 105210A	IR9862 IR9862	CP28WD2TAN CP32WD2TAN	_IR9983	TX29AD1D. TX29W2CI	.IR9835	RRMCG1031BM5A	.IR9788	2140RB	IR9852
IM63-16	. IR9516	105-219J	IR9854	CPT1556	. IR9576	TX33A2C	IR9836 IR9836	RRMCG1036BM5A RRMCG1046BM5A	IR9711	2140TB	
IM63-16 IM70-16 IP32	IR9516 IR9503	105-224V	IR9854 IR9854	CPT1557	IR9576	TX33A2Cl	IR9836	RRMCG1048BM5A RRMCG1050BM5A	IR9788	2145DB	IR9852
IQ16	IR9504	105230A	IR9862	CPT1561	IR9576	RC5002	IR9510		IR9788	2145DD 2150TD	IR9852
TC106	IR9504	105-230C 38T1	IR9854 IR9854	CPT2155 CPT2164	IR9575 . IR9575	RC5140	IR9510	RM604	IR9974	2152DB 2152DD	IR9953
TC110 PIP TC143		CB20E40X	IR9854	CPT2558 .	IR9575	RC5240	IR9510	RM607	IR9974	2155DB	IR9953
TC144	IR940	CBT4902	IR9403	CPT2564		RC5250 RC5260	. IR9510 . IR9510	RM609	IR9974 IR9511	2163DB	IR9953
TC190 TC192	IR9521 IR9529	BT4902E CBT9905	IR940 }	CPT2669	.IR9575 .IR9575	RC5300	.IR9510	RM620 .	IR9511	216R9B	IR9962
TC194	IR9529	VS068K	IR9862	CPT2870	IR9575	RC5350	IR9510 IR9553	RM625 RM630	IR9511 IR9511	216R9B2 2173DB	IR9962
CROWN		GRUNDIG		CST1430	IR9576	RC5420	IR9553	RM631 RM632	IR9511	2180TD	IR9953
RC51331	IR9398	CuC503	IR9614	CST1560	. IR9576	RC5701	IR9434	RM633	. IR9511	2181TB	IR9852 IR9953
RC61331 2190T	IR9398 IR9397	CUC5200 . CUC5301	IR9614 IR9529	CT2116	IR9476 IR9542	RC5801	IR9553 IR9556	RM634 RM635	IR9511 IR9511	219R	
DAEWOO	,	CUC5302.	IR9529			RC5901	IR9556	RM640	IR9321	219R9B2	IR9962
DMQ1414	IR9397	RC212	. IR9614	AV21TS1EN	IR9698	RC5903	IR9556 IR9434	RM641	IR9321 IR9321	2522DB	IR9953 IR9953
DI/Q14A 1 DI/Q20A 1	IR9840 IR9840	RC300 TP500VT	IR9614	AV25TS1EN	IR9698	RC6404	IR9465 IR9465	RM650	IR9336 IR9336	2527DB 2535DB	IR9953
DMQ2195 DMQ2595	IR9840	TP621	IR9299	AV28VM1EN	IR9698	RC6512	. IR9464	RM652	IR9336	2535DD	IR9852 
DMQ2895	IR9840 IR9840	TP661 TOP	IR9562 IR9615	AV29SX1EN	IR9698 IR9698	RC6804	IR9434	RM654 RM656	IR9336 IR9448	2537DD 2545DB	IR9852
FERGUSO	N.	TP663	IR9614	AV32WZ2EN RC8072	.iR9698	RC7141	IR9465	RM657	IR9336	2545DD	IR9852
20H3	IR9594	TP711 .	IR9529	RC8074	. IR9698	RC7507	IR9464 IR9710	RM658	IR9321 IR9321	2550TB 2552DB	IR9953 IR9953
22B5	IR9584 IR9594	TP712 TP715	IR9614 IR9749	RMC530	IR9698	RC7512 RC7535	IR9864 .IR9864	RM670 R v o71	IR9123 IR9123	2552DD	IR9953
2415 2422	IR9584	TP720	IR9614	RMC761	. IR9698	RC8201	IR9434	RM672	IR9123	2555DB	IR9953
2423	IR9584 IR9584	TP760HIFI TP770	IR9614 IR9749	RMC7611E	IR9698 IR9698	RC8205 RC9010	IR9710 IR9434	RM673	IR9123 IR9448	2555DD 2557DB	IR9953
2433	. IR9584 . IR9584	TP771 TP800	IR9749 IR9749	RMC771	IR9698	RC9020	1R9434 1R9434	RM681 RM682	IR9442	2563DB	IR9953
2452	IR9584	TP900	IR9749	RMC793	IR9698	RC9050	IR9556	RM683	IR9442 IR9442	2563DD 2573DB	IR9953
2453 2463	IR9584 IR9584	TRC1 TRC2	IR9715	RMC7931E	.IR9698	RC9057	IR9710 IR9556	RM684 RM685	IR9442 IR9442	2577DB	IR9953 IR9953
2475 26H3	IR9584 : .IR9594	HITACHI		076G047240	100400	RC9070	IR9434	RM686	IR9442	2636B	IR9953
29132	IR9584	2970491	IR9479	076L067240	.IR9490 IR9490	RC9133	IR9710	RM687B RM 687C	IR9448 IR9448	2835DB	IR9852
36K2	1R9594 1R9594	A518780 C1405	IR9142	2076R 2092T	IR9490 IR9490	4AA4U1TO092	IR9459	RM689 RM694	IR9441 IR9452	2852DB 2853DD	IR9953 IR9953
4233 4414	IR9584	C1414	IR9476	NOKIA		JXBA	IR9457	RM698	IR9442	2855DD	IR9953
4415	IR9584	C2057H C2067	IR9142 IR9142	3126 3126F	IR9157	JXCL	IR9530	RM717	IR9448 IR9448	2857DB	IR9953
4423	. IR9584 IR9584	C2067H	.IR9142 IR9476	C1	.IR9161 IR9161	JXFF	IR9457 IR9139	RM816 RM817	IR9441	2863DD	IR9953
51A0	IR9584	C2146TN .	IR9677	C3	.IR9161	JXGE	IR9139	RM820	IR9452	2873DB	IR9953
51A2 51A3	IR9584 IR9584	C2147TN	IR9677 IR9983	C4	IR9161 . IR9569	JXGT	IR9460 IR9460	R 4826 RM828	IR9441 IR9452	2877DB	IR9953
51A4	IR9584 IR9584	C2166TN	IR96 <b>77</b> IR9983	D1 D2	IR9161 IR9161	JXGY	IR9460 IR9460	RM830 RM831	IR9443	3327DB	IR9953
51G2	IR9594	C2186TN	IR9983	E1	IR9161	JXLG	IR9460	RM832	IR9443 IR9443	3339DB	IR9953
61G3 61H3	. IR9594 . IR9594	C2257H	IR9142	E2 EM2	JR9161 JR9700	RC238	IR9974 IR9974	RM833 RM834	IR9451 .IR9452	3377DB	
51H4 51J7	IR9594 IR9594	C2261 C2267H	IR9142	ES5	IR9701 IR9573	RC258	IR9530	RM836	IR9871	3787DB	IR9953
51K3	. IR9594	C2268H	. IR9142	FS11	IR9506	RC305 RC307	IR9974 IR9457	RM837	IR9451 IR9871	40PW8DB	IR9953
5980	IR9584	C2273 C2273H	IR9142 IR9142	FS4/1 FS4/2	IR9573 IR9573	RC308	IR9457 IR9457	RM841 RM842	.1R9452 IR9443	48PJ6DG 55PJ6DB	IR9953
59B3	IR9584 IR9584	C24W1TN C24W511TN	IR9983 IR9983	FS5 FS5/1	IR9506	RC318	. IR9457	RM883	IR9871	56PW8DB	IR9953
59B5	IR9584	C24WS511T	IR9983	FS9	IR9573 . IR9508	RC321 RC612	IR9457	RM886	IR9871	7037DD	IR9852
59D2 59D3	IR9584 IR9584	C2514	IR9476	FS9	IR9573	RC625	IR9457	THOMSON 14G21D570	IR9639	CT6869	IR9953 IR9962
59G2	IR9594	C2546TN	.IR9677	IRC2	IR9157	RC642	IR9530	14GM53	. IR9639	CT9383	IR9962
59G3 59H4	IR9594	C2547TN	IR9677 IR9983	IRM1	IR9535 IR9535	RC645	IR9974	14GM56	.IR9639 .IR9639	CT9387	IR9962
59H5	IR9594	C2566TN	IR9677 IR9983	IRS2	IR9535 IR9535	RC700 RC702	IR9139	21M576	IR9639	CT9399	IR9962
59LS2	IR9639	C2567TN2	IR9983	RCN610	IR9752	RC710	IR9139	21MG51 925TX1 049	IR9639 IR9508	CT9414	IR9962
6223	IR9584 .IR9584	C2586TN	IR9983 .IR9142	RCN620 RCN624	IR9751 IR9757	RC711		RCT2000 RCT3000	IR9259 .IR9831	CT9455	IR9962
66B2	IR9584	C2660	IR9142	SM1	IR9491	S02	IR9460	RCT5000	IR9259	CT9476	IR9962
66H3	IR9584 IR9594	C2846TN .	IR9142	SM2	IR9491	S03	. IR9460	RCT5020 RCT5141S	IR9502 IR9470	CT9480 CT9552	IR9962 IR9962
66H4	IR9594 IR9594	C2847TN C2856TN	IR9677 IR9983	PANASONIC 02280227	.IR9835	37AM12S SHARP	IR9788			CT9626	IR9953
68LS2	.IR9639	C2866TN	.IR9677	91005926	IR9835	51AM12S	.IR9788	1400 TOSHIBA	IR9962	CT9784	IR9953
A10R	IR9259 IR9259	C2886TN	IR9983	EUR50100	IR9826 IR9835	51AT15S	IR9788 IR9788	1400R 1400RB	.IR9962 IR9962	CT9859	
A36R	IR9259	C28W510TN	IR9983	EUR51921	.IR9835	54AT15S	IR9788	1400RBG	IR9962	CT9868	IR9953
B51NX	IR9639 IR9639	CBP1476R CBP1646R	IR9142	IR3592 TC1485DR	IR9826	54CS05SN	IR9711 IR9711	1400RBN	IR9962 IR9962	CT9900 CT9949	
B59F	IR9639 IR9639	CBP2067 CBP2216	1R9142 IR9142	TC14S1R	IR9834 .IR9562	72CS03S 72CS05SN	IR9711 IR9711	1400RBW	IR9962 IR9962		
B59NX	IR9639	CBP222	. IR9142	TC1656PFR	IR9826	DV21081S	IR9711	1440RB	IR9852	1	
	IR9639	CBP226	IR9142	TC1785DRS	.IR9826 IR9826	DV2130EX	IR9487	1440RBT	IR9852 IR9852		
B68F	IR9639	CBP260	IR9142	TC1785IR	11/3050	DV25071S	IR9711	1440ND	.IP(9002 I		





# Grandata

distributor of electronic components

PARK PARK PARK PARK PARK PARK PARK PARK					
### ### ##############################	VALUE CODE PRICE	680uFCAP45£3.155	The state of the s	0.47uFCAP91£0.505	4.7uFCAP204£2.0010
## ## ## ## ## ## ## ## ## ## ## ## ##	PER	Value code price		101	
220uF CAP1613. 0.70 10 170uF CAP161 £ 0.80 10 170uF CAP161 £ 0.85 10 1800uF CA	PACK	PER	Value code price		22uFCAP153£2.3010
220UF CAPISS .CO 70	0.00.00	PACK	PER	Value code price	
170UF   CAP164   CO.80   O.10   O.00   CAP16   C.3.05   O.10   S.0.0   S.0.0   S.0.0   O.00   C.AP16   C.3.05   O.10   O.00   O.0			PACK	PER	value code price
100UF   CAPH			00.00.00	PAGK	PER
1000F   CAP18 0.45   0.05	470uFCAP164£0.8010			100 Volts continued	Pack
100UF   CAP18   £0.45   10   220UF   CAP18	da water			2.2uFCAP94£0.505	636.82.84
2200F   CAP165 £10 0				3.3uFCAP95£0.505	
				4.7uFCAP96£0.505	
SBOUF   CAP16 £1.20   10   10   10   10   10   10   10				6.8uFCAP187£0.8010	
1000UF   CAP119   £1.50   10   10   10   10   10   10   10		6800uFCAP51£3.902			
1		93 MaMa		22uFCAP98 .£1.0510	
10   10   10   10   10   10   10   10				33uF CAP99 £1.55	330uFCAP206£2.50
100   100					960 Walle
22µF CAP121_£0.35	3300UFCAP167£1.605		3300uFCAP144£3.252		
CAP121	98 Wolls		PGI WarMa		
33UF CAP122_E0.35 10 33UF CAP54_E0.50 5 47UF CAP55_E0.85 10 100UF CAP124_E0.60 10 150UF CAP125_E0.80 10 133UF CAP56_E0.85 10 150UF CAP126_E0.65 5 10 150UF CAP126_E0.65 10 150UF CAP26_E0.65 10 150UF CAP26_E0.					
A7UF   CAP123 £0.35   10   10UF   CAP23 £0.80   10   15UF   CAP13 £0.55   10   15UF   CAP16 £0.85   10   15UF   CAP16 £0.85   10   15UF   CAP16 £0.85   10   15UF   CAP18 £0.35   10   15UF   CAP18 £0.80   10   15UF   CAP18 £0					
100uF   CAP124					
150uf   CAP168 .£0.65   5   100uf   CAP56 £0.85   10   1.5uf   CAP171 £0.35   10   100uf   CAP31 £1.75   10   220uf   CAP31 £1.75   10   220uf   CAP31 £1.45   5   3.3uf   CAP16 £0.50   10   10   CAP31 £1.75   10   220uf   CAP31 £1.75   10   CAP31					
220uF CAP125_£0.80	1		10.		
330UF CAP30 £1.75 10 330UF CAP30 £1.75 10 470UF CAP31 £1.75 10 580UF CAP31 £1.75 10 580UF CAP32 £2.10 5 1000UF CAP33 £2.10 10 1120UF CAP33 £2.10 10 1120UF CAP135 £1.75 10 1120UF CAP135 £1.75 10 1120UF CAP135 £1.75 10 1120UF CAP135 £1.75 10 1120UF CAP136 £1.50 5 1120UF CAP170 £1.50 5 1120UF CAP170 £1.50 5 1120UF CAP18 £2.52 10 1330UF CAP34 £5.25 10 1330UF CAP35 £5.00 5 1330UF CAP35 £5.00 5 1330UF CAP35 £5.00 5 1330UF CAP35 £5.00 5 1330UF CAP36 £6.10 10 150UF CAP171 £4.50 5 1680UF CAP171 £4.50 5 1680UF CAP172 £0.45 10 15UF CAP172 £0.45 10 15UF CAP173 £0.05 10 15UF CAP173 £0.05 10 15UF CAP174 £1.80 2 220UF CAP174 £1.80 2 220UF CAP175 £2.00 11 15UF CAP177 £0.45 10 15UF CAP177 £0.45 10 15UF CAP177 £0.55 10 133UF CAP136 £0.55 10 133UF CAP137 £0.05 10 15UF CAP177 £0.05 10 15UF CAP17					
470UF CAP31 £1.75 10 880UF CAP32 £2.10 10 1000UF CAP169 £1.50 5 1500UF CAP170 £1.50 5 1500UF CAP170 £1.50 5 1500UF CAP33 £2.10 10 1000UF CAP33 £2.10 10 1000UF CAP34 £2.5 10 3300UF CAP35 £5.00 5 3300UF CAP35 £5.00 5 3300UF CAP36 £6.10 10 3300UF CAP37 £0.45 10 3300UF CAP37 £0.45 10 3300UF CAP37 £0.45 10 3300UF CAP38 £0.50 10 3300UF CAP38 £0.50 10 3300UF CAP38 £0.10 10 3300UF CAP38 £0.30 10 3300U				160 Volta	
880UF CAP32 £210 5 1000UF CAP33 £210 10 1200UF CAP60 £1.50 5 1500UF CAP60 £4.35 10 10UF CAP79 £0.50 10 10UF CAP17 £1.40 10 10UF CAP79 £0.50 10 10UF CAP79 £0.50 10 10UF CAP17 £1.40 10 10UF CAP18 £1.80 10 10UF CAP17 £1.40 10 10UF CAP18 £1.80 10 10UF CAP17 £1.40 10 10UF CAP19 £1.50 10UF CAP18 £1.50 10UF CAP18 £1.50 10UF CAP18 £1.50 10UF CAP19 £1.50 10UF CAP18 £1.50 10UF CAP18 £1.50 10UF CAP18 £1.50 10UF CAP19 £1.50 10UF CAP18		TEE CO. T. T. C. T		0.47uFCAP192 .£0.4510	
1000uF CAP33 £2.10				1uF CAP193 £0.45 10	330uFCAP212£5.00
1200uF CAP169 £1.50 5 1000uFCAP60 £4.35 10 10uFCAP60 £0.55 1 100uFCAP60 £4.35 10 15uFCAP60 £0.75 10 1500uFCAP60 £4.35 10 15uFCAP60 £0.75 10 1500uFCAP36 £6.10 10 150uFCAP61 £2.45 2 33uFCAP61 £2.25 3 33uFCAP144 £1.80 10 33uFCAP61 £2.45 2 33uFCAP61 £2.25 33uFCAP61 £2.25 33uFCAP61 £2.25 3 10 47uFCAP61 £2.20 5 100uFCAP61 £2.20 10 10uFCAP61 £2.20 5 100uFCAP61 £2.20 5 100uF					430 1/23/4
1500UF   CAP170 £1.50   5   1500UF   CAP60 £4.35   10   15UF   CAP79 £0.95   5   170   1					100 0
1500up   CAP14   1.5		1000uFCAP60£4.3510			
2200uF CAP36 £5.00 5 5 4700uF CAP36 £6.10 10 6800uF CAP171 £4.50 5 2200uF CAP186 £3.50 2 5 600uF CAP171 £4.50 5 2200uF CAP186 £3.50 2 10 68uF CAP37 £0.45 10 10 10 10 10 10 10 10 10 10 10 10 10		1500uFCAP173£4.005			
3300UF CAP36 £6.10 10 6800UF CAP36 £6.10 10 5 470UF CAP136.£3.50 2 5 5 60UF CAP171.£4.505 60UF CAP38 £1.30 60UF CAP37 £0.45 10 10 470UF CAP38 £0.45 10 10 10 10 10 10 10 10 10 10 10 10 10		2200uFCAP61£2.452			
6800uF CAP171.£4.50 5  256 Voits  10uF CAP37.£0.45 10  15uF CAP18.£1.80 12  1220uF CAP18.£1.80 12  1220uF CAP18.£1.80 10  33uF CAP126.£0.40 10  33uF CAP18.£1.80 10  47uF CAP18.£1.80 10  33uF CAP18.£1.80 10  47uF CAP18.£1.80 10  33uF CAP18.£1.80 10  47uF CAP18.£1.80 10  47uF CAP18.£1.80 10  33uF CAP18.£1.80 10  47uF CAP18.£1.80 10  47uF CAP18.£1.80 10  47uF CAP18.£1.80 10  33uF CAP18.£1.80 10  47uF CAP18.£1.10 10  68uF CAP28.£2.80 10  47uF CAP18.£1.80 10  47uF CAP18.£3.20 10  47uF CAP18.		3300uFCAP62£10.005			
6800F CAPIT. £4.50					
## Very 10	6800uFCAP171£4.505				
10uF	96 Walle				
15uF CAP172 £0.45 10 22uF CAP38 £0.45 10 33uF CAP126 £0.40 10 47uF CAP13 £0.35 10 68uF CAP127 £0.55 10 100uF CAP127 £0.55 10 100uF CAP127 £0.55 10 100uF CAP128 £0.85 10 120uF CAP138 £0.35 10 1330uF CAP138 £0.35 10 10uF CAP138 £0.35 10			150uFCAP85£2.805		
22uF CAP38 £0.45 10 33uF CAP126 £0.40 10 47uF CAP137 £0.35 10 68uF CAP29 £0.40 5 10F CAP137 £0.35 10 100uF CAP20 £5.40 5 100uF CAP210 £5.35 5 100uF CAP210 £5.		2200uFCAP175£2.001		47 OurCAP 190 £3.23	
33UF CAP126 £0.40 10 0.47UF CAP13 £0.35 10 10 47UF CAP68 £5.25 10 10 10 10 CAP161 £4.00 15 10 CAP161 £4.00		BO Walle		200 Volts	
47uF CAP39 £0.48 5 1uF CAP137.£0.35 10 680uF CAP89 £5.00 10 100uF CAP217.£3.25 5 120uF CAP140.£0.35 10 1000uF CAP40 £0.70 10 3.3uF CAP139.£0.35 10 1200uF CAP139.£0.20 1 1200uF CAP139.£0.35 10 1200uF CAP139.£0.20 1 1200uF CAP139.£0.35 10 1200uF CAP139.£0.20 1 1200uF CAP139.£0.2					
470F CAP13 £0.46 5 10	0001				
100uf CAP40 £0.70 10 3.3uf CAP139.£0.35 10 470uf CAP132.£2.20 1 330uf CAP201.£2.50 1 560uf CAP162.£4.00 120uf CAP128.£0.85 10 4.7uf CAP140.£0.35 10 470uf CAP183.£4.00 1 220uf CAP41.£0.95 .5 6.8uf CAP177.£0.45 10 6.8uf CAP177.£0.45 10 220uf CAP20.£1.20 10 10uf CAP63.£0.50 10 0.1uf CAP184.£0.80 10 10uf CAP20.£0.60 10 2.2uf CAP184.£3.20 330uf CAP34.£1.40 .5 22uf CAP64.£0.70 10 0.22uf CAP185.£0.80 10 2.2uf CAP203.£1.30 10 33uf CAP218.£3.20		101			
120uF CAP128 £0.85 10 4.7uF CAP140.£0.35 10 470uF CAP193.£4.00 11 200F CAP29 £0.85 10 6.8uF CAP177.£0.45 10 10uF CAP184.£0.80 10 10uF C					560uFCAP162£4.00
150∪F CAP41 £0.95 5 6 8.0F CAP177 £0.45 10 10.1∪F CAP184 £0.80 10 10.4∪F CAP202 £0.60 10 2.2∪F CAP203 £1.30 10 330∪F CAP43 £1.40 5 22∪F CAP64 £0.70 10 0.22∪F CAP185 £0.80 10 2.2∪F CAP203 £1.30 10 3.3∪F CAP218 £3.20 3.3∪F CAP218 £0.80 10 2.2∪F CAP203 £1.30 10 3.3∪F CAP218 £3.20 10 3.3∪					AGO MoMo
220uF CAP42 £1.20 10 10uF CAP63 £0.50 10 0.1uF CAP184 £0.80 10 10uF CAP125 £0.60 10 2.2uF CAP114 £3.20 330uF CAP43 £1.40 .5 22uF CAP64 £0.70 10 0.22uF CAP185 £0.80 10 2.2uF CAP203 £1.30 10 3.3uF CAP218 £3.20	12001				
330uFCAP43 .£1.40			100 2000		
172 5 0.0014 0.000 40 0.00 CAP144 00.05 40 0.22uFCAP185					
4/UlfCAP144 _£1.9010 33UFCAP141.£0.8510 0.33UFCAP186.£0.8010 3.3UFCAP104 .£1.7510 4./UFCAP115 .£4.95					
	4/UurCAP44£1.9010	33UFCAP141£0.8510	0.33uFCAP186£0.8010	3.3uFCAP104£1.7510	4.7uFCAP 1134.93

Part No	Price	Part No	Price	Part No	Price				
CDM12.1	Mechanism£14.00	KSS 213 D	£16.00	PEA1291	£45.00				
CDM12.4	Mechanism£22.00	KSS 213 F	£12.00	PWY10098	£48.00				
CDM9/44	Mechanism£24.00	KSS 213 R	£15.00	RAE1052Z Trave	erse Dk£20.00				
KCP1H .	£17.50	KSS 213 V	£12.00	RAF3020A	£25.00				
	AAA								
DVD Las	er£40.00	KSS 240 A	£30.00	RCTRH8151	£20.00				
KSS 210	A Original£11.00	NKS 240 A		RCTRH8112	£14.00				
KSS 210	A Replacement£9.50	Replacment fo	or KSS240A£20.00	RCTRH8147 Me	ech£ 10.00				
KSS 210	B£15.00	OPTIMA 6	S£11.50	SF91	£16.00				
KSS 213	B £8.75	OPTIMA 5	£11. <mark>50</mark>	SFP101N15	£14.00				
KSS 213	C£9.50	PEA1030	£44.00	SFP101N15	£14.00				
	Charles and one Online Catalanus at								

Check out our Online Catalogue at

#### www.grandata.co.uk

This advertisement is just a selection of our stock.

Please contact us if you cannot find the part you are looking for.

\* Please add £1 p+p and VAT to all orders (Unless Otherwise stated) \* All components are brand new \* We accept payment by Access , Switch , Visa , Cheque and Postal Order

\* All prices quoted are subject to availabilty and may be changed without prior notice

K.P. House, Unit 15, Pop in Commercial Centre, Southway, Wembley, Middlesex. HAS DHB England

<mark>Tel : (020)</mark> 3900 2329 **Fax : (020) 3903 6126** 

Email : sales@grandata.co.uk Website: www.grandata.co.uk



# **Bench Notes**

#### Adrian Gardiner describes line output stage problems with the Vestel 11AK52 and Thomson TX807CS chassis

#### **A SEG CT2913**

A recent field call involved a SEG Model CT2913, which turned out to be fitted with the latest offering from Vestel, the 11AK52 chassis. The chassis has a host of features that are normally reserved for top-end brands, and I'd not come across one before. It has digital picture processing, a frame store, 100Hz scanning, progressive scanning, twin tuners with picture-in-picture, rotation etc.

The processing features are built into a large tin box, which is fitted to a more traditional-looking main chassis. Fortunately the fault was reassuringly Vestel: the set was tripping. I wasted no time, homing in on the line output transistor which was short-circuit. In addition the scan-correction capacitor was dry-jointed. Some things never change! I attended to the dry-joint and fitted a replacement transistor, using type BU2508D. Then I switched the set on again. The result was another reassuringly Vestel fault: the power supply promptly blew up! At this point I decided to take the 29in. monster back to the workshop for more detailed investigation.

Back at base I checked all the secondary-side supplies carefully, paying particular attention to the power-supply feedback. As no fault could be found, the power supply was rebuilt. This included fitting a replacement control IC and chopper FET. When power was applied the set started up normally, so what had happened I don't know. The set was then reassembled and taken to the soak-test bench. Unfortunately it wasn't there long before it shut down and started tripping again!

As expected, the new line output transistor had failed. Careful checks were carried out in the line output stage, paying particular attention to the scan-correction and EW capacitors, but nothing seemed to be amiss. Another transistor was then fitted, and once again the set worked. The replacement transistor was running very hot however, so out came the oscilloscope to check the line drive waveform.

It was clean and correct, but the drive level seemed to be rather low. After failing to find a cause for this I came to the conclusion that the drive had been optimised for the type of line output transistor originally fitted, a 2SC5302 device. So I ordered the correct part and fitted it. After

that the set ran correctly and the transistor remained cool.

Quite why Vestel has decided against using the common types of line output transistor I don't know. But clearly when you get this fault it's essential to fit the correct type. I'm sure we are going to come across this fault quite often over the coming months. So order some 2SC5302 transistors now!

A pain-in-the neck Thomson!

A Thomson Model 28DG17UG arrived on my bench as a 'Monday-morning' job. This modern set is fitted with the TX807CS chassis, which has been pulled out of retirement for use in a range of inexpensive sets that produce very good results.

The fault seemed to be pretty ordinary: the set was tripping because the S2055N line output transistor TL035 had failed. A replacement was quickly fitted, and the soldering of various items in the line driver and output stages was reflowed. Power was then applied, and the set ran normally. So off to the test bench it went. Two days later it was returned to the customer – but failed immediately when the delivery driver switched it on. I somehow knew that the set was going to plague me when he brought it back!

How right I was! The set ran correctly when another line output transistor was fitted. Furthermore the transistor stayed cool, even after running for an hour. Then, when my back was turned, pop: off it had gone! Another device was fitted, with the intention of monitoring the line drive. But this time it failed immediately. What could I do? A fourth transistor went in, and this time the set ran. Scope checks failed to reveal any problem with the line drive – even when the latest transistor bit the dust after about ten minutes!

Having decided that the line drive was not the cause of the problem, I replaced the tuning capacitor CL021. In typical Thomson fashion, its value is unusual – 14-6nF. An exact replacement was therefore used, part no. 10042750; also, for good measure, an exact replacement line output transistor, part no. 20578760. This seemed to do the trick initially, as the set ran for several days. Just when we thought it was safe to return the set however it decided that it wanted to stay and ate

another transistor. This was becoming expensive!

Offering assistance, a colleague suggested that it would be an idea to rebuild the power supply as, in the past, he had known it to produce high voltages. A repair kit is available from Thomson, part no. 35135370. It contains lots of parts, and takes about an hour to fit. In it all went, along with another S2055N transistor. On went the power, pop went the transistor!

I was now at the stage where half of me wanted to get to the bottom of this difficult problem and the other half wanted to wield a sledge hammer around the workshop! There were no other symptoms, and nothing ever seemed to be amiss at the moment of failure. Furthermore there was no consistency about the length of time the set would work before the destruction

It seemed logical to conclude that there was an intermittent connection problem somewhere, perhaps a hairline crack in a PCB track. But it could be in only a few parts of the circuitry: EW, scan-correction, the scan coils or perhaps the line drive. A vast amount of banging the chassis and prodding various parts had already been carried out. Sometimes this would cause failure, but more often than not it wouldn't. While prodding around again however there was suddenly a breakthrough that led to the cause of the trouble.

In this chassis the EW circuit is on a separate panel that's mounted close to the line output stage. The two are connected together by a thick, three-wire ribbon cable with plugs at both ends. When this cable was touched there was immediate failure of the line output transistor. The connections at both ends were sound, but the cable itself was intermittent!

A replacement cable, from a scrap set, and yet another S2055N transistor cured the fault. This was confirmed by a lot more prodding and an extra-long soak test. At last the set was happy and prepared to leave my bench – to make way for another horrible item!

#### What's next?

Next month I will let you in on the horrible fault that took over from the Thomson set. It involved a long, in-depth relationship with a Sony hi-fi unit!



# WHAT a LIFE!

## Some fishermen call in – with TV sets. More TV faults then a return to Spain. Donald Bullock's servicing commentary

t's nice to see old fishing friends again, especially when they come in bearing gifts. Or, the next best thing, TV sets with nice easy faults. So it was when Walter and Toby called in and met at the shop the other day.

After they'd exchanged greetings I booked their sets in. Walter's was a 21in. Matsui, Model 2107R, while

Toby's was a 28in. widescreen Hitachi, Model C28W511NA (A7 chassis). It wasn't long before they started swapping yams, while Paul and Steven tackled their sets.

"I did go up to the old Brickpits the other day" said Walter, "and catched a whackin' good tench under the Old Man's Willow. Turned the scale at over nine pound, 'e did."

Toby's eyes narrowed. It was a minute before he spoke. "I chucked my line in at the same spot las' Sunday" he said. "an' straightaway I catched an old lantern."

Walter nodded wisely. "Ah, the gypsies do throw their rubbish in there at times" he replied.

"Ah yes, but this lantern's wick was alight" Toby added.

Walter paused. "Now don't thee get taking the Mickey out of I. Toby" he continued.

Toby shuffled on his feet a bit. "Tell you what I'll do" he said, "thee knock six pounds off your tench, and I'll blow me lantern's light out."

#### The sets

By that time Steven had the back off the Matsui, which was dead with no standby light. Paul was having more difficulty with the Hitachi set - it wouldn't fail. Then the speaker crackled and the set cut out. "I bet it's the usual dry-joint trouble with the regulators" he commented as he made for the power supply. He was right about the dry-joints, which had caused start-up problems. The cause of the crackle on sound however was complete lack of solder at one end of R4005 (47 $\Omega$ , 0.25W), which is in the left channel feedback circuit. It had left the factory in that state.

The cause of the trouble in the Matsui set was R529 ( $IM\Omega$ ) in the start-up circuit. When I glanced at the meter movement it didn't move.

The resistor was wide open.

In no time the two sets were working and boxed up. Their owners paid up with a grin before making to carry out their sets.

carry out their sets.
"'Ere Walter, d'you ever fish
Twyford's pond these days?" asked

"Not no more" said Walter, "it'd flow too fast."

"Flow too fast? What do you mean?" exclaimed Toby, "ponds don't flow."

"This 'un did" Walter replied.
"last time I chucked my line in it tore the rod outa my 'ands. And left me with a strained back."

#### Hairdryers

As they went off Mrs Bellwick stumped in with a modern hairdryer. "Gotta be quick" she said, "my old man's in bed wiv his bad chest. He've had the ammonia for years."

"This hairdryer looks new!"
Steven exclaimed.

"'E be that" Mrs Bellwick replied. "I bought 'im last Thursday week from Snoddies. 'E lasted a week an' when I took 'im back that tall thin chap said to take 'm to you as they don't mend 'airdryers."

Off she bowled, and Steven soon found that the mains lead was loosely connected. It didn't take him long to get it working, but I'd never heard such a clatter and yelled out.

"They all make this noise nowadays" Steven said.

"Can't think why, or how they make 'em do it" I commented. "Fifty years ago I used to get lots of Morphy-Richards hairdryers in. Always dead, because of a huge paper capacitor that was housed in the handle. Went short-circuit. Good money-spinners they were. And silent running. Just a small motor and an element. How do they make the present ones kick up such a horrible clatter?"

#### A Seg

Before he could answer Walter Wingnut came in. He's a widower and ex-fishmonger, and has the most musical Welsh accent and the highest-pitched voice I've ever come across. "'Ello Mr Bullock bach" he piped, "Walter the Fish 'ere. I'm calling for my neighbour, Mrs Digby."

Digby."
"Well, she ain't here, Walt" I replied.

Walter collapsed in peals of supersonic laughter, then recovered and went out to get his neighbour's set from his car.

"Funny name, ennit?" he piped, "a Seg."

We'd had several of these sets in however, Model CT7800. It uses the Vestel 11AK19E3 chassis. When Paul plugged it in he found that it was stuck in standby. So he took the back off to check the BU2508AF line output transistor Q605.

"Boy, look at all those dry-joints in the line circuit!" he exclaimed.

He resoldered them carefully then, as expected, found that the transistor was short-circuit. After fitting a replacement Paul tried again, but the set was still stuck in standby. Further checks showed that there was no 8V supply, because the regulator IC805 was dead short. There had to be a reason, so Paul got busy with his meter. A few minutes later he found that pin 37 of the TDA8843 jungle chip IC401 was shorted to chassis. After fitting a replacement and a new regulator the set worked perfectly.

"Oh thank you Paul" piped Walter the Fish, "Gladys, er Mrs Rigby, will be pleased. I tries me best and I reckon 'er fancies me..."

#### An 11AK37 Bush

"Hello there boys" said a solid and deafening voice. We span round — and saw Mr Sparrow. He's a tiny, slight fellow, but has this powerful voice.

"My misfortune is your good fortune" he continued. "I've got my telly in the car here. Went wonky last night. You should have heard the missus kicking up! Told her 'to shut up or get out'."

"Which did she pick?" I asked.
"Well, 'er shut and went. Not seen 'er since."

The set turned out to be a Bush Model WS6673SIL, which is fitted with the 11AK37 chassis. When we

plugged it in there was excessive width and severe EW distortion.

Steven went to the components rack and took out a capacitor, then unboxed the set and checked C622 (15nF, 630V). It's the earthy side capacitor in the EW diode modulator network, and was short-circuit. He replaced it with the one he'd taken from the rack.

"You, er, suspected that capacitor, didn't you?" I asked.

He nodded and smiled, then tried the set. His smile faded. The picture was the same. So he got to work with the meter and soon found a dry-joint a few inches away. It was effectively causing the same trouble. He soon had the set put to rights.

"Thanks for a good and quick job, old son." Sparrow's voice again filled the shop. "Now if the missus do come back, 'er might pay attention to it and not carry on!"

All by myself

"Paul and I have to go out and fit an aerial this afternoon" Steven said as our dinner hour approached, "but I don't suppose we'll be away long."

So I would be on my own-ee-oh at the start of the afternoon. This was a pity, because I had no moral support to help me deal with Mrs Hargreaves-Smith when she arrived – just as I opened the doors.

"Ah, Mr Bullock!" she gushed as she entered, "ai've got mai television set in mai cahr. Can you bring it in foe me? You're so kaind Mr Bullock."

Her set was a Goodmans 256NS. It was nearly the size of her car.

"It daid on me last naight" she breathed, "they can be such exasperating things, cahn't they? And, ouh, the prowgrammes!"

"I'll give you a ring" I said, pulling my face into a polite smile and willing her to depart.

But she lingered and smiled more, as if we had a secret. Then, tweaking her fingers into her handbag, she handed me a gold ring minus its diamond and a tiny packet with the diamond inside. "When you do mai set, would you repair the ring?" she asked, "ounly you're so clever, Mr Bullock."

Then, holding my eyes with hers, she backed out.

The set is fitted with the Philips L6.2 chassis. We get quite a lot of them. It was dead, so I fitted the power supply repair kit. I also checked the line output stage and replaced the BU1508AX output transistor Tr7906. Then I switched on, smiled happily when a picture appeared, and glowered when, five seconds later, it collapsed and the set died. I glowered even

more when I discovered that my nice new line output transistor had snuffed it.

Further checks in the line output stage revealed that C2912 (2·2nF, 2kV) was open-circuit. So I fitted a new one, replaced the transistor, and smiled when the picture came up. I glowered afresh when it collapsed again. I was beginning to hate Mrs Hargreaves-Smith.

I fitted yet another line output transistor, was pleased to find that the  $2 \cdot 2nF$  capacitor was all right, and checked around for further component failure. This brought me to L5420, a  $15\mu$ H coil, which was open-circuit. We didn't have such a thing. But, after studying it, I was able to carry out a repair. This time, when I tried the set again, it worked properly.

After boxing the set up I had a look at the diamond ring and decided to glue the stone back in with epoxy resin. Then I phoned Mrs Hargreaves-Smith and invited her to call round to collect.

She came not long after, complete with smile. I wedged the set into her car, then handed her the repaired ring.

She glowed with happiness until her mouth began to twitch, then slipped it on to her finger. After that she plucked a small cloth parcel from her handbag.

"I knew you'd manage to repair the ring, you clever man!" she said. "And ai've brought you some more little repair jobs!"

She then undid her little parcel, revealing a dozen more items of broken jewellery.

"Er, we don't usually repair jewellery, Mrs Hargreaves-Smith" I stammered.

"Ai know you doun't, Mr Bullock" she gushed. "And that's why I appreciate your mending main so cheerfully." Then she backed out, again holding my eyes with hers to acknowledge our little secret...

#### The return

Most UK settlers in Spain will tell you that this is no time of the year to be there. The endless heat is too wearing. Those who can head back to the UK for the moderate summer weather. So it beats me why we found ourselves landing at Alicante airport the other day, to a heatwave that even the Spanish papers were alarmed about.

We were soon in one of our favourite bars. While I was ordering a couple of beers and trying to see the news on a bawling TV set with no field sync, Greeneyes idly thumbed through that day's Spanish paper.

"Ho" she said as I was opening last month's *Television* magazine, which I'd snatched up as we were leaving Paul's house. "This paper devotes its front page and two inside pages to the heatwave. Hospitals and the public services have apparently been alerted to expect a stream of casualties. It says that those most vulnerable are old folks, the overweight, and alcoholics. So you're in danger on all counts. You'd better call for a Joshua Juice."

"Never mind the funnies" I said, "most people who see us about together reckon that I'm your toy boy."

Then the barman came across with our drinks.

"Hace calor (it's hot)!" I said in my best Spanish.

"Yeah, and it's going to get hotter" he replied in perfect English.

I looked him up and down as he sauntered off. "Pumped-up sod" I muttered.

Looking through the magazine, I came to Michael Maurice's article on field servicing. He seems to get away with it, but I found that customers don't like paying for repairs that take only a short time to carry out. I would always get the same response when I presented the bill.

"But you were in the house for only a couple of minutes!"

And "how much is that little part then?"

Then I spotted Charles Coultas's letter "is Sky worth it?"

"I wouldn't waste time on it if it was free" I blurted.

Greeneyes put down her paper and looked at me. "What?" she asked, then "is the heat getting to you?"

I next saw A. Lloyd's letter about spares and service information availability. It reminded me of my troubles with Goblin. "Swines!" I said.

Greeneyes again put down her paper, and gave me another look.

I hurried on to Peter Nutkins's trade comments about, amongst other things, our diminished profits these days. He's dead right. Everything we sell is too low priced.

When colour first came we bought a new Commer Cob van. At the same time I bought myself a Philips G6 colour set. It cost the same as the van. Had the price of colour sets kept pace with that of vehicles (and almost everything else), they would now sell for a fortune. Not only would the sales markup be sensible, we'd also be able to charge properly for repairs. It's a sad fact that the more complex domestic electronic equipment becomes, the less we can charge to repair it.

Finally, as mentioned on previous occasions, I welcome your comments, particularly by email. You can reach me at donald@wheatleypress.com

# An AV/IT glossary

With the increasing convergence of consumer electronics and computer technology many additional terms – for new formats, features and systems – have appeared in the AV world. Acronyms and abbreviations such as VHS, Scart, Nicam and PDC have been joined by a host of newcomers. If you find it a bit confusing this glossary, compiled by George Cole, should help



A DVD-cam from Hitachi.

16-QAM Quadrature Amplitude Modulation with 16 possible states. Uses phase and amplitude modulation of a carrier to vary between the states, each of which denotes a unique group of four bits that's known as a symbol (hence symbol rate). Used by some Freeview DTT multiplexes, including the BBC's. 16-QAM is more robust than the alternative 64-QAM system but provides fewer channels per multiplex.

**3G** Third Generation, a mobile phone technology that includes facilities for video streaming and downloading.

**64-QAM** Quadrature Amplitude Modulation with 64 possible states. Provides more channels per multiplex than the alternative 16-QAM but is less robust. Used by some Freeview DTT multiplexes.

AAC Advanced Audio Coding. An audio compression system developed by Dolby, Sony, Nokia and others. Provides superior performance to MP3. AC-3 A multi-channel audio encoder that forms the basis of the Dolby Digital surround-sound system.

ADSL Asymmetric Digital Subscriber Line. Type of DSL technology that enables data to travel at high speed along ordinary telephone lines. Used by many broadband services. Asymmetric refers to the fact that the download transmission speed is faster than the upload speed.

**Algorithm** A powerful mathematical code used for compression and decompression of data and data manipulation.

ATSC Advanced Television Systems Committee. The HDTV system used in the US. Provides 720- or 1,080-line vertical resolution with interlacing or progressive scanning.

AVI Audio/Video Interleave. A PC file format for playing audio and video.

**Bluetooth** A short-range (10m) wireless format designed as an alternative to the use of cabling.

Blu-ray A high-definition video optical disc system based on the use of 405nm blue-violet lasers. Developed by Sony, Philips, Panasonic and others. Can store up to 27GB on a 12cm disc, offering up to two hours of high-definition video.

**Broadband** Nowadays used to refer to a high-speed internet connection.

**Browser** Short for web browser. Software, such as Internet Explorer, used for accessing the World Wide Web.

**Burner** Device used for recording data on an optical disc such as CD-R or DVD-R. Can be built into a PC or used as a peripheral device.

CAM Conditional Access Module. Found in set-top boxes and other items. Works in conjunction with a smart card to decode encrypted TV transmissions.

CI Common Interface. System used with many set-top boxes and other devices to enable them to use smart cards designed for different conditional-access systems.

Codec Coder-decoder or compressor-decompressor. A coder-decoder converts analogue signals to digital form and also works the other way round. A compressor-decompressor is used in audio and video formats like Dolby Digital, MP3 and DivX for compressing audio or video files and decompressing them for playback.

COFDM Coded Orthogonal Frequency Division Multiplex. Modulation system used by services such as DAB and DTT. Coded simply means encrypted. OFDM means that a large number of orthogonally-related (in quadrature) subcarriers occupy the channel bandwidth, each carrying some of the modulation. This means that the bit rate for each carrier can be reduced. The modulation itself is in QAM form. The result is a robust

transmission system with good protection against the effects of multipath signals.

CompactFlash A memory-card format used by some digital cameras and camcorders. See also Flash memory.

Compression Process by which a quantity of data is reduced, mainly to increase storage capacity, conserve bandwidth or provide faster data transfer. Most compression systems are, strictly speaking, data reduction systems: they remove unnecessary data then use algorithms to reconstruct the original data. MPEG, JPEG and MP3 are examples of compression systems.

Conditional access System for controlling access to encrypted or protected TV transmissions. Access is usually by use of a smart card.

Copy-protected CD A music disc encoded with a system that prevents users from copying it, e.g. on to a PC hard drive. Strictly speaking such discs are not CDs, as they do not conform to the CD Red Book standard set by Philips and Sony.

CPRM Content Protection for Recordable Media. System designed to protect digital content stored on a DVD disc, hard drive, flash memory card etc. Often used to prevent further recording or copying.

CSS Content Scrambling System. Digital copy-protection system used with DVD discs.

DAB Digital Audio Broadcasting. The standard used for digital radio transmissions. Uses MPEG Audio Layer II to achieve a compression ratio of 7:1 and provides high-quality audio, text, data, graphics and even video transmissions.

**Defragmenter** System used with hard-disk based systems, such as PCs and PVRs, to 'tidy up' scattered clusters of related data to improve operating speed and efficiency.

**DHWG** Digital Home Working Group. Previous name of the DLNA.

**Digital 8** Camcorder format developed by Sony. Can make

digital recordings on Hi-8 (8mm) tapeand play back analogue Video 8 and Hi-8 recordings.

Digital music player Generic name for a portable music player that uses a hard-disk or memorycard storage system and plays compressed-music files such as MP3.

**Digital text** Enhanced version of teletext developed for digital TV services.

**D-ILA** Digital Direct-drive Image Light Amplifier. High-quality video projection system developed by JVC. Based on LCOS technology.

DIST Digital Image Scaling Technology. Proprietary system developed by JVC to enhance picture quality. Uses a suite of technologies that includes converting interlaced video to a progressive-scan format.

**DivX** A compression system that uses MPEG-4 technology to transmit highly-compressed, high-quality video over the internet.

DLNA Digital Living Network Alliance. Consortium of more than 140 companies in the computer, consumer electronics and mobile phone industries. Develops interoperability standards for devices linked to a domestic network.

DLP Digital Light Processing.
Digital projection system developed
by Texas Instruments. The heart of
the technology is a DMD (Digital
Micromirror Device), a processor
that's covered with over a million
micro-mirrors. These deflect light
to the screen. Used in some video
projectors.

**DNR** Digital Noise Reduction. AV system used with TV sets and VCRs to reduce picture noise caused by poor signal reception.

DOGS Digital On-screen Graphics. Graphics or logos superimposed on a TV picture. Often used with digital TV transmissions.

**Dolby Digital** Surround-sound format that provides 5.1 audio channels (five normal range plus one [subwoofer] bass only).

**Dolby Digital EX** A 6.1-channel version of Dolby Digital with an additional rear-centre audio channel.

**Dolby Pro-Logic II** System that produces 5.1-channel sound effects from a two-channel stereo source.

**DRC-MF** Digital Reality Creation-Multifunction. Proprietary digital-signal processing algorithm developed by Sony. Enhances screen resolution by increasing the number of scanning lines and/or pixels.

DSD Direct Stream Digital. Digital audio coding system developed for SACD use. Is claimed to be superior to the PCM (pulse-code modulation) system used for formats such as CD and DVD-Audio

DSL Digital Subscriber line. Broadband telephony-based system that enables high-speed data to be sent via standard copper telephone lines.

DTS Digital Theatre System. A multi-channel surround-sound format that's available in various configurations. Standard DTS provides 5.1-channel sound. DTS-ES provides 6.1-channel sound. Virtual DTS down-converts multi-channel sound to stereo. TS Neo:6 converts a stereo source to multi-channel sound.

DTT Digital Terrestrial Television. Uses terrestrial transmitters to broadcast digital TV and radio programmes to appropriately-equipped receivers and STBs via a standard aerial connection.





A prototype Sony Hi-MD Walkman.

DTVA Digital TV Adaptor. Device used to enable an analogue TV set to receive digital TV channels and services.

**DualDisc** Disc being promoted by some companies in the US. Has a DVD-Audio recording on one side and a CD music disc on the other side.

**DV** Digital Video. Digital taperecording format that includes MiniDV, a system used with some digital camcorders.

DVB Digital Video Broadcasting. The digital TV broadcasting system used in Europe and elsewhere. There are different versions for terrestrial, cable, satellite and mobile (DVB-H, the H standing for Handsets) transmission. The DVB Project is the body responsible for setting standards. DVB specifications are mainly based on MPEG-2 and MPEG-4 compression.

DVD Digital Versatile Disc. A family of optical disc formats that includes DVD-Video, DVD-Audio and DVD-ROM, plus recordable and rewritable discs. Standards are set by he DVD Forum. DVD-Audio discs can also store multimedia content such as text and images.

**DVD-Cam** A camcorder that uses 8cm recordable DVD discs instead of tape for storing sound and video. The camcorders use DVD-R, DVD-RW or DVD-RAM discs.

DVD Multi A specification that enables DVD equipment to read all official DVD format discs (DVD-Video, DVD-Audio, DVD-ROM, DVD-RW, DVD-RAM and DVD-R.

**DVD-R** DVD-Recordable. A write-once optical disc that stores up to 4.7GB of data. An official DVD format.

DVD+R DVD+Recordable. A write-once optical disc that stores up to 4.7GB of data on a single-layer disc or 8.5GB of data on a dual-layer disc. An unofficial DVD format. Dual/double-layer discs are sometimes referred to as DVD+R DL.

DVD-RAM An official recordable DVD format. Offers a variety of storage capacities from 2·6-9·4GB. The discs may be bare or in a caddy, and single- or double-sided. Gives fast access to data, like a hard disk.

**DVD-ROM** A read-only DVD disc used for games and PC applications

DVD-RW DVD-Rewritable. An official rewritable DVD format. There are two forms of recording. Video Mode produces recordings that can be used with a standard DVD player. VR (Video Recording) has various track editing facilities, but the recordings will not play on an ordinary DVD player.

**DVD+RW** DVD+Rewritable. An unofficial rewritable DVD format.

**D-VHS** Data VHS. A domestic digital VCR system developed by JVC. Can record high-definition images and stores up to 49 hours of video on a VHS cassette.

DVI Digital Video/Visual Interface. An interface designed for carrying both analogue and digital signals. Used as a digital-to-digital connection on some video projectors and flat-screen TV sets.

**DVR** Digital Video Recorder. Records video as digital code. Often used to refer to hard-disk based recorders.

**EPG** Electronic Programme Guide. On-screen guide for selecting programmes and/or services.

Ethernet System for local area networks (LANs). Ethernet

networks may be wired or wireless (see IEEE 802).

Euro 1080 Europe's first HDTV channel. Screen resolution is 1,920 pixels x 1,080 lines with a 50Hz interlaced display. The transmissions are currently available only via satellite.

EVD Enhanced Versatile Disc. An alternative, backed by the Chinese, to the forthcoming high-definition DVD formats. A compression technology known as V6, developed by the US company On2, stores up to two hours of high-definition video on a 4·7GB disc, using red laser technology.

Finalisation Process by which recordings stored on a recordable or rewritable disc are converted to a file format that can be read by standard players or drives.

Firewall Security system used by computers or computer networks that are connected to the internet. Controls data traffic.

**Firewire** Term commonly used for an IEEE 1394 connection.

Flash memory Form of RAM that provides fast access with retention of contents when the power is switched off. Flash memory technology is used by various cards such as CompactFlash, Memory Stick and SD.

FTA Free To Air. TV channels/programmes that are available without the need for a subscription or a pay-to-view fee.

Freeview DTT service run by the BBC, BSkyB and Crown Castle International. Currently provides up to thirty free TV channels and twenty radio services.

Gigabyte 1,024 Megabytes.

GuidePlus+ An interactive programme guide developed by Gemstar. Licensed to a number of consumer-electronics companies for use in DVD recorders, PVRs and other products.

**H.264/AVC** Advanced Video Codec developed by MPEG, now part of the MPEG-4 specification.

**HDCP** High-bandwidth Digital Content Protection. System developed by Intel to protect digital content that uses a DVI interface.

**HD DVD** High-definition version of DVD developed by Toshiba and NEC. Uses a 405nm blue laser. Disc capacities range from 15-30GB.

HDMI High Definition
Multimedia Interface. An industrystandard digital interface for
transmitting uncompressed digital
audio or video between two
devices such as a DVD player and
an LCD TV set. Used by some AV
products.

HDV High Definition Video. Digital camcorder format developed by Canon, Sharp, Sony and JVC. Resolution is 720 lines progressive or 1,080 lines interlaced. Uses MPEG-2 compression.

Hi 8 Analogue camcorder format developed by Sony. Uses 8mm metal tape.

HighMAT High-performance Media Access Technology. Developed by Panasonic and Microsoft to improve the playback of optical discs that contain a mixture of data such as image and sound files.

**Hi-MD** Multi-layer MiniDisc format with a storage capacity of IGB.

Home LAN/Network Originally meant a small group of PCs connected together but now includes a mixture of devices – PC, TV, DVD and audio. Many home networks use WiFi wireless interconnection.

Home Server Device that receives and stores digital content such as images, music and video and makes it available to AV and PC equipment around the home.

HTML HyperText Markup Language. Programming language used to create web documents.

http HyperText Transfer
Protocol. Protocol used for
transferring data via the internet.
Enables web browsers to
communicate with web servers.
An extra 's' on the end denotes the
secure encrypted form.

Hybrid disc Type of SACD disc that's backwards compatible with standard CD players. Contains an SACD and a standard CD recording layer.

Hyperlinks Links embedded

in web pages. Clicking on a hyperlink loads content from another web page.

**IDTV** Integrated Digital Television set. One that has a built-in digital tuner.

IEEE 1394 High-speed digital connection system that provides data speeds between 400Mbits/sec (IEEE 1394a) and 800Mbits/sec (IEEE 1394b). Also known as a DV, Firewire or i-Link connection. Used by devices such as digital camcorders and DVD recorders.

IEEE 802.11 A wireless networking standard sometimes called wireless Ethernet. There are various specifications, the most commonly used being 802.11b which has a maximum data speed of 11Mbits/sec and 802.11g which provides data speeds up to 54Mbits/sec. Equipment is marketed under the WiFi banner.

i-Link Sony's name for an IEEE 1394 data connection.

**Internet** Global network of connected computers.

**iPod** Digital music player system developed by Apple Computer.

iTV Interactive Television. TV that enables the viewer to interact with a TV programme or service. Examples include teletext, televoting and internet access via a TV set.

Java Computer programming language developed by Sun Microsystems.

JPEG Joint Photographic Experts Group. A compression standard for still pictures. Commonly used by digital cameras.

LAN Local Area Network. A small-scale digital networking system.

LCD Liquid Crystal Display. LCD displays consist of a sandwich of liquid-crystal material between polarisers. Application of a voltage twists the liquid crystal molecules, controlling the passage of light. Used for flat-screen displays and some video projectors.

LCOS Liquid Crystal On Silicon. Microdisplay technology that combines liquid-crystal elements with a processor chip to modulate light. Used by some video projectors and projection TV sets.

LFE Low Frequency Effects. A channel (.1) used in multi-channel systems such as Dolby Digital and DTS for low bass sounds that are fed to a subwoofer loudspeaker.

Linux Computer operating system based on Unix technology. It's freely available, open-source software. Linux is robust and is being increasingly used in consumer-electronics products such as set-top boxes.

Macromedia Flash Animation technology developed by Macromedia. Widely used on the internet.

Macrovision A system used to protect video recordings from unauthorised analogue copying. Macrovision disrupts VHS playback. It's used to protect prerecorded VHS tapes and DVD discs.

Media Center PC Standard developed by Microsoft for a new generation of PCs designed for home entertainment purposes. A Memory Center PC typically includes a TV tuner and can be used as a PVR.

Memory stick A memory-card format developed by Sony. Used for digital cameras, digital camcorders, DVD players etc. There are various forms including Memory Stick Duo, a miniature version, and Memory Stick Pro which can store up to 2GB of data.

MHEG Multimedia and Hypermedia Experts Group. Standards body for the display of multimedia and interactive content.

MHP Media Home Platform. Specification developed by the DVB Project for interactive services and internet content displayed on a TV screen.

MicroMV Digital camcorder format developed by Sony. Uses MPEG-2 compression and miniature cassettes.

**MiniDV** A digital camcorder format.

M-JPEG Motion JPEG. Moving images produced with JPEG compression.



A Philips 42in. plasma set.

MLP Meridian Lossless Packing. A compression system developed by Meridian to deliver high-quality audio. Used for DVD-audio.

MMC Multimedia card. Small memory card used by some digital cameras and camcorders.

MP3 Audio compression system using MPEG-1 Audio Layer III. Reduces the file size by a factor of ten. Widely used by digital music players and internet music sites.

MP3 Pro Enhanced version of MP3. Reduces file size by a half. Is backwards-compatible with MP3.

MPEG Moving or Motion Picture Experts Group. Standards body that has developed a number of compression systems including MPEG-1 (Video CD), MPEG-2 (DVD and digital TV) and MPEG-4 (higher compression).

Multiple PIP Multiple Picture In Picture. TV system for displaying several video images simultaneously.

NICAM Near Instantaneous Companding And Multiplexing. Digital stereo sound system used with terrestrial analogue TV transmissions.

NTSC National Television Standards Committee. Set the 525-line, 60Hz TV system used in the US, Japan and other countries and the subsequent compatible colour system.

NTSC playback Technology used by many TV sets, VCRs and DVD players to enable NTSC tapes and discs to be played by PAL TV equipment.

**OLED** Organic Light Emitting Diode. Flat-screen technology that works by applying a voltage to organic layers to produce light. Operating system PC software that controls the hardware and programs. Examples include Windows, Macintosh and Linux.

OSX OS Ten. The latest version of the Macintosh operating system.

PAL Phase Alternation by Line. Analogue colour-TV encoding system used in most European and many other countries. Inverts the phase of one colour-difference signal on alternate lines to cancel hue errors.

PAP Picture And Picture. A feature with TV sets that have two tuners. Enables pictures from two different channels to be displayed simultaneously.

PAT Picture And Text. Feature that enables teletext information to be displayed alongside a TV picture.

Patch See software update.

PDC Programme Delivery Control. System that transmits start and stop flags at the beginning and end of a programme. PDC-equipped VCRs use the data to record programmes at the correct time.

**PictBridge** USB-based standard for connecting digital cameras to a printer.

**PIP** Picture In Picture. TV feature that displays images from two different sources on screen simultaneously.

**PixelPlus** Proprietary digital video signal processing system developed by Philips. Improves screen resolution by increasing the number of pixels and/or scanning lines.

Plasma A flat-screen display technology. Works by applying a charge to plasma gas, which produces UV light. This reacts with phosphors to produce visible light.

**PolyLED** Polymer Light Emitting Diode. Display technology based on the use of light-emitting polymers.

Progressive scanning Display technology that scans all lines in a frame consecutively instead of as two interlaced fields. This reduces flicker and other artefacts. Increasingly used by TV sets and DVD players.

**PPV** Pay Per View. A pay-and-watch service.

PVR Personal Video Recorder. A hard-disk based digital video recorder. PVRs can provide a number of features not possible with VHS recorders and most DVD players, such as live pause.

Q-Link Type of smart-link technology developed by Panasonic.

Q-S-VHS PB Quasi S-VHS Playback. System that enables a standard VHS recorder to play back S-VHS recordings with VHS quality.

QuickTime Codec developed by Apple for playing audio and video.

RCE Regional Coding Enhancement. A stronger version of Regional Coding used with some discs to prevent them being played by region-free DVD players.

**RCTC** Rewritable Consumer Time Code. Time-code system developed by Sony.

Real Player Codec developed by RealNetworks for playing audio and video.

Regional coding System used with DVD-Video to tie DVD discs to players supplied for specific territories. For example a Region 1 (US) disc will not play on a Region 2 (Europe) player unless the player has been hacked (using an on-screen menu and the player's firmware) or physically modified (chipped).

Region-free DVD Player A DVD player that has been modified to play any DVD-Video disc automatically regardless of its regional coding.

RS232 A standard computer interface for serial data operation. Used with devices such as modems. Being replaced by the USB.

SACD Super Audio CD. An audio format developed by Sony and Philips as a replacement for standard audio CD. Provides multichannel audio and stereo sound.

**SCART** A 21-pin AV connector.

SD Secure Digital. A memory card developed by Panasonic, Toshiba and Sandisk. Used by various devices including camcorders and digital music players.

**SECAM** Analogue colour-TV encoding system developed in

France. The two colour-difference signals are transmitted on alternate lines. A delay line is used in the decoder to provide an input to the two colour demodulators at all times. AM is used for the colour subcarrier, thus removing the hue distortion that can occur with phase modulation.

Sky+ A PVR developed by BSkyB for use with its SkyDigital services.

Smart Link A scart-based connection system that enables two or more devices, such as a TV set and a VCR, to work together. It has been marketed under a number of names. See Q-Link.

**SmartMedia** Memory card used by some digital cameras.

**Software Update** Software designed to cure bugs or add new features or functionality. Sometimes called a patch.

S/PDIF Sony/Philips Digital Interface. An interface that enables digital audio files to be transferred between devices without undergoing analogue conversion.

Streaming Media Audio or video fed via the internet in near real time instead of being downloaded as a file. The content is sent to a PC's RAM rather than its hard drive.

**Super Bit DVD** A system for improving picture quality with standard DVD discs by allocating almost all the data bits to the images and removing extras such as deleted scenes.

SVCD Super Video CD. An enhanced version of the Video CD format. Stores about 35-60 minutes of video on a CD disc. Provides better picture quality than Video CD, also stereo sound, subtitles, chapters, menus and slide shows.

SVGA Super Video Graphics Array. Display with an 800 x 600 pixel resolution.

S-VHS Super VHS. Enhanced version of the VHS format providing a resolution of about 400 lines

S-VHS-C An analogue camcorder format that uses miniature S-VHS cassettes.

**TIFF** Tagged Image File Format. An uncompressed image data file.

TFT Thin Film Transistor. Type of transistor used for active-matrix LCD displays. Each pixel is controlled by an individual transistor, providing a fast response time.

**THX** A quality-control standard set by LucasFilm for cinemas and home-theatre systems.

Time Slip A feature provided by some DVD-RAM recorders. Provides hard-disk type features such as the ability to watch the beginning of a recording while the rest of the programme is being recorded.

TiVo A PVR brand name.

**Top Up TV** An optional pay-TV service with the Freeview DTT system.

**TOSlink** An optical cable that carries audio data as light pulses.

USB Universal Serial Bus. A plugand-play connection system used with all modern PCs. Provides easier connectivity than the older parallel and serial ports. There are two main types of USB connector. The original USB 1.1 provides a maximum data speed of 12Mbits/sec. USB 2.0 provides data speeds up to 480Mbits/sec.

VBR Variable Bit Rate.
A technique that enables the available data to be used more efficiently, by adjusting the encoding data rate to suit the content. For example a still image requires fewer bits than a scene with lots of fastmoving action. Some DVD recorders have a control to enable the user to adjust the VBR operation manually.

VC-9 Compression technology developed by Microsoft.

VHS Video Home System. Analogue domestic VCR format developed by JVC.

VHS-C VHS Compact. VHS camcorder format that uses compact-sized cassettes.

Video 8 Analogue VCR/camcorder format that uses 8mm tape.

Video CD Format that stores about 74 minutes of MPEG-1 video (VHS quality) on a CD.

**VideoPlus** Timer setting system. Uses a series of numbers for programming the timer. Virus (1) A rogue program that can damage, disrupt or disable a PC or network. Viruses are so-called because they replicate themselves within the infected computer or network. (2) A generic term for programs that can harm or disrupt computers or networks. These include Trojan Horses (harmful programs hidden inside an apparently innocuous program) and Worms (self-replicating programs).

VISS VHS Index Search System. Indexing system used by VHS VCRs for fast location of recordings.

VITC Vertical Interval Time Code. Time-code system used by many non-Sony camcorders.

WiFi Name under which IEEE 802.11 equipment is sold.

Windows XP Latest Microsoft PC operating system

WMA Windows Media Audio. Windows audio encoding/decoding system.

WWW World Wide Web, often known simply as the web. Global collection of servers that carry documentation formatted in HTML. Many documents include hot links to other documents or web pages.

**xD** A memory card used by some digital cameras.

XGA eXtended Graphics Array A display with 1,024 x 768 resolution.

XML eXtensible Markup Language. Programming language that enables web page or interative TV designers to tag information.





# DX and Satellite Reception

Terrestrial DX and satellite TV reception reports. Broadcast and satellite TV news. The new DVB-S2 standard. Roger Bunney reports



Count-down for an FR3 VTR programme insert. Received via Telecom 2D (8°W).

The 2004 Sporadic E season eventually started. Unusually, it was quite a drawn-out business. In fact it was quite unlike any other season I've experienced over the years. Sometimes the season opens with a bang and fades out within weeks. For it to lift in late June is unusual. Reception has also decreased in comparison with previous years. At the time of writing, the Spanish (TVE) Band I transmitters are still being received here. We'll see how long this lasts – they were due to close at the end of June. The following is the log of SpE pictures identified onscreen:

5/6/04	RAI (Italy) ch. IA; Italy (private) ch. E2-
	(48·23MHz); TVE (Spain) ch. E3.
10/6/04	TVE E2, 3; BTV (Belarus) R1, 2; LTV (Lithuania)
	R2: +PTT (Switzerland) E3.
11/6/04	TVE E2; RTP (Portugal) E3; BTV R1; MoTV
	(Moldova) R2.
14/6/04	RTP E2, 3.
15/6/04	RAI IA, B; Italy (private) E3; LRT (Latvia) R2;
	SVT (Sweden) E3; YT (Ukraine) R2; BTV R1; TVE
	E2; CP+ (Canal Plus, France) L2.
18/6 04	TVE E2, 3; ETV (Estonia) R2; Tele-A (Italy) E2-:
	RALIA.
23/6/04	RAI IA, B; Italy (private) E2- (47.72MHz).
24 6/04	TVE E3; RAI IA, B; Italy (private) E2-
	(47-72MHz); NRK (Norway) E4; RTL Klub
	(Hungary) R2.
25/6/04	RAI IA, B; Italy (private) E2– (47·72MHz).
26/6/04	TVE E2, 3.
27/6/04	TVE E2, 3; RIA IA, B; CRO (Crotia) E4.
28/6/04	RALIA.
29/6/04	TVE E2. 3.
27,0104	

Several of the SpE openings lasted for hours, with low-level signals. There have been no reports to date of reception from Arab transmitters. There were several reports of an Italian commercial station being received at 47.72MHz: this is either a new channel or Tele-A. previously at 47.96MHz, has moved to a lower frequency. Peter Schubert (Rainham, Essex) mentions that during the June 19/20 weekend there was interference in Band I from a land-based pirate station.

Very settled, hot weather across the UK from June 12 produced a tropospheric lift, with French TV being received in the south and Band III and UHF stations in Germany, Denmark and the Benelux countries being received in the south and south east.

Hopefully conditions will have improved by the next time I report.

Satellite sightings

It has been a busy period in the Clarke Belt, with President Bush travelling to Italy, D-day, the Pope on his travels, the EU elections and, of course, Iraq.

The UP4 feeder for APTN fired up during the late evening of June 3, at 10·972GHz V (symbol rate 4,167, FEC 5/6) via Eutelsat W1 (10°E). Eventually, at about 2300 hours, approaching aircraft lights were seen in the sky. It was Air Force 1, but with his staff and entourage rather than the President himself. Perhaps ten minutes later Air Force 2 landed, this time with the President. There were two lots of long black limos, perhaps a security measure. He opted for the second and was quickly whisked into the darkness. He had arrived for talks about Iraq with the Italian president, before moving on to France for the D-day events.

On June 25 the President paid a visit to his old friend Bertie Ahern, the Irish prime minister, and attend the EU summit meeting, which was being hosted by Ireland. Landing at Shannon Airport on AF-I, he was quickly driven to Dromoland Castle, Co. Clare. There was the usual security: a long procession of support vehicles, with an ambulance at the rear. But there a new one, a black communications van with four tall, thick base-

mounted aerials, suggesting higher-gain co-linear arrays instead of the usual loaded whip aerials. President Bush popped up again on the 27th, this time arriving at Ankara, Turkey. UP4 again presented the pictures, via W1 as above.

The Pope was also on his travels, starting just up the road from the Vatican in Switzerland on the 5th. He appeared at a sports hall near Berne. There was extensive news coverage, particularly via Eutelsat W3 (7°E), with three EBU circuits at different frequencies identified as Pope 1 through to Pope 3 and Eurovision. The Swiss uplink truck SUI-9 provided the pictures, at 10.961, 10.967 and 10.973GHz H with an unusual SR of 4,433 and FEC 7/8. The Italian truck Videopui was also present in Berne, with output via Eutelsat W3 at 11.192GHz H (5.632, 3/4).

Eutelsat W3 has a set of three EBU feeders that uplink from Baghdad at 11.098, 11.104 and 11.110GHz H (4,433, 7/8). They are called Path 1, 2 and 3 and tend to close down later at night.

On June 3 I was very lucky to catch a rare Serbian digital feeder via W3, with a short live report at 11-091GHz H (6,666, 7/8). The identifications were 'YSM 001' and 'RTV Serbia DSNG1'.

BFBS (the British Forces Broadcasting Service) makes extensive use of Eutelsat W3. If you check at 11·327GHz V (27,500, 3/4) you will find several encrypted TV channels – mainly compilations of UK TV network programming – and numerous radio services. These all identify their target audiences, such as the Falklands, Bosnia, etc. The radio channels are unencrypted, so it's easy to catch up on *The Archers* if you missed the last episode!

Telstar 12 (15°W) is not a very active satellite, but an interesting offering is available at 12·610GHz H (19,265, 2/3). There are about eleven TV channels and six radio channels (at mid June), mostly unencrypted. These seem to be mainly TV channels produced off-shore – London, the US etc. – aimed at specific countries across the Middle East and SE Asia. 'Omid Iran' and 'Via Persia' are obvious, but 'Tzuchi' and 'Tamasha' are more difficult to identify. The Iranian channel includes commercials for US banks, services and other products. It's a strong signal with a 1m dish, but the selection of programme channel sources is very odd.

As President Bush was flying into Shannon Airport on the 25th a minor drama was being played out in Southampton Water. A few days previously the Queen Mary 2 was found to have had highly inflammable duct outlets fitted throughout, and additional fire-patrol teams stood by during her recent voyage. While on her twelve-hour stopover at Southampton, a large number of fire experts replaced nearly 1.700 alarms across the vast liner. The Meridian 8MBI TES-43 satellite truck set up its dish at Hythe, taking pretty pictures of the QM-2 in sunny Southampton Docks, with cloudless blue skies, and reported on fire alarms live for Meridian Tonight. All this was relayed via Telecom 2B (8°W) at 12·540GHz V (5,632, 3/4).

On the 21st Granada truck HTV BT TES-41 provided more drama on the shores at Milford Haven. Greenpeace activists had landed on the MVA12 (a navy tanker?) and were delaying its departure. A helicopter could be seen trying to land four security men, but was fended off. Meanwhile a lifeboat and pilot cutter were ploughing through the water at speed to attempt to board a pilot via a rope ladder. He too was unable to gain access to the ship. The next plan was to attempt to move the ship at 2200 hours. This was carried live for Harlech at 12·544GHz V (5,632, 3/4). Incidentally the Harlech identification, on colour bars, is now 'ITV WALES NEWS UKI-596 T41'.

With the loss of the CNN Newsource feeder via NSS 7, I've been spending less time on the Atlantic circuit. But Alan Richards (Skegness) suggests checking PAS-6/PAS-3R (43°W) for occasional news circuits. He has found that RTL NY often leases time via this slot at 12·650GHz H (30,800, 7/8), on an 24-hour ad hoc basis, usually relaying in NTSC form. One evening RTL NY engaged in on-screen editing: during a vox-pops type item on US Iraq policy the shooting down of an Apache helicopter was cut out.

World Cup football in Portugal and the EU elections dominated much of airwave time. The less said about these events the better,



A French satellite uplink truck at an OB location. The active caravan aerial on the small mast is used for terrestrial off-air cueing purposes.

#### **Broadcast** news

DTT expansion: The official start of DTT broadcasting in France will be on 1 March 2005, with 15 FTA channels available. By the autumn of 2005 15 pay-TV channels will be added and at least 50 per cent of the population should have access to DTT. The aim is for 85 per cent coverage by 2007, from 117 transmitter sites.

### ONLINE SHOPPING CHEAPER AND EASIER

www.elclondon.co.uk

TV, VIDEO SPARES AND ELECTRICAL ITEMS



### ELC EAST LONDON COMPONENTS 63 PLASHET GROVE, LONDON E6 1AD.

TWO MINUTES WALK FROM UPTON PARK TUBE STATION

TEL: 020 8472 4871 FAX: 020 8503 5926

E-mail: sales@elclondon.co.uk



An EBU identification caption via Eutelsat W3A (7°E).

Spanish broadcasters have asked the government to rethink digital TV, which at present only a small percentage of the population receives. Few watch the stations that have started transmissions, such as TVE, Tele-5 and Antena 3. The suggested analogue switch-off date is 31 December 2011.

According to the Azerbaijan Communications Ministry DTT tests are to start shortly in the capital Baku, with four-five channels. A Chinese company, Fushan Television Ltd., is to open a DTT service for the North of the Fiji island group, with twenty channels. The Czech telecommunications authority is upgrading the network to enable digital TV and radio services to be carried.

SBS Broadcasting: This company is to open a Flemish-language TV channel in Belgium during the autumn. It already operates VT4, which the new channel will complement. SBS also now owns 100 per cent of TVNorge (Norway), and has become a major player in the Scandinavian media field.

**Turkey:** TRT now provides Kurdish-language radio and TV services – the start was on June 7. The organisation has also started to provide Bosnian and various Arabic and Asian services, initially for a few hours weekly. The government is encouraging the private section to provide broadcasting in Kurdish and other languages.

Afghanistan: The new commercial TV channel opened in Kabul on May 23, and will soon be broadcasting for 18 hours a day. Other commercial interests propose to start TV broadcasting. As a result the national channel RTA plans to increase its output to an eventual 24 hours a day, with satellite transmission to cover the entire country.

### Satellite news

The new Intelsat satellite 10-02 was successfully launched on June 16, slotting in at 1°W. It will become operational during August, with 36 Ku-band and 70 C-band transponders giving coverage of Africa, the Middle East, Europe, Asia and parts of North and South America. Traffic will consist of data, broadcasting, internet operation and video. The Norwegian company TelenorSatellite Broadcasting is to take 50 per cent of the Kuband capacity for use across Scandinavia. Once services have been transferred to 10-02 from Intelsat 707 the latter will be moved to 53°W for operation across the Americas and the Atlantic path.

Eutelsat has leased twelve Ku-band transponders aboard the



The last post played at a US cemetery during the D-day anniversary on June 6, 2004. An FR3 OB feed for French TV via Telecom 2D (8°W).

Russian satellite Express AM22 at 53° E. The organisation also leases Express 3A capacity at 11°W.

Eutelsat and Intelsat have given approval to the Swe-Dish terminal package. This suitcase-sized equipment can be carried and used by a single operator to provide uplinking of broadband video, SNG and data content.

CCTV (Chinese Central Television) is to start up to four TV channels for overseas services during the next twelve months. Initially there will be a French- and a Spanish-language channel, to be followed by one or two Chinese-language channels in early 2005. The channels will provide news, entertainment and programmes about Chinese life and culture. There is already an English-language channel, CCTV-9, and an overseas Chinese-language channel, CCTV4.

In early June Dubai TV launched a 24-hour service providing news and entertainment for Middle Eastern viewers. Since the opening of a major TV production centre (Media City) Dubai has raised its broadcasting presence. The centre produces the al-Arabiya 24-hour news channel.

If government agreement is obtained, a commercial TV channel is to be started in Bahrain.

Two Nigerian satellite pay-TV services have been launched, trendTV and Frontage Satellite Television (FSTV), offering over sixty channels that are produced in and uplinked from the UK. They will be in competition with the established South African MultiChoice pay-TV service.

### The DVB-S2 standard

A note on the new DVB-S2 standard for digital satellite broadcasting appeared in our May issue News pages (see page 388). Its use of ACM (adaptive coding and modulation) enables the transmission parameters to be varied to suite requirements. Some further information on the standard appeared in the June 2004 issue of the New Zealand trade magazine SatFACTS.

The standard enables individual channels within a multiplex to use their own symbol rates (SR) and forward error correction (FEC). Those used to chasing after various satellite feeds will have experience of the wide variety of digital transmission parameters in use, but until now individual broadcast multiplexes have used a common standard. FEC has an increased range of 1/4 to 9/10. The changes will enable more programming to be squeezed into a multiplex. A 'blind-search' technique may be needed in DVB-S2 receiving equipment.

DVB-S2 could be with us some time over the next eighteen months.



# It takes a big catalogue to give you all the remote controls you need!


We didn't mean for it to be so big, it's just that when we asked you what was needed by the industry the answer was —the most definitive remote control cross reference available in the European market.

We listened to you and the result is our latest 2004/2005 remote control catalogue, it is high 456 pages listing over 15,000 models, 22,000 part numbers handset numbers and 4,400 original handset flustrations. It is the most complete guide to remote controls ever produced.

As now modes one being added to our range every day even a catalogue each as the will not contain the time additions to our range since printing. No problem! Simply check for the model year require on our vertalle wave choose electromiss could

Over the next two months your Classic distributor will be sending you your very own copy of the catalogue. If you do not receive your copy or you need An eliditional copy contact your sould Classic distributor, phone as on Glo35-278/78 or email its at sales letassic electronics could





# **AUDIO FAULTS**

Reports from **Amrith Ramjewan** Carl T. Heinlein **Chris Bowers Roy Blaber Philip Rosbottom Geoff Darby** 

We welcome fault reports from readers payment for each fault is made after publication.

Reports can be sent by post to:

**Television Magazine Fault Reports,** Highbury Business, Media House, Azalea Drive, Swanley, Kent BR8 8HU

or e-mailed to: t.winford@highburybiz.com Sony HCD-XB6

There was no audio output from this hi-fi system though the audio amplifier was OK. I discovered that audio wasn't reaching the output stages because IC102 (MC14052) was faulty and didn't switch the audio through. A.R.

### Kenwood A71

This 15-year old amplifier didn't work because of a blown and inaccessible thermal fuse in the primary winding of the mains transformer - the cause had been a shorted speaker line. An official Kenwood agent had been unable to repair the amplifier as the transformer is no longer available. It was otherwise in good condition, and is the vital link in a system that consists of a graphic equaliser, tuner, turntable and cassette player.

The transformer has two secondary windings, one providing a 16V output and the other 34/25/0/25/34V feeds. The supply obtained from the 25/0/25V winding is fed to all the early stages of the amplifier and also the output stage when the loudspeaker load switch is set to  $4\Omega$ . The higher supply obtained from the 34/0/34V tappings is used by the output stage when the loudspeaker load switch is set to  $8\Omega$ .

I drew up a specification for the transformer with the intention of having a replacement wound, but unfortunately a one-off transformer would have cost over £100 (half a dozen would have cost £25 each). So an alternative approach was necessary. I found that feeding the amplifier with 24/0/24V produced an acceptable 36W into an  $8\Omega$  load, the output into a  $4\Omega$ load being in the 40W range. So I decided to fit two separate RS transformers to provide 15V and 24/0/24V. The ones selected were the RS 805-316 (24/0/24V at 2A) and RS 805-142 (0-15V at 3.3A), the total cost being just over £20 plus VAT.

The transformers were fitted with external hum-reducing copper bands before installation. This was done because the original transformer had one, and it was safer to fit them as a precaution rather than having to remove the transformers later and fit bands if hum had been found to be a problem. It's advisable to link out the  $4/8\Omega$  load switch: I did this on the PCB. The modification was a complete success.

It must be remembered that the amplifier is of double-insulated construction and that the original transformer had a thermal fuse while the RS ones require separate fuses. The need to ensure the integrity of the double-insulation must be kept in mind when rewiring. The ratings of the two fuses inserted in the live mains feeds to the new transformers were 315mAT for the

15V unit and 630mAT for the 24/0/24V unit. C.T.H.

Sony CDP-XE370

The drawer of this CD player would open automatically when the unit was switched on or when the play button was pressed. A check on the CD loading assembly revealed the cause: the loading belt was slipping on the loading mechanism pulley, because excessive grease from the pulley had got on to the belt. Once the belt and pulley had been cleaned there was normal loading and playing. C.B.

Sony TA-VE100

This unit would switch itself off intermittently. The cause of the problem was dryjoints at connector CN505 on the small power switchboard on the front panel. Resoldering the pins cured the trouble. C.B.

Sony MDS-JE520

This unit was stuck in standby. A check on the printed side of the main board revealed the cause, which was dry-joints at C411 (15,000 µF, 16V, 85°C working). Normal power-on operation was restored once the capacitor had been resoldered. C.B.

Sony CFD-S38L
The CD player simply showed 'no disc' in the display. A look inside the unit revealed the cause: a fine layer of dust or talc on the optical pickup. The lens was cleaned using a Sony CD lens cleaning solution and a cotton bud. This restored normal playback operation. C.B.

Sony CFD-S28L

There was no CD operation and distorted audio with this unit. A check inside soon revealed the cause: poor soldering at transistor Q955. Once it had been resoldered there was normal CD playback and sound output. C.B.

Sony HCD-101

This compact hi-fi system wouldn't accept a CD or play one if it was loaded manually. The cause was no 7V supply to the motors. There are several fusible resistors that can go open-circuit in this unit, but on this occasion replacing the 28-way ribbon cable between the power board and board BD cured the fault. R.B.

#### Sansui AU505

The complaint with this unit, which dates from 1975, was crackles and pops from the speakers. I found that there were dry-joints on the filter board and the transistors were noisy - they were replaced with BC184LCs obtained from Farnell. In addition the preamplifier transistors in both channels, on the preamplifier board, needed replacement (they must have had a bad batch of 2SC871s) and the power amplifier board needed a general resoldering. P.R.

### Sony TA1140

This unit, which dates from 1973, was cutting out on one channel - the small thermal cutout Sony used in the early Seventies was tripping. Checks on the power amplifier transistors showed that they were OK, and resoldering the PCB provided a cure initially. Then, after resoldering the other channel, the amplifier started making pops etc. through the speakers. I ended up by removing the old solder from the transistor connections. and all the old solder flux. This, followed by resoldering, cured the faults in both channels. The solder Sony uses, even now, leaves something to be desired. I suspect that the old flux had become conductive. P.R.

### **Technics SU-V60**

This amplifier worked when using the 'CD direct' facility but none of the other inputs worked. The preamplifier/main amplifier links were missing! P.R.

### **Harman Kardon Citation 16**

This monster amplifier (see photo) that dates from 1977 had a fault in one channel, whose output was at -60V with an unnerving current capacity: any speaker connected to it would have been vaporised. There are no fuses nor offset protection – it dates from the time when amplifiers were amplifiers and speakers were nervous. The output from the UA739 input op-amp was at -10V (its supplies are ±10V), while the output to the speakers was as above. Not quite right!

I suspected a fault in the op-amp circuit and replaced the chip (it's a highgain, 14-pin device with a bandwidth of 1MHz – I obtained one from CPC). This cleared the output offset, but the quiescent current was non-existent. All the Uniwatt transistors on the PCB were replaced, and the MJE340/350 pair. The two neon 'on' indicators had to be replaced, and one of the relay contacts had been bridged with a solder blob.

After sorting all that out the amplifier produced stunning dynamics! For the sake of my speakers' sanity, I added a couple of 5A fuses in the outputs.

Subsequently I found that setting the quiescent current as specified in the service data, i.e. for 10mV across the  $0.5\Omega$  resistor at the top of the heatsink, resulted in the output transistors running exces-

sively hot. The voltage had to be set a lot lower. I then found that the resistor's value was lower than the  $0.5\Omega$  it should have been. P.R.

#### **Technics SL-P1**

This 1984-vintage CD player wouldn't play discs because the traverse rails were jammed with dust. All that was required was cleaning and lubrication. P.R.

### **Denon UD-M3**

There was no mechanical action with the CD deck. When the open/close

button was pressed the display said "open" but that's as far as it went. The cause was simple: the 500mA protector PR003 for the 8V motor supply was open-circuit. It's not so simple to replace however, being buried at the very bottom of the unit, on the underside of the PCB, where you can't get at it.

Failure of this protector is quite common, and has been mentioned before. It has been suggested that the basic cause is a dodgy motor associated with the traverse assembly. All I can say is that I have replaced several of these fuses and have never had a comeback. G.D.

### Philips CDR765

This CD recorder/copier has two decks, one record/playback and the other playback only. It arrived dead, with a note that said "power supply fault". When I applied power there was very little activity from the chopper power supply apart from some gentle pulsing. It was much the same as what you get with various Philips DVD models when one of the rectifiers on the secondary side of the power supply has failed.

In view of this, my first move was to check each of the diodes in the power supply with an ohmmeter. D6120, which produces the 5V supply, proved to be short-circuit. A replacement got the unit working again but, in my humble opinion, this device runs far too hot for its own good. So I added a small, flat heatsink to its plastic flatpack. The result was a significant drop in the diode's case temperature. Hopefully this will ensure future reliability. G.D.

### Panasonic SJ-MR200

This personal MD unit read and played discs perfectly – provided it was left alone on its back. If it was picked up it



The Harman Kardon Citation 16 amplifier.

could be shaken in the horizontal plane quite violently without problem, but as soon as it was tilted by about 45° in any direction it stopped playing and the disc could be heard and felt running up to a high speed


I thought this was going to be a really nasty problem but, when the lower cover was removed, a surface-mounted crystal of some 16MHz or so fell out on to the bench! It was easy to see where it had come from on the PCB – the circuit reference number is X101. There was plenty of solder on the PCB pads, but none at all had adhered to the component's feet. Once these had been tinned and then solder-mopped flat I was able to reposition it and, with a fine-tipped iron, reflow the solder. The player then behaved faultlessly, tipped at any angle and shaken as hard as you like! G.D.

#### **Denon DC35**

When power was applied to this unit the tray of its CD three-changer kept ejecting and returning every few seconds. After removing the covers I noticed that two screws were missing from the top part of the changer assembly. So I guessed that it had been off recently, probably to remove a jammed disc or to clean the laser.

When I looked a little closer I saw that a small white flexiprint on the left side of the changer was disconnected. Its socket is hidden under a little sub-board. It appears to carry data from the deck position sensors, so this would account for the symptoms.

Whoever had removed the top had probably inadvertently pulled out this cable and not spotted it during reassembly. Plugging it back in restored normal operation, and two screws to replace the missing ones completed the repair. G.D.



### VCR CLINIC

Reports from
Eugene Trundle
Chris Bowers
Steve Roberts
David I. Scott
Mike Leach
Roy Blaber
and
Andrew Duggan

We welcome fault reports from readers – payment for each fault is made after publication.

Reports can be sent by post to:

Television Magazine Fault Reports, Highbury Business, Media House, Azalea Drive, Swanley, Kent BR8 8HU

or e-mailed to: t.winford@highburybiz.com

#### JVC HRV605

This machine, still under guarantee, was brought in with the complaint that pictures from its own recordings played back with vertical juddering. On test we found that the symptom was confined to the LP mode, in which the off-tape carrier envelope was 'bottle-necked' at the beginning of the head scan. The cause was low back tension. It was cured by fitting a new tension band and adjusting its regulator. E.T.

Sony SLV-SE830G

Mode-switch problems usually occur when a machine has been in use for some years, as the contacts become oxidised or the wiper fingers lose their spring tension. Sometimes, in relatively new machines, problems are caused by grease that's packed into the switch assembly during manufacture. And so it was in this case, the result being odd misbehaviour of the deck mechanics. A typical symptom was failure to eject the cassette fully. E.T.

Sony SLV-SE730G

The complaint with this VCR was poor play-back and record. A visual inspection of the cassette mechanism base assembly revealed the cause: the straight guide pole that leads on to the capstan had snapped. All that was required was to bond the guide pole back in place. This restored normal playback and record operation. C.B.

### **LG N30I**

I have experienced a couple of faults with these machines. First, intermittent deck operation and weird symbols in the display can be caused by the 31DQ04 diode DP08, which forms part of the 5V sys arrangement. Don't be tempted to fit any old diode in its place. If you can't obtain a 31DQ04, use a BY329-800. This is a fast-recovery type and is rated at 8A. Fitting a BY229-800 will result in a loud explosion after about a minute, as I discovered!

The second fault is failure of the tuning voltage because the 33V zener diode ZD701 and the associated 470 $\Omega$  resistor R701 is faulty. For some strange reason the diode goes short-circuit and the resistor low in value, not open-circuit.

I've had both of these faults, which have developed at the same time, in some of these models. Strange! S.R.

Ferguson FV71

There was no operation because the power supply was dead. This fault was cured by replacing CP07 ( $10\mu$ F), CP08 ( $100\mu$ F) and CP71 ( $10\mu$ F). But I wasn't happy with the display, which was almost invisible in standby and only marginally brighter when the machine was switched on. I suspected further capacitor problems and, for once, was right: CP41 ( $220\mu$ F) had dried up and lost most of

its capacitance. A replacement restored normal display brightness in both the standby and live modes. **D.I.S.** 

### GoldStar RQ2931

This fault was easy to diagnose but not so easy to repair. The owner complained that TV reception and the recordings made by this VCR weren't very good, though it played back recordings made by other machines without any problems. When he connected the aerial lead to his TV set directly reception was OK. So it had to be the VCR.

Its aerial socket was broken of course, though this wasn't immediately obvious. The outer and inner conductors appeared to be solid physically, but the insulator between them had cracked and there was a resistive path across them, possibly because water had travelled down the cable from the roofmounted aerial. This was the cause of the severe signal degradation.

Unfortunately a complete strip-down was required to replace the socket. D.I.S.

### Sony SLV-SF90UX

There was no colour with this VCR's own recordings while good prerecorded tapes produced poor, grainy colour. As with all modern machines, it's difficult to do serious work while they are running. I took a stab in the dark and plumped for the LA1561 YC processor chip IC200, which is a surfacemounted device. Fortunately the replacement provided a complete cure. M.L.

### Panasonic NVHD600

This machine was dead with the STP3N60F1 chopper FET Q1101 short-circuit. In addition I had to replace IC1101 (TDA4505-03), C1115 (47 $\mu$ F), C1116 (47 $\mu$ F) and C1134 (680 $\mu$ F). C1134 is on the secondary side of the power supply and was leaking. **R.B.** 

Ferguson FV21 etc

A problem you can get with these oldies is that the cassette doesn't load properly and is a loose fit in the carriage. Ferguson added 3mm strips of felt or chamois leather, sticking them with double-sided tape to the two springs in the top of the carriage. This holds the cassette firmly in place while loading.

I've used this modification with other VCRs as well. **R.B.** 

**Grundig TVR3815** 

The problem with this combi unit was with the tape section. It would accept a tape, lace up then power down. After removing the back cover I could see that there was no drum rotation while it was lacing. I removed the TV section to get at the tape deck, then replaced the drum motor – obtaining one from a unit in our scrap yard department. A good soak test showed that the unit then worked without any problems. A.D.

### GV 198



### PROMAX



### **FEATURES INCLUDE:**

Suitable for Televisions, projectors and flat screens

PATTERN GENERATOR

- Covers 4:3 and 16:9 formats
- Tunable RF modulator between 37MHz and 865MHz
- Tunable by channel (CCIR, OIRT or FCC) or frequency
- PAL / SECAM / NTSC Colour Systems
- B / G / D / K / L / I / M / N Standards
- Composite Video and Sync outputs
- High Quality Construction
- 10 Front panel memories
- EUROCONNECTOR interface
- Electronic Attenuator
- · Compact and Strong
- User friendly
- Attractive Price
- Clear LCD Display
- Available from Stock
- Full After Sales Service





FOR ELECTRONIC TEST EQUIPMENT, THERE IS NO WIDER CHOICE THAN WITH PROMAX



### **ALBAN ELECTRONICS LIMITED**

#### THE PROMAX SERVICE CENTRE

6 Caxton Centre, Porters Wood, St. Albans, Hertfordshire, AL3 6XT.

> TEL: 01727 B32266 FAX: 01727 B10546

WEB: www.albanelectronica.co.uk EMAIL: info@albanelectronica.co.uk

SALES + SERVICE + CALIBRATION



### COMPUTER MONITOR PATTERN GENERATOR

In the world of computer monitors, unlike those for televisiors, there is a multiplicity of different systems involved. To satisfy this incredible demand, PROMAX has designed the GV-241 a universal generator for the testing of computer monitors, which greatly facilitates their adjustment, control and repair.

- Test Patterns: Colour Bars; Red; Green; Blue; Scale of Greys; Cross hatch; Multiburst and White
- Outputs: R; B; G; CVS; HS; VS; CS; C1, C2, and C3

### AA 930 AUDIO ANALYSER



The AA-930 has been designed to facilitate the repair, tuning and analysis of audio frequency equipment in general. Hence, why the six indispensible measurement instruments from an audio service workshop have been combined into this one piece of test equipment. The AA-930 is equiped with RCA 600  $\Omega$  and DIN 47  $k\Omega$  connectors for the inputs and outputs. In addition, two BNC connectors on the front panel and two RCA connectors on the rear panel allow th user to view all of the signals measured by the instruments.

- Low Frequency Generator
- Wow and Flutter Measurement
- Distortion Meter
- Stereo Watt Meter
- Millivolt Meter
- Azimut



# TA 903B CRT REJUVENATOR

The TA-903B has been designed to analyse and rejuvenate the cathode ray tubes (CRT) of colour and black and white televisions and monitors. The user can detect and depending upon circumstances repair the leakage or short cicuits, simultaneously measure the current of the RGB cathodes in the cut off point, trace the voltage / current characteristics and rejuvenate each of the three cathodes independently.



### TV FAULT FINDING

Reports from Philip Salkeld **Jerry Fedorak** Philip Laws **Roy Blaber Dave Husband Gary Laidler James Grant** Glyn Dickinson and **Charles Ritchie** 

We welcome fault reports from readers - payment for each fault is made after publication.

Reports can be sent by post to:

**Television Magazine Fault Reports,** Highbury Business, Media House. Azalea Drive, Swanley, **Kent BR8 8HU** 

or e-mailed to: t.winford@highburybiz.com

### Bush WS7674 (PT92 chassis)

I've had two dead sets with the green LED on, giving you the impression that there is either no line drive or it's being pulled down. In each case however the line output transformer was the cause of the problem. So when this one came in with the same symptoms I immediately ordered a new LOPT, only to find that it made no difference.

After clearing my head I started to check the outputs from the transformer, and found a short-circuit across the output from DD01. This provides the 200V supply for the TDA6107Q RGB output chip on the CRT base panel. Disconnection of R006 (47 $\Omega$ , 0.5W) on the base panel proved that the short was at pin 6 of the IC. The set was back in working order once a new TDA6107Q chip had been fitted - and I now have a spare line output transformer! P.S.

### Sony KV32FQ75U (AE5 chassis)

This set was dead with the usual short-circuit 2SC5480 line output transistor (Q6804). I had one in stock, so I fitted it nervously without replacing the line output transformer, fully expecting it to fail at switch on. To my amazement it survived, but I then noticed that the LED at the front of the set was blinking four times. This indicates that the set is in the vertical protection state.

A quick check at the field output IC

proved that there were no shorts, and further checks brought me to the feed resistors R6895/6 ( $0.\overline{47}\Omega$ , 0.5W) which were both open-circuit. They provide the ±15V feeds for the field output IC. Once they had been replaced the set came back to life with no further problems. Sony sets are the most unpredictable ones I work on. P.S.

### Philips 28PW6006/05 (SL01.1E chassis)

The customer complained about a flickering picture with a clicking noise. When the set was brought into the workshop I found that the symptoms were as described, and was quite surprised that the clicking noise came from the CRT base socket. The clicking stopped when I disconnected the lead from the firstanode control to the base. A check at the lead with my voltmeter produced a reading of over 1kV - it should have been about half that.

Replacement of the line output transformer, part no. 312813821341, restored the correct first-anode voltage. You don't often get too much of something. P.S.

### Hitachi C28W511N/311 (A7 chassis)

This set was dead. My first step, to disconnect R751 in the HT feed to the line output stage, restored the 150V supply. A check on the BU2508AF line output transistor Q751 then revealed that it was short-circuit base-to-emitter (this was done with the transistor removed from the set). It's a sure indication that there's a line-drive fault, and a dry-joint was duly found at one of the pins of the line driver transformer T702. P.S.

### Hitachi C28WF540N

This in-warranty set had sound but no raster. When the setting of the first anode control was advanced there was a picture with lack of contrast. I have to thank Hitachi technical for assistance at this point: I was told that the 100pF surfacemounted capacitor C385 was short-circuit. It's next to the tuner unit, under two black wires. P.S.

### Sony KV25K5U (FE1 chassis)

When one of these sets comes in dead with the LED blinking four times then a pause then the LED does it again, the set is in the excess-current protection mode. The usual cause of the trouble is that the line output transformer T511, part no. 145326411, has developed shorted turns. P.S.

### Samsuna CI3352XT

This colour portable came in with the red LED on. When it was brought out of

standby with the remote-control unit the fault could be seen: smoke was coming from the side of the line output transformer. The part no. is FCM-2014FL. An HR replacement is available, so I ordered one of these. When it was fitted the set produced a good picture. J.F.

### Sharp C1430H

This portable produced a full picture at switch on, but once it had warmed up there was field collapse. A check around the field output chip IC501 revealed a number of dry-joints. The set worked reliably once these had been attended to. J.F.

### Bush 2571NTX

This set was dead with a faulty power supply. The following items had to be replaced: D802, D804, D826, D827, R817 and Q802. Once this had been done I was rewarded with sound and a picture. J.F.

### Sharp 66ES03H

There was no picture and the LED was flashing between orange and green. Cold checks showed that the BUH515 line output transistor Q602 was short-circuit. No other shorts were found, but C613 and C608 were dry-jointed. I fitted a new BUH515, resoldered the connections, crossed my fingers, switched on and was rewarded with good results. For good measure I checked the scan-coil plug, as dry-joints tend to develop here. J.F.

### Decca/Tatung F chassis

A number of sets fitted with this chassis have come my way with the following fault symptom: reverts to standby with the LED flashing four times. This indicates that the set has been unable to achieve black-level clamping/auto greyscale tracking. The cause is usually one or more of the three  $180k\Omega$  resistors R909, R913 and R922 on the tube base panel. It's best to replace all three with high-stability, metal-film resistors. **P.L.** 

### Philips 25PT4493 (L6.3 AA chassis)

This set seemed to be lifeless but checks showed that the power supply was running and the HT voltage was correct. Further investigation revealed that the 5V supply for the microcontroller chip was missing. The culprit was transistor Tr7505 (BC337) which was open-circuit. P.L.

### Panasonic TX32PK3 (EURO-4 chassis)

This set would come out of standby for about six seconds then revert to standby. During its on time an EHT rustle could be heard and a faint blank raster was visible when the setting of the A1/G2 control

was advanced.

I checked the various protection lines and found that the voltage at pin 71 (VPROT) of the main microcontroller chip was low. This led me to the VDP chip, where the field flyback pulses were missing at pin 11. As I knew that full field scanning was possible, I followed the path of the VFLB pulses and found that chip capacitor C454 (220nF) was open-circuit. **P.L**.

### Decca D20TFG5

If the symptoms are stuck in standby with a whistling power supply, check the HT voltage which, even in standby, should be near its correct value. If it's low at about 40V, replace C809 ( $100\mu\text{F}$ , 250V). P.L.

### Philips 25PT482 (GR2.2 AA chassis)

"Goes off" said the fault report that came with this set. It remained on once the usual dry-joints around the line output transformer had been attended to. But, while it was on soak test, the picture occasionally faded to snow.

The tuner wasn't at all sensitive to tapping, so I was able to take some voltage readings in the fault condition and found that the AGC voltage fell from a nominal 6V to zero. I followed the source back to the large IF module, where this was the only voltage that varied. Inspection with a magnifier revealed that the joint at R3013 was cracked – this resistor supplies bias to pin 10 of the IF chip. Resoldering provided a lasting cure.

I subsequently had another Philips set with a similar IF module and the same fault. **P.L.** 

### Sharp 21HS50H

The fault sympton with this fairly new set was colour smearing and ringing, somewhat like a delay-line problem. I eventually traced the cause to R804 ( $100\Omega$ ) which was open-circuit. **R.B.** 

### **Amstrad CTV280**

For intermittent Nicam sound with some crackling, try replacing Q1. It's a 6.522MHz crystal. **R.B.** 

#### Grundig WF70-3020

After two minutes the field scanning started to cramp then fold over at the top of the screen. Checks around the field output chip IC401 showed that the 12V supply was low. The cause was R465, which had gone high in value. It feeds the 12V regulator IC403. R.B.

### Sharp 21HS50H

The complaint was no sound. Going into the service mode to make sure that the set

was working to the correct standard, I wondered whether this could be another EEP-ROM fault. It was. I obtained a replacement from Willow Vale and, after reprogramming, there was perfect sound. R.B.

### Hitachi A7 chassis

I repaired two sets that were fitted with this chassis on the same day, so perhaps it's a common fault. They were both stuck in standby because the 18V regulator, which receives a line output stage derived input, was dry-jointed. This is not unusual. But, after resoldering the regulator, the first set produced a picture only a couple of inches high at the bottom of the screen while the second one had excessive width and poor EW correction. Both these faults were cured by replacing the TDA8843 jungle chip IC501. So be careful when you give an estimate for a straightforward regulator dry-joint repair - you may need to include the cost of a TDA8843 chip. D.H.

#### Beko 26414R

This set was dead with the 1.25AT fuse FU102 blown. Suspecting a power-supply blow up. I checked across the chopper FET which read short-circuit. When I took it out a little voice said check it again. I did, and it read OK. But the short was still present on the board. It disappeared when the chopper transformer TR101 was removed. I obtained a replacement from SEME. part no. PTX6075, at a very reasonable cost. G.L.

### Goodmans 255NS (Daewoo CP775 chassis)

The fault symptom with this set was field collapse. In addition to a TDA8351 field output chip (I301) I decided to quote for a new line output transformer, as it was the original one and I have had so many of them fail. When I fitted the replacements I found that there was field foldover across the top three inches of the screen (I love this job really!). To cut a long story short, C305 and C403 (both  $470\mu F$ ) were low in value and had damaged the new TDA8351 chip at switch on. They are right behind the nice warm field output stage heatsink! G.L.

### Matsui 2196N

I didn't recognise the chassis in this set—it looks very like a Beko one. The set was dead and checks showed that the 5N90 chopper FET Q101 was short-circuit and the 5·6 $\Omega$ , 5W surge-limiter resistor R101 was open-circuit. In this situation it's always a good idea to check the high-value resistor in the power supply. R109 (330k $\Omega$ ) was open-circuit. R108 (220k $\Omega$ ) read all right, but I decid-

ed to change it anyway.

The set worked once the replacements had been fitted, but came back a week later – the mains bridge rectifier's reservoir capacitor C105 ( $100\mu F$ , 400V) had failed. Fortunately the components I had fitted were all OK. I replaced C105 and gave the set a long soak test, which proved that all was now well. **G.L.** 

### Hitachi C28WF540N (11AK33 chassis)

This set was tripping. I suspected the line output transistor, but this proved to be OK. So I checked the rectifiers on the secondary side of the chopper transformer and found that D118 (UF5402) was short-circuit. A replacement restored normal operation. G.L.

### Matsui 1091X

All that happened when this set was switched on was that the relay clicked. It didn't take me long to find that D552 was short-circuit – it was a bit discoloured. I couldn't find any reason for its failure, and the set worked when a replacement had been fitted. But I decided to replace C651 ( $100\mu F$ ), C653 ( $1\mu F$ ) and C654 ( $33\mu F$ ) as well as they looked very tired. They live in the shadow of R651, a 10W wire-wound resistor in the power supply. **G.L.** 

### Wharfedale T2801

This set produced a faint whistle from the line output stage but little else. Visual inspection revealed that a once blue capacitor was now a charred wreck. It was CD27 (2·2nF, 2kV). A replacement cured the fault. G.L.

#### **Grundig TVR5540FT**

I've had a number of these sets in recently, all with the same fault. The standby relay clicks and the set will not come on. Check the voltage at the output of the standby power supply. If this is low, at less than 6V, replace C840 (47 $\mu$ F, 25V). It's in the feedback circuit to the TOP210PFI standby power supply IC. This usually cures the fault. If not, replace the IC as well. J.G.

### Philips 28PW6615 (MG1.1 chassis)

This widescreen set went into standby, the relay clicked, then a few seconds later the relay clicked out with the standby light flashing. The power supply is basically similar to that in the MD1.1 chassis so, having ascertained that the 320V supply was present at switch on and found that there was no drive to the chopper FET, I fitted a repair kit.

At switch on there was no difference! Pin 1 of the control IC receives a feed from the AC supply, and this was missing. Much investigation revealed the culprit – the relay! It contacted long enough to charge the mains bridge rectifier's reservoir capacitor, but not long enough for the IC to start. It's a 5V, 10A item, circuit reference 1002, part no. 4822 2801 0375. Willow Vale stocks it under code 16375RH. G.D.

### Hitachi C28W440TN (11AK33 chassis)

The description of the fault with this set was "bang"! This meant that the mains fuse had blown and Q100 (PN80) had exploded. I replaced these items, also IC107 (MC33260), then started the set via a variac. The result was a controlled explosion.

Looking at the manual, I found that these components form a power-factor correction circuit that's not fitted in all sets. The main power supply tested OK, so it appeared that there had been damage to components in Q100's gate circuit. Checks revealed that R103 (22 $\Omega$ ), R105 (33 $\Omega$ ), R154 (1k $\Omega$ ) and D107 (LL4148) were open-circuit. They are all surface-mounted items. The service manual lists R103 and R105 as 39 $\Omega$  with R154 deleted. To be on the safe side I replaced all the components as they were originally. This restored normal operation. **G.D.** 

### Proline 28N1 (F19 chassis)

The picture was shifted down a few inches and the sound was very low. There was obviously EEPROM corruption, but where to start? The internet seemed to be a good idea and, with some searching and experimentation, I eventually found the service menu. You press and hold vol+while switching on, then press standby on the remote-control unit. Scroll and adjust are provided by the channel and volume keys respectively. To store, use the yellow (swap) key.

This procedure put the picture right, but the sound was still a problem. It was eventually restored to normal by reinitialising the IC and readjusting the parameters. To do this, scroll to the 'version' line in the menu and press V+. It will display 'busy' then reset. **G.D.** 

### Blaupunkt PM45-15VT (Grundig CUC7303 chassis)

The customer's complaint was sound OK but no picture for twenty minutes. When I switched the set on I heard a healthy buzz from the field scan coils and, turning up the A1 control on the LOPT, obtained a blank white raster with flyback lines. After turning the A1 control back I decided to have a look at the underside of the

PCB, and found dry-joints at the regulators and the field output chip IC400 (TDA3653B). But resoldering these items didn't cure the fault.

Time to get out the hairdryer and freezer. Heating around IC400 brought the picture back, but a replacement IC didn't make any difference. Replacing the flyback boost capacitor C402 ( $100\mu$ F, 35V) cured the fault: when I checked it with an ESR meter it was open-circuit. I hadn't checked C402 previously because when it goes low in value it usually causes field cramping at the top. C.R.

### Beko 20420T (AT4 chassis)

This set was dead and I soon found that the start-up resistor R104 (47k $\Omega$ , 1W) was discoloured and open-circuit. The set seemed to work all right when a replacement had been fitted – until I moved it to plug in the aerial. It then reverted to standby. I had already resoldered any suspicious joints in the power supply. There was HT at C104, but not at pin 7 of the chopper transformer. The only item between these points is fuse FU102 (1·25A). The fuse was OK, the problem being the fuseholder. Once I had retensioned the contacts the set behaved correctly.

In hindsight it was obvious why R104 had failed: as there was no supply from the feedback winding, R104 had been continuously trying to supply pin 6 of IC101 (TDA4605-2). C.R.

### A faulty plug top

An under-guarantee Panasonic set, Model TX14B4TL (Z185 chassis), was dead with the 5A fuse in the moulded plug top open-circuit. The internal fuse F801 was OK however, and no discernible shorts could be found in the power supply. I replaced the fuse, plugged the set in again and switched on at the socket. The fuse blew instantly. This was odd, because the set itself wasn't switched on at the time.

To save my dwindling supply of 5A fuses, I decided to connect a 500W halogen lamp across the fuseholder in the plug top instead. I then removed the switch (SW801) from the PCB in the set and switched on at the socket. The lamp lit up at full brightness. With the mains lead disconnected from the set the lamp still came on at full brightness. The plug top was faulty, a replacement restoring normal operation.

When I examined the plug top it looked OK. A meter connected between the live and neutral pins produced a reading of  $10k\Omega$ . I can only assume that the plug top had become carbonised internally and was breaking down when the mains voltage was applied. C.R.



POSSIBLY LARGEST & OLDEST EST, IN THE UK EST FOR BU YEARS

Wholesaler Distributors & Expert Agents of Domestic Electronics & Appliances

FULL RANGE OF FACTORY GRADED TV'S DVD / VIDEOS HI-FI SMALL & LARGE DOMESTIC GOODS

www.colourtrade.com WHOLESALE MADE EASY ON LINE, SIGN UP NOW FOR OUR WHOLESALE PRICES. ALL ORDERS DISPATCHED ON THE SAME DAY. TV's, DVD's, VCR & AUDIO

Over 40 years of genuine experience Experts on:-

Thomson • Sanyo • Beko • LG • Tatung • Ferguson Bush • Funal • Pacific • Dansai • Samsung & more

TECHNICAL SUPPORT 0907 076 70 80

MAIN DEALER

- Thompson
- Sanyo
- Beko











Tel: 0121 359 7020 Fax: 0121 359 6344

Phoenix House, 190 Bridge St. West, Newtown, Birmingham B19 2YT

Email: inquiries@colourtrade.com



Horizon Digital Satellite Meter

#### HDSM

- Signal Strength and BER displayed together
- 32 Transponders or 16 satellites, horizontal & vertical
- Audible tune-in, with back light
- DV8, C&Ku band, Mpeg. V Sat compatible
- Input dynamic range -65dBm---25dBm
- Input connector F-female. Input Imp 75 ohms
- Symbol Frequency rate from 1 Msps-45Msps
- Universal charger 100 V ~ 240 V Ac/ 12 W Intelligent Charger (CE approved) with delta V delta T detection Fast charge, then Trickle
- Run time with full charge (single LNB): Minimum 3 hours from 2.4Ah NiMH battery
- Figure of 8 mains input connector, 2.1 mm Female PSU plug for external charge via supplied car charger
- LNB short circuit protection 500 mA automatic limiter
- RF input range 950- 2150 MHz
- Computer interface Senai Port (COM 1.2.3 or 4) for
- Upgradeable software on satellite settings
- RF level can be displayed in dBuV (accurate to +-1d8) or linear scale (256 steps). Feature available in set up mode
- C/N (carner noise) is displayed in dB
- Quality (Pre B.E.R or bit error rate) locks on faster making it easier to lock on to the satellite initially typical lock in les than 100 mS
- instead of "found" to indicate lock of correct satellites actual B E.R can be displayed. Feature available in set up mode
- The quality (Pre B.E.R) bar graph can be logarithmic rather than liner, Making it easier to peak the dish and helps with weak satellites. Feature available in set-up mod
- Disego switch commands available in submenu



Horizon Digital Terrestrial Meter

#### HDTM

- Displays Signal Strength (R.F level) and Pre and Post BER
- Fast and accurate Pre BER in real time for easy pointing of aerial via built in COFDM. PASS and FAIL Indication in real time.
- 32 pre programmed transmitters (via website) or all channel step through
- Audible tune-in, with back light
- 7 or 8 MHz channels
- 2K and 8 K mode
- Automatic constellation VHF (band3) and UHF bands
- RF Input range 167-862 MHz
- input dynamic range =72dBm==20dBm
  input connector BNC, input imp 75 ohms. Loop through
- Built in universal charger 100-240 V Ac / 12 W. Intelligent charger (CE approved) with delta V delta T eletection. Fast charge, then Trickle
- Run time with full charge: Minimum 5 hours from 2.4 Ah NiMH battery
- Figure of 8 mains input connector, 2.1 mm female PSU plug for external charge via supplied car charger
- Computer Interface: Serial port (Com 1-4) for upgradeable soft ware on transmitters
- Supplied with leather case, mains lead, programming lead, car lead, IEC to BNC adapter and 2 off 10db attenuators

For a reliable solution! www,horizonhge,com



MiniSAT

- Cost effective Small and Compact
- Self powered via rechargeable NiMH batteries
- Measure two sats at same time
- Powered via built in batteries, charger or receiver
- Large graphic LCD display for all information
- Quick access keys for most functions
- Digital accurate and sensitive Built in backlight
- Built in sounder
- Measure voltage current and RF signal level, 22 K tone and DiSEqC  $\,$
- Can generate 22 K tone and DiSEgC and high or low voltage for LNB
- Supplied with NiMH batteries, mains charger, car charger, 2 x F to F leads and leather carrying case
- Option in setup for various defaults including different languages

#### Specification

- Input frequency 2X, 950 to 2150 MHz
- Input level 40 to 100 dBuy
- Voltmeter up to 30 V
- Current up to 1000mA
- 22 KHz detection and generation DISEOC 1.0 and 1.1 detection and generation
- Run time up to 2 hours
- Dimensions 140 x 70 x 40mm
- Weight 0.6 Kgs



Speed up your installations call now on +44 (0)20 8344 8230 or amail sales charge installations for a reliable solution

## TELEVISION BOOKS

The Television Book Service offers access to our team of specialist publishing experts. We can order any book or CD-ROM currently in print from War And Peace to the Newnes Guide to Television and Video Technology. All books are delivered free of charge within the UK unless otherwise stated. Contact us at the numbers below:

Telephone: 01737 812727 or 01737 812676

Fax: 01737 813526

Email: salesteam@boffinbooks.demon.co.uk

DVD

### DVD PLAYERS AND DRIVES

K F Ibrahim

This text is based on handson experience and acts as a

PR A Published in UK

Code 0 7506 5736 7

£24.99

### CLOSED CIRCUIT TELEVISION: CCTV INSTALLATION. MAINTENANCE AND OPERATION Ine Cieszynski

CCTV surveillance is one of the fastest growing areas in the security industry, and this is a thorough guide to the technical side of CCTV including installation, maintenance, video recording, cameros and monitors. The second edition is fully dual-standard for PAL and NTSC systems.

2nd edition ▲ Sept 2003 ▲ 256 pages Glossary A Index A PB A Publish

£24.99 (ad 0.7506 5728 6

### DICTIONARY OF VIDEO AND TELEVISION TECHNOLOGY

lack Tsatsoulin

This work provides comprehensive and contemporary information on the essential concepts and terms in video and television, including coverage of test and measurement procedures. The CD accompanying the text includes an electronic version of the book.

Sept 2002 ▲ 365 pages & CD-Rom Published in UK

Code 1 878707 99 X

£29.99

(College of North West London)

guide to DVD technology and its application, with a special focus on design issues. The principles of the subject are introduced from the basics, and DVD applications are illustrated by genuine technical information.

Aug 2003 ▲ 256 pages ▲ Glossary ▲ Index

& Video Technology

### ELECTRONIC CLASSICS: COLLECTING RESTORATION AND REPAIR

Andrew Emmerson

This text encompasses all aspects of buying, collecting, restoring, repairing, sourcing ports, professional services, clubs and societies. The first part covers technical ospects of restoration and details where camponents can be found; the second presents useful information for collectors.

Aug 1998 ▲ 256 pages ▲ Index 10 halftones ▲ 50 line illustrations ▲ P8 Published in UK

Code 0 7506 3788 9

£21.99

### INTRODUCTION TO DIGITAL SYSTEMS

John Crisp

This self-study text introduces digital electronics from first principles, before going on to cover all the main areos of knowledge and expertise. It covers the practicalities of designing and building circuits, including fault-finding and the use of test equipment.

Feb 2000 ▲ 302 pages ▲ Glossary ▲ Index PB A Published in UK

£18.99 Cade 0 7506 4583 0

### NEWNES DICTIONARY OF **ELECTRONICS**

S W Amos; R S Amos

Aimed at engineers, technicians and students working in the field of electronics, this dictionary provides clear and concise definitions, including TV, radio and computing terms, with illustrations and circuit diagrams

4th edition A Mar 2002 A 394 page: 100 illustrations ▲ PB ▲ Published in UK

Code 0 7506 5642 5

£12.99

Electronic

Handhook

### NEWNES **GUIDE TO TELEVISION** & VIDEO **TECHNOLOGY**

**Eugene Trundle** 

An exploration of television and video technology. It covers the fundamentals of digital television (satellite, cable and terrestrial) and digital video, as well as providing a grounding in analogue systems.

3rd edition ▲ Feb 2001 ▲ 432 pages ▲ Index

Code 0 7506 4810 4

£17.99

### NEWNES **GUIDE TO** DIGITAL TV

**Richard Brice** 

Covering all aspects of digital television, this text encomposses the electronics of the equipment, data

compression, television production, servicing and the different transition methods - terrestrial, so tellite and cable. The text has been updated with developments since the 2000 edition

2nd edition ▲ Oct 2002 ▲ 304 pages ▲ Index 45 illustrations ▲ 15 photographs ▲ HB Published in UK

Cada 0 7506 5721 9

£24.99

### PRACTICAL **ELECTRONIC FAUL** FINDING AND TROUBLESHOOTING

Robin Pain (Design Engineer, Cotag International Ltd)

A text using simple circu t examples to illustrate principles and concepts fundamental to the process of analog and digital fault finding. It aims to help the reader tackle any job, from fixing a TV to improving the sound of a hi-fi. A digital multimeter and oscilloscope are needed for these jobs.

Apr 1996 ▲ 284 pages ▲ Index 50 line illustrations ▲ P8 ▲ Published in UK

Code 0 7506 2461 2 £21.99

### PRACTICAL **ELECTRONICS** HANDBOOK

lan Sindair

A collection of all the key dota, facts, practical guidance and circuit design basics

needed by a spectrum of students, electronics enthusiasts, technicians and circuit designers. It provides explanations and practical guidance, and includes new sections on SHF techniques and

5th edition ▲ Feb 2000 ▲ 571 pages Illustrations ▲ P8 ▲ Published in UK

Code 0 7506 4585 7

£16.99

### RSGB RADIO & **ELECTRONICS** COOKBOOK

Radio Society of Great Britain

Only a basic knowledge of electronics is assumed for this collection of electronics projects, and it is ideal for all electronics and DIY enthosiasts and experimenters. Designed by the RSGB, the UK radio omateurs federation, the projects are clearly explained step by step.

Nov 2000 ▲ 336 pages ▲ PB ▲ Illustrations Published in IIK

Code 0 7506 5214 4

£17.99

### REFERENCE DATA FOR ENGINEERS: RADIO. ELECTRONICS, **COMPUTERS AND** COMMUNICATIONS

Mac E Van Valkenburg; Edited by Wendy Middleton

Written by professionals for professionals, this is a complete reference for engineers. As well as addressing radio technology dato, it covers digital electronics, camputers and communications.

9th edition ▲ Aug 2001 1568 pages & CD-Rom ▲ 1385 line illustrations HR A Published in UK

Code 0 7506 7291 9

£90.00

### SERVICE **ENGINEER'S POCKET BOOK**

Lewis & Sinclair This title aims to provide the

service engineer with all the necessory information to carry out work on domestic electronics equipment. The coverage ranges from satellite reception to NICAM. Both analogue and digital equipment are covered, and there are chapters on common problems

Jan 1998 ▲ 238 pages ▲ H8

Cod 8010 7506-3448 0

£14.99

### SERVICING & VIDEO

guide for service engineers, installation technicians and servicing students, this text emphasises the practical business of fault diagnosis and repair of TV, satellite and video equipment.

Revised 2nd edition ▲ Nov 2001 ▲ 336 pages Symptom index A PB A Published in UK

Code 0 7506-5507 0

£21.99









### **TELEVISION** MICROPROCESSOR IC DATA FILES

J Edwards

Microprocessor ICs are the most complicated port of TV equipment and present special problems to the engineer. This text covers the most popular microprocessor ICs. Each device is presented graphically with the relevant data information given against each pin.

Mar 1997 ▲ 240 pages ▲ 200 line drawings PB A Published in UK

Code 0-7506-3335-2

£19.99



J Edwards

A compendium of dato on all the most common integrated circuits used in televisions. Each device is illustrated with a pin-out

diagram, and all the measurements and signol data in the book were taken under actual working conditions. This second edition contains over 70 new ICs.

2nd edition ▲ Jan 2000 ▲ 245 pages

PB A Published in UK

Call 0.7506 4581 4

£18.99

### TV FAULT-FINDING GUIDE

Edited by Peter Marlow

A distillation of the most used fault reports from 11 years of Television mogazine. Arronged by

make and model, it features over 200 reports on aver 300 models of television, including diagnosis

Mar 2000 ▲ 387 pages ▲ Illustrations

PB A Published in UK Code 0 7506 633 0

£20.99

### VALVE **AMPLIFIERS**

Morgan Jones

The outhor's straightforward approach, using as little maths as possible, should be of use to those with only a limited knowledge of the field as

well as being the standard reference for experts in volve audio. Design principles and construction techniques are also provided.

3rd edition ▲ Aug 2003 ▲ 624 pages ▲ Index PB ▲ Published in UK

Cul 0 / 506 5654 8

£29.99

**Amplifiers** 

### VCR FAULT-FINDING GUIDE

Edited by

A distillation of the mostused fault reports from 11 years of Television magazine. Arranged by moke and model, it features over 2000 reports an over 200 models of VCR, including diagnosis and repair advice.

Mar 2000 ▲ 447 pages ▲ Illustrations ▲ PB Published in UK

Cd 0 75 14 45 5

£20.99

The Digital Satellite IV Nandbook

### VCR IC **DATA FILES**

I Edwards

This text aims to provide the workshop technician and the field engineer with a convenient method of faultfinding without the need to

consult workshop manuals. The most papulor ICs used in video recorders are covered. Each device is presented graphically with dato given against each nin

Jul 1998 ▲ 44B pages ▲ 200 line illustrations PB A Published in UK

Come D 7555 3993 N

£20.99

### VIDEO AND CAMCORDER SERVICING AND **TECHNOLOGY**

Steve Beeching

A comprehensive guide to domestic VCR technology and repair techniques. This edition brings the information fully-up-ta-date, with expanded coverage of camcorders, sections on DVD equipment and the latest VCR technology.

5th edition ▲ Apr 2001 ▲ 323 pages Illustrations A PB A Published in UK

(= 0.7,04 = 0.59.7 £20.99

### VIDEO DEMYSTIFIED Keith Jack

This edition has been updated to include

information on digital television, datacasting, interactive video, digital camcorders and VCRs, and video interfacing. Coverage is international, including European, Asian and North/South American video

standards, methods and techniques.

3rd edition ▲ Jul 2001 ▲ 784 pages & CD-Rom References ▲ Glossary ▲ Index ▲ PB Published in UK

Cod 1 87 707 56 6

£50.00

### THE DIGITAL SATELLITE TV **HANDBOOK**

Mark E Long

A handbaok and CD-RDM pack on digital satellite television. It provides an overview of all the digital TV platforms in use world-wide. It includes satellite coverage maps and transmission parameters that readers will need to receive digital TV services from any location in the world.

Carlo DI 0 7506-71 1-1

£41.99

### **NEWNES GUIDE TO RADIO AND** COMMUNICATIONS **TECHNOLOGY**

Ian Poole

This is a guide to the technology and applications of modern radio and communications equipment. The author's approach provides a useful foundation for college students and technicians seeking an update on the latest technology.

Jul 2003 ▲ 352 pages ▲ Index ▲ PB Published in UK

Code 0 7304 5612 3

£16.99

### **TELEVISION ORDER FORM**

Please order or search the following:

Code

Description

Qty

TOTAL

Price

### Sept 1999 ▲ 207 pages & CD-Rom ▲ PB

**VALVE RADIO** 

HANDBOOK

A practical manual for

callectors, dealers and

Charles Miller

& AUDIO

REPAIR

### **NEWNES TV** & VIDEO ENGINEER'S **POCKET BOOK**

**Eugene Trundle** 

pocket tool for service eng neers. It presents a range of essential information in a compoct form, covering television reception, satellite and cable television, video recarders, colour camera technology, teletext and fault-finding.

2nd edition A Apr 2000 A 280 pages ▲ 10 halftones ▲ 50 line illustrations ▲ PB
Published in UK

service engineers of valve audio and radia

restoration and valve amplifiers.

equipment. This edition includes new material on

2 4 Mc L 3 Mc L

£20.99



This updated text provides a

3rd edition ▲ Oct 1999 ▲ 512 pages ▲ HB Certa 1016 7506 4194-0

Card Number

£17.99

						đ

POSTAGE & PACKING FREE IN THE UK\*

Name Daytime Tel

Address

Postrode

payable to 'Boffin Books Ltd' I enclose a cheque/postal order value £

Please debit my Access/Visa/Switch/Delta card Issue number (Switch only)

Signed.


\*Postage charges outside the UK available upon request or email; salesteam@boffinbooks.deman.co.uk Post to: Boffin Books Ltd, 24 Walton Street, Walton-on-the-Hill, Tadworth, Surrey KT20 7RT, UK

**Expiry Date** 

If you are ordering by credit cord, need further information, or would like to use our search facilities, call 01737 812727 Fax 01737 813526

The order/helpline is open from 9am to 5pm, or leave your order on our out-of-hours answerline or email us at

salesteam arboffinbooks, deman, co.uk
When placing orders please quate ● Nome ● Address (home & delivery) ● Daytime telephone number ● Dehit/Credit card number
● Expiry date ● Details of order. Please nate that prices may change, but are carrect at time of going to press.



# **Extended** Fault Reports

Reports on complex or tricky TV fault conditions are sometimes too long for inclusion in our basic faultfinding section. We've put a few of them together in this extended fault report feature

### Reports from **Bob Flynn** and Martin McCluskey

We welcome fault reports from readers payment for each fault is made after publication.

Reports can be sent by post to:

**Television Magazine Fault Reports,** Highbury Business, Media House. Azalea Drive, Swanley, Kent BR8 8HU

or e-mailed to: t.winford@highburybiz.com

Philips 29PT5321 (GR2.4 chassis)

This set was dead apart from a faint pulsing noise. Initial checks revealed that fuse F1534 (315mAT), which is in series with the EW drive to the line output stage, was open-circuit. Looking for a reason, I found that D6561 (BZX55C68) in the protection monitoring line was leaky. As a precaution I also replaced D6546 (BY228) in the EW diode-modulator circuit. The set then produced a picture, but with bowed sides.

The EW drive circuit is on the tube base panel. Checks here showed that the driver transistor Tr7533 (BD440) was short-circuit. So this was replaced along with Tr7530 (BC846B), which can also fail. The result was a perfect picture - for about ten minutes. F1534 and Tr7533 had both failed again, this time with a smell of burning.

The cause of all the trouble turned out to be the scan-correction capacitor C2550 (680nF, 250V), which had a small pinhole at one end of its casing. B.F.

Bush 2871NTX (11AK19 chassis)

This chassis must have been designed to keep TV repairmen in a job! "Stuck in standby" was the complaint with this set. When it was switched on via either the remote-control unit or the front panel the HT voltage rose to over 140V. But the set remained 'dead' because there was no line drive. A check on the 14V supply, which feeds the line driver stage. produced a reading of less than 3V at the cathode of D812. It looked distressed, and a new BYD33D increased the supply to 9V. But there was still no line drive, and there was a smell of burning from somewhere though no smoke could be seen.

To cut a long story short, Q500 (BC548) and Q504 (BC558), which are inside the screened IF section, were burnt to a crisp. It's not clear from the circuit diagram what their function is: they are connected to pin 42 (phase-2 filter) of the TDA884\* jungle chip IC401. The two transistors are DC coupled, and their failure had created a dead short-circuit across the 8V supply, which is derived from the 14V supply via regulator IC805. Hence the failure of D812.

Normal operation was restored once these two transistors had been replaced. Make sure that you have the correct circuit diagram when repairing these sets. There are several versions of the 11AK19 chassis, depending on the size and aspect ratio of the tube. M.McC.

**Bush WS6673 (11AK19PRO** chassis)

This widescreen set had received attention elsewhere, and had been returned to the customer unrepaired. The original complaint had been 'dead'. An inspection of the chassis revealed that the chopper MOSFET Q802 (MTP6N60E) and the chopper control chip IC802 (MC44604) had been replaced.

When mains power was applied there was a chirp from the power supply and the HT voltage rose to about 60V. This is not enough for normal operation, but is too high for standby. I noticed that the red front-panel LED was out. This was because the microcontroller chip's 3.3V supply was missing at pin 2 of the LM317 regulator chip IC804.

I decided to start by investigating this problem. When the set is in the standby mode, the voltages on the secondary side of the power supply are much lower than for normal operation. A small thyristor, Q810 (MCR22-6), rectifies pulses from the chopper transformer's 150V secondary winding, providing a supply of about 12V at the input (pin 3) to IC804, which in turn produces 3.3V for the remote-control circuitry. There was hardly any voltage at this IC's input pin as Q810 was short-circuit cathode-to-gate.

I fitted a replacement thyristor and switched on. This time the front LED flashed from red to green repeatedly and a tripping sound came from the power supply. Much time was wasted checking for overloads, and checking the circuitry around the chopper control chip IC802, before I discovered that Q806 was leaky. This BC548 transistor is part of the standby switching system. It controls the optocoupler to provide switching between standby and full-power operation.

Much to my relief a new BC548 transistor restored normal pictures and sound, and a long soak test proved that no further faults were present. M.McC.



# Coming Soon!

We are soon opening a new Warehouse in the South West!

Ideal for the following areas: Cornwall, Bristol, Devon, Dorset, Gloucestershire, Somerset, South Wales and Wiltshire!

> London site soon to be relocated to new **LARGER** premises!

> > Located in Wembley for easier access!

MORE SPACE — MORE STOCK

RING NOW FOR UP TO DATE INFORMATION AND DETAILS OF OUR LATEST BARGAINS!

All prices are Exclusive of VAT

### **LONDON**

221 Kenton Road. Middlesex HA3 0HD Tel: 020 8907 9387

#### **BIRMINGHAM**

208 Bromford Lane, Erdington, Birmingham B24 8DL Tel: 0121 327 3273 Fax: 0121 322 2011

### **PRESTON**

Unit 434 Ranglet Road, Walton Summit, Preston PR5 8AR Tel: 01772 316066



We take your hassle Some suppliers just won't help. We will work really hard to find those difficult parts - Just ask and let our 'no holds barred' enquiry hound work for you. I 1

and look at the may make special offers.....

BUT11A @ 990 each BUT11AF @ 110 each BU508A @ 150 each Fully wired scart lead 990 BUT11AF @CTP each

BU208A X 5 75p ea BU508AF X 5 75p ea UC3842
BU508AF X 5 75p ea UC3842
BU508AF X 5 85p ea BU508D X 5 89p ea BUT11AF X 5 29p ea TDA3653B
BUT11AF X 5 47p ea TDA3654
Phillips type 1.2 volt Back up battery
Phillips type 2.4 volt Back up battery
Scart - Scart lead 1.5m Fully wired
Positor PT37, T198009 (White)
Thom TX100 Chassis 110 DGR LOPTX
Phillips CP90 Chassis LOPTX

Remember £1.50 post & handling All major credit cards accepted

catalogue out NOW cameras, monitors, switches quads, multiplexers, the lot

### TUBES

### STOCK CLEARANCE OF THOMSON TUBES

A66EHJ43X01, A66ECY43X01

A66EHJ43X01

W66EJU023X015

W66EGV023X015

W66ELC011X001 super flat

W66EJY011X001 super flat

W76EJY011X121 super flat

W76ELC011X124 super flat

W76EGV023X015

W76EDX013X101

W76EGX023X522

A90AFX15X12

Ring Irene for prices

**EXPRESS TV SUPPLIES LTD** The Mill, Mill Lane. Rugeley, Staffs WS15 2JW Tel: 01889 577600 Fax: 01889 575600



# DVD AND HOME CINEMA

Fault reports from
John Talbot
Chris Bowers
Geoff Darby
and
Mike Leach

We welcome fault reports from readers — payment for each fault is made after publication.

Reports can be sent by post to:

Television Magazine Fault Reports, Highbury Business, Media House, Azalea Drive, Swanley, Kent BR8 8HU

or e-mailed to: t.winford@highburybiz.com

### Sanyo JCX-TS750

This machine, just out of warranty, worked sometimes but not often! There's a row of big regulators on a separate PCB at the back: they are cooled by a metal block with a fan inside. I found that they were rather poorly hand-soldered. The input pin of IC405 (7805) was dry-jointed, but I resoldered the lot to be sure.

I was careful when unsoldering the mains lead, to avoid having to fight one of those plastic clamp things for an extra few mm of cable length when reconnecting it. J.T.

### Sony HCD-DP1000D

This unit played CDs but not DVDs. The cause of the trouble was traced to the KHM-240AAA optical pick-up assembly, part no. 8-820-144-06. All was well after fitting a replacement followed by an auto adjustment set-up. C.B.

### Sony HCD-S300

There was no FM reception right after powering on. The cause of the trouble was C602 ( $100\mu$ F, 16V) on the audio board. Initialisation data was being sent to the tuner before the FM +7·5V supply had stabilised. Removal of C602 restored normal radio reception after power up. C.B.

Sony HCD-M700

This DVD/CD machine would play DVD discs but not CDs. The cause of the problem was the KHM-240AAA optical pickup, ref. 277, part no. A6062705A. A replacement and setting up restored normal operation. C.B.

### Sony HCD-S300

There was no monitor output with this unit. Multimeter checks inside revealed

that IC701 and R705 were faulty. Replacements restored the monitor-out display. The part nos. are 875966394 (IC701) and 121602200 (R705). C.B.

### Sony HCD-C700

The fault symptom with this unit was as follows: when the RDS information changed, parts of the previous display remained visible. Checks inside, on the DVD board, and a call to Sony technical confirmed that the microprocessor IC901 would have to be replaced. Normal display operation was restored by fitting an S500 IC kit (V113) assembly, part no. X-4954-876-1). C.B.

### Philips DVD733/051

The fault ticket with this one said "had power surge – now dead?" The mains fuse was intact and there was no sign of any distress in the power supply, so I began to look for a start-up supply. There isn't one! The very ordinary-looking 14-pin DIL chopper chip, type TY72011AP2, is connected directly to the 380V DC supply across the mains bridge rectifier's reservoir capacitor.

Scope checks showed that this chip's pins were all devoid of voltages and waveforms, so a replacement was ordered. When this had been fitted there was an improvement in that there were now voltages at some pins, but the power supply remained stubbornly quiescent.

I then carried out meter checks on the secondary side of the power supply. These revealed that diode D6280, transistor Tr7280, and the surface-mounted transistor Tr7282 connected to its base were all short-circuit. The purpose of this little lot appears to be to produce a negative low-voltage supply. Once replacements had been fitted the machine sprung to life and worked normally. G.D.

### Toshiba SD220E

The complaint with this first-generation DVD player was "intermittent power". It came on when taken out of standby, then the display scrolled a message across itself from right to left. This got as far as "welcome to t" then the unit returned to standby, with a faint squeak from the power supply.

The supplies were all present and correct while the unit was on, so the power supply was not shutting down because of an overload. A check at pin 4 of connector CN801 showed that the power supply control signal went back cleanly from high to low when the machine shut down. I followed the source of this signal back to pin 12 of connector CN603 on the MPEG board. This connector goes via a flexiprint to the front-panel micro and display controller. There's a tiny 5-pin chip, IC602,

between pin 12 and the power supply. It contains a single and logic element.

As soon as I applied my meter probe to pin 12 the unit came to life properly. It could, with a certain amount of provocation, be made to go off again. But it was impossible to say exactly what I did, or quite how I poked it, to achieve this result.

The connector is a surface-mounted type, so its pins are clearly visible. I couldn't see any soldering problems here, even with the aid of my magnificent new long-reach stereo microcope. While the board was out I also checked the connections to IC602, which is on the reverse side, and all its associated components.

Eventually I just went ahead and reflowed all these connections, using new solder. All was well once this had been done and the board had been refitted, and no amount of provocation would made the unit go off again.

Incidentally the stereo microscope, an excellent piece of kit that's extremely well made and optically superb, is available from Farnell at only £199. The order code is 722232401. G.D.

### Sony TA-VE25

This home-cinema system's chopper power supply had suffered a fairly catastrophic failure. It's housed in the SS-

MS25 subwoofer unit. The STR-F6267D hybrid chopper chip IC901 was short-circuit between pin 3 (drain) and pin 2 (ground). Instead of input fuse failure two parallel-connected resistors. between pin 2 of the IC and the mains bridge rectifier's negative terminal, had exploded. These resistors are R903 and R904: their value depends on the exact model – either 0.15, 0.12 or  $0.22\Omega$ . In addition two variants of IC901 are listed. When ordering replacements from Sony, be careful to check in the parts list the correct resistor value and IC type for the machine you are repairing.

When the replacements had been obtained and fitted I covered my eyes, steeled myself for the bang, and switched on. There was no explosion, but the unit still didn't work. There was some gentle pulsing at the various pins of IC901, but nothing to suggest that it was making much of an effort to start up.

I spent a few minutes checking various diodes and other semiconductor devices in the area, but everything seemed to be OK. Eventually, more by luck than judgement as the voltage at pin 1 of the IC was more or less correct at 0.5V, I measured the resistance between this pin and ground (the bridge rectifier's negative pin). It read very high. This was obvious-

ly wrong, as the pin is returned to ground via R901, which is a minuscule  $220\Omega$  surface-mounted resistor. It looked fine, but was open-circuit.

The power supply sprang to life once this resistor had been replaced, and a long soak test proved that all was now well. G.D.

### Sony HCD-S300

The fault description that came with this combined DVD player/tuner/amplifier said "no sound". When you get this problem it's a good idea to take a close look at the audio output ICs, in case any of them are cracked across the middle. If one of them is cracked the protection circuit may shut down the audio completely, though the other output stages are OK. In this case however the output chips appeared to be all right. A circuit diagram and a bit of logical thinking would be required!

The oscilloscope told me that the output stages were working, as there were audio 'squiggles' at the output pins of the ICs. This is before the audio outputs go to the relays then on to the speakers of course. The relays weren't switching over because transistor Q405 on the amplifier board was faulty. It's a surface-mounted device, type 2SC2712. A replacement restored the sound. M.L.

### Test Case 501

Home cinema is catching on very rapidly as large-screen TV becomes better and more affordable and high-quality surround sound is available from signal sources such as DVD discs and digital TV transmissions. Wide screens are now accepted as the norm for anything other than a portable set: in fact it's hard to find new, large 4:3 aspect-ratio sets in the shops nowadays. The combination of a large 16:9 screen, a first-class audio decoder/amplifier and a good film creates – with the lights out! – a very good impression of the cinema.

A customer of ours, Jerry Davies, is now well into home cinema. As his budget permits, he has been building up an outfit that consists of an LCD projection TV set, a DVD player, and a modest 'separates' audio system with five loudspeakers and a subwoofer, able between them to deliver some 200W of audio power - more than enough for his little sitting room! But he wanted to get good surround sound from the Sky Movie and Box Office channels, and was somewhat put out when shop manager Colin Doc told him that the only way of receiving Dolby Digital sound with Sky transmissions is to use the Sky+ personalrecorder box, which is not the cheapest type of receiver. Jerry didn't want its disc-recording capability, nor did he like its price tag. But buy it he must if he was to get the full sound-stage glory of those blockbuster films. Is this a deliberate ploy by BSkyB, which closely controls the design and marketing of the boxes that receive its transmissions?

Anyway, a Sky+ box was subsequently bought and borne home triumphantly, where a dish was already installed. The box was connected to the TV set via a scart adapter cable, and to the surround-sound amplifier via a high-quality twin phono lead. It was also connected to the telephone socket, and a subscription to Sky was arranged. Very soon it was all happening in the front parlour of No. 27 Acacia Avenue.

Initially Jerry was quite pleased with the whole effect. But he came to realise that the surround-sound effect was not as good as that obtained with his DVD player. It seemed less sharp, less focused, more woolly. Was this a characteristic of TV-derived surround sound, or was something wrong?

Colin Doc was consulted, and provided a solution straight away. Indeed

Jerry might have realised the cause of the problem himself had he looked more closely at the connections between his audio amplifier and his DVD player; consulted the instruction books provided with the audio amplifier and/or the Sky+ box; or perused some copies of his favourite homevideo magazines.

Our Colin, who was considering the purchase of a TV projector himself, went to the customer's house in person that very evening (not in the big white van he used to drive about during his installation and servicing days!), ostensibly to help but really to see for himself how well the projection TV set performed. It was a relatively inexpensive 'clone' model bought from an advertiser in Essential Home Cinema magazine.

Though the projector had its roots in the world of PCs and business presentations, for the money it didn't do too badly with TV pictures. A few days later however, working with a gadget recommended by Colin, it was doing much better. Can you guess what this was all about? The answers are on page 699, but should be at the fingertips of any installation technician worth his salt!






Photo 1: The EBU Unilateral caption.



Photo 2: The EBU Multilateral caption.

### SATELLITE

Reports from
Christopher Holland
Hugh Cocks
Michael Dranfield
Pete Haylor
John Coombes
and
J.S. Ogilvie

### NOTEBOOK

### Digibox reception without a

Since encryption of the BBC channels ended a year ago, some viewers are content with the number of channels available without a viewing card in the slot. As the free-to-view card service ceased at the end of January, the encrypted 'terrestrial' channels ITV1, Channel 4 and Channel 5 are no longer available to those who want to view them without subscribing to a Sky package, though existing FTV cards and expired (dark blue) Sky cards still work for them. Sky is now offering a new free-to-view service, including a card, for an installation charge of £150 - but it's not clear whether the card is to be made available generally.

A brand-new digibox produces BBC1 London at EPG no. 101 and BBC2 England at EPG no. 102 by default. If a digibox has been used previously with a viewing card BBC1 and BBC2 will appear at these EPG nos. even though the card may have long since disappeared. Without a card ITV1. Channel 4 and Channel 5 (EPG nos. 103, 104 and 105)



Photo 3: The RTP (Portugal) broadcasting control centre caption.

PRESIDENT BUSH
BILATERAL MEETING WITH
TAOISEACH BERTIE AHERN
ENG

Photo 4: Shot from the US/European summit held in Ireland at the end of June.



Photo 5: Shot from the US/European summit held in Ireland at the end of June.




Photo 6: The Danish TV2 test card fed to Eurovision.




Photo 7: The TVP (Poland) test card fed to Eurovision.



Photo 8: Test card from a Hessischer Rundfunk Madrid studio feed to Germany.

### Table 1: EPG nos. for BBC1 and BBC2 regional programmes

941	BBC1 Scotland	952	BBC1 East (West)
942	BBC1 Wales	953	<b>BBC1 South East</b>
943	BBC1 N. Ireland	954	BBC1 South
944	BBC1 London	955	BBC1 Oxford
945	BBC1 North East	956	BBC1 West
946	BBC1 Yorkshire	957	BBC1 South West
947	BBC1 Yorks and Lincs	958	BBC1 Channel Is
948	BBC1 North West	960	BBC2 Scotland
949	BBC1 West Midlands	961	BBC2 Wales
950	BBC1 East Midlands	962	BBC2 N. Ireland
951	BBC1 East (East)	963	BBC2 England

won't be seen in the EPG: if a viewing card is removed from the slot the 'please insert card' message will be seen at these EPG nos. until the digibox is rebooted by interrupting the mains supply, when they will disappear completely.

All BBC regions are now transmitted by satellite, but not some sub-regions: for example BBC1 South West gives only the Plymouth version, not the Eastern local news within the Spotlight regional news programme transmitted from Stockland Hill and its relay transmitters. If your local region isn't at EPG no. 101, it can be found above EPG no. 941, see Table 1. One channel in the BBC1 and BBC2 list will be missing, appearing at EPG nos. 101 and 102 respectively. Having regional variations available via satellite is handy for those who want to look at local news for a region other than their own local terrestrial TV one. Irish digiboxes have BBC1 N. Ireland at EPG no. 169 and BBC2 N. Ireland at EPG no. 170. C.H.

### Digital channel update

The latest channel additions at 28·2°E are listed in Table 2. Where allocated, the EPG number is shown in brackets after the channel name. C.H.

### **Eurovision feeds**

There were many Euro 2004 football championship feeds via Eutelsat W3 (7°E) during June and early July. Photos 1, 2 and 3 show EBU Unilateral, Multilateral and the RTP (Portuguese) broadcasting control centre captions respectively. These transmissions all used the MPEG4:2:2 standard, which can't be decoded by a conventional digital satellite receiver – you need a PC-based receiver.

Photos 4 and 5 relate to the US/European summit held in Ireland at the end of June.

Photos 6, 7 and 8 show that real test cards are still alive and well, though they are rarely shown on broadcast TV these days! Photo 6 is from a Danish TV2 feed to Eurovision while Photo 7 is from a

Polish (TVP) feed. Photo 8 differs slightly: it comes from a Hessischer Rundfunk Madrid studio feed to Germany.

Virtually all satellite feeds are nowadays digital and can suffer from motion problems and the sound-vision being out of sync. Photo 9 is from ORF (Austria). The background moves continuously to show that the feed is live (if the feed went off-air unexpectedly a still picture could be left on-screen): the movement should be smooth, without any jerking effects. Photo 10 shows a rotating clock display: when the hand is at the 12 o'clock position a white flash and an onscreen tone should coincide.

Photos 11 and 12 show the more commonly used EBU colour bars, first received from Lithuanian TV in Riga and secondly during an RAI (Italy) feed from London to Rome. H.C.

### Grundig GDS200/1

Should the power supply in this digibox be dead, check for voltage across C3. If there is no voltage here, either R40 or R5 is open-circuit. Their value varies in different versions of the power supply. In this one, type DSO-0375 revision A, both were  $220k\Omega$ , 1W, M.D.

### Sony VTXS750U

This digibox was dead with the top blown off the VIPER50 chopper chip. Normally a new IC and fuse will bring the box back to life, but not this time. I found that the surface-mounted  $3.6k\Omega$  resistor R800 was open-circuit.

The box came on when a replacement resistor had been fitted, but the picture was pixellating – though the info banner was OK. I then found that the 3·3V supply was high at 4·4V. A new PC123 optocoupler (PH800) cured this problem and, thankfully, no damage had been done by the overvoltage. M.D.

### A replacement job

You know that trouble is brewing when the phone call starts with "A friend of mine recommended you as you're an



Photo 9: An ORF (Austria) digital feed: the background moves continuously to show that the feed is live.



Photo 10: A rotating clock display.



Photo 11: EBU colour bars from Lithuanian TV, Riga.



Photo 12: EBU colour bars in an RAI (Italy) feed to Rome from London.

### Table 2: Latest digital channel changes at 28.2°E

Channel and EPG no.	Sat	TP	Frequency/pol
Advert channel (694) BT tests Channel 4 feeds GlobeCast radio	EB EB 2B EB 2B	C1 C6 21 D9S 36	11-223GHz/H 11-390GHz/V 12-110GHz/H 11-623GHz/H 12-402GHz/V
Kingston Inmedia tests Soundtrack channel (686)	EB	C5	11-390GHz/H

TP = transponder. 2B = Astra 2B. EB = Eurobird.

expert"! This job should have been a simple one: to fit a motorised system, remove the old satellite system with two LNBs, and reuse the customer's EchoStar receiver.

I removed the old system and installed a new 1m dish, 0.6dB LNB and a "Silent Gold" H2H motor. The cable I usually use is specially made for motorised systems. But none could be found, so I had to use the local wholesaler's cable instead. This is a five-core cable with a soft PVC sheath.

The final part of the job was to connect the receiver to the cables and tune in. This was the start of my troubles! I asked the customer to connect his receiver to the mains supply and switch it on. Bang went the power supply. as parts of it came through the top grille. I was glad I hadn't touched the receiver, as it would have been 'my fault'. The power supply was a mess, with bits of transistors all over the PCB. As repair couldn't be done there and then, the customer decided to phone around to find a similar model. I went on my way to the next job.

Later the customer phoned and asked me to return to his house and just set the limits. He would do the rest. Like an idiot I agreed to return, but by then the Birmingham rush hour had started and I had to cross from one side of the city to the other. Over an hour later I arrived and set the limits. Several satellites were found, and everything seemed to work. Payment was made, and a late-night finish was soon forgotten.

At 8 a.m. the phone rang. "The satellite you fitted yesterday is faulty. Did you tighten the dish correctly, as I keep losing the satellite settings? A visit confirmed this description. If you had say five satellite positions, the dish would sometimes return to the correct position, with the same position no. and a picture showing, while at other times the position no. was correct but there was no picture, everything being OK again when adjusted to a new position no. The sup-

plier of the receiver was contacted: their 'expert' said the cause of the trouble was use of incorrect motor cable.

Capacitors were bought and fitted across the reed-switch connections at both ends and across the 36V supply. This seemed to improve the situation at first, but the fault soon returned. I promised to come back next day with the correct cable and a spare receiver.

Bright and early next day I replaced the previous cable with screened cable. The receiver was moved so that less cable was used, and was then retested with high hopes. But the problem was even worse! When a similar receiver was fitted everything worked correctly. The new receiver was defective, and was returned. The customer hasn't phoned since, so I can only hope that all's well.

Beware the call saying you are the expert! P.H.

Some quickies

Grundig GDS3000: There was no colour on the PAL setting and no RF output. The cause was the 27MHz crystal X1.

Pace 2500: The "no satellite signal being received" message was displayed. The ZIF tuner was faulty.

Humax 5400: This receiver was dead. The repair consisted of replacing the power supply capacitors, the 30V zener diode and the  $100\Omega$  resistor. P.H.

Grundig GD5200

If this digibox's LEDs are all flashing, the cause is capacitor C3 ( $47\mu$ F, 25V). Check its capacitance and/or ESR reading. J.C.

#### **Humax F1-C1**

This digital satellite receiver came into the workshop from the local pub with a card saying it was dead. It certainly was. I carried out some checks in the power supply and found that C14 (1,000 $\mu$ F, 6·3V) and C35 (100 $\mu$ F, 35V) read very low. Replacement of these two capacitors restored normal operation. J.S.O.

# SERVICE


To reserve your web site space telephone Tel: 01322 611254 Fax: 01322 616339 E-MAILS s.morley@highburybiz.com



### Alltrade Aerial & Satellite Ltd

www.alltrade.co.uk

Leading distributor to the trade
Full ecommerce site with over 1500
products with in-stock quantities!! We supply
everything associated with Digital/Analogue
Terrestrial & DTH/Motorised Satellite
reception. All Antennas. All Brackets. All
Cables. All Connectors. All Amplifiers. We
provide a free MATV/SMATV planning
service as well.
Phone 0845 075 0751
Fax 0870 770 9151



### Televés

www.televes.com

Televes website was launched as an easier way to keep in contact with our World-wide Network of Subsidiaries and Clients. This site is constantly updated with useful information/news plus you can download info on our range: TV Aerials & accessories, Domestic and Distribution amplifiers, Systems Equipment for DTT and Analogue TV, Meters and much more.



### The 'New Look' Storefinder UK

www.storefinder.repairhelper.co.uk

We specialise in promoting electronic repair services throughout the Internet. The Storefinder Site is a UK Search Engine dedicated to the electronic repair trade (i.e. TV, VCR, DVD repair etc). Register with Repairhelper's Storefinder and you get your own optimized pre-built web page and complete listings within the Repairhelper Network of sites as well as high ranking listings within the Major search engine such as Google, MSN and Yahoo!



### Charles Hyde & Son Ltd

www.charleshyde.co.uk


Search for both original and copy spare parts in our extensive database covering Akai, Alba, Bush, Ferguson, Goldstar, Hitachi, LG, Matsui, Nokia, Saisho, Sanyo, Sony, Sharp, Thomson, Panasonic, Philips, Samsung, Tascam, Teac, Toshiba, Yamaha and many more. In addition huge ranges of Lasers, Lopts, Remote controls and Semiconductors may be accessed.



#### **Swires Research**

www.swires.com


Swires Research produce high quality instruments for the television industry, including portable signal level meters and spectrum analysers for digital and analogue RF signal measurements.



### SoftCopy

www.softcopy.co.uk

As a PC data base or hard copy, SoftCopy can supply a complete index of Television and Electronics World articles over the past ten years. Photo copies of articles from back issues are also available.



### **MONITORS**

Fault reports from
Gerry Mumford
Ian Field
and
Chris Bowers

We welcome fault reports from readers

– payment for each fault is made after
publication.

Reports can be sent by post to:

Television Magazine Fault Reports, Highbury Business, Media House, Azalea Drive, Swanley, Kent BR8 8HU

or e-mailed to: t.winford@highburybiz.com

### Elonex MN044 (Acer chassis)

This old 17in. monitor would switch off randomly. As tapping the unit produced the fault, I inspected the PCBs for dry-joints. The chopper transformer T601 was found to be the cause of the trouble, with many of its secondary-winding pins badly dry-jointed. Resoldering them all cured the fault, and the result was a surprisingly good display for such an old unit. G.M.

### liyamaVision Master 503 (Model S103MT)

This huge 21 in. monitor powered up all right but produced no display at all. As the EHT was normal, attention was turned to the CRT neck board, where I discovered that there was no supply to the video output IC because fuse F601 (3/8A wire-ended) was open-circuit. As there were no short-circuits present I simply replaced the fuse. This cured the fault G.M.

### **Taxan Ergovision EV975TCO95**

This 19in. monitor produced a yellow display because blue was totally absent. This was true of the OSD as well as the video, so attention was turned to the CRT neck board. Scope checks here showed that all three colour drives were present right up to the VPS12 video output chip IC1. As there was no blue output from this device a replacement was fitted. This produced a correctly-coloured display. G.M.

### **Digital PCXBU-BC**

These monitors are fitted with a Philips chassis. As the PCB is impossible to test in situ, the only option when one comes in dead is to disable the line output stage so that the PCB can be laid flat on the bench and powered up. Test measurements can then be made. To ensure safety, it's best to unsolder all the pins that are connected to the primary side of the line output transformer, also the line output transistor(s). While you are doing this, check for shorts between the primary winding and any earthed winding. If you find a short, your diagnosis is complete!

With this particular monitor there were no such shorts and the power supply still refused to start. On closer examination I found that it's a self-oscillating circuit that uses a bipolar chopper transistor. There was a low, slowly-varying voltage at the collector of the transistor, but little else was happening. A check back through the reservoir capacitor, the rectifier and switch didn't take long as everything here was OK. The cause of the failure to start turned out to be broken print around the solder pins on the mains input connector.

The solder pad area had broken cleanly at the border of the green solder-resist coating. One pin was holding on by a sliver while the other had separated all round. The

conduction path that produced a low-volt-

age reading at the reservoir capacitor was provided by slightly carbonised PCB material under the severed pad. The body of the connector is fixed to the rear metal bracket by self-tapping screws that were both tight. The bracket was fairly wobbly however. It's secured to the PCB by means of twisted lugs, and there is little that can be done to improve the stability of the structure. As it was impossible to stop the connector moving I repaired the connections with wire links. I made these as long as possible and coiled the wire around the solder pins. This repair will eventually fatigue, but I did my best to make it more reliable than the original design!

The monitor could then be powered up. This wasn't the end of the story however. Although the display was bright enough the contrast was very poor, with comet tails after any bright image on a dark background. There was nothing amiss in the contrast, beam-limiting and control grid circuitry, the cause of the trouble being the fact that the CRT's emission was on its last legs. This wasn't surprising, as the heater voltage was only 5.25V.

There are two electrolytic capacitors  $(1.000\mu\text{F} \text{ and } 100\mu\text{F}, \text{ both } 16\text{V})$  in the heater supply. separated by a choke. Both produced acceptable though not marvellous ESR readings, and replacements did little to help. The next tactic, to upgrade the rectifier, clipped only a few tens of mV off the forward voltage loss. The best improvement was obtained by replacing the three small electrolytic capacitors on the primary side of the power supply: one  $4.7\mu\text{F}$  capacitor rated at 50V and two  $470\mu\text{F}$  capacitors rated at 16V. One is the feedback coupling capacitor to the base of the transistor.

With every component in the heater supply optimised I still had to set the preset control in the power supply at close to maximum to obtain adequate heater voltage. I.F.

### Sony GDM-20SE2T5

This monitor produced a bright raster with flyback lines. There was also reduced width. Voltage checks inside revealed that the CXA1907S video drive chip IC420 was faulty. A replacement restored correct operation. **C.B.** 

### Sony PVM1444QM

The top half of the display was flipped. I carried out some voltage checks in the frame output stage and found that Q547 was faulty. There was a normal display once a replacement had been fitted. C.B.

### Sony CPD-15SF1

This monitor would, intermittently, fail to power up when switched on: the power on LED and power save LED would both flash. Investigation inside revealed that transistor Q001 was faulty. A replacement restored reliable operation. C.B.

## Solution to Test Case 501 - see page 693 -

Home-cinema equipment – its sale, installation, connection and commissioning – has become big business of late, as witness the specialist magazines of which our customer Jerry is so fond. It's very easy to spend a five- (even six-) figure sum on a custom-installed outfit. Dedicated rooms, often a garage or big loft conversion, are becoming common. But even with such an unpretentious ensemble as the one described here, care has to be taken if full advantage of the equipment's capabilities is to be achieved.

Dolby Digital surround sound (DD5.1) can be carried only by a data stream. It is decoded, then converted to analogue form, by a complex digital processor that produces separate and tightly-targeted audio signals for all six loudspeakers involved (left, right, centre, left-rear, right-rear and subwoofer). Fitting an audio data cord, optical or coaxial, brings all this to life. It produces a huge improvement on analogue Pro-Logic surround sound, which is all that can be had using a twin phono lead. Jerry's DVD player was already connected via a data cord!

The projection TV set had only composite- and component-video input ports. It was, of necessity, fed with a composite-video input, as the Sky+ box has no component-video output facility. Colin's suggestion of adding an in-line RGB-to-component converter box gave better and sharper pictures by avoiding use of the PAL codec.

### **NEXT MONTH IN TELEVISION**

### Satellite TV distribution systems

New TV distribution systems nowadays almost always include satellite reception. Bill Wright provides a detailed, practical guide to this type of installation work, starting with small systems then going on to the medium-sized ones typically found in apartment buildings.

### The Proview BM568 LCD monitor

This monitor, released in 2001, has proved to be very popular amongst serious computer users because of its sharp detail, good contrast, attractive design and reliability. J. Quentin Bullock describes its operation and the repair of some faults that were present in one he obtained cheaply because of them.

### Servicing JVC HRJ200 series VCRs

John Coombes provides a detailed fault-finding guide for these popular VCRs.

### Yura Microsonic keyring radios

These little Soviet radios were imported in large quantities during the late Fifties. They use six germanium transistors and provide MW reception only. Pete Roberts describes the sorts of faults you can expect to find and ways of dealing with them.

### **TELEVISION INDEX & DIRECTORY 2004**

### Plus hard-copy index and reprints service

Here's the essential repair information you need! The Television Index & Directory 2004, in CD-ROM form, contains the text of over 15,000 high quality fault reports on TVs, VCRs, Camcorders, DVD players, Monitors, Satellite TV units, Audio equipment and CD players, searchable by make and model, plus the text of 200 Test Cases and over 250 major servicing articles, from sixteen years of Television magazine. It also contains a full sixteen-year index of Television, a Spares Guide, a directory of Trade and Professional Organisations, an International TV Standards guide, a satellite TV Channel Finder, a TV transmitter list and a compendium of internet resources for service engineers. The software is quick and easy to use, and runs on any PC with Windows 95, 98, ME, NT, XP or 2000.

### Television Index & Directory 2004 CD-ROM, £199

Television Index & Directory 2004 CD-ROM upgrade, £46 (to qualify for this upgrade you need to have purchased a previous version of the Television Index on floppy disk or on CD-ROM)

A six-month update of the index and fault reports will be available in May 2004. If you wish to take advantage of this, £10 should be added to your order.

Television Index only, 1988-2003, £36

Television Index only upgrade from previous versions, £18

**Hard-copy indexes** of Television magazine are available for Volumes 38 (1988) to 53 (2003) at £3.50 per volume.

**Reprints of articles** from Television back to 1988 are also available, at the flat rate of £4.00 per article — you can order through our web site, or write to the address below.

The above prices include UK postage and VAT where applicable. Add an extra £1 postage for non-UK EC orders, or £5 for non-EC overseas orders, although Channel Island residents do not need to add any extra postage. Cheques should be made payable to SoftCopy Ltd. All major credit and debit cards are accepted. Please use our new secure website for your orders, details below. Allow up to 28 days for delivery (UK).

SoftCopy Limited, 1 Vineries Close, Cheltenham, GL53 ONU, UK

Telephone 01242 241 455 Fax 01242 241 468

e-mail: sales@softcopy.co.uk web site: http://www.televisionmag.co.uk

Published on the third Wednesday of each month by Highbury Business, Media House, Azalea Drive, Swanley, Kent. BR8 8HU. Highbury Business is a division of Highbury House Communications PLC. Filmsetting by Impress, Unit 2. Parkway. Southgate Way. Orton Southgate, Peterborough PE2 6YN. Printed in England by Polestar (Colchester) Ltd., Newconen Way, Severalls Industrial Park, Colchester, Essex CO4 4TG. Distributed by Seymour Distribution Ltd, 86 Newman St. London, W1T 3EX. Sole Agents for Australia and New Zealand, Gordon and Gotch (Asia) Ltd.: South Africa, Central News Agency Ltd. Television is sold subject to the following conditions, namely that it shall not, without the written consent of the Publishers first having been given, be lent, resold, hired out or otherwise disposed by way of Trade at more than the recommended selling price shown on the cover, excluding Eire where the selling price is subject to currency exchange fluctuations and VAT, and that it shall not be lent, resold, hired or otherwise disposed of in a mutilated condition or in any unauthorised cover by way of Trade or affixed to or as part of any publication or advertising, literary or pictorial matter whatsoever.





TEKTRONIX 2445A 4 Ch 150MHz Delay, Cursors etc. Supplied with 2 Tektronix probes

ONLY £425

TEKTRONIX 2232 Digital Storage Scope 100 MHz,100m/s with probes 100 MHz,100m/s with probes

H P 54501A Digitizing Oscilloscope100MHz, 4Ch £425
CIRRUS CRL254 Sound Level Meter with Calibrator.

895.12048, LED. \$95 SH 2003 CHE203 SOUND EVER HAVE SHARE WHI SHARE RACAL 9300B as above

3312A Function Gen 0.1Hz-13MHz AM/FM ep/Tri/Gata/Burst etc... £300 NELL AMM255 Automatic Mod Meter 1.5MHz-tal Dissent

H.P. 3310A Functi Sine/Sq/Tri/Ramp/Pulse FARNELL FLM4 Sine/S distortion TTL Output Am, H.P. 545A Logic Probe and 547A Current Tracer FLUKE 77 Multimeter 31/2 di FLUKE 77 SERIES II HEME 1000 LCD Clard Case Racai 9008 Modulation A 1.5MHz - 2GHz

Datron 1061A High Duality 61/2 digit Bench Multimeter £225
True RMS/4 wire/Current Converter

BLACK STAR ORION PAL/TV Colour Pattern Generato from £75-£125 THURLBY/THANDER TG210 Function General O 002Hz-2MHz, TTL etc ... £80-£95
THURNLY THANDAR P S U PL3200MD 0V-32V, 0A-2A \$200 wice (late colours) ...

JUST IN

Unused £100 Used £60 MARCONI 2610 True RMS Voltmeter Autorangin 5Hz-GOULD J3B Sine/Sq Osc 10Hz-100kHz Low di GDDDWILL GVT427 Dual Ch AC M Ranges Freq 10Hz-1MH: SDLARTRON 7150 DMM 6

FARNELL AP60 FARNELL AP60/50 FARNELL H60-/50 0-60V 0-50A FARNELL H60/25 0-60V, 0-25A £750 Power Supply HPS3010 0-30V, 0-10A FARNELL Qual PSU XA35-2T 0-35V 0-2A Twice OMO LCO

FARNELL L30-2 0-30V, 0-2A FARNELL L30-1 0-30V, 0-1A Many other Power Supplies available

Isolating Transformer 240V In/Dut 500VA

STEWART OF READING

110 WYKEHAM ROAD, READING, BERKS RG6 1PL Telephone: (0118) 9268041 Fax: (0118) 9351696 www.stewart.of-reading.co.uk

Callers welcome 9am-5.30pm Monday to Friday (other times by arrangement)

FARNELL DTV 12-14 OSCILLOSCOPE DUAL TRACE 12 MHz TV COUPLING ONLY

FARNELL LFI 12-14 Sine/Sq OSCILLATOR **E75** 

**£75** 

OSCILLOSCOPES

N62 Syn 1Hz - 260KHz Sig Gen /Unbalanced Output LCO Display PM5328 Sig Gen 100KHz - 180MHz 200MHz

£400 al 0 - 15V 0-3A/0-12V 0-1 5A €850 £400/£450

H P 8561B 50Hz - 6 5GHz ....... H P 8560A 50Hz - 2 9GHz Synthesised 9KHz - 2 9GHz 1.8GHz 75 ohm 853A with 8559A 100KHz - 21GHz ..... 8558B with Main Frame 100KHz - 1500MHz H.P. 3585A 20Hz - 40MHz H P. 3580A 5Hz - 50KHz £600 £2750 £750 £2000 ADVANTEST R4131B 10KHz - 3 5GHz ADVANTEST H41318 TURMZ - 3 36HZ
EATON Alitech 757 0.001 - 22GHZ
MARCONI 2382 100Hz - 400MHz High Res.
MARCONI 2370 30Hz - 110MHz...
H P 141T Systems
L1041Hz - 350MHz
L1041Hz - 350MHz
L1041Hz - 350MHz
L1041Hz - 350MHz
L1041Hz - 350MHz .from £500 SDKKI Portable FFT Analysei £1500 H P 8720C Microwave Network Analyser 50MHz-2 £12500

RADIO COMMUNICATONS TEST SETS
MARCONI 2955/2955R from
Rohde & Schwarz CMT D.1 - 1000MHz. ... from £1000 Schlumberger 4040 £750

USED EQUIPMENT - GUARANTEED. Manuals supplied

This is a VERY SMALL SAMPLE OF STOCK. SAE or telephone for lists Please check availability before ordering. CARRIAGE all units £16. VAT to be added to total of goods and carriage.

# EXPORT ENQUIRY'S WELCON

WE SELL TV'S, DVD'S, VCR'S, HIFI AUDIO

SMALL APPLIANCES AND WHITE GOODS

HITACHI SONY BEKO PANASONIC BUSH LG PHILIPS

**SVA TRADEX TXL DAEWOO MORPHY RICHARDS AKURA** 

**LUKER AND MANY MORE TOP NAME BRANDS!!** 

14" CTV R/C



BASIC MICROWAVE BASIC MULTIREGION



**From** 



30/34 River street Digbeth B'ham B5 5SA Tel:0121 773 3300 Fax 0121 773 2300 WWW.TRADEELECTRONIX.CO.UK INFO@TRADEELECTRONIX.CO.UK

# Campion Electronics Ltd.

### SUPPLIERS OF QUALITY EX-RENTAL TV'S

and video equipment to independent retailers across the UK and EIRE.

### FREE DELIVERY SERVICE

to most areas of UK

### WORLDWIDE EXPORT SERVICE

Large stock of TVs suitable for export Experts in UHF/VHF conversion

Visit our large warehouse at:

Units 1 & 2 Tenat Works, Worcester Rd, Kidderminster, Worc, DY10 1JR

Tel: (01562) 746000 (2 Lines)

Just 20 miles from Birmingham City Centre

### WATCH SLIDES ON TV MAKE VIDEOS OF YOUR SLIDES DIGITISE YOUR SLIDES



(using a video capture card)

"Liesgang diaty" automatic slide viewer with built in high quality colour TV camera. It has a composite video output to a phono plug (SCART & BNC adaptors are available). They are in very good condition with few signs of use. For further details see www.dlatv.co.uk

Board cameras all with 512x582 pixels 8.5mm 1/3 Inch sensor and composite video out. All need to be housed in your own enclosure and have fragile exposed surface mount parts. They all require a power supply of between 10 and 12v DC 150mA.

30MP size 32x32x14mm spy camera with a fixed focus pln hole lens for hiding behind a very small hole......£35,00 + vat = £41.13

40MC size 39x38x27mm camera for 'C' mount lens these give a much sharper image than with the smaller lenses.....£32.00 + vat = £37.60

Economy C mount lenses all fixed focus & fixed iris

Better quality C Mount lenses
VSL1614F 16mm F1.6 30x24 degrees viewing angle...

1000 of 1 value £5.00 + vat
866 battery pack originally intended to be used with an orbitel



Please add 1.66 + val = £1.95 postage & packing per order

#### JPG ELECTRONICS

Shaws Row, Old Road, Chesterfield, S40 2RB
Tel 01246 211202 Fax 01246 550959 Mastercard/Visa/Switch
Callers welcome 9:30 a.m. to 5:30 p.m. Monday to Saturday





### **Are Colour Picture Tubes** causing you problems?

### We can help!

- D'Lec supply tubes from Philips, Thomson. Panasonic etc, all are new, from stock and with a one year Guarantee.
- All tubes are delivered on our own transport eliminating transit damage.
- 3 D'Lec are able to collect the old glass and dispose of it in line with current regulations.
- If you are an OEM service centre we can despatch your tubes for you, using your own paperwork.

Full storage and logistic service available for fragile items (Plasma, LCD etc) Export no problem!

### GIVE US A CALL!

D'Lec Components, Limited, 3 Manor Court, Sole Street, Cobham, Kent, DA13 9BU Tel 01474 361276/327677 Fax 335228 Email sales@dlec.co.uk Visit www.dlec.co.uk Components Ltd



171 HAREHILLS LANE, LEEDS LS8 3QE Tel: 0113 240 1114. Tel/Fax: 0113 240 7275.

Mobile: 07976 403134

Email: sales@instoreleeds.freeserve.co.uk

### **PHILIPS**

14" PORTABLE FROM £39.00

14" COMBI TV/VCR £69.00

24" W/S TV FROM £149.00

28" W/S TV FROM £169.00

32" W/S TV FROM £269.00

DVD PLAYERS FROM £34.00

VCRS FROM £34.00

AUDIO FROM £34.00

PLEASE CALL FOR A STOCK LIST MANUFACTURERS GRADED PRODUCTS

### www.sdstrade.co.uk





SPECIALISTS IN ALL MAKES AND MODELS OF SATELLITE EQUIPMENT

ALL ORDERS WELCOME - LARGE OR SMALL REPAIRS FROM ONLY £35 + VAT

SKY & SKY+ SPARES - MOST MAKES AND MODELS



**NEW MODEL SKY+ INCLUDING DELIVERY AND** INSTALLATION KIT - £199

**HUNDREDS OF REFURBS AND NEW BOXES** CALL FOR PRICES OR VISIT OUR WEB SITE

### **EXCLUSIVE** TO SDS!



SILVER PACE 2200 DIGIBOXES **CALL FOR TRADE PRICES** 



1 HOWARD AVENUE BARNSTAPLE **DEVON EX32 8QA** TEL: 01271 325888 FAX: 01271 329163

JOHNSRADIO ELECTRONICS TEST AND COMMUNICATION EQPT MASSIVE 10,000 SQ FT WAREHOUSE CLEARANCE SALE

DC-MICROWAVE TO 300 GHZ - OPTICAL - LIGHT - EQPT - PARTS TEKTRONIX - HP - AGILENT - MARCONI PHILIPS - RACAL - B&K - R&S - W&G - ETC Sales Warehouse, Johnsradio, Smithies Mill, Birstal Smithies Lights, 883-885 Bradford Rd, Batley, West Yorkshire, WF17 8NN. Tel: 01924 442905 Fax: 01924 448170 E-mail: johnsradio@btconnect.com

Directions M62 Junction 27, A62 to Huddersfield, 1 mile to Birstal Smithies Lights, (6 roads) left under factory chimney aerial, Smithies Moor Lane 50 YDS second left red gate.

HOURS M-F 9AM – 1PM AND 2PM – 5PM, SAT 9AM – 1PM

Phone for appointment or to request item lists, photos, site map. All welcome, Private or trade, for sales, workshop repairs or calibration

PLEASE CONTACT PATRICIA AT WHITEHALL WORKS, 84 WHITEHALL ROAD, EAST BIRKENSHAW, BRADFORD, WEST YORKSHIRE, BD11 2ER Tel: 01274 684007 Fax: 01274 651160

WEB SITE WWW.JOHNSRADIO-UK.COM WWW.JOHNSRADIO.COM



### DARTEL ELECTRONICS

8 Heather Park Parade, Heather Park Drive. Alperton, Wembley, Middx HAO 1SL

### New/Graded stock **Direct from Manufacturers**

- VCR's, DVD/Combi's
- VCK combi's
- DVD/VCK combo
- DVD home theatre systems
- 28" widescreen TVs, latest models
- 28" Flatscreen TV's
- 32" Flatscreen TV's
- LCD projectors
- CCTV products
- Hi Fi systems, etc etc

Please phone 0208 795 1735. 07831 407923 for further details.

or email: dartel.electronics@virgin.net





### TRADE REPAIR SERVICE FOR THE **UK & EIRE**

Are you looking for a reliable company to repair your sky digiboxes? We offer FREE SAMEDAY Collection when you send more than one box for repair!

#### • FIXED PRICES

Pace, Grundig, Amstrad. .Fixed price £38 + VAT includes return delivery 

- Prices include all faults Micro processor, Modem, Software corruption and BGA replacement. Send more than one box at a time we collect for FREE.
- Specialists in the repair of Amstrad & Sony digiboxes.
- Refurbished digiboxes for sale
- Fast Turnaround Time.
- All repairs fully guaranteed
- Collection arranged from anywhere in the United Kingdom and Eire.
- Authorised Sky Digital Repair Centre.

Receive our latest Satellite and technical newsletter FREE through email. Just send us an email with Newsletter in the Subject title to: info@digirepairs.co.uk

DIGI REPAIRS (UK & Ireland)
UNIT 25, ENNISKILLEN BUSINESS CENTRE
TEMPO ROAD, ENNISKILLEN BT74 4RL TEL: 02866327293 (NATIONAL RATE) 0845 6441628 (LOCAL RATE) Email: info@digirepairs.co.uk



### (HECKMONDWIKE) LTD

127A WESTGATE. HECKMONDWIKE, WEST YORKSHIRE, WF16 0EW

TEL: (01924) 411089 Fax: (01924) 411104



Calder Components stock an extensive range of spares and components for the TV, aerial, satellite and video repair trade. We offer a friendly service and welcome enquires on our comprehensive range of stock. Postage is free on orders over £20.00 - we post nationwide. Overseas customers also welcome.

A summary of our sparesholding is available upon request.

### **REMOTE CONTROLS**

We hold a vast range of Classic high quality replacement remote controls at competitive prices. Original remotes can also be sourced if required. Genuine latest revision Sky and Sky+ remotes are always available with attractive prices for large quantities. Freeview replacement remotes now available.

### **PACE DIGIBOX SPARES**

One of our specialist areas - we can supply a range of parts including ZIF and metal tuners, IC's, PSU kits, card readers, panels and covers. Parts list available upon request - try us first for PACE spares!

### **LOPTX**

Wide range of stock including Eldor/Classic/HR Diemen line output transformers.

#### **VIDEO/CD/DVD SPARES**

Video heads, belts, clutches, idlers, loading arms, etc in stock. Lasers always available and competitively priced as follows:

> KSS210A/212A at £10.95 KSS210B at £13.84 KSS213B/C at £8.95 KSS213D £9.95 KSS213F at £11.95 KSS240A at £27.00 (Original Sony) at £12.45 HPC1LY OPTIMA7 at £14.25

All orders or enquiries are welcome by either telephone or fax on the above numbers or via Email at caldercomponents@aol.com

You are welcome to call at our trade counter which is open from 9.00 to 17.00 Monday to Friday

### Grandata Lto d'etributor of electronia es

#### OmniLink Infra-red Signal Extender System

The OmniLink system allows the control of your Digital Intellite Receiver , Freeview Receiver VCR or DVD player from a 2nd TV in a different location.

Works in conjunction with the SLx Link or any other Digitaye infra-red extender.

Operates by sending the Infra-red signal down the coax cable

Can be powered either from digital satellite receivers RF2 output or a separate 12V DC supply.



Order Code: 27871HC Price : £ 12.00 + vat

See our 6 page advert for more Special Offers

K.P. House, Unit 16, Pop in Conuncicial Centre, Southway, Wombiey, Middlesex. HAD UHB England Tol: (020) 3000 2329 Fax : [020] 8903 5126 Emull: sales Cyrandala. so.uk

# **Service Link**

### **TELEPHONE 01322 611254** FAX 01322 616376

### FOR SALE

**ELECTRICS LIMITED** 

171 HAREHILLS LANE,

**LEEDS LS8 3QE** 

Tel: 0113 240 1114

Other models available.

CALL FOR FULL PRICE LIST

**SPARES** 

### SERVICE

### Have you ever turned away work for want of a Service Manual? Have you ever brought a Service Manual and never used it more than once?

### **PROJECTOR**

Chepstow, Mons, NP16 7HE

# 

### Spare parts and service information for

### VIDIKRON

video projectors from **PROJECTSPARES** 

> Tel: 01444 831769 Fax: 01444 831580 E-mail:

projectspares@btinternet.com

### RECRUITMENT

### BENCH **ENGINEER** REQUIRED

To repair TV's - VCR - HiFi 3 Day Week (pick your own day's) Senior Experienced Person Need Apply. Good Rate Of Pay 10 mins from Lakeside Essex

> Phone Paul on 01375-640800

### SERVICE DATA

Television Servicing 7 & 8 now available on CD-Rom

TV Servicing publications include 150

to 300 models, at £99 per book or £59 per cd-rom each model is covered for

less than £1.

Part Payment terms available.

Credit cards accepted, buy online.

Publications Contain Schematics, Adjustments, IC Descriptions, Safety Parts Lists, Troubleshooting Guides, Voltage Charts, Waveforms

**U-View Publishing** 

73 St. Martins Avenue, Doncaster

Yorkshire DN5 8JA

Tel: 01302 780270

www.u-view-circuits.co.uk

OPEN (WE DO NOT STOCK 6 DAYS AUDIO OR MONITOR INFORMATION)

TEL A.T.V. on

0114 285 4254

CTV Circuits..... from £5.00

VCR Circuits ...... from £7.00

CTV Manuals...... from £10.50 VCR Manuals ......from £14.50

User instructions also available

(P/P add £2.50 to each order)

**419 LANGSETT ROAD** 

SHEFFIELD S6 2LL

MANUAL COLLECTIONS PURCHASED

(POST 1995)

### MANUALS

Then why not join ...

#### THE MANUALS LIBRARY

For details and membership application form write, phone or fax:

#### HARVEY ELECTRONICS

43 Loop Road, Beachley,

Tel/Fax No: 01291 623086

Visa: Mastercard accepted

### **SERVICE** MANUALS

and Service Sheets for TV - VIDEO - AUDIO

Prices start at

5.00 s/sheet **VCR** s/sheet 7.00 s/man 10.00 CTV **VCR** s/man 13.00

No p/p or VAT - Other items POA -

AMTEL

Huna. Caithness KW1 4YL 01955 611313

www.amtel.co.uk

### **NEED HELP NOW?**

**★ ELECTRON TECHNICAL HELPLINE** ★

Genuine help available to all repairers of T.V. - V.C.R - SAT - AUDIO (Inc Valves) Over 30 years experience and vast data base

0906 470 1706 alls cost 60p per min

### LINEAGE

PRIVATE RETAILER has excellent part exchange colour televisions and videos to clear. Tel: 01494 814317.

### WANTED

### **BEST CASH** PRICES PAID

FOR VALVES KT88, **PX4 AND MOST AUDIO/OTHER** TYPES.

Tel: 01403 784961

Sussex RH14 9EZ Fax 01403 783519 Email: sales@bel-tubes.co.uk Visitors by appointment

# For a

consultation on how best to market your products/ services to a professional audience contact

STEVE 01322 611254

Service Link

# IS THIS THE END OF "BAD BACKS"?



Mr Dobson - Shop Owner - North West



SUCTION



ROTATION



CALL NOW **01778 345365** 

### LIGHTWEIGHT

The LIFTM8 weighs less than 20KG's, is simple to move and transport, removable legs complete the package.

### **ROTATING SUCTION CUPS**

Simply rotate TV's through 90 degrees to fit through doorways with ease.

### **WINCH OPERATION**

Raise and lower the set using the marine quality winch fitted with a "memory free" Kevlar rope.

#### **MOBILE WORKBENCH**

Lay down the UFTM8 and it becomes a mobile workbench.

advanced handling

■ Intelligent Handling Solutions

Northfields Industrial Estate, Market Deeping, Peterborough, PE6 8LD Tel. 01778 345365 - Fax. 01778 341654 - sales@advancedhandling.co.uk

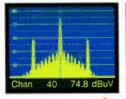
Advanced Handling Limited has been manufacturing materials handling equipment in the UK for the last 27 years. The LIFTM8 is the latest in a long line of intelligent handling solutions to be supplied to the UK electrical retail industry.

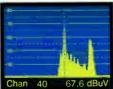
### **TELEVISION TEST PATTERN GENERATORS**

The new GV 998 is a digital pattern generator offering more advanced features at again a realistic price. Those features include:

- MPEG-2 format Transport Stream generation
- Video and audio included in the TS
- Video and audio inputs
- Generation of a variable frequency sound carrier for decoding verification
- Multistandard and multisystem analogue TV signal generation
- Possibility to edit different fields of the TS database to present the name of the service provider
- Remote control via a personal computer
- Moving video patterns to check MPEG-2 decoders











# IDEAL FOR PLASMA DISPLAYS

# IDEAL FOR WIDE SCREEN



### **PROMAX GV SERIES**

- Choice of 12 instruments
- NICAM and Teletext
- 4:3 and 16:9 Formats
- Full field and VITS
- Computer Controlled
- Front panel memories
- Own Company Logo
- Computer Monitor testers
- Hand Held Models
- Multi Standard, PAL, NTSC, SECAM
- High Quality Construction
- Attractive Price Levels
- Full After Sales Service
- Available from Stock







FOR TELEVISION PATTERN GENERATORS, THERE'S NO WIDER CHOICE THAN WITH PROMAX



SELECTED ITEMS FROM THE PROMAX RANGE OF TEST EQUIPMENT



Analogue and Digital Satellite Detector.



### PRODIG 1+

Satellite Dish Installer's Meter Does more than just BSkyB



#### PRODIG 2

Analogue & Digital Aerial Meter Measures digital channel power and C/N



### MC 577

Analogue & Digital, Satellite & Terrestrial Measures channel power and C/N



### **PROLINK 3 + 4 PREMIUM**

Satellite & Terrestrial, Analogue & Digital, Spectrum Analyser with BER (optional on P3)



# Alban

### ALBAN ELECTRONICS LIMITED

#### THE PROMAX SERVICE CENTRE

6 Caxton Centre, Porters Wood, St. Albans, Hertfordshire, AL3 6XT.

TEL: 01727 832266 FAX: 01727 810546

WEB: www.albanelectronics.co.uk EMAIL:info@albanelectronics.co.uk

SALES + SERVICE + CALIBRATION