
JUNE 1981 TELEWISION

SERVICING-VIDEO-CONSTRUCTION-DEVELOPMENTS




SERVICING
THE RANK T20/22 CHASSIS
DEALING WITH AFC FAULTS
COLOUR PORTABLE
SIGNALS BOARD
VHF LOG-PERIODIC AERIAL

PHD COMPONENTS RADIO & TV COMPONENT DISTRIBUTORS UNIT 7 CENTENARY ESTATE JEFFRIES RD ENFIELD MIDDX SHOP NOW OPEN TELEX 261295

ALL COMPONENTS OFFERED SUBJECT TO AVAILABILITY. WE RESERVE THE RIGHT TO SUBSTITUTE REPLACEMENTS SHOULD THE ORIGINAL PART BE OUT OF STOCK OR UNAVAILABLE!

PLEASE ADD 50p per parcel post and packing.

		IN TELEX 2			a	nd packing.		
SEMICONDUCTORS		AU113	3.00	BF273	0.20	TBA396Q	2.00	EHT MULTIPLIERS
AA113 AA116	0.16 0.16	AL103 AY102	3.00 3.00	BF274 BF336	0 25 0 50	TDA440	2 50	TCE950 Doubler 2.00
AA117	0.16	BC107	0.20	BF337	0.50	SN76001N TBA520	1.50 2.00	TCE950/1400 Tripler 5.04
AA119 OA91	0.16 0.12	BC108 BC109	0.20 0.20	BF338 BF355	0.50 0.80	TBA120S	1 00	TCE1400 (Piped System Only) 4.56 TCE1500 Doubler 4.16
OA95	0.12	BC113	0.15	8F458	1 00	TBA396 TCA270SQ	2.00 2.00	TCE1500 Tripler 4.64
OA202 BA100	0.18 0.18	BC114 BC115	0.15 0.20	BF459 BFT43	1.00 0.50	TDA2030	8.00	TCE1600 1/2 Wave 3 95 DECCA CS 1730/1830 Doubler 4.23
BA102 BA130	0.10	BC116	0.20	BFX29	0.50	TDA2140 TDA2150	6.00 6.00	DECCA CS 1910/2213 Tripler 6.67
BA154	0:15 0:10	BC117 BC118	0.20 0.20	BFX84 BFX88	0.50 0.50	TDA2160	6.00	DECCA 30 Series Tripler 6.01 DECCA 80 Series Tripler 6.43
BA155 BA164	0.20	BC119	0.50	BFX89	0.50	TDA1230 TDA3089	3 00 2.00	DECCA 100 Series Tripler 6.68
BAX13	0 12 0 1 6	BC125 BC126	0.20 0.20	BFY50 BFY51	0.50 0.50	TDA1054M MC1349P	2 00 1.50	GEC Hybrid 2028 Tripler 6.43 GEC 2110 Tripler Pre JAN77 7.21
BAX16 BAY38	0.08 0.1 6	BC136 BC137	0.20	BFY52 BFY90	0.50	SAA661	0.60	GEC 2110 Tripler Post JAN77 6.43
BY206	020	BC138	0.20 0.40	BF381	1 20 0.50	SAS560S SAS570S	2.00 2.00	ITT CVC 5/8/9 Tripler 6.51 ITT CVC 20/25/30 6.45
IN4148 BY126	0 0 4	BC139 BC140	0.40 0.40	BFR39 BFR79	0.30 0.30	SN7400N	0.40	Philips 520 Tripler 6.51 Philips 550 Tripler 6.42
BY127	0.15	BC142	0.40	BFR81	0.30	SN7413N SN74122N	0.90 1.00	Philips G9 Tripler 6.63
BY133 BY164	0.22	BC143 BC147	0.40 0.15	BFR89 BF259	0.50 0.25	SN74141N	1.00	PYE 691/693/697 Tripler 6.68 RRI 823 Tripler 5.48
SKB2/08 BY238	1.00 0.15	BC148	0.10	BDX32	2.50	TBA395 TBA395Q	1.80 1.80	RRI Z179/823 6.68
BYX10	0.18	BC149 BC153	0.15 0.15	BU206 BU208/02	1. 6 0 2.80	TBA950 TCA800	4.00 4.00	TCE 3000/3500 Tripler 5.51 TCE 4000 Tripler 8.00
IN4001 IN4002	0.10	BC154 BC157	0.15 0.15	BU326S BU406	1.00	TCA800Q	4.00	TCE 8000 Doubler 3 53 TCE 8500 Tripler 5.60
IN4003	0.12	BC158	0.15	BU406D	2.50	TDA1180 TDA1190	3.00 3.30	TCE 9000 Tripler 7.28
N4004 N4005	0.12 0.12	BC159 BC160	0 15 0.40	BU407 BU407D	1.70 2.50	TDA2002H	3 60	TVK 76/13 Continental Sets 5 50 TVK 52 ITT Replacement 6 68
IN4006	0.14	BC161	0.40	R2008B	2 50	TDA2590Q TDA2600	5.00 5.00	Korting 90% Tripler 6 50
IN4007 IN5407	0.16 0.33	BC170 BC171	0.15 0.15	R2010B R2540	2.50 3.00	TDA2640 TDA3950	3.30 3.00	Autovox Tripler 6.50 Rediffusion MK 1 Tripler 6.00
BR100 BR101	0.30 0.60	BC172 BC177	0.20	ME0402 ME0412	0.20	TAA621 AX1	3.30	RRI TV 25 Quadrupler 4.00 RRI T20 7.04
BRY39	0.60	BC178	0.20 0.20	ME4003	0.20 0.15	TBA625X5 TCA830S	2.00	MULTISECTION CAPACITORS
TIC1160N BT119	1.50 2.00	BC179 BC182L	0.20 0.15	ME6002 ME8001	0.20 0.20	TDA2020/A2	5.00	DECCA 400 400/350 3.72
BT120	2.00	BC183L	0.15	MJE2955	1 50	TDA2020P TDA2030V	5.00 3.60	DECCA 80/100 400/350 800/250 4.00
BYX/71/600 2N44 4	0.80 1.50	BC184L BC184LC	0.15 0.15	MJE3005 MP8113	1.30 1.00	TDA2010/BD2 TDA2002V	4 50	GEC 200 200 150 50/350 3.00
TV106/2 BYX88 2V7	1.50	BC186	0.30	MPSU05	1.20	TCA940E	5.00 3.00	GEC 100 2000/35 1,10 GEC Philips G8 600/250 2,10
BZY88 3VO	0 10 0 10	BC187 BC203	0.30 0.15	MPSU55 FIP2955	1.20 1.30	We can often suppl		GEC Philips G8 600/300 2.50
BZY88 3V3 BZY88 3V6	0.10	BC204 BC205	0.15 0.15	TIP3055 TIS90M	1.30 0.30	to transistors & I.C's n		ITT CVC 20 200/400 2.20
BZY88 3V9 8ZY88 4V3	0.10	BC206	0.15	2N2904	0.50	list on request with any o	rder	Philips G11 470/250 1.90 PYE 691 200 300/350 2.80
BZY88 4V7	0.10	BC207 BC208	0.15 0.15	2N2905A 2N2905	0.50 0.50	VALVES		PYE 1000 1000/40 0.90
BZY88 5V1 BZY88 5V6	0.10	BC209 BC212L	0.15 0.15	2N3053 2N3703	0.50 0.20	DY/86/87 DY802	1.30	PYE 731 800/250 2.50 RRI 2500-2500/30 1.30
BZY88 6V2	0.10	BC213L	0 15	2N3075	0.20	ECC82	1.80 1.40	RRI 600/300 2.50 RRI 300 - 300/300 2.50
BZY88 6V8 BZY88 7V5	0 10 0 10	BC214L BC225	0.15 0.40	2N3710 2N3055H	0.20 0.60	ECC84 ECH83	1.20 1.10	TCE 950 100 300 100 16 1.00
BZY88 8V2 BZY88 9V1	0.10 0.10	BC237 BC238	0.15 0.15	TAA350 TAA550	0.80 0.50	ECH84 ECL80	1.10	TCE 1400 150 100 100 100 150 3.70
BZY88 10V	0.10	BC251A	0.15	TAA570	1.80	ECL82	1.10 1.10	TCE 1500 150 150 100 2.10 TCE 3000/3500 175/400
BZY88 11V BZY88 12V	0.10 0.10	BC301 BC303	0.40 0.40	TAA611 TAA630S	1.75 2.50	ECL86 EF80	1.10 1.10	100 - 100/350 2.70
BZY88 13V BZY88 15V	0.10 0.10	BC307	0.15	TAA661B	2.00	EF95	1.50	TCE 3000/3500 600/70 1.00 TCE 3000/3500 220/100 0.70
BZY88 18V	0.10	BC308 BC327	0.15 0.15	SN76540N TAD100	1.50 2.00	EF183 EF184	1.70 1.60	TCE 8000 8500 2500 2500/63 1.50
BZY88 20V BZY88 22V	0.10 0.10	BC328 BC337	0.15 0.15	TBA120AS TBA231	0.75 1.20	EL34 EL84	3.00 2.00	TCE 8000/8500 700/200 1.00 TCE 8000/8500 400/350 1.00
BZY88 27∨	0.10	BC338	0.15	TBA480Q	2.20	GY501	3 00	TCE 9000 400/400 3.00 TCE 9500 220/400 2.20
BZY88 33V BZX61 7V5	0.10 0.20	BC547 BC141-10	0.15 0.80	TBA520Q TBA530	2.00 2.00	PC97 PC900	1.50 1.50	MAINS DROPPERS
BZX61 8V2 BZX61 9V1	0.20 0.20	BD115 BD124	0.50 1.80	TBA530Q TBA540	2.00 2.20	PCF80 PCF802	1.74	TCE 140 12R + 16, IK7 + 116 +
BZX61 10V	0.20	BD131	0.70	TBA540Q	2.20	PCF806	1. 6 0 1.10	462, 126 1.16 TCE 1500 350 + 20, 128,
BZX61 11V BZX61 12V	0.20	BD132 BD133	0.60	TBA550 TBA550Q	3.00	PCL82 PCL84	1.70 1.80	IK5, 317 1.10 TCE 1600 18 Thermal Link
BZX61 13V BZX61 15V	0.20 0.20	BD134 BD144	0.70 2.50	TBA560C TBA560CQ	2.20 2.20	PCL85/805 PCL86	1.90	320 - 70, 39 1.10
BZX61 16V	0.20	BD159	0.80	TBA570	2.50	PD500/510	1.90 5.00	TCE 3000/3500 0.80 TCE 8000/8000A 56 1K, 47, 12
BZX61 18V BZX61 20V	0.20	BD238 BD380	0.50 0.70	TBA570Q TBA641BX	2,50 3,00	PFL200 PL36	2.60 2.60	5R - 1R - 100R 1.00
BZX61 22V BZX61 24V	0.20 0.20	BD441 BD537	0.70	TBA641B11 TBA651	4.00	PL81	1.50	Philips G8 47 0.80
BZX61 27V	0.20	BD538	0.70 0.70	TBA720A	3.00 1.50	PL508	2.50 2.50	Philips 210 30 + 125, 2K85 0.70 Philips 210 118 + 118 + 148
BZX61 30V BZX61 33V	0.20	BD507 BD508	0.70 0.75	TBA730 TBA750	1.50 2.00	PL509 PL519	4.00 5.00	(Link) 0.65
BZX61 36V BZX61 39V	0.20	16181 16182	1 20	TBA750Q TBA800	2.00	PL802	3.00	RRI 154 - 50 - 16 94 0 60 RRI A640 250 - 14 - 156 0 80
BZX61 47V	0.20	BD709	1.20 1.00	TBA810S	1.00 1.50	PY88 PY500A	1.70 2.80	GEC 27840 10 × 15 × 19 × 10 × 63 × 188 1.00
BZX61 72V AC107	0.20 0.35	BD710 BD442	1.00 0.70	TBA820 TBA920	1 50 2.00	PY800/801 UCL82	1.70 1.10	GEC 2000 0.80 PYE 731, 735 36 > 27 1.00
AC127 AC127/01	0.50 0.60	BD379 BF115	0 50	TBA920Q TBA990	2.00	30FL2/1 PCF805	1.40	PYE 11009 60 · 70 · 173
AC128	0.60	BF118	0.60 0.60	TBA990Q	2.00	PCF808	1.20 1.20	26 · 16 · 17 · 19 1.00 RRI823 56R · 68R 0.80
AC128/01 AC141	0.60 0.50	BF152 BF154	0.40 0.20	TCA2205A TCA900	3.00 1.00	PL519 - PY500A	5.00	CONNECTORS
AC141K AC142	0.60 0.40	BF157 BF158	0.70	TCA940 TDA1170	2.00	VALVES NOT SHOWN BE IN STOCK, PLEAS		Sets of AVO Leads 10.00
AC142K	0.60	BF160	0.60	TDA1200	3.00	FOR QUOTE.		Plug 13A (Box of 20) 8.00 AL Coax Plugs Pack of Ten 1.80
AC176 AC176/01	0.60 0.60	8F163 BF167	0. 6 0 0.50	TDA1270 TDA1412	1.00	DIRECT REPLACEMEN	IT PARTS	6DB Attenuator 1.00 12DB Attenuator 1.00
AC186 AC187	0.40 0.40	BF173 BF177	0.50 0.50	TDA2020 SN76115N	4.00	Decca 30 Series Lopt	8.00	18D8 Attenuator 1.00
AC187K	0.60	BF179	0.50	SN76227N	1.20	173 Tuner (Repl Elc 104 4.443MHZ Crystals	2.00	Back to Back Coax 0.40 SERVICE AIDS & TOOLS
AC188 AC188K	0.40	BF180 BF181	0.50 0.60	SN76530P SN76651N	1.00 1.50	Cut Out TCE 3500 Cut Out GEC	2,50 2,50	Super Servisol 1.20
AD140 AD142	1.50	BF182 BF183	0 50	SN76003N SN76013N	3.00	Cut Out TCE 8500 TV18 Rectifier Stick	2,00	Foam Cleanser 1.20 Silicone Grease 1.20
AD143	1.50	8F184	0.50 0.50	SN76013N0	2.00	TV20 Rectifier Stick	2.00	Plastic Seal 1.20
AD145 AD149	1.50 1.00	BF185 BF194	0 50 0.20	SN76013ND SN76023N	2.00	VA 1104 Thermister Transductor TCE 3000	0.80	Aeroklene 1.20 Freezit 1.20
AD161/2 AD162	1.50 0.70	BF195 BF196	0.20	SN76023ND SN76033N	1.00	AEG Tuner (Repl Elc 104	3/06) 9.00	Antistatic 1.20
AD262	1.50	BF197	0.20	SN76110N	2.00	Aeriel Isolator Kit Philips G8 Lopt	1.60 I 12.00	Solder 18 SWG 60/40 .5 KGM 10.00 SR2 Desoldering Tool 9 70
AF121 AF124	0.60 0.60	BF198 BF199	0.15 0.15	SN76226DN SN76227N	1.20	PYE 691/697 Lopt Bush A 774 Lopt	11.00 18.00	SR3AS Mini Silver 7.00 SR3A Mini Orange 6.80
AF125 AF126	0 60 0 60	BF200 BF224	0.15 0.15	SN76532N SN76533N	2.00	Bush QB23 Lopt Pve 731 IF Gain	5.00	Replacement Nozzles 0 80
AF127	0.60	BF240	0.45	SN76544N	2.00	A823 Bush Power Panel	20.00	Replacement Washers 0.19 Solder Mop Red 0.60
AF139 AF23 9	0.60	BF241 BF256LC	0.20 0.50	SN766504 SN76665N	1.00 1.50	PL 802T Transistorised BAHCO TOOLS — Con	4.00 le and see the	Solder Mop Brown 0.60 Side Cutters ORYX 3.20
AL102 AU107	3.00 3.00	BF257 BF258	0.50 0.50	SN76666N SL901B	1.20 6.00	full range at our shop of	r send for full	TVTY 80/80 Transistor EQV
AU110	3.00	BF271	0.60	SL917B	8.00	catalogue free, on requ order	est, with any	A-Z or 2N 5.00 each Books PR 9.00 PF
					-	-		



June 1981

Vol. 31, No. 8 Issue 368

COPYRIGHT

©IPC Magazines Limited, 1981. Copyright in all drawings, photographs and articles published in Television is fully protected and reproduction or imitation in whole or in part expressly forbidden. All reasonable precautions are taken by Television to ensure that the advice and data given to readers are reliable. We cannot however guarantee it and we cannot accept legal responsibility for it. Prices are those current as we go to press.

CORRESPONDENCE

All correspondence regarding advertisements should be addressed to the Advertisement Manager, "Television", King's Reach Tower, Stamford Street, London SE1 9LS. Editorial correspondence should be addressed to Television", IPC Magazines Ltd., Lavington House, Lavington Street, London SE1 OPF.

SUBSCRIPTIONS

An annual subscription costs £10 in the UK, £11 overseas (\$24.20 Canada or USA). Send orders with payment to IPC Services, Oakfield House, Perrymount Road, Haywards Heath, Sussex.

BINDERS AND INDEXES

Binders (£4.40) and Indexes (45p) can be supplied by the Post Sales Department, IPC Magazines Ltd., Lavington House, 25 Lavington Street, London SE1 OPF. Prices include postage and VAT. In the case of overseas orders, add 60p.

BACK NUMBERS

Some back issues are available from the Post Sales Department, IPC Magazines Ltd., Lavington House, 25 Lavington Street, London SE1 OPF at 85p inclusive of postage and packing.

QUERIES

We regret that we cannot answer technical queries over the telephone nor supply service sheets. We will endeavour to assist readers who have queries relating to articles published in Television, but we cannot offer advice on modifications to our published designs nor comment on alternative ways of using them. All correspondents expecting a reply should enclose a stamped addressed envelope.

Requests for advice in dealing with servicing problems should be directed to our Queries Service. For details see our regular feature "Service Bureau". Send to the address given above (see "correspondence").

this month

401	Leader
402	Teletopics News, comment and developments.
404	Letters
408	Knowing One's Job by Les Lawry-Johns Or getting by with a bit of help one way and another.
409	Service Notes from Philips
410	VHF Log-periodic Aerial by Gareth Foster Practical details of a log-periodic aerial design covering 45-230MHz.
412	Servicing the Rank T20 Chassis by Derek Snelling Things to watch out for when servicing the Rank T20 20AX chassis.
413	Next Month in Television
414	Fault Summary: Rank T20/T22 Chassis by John Coombes A detailed report on fault experiences with these solid- state 20AX chassis.
418	Colour Portable Project, Part 2 by Luke Theodossiou The signals panel – description plus board and component details.
422	Practical TV Servicing: Dealing with AFC Problems
	by S. Simon A look at the operation of automatic frequency control
	systems and some of the faults that arise in this area, with particular reference to the Philips G8 chassis.
424	Long-Distance Television by Roger Bunney DX reception and conditions, plus news from abroad.
427	Fault Report by Mick Dutton Accounts of some interesting faults, plus tips on various chassis and a detailed look at the power supply panel used in the Pye 725/731/735/737/741 chassis.
430	Developments in Projection TV by Vivian Capel More projection TV units are on the market than for many years. A look at the techniques used in these and the new Mullard Empress III system.
431	Letter from America by Jim Edwards A recent expatriate reports on the TV scene in the new world.
432	VCR Clinic by Steve Beeching, T.Eng. (C.E.I.) More reports from the VCR servicing front.
433	Readers' PCB Service
434	Service Bureau
436	Test Case 222

OUR NEXT ISSUE DATED JULY WILL BE PUBLISHED ON JUNE 17

P.V. TUBES 38A WATER STREET ACCRINGTON LANCS BB5 6PX

SUPPLIERS OF TELEVISION COMPONENTS


Telephone: Accrington (0254) 36521

PLEASE ADD 15% VAT TO ALL PRICES

TRADE COUNTER OPEN MON-FRI 9a.m.-4.30p.m. SAT. MORN. 9.30a.m.-12 NOON.

PLE	ASE ADD 15% VAT	TO ALL	PRICES					<u>5A I. MUKN. 9.</u>	3 U	a.m12 NUC	JIV.
	NEW MONO TUBES		NI	EW VALVES	T		RECTIF	IER TRAYS		TRANSFORMERS	
	A31/510 12" 110° £17 00 A34/510 14" 110° £18 50	30FL2	1 21 EY86/7			Thern 950			6 95	LINE OUTPUT TRANSFORM	
Hitachi	A31/300 12" 110° £15.00	DY802 DY86/7	72 EY500A 66 E280/1			Thorn 1500/1580 Thorn 1500 5 stick	· £3 B5 £4 25		6 65	Туре	Price (p)
Vega 12		ECC81	60 GY501	1 45 P0500 2	93	Thorn 1600	£3 45	ITT/KB CVC5/7/8/9 £	5 3 5	Bush A774 Replacement Tripler for A774	£11.75 £10.75
	0/120 20" 110° £13.50 1/120 24" 110° £15.00	ECC82 ECC83	68 G234 60 KT66			Thorn 3000/3500 Thorn 1400	£6 99 £3 95		E 5 3 5 E 6 6 5	Decca 80	£8.58
1 year	warranty except Mullards which	ECC84	80 KT88	10.00 PL81	94	Thorn 8000	£3 95 £3 51		5.85	Decca 100	£8.58
Rave 2	years warranty.	ECC85 ECC88	98 PC86 1 35 PC88		46	Thorn 8500/8800	£5 40	Philips G8 £	5.85	Decca 1730 Decca 2230	£8.58 £8.58
REE	BUILT COLOUR TUBES	ECF80	80 PC92	80 PL84	84	Thorn 9000 Decca CTV 19/25	£7 13 £5 35		E633 E513	GEC 2040	£9.20
17" 18	". 19". 20" £28 00	ECF82 ECH81	88 PC97 1 04 PC900		00	Decca CS1730/3, CS1830/5	£3 68	Pye 731/25	£5 40	GEC 2110 ITT CVC 25/30/32	£8 59 £7.80
22" 25". 26	£30.00 " £34.00	ECH84	1 13 PCC84	70 PL508 1	43	Decca 1910 Bradford 2213	£5 32		E5 78 E6 89	Philips G8	£10.00
26" 110	1° £36.00	ECI80	84 PCC85	85 PL509 2	39	Oecca 30	£5 92	Reddilusion MK1	£6.04	Philips G9 Philips G11	£7.15 £13.50
	Glass for glass exchange	ECL82 ECL86	77 PCC88 84 PCC89			Decca 80 Decca 100	£6 28 £6 #4		£6 60 £5 40	Pye 691/693	£14.00
	2 year warranty.	ECF86	78 PCC189	1 02 PY33	61					Pye 697 Pye 731	£14.00
Mul	LLARO COLOUREX/OR	EF80 EF85	68 PCC805 68 PCF80		81 40	MAINS DROP	PERS	PREFERREO VALUES RESISTORS		Thern 3500	£10 15
_	THORN NEW LIFE	EF86	1 19 PCF86	1 13 PY800/1	69	Туре	Price (p)	WIREWOUND Price East	ch (m)	Scan AC EHT Transformer Thorn 8000	£5.00
18"	£54.50	EF89 EF183	1 43 PCF200 68 PCF800			Decca 20 Decca 20 Series G.E.C. 2018	£1.10 70	4 watt 1 ohm 1 5kohm	15	Thorn 8500	£9 00 £10.00
19" 20"	£48.00 £50.00	EF184	68 PCF801	1 13 UCL82	84	Philips 210/5050	66	2 2k, 3 3k 4 7k, 6 8k	17 19	Type MAINS TRANSFORMER	Price (p)
22"	£40.00	EH90 EL34	1 02 PCF802 1 63 PCF805			Philips G8 5061	35	10k	24	Thorn 3000/3500	£10.50
25" 26"	£50.00 £52.00	EL81	86 PCF806	1 30 U26 1	30	Philips G8 5083 Pye 725	56 53	7 watt 1 ohm-4 7 kohm 5 6k-12k	16 17	PYE LABGEAR	
26" 110	° £55.50	EL84 EL90	66 PCF808 82 PCH200		95	RBM 161	55	15k-22k	20	Mast Head Amp WB 12V	£12.00
1 .	Glass for glass exchange year warranty 4 year optional.	EL509	2 22 PCL82	78 UY85	00	RBM A823 Thorn 1500	77 96	11 watt 1 ohm-6 8kohm 10k-15k	19 20	26db gain Power Unit for above	£12.00 £11.25
Carriage	incl. VAT on carriage		PCL83	2 00 — boxed — guaranteed.		Tharn 3500	68	22k	23	'Behind the Set' second set amp	£10.06
MON				VAT-to ALL items		Thorn 8000 Thorn 8500	86 - 83	17 watt 1 ohm-10 kohm 15k, 22k	26	Behind the Set' UHF amp (mains) Teletext Adaptor (Colourtext)	£10.73 £206.00
	TABLE £3.50]		. 33	1 JR, 22R	27	VHF/UHF 8+1 distribution amp	£32.35
	SEMICONOUCTORS		SEMICONDUC	TORS INTEG	GRAT	TEO CIRCUITS		DIODES	_	PLACEMENT ELECTROL	
Type AC126		(p) Type 9 BF160	Price (p) Type 27 BU326A	Price (p) Type Pr £1 42 CA3065/ETT601	rice (p)		Type AA119	Price (p) Type Price (p) 7 BYX71/600 40		a 30 (400-400/350V)	Price (p) £2.82
AC125	22 BC212 22 BC212L	9 BF167	27 BU326A 24 BU407		£2 20	TBA120U £100 TBA396 80	BA102	7 BYX71/600 40 17 DA47 9		a 80/100 (400/350V and 00/250V)	62.00
AC128	20 BC213	9 BF173	22 E1222	28 ETTR6016/		TBA4800 £1 25	BA115 8A145	13 OA90 5	Decc	a 1700 20-20-2420	£3.00
AC128K AC141K	32 BC2138 34 BC213L	10 BF178 9 BF179	26 MJE340 28 MJE520	44 MC1307	£2 20	TBA5200 £120	BA148	17 0A95 6		200-200-400-350V) ps G 8 (600/300V)	£3.00 £2.11
AC142K	30 BC214	9 BF180	36 0071		£1 00	TBA530 £1 20	BA154	6 DA202 11		691 (200-300/350V)	£2.11
AC176 AC176K	25 BC214L 32 BC237	10 BF181 9 BF182	36 DC79 30 R2008B		£1 20 £1.00		BA155 BA156	14 IN914 3 15 IN4001 4		: A 823 (2500-2500/30V) n 850-950 (100-300-100 16/275)	£1.08
AC187	26 BC238	8 BF183	30 R2010B	£1 80 MC1352	£1.00	TBA5500 £158	BAX13	4 IN4002 4	Thorr	n 1400 (150-100-100-100-150/320	IV) £2.80
AC187K AC188	28 8C251A 25 BC251B	12 BF184 15 BF185	30 R2265 30 R2322		£180		BAX16 BB105B	5 IN4003 4 30 IN4004 5		n 1500 (150-150-100/300V) n 3000 (100-100-20D/350V)	£1.92 £2.81
AC188K	37 BC252A	12 BF194	11 R2323	67 SL901B	£4 45	TBA7500 £139	BB105G	30 (N4005 5	Thor	n 3000-3500 (1000/63V)	£2.61 62
AD140 AD143	75 BC252B 82 BC261A	12 BF195 18 BF196	10 R2461 10 R2540	£150 SL917B £280 SL1310	£6.25		BY126 BY127	10 (N4006 5 11 (N4007 6		n 3000-3500 (1000/70V) n 3000-3500 (1500/70V)	63
AD149	79 BC2618	15 BF197	11 RCA1633	34 90 SL1327D	£1 20	TBA920 £180	BY164	45 IN4148 2	Thor	n 3500 (175-100-100-400/350V)	
AD161 AD161/2	-	15 BF198 15 BF199	18 RCA1633		£1.75 £1.50		BY176 BY199	85 IN4448 10 10 IN5401 12		n 8000/8500 2500+2500 7DV	£1.47
AD162	42 BC300	30 BF200	30 TIP30C	43 SN76013ND	£1.50	TCA2700 £120	BY206	14 IN5402 14		n 8000/8500 700	£2.20 £2.44
AF124 AF127		28 BF224 28 BF241	16 TIP31C 15 TIP32C	41 SN76023N 42 SN76023ND	£1 45		BY210/800 BY298/400	22 IN5403 12		CAPACITORS	
AF139	42 BC307	10 BF 25 7	28 TIP41C	46 SN76033N	£153	TCA940 £160	BY299/800	50 IN5405 13	Velt	DOUBLE ENDED s MFD Price (p) Volta MFD	Brine (-)
AF239 AL102	45 BC307A £2 00 BC327	10 BF258 11 BF259	25 TIP42C 26 TIP47	47 SN76110N 70 SN76131N	£1 30		BYX10 BYX55/600	20 IN5406 13	10	22 7 63 47	Price (p) 7
AL103	£2 00 BC328	8 BF 27 1	24 TIP2955	90 SN76226N	£1 55	TDA2522 £2 40	BY182	£1.80 IN5408 16	10	47 7 63 10	9
AU110 AU113	£2 00 8C337 £1 49 BC338	11 BF273 9 BF274	12 TIP3055 13 (SEP3		£1 10		BY1B4 BY223	41 17744 4	10	220 11 63 47	12 16
BC107	11 BC461	30 BF336	36 TIS91	21 SN76533N	£1 30	TBA641/B11 £1.50		90 1TT2002 11	10 10	470 18 63 100 1000 20 63 220	19 30
BC107A BC107B	12 BC546 13 BC547	7 BF337 10 BF338	30 TV106/0 34 2N696	2 £120 SN76544N 19 SN76650N	£1 35			ZENER DIODES	10	2200 30 63 470	38
BC108	11 BC548	10 BF355	37 2N2905	22 SN76660N	60	TBA2532 £2.95	Type	Price (p)	10	4700 48 63 1000 47 8 63 2200	0 53
BC108A BC108B	12 BC549 12 BC550	7 BF362 7 BF363	37 2N3054 33 2N3055	60 SN76666N 60 TAA550	70 28		6V2. 7V5	BV2, 9V1, 10V, 11V, 12V,	25	10 7 100 10	12
BC108C	14 BC557	7 BF371	30 2N3702	11 TAA570	£1 80	T0A2560 £2.95	130, 150.	16V, 18V, 20V 22V, 24V, 33V, 36V, 39V, 47V,	25 25	22 7 100 22 47 9 100 47	14 19
BC109 BC109A	11 BC558 14 BCY72	7 BF457 13 BF458	23 2N3703 24 2N3704	10 TAA6618 10 TAA700	£1 20		56V. 68		25	100 10 100 100	29
BC1098	13 B0115	30 BF459	35 2N3705	10 TBA120B	£130	TA7171P £1.80			25 25	220 17 100 140 470 22 100 220	32 35
BC109C BC114	11 B0116 12 B0124P	65 BFT42 60 BFT43	28 2N3706 27 2N5294	10 TBA120S 38 TBA120AS	69 70			8V3, 3V6, 3V9, 4V3, 4V7, .6V2, 6V8, 7V5, 8V2,	25	1000 36 450 1	23
BC116A	12 BD124⇒2N3054	BFW10	60 2N5296	48 TBA120SQ	79	TA7074P £1.00	9V1, 10V	11V, 12V 13V, 15V, 18V,	25 25	2200 46 450 47 4700 80 450 10	⊋8 28
BC140 BC141	32 BD131 26 BD132	33 BFX 29 35 BFX 84	30 2N5298 27 2N5496	38 53		TA7176P 75 TA3DO 56		10	40	2200 52 450 22	56
BC142	21 BD133	40 BFX85	28 2SC643/	A £150		TA310 50		FUSES	63 63	1 7 450 33 22 7	62
BC143 BC147	24 BD135 9 BD136	26 BFX86 27 BFX88	28 2SC1172 25 CRYSTAL		Te	TA320 59	1	Price per 10	03	MIXEO DIELECTRIC	
BC148	9 B0137	23 BFY50	20 4 43N		.13 24	TA630S 60 TAA840 £1.96		48	Velt	s , Velts	n marine 4.5
BC149 BC157	9 BD138 11 BD139	23 BFY51 28 BFY52	20 Crystal 20	14 pin	18	TBA500P £1.00	250, 500.	750ma 1A 49	400		75 Price (p)
BC158	9 BD14D	30 BFY90	75 THERM	AISTORS 16 pin	20	1 1BA440 £2.50	1 5, 2, 2 5 11" AS	3, 5A 40	600) 1 38 1250 1	45
BC159 BC16D	10 BD144 £1 25 BD182	20 BR100 70 BR101	17 VA110		24	TBA690 £1.50	250, 500.	600, 630, 750, 850ma	100	00 01 20 1500 022 00 047 29	2 24
BC161	28 BD183	65 BRC4443	80			TBA700 £2.12 TCA780 £2.30		5, 2Å £1 41 £2 16	100	00 1 32	
BC1708 BC171	10 BD2D1 9 BD2O2	85 BRX46 (TIC4 80 BRY39	16) 40 30 W	ELLER SOLOE	R	TCA160 £1.20	1" Mains		100		
BC171A	10 BD203	80 BT106	£1 00 Irs Heat	t Gun £10.50 50/40 Alloy		TDA1004A £2.95 TDA1190 £2.60				HOW TO ORDER	
BC1718 BC172	10 B0204 9 B0222	84 BT108 46 BT116		un Kit £13.00 18SWG old fron £5.20 ‡kila	£6.85	T0A2524 £2.25	8Dma	£3 11		Add 15% V.A.T. to all pr	
BC172A	10 BD225	47 BU104	£2 00 Cordles	s Sold Solder Remove		TDA2541 £2.65 TOA2581 £2.25	100ma 160, 200s	f2 08 f1 89		IMMEDIATE DESPA	
BC172B BC172C	10 BD232 10 BD233	45 BU105 35 BU105/02	£1 25 Iron	£22.00 Sucker	£8.50	<u>' </u>	315, 500.	630. 800ma		ld 70p per order to cove	
BC1738	12 BD234	31 BU106 .	£1 50	CTRONIC TUNERS and		ERMAL CUT-OUT	1, 1 25, 1 2 5, 3 154			l items. – However (ho require 1 small sir	
BC174B BC182	1D BD235 9 BD236	31 BU1D8 31 BU124	£180 ELE	ASSEMBLIES		m 3000 2 amp al type Price £1,3	20mm QE		1	no require i smail sir ed send only 25p.	ngie item
BC182LB	10 80237	31 BU126	£149 AEG/NSF	equivalent to ELC1D43/05 £7 1D	Deco	ca 2.5 amp	100ms	45	-		20 hata -
BC183A BC183LA	12 BD238 10 BDX32 £1	33 BU2D4 50 BU2D5	£1 50 ELC104: £1 34 4 way P			tic type Price £1,3 C. 2040 (Metal) Price £1,5[1 1 1 25 1	630, 800ma .6, 2, 2 5, 3 15, 5A 37		rders which amount to £ A.T. are Post Free.	ZU DETDTE
BC184	9 BÔY 28	20 BU2D6	£1.8D 6 way P	/B for Decca etc £7.00	PLB	C. 2040 (Metal) Price £1.50 02T Solid State Price £2.50	' 1		1		ne esca-1
BC184LA BC204	10 BF115 9 BF127	35 BU208 26 BU208A	£1 60 4 way P.	/B for Pye 713 £9 00 /B for Pye 201 £18.00	Туре	PANELS	Price (p)	DATA BOOKS TRANSISTOR EQUIVALENTS		arriage on tubes is a n list. Aerials by collection.	
BC208	13 BF154	12 BU208/02	£2.00 G8 Tun	er £10.50	IF G	ain Module (Pye/Philips Cha	ssis 713,	TVT 80/80 2 part A-Z/2N/2S £	5.95		
BC209	10 BF158	18 BU308	£1 75 G11 Tur Philips G	ner £9.00 8 Assembly (square/early) £10.29	C.D.A	15, 731, 735, 741 and 57 L. Panel (Pye/Ekco/Invicta/Dy	natron		3 05	ALL ENQUIRIES SAE PLEASE.	
	ALL GOOOS ARE BR	AND NEW		38 Assembly (sloping/late) £10.63		hassis 891, 892, 693 and		<u> </u>		VAT invoice on reques	st
									_		





Can you afford NOT to switch to the fantastic BRIARWOOD TV trade offer?

100's of colour TVs 100% complete-as they arrive-inbatches of ten ONLY £13.00 perset

COLOUR TVs WITH TESTED TUBES GUARANTEED 100% COMPLETE

	IN 10's	In 20's	GOOD WORKING in 10's
PYE 691 PYE 697 GEC 2040 BUSH 184 THORN 3000 19" THORN 3000 25" THORN 3500 26"	£18.00 each £21.00 each £18.00 each £23.00 each £28.00 each £23.00 each	£15.00 £18.00 £15.00 £20.00 £25.00	£33.00 £38.00 £33.00 £38.00 £43.00 £38.00
DECCA BFD - 30's KORTING TELPRO	£28.50 each £28.00 each £25.00 each £23.00 each	£25.00 £25.00 £22.00 £20.00	£43.00 £43.00 £45.00 £38.00

Please note there is 15% VAT on all the above prices

Foreign makes of TV's i.e. Skantic/Luxors, ASA's, Mitsubishi, Teleton, Grundigs, Saba's etc., @ £40.00 each

Later types of sets i.e. G8, Thorn 3500 Varicap, ITT/KB, Thorn 8500, GEC 2100 etc., @ £50.00 each. @ £50.00 each.

OPENING TIMES MON-FRI 9.00-12.00/1.00-5.45 (CLOSE 4.30 SAT)

CASH & CARRY SPECIAL SERVICE TO THE TRADE OR ASK ABOUT SPECIAL DELIVERIES ON LARGE QUANTITIES

BRIARWOOD TELEVISION
Briarwood House, Preston Street
BRADFORD, West Yorkshire ND7 1LU
Tel: (0274) 306018

BRIARWOOD TELEVISION LIMITED





BRIARWOOD

QUALITY SELECTED EX EQUIPMENT SPARES

MISC S/Output Trans. £1 + VAT + P&P F/Output Trans. £1.25 + BAT + £1 P&P Scancoils £1.50 + VAT + £1 PIP. Other spares available, please write or phone for details.

MONO TUNERS
6 button integrated all at £4.00
U.H.F. P/Button D/S
£3.50. U.H.F. P/Button
S/S £4.00. Rotary £3.00 +
£1 P&P

DTUBES ested)

d £3.00 rd £4.00 rd £5.00 rd £5.00 O P & P

O P & P

MONO PANELS i.e. Philips, Bush, etc. £3.50 + £1 P&P.

C3.50 + £1 P&P.
Quotations for complete
S/hand chassis if
required. (Diff. prices)

PLEASE ADD 15% V.A.T. TO ALL ITEMS AND OVERSEAS AT COST. CASH WITH ALL ORDERS.

VALVES (MONO & COLOUR)

										The same of the sa	
PCL82	0.10	30C1	0.10	PCC189	0.10	EF183	0.10	PL504	0.25	ECL80	0.10
PCL83	0.25	30C17	0.10	30C15	0.10	EF184	0.10	6/30L2	0.10	PL509	1.00
PCL84	0.10	PCF802	0.10	30C18	0.25	6BW7	0.10	30PL1	0.25	PY500	1.00
PCL85	0.10	PCF805	0.25	PC97	0.20	EH90	0.10	30PL13/4	0.10	GY501	1.00
PCL86	0.10	PCF806	0.10	PC900	0.10	DY802	0.10	30FL1/2	0.25	PL508	0.50
PFL200	0.10	PCF808	0.25	EF80	0.10	PY800/1	0.10	ECC82	0.10	PCF200	0.50
PCF801	0.10	PCF80	0.10	EF85	0.10	PL36	0.25	ECC81	0.10	EY51	0.15
Please note there is 50p Postage and Packing per order.											

D/STANDARD COLOUR SPARE PANELS

WE DO NOT SELL RUBBISH AT BRIARWOOD TV

	IF	LUM	CHROMA	EHT	REG	CON ·	S/OUPUT	/ BF	(IMINA)	/
Bush/Murphy	5.00	5.00	6.50		_	5.00	1.50			
GEC/Sobell	5.00	5.50	_	_	_	5.00	_	POWER	L/TB	F/TB
Philips	5.00	7.00	_	_		5.00	_	5.00		_
Decaa	5.00	9.00	9.00	_	_	5.00	2.00	_	_	7.50
Decad	0.00	0.00	0.00			0.00	(19" only)	_	_	5.00
Thorn 2000	5.00	5.00	5.00	6.50	6.50	7.00	_	6.00	_	5.00
Pye	7.00	6.00	7.00	_	_	5.00	_			
Baird	6.50	8.50	7.00	_	_	5.00		6.50	10.00	5.00
Dana	0.00	0.00	7.00	Postage & P	acking 9			_		5.00
								_	_	5.00

S/STANDARD COLOUR SPARE PANELS

	IF	LUM	CHROMA	VIDEO	CON	POWER	L/TB	F/TB
Bush 184	9.50	_	12.00	_	6.00	6.00	12.00	
GEC Hybrid	6.00	6.50	9.00	_	5.00	_	_	12.00
Philips G6 S/S	9.50	_	10.00	_	5.00	_	-	6.00
Thorn 3000	6.00	6.00	6.00		5.00	20.00	20.00	6.00
Pve 691/693	6.00	6.00	8.00	_	5.00	_	15.00	5.00
Thorn 3500	6.00	6.00	6.00	6.50	12.00	20.00	20.50	6.00

Kotring and other foreign panels available on request

Postage & Packing £1.25

COLOUR TUBES						
17''	£15.00					
18''	£15.00					
19''	£15.00					
19" A49/192	£18.00					
20''	£18.00					
22''	£20.00					
25''	£15.00					
26''	£22.00					
Plus P&P £6.00						

Plus P&P £6.00 New rebuilt tubes available on request.

COLOUR TUNERS Bush £5.00

GEC £5.00
Philips G6 S/S £5.00
Pye 691 £5.00
Thorn 3000 £5.00
Some new tuners in stock, can supply on request. Many Foreign
Tuners also available on request. Plus P&P £1.

COLOUR LOPTS

Most Lopts available from £5.00. Both British & Foreign makers. Please ring or write. P&P per Lopt £1.00

MISC.

S/Output transformer from £1.50. F/Output from £1.25. Scancoils from £5.00. P&P £1.00 Other spares available on request.

THORN 1500 TUNERS

NEW SPECIAL OFFER AT £8.00

Postage & Packing £1.00

NEW PRODUCTS!



TV scores with quality NHY NOT TRY OUR ON ANY OF THE ITEMS

NEW SPARE SELECTIO

AC113 0.22 AF186 0.99 BC128 0.99 BD138 0.31 BF219 0.12 CC38 0.90 PN3053 0.21 AC115 0.22 AF186 0.99 BC182 0.09 BD138 0.31 BF229 0.12 CC38 0.90 PN3053 0.21 AC115 0.23 AF239 0.46 BC183L 0.09 BD139 0.40 BF220 0.12 CC42 0.45 PN3054 0.60 AC115 0.23 BA130 0.08 BC183L 0.19 BD144 1.39 BF221 0.21 CC44 0.60 PN3442 1.00 AC125 0.23 BA135 0.14 BC183L 0.19 BD144 1.39 BF221 0.21 CC44 0.60 0.39 PN3442 1.00 AC126 0.23 BA145 0.14 BC184L 0.09 BD145 0.50 BF226 0.12 CC45 0.50 PN3702 0.15 AC126 0.23 BA145 0.14 BC184L 0.09 BD145 0.50 BF226 0.37 CC70 0.39 PN3703 0.12 AC127 0.22 BA148 0.21 BC186 0.21 BD177 0.50 BF256 0.30 CC71 0.39 PN3703 0.12 AC127 0.22 BA148 0.05 BC187 0.21 BD178 0.50 BF256 0.30 CC71 0.39 PN3703 0.18 AC138 0.22 BA145 0.05 BC29 0.11 BD203 0.40 BF259 0.30 CC71 0.39 PN3705 0.18 AC131 0.13 BAX13 0.05 BC209 0.11 BC218 0.09 BD224 0.70 BF260 0.25 CC74 0.39 PN3705 0.14 AC141 K 0.31 BC108 0.11 BC218L 0.09 BD234 0.36 BF263 0.25 CC76 0.39 PN3707 0.14 AC141 K 0.31 BC108 0.11 BC218L 0.09 BD234 0.36 BF263 0.25 CC76 0.39 PN3707 2.00 AC146K 0.31 BC109 0.11 BC218L 0.09 BD234 0.34 BF271 0.27 CC77 0.50 PN3772 2.00 AC1650 0.21 BC113 0.11 BC238 0.09 BD234 0.34 BF271 0.27 CC77 0.50 PN3772 2.00 AC166 0.21 BC113 0.11 BC238 0.09 BD234 0.34 BF272 0.27 CC78 0.23 AC166 0.21 BC113 0.11 BC249 0.35 BD032 1.98 BF233 0.30 CC80 0.26 AC1676 0.22 BC115 0.11 BC249 0.35 BD032 1.98 BF338 0.29 CC80 0.26 AC1676 0.22 BC115 0.11 BC249 0.35 BD032 1.98 BF338 0.29 CC80 0.26 AC1676 0.22 BC115 0.11 BC249 0.35 BD032 1.98 BF338 0.29 CC80 0.20 AC1676 0.28 BC115 0.11 BC249 0.35 BD032 1.98 BF338 0.29 CC80 0.20 AC1676 0.28 BC137 0.12 BC261 0.22 BD118 BC13 0.30 BF338 0.29 CC80 0.20 AC1676 0.28 BC137 0.12 BC261 0.24 BC153 0.30 BF338 0.29 CC80 0.20 AC1676 0.22 BC115 0.11 BC249 0.35 BD032 1.98 BF338 0.29 CC80 0.20 CC80 0.20 AC1676 0.22 BC115 0.11 BC249 0.35 BC262 0.80 BF139 0.29 BC262 0.20 BC37 0.20 BC26 0.20 BC27 0.2	TYPE	PRICE £	TYPE	PRICE £	TYPE	PRICE £	TYPE	PRICE £	TYPE	PRICE 2	TYPE	PRICE £	TYPE	PRICE £
AC115 0.23 AF239 0.46 BC183L 0.09 BD139 0.40 BF220 0.12 0.042 0.45 2N3055 0.60 AC125 0.23 BA130 0.08 BC183LA 0.10 BD144 1.39 BF221 0.21 0.044 0.60 2N3442 1.00 AC125 0.23 BA136 0.18 BC183L 0.01 BD144 1.39 BF222 0.12 0.045 0.50 2N3702 0.15 AC126 0.23 BA145 0.14 BC184L 0.09 BD145 0.50 BE244 0.18 0.046 0.39 2N3703 0.12 AC127 0.22 BA148 0.21 BC186 0.21 BD177 0.50 BF256 0.37 0.070 0.39 2N3704 0.18 AC128 0.22 BA146 0.08 BC187 0.21 BD178 0.50 BF256 0.37 0.070 0.39 2N3704 0.18 AC131 0.13 BAX13 0.05 BC209 0.11 BD203 0.40 BF258 0.30 0.071 0.39 2N3705 0.18 AC131 0.13 BAX13 0.05 BC209 0.11 BD203 0.40 BF259 0.30 0.072 0.39 2N3705 0.18 AC131 0.13 BAX13 0.05 BC209 0.11 BD203 0.40 BF259 0.30 0.072 0.39 2N3705 0.18 AC131 0.31 BC108 0.11 BC213L 0.09 BD224 0.70 BF260 0.25 0.074 0.39 2N3705 0.14 AC141 X 0.31 BC108 0.11 BC213L 0.09 BD234 0.34 BF271 0.27 0.077 0.39 2N3706 0.14 AC141 X 0.31 BC108 0.11 BC213L 0.09 BD234 0.34 BF271 0.27 0.077 0.50 2N3773 2.50 AC165 0.21 BC113 0.11 BC237 0.09 BD237 0.44 BF273 0.16 0.08 DC37 0.21 BC113 0.11 BC237 0.09 BD237 0.44 BF273 0.16 0.08 DC37 0.21 BC114 0.11 BC238 0.09 BD238 0.44 BF273 0.27 0.076 0.39 2N3773 2.50 AC166 0.21 BC114 0.11 BC238 0.09 BD238 0.44 BF273 0.16 0.08 DC3 0	AC107	0.24	AF181	1.00	BC179	0.12	BD137	0.30	BF218	0 12	OC36	0.90	2N3053	0.21
AC117 0.30 AU113 1.40 BC183LA 0.10 BD140 0.37 BF221 0.21 0.C44 0.60 2M3422 1.00 AC125 0.23 BA145 0.14 BC181L 0.09 BD145 0.50 BF224 0.18 0.C45 0.50 2M3703 0.12 AC127 0.22 BA145 0.08 BC181 0.21 BD176 0.50 BF226 0.37 0.C70 0.39 2M3703 0.12 AC128 0.22 BA155 0.08 BC187 0.21 BD178 0.50 BF226 0.37 0.C70 0.39 2M3703 0.12 AC128 0.22 BA155 0.08 BC187 0.21 BD178 0.50 BF226 0.37 0.C70 0.39 2M3706 0.18 AC131 0.13 BAX13 0.05 BC299 0.11 BD203 0.40 BF229 0.00 0.C71 0.39 2M3706 0.18 AC141 0.24 BAX16 0.08 BC212 0.09 BD204 0.70 BF229 0.05 0.C74 0.39 2M3706 0.14 AC141 0.24 BAX16 0.08 BC212 0.09 BD204 0.70 BF229 0.05 0.C74 0.39 2M3707 0.14 AC141 0.31 BC108 0.11 BC213L 0.09 BD203 0.36 BF229 0.05 0.C75 0.39 2M3707 0.14 AC141 0.31 BC108 0.11 BC213L 0.09 BD203 0.36 BF229 0.05 0.C76 0.39 2M3707 0.14 AC141 0.31 BC108 0.11 BC213L 0.09 BD203 0.36 BF229 0.05 0.C76 0.39 2M3707 0.14 AC141 0.31 BC108 0.31 BC108 0.09 BD203 0.34 BF221 0.27 0.C77 0.50 2M3772 2.00 AC151 0.21 BC113 0.11 BC238 0.09 BD203 0.34 BF221 0.27 0.C77 0.50 2M3772 2.00 AC151 0.21 BC113 0.11 BC238 0.09 BD203 0.34 BF221 0.27 0.C77 0.50 2M3772 2.00 AC156 0.21 BC114 0.11 BC238 0.09 BD203 0.34 BF221 0.27 0.C78 0.23 2M3707 0.14 AC148K 0.25 BC116 0.11 BC238 0.09 BD203 0.34 BF221 0.27 0.C78 0.23 2M3707 0.14 AC148K 0.28 BC116 0.11 BC238 0.09 BD203 0.34 BF221 0.27 0.C78 0.23 2M3707 0.14 AC148K 0.28 BC116 0.11 BC238 0.09 BD203 0.34 BF221 0.27 0.C78 0.23 2M3707 0.14 BC238 0.09 BD203 0.34 BF221 0.27 0.C78 0.23 2M3707 0.14 BC238 0.09 BD203 0.34 BF221 0.27 0.C78 0.23 2M3707 0.14 BC238 0.09 BD203 0.34 BF221 0.27 0.C78 0.23 2M3707 0.14 BC238 0.09 BD203 0.34 BF221 0.27 0.C78 0.23 2M3707 0.14 BC238 0.09 BD203 0.34 BF221 0.27 0.C78 0.23 2M3707 0.14 BC238 0.09 BD203 0.34 BF221 0.27 0.C78 0.23 2M3707 0.14 BC238 0.09 BD203 0.34 BF221 0.27 0.C78 0.23 2M3707 0.14 BC238 0.09 BD203 0.34 BF221 0.27 0.C78 0.23 2M3707 0.14 BC238 0.09 BD203 0.34 BF221 0.27 0.C78 0.23 2M3707 0.14 BC238 0.09 BD203 0.34 BF221 0.27 0.C78 0.23 2M3707 0.14 BC238 0.09 BD203 0.04 BF221 0.07 0.08 BC238 0.09 BD203 0.04 BF221 0.07 0.	AC113	0 22	AF186	0.90	BC182L	0.09	BD138	0.31	BF219	0 12	OC38	0 90	2N3054	0.60
AC117 0.30 AU113 1.40 BC181.A 0.10 BD140 0.37 BF221 0.21 0.44 0.60 2N3442 1.00 AC125 0.23 BA145 0.14 BC184L 0.09 BD145 0.50 BF224 0.18 0.46 0.39 2N3703 0.12 AC126 0.22 BA145 0.21 BC186 0.21 BD176 0.50 BF256 0.37 0.70 0.39 2N3703 0.12 AC128 0.22 BA155 0.08 BC187 0.21 BD178 0.50 BF256 0.37 0.70 0.39 2N3706 0.18 AC131 0.13 BAX13 0.05 BC299 0.11 BD203 0.40 BE259 0.30 0.071 0.39 2N3706 0.18 AC131 0.13 BAX13 0.05 BC299 0.11 BD203 0.40 BE259 0.00 0.072 0.39 2N3706 0.14 AC141 0.24 BAX16 0.08 BC187 0.09 BD204 0.70 BF250 0.25 0.074 0.39 2N3707 0.14 AC141 0.24 BAX16 0.08 BC187 0.09 BD204 0.70 BF250 0.25 0.074 0.39 2N3707 0.14 AC141 0.31 BC108 0.11 BC213L 0.09 BD203 0.36 BF262 0.25 0.075 0.39 2N3707 0.14 AC141 0.31 BC108 0.11 BC213L 0.09 BD203 0.36 BF262 0.25 0.075 0.39 2N3707 0.14 AC141 0.31 BC108 0.11 BC213L 0.09 BD203 0.34 BF252 0.25 0.075 0.39 2N3707 0.14 AC141 0.31 BC108 0.11 BC213L 0.09 BD203 0.34 BF271 0.27 0.077 0.50 2N3773 2.50 AC151 0.21 BC113 0.11 BC238 0.09 BD233 0.36 BF263 0.25 0.076 0.39 2N3707 2.50 AC151 0.21 BC113 0.11 BC238 0.09 BD233 0.34 BF271 0.27 0.077 0.50 2N3773 2.50 AC156 0.21 BC115 0.11 BC238 0.09 BD234 0.44 BF272 0.27 0.078 0.23 2N3619 0.30 AC176 0.22 BC116 0.11 BC238 0.09 BD234 0.44 BF272 0.27 0.078 0.23 2N3619 0.30 AC176 0.22 BC116 0.11 BC238 0.09 BD234 0.44 BF273 0.16 0.00 CR2 0.26 AC176 0.28 BC116 0.11 BC238 0.09 BD234 0.44 BF273 0.16 0.00 CR2 0.26 AC176 0.28 BC116 0.11 BC238 0.09 BD234 0.44 BF273 0.16 0.00 CR2 0.26 AC176 0.28 BC116 0.11 BC238 0.09 BD234 0.44 BF273 0.16 0.00 CR2 0.26 AC176 0.28 BC116 0.11 BC238 0.09 BD234 0.44 BF273 0.16 0.00 CR2 0.26 AC176 0.28 BC116 0.15 BC238 0.09 BD234 0.44 BF273 0.10 CR2 0.00 BC2 0.00	AC115	0.23	AF239	0.46	BC183L	0.09	BD139	0.40	BF220	0.12	OC42	0.45	2N3055	0.60
AC126 0.23 BA130 0.08 BC183LB 0.10 BD144 1.39 BF222 0.12 0C45 0.50 2N3702 0.15 AC127 0.22 BA148 0.21 BC186 0.21 BD177 0.50 BF224 0.18 0C46 0.39 2N3703 0.12 AC127 0.22 BA148 0.21 BC186 0.21 BD177 0.50 BF256 0.37 0C70 0.39 2N3703 0.12 AC128 0.22 BA155 0.08 BC187 0.21 BD178 0.50 BF256 0.37 0C70 0.39 2N3705 0.18 AC131 0.13 BAX13 0.05 BC269 0.11 BD203 0.40 BF258 0.30 0C71 0.39 2N3705 0.18 AC131 0.13 BAX14 0.08 BC212 0.09 BD204 0.70 BF256 0.57 0.39 2N3705 0.18 AC141 0.24 BAX14 0.08 BC212 0.09 BD204 0.70 BF256 0.57 0.39 2N3705 0.18 AC141 0.31 BC108 0.11 BC213L 0.09 BD233 0.36 BF265 0.075 0.39 2N3705 0.14 AC141 0.31 BC108 0.11 BC213L 0.09 BD233 0.36 BF265 0.075 0.39 2N3705 0.14 AC141 0.31 BC108 0.11 BC214 0.09 BD233 0.36 BF265 0.27 0.09 2N3705 0.14 AC141 0.31 BC103 0.09 BD234 0.44 BF277 0.77 0.77 0.59 2N3773 2.50 AC165 0.21 BC113 0.11 BC237 0.09 BD233 0.36 BF265 0.27 0.09 2N3773 2.50 AC165 0.21 BC114 0.11 BC237 0.09 BD234 0.44 BF277 0.77 0.77 0.59 2N3773 2.50 AC166 0.21 BC116 0.11 BC249 0.35 BDX22 0.73 BF262 0.29 0.00 0.00 0.00 0.00 0.00 0.00 0.0	AC117	0.30	AU113	1.40	BC183L/	A 0.10	BD140	0.37	BF221	0.21	OC44	0.60		1 00
AC126 0.23 BA145 0.14 BC184L 0.99 BD145 0.50 BR224 0.18 0C46 0.39 2N3703 0.12 AC127 0.22 BA148 0.21 BC186 0.21 BD177 0.50 BR2256 0.37 0C70 0.39 2N3703 0.18 AC128 0.22 BA155 0.08 BC187 0.21 BD178 0.50 BR256 0.30 0C71 0.39 2N3703 0.18 AC128 0.22 BA155 0.08 BC187 0.21 BD178 0.50 BR258 0.30 0C71 0.39 2N3705 0.18 AC131 0.13 BAX13 0.05 BC209 0.11 BD203 0.40 BR259 0.30 0C72 0.39 2N3705 0.14 AC141 0.24 BAX16 0.08 BC212 0.09 BD204 0.70 BF250 0.25 0C74 0.39 2N3705 0.14 AC141 0.24 BAX16 0.08 BC212 0.09 BD202 0.73 BF260 0.25 0C75 0.39 2N3705 0.14 AC141 0.31 BC108 0.11 BC213L 0.09 BD203 0.36 BF265 0.25 0C75 0.39 2N3705 0.14 AC141 0.31 BC109 0.11 BC213L 0.09 BD203 0.36 BF265 0.25 0C75 0.39 2N3705 0.14 AC141 0.31 BC109 0.11 BC214L 0.09 BD203 0.36 BF265 0.25 0C76 0.39 2N3705 0.14 AC142 0.31 BC109 0.11 BC214L 0.09 BD203 0.36 BF265 0.25 0C76 0.39 2N3705 0.14 AC142 0.31 BC109 0.11 BC214L 0.09 BD203 0.36 BF265 0.25 0C76 0.39 2N3705 0.14 AC145 0.21 BC114 0.11 BC237 0.09 BD237 0.44 BF271 0.27 0C77 0.50 2N3773 2.50 AC151 0.21 BC114 0.11 BC238 0.09 BD238 0.44 BF272 0.27 0C78 0.23 2N3519 0.30 AC166 0.21 BC114 0.11 BC238 0.09 BD238 0.44 BF272 0.27 0C78 0.23 2N3519 0.30 AC166 0.21 BC116 0.11 BC249 0.31 BDX22 0.73 BF335 0.30 0C810 0.14 AC168 0.22 BC116 0.11 BC249 0.35 BDX22 1.98 BF337 0.29 0C82 0.26 AC176 0.22 BC117 0.12 BC251 0.22 BDY18 0.80 BF338 0.29 0C82 0.26 AC176 0.22 BC117 0.12 BC251 0.22 BDY18 0.80 BF338 0.29 0C82 0.26 AC176 0.25 BC125 0.15 BC262 0.18 BF115 0.10 BF479 0.00 0.00 BF4	AC125	0.23	BA130	80.0						0 12	OC45	0.50		
AC127 0.22 BA148 0.21 BC186 0.21 B0178 0.50 BF256 0.37 0C70 0.39 2M370x 0.18 AC128 0.22 BA155 0.08 BC187 0.21 B0178 0.50 BF258 0.30 0C71 0.39 2M370x 0.18 AC131 0.13 BAX13 0.05 BC209 0.11 BD203 0.40 BF258 0.30 0C71 0.39 2M3705 0.18 AC131 0.13 BAX16 0.08 BC212 0.09 BD204 0.70 BF255 0C74 0.39 2M3705 0.18 AC141 0.24 BAX16 0.08 BC212 0.09 BD204 0.70 BF255 0C74 0.39 2M3705 0.18 AC141 0.24 BAX16 0.08 BC212 0.09 BD204 0.70 BF255 0C74 0.39 2M3705 0.14 AC141 0.31 BC108 0.11 BC213L 0.09 BD203 0.36 BF265 0.25 0C75 0.39 2M3707 0.14 AC142K 0.31 BC108 0.11 BC213L 0.09 BD233 0.36 BF265 0.25 0C75 0.39 2M3775 0.50 AC142K 0.31 BC108 0.11 BC213L 0.09 BD233 0.36 BF265 0.25 0C75 0.39 2M3772 0.00 AC142K 0.31 BC114 0.11 BC213L 0.09 BD234 0.34 BF271 0.27 0C77 0.39 2M3775 0.50 AC165 0.21 BC114 0.11 BC238 0.09 BD238 0.44 BF273 0.27 0C77 0.39 2M3775 0.50 AC166 0.21 BC115 0.11 BC238 0.09 BD238 0.44 BF273 0.27 0C78 0.23 2M3519 0.30 AC166 0.21 BC115 0.11 BC238 0.09 BD238 0.44 BF273 0.27 0C78 0.23 2M3519 0.30 AC166 0.22 BC116 0.11 BC238 0.09 BD232 0.44 BF272 0.27 0C78 0.23 2M3519 0.30 AC166 0.22 BC116 0.11 BC238 0.09 BD232 0.44 BF272 0.27 0C78 0.23 2M3519 0.30 AC1676 0.22 BC116 0.11 BC238 0.09 BD232 0.44 BF272 0.27 0C78 0.20 2M3775 0.50 AC1676 0.22 BC116 0.11 BC238 0.09 BD232 0.44 BF272 0.27 0C85 0.40 AC1676 0.28 BC119 0.24 BC257 0.20 BDV60 0.80 BF338 0.29 0C620 0.20 AC1676 0.25 BC265 0.18 BC265 0.20 BDV60 0.80 BF1 0.20 AC1676 0.25 BC265 0.25 BC265 0.20 BC265 0.20 BF1 0.20 AC1676 0.20 BC137 0.17 BC261 0.24 BF1 0.24 BF1 0.20 AC1676 0.20 BC137 0.17 BC261 0.24 BF1 0.24 BF1 0.24 BF3 0.20 BF3 0.20 BF1 0.20 AC1676 0.20 BC137 0.27 BC261 0.24 BF1 0.20 BF3 0.20 B		0.23	BA145	0.14						0.18	OC46	0.39		
AC128 0.22 BA155 0.08 BC187 0.21 BD178 0.50 BF258 0.30 0.0C71 0.39 2x3706 0.18 AC131 0.03 BA230 0.03 0.0C72 0.39 2x3706 0.18 AC141 0.24 BAX16 0.08 BC202 0.09 BD203 0.070 BF259 0.00 0.0C74 0.39 2x3706 0.18 AC141 0.24 BC107 0.11 BC212 0.09 BD203 0.070 BF260 0.25 0.0C74 0.39 2x3706 0.14 AC141K 0.31 BC108 0.11 BC213L 0.09 BD223 0.30 BF263 0.25 0.0C76 0.39 2x3707 0.14 AC141K 0.31 BC108 0.11 BC213L 0.09 BD233 0.36 BF263 0.25 0.0C76 0.39 2x3707 0.14 AC142K 0.31 BC109 0.11 BC214L 0.09 BD233 0.36 BF263 0.25 0.0C76 0.39 2x3772 0.00 AC142K 0.31 BC103 0.11 BC233 0.09 BD237 0.44 BF272 0.27 0.0C77 0.50 2x3772 0.00 AC165 0.21 BC113 0.11 BC233 0.09 BD237 0.44 BF273 0.16 0.0E81 0.26 AC166 0.21 BC115 0.11 BC240 0.31 BD222 0.73 BF363 0.30 0.0C810 0.14 AC168 0.22 BC116 0.11 BC249 0.35 BDX22 0.73 BF363 0.30 0.0C810 0.14 AC168 0.22 BC116 0.11 BC249 0.35 BDX32 1.98 BF337 0.29 0.0C82 0.26 AC176K 0.28 BC117 0.12 BC257 0.20 BDV60 0.80 BF338 0.29 0.0C80 0.20 AC176K 0.28 BC117 0.12 BC257 0.20 BDV60 0.80 BF338 0.29 0.0C80 0.20 AC166 0.26 BC125 0.15 BC262 0.18 BF115 0.30 BFT 0.27 0.0C84 0.30 AC167 0.23 BC303 0.02 BC303 0.02 BF15 0.22 BFX84 0.27 0.0C84 0.30 AC167 0.23 BC303 0.27 BF160 0.23 BFX85 0.27 0.0C619 1.20 BF00 0.5 BC267 0.39 BC307 0.11 BF163 0.39 BFX97 0.22 0.0C171 0.92 BC053 AC188K 0.30 BC137 0.23 BC303 0.27 BF160 0.23 BFX97 0.22 0.0C171 0.92 EF183 0.55 AC188K 0.30 BC143 0.27 BC303 0.27 BF160 0.23 BFX97 0.22 0.0C171 0.92 EF183 0.55 AC188K 0.30 BC143 0.27 BC303 0.27 BF160 0.23 BFX97 0.22 0.0C171 0.92 EF183 0.55 AC188K 0.30 BC143 0.27 BC303 0.27 BF160 0.23 BFX97 0.22 0.0C171 0.92 EF183 0.55 AC188 BC141 0.27 BC303 0.27 BF160 0.23 BFX97 0.22 0.0C171 0.92 EF183 0.55 AC188K 0.30 BC143 0.27 BC303 0.27 BF160 0.23 BFX97 0.22 0.0C171 0.92 EF183 0.55 AC188K 0.30 BC143 0.27 BC303 0.27 BF160 0.23 BFX97 0.22 0.0C171 0.92 BC164 0.55 AC188 0.23 BC303 0.27 BF160 0.23 BFX97 0.22 0.0C171 0.92 BC164 0.55 AC188 0.23 BC303 0.27 BC303 0.27 BF160 0.23 BFX97 0.22 0.0C171 0.92 BC164 0.55 AC188 0.22 BC303 0.22 BC303 0.27 BF160 0.23 BFX97 0.22 0.0C171 0.92 BC1	AC127		BA148	0.21						0.37				
AC131 0.13 BAX13 0.05 BC209 0.11 BD203 0.40 BF259 0.30 0.672 0.39 NA3706 0.14 AC141 0.24 BAX16 0.08 BC212 0.09 BD204 0.70 BF260 0.25 0.674 0.39 2AJ3707 0.14 AC142 0.24 BC107 0.11 BC212 0.09 BD223 0.36 BF262 0.28 0.675 0.39 2AJ3708 0.14 AC141K 0.31 BC108 0.11 BC213 0.09 BD233 0.36 BF263 0.25 0.676 0.39 2AJ3708 0.14 AC141K 0.31 BC109 0.11 BC213 0.09 BD233 0.36 BF263 0.25 0.676 0.39 2AJ3708 0.14 AC142K 0.31 BC109 0.11 BC213 0.09 BD233 0.36 BF263 0.25 0.676 0.39 2AJ3708 0.14 AC142K 0.31 BC109 0.11 BC237 0.09 BD233 0.36 BF272 0.27 0.677 0.50 2AJ3773 2.00 AC151 0.21 BC113 0.11 BC238 0.09 BD234 0.34 BF271 0.27 0.678 0.23 2AJ3773 2.00 AC165 0.21 BC114 0.11 BC238 0.09 BD238 0.44 BF273 0.16 0.681 0.26 AC166 0.21 BC115 0.11 BC249 0.35 BDX22 0.73 BF3036 0.30 0.6810 0.14 AC168 0.22 BC116 0.11 BC249 0.35 BDX22 0.73 BF3036 0.30 0.6810 0.14 AC168 0.22 BC116 0.11 BC249 0.35 BDX22 1.98 BF303 0.29 0.682 0.26 AC176K 0.28 BC19 0.24 BC257 0.20 BDY18 0.80 BF338 0.29 0.682 0.26 AC1676 0.28 BC19 0.24 BC257 0.20 BDY18 0.80 BF338 0.29 0.682 0.26 AC1676 0.28 BC19 0.24 BC257 0.20 BDY10 0.80 BF338 0.29 0.682 0.26 AC168 0.28 BC19 0.24 BC257 0.20 BF10 0.20 BF17 0.27 0.685 0.28 DV80 0.64 AC188 0.23 BC137 0.17 BC281 0.24 BF155 0.19 BF154 0.19 BFX85 0.27 0.6169 1.20 BC262 0.60 AC168 0.30 BC137 0.23 BC300 0.27 BF160 0.23 BFX95 0.21 DV80 0.64 BC141 0.27 BC303 0.27 BF160 0.23 BFX95 0.21 DV80 0.65 EF80 0.55 EF80 0.55 AC188 DC137 0.29 BC303 0.27 BF160 0.23 BFX95 0.21 DV80 0.55 EF80 0.55 EF80 0.55 AC188 0.70 BF160 0.23 BFX95 0.21 DV80 0.55 EF80 0.55 EF80 0.55 AC188 0.70 BF160 0.23 BF170 0.21 BF181 0.70 BF182 0.20 BF17 0.27 0.680 DV80 0.55 EF80 0.55 AC188 0.30 BF170 0.20 BF170 0.20 BF183 0.70 BF183 0.70 BF183 0.20 BF1			BA155	0.08										
AC141 0 24 BAX16 0 08 BC212 0 09 BD234 0 70 BF260 0 25 0 C74 0 39 2N3773 0 14 AC141K 0 31 BC108 0 11 BC213L 0 09 BD233 0 36 BF262 0 25 0 C76 0 39 2N3773 2 50 AC141K 0 31 BC108 0 11 BC213L 0 09 BD233 0 36 BF263 0 25 0 C76 0 39 2N3773 2 50 AC141K 0 31 BC108 0 11 BC213L 0 09 BD237 0 44 BF273 0 27 OC77 0 50 2N3773 2 50 AC165 0 21 BC113 0 11 BC238 0 09 BD237 0 44 BF273 0 16 OC81 0 56 AC166 0 21 BC115 0 11 BC249 0 35 BDX32 1 98 BF337 0 29 OC82 0 26 AC166 0 22 BC115 0 11 BC249 0 35 BDX32 1 98 BF337 0 29 OC82 0 26 AC166 0 22 BC117 0 12 BC257 0 20 BDV60 0 80 BF338 0 29 OC82 0 20 AC166 0 25 BC25 0 15 BC262 0 18 BF15 0 19 BF338 0 29 OC82 0 20 AC166 0 25 BC25 0 15 BC262 0 18 BF15 0 19 BFX85 0 27 OC68 0 28 DV87 0 60 AC167 0 0 28 BC37 0 19 BF15 0 19 BFX85 0 27 OC69 0 20 AC168 0 23 BC37 0 19 BF15 0 19 BFX85 0 27 OC69 0 20 AC168 0 23 BC37 0 19 BF15 0 19 BFX85 0 27 OC69 1 20 BC26 0 64 AC168 0 23 BC37 0 19 BF15 0 19 BFX85 0 27 OC69 1 20 BC26 0 64 AC168 0 23 BC37 0 17 BC281 0 24 BC257 0 20 BF15 0 19 BFX85 0 27 OC69 1 20 BC26 0 64 AC168 0 23 BC37 0 17 BC281 0 24 BC37 0 29 BF15 0 27 OC85 0 28 DV87 0 60 AC168 0 23 BC37 0 17 BC281 0 24 BF158 0 19 BFX85 0 27 OC69 1 20 BC26 0 64 AC168 0 30 BC37 0 20 BC30 0 27 BF160 0 23 BF75 0 27 OC79 0 20 AC176 0 20 BC47 0 20 AC167 0 20 BC47 0 20 AC167 0 20 BC47 0 20 BC47 0 20 BF15 0 20 BF75 0 20 AC167 0 20 BC47 0			BAX13	0.05										
AC142 0.24 BC108 0.11 BC213L 0.09 BD222 0.73 BF262 0.28 0.075 0.39 2N37768 0.14 AC141K 0.31 BC108 0.11 BC213L 0.09 BD233 0.56 BF263 0.25 0.075 0.39 2N3772 2.00 AC142K 0.31 BC109 0.11 BC214L 0.09 BD233 0.56 BF263 0.25 0.075 0.39 2N3772 2.00 AC151 0.21 BC113 0.11 BC237 0.09 BD237 0.44 BF272 0.27 0.77 0.50 2.3773 2.50 AC151 0.21 BC114 0.11 BC238 0.09 BD238 0.44 BF273 0.16 0.081 0.26 AC166 0.21 BC115 0.11 BC240 0.31 BDX22 0.73 BF336 0.30 0.0810 0.14 AC168 0.22 BC116 0.11 BC249 0.35 BDX22 0.73 BF336 0.30 0.0810 0.14 AC168 0.22 BC116 0.11 BC249 0.35 BDX22 0.73 BF336 0.30 0.0810 0.14 AC168 0.22 BC116 0.11 BC249 0.35 BDX22 0.73 BF336 0.30 0.0810 0.14 AC168 0.22 BC117 0.12 BC251 0.22 BDV18 0.80 BF338 0.29 0.0820 0.20 AC176K 0.28 BC19 0.24 BC257 0.20 BDV60 0.80 BF479 — 0.083 0.30 AC178 0.25 BC125 0.15 BC2638 0.20 BF115 0.30 BFT 0.27 0.084 0.30 AC178 0.23 BC136 0.15 BC263 0.20 BF12 0.29 BFT 0.27 0.084 0.30 DV87 0.60 AC187K 0.30 BC137 0.17 BC281 0.24 BF158 0.19 BFX47 0.27 0.065 0.28 BC137 0.17 BC281 0.24 BF158 0.19 BFX47 0.27 0.0619 1.20 BC262 0.60 AC187K 0.30 BC137 0.17 BC281 0.24 BF158 0.19 BFX47 0.27 0.070 1.20 EF80 0.55 AC188K 0.30 BC137 0.23 BC301 0.27 BF160 0.23 BFX37 0.22 0.27 0.010 1.20 EF80 0.55 AC188K 0.30 BC137 0.23 BC307 0.27 BF160 0.23 BFX51 0.21 BRC4443 0.65 EH90 0.75 AD142 0.80 BC142 0.27 BC307 0.11 BF167 0.30 BFX51 0.21 BRC4443 0.65 EH90 0.75 AD142 0.80 BC142 0.27 BC307 0.11 BF167 0.30 BFX51 0.21 BRC4443 0.65 EH90 0.75 AD142 0.80 BC143 0.27 BC307 0.11 BF167 0.30 BFX51 0.21 BRC4443 0.65 EH90 0.75 AD142 0.80 BC144 0.70 BC308 0.12 BF188 0.24 BFX 0.30 BC149 0.10 BC309 0.14 BF173 0.21 BFX53 0.21 BRC4443 0.65 EH90 0.75 AD142 0.80 BC143 0.12 BC307 0.11 BF167 0.30 BFX51 0.21 BRC4443 0.65 EH90 0.75 AD142 0.80 BC149 0.10 BC307 0.11 BF167 0.30 BFX51 0.21 BRC4443 0.65 EH90 0.75 AD142 0.80 BC149 0.10 BC307 0.11 BF167 0.30 BFX51 0.21 BRC443 0.65 EH90 0.75 AD142 0.00 BC147 0.10 BC308 0.11 BF173 0.21 BFX53 0.27 BR000 0.30 BC169 0.11 BC308 0.11 BF173 0.21 BFX53 0.27 BR000 0.30 BC169 0.11 BC308 0.11 BF173 0.21 BFX53 0.27 BR0														
AC141K 0.31 BC108 0.11 BC213L 0.09 BD233 0.36 BF263 0.25 0C76 0.39 2N3772 2.00 AC140K 0.31 BC109 0.11 BC214L 0.09 BD234 0.34 BF271 0.27 0C77 0.50 D23 2N3773 2.50 AC151 0.21 BC113 0.11 BC238 0.09 BD237 0.44 BF272 0.27 0C78 0.23 AC165 0.21 BC114 0.11 BC238 0.09 BD237 0.44 BF273 0.16 0C81 0.26 AC166 0.21 BC115 0.11 BC238 0.09 BD238 0.44 BF273 0.16 0C81 0.26 AC166 0.21 BC115 0.11 BC238 0.09 BD238 0.44 BF273 0.16 0C81 0.26 AC166 0.22 BC116 0.11 BC249 0.35 BDX32 1.98 BF337 0.29 0C82 0.26 AC176 0.22 BC117 0.12 BC251 0.22 BDV18 0.80 BF338 0.29 0C82 0.26 AC176K 0.28 BC119 0.24 BC257 0.20 BDV18 0.80 BF338 0.29 0C82 0.26 AC176K 0.28 BC119 0.24 BC257 0.20 BDV18 0.80 BF338 0.29 0C82 0.26 AC168 0.25 BC125 0.15 BC262 0.18 BF115 0.30 BF1 0.27 0C83 0.30 AC166 0.26 BC126 0.15 BC262 0.18 BF115 0.30 BF1 0.27 0C83 0.30 AC168 0.23 BC137 0.17 BC281 0.24 BF159 0.19 BFX85 0.27 0C169 1.20 BCC62 0.60 AC1687 0.23 BC307 0.27 BC281 0.24 BF159 0.19 BFX85 0.27 0C169 1.20 BCC62 0.60 AC1687 0.30 BC137 0.23 BC301 0.27 BF159 0.24 BFX 0.30 0C170 1.20 EF60 0.55 AC168K 0.30 BC137 0.23 BC301 0.27 BF159 0.24 BFX 0.30 0C170 1.20 EF60 0.55 AC168K 0.30 BC139 0.23 BC307 0.27 BF160 0.23 BFV37 0.22 CC171 0.92 EF183 0.70 AD140 0.68 BC141 0.27 BC303 0.27 BF163 0.30 BFV5 0.21 BC4443 0.65 EF60 0.55 AD142 0.80 BC142 0.27 BC307 0.11 BF167 0.30 BFV5 0.21 BC4443 0.65 EF90 0.75 AD142 0.80 BC142 0.27 BC307 0.11 BF167 0.30 BFV5 0.21 BC4443 0.65 EF90 0.75 AD145 0.70 BC143 0.27 BC307 0.11 BF167 0.30 BFV5 0.21 BC4443 0.65 EF90 0.75 AD146 0.42 BC149 0.10 BC337 0.12 BC307 0.11 BF167 0.30 BFV5 0.21 BC4443 0.65 EF90 0.75 AD146 0.42 BC149 0.10 BC337 0.12 BC307 0.11 BF167 0.30 BFV5 0.21 BC4443 0.65 EF90 0.75 AD146 0.42 BC149 0.10 BC337 0.12 BC307 0.11 BF167 0.30 BFV5 0.21 BC4443 0.65 EF90 0.75 AD146 0.42 BC149 0.10 BC337 0.12 BC307 0.11 BF167 0.30 BFV5 0.21 BC4443 0.65 PC686 0.85 AD148 0.70 BC147 0.10 BC308 0.14 BF173 0.21 BFV5 0.21 BF05 0.33 R030 0.77 BC18 0.00 BC37 0.11 BF167 0.30 BFV5 0.21 BF05 0.33 R0308 PC686 0.75 AD146 0.42 BC149 0.10 BC337 0.12 BC307 0.11 BF167 0.30 BFV														
AC166 0.21 BC113 011 BC237 0.09 BD234 0.34 BF271 0.27 0.077 0.50 2N3773 2.50 2N3619 0.30 AC165 0.21 BC113 011 BC238 0.09 BD238 0.44 BF273 0.16 0.081 0.26 AC166 0.21 BC115 0.11 BC238 0.09 BD238 0.44 BF273 0.16 0.081 0.26 AC166 0.21 BC115 0.11 BC238 0.09 BD238 0.44 BF273 0.16 0.081 0.26 AC166 0.21 BC115 0.11 BC238 0.09 BD238 0.44 BF273 0.16 0.081 0.26 AC166 0.21 BC115 0.11 BC239 0.31 BDX32 0.73 BF336 0.30 0.0810 0.14 AC168 0.22 BC116 0.11 BC249 0.35 BDX32 1.98 BF337 0.29 0.082 0.20 AC1766 0.22 BC117 0.12 BC251 0.22 BDY18 0.80 BF338 0.29 0.00 0.20 AC178 0.28 BC119 0.24 BC257 0.20 BDY18 0.80 BF338 0.29 0.00 0.20 AC178 0.28 BC119 0.24 BC257 0.20 BDY18 0.80 BF338 0.29 0.00 0.20 AC178 0.23 BC136 0.15 BC268 0.20 BF12: 0.29 BFT 0.27 0.084 0.30 VALVES AC186 0.23 BC136 0.15 BC267 0.19 BF154 0.12 BFX84 0.27 0.065 0.28 DY87 0.60 AC187 0.30 BC137 0.23 BC300 0.27 BF159 0.24 BFX 0.30 0.0170 1.20 EC022 0.80 AC188 0.30 BC137 0.23 BC300 0.27 BF159 0.24 BFX 0.30 0.0170 1.20 EC022 0.80 AC188 0.30 BC139 0.23 BC301 0.27 BF159 0.29 BF154 0.27 0.06170 1.20 EF80 0.55 AC188K 0.30 BC139 0.23 BC301 0.27 BF160 0.23 BF163 0.30 BFY51 0.21 BRC443 0.65 EH90 0.75 AD140 0.68 BC141 0.27 BC307 0.11 BF167 0.30 BFY52 0.21 A0910 BT044 0.66 BC147 0.10 BC308 0.11 BF173 0.21 BF159 0.21 BRC4443 0.65 EH90 0.75 AD143 0.70 BC147 0.10 BC308 0.11 BF173 0.21 BF159 0.21 BC049 1.30 PC069 0.85 AD143 0.70 BC147 0.10 BC308 0.11 BF173 0.21 BF159 0.21 BC049 1.30 PC069 0.85 AD145 0.70 BC147 0.10 BC308 0.11 BF173 0.21 BF180 0.30 BSX20 0.23 RC305 0.38 PC069 0.80 AD149 0.64 BC148 0.10 BC309 0.11 BF173 0.21 BF180 0.30 BSX20 0.23 RC305 0.38 PC069 0.80 AD146 0.64 BC148 0.10 BC309 0.11 BF173 0.21 BF180 0.30 BSX20 0.23 RC305 0.38 PC069 0.80 AD146 0.42 BC148 0.10 BC309 0.11 BF173 0.21 BF180 0.39 BSX20 0.23 RC305 0.38 PC069 0.80 AD146 0.42 BC148 0.10 BC309 0.11 BF180 0.39 BSX20 0.23 RC305 0.38 PC069 0.80 AD146 0.42 BC148 0.10 BC308 0.12 BF180 0.39 BSX20 0.23 RC305 0.38 PC069 0.80 AD146 0.42 BC148 0.10 BC308 0.10 BF180 0.39 BSX20 0.23 RC305 0.23 PC069 0.80 AD146 0.42 BC148 0.40 B														
AC151 0.21 BC113 0.11 BC237 0.09 BD237 0.44 BF272 0.27 0.76 0.23 2NS19 0.30 AC166 0.21 BC115 0.11 BC238 0.09 BD238 0.44 BF273 0.16 0.061 0.26 AC166 0.21 BC115 0.11 BC249 0.35 BDX32 1.98 BF336 0.30 0.0810 0.14 AC168 0.22 BC116 0.11 BC249 0.35 BDX32 1.98 BF337 0.29 0.082 0.26 0.26 AC176K 0.28 BC117 0.12 BC251 0.22 BDV18 0.80 BF333 0.29 0.0820 0.20 AC176K 0.28 BC119 0.24 BC257 0.20 BDV60 0.80 BF479 — 0.083 0.30 VALVES AC178 0.25 BC126 0.15 BC262 0.18 BF115 0.30 BFT 0.27 0.084 0.30 VALVES AC188 0.23 BC136 0.15 BC262 0.18 BF115 0.30 BFT 0.27 0.084 0.30 VALVES AC188 0.23 BC136 0.15 BC262 0.18 BF158 0.19 BFX84 0.27 0.0123 0.25 DV87 0.60 AC187 N.30 BC137 0.23 BC300 0.27 BF159 0.24 BFX 0.30 0.0170 1.20 EF80 0.55 AC188K 0.30 BC137 0.23 BC301 0.27 BF159 0.24 BFX 0.30 BC137 0.23 BC301 0.27 BF159 0.24 BFX 0.30 BC177 0.29 EF83 0.70 AD140 0.68 BC141 0.27 BC303 0.27 BF160 0.23 BF737 0.22 CC171 0.92 EF83 0.70 AD140 0.68 BC141 0.27 BC303 0.27 BF163 0.30 BF750 0.21 DA91 0.07 EF83 0.70 AD140 0.68 BC142 0.27 BC307 0.11 BF167 0.30 BF752 0.21 BC307 0.11 BF167 0.30 BF752 0.21 BC307 0.11 BF167 0.30 BF164 0.30 BC142 0.27 BC307 0.11 BF167 0.30 BF163 0.30 BC143 0.70 BC143 0.7				0.11										
AC165 021 BC114 011 BC238 0.09 BD238 0.44 BF273 0.16 OC81 0.26 AC166 0.21 BC115 0.11 BC249 0.35 BDX32 1.98 BF336 0.30 OC810 0.14 AC168 0.22 BC116 0.11 BC249 0.35 BDX32 1.98 BF337 0.29 OC82 0.26 AC176 0.22 BC117 0.12 BC251 0.22 BDY18 0.80 BF338 0.29 OC820 0.20 AC176K 0.28 BC119 0.24 BC257 0.20 BDY60 0.80 BF338 0.29 OC820 0.20 AC176K 0.28 BC119 0.24 BC257 0.20 BDY60 0.80 BF479 — OC83 0.30 AC178 0.23 BC125 0.15 BC262 0.18 BF115 0.30 BFT 0.27 OC84 0.30 DY87 0.60 AC186K 0.26 BC126 0.15 BC263B 0.20 BF12: 0.29 BFT 0.27 OC85 0.28 DY87 0.60 AC187 0.23 BC137 0.17 BC281 0.24 BF158 0.19 BFX85 0.27 OC169 1.20 ECC62 0.60 AC187 0.30 BC137 0.23 BC301 0.27 BF159 0.24 BFX 0.30 OC170 1.20 EF80 0.55 AC188K 0.30 BC137 0.23 BC301 0.27 BF159 0.24 BFX 0.30 OC170 1.20 EF80 0.55 AC188K 0.30 BC139 0.23 BC301 0.27 BF159 0.24 BFX 0.30 OC170 1.20 EF80 0.55 AC188K 0.30 BC140 0.24 BC302 0.30 BF163 0.30 BF75 0.21 OC94 0.07 EF183 0.70 AD140 0.68 BC141 0.27 BC302 0.30 BF163 0.30 BF750 0.21 OC94 0.07 EF183 0.70 AD140 0.68 BC141 0.27 BC307 0.11 BF167 0.30 BF750 0.21 OC94 0.07 EF184 0.70 AD143 0.70 BC147 0.10 BC308A 0.12 BF177 0.26 BFX 0.30 BC443 0.65 EH90 0.75 AD145 0.70 BC147 0.10 BC308A 0.12 BF177 0.26 BFX 0.30 BC44 0.20 BC44 0.30 BC148 0.10 BC308 0.14 BF178 0.24 BFX 0.30 CC170 1.20 EF0 0.85 AD145 0.70 BC147 0.10 BC308A 0.12 BF177 0.26 BFX														
AC166 021 BC115 011 BC249 0.35 BDX22 0.73 BF336 0.30 OCB10 0.14 AC168 0.22 BC116 0.11 BC249 0.35 BDX32 1.98 BF337 0.29 OCB2 0.26 AC176 0.22 BC117 0.12 BC251 0.22 BDY18 0.80 BF338 0.29 OCB2 0.26 AC176 0.22 BC117 0.12 BC251 0.22 BDY18 0.80 BF338 0.29 OCB2 0.26 AC176 0.22 BC117 0.12 BC251 0.22 BDY18 0.80 BF338 0.29 OCB2 0.20 AC176 0.23 BC16 0.15 BC262 0.18 BF115 0.30 BFT 0.27 OCB4 0.30 AC178 0.23 BC136 0.15 BC262 0.18 BF115 0.30 BFT 0.27 OCB4 0.30 AC178 0.23 BC136 0.15 BC267 0.19 BF154 0.12 BFX85 0.27 OC123 0.25 DY80 0.60 AC187 0.23 BC137 0.17 BC281 0.24 BF158 0.19 BFX85 0.27 OC123 0.25 DY80 0.64 AC187 0.30 BC137 0.23 BC300 0.27 BF169 0.24 BFX 0.30 OC170 1.20 EF60 0.55 AC188K 0.30 BC139 0.23 BC301 0.27 BF160 0.23 BF337 0.22 CC171 0.92 EF183 0.70 AD140 0.68 BC141 0.27 BC303 0.27 BF164 0.30 BFY51 0.21 BRC4443 0.65 EF184 0.70 AD140 0.68 BC141 0.27 BC303 0.27 BF164 0.30 BFY52 0.21 BRC4443 0.65 EH30 0.75 AD142 0.80 BC142 0.27 BC303 0.27 BF164 0.30 BFY52 0.21 BRC4443 0.65 EH30 0.75 AD143 0.70 BC143 0.27 BC303 0.27 BF163 0.30 BFY52 0.21 BRC4443 0.65 EH30 0.75 AD143 0.70 BC143 0.27 BC303 0.27 BF164 0.30 BFY52 0.21 BRC4443 0.65 EH30 0.75 AD143 0.70 BC143 0.27 BC303 0.27 BF164 0.30 BFY52 0.21 BRC4443 0.65 EH30 0.75 AD143 0.70 BC143 0.27 BC303 0.27 BF164 0.30 BFY52 0.21 BRC4443 0.65 EH30 0.75 AD149 0.64 BC148 0.10 BC3037 0.11 BF167 0.24 BFX 0.27 BC209 1.30 PCC89 0.85 AD145 0.70 BC147 0.10 BC3038 0.15 BF178 0.24 BFX 0.27 BC209 1.30 PCC89 0.85 AD145 0.70 BC147 0.10 BC3038 0.15 BF180 0.30 BSX20 0.23 BD222 0.37 PCF80 0.80 AD149 0.64 BC148 0.10 BC3037 0.12 BF179 0.28 BHA0002 1.90 R2305 0.38 PCC86 0.75 AD160 0.42 BC149 0.10 BC3037 0.12 BF179 0.28 BHA0002 1.90 R2305 0.38 PCC80 0.80 AD149 0.64 BC148 0.10 BC307 0.12 BF179 0.28 BHA0002 1.90 R2305 0.38 PCC80 0.80 AD149 0.64 BC168 0.10 BC307 0.12 BC547 0.10 BC308 0.10 BF180 0.30 BSX20 0.23 BD222 0.37 PCF80 0.80 AD149 0.64 BC168 0.10 BC307 0.12 BC547 0.10 BC307 0.12 BC547 0.10 BC307 0.10 BC													ZN3013	0 00
AC168 0.22 BC116 0.11 BC249 0.35 BDX32 1.98 BF337 0.29 0.082 0.26 AC176 0.22 BC117 0.12 BC251 0.22 BDY18 0.80 BF338 0.29 0.0820 0.20 AC176K 0.28 BC119 0.24 BC257 0.20 BDY60 0.80 BF338 0.29 0.0820 0.20 AC176K 0.28 BC119 0.24 BC257 0.20 BDY60 0.80 BF338 0.29 DC820 0.20 AC176 0.23 BC125 0.15 BC262 0.18 BF115 0.30 BF1 0.27 CC84 0.30 VALVES AC186 0.26 BC126 0.15 BC262 0.18 BF115 0.30 BF1 0.27 CC84 0.30 DY87 0.60 AC187 0.23 BC136 0.15 BC262 0.18 BF115 0.29 BF1 0.27 CC85 0.28 DY80 0.64 AC188 0.23 BC137 0.17 BC281 0.24 BF158 0.19 BFX84 0.27 CC123 0.25 DY80 0.64 AC188 0.23 BC137 0.17 BC281 0.24 BF158 0.19 BFX85 0.27 CC169 1.20 ECC82 0.60 AC187K 0.30 BC137 0.23 BC300 0.27 BF159 0.24 BFX 0.30 CC170 1.20 ECC82 0.60 AC188K 0.30 BC139 0.23 BC301 0.27 BF160 0.23 BFY37 0.22 CC171 0.92 EF183 0.70 AD130 0.58 BC140 0.24 BC302 0.30 BF163 0.30 BFY55 0.21 CA91 0.07 EF183 0.70 AD140 0.68 BC141 0.27 BC303 0.27 BF160 0.23 BFY55 0.21 BRC4443 0.65 EH90 0.75 AD142 0.80 BC142 0.27 BC307 0.11 BF167 0.30 BFY55 0.21 BRC4443 0.65 EH90 0.75 AD143 0.70 BC147 0.10 BC307 0.11 BF167 0.30 BFY55 0.33 R2009 1.30 PC269 0.85 AD143 0.70 BC147 0.10 BC307 0.11 BF177 0.26 BFY55 0.33 R2010B 1.50 PC269 0.85 AD145 0.70 BC147 0.10 BC308 0.12 BF177 0.26 BFX — R2265 1.50 PC260 0.80 AD149 0.64 BC148 0.10 BC309 0.14 BF178 0.24 BFX — R2265 1.50 PC260 0.80 AD149 0.64 BC148 0.10 BC337 0.12 BC338 0.15 BF180 0.30 BSX00 0.23 R2305 — PC260 0.80 AD161 0.42 BC149 0.10 BC337 0.12 BC387 0.20 BF181 0.34 BSX00 0.35 R2305 — PC260 0.80 AF118 0.45 BC160 0.26 BCX33 0.10 BF181 0.34 BSX00 0.35 R2305 — PC260 0.80 AF118 0.45 BC160 0.26 BCX33 0.10 BF180 0.30 BSX00 0.31 R2305 — PC260 0.80 AF114 0.37 BC160 0.26 BCX33 0.10 BF186 0.32 BU105 0.0 BC187 0.39 PC269 0.85 AF118 0.45 BC160 0.26 BCX33 0.10 BF180 0.30 BSX00 0.30 BC167 0.11 BD113 0.65 BF190 0.13 BU208 1.60 TIP31B 0.39 PC180 0.80 AF121 0.37 BC160 0.26 BCX33 0.10 BF186 0.32 BU205 1.50 TIP31B 0.39 PC180 0.80 AF121 0.37 BC160 0.26 BCX33 0.10 BF186 0.32 BU205 1.50 TIP31B 0.39 PC180 0.80 AF121 0.30 BC167 0.11 BD113 0.65 BF190 0.13 BU208 1.														i
AC176K 0.22 BC117 0.12 BC251 0.22 BDY18 0.80 BF338 0.29 OC820 0.20 AC176K 0.28 BC119 0.24 BC257 0.20 BDY60 0.80 BF479 — OC83 0.30 VALVES AC176K 0.28 BC119 0.24 BC257 0.20 BDY60 0.80 BF479 — OC83 0.30 VALVES AC176K 0.26 BC126 0.15 BC262 0.18 BF11 0.27 OC84 0.30 VALVES AC186 0.26 BC126 0.15 BC262 0.18 BF11 0.20 BF17 0.27 OC85 0.28 DY87 0.60 AC187 0.23 BC136 0.15 BC262 0.19 BF12 0.29 BF17 0.27 OC85 0.28 DY87 0.60 AC187 0.23 BC136 0.15 BC262 0.19 BF12 0.29 BF7 0.27 OC123 0.25 DY80.2 0.64 AC188 0.23 BC137 0.17 BC281 0.24 BF158 0.19 BFx85 0.27 OC123 0.25 DY80.2 0.64 AC188 0.23 BC137 0.17 BC281 0.24 BF158 0.19 BFx85 0.27 OC169 1.20 EF80 0.55 AC188K 0.30 BC137 0.23 BC300 0.27 BF165 0.23 BF737 0.22 OC170 1.20 EF80 0.55 AC188K 0.30 BC139 0.23 BC301 0.27 BF165 0.23 BF737 0.22 OC171 0.92 EF183 0.70 AD130 0.58 BC141 0.27 BC303 0.27 BF163 0.30 BF750 0.21 DA91 0.07 EF184 0.70 AD140 0.68 BC141 0.27 BC303 0.27 BF163 0.30 BF750 0.21 BRC443 0.65 EH90 0.75 AD142 0.80 BC142 0.27 BC307 0.11 BF167 0.30 BF750 0.21 BRC443 0.65 EH90 0.75 AD142 0.80 BC142 0.27 BC307 0.11 BF167 0.30 BF750 0.21 BRC443 0.65 EH90 0.75 AD143 0.70 BC143 0.27 BC307 0.11 BF173 0.21 BF753 0.27 R2009 1.30 PCC89 0.65 AD145 0.70 BC147 0.10 BC308 0.15 BF173 0.21 BF755 0.33 R20108 1.50 PCC89 0.65 AD145 0.70 BC147 0.10 BC308 0.15 BF178 0.24 BFX — R2265 1.50 PCR60 0.80 AD149 0.64 BC148 0.10 BC309 0.14 BF178 0.24 BFX — R2265 1.50 PCF80 0.80 AD149 0.64 BC148 0.10 BC309 0.14 BF178 0.28 BFX — R2265 1.50 PCF80 0.80 AD149 0.64 BC148 0.10 BC303 0.15 BF180 0.30 BSX20 0.23 R2305 — PCF80 0.80 AD161 0.42 BC153 0.12 BC38 0.15 BF180 0.30 BSX20 0.23 R2305 — PCF80 0.80 AD161 0.42 BC154 0.12 BC38 0.15 BF180 0.30 BSX20 0.23 R2305 — PCF80 0.80 AF114 0.37 BC154 0.12 BC38 0.15 BF180 0.30 BSX20 0.23 BD222 0.37 PCF80 0.80 AF114 0.37 BC159 0.12 BC38 0.15 BF180 0.30 BSX20 0.23 BD222 0.37 PCF80 0.80 AF118 0.45 BC154 0.12 BC38 0.15 BF180 0.30 BSX20 0.30 BC250 0.39 PCF86 0.72 AF118 0.45 BC164 0.10 BD116 0.47 BF185 0.29 BU105 0.4 2.01 TIP318 0.39 PCL80 0.80 AF121 0.30 BC167 0.11 BD113 0.65 BF18													Í	- 1
AC176K 0 28 BC119 0.24 BC257 0 20 BDY60 0 80 BF479 — OC83 0 30 VALVES AC178 0 23 BC125 0 15 BC262 0 18 BF115 0 30 BF17 0 27 OC84 0 30 OVALVES AC186 0 26 BC126 0 15 BC263B 0 20 BF12: 0 29 BFT 0 27 OC85 0 28 DV87 0 60 AC187 0 23 BC136 0 15 BC267 0 19 BF154 0 12 BF884 0 27 OC123 0 25 DV802 0 64 AC188 0 23 BC137 0 17 BC281 0 24 BF158 0 19 BF885 0 27 OC169 1 20 EF80 0 .65 AC188K 0 30 BC137 0 23 BC300 0 27 BF159 0 24 BF8 0 30 OC170 1 20 EF80 0 .55 AC188K 0 30 BC139 0 23 BC301 0 27 BF160 0 23 BF737 0 22 OC171 0 92 EF183 0 70 AD140 0 .68 BC140 0 24 BC302 0 30 BF163 0 30 BF750 0 21 DA91 0 0 7 EF184 0 .70 AD140 0 .68 BC141 0 .27 BC303 0 .27 BF164 0 30 BF751 0 .21 BRC4443 0 .65 EH90 0 .75 AD142 0 .80 BC142 0 27 BC307 0 .11 BF167 0 .30 BF752 0 .21 BF044 0 .64 AD149 0 .64 BC148 0 .00 BC39 0 .14 BF173 0 .21 BF752 0 .21 BF753 0 .27 R2008 1 .50 PCC89 0 .66 AD145 0 .70 BC143 0 .27 BC307 0 .11 BF173 0 .21 BF753 0 .27 R2009 1 .30 PCC89 0 .65 AD145 0 .70 BC143 0 .27 BC307 0 .12 BF177 0 .26 BF755 0 .33 R2010B 1 .50 PCC89 0 .65 AD145 0 .70 BC143 0 .27 BC307 0 .12 BF177 0 .26 BF755 0 .33 R2010B 1 .50 PCC89 0 .65 AD145 0 .70 BC143 0 .27 BC307 0 .12 BF177 0 .26 BF755 0 .33 R2010B 1 .50 PCC89 0 .65 AD145 0 .70 BC143 0 .27 BC307 0 .12 BF177 0 .26 BF755 0 .33 R2010B 1 .50 PCC89 0 .65 AD145 0 .70 BC143 0 .27 BC307 0 .12 BF177 0 .26 BF755 0 .33 R2010B 1 .50 PCC89 0 .65 AD145 0 .70 BC143 0 .02 BC143 0 .02 BF178 0 .28 BHA0002 1 .90 R2305 0 .38 PCF86 0 .72 AD162 0 .42 BC149 0 .10 BC337 0 .12 BF179 0 .28 BHA0002 1 .90 R2305 0 .38 PCF86 0 .72 AD162 0 .42 BC153 0 .12 BC537 0 .12 BC537 0 .12 BF180 0 .30 BSX26 0 .23 BD22 0 .37 PCF80 0 .75 AF118 0 .45 BC164 0 .12 BC548 0 .11 BF183 0 .29 BU105 0 .10 BC309 0 .10 BF186 0 .32 BU105 0 .10 BC182 0 .75 AF118 0 .45 BC164 0 .12 BC548 0 .11 BF183 0 .29 BU105 0 .10 BC182 0 .75 AF118 0 .45 BC164 0 .12 BC548 0 .11 BF183 0 .29 BU105 0 .10 BC182 0 .30 BC167 0 .11 BD112 0 .39 BF186 0 .32 BU105 0 .10 BU105 0 .														
AC178 0 23														i
AC186 0.26 BC126 0.15 BC263B 0.20 BF12: 0.29 BFT 0.27 OC85 0.28 DY87 0.60 AC187 0.23 BC136 0.15 BC267 0.19 BF158 0.19 BFX84 0.27 OC169 1.20 ECCE2 0.60 AC187K 0.30 BC137 0.23 BC300 0.27 BF159 0.24 BFX85 0.27 OC169 1.20 ECCE2 0.60 AC187K 0.30 BC137 0.23 BC300 0.27 BF159 0.24 BFX 0.30 OC170 1.20 EF80 0.55 AC188K 0.30 BC139 0.23 BC300 0.27 BF160 0.23 BFY37 0.22 OC171 0.92 EF83 0.70 AC188K 0.30 BC139 0.24 BC302 0.30 BF163 0.30 BFY50 0.21 OA91 0.07 EF184 0.70 AD140 0.68 BC141 0.27 BC303 0.27 BF164 0.30 BFY50 0.21 DA91 0.07 EF184 0.70 AD140 0.68 BC142 0.27 BC303 0.27 BF164 0.30 BFY51 0.21 BRC4443 0.65 EH90 0.75 AD143 0.70 BC143 0.27 BC307 0.11 BF167 0.30 BFY52 0.21 BR008B 1.50 PC86 0.85 AD143 0.70 BC147 0.10 BC308A 0.12 BF177 0.26 BFY55 0.33 R2010B 1.50 PCC89 0.65 AD145 0.70 BC147 0.10 BC308A 0.12 BF177 0.26 BFY55 0.33 R2010B 1.50 PCC89 0.80 AD161 0.42 BC149 0.10 BC337 0.12 BF179 0.28 BFX00 0.21 DA91 0.07 PCF80 0.80 AD161 0.42 BC149 0.10 BC337 0.12 BF179 0.28 BFX002 1.90 PC269 0.80 AD161 0.42 BC149 0.10 BC337 0.12 BF179 0.28 BFX002 1.90 PC269 0.80 AD161 0.42 BC153 0.12 BC38A 0.15 BF180 0.30 BSX76 0.23 BD222 0.37 PCF80 0.80 AF118 0.44 BC158 0.12 BC549 0.11 BF183 0.29 BU105 0.2 B0105 0.38 PCF80 0.85 AF118 0.45 BC168 0.12 BC549 0.11 BF183 0.29 BU105 0.2 DC2 0.37 PCF80 0.85 AF118 0.45 BC168 0.11 BD113 0.65 BF195 0.13 BU206 1.60 TIP325 0.53 PLF200 1.00 AF125 0.30 BC167 0.11 BD112 0.39 BF192 BU105 0.2 DC2 1.10 TIP325 0.53 PLF200 1.00 AF125 0.30 BC167 0.11 BD112 0.39 BF192 BU205 1.50 SCR957 0.65 PCL36 0.85 AF125 0.30 BC167 0.11 BD112 0.39 BF192 BU205 1.50 SCR957 0.65 PCL36 0.85 AF125 0.30 BC167 0.11 BD113 0.65 BF196 0.13 DU206 1.60 TIP31B 0.39 PL36 E1.10 AF125 0.30 BC167 0.11 BD113 0.65 BF196 0.13 DU206 1.60 TIP31B 0.39 PL36 E1.10 AF125 0.30 BC167 0.11 BD113 0.65 BF196 0.13 DU206 1.60 TIP31B 0.39 PL36 E1.10 AF125 0.30 BC167 0.11 BD113 0.65 BF196 0.13 DU206 1.60 TIP31B 0.39 PL36 E1.10 AF125 0.30 BC167 0.11 BD113 0.66 BF196 0.13 DU206 1.60 TIP31B 0.39 PL36 E1.10 AF125 0.30 BC167 0.11 BD115 0.32 BF195 0.13 DU206 1.60 TIP31B 0.3													Vall	/FS
AC187 023 BC136 015 BC267 019 BF154 012 BFX84 027 OC123 0.25 DY802 0.64 AC188 0.23 BC137 017 BC281 0.24 BF158 0.19 BFX85 0.27 OC169 1.20 ECCEZ 0.60 AC188/K 0.30 BC137 023 BC300 0.27 BF159 0.24 BFX 0.30 OC170 1.20 ECCEZ 0.60 AC188/K 0.30 BC139 0.23 BC301 0.27 BF160 0.23 BFY37 0.22 CC171 0.92 EF183 0.70 AD130 0.58 BC140 0.24 BC302 0.30 BF163 0.30 BFY50 0.21 OA91 0.07 EF184 0.70 AD140 0.68 BC141 0.27 BC303 0.27 BF164 0.30 BFY50 0.21 DA91 0.07 EF184 0.70 AD140 0.68 BC141 0.27 BC303 0.27 BF164 0.30 BFY51 0.21 BRC4443 0.65 EH90 0.75 AD142 0.80 BC142 0.27 BC307 0.11 BF167 0.30 BFY52 0.21 R2008B 1.50 PC68 0.85 AD143 0.70 BC143 0.27 BC307 0.11 BF167 0.30 BFY52 0.21 R2008B 1.50 PC68 0.85 AD143 0.70 BC143 0.27 BC307 0.11 BF173 0.21 BFY53 0.27 R2009 1.30 PCC49 0.65 AD145 0.70 BC147 0.10 BC308A 0.12 BF177 0.26 BFY55 0.33 R2010B 1.50 PC689 0.80 AD149 0.64 BC148 0.10 BC308 0.12 BF177 0.26 BFY55 0.33 R2010B 1.50 PC689 0.80 AD149 0.64 BC148 0.10 BC3087 0.12 BF179 0.28 BHA002 1.90 R2305 0.38 PCF86 0.72 AD161) BC338 0.15 BF180 0.30 BSX20 0.23 R2305 PCF86 0.72 AD161) BC157 0.12 BC387 0.12 BF180 0.34 BSX76 0.23 BD222 0.37 PCF802 0.85 AF118 0.45 BC169 0.12 BC548 0.11 BF184 0.27 BU105 0.0 S2802 — PC134 0.80 AF114 0.37 BC159 0.12 BC548 0.11 BF184 0.27 BU105 0.0 S2802 — PC134 0.80 AF114 0.37 BC159 0.12 BC548 0.11 BF184 0.27 BU105 0.2 SC802 — PC134 0.80 AF126 0.30 BC167 0.11 BD113 0.65 BF194 0.15 SC802 1.00 TIP3055 0.53 PLF200 1.00 AF127 0.30 BC169 0.11 BD113 0.65 BF194 0.15 BU206 1.60 TIP3055 0.53 PLF200 1.00 AF128 0.40 BC177 0.10 BD114 0.36 BF199 0.14 0.022 1.10 TIP31A 0.38 AF127 0.30 BC169 0.11 BD113 0.65 BF199 0.14 0.022 1.10 TIP31A 0.39 PL500 1.30 BC167 0.11 BD113 0.65 BF199 0.14 0.022 1.10 TIP31A 0.39 PL500 1.30 BC169 0.11 BD113 0.65 BF199 0.14 0.022 1.30 MJE340 0.50 PL500 1.30 AF126 0.30 BC169 0.11 BD113 0.65 BF199 0.14 0.022 1.30 MJE340 0.50 PL500 1.30 AF127 0.30 BC169 0.11 BD113 0.65 BF199 0.14 0.022 1.30 MJE340 0.50 PL500 0.45 PL500 1.50 AF127 0.00 BC177 0.12 BD132 0.36 BF199 0.14 0.022 1.30 MJE340 0.50 PL500 0.45 PL500 1.50 A														
AC188 0.23 BC137 0.17 BC281 0.24 BF158 0.19 BFX85 0.27 OC169 1.20 ECGE 0.60 AC187K 0.30 BC137 0.23 BC300 0.27 BF159 0.24 BFX 0.30 OC170 1.20 EF80 0.55 AC188K 0.30 BC139 0.23 BC301 0.27 BF169 0.23 BFX 0.30 OC170 1.20 EF80 0.55 AC188K 0.30 BC139 0.23 BC301 0.27 BF169 0.23 BFX97 0.22 OC171 0.92 EF80 0.55 AC188K 0.30 BC139 0.23 BC301 0.27 BF164 0.30 BFY50 0.21 DA10 0.68 BC141 0.27 BC303 0.27 BF164 0.30 BFY51 0.21 BRC443 0.65 EH90 0.75 AD142 0.80 BC142 0.27 BC307 0.11 BF167 0.30 BFY51 0.21 BRC443 0.65 EH90 0.75 AD143 0.70 BC143 0.27 BC307 0.11 BF167 0.30 BFY52 0.21 R2008 1.50 PC686 0.85 AD145 0.70 BC147 0.10 BC308A 0.12 BF177 0.26 BFY53 0.27 R2009 1.30 PCC189 0.65 AD145 0.70 BC147 0.10 BC308A 0.12 BF177 0.26 BFY55 0.33 R2010B 1.50 PCC189 0.80 AD146 0.42 BC149 0.10 BC309 0.14 BF178 0.24 BFX — R2265 1.50 PCC189 0.80 AD161 0.42 BC149 0.10 BC3037 0.12 BF179 0.28 BHA002 1.90 R2305 0.38 PCF86 0.72 AD161 0.42 BC149 0.10 BC3037 0.12 BF180 0.30 BSX20 0.23 BD222 0.37 PCF802 0.85 AD162) 1.00 BC157 0.12 BC387 0.10 BF180 0.30 BSX20 0.23 BD222 0.37 PCF802 0.85 AF106 0.42 BC158 0.12 BC548 0.11 BF183 0.29 BU105 0.0 S2802 — PC1840 0.80 AF114 0.37 BC159 0.12 BC549 0.11 BF183 0.29 BU105 0.0 S2802 — PC1840 0.80 AF118 0.45 BC160 0.26 BC557 0.12 BF185 0.29 BU105 0.20 T1931A 0.38 AF125 0.30 BC167 0.11 BD112 0.39 BF192 — BU205 1.20 T1931A 0.38 AF125 0.30 BC167 0.11 BD112 0.39 BF192 — BU205 1.20 T1931A 0.38 AF125 0.30 BC167 0.11 BD112 0.39 BF192 — BU205 1.20 T1931A 0.38 AF125 0.30 BC166 0.11 BD113 0.65 BF194 0.15 BU206 1.60 T1931B 0.39 PL50 1.10 AF150 0.22 BC133 0.30 BC167 0.11 BD112 0.39 BF192 — BU205 1.20 T1931B 0.39 PL50 6.110 AF150 0.27 BC171 0.10 BD116 0.47 BF196 0.13 0.022 1.10 T1931B 0.39 PL50 6.110 AF150 0.27 BC171 0.10 BD116 0.47 BF196 0.13 0.022 1.10 T1931B 0.39 PL50 6.110 AF150 0.27 BC171 0.10 BD116 0.47 BF196 0.13 0.022 1.10 T1931B 0.39 PL50 6.110 AF150 0.27 BC171 0.10 BD116 0.47 BF196 0.13 0.022 1.10 MJE50 0.49 PV80 0.75 AF170 0.99 BC173 0.12 BD132 0.36 BF199 0.14 0.025 1.30 MJE50 0.45 PLE02 6.275 AF172 1.00 BC177 0.12 BD133 0.														
AC187K 0.30 BC137 0.23 BC300 0.27 BF159 0.24 BFX 0.30 OC170 1.20 EF80 0.55 AC188K 0.30 BC139 0.23 BC301 0.27 BF160 0.23 BFY37 0.22 OC171 0.92 EF83 0.70 AD130 0.58 BC140 0.24 BC302 0.30 BF163 0.30 BFY37 0.22 OC171 0.92 EF183 0.70 AD140 0.68 BC141 0.27 BC303 0.27 BF164 0.30 BFY51 0.21 BRC4443 0.65 EH90 0.75 AD142 0.80 BC142 0.27 BC303 0.27 BF164 0.30 BFY52 0.21 R2008B 1.50 PC86 0.85 AD143 0.70 BC143 0.27 BC307A 0.11 BF167 0.30 BFY52 0.21 R2008B 1.50 PC86 0.85 AD145 0.70 BC143 0.27 BC307A 0.11 BF173 0.21 BFY52 0.27 R2009 1.30 PCC189 0.65 AD145 0.70 BC147 0.10 BC308A 0.12 BF177 0.26 BFY55 0.33 R2010B 1.50 PCC189 0.80 AD149 0.64 BC148 0.10 BC337 0.12 BF178 0.24 BFX — R2265 1.50 PCC189 0.80 AD149 0.64 BC148 0.10 BC337 0.12 BF179 0.28 BHA0002 1.90 R2305 0.38 PCF86 0.72 AD161														
AC188K 0.30 BC139 0.23 BC301 0.27 BF160 0.23 BFY37 0.22 CC171 0.92 EF183 0.70 AD130 0.58 BC140 0.24 BC302 0.30 BF163 0.30 BFY50 0.21 DA14 0.70 DA14 0.68 BC141 0.27 BC303 0.27 BF164 0.30 BFY50 0.21 DA14 0.66 BC141 0.27 BC303 0.27 BF164 0.30 BFY51 0.21 BRC4443 0.65 EH90 0.75 AD142 0.80 BC142 0.27 BC307 0.11 BF167 0.30 BFY52 0.21 R2008B 1.50 PC68 0.85 AD143 0.70 BC143 0.27 BC307 0.11 BF167 0.30 BFY53 0.27 R2009 1.30 PCC69 0.65 AD143 0.70 BC143 0.27 BC307 0.11 BF173 0.21 BFY53 0.27 R2009 1.30 PCC69 0.65 AD149 0.64 BC148 0.10 BC308 0.12 BF177 0.26 BFY55 0.33 R2010B 1.50 PC68 0.80 AD149 0.64 BC148 0.10 BC303 0.12 BF179 0.28 BHA002 1.90 R2055 0.38 PCF86 0.72 AD161 0.42 BC149 0.10 BC337 0.12 BF180 0.30 BSX20 0.23 R2305 0.38 PCF86 0.72 AD161) BC154 0.12 BC487 0.20 BF181 0.34 BSX76 0.23 BD222 0.37 PCF802 0.80 AF114 0.37 BC157 0.12 BC547 0.10 BF182 0.30 BSX80 0.36 BSX80 0.5 BC159 0.12 BC548 0.11 BF183 0.29 BU105 1.00 S2802 — PC134 0.80 AF114 0.37 BC159 0.12 BC549 0.11 BF183 0.29 BU105 1.00 S2802 — PC134 0.80 AF114 0.37 BC159 0.12 BC549 0.11 BF183 0.29 BU105 1.00 SC802 — PC134 0.80 AF126 0.30 BC167 0.11 BD113 0.65 BF194 0.15 BU206 1.60 TIP3055 0.53 PLF200 1.00 AF126 0.30 BC167 0.11 BD113 0.65 BF194 0.15 BU206 1.60 TIP3055 0.53 PLF200 1.00 AF126 0.30 BC167 0.11 BD113 0.65 BF194 0.15 BU206 1.60 TIP3055 0.53 PLF200 1.00 AF127 0.30 BC169 0.11 BD113 0.65 BF194 0.15 BU206 1.60 TIP3055 0.53 PLF200 1.00 AF127 0.30 BC169 0.11 BD113 0.65 BF194 0.15 BU206 1.60 TIP3055 0.53 PLF200 1.00 AF127 0.30 BC169 0.11 BD113 0.65 BF199 0.14 0.022 1.10 TIP31A 0.39 PL504 6.1.30 AF127 0.30 BC167 0.11 BD113 0.65 BF199 0.14 0.022 1.10 TIP31B 0.39 PL504 6.1.30 AF127 0.30 BC169 0.11 BD113 0.36 BF199 0.14 0.022 1.10 TIP31B 0.39 PL504 6.1.30 AF127 0.30 BC169 0.11 BD113 0.36 BF199 0.14 0.022 1.10 TIP31B 0.39 PL500 0.23 PLB04 6.1.30 AF127 0.30 BC169 0.11 BD113 0.36 BF199 0.14 0.022 1.10 TIP31B 0.39 PL500 0.25 PL500 6.10 DA15 0.25 PL5														
AD130 0.58 BC140 0.24 BC302 0.30 BF163 0.30 BF750 0.21 0A91 0.07 EF183 0.70 AD140 0.68 BC141 0.27 BC303 0.27 BF164 0.30 BF751 0.21 BRC4443 0.65 EH9G 0.75 AD142 0.80 BC142 0.27 BC307 0.11 BF167 0.30 BF752 0.21 R2008B 1.50 PC86 0.85 AD143 0.70 BC143 0.27 BC307 0.11 BF173 0.21 BF753 0.27 R2009 1.30 PCC89 0.65 AD145 0.70 BC147 0.10 BC308A 0.12 BF177 0.26 BF755 0.33 R2010B 1.50 PCC89 0.65 AD145 0.70 BC148 0.10 BC309 0.14 BF178 0.24 BFX — R2265 1.50 PCF80 0.80 AD161 0.42 BC149 0.10 BC309 0.14 BF178 0.24 BFX — R2265 1.50 PCF80 0.80 AD162 0.42 BC153 0.12 BC337 0.12 BF179 0.28 BHA0002 1.90 R2305 0.38 PCF86 0.72 AD162 0.42 BC153 0.12 BC338 0.15 BF180 0.30 BSX20 0.23 R2305 PCF80 0.75 AF106 0.42 BC158 0.12 BC547 0.10 BF182 0.30 BSX76 0.23 BD222 0.37 PCF802 0.85 AF106 0.42 BC158 0.12 BC547 0.10 BF182 0.30 BSX76 0.23 BD222 0.37 PCF802 0.85 AF118 0.45 BC164 0.26 BC557 0.12 BF184 0.27 BU105 0.2 1.50 SCR957 0.65 PCL32 0.75 AF106 0.42 BC164 0.26 BC557 0.12 BF186 0.32 BU105 0.2 1.50 SCR957 0.65 PCL32 0.75 AF126 0.30 BC167 0.11 BD112 0.39 BF192 BU005 0.2 1.50 SCR957 0.65 PCL34 0.80 AF121 0.37 BC161 0.26 BC537 0.12 BF186 0.32 BU105 0.2 1.50 SCR957 0.65 PCL36 0.85 AF126 0.30 BC166 0.11 BD113 0.65 BF194 0.15 BU206 1.60 TIP31B 0.39 PL36 f.1.10 AF126 0.30 BC167 0.11 BD113 0.65 BF194 0.15 BU206 1.60 TIP31B 0.39 PL36 f.1.10 AF127 0.30 BC169 0.11 BD113 0.65 BF194 0.15 BU206 1.60 TIP31B 0.39 PL36 f.1.10 AF127 0.30 BC168 0.11 BD113 0.65 BF194 0.15 BU206 1.60 TIP31B 0.39 PL36 f.1.10 AF127 0.30 BC167 0.11 BD113 0.65 BF194 0.15 BU206 1.60 TIP31B 0.39 PL36 f.1.10 AF127 0.30 BC167 0.11 BD113 0.65 BF195 0.13 BU208 1.60 TIP31B 0.39 PL36 f.1.10 AF127 0.30 BC167 0.11 BD113 0.65 BF194 0.15 BU206 1.60 TIP31B 0.39 PL36 f.1.10 AF127 0.30 BC167 0.11 BD113 0.65 BF194 0.15 BU206 1.60 TIP31B 0.39 PL36 f.1.10 AF127 0.30 BC167 0.11 BD113 0.65 BF194 0.15 BU206 1.60 TIP31B 0.39 PL36 f.1.10 AF127 0.30 BC167 0.11 BD113 0.65 BF194 0.15 BU206 1.60 TIP31B 0.39 PL36 f.1.10 AF127 0.30 BC167 0.11 BD113 0.65 BF199 0.14 0.00000000000000000000000000000000														
AD140 0.68 BC141 0.27 BC303 0.27 BF164 0.30 BFY51 0.21 BRC4443 0.65 EH9C 0.75 AD142 0.80 BC142 0.27 BC307 0.11 BF167 0.30 BFY52 0.21 R2008B 1.50 PC86 0.85 AD143 0.70 BC143 0.27 BC307A 0.11 BF173 0.21 BFY53 0.27 R2009 1.30 PCC89 0.65 AD145 0.70 BC147 0.10 BC308A 0.12 BF177 0.26 BFY55 0.33 R2010B 1.50 PCC89 0.65 AD145 0.70 BC147 0.10 BC308A 0.12 BF177 0.26 BFY55 0.33 R2010B 1.50 PCC89 0.60 AD149 0.64 BC148 0.10 BC337 0.12 BF178 0.24 BFX — R2265 1.50 PCC80 0.80 AD149 0.64 BC148 0.10 BC337 0.12 BF179 0.28 BHA0002 1.90 R2305 0.38 PCF86 0.72 AD162 0.42 BC153 0.12 BC338 0.15 BF180 0.30 BSX20 0.23 R2305 PCF80 0.72 AD161 BC154 0.12 BC487 0.20 BF181 0.34 BSX76 0.23 BD222 0.37 PCF802 0.85 AF106 0.42 BC158 0.12 BC547 0.10 BF182 0.30 BSY84 0.36 R2540 2.50 PCL32 0.75 AF118 0.45 BC160 0.26 BC557 0.12 BF186 0.32 BU105 0.00 S2802 — PCL34 0.80 AF114 0.37 BC159 0.12 BC549 0.11 BF183 0.29 BU105 1.00 S2802 — PCL34 0.80 AF114 0.37 BC160 0.26 BC557 0.12 BF186 0.32 BU105 0.2 TIP31A 0.38 AF121 0.37 BC161 0.26 BC557 0.12 BF186 0.32 BU105 0.2 TIP31A 0.38 AF126 0.30 BC168 0.11 BD113 0.65 BF194 0.15 BU206 1.60 TIP31B 0.39 PL36 £1.10 AF126 0.30 BC168 0.11 BD113 0.65 BF194 0.15 BU206 1.60 TIP31B 0.39 PL36 £1.10 AF127 0.30 BC169 0.11 BD113 0.65 BF195 0.13 BU208 1.60 TIP31B 0.39 PL36 £1.10 AF139 0.40 BC177 0.10 BD116 0.47 BF196 0.13 0.022 1.10 TIP31A 0.38 AF127 0.30 BC168 0.11 BD113 0.65 BF195 0.13 BU208 1.60 TIP31B 0.39 PL36 £1.10 AF139 0.40 BC177 0.10 BD116 0.47 BF196 0.13 0.022 1.10 TIP31A 0.39 PL36 £1.10 AF139 0.40 BC177 0.10 BD116 0.47 BF196 0.13 0.022 1.10 TIP31A 0.39 PL36 £1.10 AF139 0.40 BC177 0.10 BD116 0.47 BF196 0.13 0.022 1.10 TIP31A 0.39 PL36 £1.10 AF130 0.40 BC177 0.10 BD114 0.36 BF199 0.14 0.025 1.00 MJE520 0.45 PL504 £1.30 AF150 0.27 BC177 0.12 BD132 0.36 BF199 0.14 0.026 1.00 TIP31B 0.39 PL36 £1.10 AF150 0.27 BC177 0.12 BD132 0.36 BF199 0.14 0.026 1.00 TIP31B 0.39 PL500 1.00 PL509 2.45 AF170 0.99 BC177 0.12 BD133 0.36 BF199 0.14 0.026 1.00 TIP31B 0.39 PL500 0.45 PL504 £1.30 AF150 0.27 BC177 0.12 BD133 0.36 BF199 0.14 0.026 1.0														
AD142 0.80 BC142 0.27 BC307 0.11 BF167 0.30 BFY52 0.21 R2008B 1.50 PC86 0.85 AD143 0.70 BC143 0.27 BC307A 0.11 BF173 0.21 BFY53 0.27 R2009 1.30 PCC89 0.65 AD145 0.70 BC147 0.10 BC308A 0.12 BF177 0.26 BFY55 0.32 R2010B 1.50 PCC89 0.80 AD149 0.64 BC148 0.10 BC308 0.12 BF178 0.24 BFX — R2265 1.50 PCC89 0.80 AD149 0.64 BC148 0.10 BC3037 0.12 BF179 0.28 BHA0002 1.90 R2305 0.38 PCF86 0.72 AD161 0.42 BC149 0.10 BC3037 0.12 BF180 0.30 BSX20 0.23 R2305 PCF80 0.72 AD161 BC154 0.12 BC487 0.20 BF181 0.34 BSX76 0.23 BD222 0.37 PCF802 0.85 AD162) 1.00 BC157 0.12 BC547 0.10 BF182 0.30 BSY84 0.36 R2540 2.50 PCL32 0.75 AF106 0.42 BC158 0.12 BC548 0.11 BF183 0.29 BU105 1.00 S2802 — PC134 0.80 AF114 0.37 BC159 0.12 BC549 0.11 BF183 0.29 BU105 1.00 SC802 — PC134 0.80 AF118 0.45 BC160 0.26 BC557 0.12 BF185 0.29 BU105 0.20 T1931A 0.38 AF121 0.37 BC161 0.26 BCX33 0.10 BF186 0.32 BU105 0.40 0.07 T1P31A 0.38 AF125 0.30 BC167 0.11 BD113 0.65 BF194 0.15 BU206 1.60 T1P3055 0.53 PLF200 1.00 AF126 0.30 BC169 0.11 BD113 0.65 BF194 0.15 BU206 1.60 T1P3055 0.53 PLF200 1.00 AF126 0.30 BC169 0.11 BD113 0.65 BF199 0.13 BU208 1.60 T1S90 0.23 PLB8 0.80 AF139 0.40 BC171 0.10 BD116 0.47 BF196 0.13 0.022 1.10 T1P31B 0.39 PL36 £1.10 AF150 0.27 BC171 0.10 BD116 0.47 BF196 0.13 0.022 1.10 T1P31B 0.39 PL36 £1.10 AF150 0.27 BC171 0.10 BD114 1.30 BF197 0.13 0.022 1.10 T1P31B 0.39 PL504 £1.30 AF150 0.27 BC177 0.12 BD132 0.36 BF199 0.14 0.025 1.30 MJE500 0.45 PLE50 2.275 AF170 0.99 BC173 0.12 BD132 0.36 BF199 0.14 0.025 1.30 MJE500 0.45 PLE50 2.275 AF170 0.99 BC173 0.12 BD133 0.30 BE166 0.12 DC28 1.30 MJE500 0.45 PLE50 2.275 AF172 1.00 BC177 0.12 BD133 0.30 BE166 0.12 DC28 1.30 DC28 1.30 EV266 0.40 PY88 0.75 AF178 1.00 BC178 0.12 BD135 0.30 BE166 0.12 0.028 1.30 EV266 0.40 PY88 0.75 AF178 1.00 BC178 0.12 BD135 0.30 BE166 0.12 DC28 1.30 EV266 0.40 PY88 0.75 AF178 1.00 BC178 0.12 BD135 0.30 BE166 0.12 DC28 1.30 EV266 0.40 PY88 0.75 AF178 1.00 BC178 0.12 BD135 0.30 BE166 0.12 DC28 1.30 EV266 0.40 PY88 0.75 AF178 0.00 BC178 0.12 BD135 0.30 BE166 0.12 DC28 1.30 EV														
AD143 0.70 BC143 0.27 BC307A 011 BF173 0.21 BF453 0.27 R2009 1.30 PCC69 0.65 AD145 0.70 BC147 0.10 BC308A 0.12 BF177 0.26 BF455 0.33 R2010B 1.50 PCC89 0.80 AD149 0.64 BC148 0.10 BC309 0.14 BF178 0.24 BF45 0.30 R2010B 1.50 PCC89 0.80 AD161 0.42 BC149 0.10 BC307 0.12 BF179 0.28 BHA0002 1.90 R2305 0.38 PCF86 0.72 AD162 0.42 BC153 0.12 BC338 0.15 BF180 0.30 BS420 0.23 R2305 PCF86 0.72 AD162) 1.00 BC157 0.12 BC487 0.20 BF181 0.34 BSX76 0.23 BD222 0.37 PCF802 0.85 AF106 0.42 BC158 0.12 BC547 0.10 BF182 0.30 BS48 0.36 R2540 2.50 PCL82 0.75 AF106 0.42 BC158 0.12 BC548 0.11 BF183 0.29 BU105 1.00 S2802 — PCL34 0.80 AF114 0.37 BC159 0.12 BC549 0.11 BF184 0.27 BU105 0.2 1.50 SCR957 0.65 PCL36 0.85 AF118 0.45 BC160 0.26 BC557 0.12 BF186 0.32 BU105 0.2 0.00 TIP31A 0.38 AF121 0.37 BC161 0.26 BC333 0.10 BF186 0.32 BU105 0.40 TIP32A 0.36 PCL805 0.82 AF126 0.30 BC167 0.11 BD112 0.39 BF192 — BU205 1.20 TIP32A 0.36 PCL805 0.82 AF126 0.30 BC168 0.11 BD113 0.65 BF194 0.15 BU206 1.60 TIP31B 0.39 PL36 1.10 AF126 0.30 BC168 0.11 BD113 0.65 BF194 0.15 BU206 1.60 TIP31B 0.39 PL36 1.10 AF126 0.30 BC168 0.11 BD113 0.65 BF194 0.15 BU206 1.60 TIP31B 0.39 PL36 1.10 AF126 0.30 BC168 0.11 BD113 0.65 BF194 0.15 BU206 1.60 TIP31B 0.39 PL36 1.10 AF139 0.40 BC171 0.10 BD116 0.47 BF196 0.13 0.00 C22 1.10 TIP31A 0.38 AF127 0.30 BC168 0.11 BD113 0.65 BF194 0.15 BU206 1.60 TIP31B 0.39 PL36 1.10 AF139 0.40 BC171 0.10 BD116 0.47 BF196 0.13 0.00 C22 1.10 TIP31B 0.25 PL504 f1.30 AF150 0.27 BC171A 0.10 BD116 0.47 BF196 0.13 0.00 C22 1.10 TIP31B 0.25 PL504 f1.30 AF150 0.27 BC171A 0.10 BD113 0.36 BF199 0.14 0.00 C24 1.30 MJE520 0.45 PL509 2.45 AF170 0.92 BC173 0.12 BD132 0.36 BF199 0.14 0.00 C25 1.00 MJE520 0.45 PL509 2.45 AF178 1.00 BC178 0.12 BD133 0.30 BE166 0.12 DC28 1.30 DX2646 0.40 PY88 0.75 AF178 1.00 BC178 0.12 BD135 0.30 BE166 0.12 DC28 1.30 DX2646 0.40 PY88 0.75 AF178 1.00 BC178 0.12 BD135 0.30 BE166 0.12 DC28 1.30 DX2646 0.40 PY88 0.75 AF178 1.00 BC178 0.12 BD135 0.30 BE216 0.12 DC28 1.30 DX2646 0.40 PY88 0.75 AF178 DC28 DC28 DC26 1.00 DX2646 0.40														
AD145 0.70 BC147 0.10 BC308A 0.12 BF177 0.26 BF455 0.33 R2010B 1.50 PCC189 0.80 AD149 0.64 BC148 0.10 BC309 0.14 BF178 0.24 BFX — R2265 1.50 PCF86 0.80 AD161 0.42 BC149 0.10 BC337 0.12 BF180 0.30 BSX20 0.23 R2305 0.38 PCF86 0.72 AD162 0.42 BC153 0.12 BC347 0.20 BF181 0.34 BSX76 0.23 BD222 0.37 PCF802 0.85 AF106 0.42 BC158 0.12 BC547 0.10 BF182 0.30 BSY84 0.36 R2540 2.50 PCL32 0.75 AF106 0.42 BC158 0.12 BC547 0.10 BF182 0.30 BSY84 0.36 R2540 2.50 PCL32 0.75 AF118 0.45 BC160 0.26 BC557 0.12 BF185 0.29 BU105 1.00 SCR057 0.65 PCL36 0.86 AF114 0.37 BC159 0.12 BC549 0.11 BF184 0.27 BU105 0.2 BC549 0.11 BF184 0.27 BU105 0.2 BC557 0.65 PCL36 0.86 AF118 0.45 BC160 0.26 BC557 0.12 BF185 0.29 BU105 0.40 TIP31A 0.38 AF121 0.37 BC161 0.26 BC557 0.12 BF185 0.29 BU105 0.40 TIP31A 0.38 AF126 0.30 BC167 0.11 BD112 0.39 BF192 — BU205 1.20 TIP31A 0.38 AF126 0.30 BC166 0.11 BD113 0.65 BF194 0.15 BU206 1.60 TIP31B 0.39 PL36 £1.10 AF127 0.30 BC169 0.11 BD113 0.65 BF195 0.13 BU208 1.60 TIP31B 0.39 PL36 £1.10 AF139 0.40 BC171 0.10 BD116 0.47 BF196 0.13 0.022 1.10 TIP31A 0.38 AF139 0.40 BC171 0.10 BD116 0.47 BF196 0.13 0.022 1.10 TIP31A 0.38 AF150 0.27 BC177 0.10 BD116 0.47 BF196 0.13 0.022 1.10 TIP31A 0.39 PL36 £1.10 AF139 0.40 BC177 0.10 BD116 0.47 BF196 0.13 0.022 1.10 TIP31A 0.39 PL36 £1.10 AF139 0.40 BC177 0.10 BD114 0.36 BF197 0.13 0.023 1.30 MJE340 0.50 PL509 2.45 AF150 0.27 BC177A 0.10 BD131 0.36 BF199 0.14 0.025 1.00 MJE520 0.45 PL504 £1.30 AF127 0.30 BC167 0.11 BD132 0.36 BF199 0.14 0.025 1.00 MJE520 0.45 PL504 £1.30 AF127 0.00 BC178 0.12 BD133 0.36 BF199 0.14 0.025 1.00 DC25 1.00 MJE520 0.45 PL509 2.45 AF170 0.92 BC1773 0.12 BD133 0.36 BF199 0.14 0.025 1.00 C22 1.00 MJE520 0.45 PL509 2.45 AF170 0.92 BC1773 0.12 BD133 0.36 BF199 0.14 0.025 1.30 MJE520 0.45 PL509 2.45 AF170 0.92 BC1773 0.12 BD133 0.36 BF199 0.14 0.025 1.30 MJE520 0.45 PL509 2.45 AF170 0.92 BC1773 0.12 BD133 0.36 BF199 0.14 0.026 1.00 2.0028 1.30 MJE520 0.45 PL509 2.45 AF170 0.92 BC1773 0.12 BD133 0.36 BF199 0.14 0.026 1.00 2.0028 1.30 MJE520 0.45 PL509 2.45 AF														
AD149 0.64 BC148 0.10 BC339 0.14 BF178 0.24 BFX — R2265 1.50 PCF80 0.60 AD161 0.42 BC149 0.10 BC337 0.12 BF179 0.28 BHA0002 1.90 R2305 0.38 PCF86 0.72 AD162 0.42 BC153 0.12 BC338 0.15 BF180 0.30 BSX20 0.23 R2305 PCF80 0.76 AD161) BC154 0.12 BC487 0.20 BF181 0.34 BSX76 0.23 BD222 0.37 PCF802 0.85 AD162) 1.00 BC157 0.12 BC547 0.10 BF182 0.30 BSY84 0.36 R2540 2.50 PCL32 0.75 AF106 0.42 BC158 0.12 BC548 0.11 BF183 0.29 BU105 1.00 S2802 — PCL34 0.80 AF114 0.37 BC159 0.12 BC549 0.11 BF183 0.29 BU105 0.20 SC802 — PCL34 0.80 AF118 0.45 BC160 0.26 BC537 0.12 BF185 0.29 BU105 0.20 TIP31A 0.38 AF121 0.37 BC161 0.26 BCX33 0.10 BF186 0.32 BU126 1.40 TIP32A 0.36 PCL80 0.85 AF126 0.30 BC167 0.11 BD112 0.39 BF192 — BU205 1.20 TIP3055 0.53 PLF200 1.00 AF126 0.30 BC168 0.11 BD113 0.65 BF194 0.15 BU206 1.60 TIP3055 0.53 PLF200 1.00 AF127 0.30 BC169 0.11 BD113 0.65 BF194 0.15 BU206 1.60 TIP305 0.23 PLB3 0.80 AF139 0.40 BC171 0.10 BD116 0.47 BF196 0.13 0.022 1.10 TIP31B 0.39 PL36 £1.10 AF150 0.27 BC171 0.10 BD116 0.47 BF196 0.13 0.022 1.10 TIP31B 0.39 PL50 £1.30 AF150 0.27 BC171 0.10 BD114 1.30 BF197 0.13 0.022 1.30 MJE340 0.50 PL509 PL508 £1.30 AF150 0.27 BC177 0.12 BD132 0.36 BF199 0.14 0.023 1.30 MJE340 0.50 PL509 2.45 AF170 0.92 BC173 0.12 BD132 0.36 BF199 0.14 0.025 1.00 MJE520 0.45 PLE50 £2.75 AF178 1.00 BC178 0.12 BD133 0.30 BE166 0.12 DC28 1.30 ZN2466 0.40 PY880 0.75 AF178 1.00 BC178 0.12 BD135 0.30 BE166 0.12 DC28 1.30 ZN2466 0.40 PY880 0.75 AF178 1.00 BC178 0.12 BD135 0.30 BE166 0.12 DC28 1.30 ZN2466 0.40 PY880 0.75 AF178 1.00 BC178 0.12 BD135 0.30 BE166 0.12 DC28 1.30 ZN2466 0.40 PY880 0.75 AF178 1.00 BC178 0.12 BD135 0.30 BE166 0.12 DC28 1.30 ZN2466 0.40 PY880 0.75 AF178 1.00 BC178 0.12 BD135 0.30 BE216 0.12 DC28 1.30 ZN2466 0.40 PY880 0.75 AF178 1.00 BC178 0.12 BD135 0.30 BE216 0.12 DC28 1.30 ZN2466 0.40 PY880 0.75 AF178 1.00 BC178 0.12 BD135 0.30 BE216 0.12 DC28 1.30 ZN2466 0.40 PY880 0.75 AF178 1.00 BC178 0.12 BD135 0.30 BE216 0.12 DC28 1.30 ZN2466 0.40 PY880 0.75 AF178 DC28 DC28 DC26 1.00 ZN2219 0.40 PY880 0.75 AF17														
AD161 0 42 BC149 0.10 BC337 0 12 BF179 0 28 BHA0002 1 90 R2305 0 38 PCF86 0.72 AD162 0 42 BC153 0 12 BC338 0 15 BF180 0 30 BSX20 0 23 R2305 PCF801 0 70 AD161) AD161) BC154 0 12 BC487 0 20 BF181 0 34 BSX76 0 23 BD222 0.37 PCF802 0.85 AD162) 1.00 BC157 0 12 BC547 0 10 BF182 0.30 BSY84 0 36 R2540 2 50 PCL82 0.75 AF106 0 42 BC158 0 12 BC548 0 11 BF183 0 29 BU105 1 00 S2802 — PCL32 0.75 AF114 0 37 BC159 0 12 BC549 0 11 BF184 0 27 BU105 0 2 150 SCR957 0 65 PCL36 0.86 AF118 0 45 BC160 0 26 BC557 0 12 BF185 0 29 BU105 0 4 2 00 TIP31A 0 38 AF121 0 37 BC161 0 26 BC333 0 10 BF186 0 32 BU126 1 40 TIP32A 0 36 PCL805 0 82 AF126 0 30 BC168 0 11 BD113 0 65 BF192 — BU205 1 20 TIP31A 0 38 AF126 0 30 BC168 0 11 BD113 0 65 BF194 0 15 BU206 1 60 TIP31B 0 39 PL36 f1.10 AF127 0 30 BC168 0 11 BD115 0 32 BF195 0 13 BU208 1 60 TIP31B 0 39 PL36 f1.10 AF139 0 40 BC171 0 10 BD116 0 47 BF196 0 13 OC22 1 10 TIS91 0 25 PL504 f1.30 AF151 0 30 BC172 0 10 BD131 0 36 BF199 0 14 OC25 1 00 MJE520 0 45 PL509 2 45 AF170 0 92 BC173 0 12 BD132 0 36 BF199 0 14 OC25 1 00 MJE520 0 45 PL509 2 45 AF178 1 00 BC178 0 12 BD133 0 37 BF200 0 28 BC28 1 30 ZN2646 0 44 PY80 AF18 1 00 BC178 0 12 BD135 0 30 BE216 0 12 CO28 1 30 ZN2646 0 44 PY800 AF188 1 00 BC178 0 12 BD135 0 30 BE216 0 12 CO28 1 30 ZN2646 0 44 PY800 AF188 1 00 BC178 0 12 BD135 0 30 BE216 0 12 CO28 1 30 ZN2646 0 44 PY800 AF188 1 00 BC178 0 12 BD135 0 30 BE216 0 12 CO28 1 30 ZN2646 0 44 PY800 AF188 1 00 BC178 0 12 BD135 0 30 BE216 0 12 CO28 1 30 ZN2646 0 44 PY800 AF188 1 00 BC178 0 12 BD135 0 30 BE216 0 12 CO28 1 30 ZN2646 0 44 PY800 AF188 1 00 BC178 0 12 BD135 0 30 BE216 0 12 CO28 1 30 ZN2646 0 44 PY800 AF188 1 00 BC178 0 12 BD135 0 30 BE216 0 12 CO28 1 30 ZN2646 0 44 PY800 AF188 1 00 BC178 0 12 BD135 0 30 BE216 0 12 CO28 1 30 ZN2646 0 44 PY800 AF180 AF188 1 00 BC178 0 12 BD135 0 30 BE216 0 12 CO28 1 30 ZN2646 0 44 PY800 AF180 AF188 1 00 BC178 0 12 BD135 0 30 BE216 0 12 CO28 1 30 ZN2646 0 44 PY800 AF180 AF188 1 00 BC178 0 12 BD135 0 30 BE216 0 12 CO28 1 30 ZN2646 0 44 PY800 AF180 AF180 AF188 1 00 BC1														
AD162 0 42 BC153 0 12 BC338 0 15 BF180 0 30 BSX20 0 23 B2305														
AD161) BC154 012 BC487 020 BF181 034 BSX76 023 BD222 0.37 PCF802 0.85 AD162) 1.00 BC157 012 BC548 011 BF182 0.30 BSY84 0.36 R2540 2.50 PCL82 0.75 AF106 0.42 BC158 0.12 BC548 0.11 BF183 0.29 BU105 1.00 S2802 — PCL84 0.80 AF114 0.37 BC159 0.12 BC549 0.11 BF184 0.27 BU105 0.20 1.50 SCR957 0.65 PCL36 0.85 AF118 0.45 BC160 0.26 BC557 0.12 BF185 0.29 BU105 0.20 1.79 AF125 0.30 BC167 0.11 BD112 0.39 BF196 0.32 BU126 1.40 TIP32A 0.36 PCL805 0.82 AF126 0.30 BC167 0.11 BD113 0.65 BF194 0.15 BU206 1.60 TIP3055 0.53 PLF200 1.00 AF127 0.30 BC169 0.11 BD113 0.65 BF194 0.15 BU206 1.60 TIP3055 0.53 PLF200 1.00 AF139 0.40 BC171 0.10 BD116 0.47 BF196 0.13 OC22 1.10 TIS91 0.25 PL504 £1.30 AF150 0.27 BC171 0.10 BD116 0.47 BF196 0.13 OC22 1.10 TIS91 0.25 PL504 £1.30 AF150 0.27 BC171 0.10 BD131 0.36 BF199 0.14 OC25 1.00 MJE500 0.45 PLE50 2.45 AF150 0.27 BC173 0.12 BD132 0.36 BF199 0.14 OC25 1.00 MJE500 0.45 PLE50 2.275 AF170 0.92 BC173 0.12 BD132 0.36 BF199 0.14 OC25 1.00 MJE500 0.45 PLE50 2.275 AF178 1.00 BC178 0.12 BD133 0.37 BF200 0.28 CO28 1.30 EN2646 0.40 PY800 A 1.60 EN264 D.26 EN264 0.40 PY800 A 1.60 EN264 D.26 EN264 D.												0.50		
AD162) 1.00 BC157 0.12 BC547 0.10 BF182 0.30 BSY84 0.36 R2540 2.50 PCL32 0.75 AF106 0.42 BC158 0.12 BC548 0.11 BF183 0.29 BU105 1.00 S2802 — PCL34 0.80 AF118 0.45 BC160 0.26 BC557 0.12 BF185 0.29 BU105 0.2 0.50 SCR957 0.65 PCL36 0.85 AF118 0.45 BC161 0.26 BC333 0.10 BF186 0.32 BU105 1.2 0.7 TIP31A 0.38 AF121 0.37 BC161 0.26 BC333 0.10 BF186 0.32 BU105 1.2 0.7 TIP31A 0.38 AF125 0.30 BC167 0.11 BD112 0.39 BF192 — BU205 1.20 TIP32A 0.36 PCL805 0.82 AF126 0.30 BC168 0.11 BD113 0.65 BF194 0.15 BU206 1.60 TIP31B 0.39 PL36 f1.10 AF127 0.30 BC169 0.11 BD115 0.32 BF195 0.13 BU208 1.60 TIP31B 0.39 PL36 f1.10 AF139 0.40 BC171 0.10 BD116 0.47 BF196 0.13 0.022 1.10 TIS91 0.25 PL504 f1.30 AF150 0.27 BC171A 0.10 BD124 1.30 BF197 0.13 0.023 1.30 TV106 1.09 PL508 1.50 AF151 0.30 BC172 0.10 BD131 0.36 BF199 0.14 0.023 1.30 TV106 1.09 PL508 1.50 AF151 0.30 BC172 0.10 BD131 0.36 BF199 0.14 0.025 1.00 MJE520 0.45 PLED2 f2.75 AF170 0.92 BC173 0.12 BD132 0.36 BF199 0.14 0.025 1.00 C22 1.00 MJE520 0.45 PLED2 f2.75 AF178 1.00 BC178 0.12 BD135 0.30 BE216 0.12 0.28 1.30 CN2646 0.44 PY800 A.50 AF188 1.00 BC178 0.12 BD135 0.30 BE216 0.12 0.28 1.30 CN2646 0.44 PY800 A.60 AF188 1.00 BC178 0.12 BD135 0.30 BE216 0.12 0.28 1.30 CN2646 0.44 PY800 A.60 AF186 0.12 BD135 0.30 BE216 0.12 0.28 1.30 CN2646 0.44 PY800 A.60 AF186 0.12 BD135 0.30 BE216 0.12 0.28 1.30 CN2646 0.44 PY800 A.60 AF186 0.12 BD135 0.30 BE216 0.12 0.28 1.30 CN2646 0.44 PY800 A.60 AF186 0.12 BD135 0.30 BE216 0.12 0.28 1.30 CN2646 0.44 PY800 A.60 AF186 0.12 BD135 0.30 BE216 0.12 0.28 1.30 CN2646 0.44 PY800 A.60 AF186 0.12 BD135 0.30 BE216 0.12 0.28 1.30 CN2646 0.44 PY800 A.60 AF186 0.12 BD135 0.30 BE216 0.12 0.28 BD135 0.30 BC216 0.12 DC28 1.30 CN2646 0.44 PY800 A.60 AF186 DC28 DC28 DC28 DC28 DC28 DC28 DC28 DC28		0 42										0.37		
AF106 0.42 BC158 0.12 BC548 0.11 BF183 0.29 BU105 1.00 S2802 — PCL94 0.80 AF114 0.37 BC159 0.12 BC549 0.11 BF184 0.27 BU105 0.2 1.50 SCR957 0.65 PCL36 0.85 AF118 0.45 BC160 0.26 BC557 0.12 BF185 0.29 BU105 0.2 1.50 SCR957 0.65 PCL36 0.85 AF121 0.37 BC161 0.26 BC557 0.12 BF186 0.32 BU105 0.2 1.50 SCR957 0.65 PCL36 0.85 AF121 0.37 BC161 0.26 BC33 0.10 BF186 0.32 BU126 1.40 TIP31A 0.38 PCL805 0.30 BC167 0.11 BD112 0.39 BF192 — BU205 1.20 TIP31A 0.36 PCL805 0.82 AF125 0.30 BC168 0.11 BD113 0.65 BF194 0.15 BU206 1.60 TIP31B 0.39 PL36 f.1.10 AF127 0.30 BC168 0.11 BD115 0.32 BF195 0.13 BU208 1.60 TIP31B 0.39 PL36 f.1.10 AF139 0.40 BC171 0.10 BD116 0.47 BF196 0.13 0.022 1.10 TIS91 0.25 PL504 f.1.30 AF139 0.40 BC171 0.10 BD116 0.47 BF196 0.13 0.023 1.30 TV106 1.09 PL508 1.50 AF151 0.30 BC172 0.10 BD131 0.36 BF197 0.13 0.23 1.30 TV106 1.09 PL508 1.50 AF151 0.30 BC172 0.10 BD131 0.36 BF199 0.14 0.024 1.30 MJE340 0.50 PL509 2.45 AF170 0.92 BC173 0.12 BD132 0.36 BF199 0.14 0.025 1.00 MJE520 0.45 PLED2 f2.75 AF178 1.00 BC178 0.12 BD133 0.37 BF200 0.28 0.028 1.30 ZN2246 0.40 PY88 0.75 AF178 1.00 BC178 0.12 BD135 0.30 BE216 0.12 0.028 1.30 ZN2246 0.40 PY800 1.60		1.00												
AF114 0.37 BC159 0.12 BC549 0.11 BF184 0.27 BU105 02 1.50 SCR957 0.65 PCL36 0.88 AF118 0.45 BC160 0.26 BC557 0.12 BF185 0.29 BU105 04 2.00 TIP31A 0.38 AF121 0.37 BC161 0.26 BCX33 0.10 BF186 0.32 BU105 04 2.00 TIP31A 0.36 PCL805 0.82 AF125 0.30 BC167 0.11 BD112 0.39 BF192														
AF118 0.45 BC160 0.26 BC557 0.12 BF185 0.29 BU105.04 2.00 TIP31A 0.38 AF121 0.37 BC161 0.26 BC333 0.10 BF186 0.32 BU126 1.40 TIP32A 0.36 PCLB05 0.82 AF125 0.30 BC167 0.11 BD112 0.39 BF192														
AF121 0 37 BC161 0 26 BCX33 0 10 BF186 0 32 BU126 1 40 TIP32A 0 36 PCLB05 0 82 AF125 0 30 BC167 0 11 BD112 0 39 BF192 — BU205 1 20 TIP3055 0 53 PLF200 1 00 AF127 0 30 BC168 0 11 BD113 0 65 BF194 0 15 BU206 1 60 TIP31B 0 39 PL36 £1.10 AF127 0 30 BC168 0 11 BD115 0 32 BF195 0 13 BU208 1 60 TIP31B 0 39 PL36 £1.10 AF129 0 40 BC171 0 10 BD116 0 47 BF196 0 13 OC22 1 10 TIS91 0 25 PL504 £1.30 AF150 0 27 BC171A 0 10 BD124 1 30 BF197 0 13 OC23 1 30 TV106 1 0 PL508 1 50 AF151 0 30 BC172 0 10 BD131 0 36 BF198 0 12 OC24 1 30 MJE340 0 50 PL509 2 45 AF170 0 92 BC173 0 12 BD132 0 36 BF199 0 14 OC25 1 00 MJE520 0 45 PLED2 £2.75 AF172 1 00 BC178 0 12 BD132 0 36 BF199 0 14 OC25 1 00 MJE520 0 45 PLED2 £2.75 AF178 1 00 BC178 0 12 BD135 0 30 BE216 0 12 OC28 1 30 2N2246 0 40 PY80 0 75 AF178 1 00 BC178 0 12 BD135 0 30 BE216 0 12 OC28 1 30 2N2246 0 40 PY80 A 75 AF178 1 00 BC178 0 12 BD135 0 30 BE216 0 12 OC28 1 30 2N2246 0 40 PY80 A 75 AF178 1 00 BC178 0 12 BD135 0 30 BE216 0 12 OC28 1 30 2N2246 0 40 PY80 A 75 AF178 1 00 BC178 0 12 BD135 0 30 BE216 0 12 OC28 1 30 2N2246 0 40 PY80 A 75 AF178 1 00 BC178 0 12 BD135 0 30 BE216 0 12 OC28 1 30 2N2246 0 40 PY80 A 75 AF178 1 00 BC178 0 12 BD135 0 30 BE216 0 12 OC28 1 30 2N2246 0 40 PY80 A 75 AF178 1 0 0 BC178 0 12 BD135 0 30 BE216 0 12 OC28 1 30 2N2246 0 40 PY80 A 75 AF178 D 10 BC178 0 12 BD135 0 30 BE216 0 12 OC28 1 30 2N2246 0 40 PY80 A 75 AF178 D 10 BC178 0 12 BD135 0 30 BE216 0 12 OC28 1 30 2N2246 0 40 PY80 A 75 AF178 D 10 BC178 0 12 BD135 0 30 BE216 0 12 OC28 1 30 2N2246 0 40 PY80 A 75 AF178 D 10 BC178 D 12 BD135 0 30 BE216 0 12 OC28 1 30 2N2246 0 40 PY80 A 75 AF178 D 10 BC178 D 12 BD135 0 30 BE216 0 12 OC28 1 30 2N2246 0 40 PY80 A 75 AF178 D 10 BC178 D 12 BD135 0 30 BE216 0 12 OC28 1 30 2N2246 0 40 PY80 A 75 AF178 D 10 BC178 D 12 BD135 0 30 BC178 D 12 BD135 D 130 BC1													1000	0.65
AF125 0.30 BC167 0.11 BD112 0.39 BF192 — BU205 1.20 TIP3055 0.53 PLF200 1.00 AF126 0.30 BC168 0.11 BD113 0.65 BF194 0.15 BU206 1.60 TIP31B 0.39 PL36 £1.10 AF127 0.30 BC169 0.11 BD115 0.32 BF195 0.13 BU208 1.60 TIP31B 0.23 PL84 0.80 AF139 0.40 BC171 0.10 BD116 0.47 BF196 0.13 0C22 1.10 TIS91 0.25 PL80 £1.30 AF150 0.27 BC171A 0.10 BD116 0.47 BF196 0.13 0C22 1.10 TIS91 0.25 PL504 £1.30 AF151 0.30 BC172 0.10 BD131 0.36 BF197 0.13 0C23 1.30 TV106 1.09 PL508 1.50 AF151 0.30 BC172 0.10 BD131 0.36 BF198 0.12 0C24 1.30 MJE340 0.50 PL509 2.45 AF170 0.92 BC173 0.12 BD132 0.36 BF199 0.14 0C25 1.00 MJE520 0.45 PL802 £2.75 AF172 1.00 BC177 0.12 BD133 0.37 BF200 0.28 0C26 1.00 ZN2219 0.40 PY88 0.75 AF178 1.00 BC178 0.12 BD135 0.30 BF216 0.12 0C28 1.30 ZN2646 0.40 PY500A 1.60													DCI 205	0.82
AF126 0.30 BC168 0.11 BD113 0.65 BF194 0.15 BU206 1.60 TIP31B 0.39 PL36 £1.10 AF127 0.30 BC169 0.11 BD115 0.32 BF195 0.13 BU208 1.60 TIS90 0.23 PL84 0.80 AF139 0.40 BC171 0.10 BD116 0.47 BF196 0.13 0.00 1.10 TIS91 0.25 PL504 £1.30 AF150 0.27 BC171A 0.10 BD124 1.30 BF197 0.13 0.00 1.30 TV106 1.09 PL508 1.50 AF151 0.30 BC172 0.10 BD131 0.36 BF198 0.12 0.00 MJE340 0.50 PL509 2.45 AF170 0.92 BC173 0.12 BD132 0.36 BF199 0.14 0.00 MJE340 0.50 PL509 2.45 AF172 1.00 BC177 0.12 BD132 0.36 BF199 0.14 0.00 MJE320 0.45 PLED2 £2.75 AF172 1.00 BC177 0.12 BD133 0.37 BF200 0.28 0.00 0.00 SW219 0.40 PY88 0.75 AF178 1.00 BC178 0.12 BD135 0.30 BE216 0.12 0.028 1.30 2N2646 0.40 PY800A 1.60														
AF127 0.30 BC169 0.11 BD115 0.32 BF195 0.13 BU208 1.60 TIS90 0.23 PL84 0.80 AF139 0.40 BC171 0.10 BD116 0.47 BF196 0.13 0.C22 1.10 TIS91 0.25 PL504 £1.30 AF150 0.27 BC171A 0.10 BD124 1.30 BF197 0.13 0.C23 1.30 TV106 1.09 PL508 1.50 AF151 0.30 BC172 0.10 BD131 0.36 BF198 0.12 0.C24 1.30 MJE340 0.50 PL509 2.45 AF170 0.92 BC173 0.12 BD132 0.36 BF199 0.14 0.C25 1.00 MJE520 0.45 PL602 £2.75 AF172 1.00 BC177 0.12 BD133 0.37 BF200 0.28 0.C26 1.00 ZN2219 0.40 PY88 0.75 AF178 1.00 BC178 0.12 BD135 0.30 BF216 0.12 0.C28 1.30 ZN2246 0.40 PY800 1.60														
AF139 0.40 BC171 0.10 BD116 0.47 BF196 0.13 0C22 1.10 TIS91 0.25 PL504 £1.30 AF150 0.27 BC171A 0.10 BD124 1.30 BF197 0.13 0C23 1.30 TV106 1.09 PL508 1.50 AF151 0.30 BC172 0.10 BD131 0.36 BF198 0.12 0C24 1.30 MJE340 0.50 PL509 2.45 AF170 0.92 BC173 0.12 BD132 0.36 BF199 0.14 0C25 1.00 MJE520 0.45 PLE02 £2.75 AF172 1.00 BC177 0.12 BD133 0.37 BF200 0.28 0C26 1.00 2N2219 0.40 PY88 0.75 AF178 1.00 BC178 0.12 BD135 0.30 BF216 0.12 0C28 1.30 2N2646 0.40 PY500A 1.60														
AF150 0.27 BC171A 0.10 BD124 1.30 BF197 0.13 OC23 1.30 TV106 1.09 PL508 1.50 AF151 0.30 BC172 0.10 BD131 0.36 BF198 0.12 OC24 1.30 MJE340 0.50 PL509 2.45 AF170 0.92 BC173 0.12 BD132 0.36 BF199 0.14 OC25 1.00 MJE340 0.50 PL509 2.45 AF172 1.00 BC177 0.12 BD132 0.36 BF199 0.14 OC25 1.00 MJE520 0.45 PL802 £2.75 AF172 1.00 BC177 0.12 BD133 0.37 BF200 0.28 OC26 1.00 ZN2219 0.40 PY88 0.75 AF178 1.00 BC178 0.12 BD135 0.30 BF216 0.12 OC28 1.30 ZN2646 0.40 PY500A 1.60														
AF151 0.30 BC172 0.10 BD131 0.36 BF198 0.12 OC24 1.30 MJE340 0.50 PLSD9 2.45 AF170 0.92 BC173 0.12 BD132 0.36 BF199 0.14 OC25 1.00 MJE520 0.45 PLED2 £2.75 AF172 1.00 BC177 0.12 BD133 0.37 BF200 0.28 OC26 1.00 ZN2219 0.40 PY88 0.75 AF178 1.00 BC178 0.12 BD135 0.30 BF216 0.12 OC28 1.30 ZN2646 0.40 PY500A 1.60														
AF170 0.92 BC173 0.12 BD132 0.36 BF199 0.14 OC25 1.00 MJE520 0.45 PLE02 £2.75 AF172 1.00 BC177 0.12 BD133 0.37 BF200 0.28 OC26 1.00 2N2219 0.40 PY88 0.75 AF178 1.00 BC178 0.12 BD135 0.30 BF216 0.12 OC28 1.30 2N2646 0.40 PY500A 1.60														
AF172 1.00 BC177 0.12 BD133 0.37 BF200 0.28 OC26 1.00 2N2219 0.40 PY88 0.75 AF178 1.00 BC178 0.12 BD135 0.30 BF216 0.12 OC28 1.30 2N2646 0.40 PY500A 1.60									0024					
AF178 1.00 BC178 0.12 BD135 0.30 BF216 0.12 OC28 1.30 2N2646 0.40 PY500A 1.60														
100														
	AF180	1.00	BC178		BD136	0.30	BF217	0.12	OC35	1 00	2N2926	0.15	PY81/800	

All transistors, IC's offered are new and branded. Manufactured by Mullard, ITT., Texas, Motorola etc.

22" @ £55.00

Please add 15% VAT to all items and overseas at cost

P & P U.K. 50p per order, overseas allow for package and postage. Cash with all orders. All prices subject to alteration without notice

TBA540 TBA540Q

MAIL ORDER TV BARGAINS

PYE 691

PYE 691	26" @ £55.00
PYE 697	22" @ £65.00
PYE 697	26'' @ £65.00
BUSH 184	19" @ £70.00
BUSH 184	22" @ £70.00
BUSH 184	26" @ £70.00
GEC 2040	19" @ £55.00
GEC2040	22'' @ £55.00
GEC 2040	25" @ £55.00
GEC 2040	26" @ £65.00
KORTING	22" @ £70.00
KORTING	26'' @ £80.00
THORN 3000	19" @ £70.00
THORN 3000	25" @ £60.00
Good working mono's Pye	
20" & 24" S/S	£20.00
20" & 24" D/S	£18.00
19" & 23" D/S P/Butto	n £15.00
19" & 23" D/S Rotary	£12.00

Cheques, P.O. or Cash with orders Please Please note there is 15% VAT on all the above prices. Plus £10.00 p & p for colour TV, £5.00 for mono. ENGLAND, WALES and SCOTLAND. Inland N & S IRELAND £15.00 for colour. £7.00 for mono

ostage. Cash with all o	orders.	All prices subject to	alteration v	vitnout notice.	
(TBA550Q	1.40	BAX13	0.08
		TBA560C	1.50	BAX16	0.10
l)		TBA560CQ	1.50	BY126	0.10
		TBA570	1.00	BY127	0.10
		TBA570Q	1.00	BY164	0.40
		TBA800	1.00	BY179	0.57
		TBA810	1.50	BY226	-
TYPE PRICE £		TBA920	2.00	BY227	0.12
IC's		TBA920Q	1.50	BYF206	0.14
BTT6018	1.00	TBA990Q	1.50	1N4001	0.04
CA3605	1.20	TCA270SQ	1.45	1N4002	0.05
MC7/c	1.20	TCA270SA	1.45	1N4003	0.06
MC14016	0.50	TCA270Q		1N4004	0.07
SN76003N	1.40	TCA1327B	1.00	1N4005	0.07
SN76023N	1.20	TCA800	2.00	1N4006	0.08
SN76110N	1.00	TDA1010	- 1	1N4007	0.08
SN76226DN	1.50	TDA1327B	1.00	1N4148	0.05
SN76227N	1.20	SBA750	1.75	1N4751	0.14
SN76532N	1.30	SC9503P	1.20	1N5401	0.12
SN76550N	0.30	SC9504P	1.20	1N5403	0.12
SN76666N	0.70	SL901B	3.50	1N5404	0.14
TAA570	1.38	SL917B	5.00	1N5405	0.14
TBA120AS	1.00	DIODES &THYRIS	TORS	1N5406	0.14
TBA120S	0.75	OA47	0.06	1N5408	0.25
TBA120SQ	0.75	OA81	0.06	BR100	0.22
TBA395	2.20	OA90	0.06	BR101	0.28
TBA341	0.97	OA91	0.07	BT106	1.19
TBA520	1.40	BA130	0.10	BT108	1.23
TBA520Q	1.10	BA145	0.16	BT109	1.09
TBA530Q	1.10	BA148	0.18	BT116	1.60
TBA540	1.30	BA154	0.18	BT120	1.60
TBA5400	1.45	BA155	0.10	2N4444	0.90

1.30 BA154 1.45 BA155

E.H.T. Trays Colour TYPE PRICE & Decca (Large Screen) CS2030/2232/ 2630/2632/2230/ 2233/ 2631 Decca 80 5.30 Decca 100 5.30 Philips G8 5.30 5.50 520/540 Philips G9 Philips 550 5.30 GEC C2110 5.50 GEC Hybrid 5.10 Thorn 3000/ 3500 5.00 Thorn 800 2.42 Thorn 8500 4.75 Thorn 9000 5.50 GEC TVM25 2.50 ITT KB CVC 5/7/8/9 5.10 ITT KB CVC 30/32 5.50 Bush CTB25 MK3 Quadrupler 8.00 Bush X179 4.50 RRI (RBM) A823 5.00 Bang & Olufsen 4/5000 Grundig 5010/5011/5012/ 6011/6012/7200/ 2052/2210/2252R Tandberg (radionette) Autovox 6.60 Grundig 3000/3010 Saba 2705/ 3715 709/710/ Korting 6.80

E.H.T. TRAYS MONO

950 MK2	
1400	4.20
1500 18" 19"	
stick	3.80
1500 24" 5	
stick	4.25
Single Stick	
Thorn TV	
11, 16K 70V	0.75
TV 20 2 MT	0.75
TV 2016K	
18V	0.75
BUSH 718	1.30
EXPORT	

COLOUR & MONO TV's **AVAILABLE READY** FOR USE **OVERSEAS**

Briarwood House, Preston Street, Bradford West Yorkshire BD7 1LU Tel: (0274) 306018

TV LINE OUTPUT TRANSFORMERS (ALL NEW AND FULLY GUARANTEED)

(Prices include VAT at 15%)

Discount to Trade Post and Packing 85p

RANK BUSH MURPHY Z146 A640 dual std mono 9.48 Bush A792, A793 single std mono 9.48 A774 single std mono 9.48 A816 solid state mono 10.43 Z712 T16a T16b mono portable 10.43 A823 A823b A823av colour 11.98 Z179 Z722 series colour 18.06 Z718 18" series 24.57 T20a T22 series colour 16.00	PYE 169 173 569 573 769 series 9.26 RV293B 368 series 9.20 691 692 693 697 series colour Two types see below Wired in version 21.41 Printed circuit version 15.26 713 715 570 series colour 12.32 731 735 737 741 colour 10.10 725 colour 10.00
DECCA	FERGUSON HMV MARCONI ULTRA THORN 950 mk2 1400 mono 8.50 1500 20" 1500 24" 1580 mono 8.50 1612 1613 1712 mono 11.85 1600 1691 mono 11.85 1600 1615 series mono 14.64 3000 3500 EHT or SCAN 8.50 8000 8000a series colour 12.14 9000 series colour 12.14 9000 series colour 12.14 1600
G.E.C 2000 to 2064 dual std mono 9.50 2047 to 2105 3112 to 3135 9.50 "GAIETY" FINELINE 9.50 2114 portable mono 9.50 3133 3135 M1501H portable mono 9.50 DUAL STD hybrid colour 11.59	9800 series colour 23.85 TELPRO all models 10.00 TANDBURG CTV 2-2 colour 10.00 NORDMENDE solid state 10.00 TELEFUNKEN 637 647 10.00 ZANNUSI 10.71
SINGLE STD hybrid colour 11.59	WINDINGS
SINGLE STD hybrid colour 11.59 SINGLE STD solid state 90° or 110° 10.00 INDESIT 20EGB 24EGB mono 9.90	WIRED TO TAG PANELS Post & Packing 40p RANK BUSH MURPHY
SINGLE STD hybrid colour SINGLE STD solid state 90° or 110° 10.00 INDESIT 20EGB 24EGB mono 9.90 PHILIPS 170 series dual std mono 210 300 series mono 320 series solid state mono 10.00 G6 single std colour 19.88 G8 series colour 10.35	WIRED TO TAG PANELS Post & Packing 40p
SINGLE STD hybrid colour SINGLE STD hybrid colour 11.59	WIRED TO TAG PANELS Post & Packing 40p RANK BUSH MURPHY Colour hybrid quadrupler type 5.60 T20a T22 Z719 Z722 Pry & Sec 6.83 Z718 series primary 5.60 Z718 series EHT overwind 7.20
SINGLE STD hybrid colour SINGLE STD hybrid colour SINGLE STD solid state 90° or 110° 10.00	Post & Packing 40p RANK BUSH MURPHY Colour hybrid quadrupler type 5.60 T20a T22 Z719 Z722 Pry & Sec6.83 Z718 series primary 5.60 Z718 series EHT overwind 7.20 PHILIPS G6 eht overwind 7.20 G6 primary 4.60 KORTING hybrid series 7.60

Contact your nearest depot for service by return.
Callers welcome. Please phone before calling.
If the Transformer you require is not listed please phone.

Tidman Mail Order Ltd., 236 Sandycombe Road, Richmond, Surrey. Approx 1 mile from Kew Bridge.

Phone: 01-948 3702

Mon-Fri 9 am to 12.30 pm. 1.30 to 4.30 pm. Sat 10 am to 12 pm. Hamond Components (Midland) Ltd., 416, Moseley Road, Birmingham B12 9AX. Phone: 021-440 6144.

> Mon-Fri 9 am to 1 pm. 2 pm to 5.30 pm.





Tenrec Electronic Engineers Ltd 502 Bearwood Road Warley, West Midlands 021 429 8150

Thorn 8000/8500 CTV's

Full working order from £65 + p.&p.

LCD Watches

from £5.85 + £1 p.&p.

SAE for Complete List.

*A31-410, 12" Mono Tube New, Special Price for Current A38-160W, 15" "Television" Feature; £19. P&P-£2.

Plenty of used colour panels working. S.A.E. for list. 50p p. & p.

Trade enquiries welcome
(All prices include VAT)

(T.I.)

GELTEL

22" G8 £45 26" 3500 £25 22" 3500 £45 20" GEC £20

ALL PLUS VAT @ 15%

Thorn 3000 Panels all at £5 Spares available for all models

WARNERS MILL, SOUTH ST., BRAINTREE, ESSEX (0376) 43685 UNIT 5A, KEMPS SHIPYARD, QUAYSIDE ROAD, BITTERNE, SOUTHAMPTON 0703 331899

MANOR SUPPLIES

PAL COLOUR BAR GENERATOR

plus CROSS HATCH KIT (Mk. 4)



- ★ Output at UHF, applied to receiver aerial socket.
- ★ In addition to colour bars R-Y, B-Y etc.
- ★ Cross-hatch, grey scale, peak white and black level.
- ★ Push button controls, battery or mains operated.
- ★ Simple design, only five i.c.s. on colour bar P.C.B.

PRICE OF MK4 COLOUR BAR & CROSS HATCH KIT £40.25 P&P £1.20. DE-LUXE CASE £5.95. ALUMINIUM CASE £3.30, P&P £1.20, BATT HOLDERS £1.70 P&P 85p, ALTERNATIVE STAB. MAINS SUPPLY KIT £5.55 (Combined P&P £1.80).

ALSO THE MK3 COLOUR BAR GENERATOR KIT FOR ADDITION TO MANOR SUPPLIES CROSS HATCH UNITS. £28.75 + £1.60 p.p. CASE EXTRA £2.00. BATT. HOLDERS £1.70.

- ** Kits include drilled P.C. board, with full circuit data, assembly and setting up instructions.
- ** All special parts such as coils and modulator supplied complete and tested, ready for use.
- ** Designed to professional standards.
- ★★ Demonstration models at 172 West End Lane, NW6.
- ** Every kit fully guaranteed. Technical back-up service.

MK 4 DE LUXE (BATTERY) BUILT & TESTED £66.70 + £1.80 P & P. MK 4 DE LUXE (MAINS) BUILT & TESTED £80.50 + £1.80 P & P. VHF MODULATOR (CHI to 4) FOR OVERSEAS £4.60. EASILY ADAPTED FOR VIDEO OUTPUT & C.C.T.V.


(ALL PRICES INCLUDE 15% VAT)

MANOR SUPPLIES TELETEXT KIT (MK2)

(INCORPORATING MULLARD DECODER 6101VML)

BACKED BY YEARS OF EXPERIENCE

INFRA RED REMOTE CONTROL





- * EXTERNAL UNIT, PLUGS INTO AE SOCKET OF TV RECEIVER.

 LATER SPEC (DOUBLE HEIGHT, BACK GROUND COLOUR ETC).

 INFRA-RED REMOTE CONTROL (MULLARD 5000 SYSTEM) STATION SELECTION, TEXT, MIX, TIME, DOUBLE HEIGHT, HOLD, CLOCK, REVEAL RESET ETC, ETC.

 INCLUDES COMPLETE & TESTED 6 101 VML (MULLARD) DECODER, SAW FILTER IF PANEL & 32 BUTTON REMOTE CONTROL HANDSET.

 SUITABLE FOR BBC DEAF SUB-TITLE TRANSMISSIONS-REMODULATES PICTURE.

 CONVERTS ANY UHF RECEIVER TO STATION SELECTION REMOTE CONTROL AND TELETEXT. (SIMPLIFIED KIT AVAILABLE FOR REMOTE CONTROL ONLY).

 FACILITIES FOR VIDEO OUTPUT, MONITORS, CCTY ETC.

 AUDIO OUTLET FOR EXTERNAL HI-FI AMPLIFIER.

 EVERT KIT EASY TO ASSEMBLE & FULLY GUARANTEED. TECH. BACK-UP SERVICE

 DE-LUXE CASE MEASUREMENTS APPROX. 154 × 104 × 34.

 WORKING MODEL AT 172 WEST END LANE. N.W.6.

 FURTHER DETAILS ON REOUEST

FURTHER DETAILS ON REQUEST ALSO, MANOR SUPPLIES TELETEXT MK I KIT (TEXAS) NOW WITH REMOTE CONTROL PRICE £181.70 P/P £2.80.

TELETEXT & TELEVISION SPARES

"TELEVISION" NEW COLOUR PROJECT PARTS AVAILABLE (PHONE OR SEND FOR LIST). FULL TECHNICAL ADVICE & PANEL TEST SERVICE FOR OUR CUSTOMERS, BACKED BY YEARS OF EXPERIENCE ON PREVIOUS MAGAZINE TV PROJECTS. "TELEVISION" NEW MONITOR PARTS AVAILABLE. "TELEVISION" MONO PORTABLE RECEIVER PARTS AVAILABLE. WORKING MODEL & PANEL TEST SERVICE. NEW CTV SIGNALS BOARD PARTS NOW AVAILABLE. SPECIAL OFFER TEXAS XMII TELETEXT MODULE NEW & TESTED, LIMITED QUANTITY AT HALF PRICE £69.00 p.p. £1.60. "TELEVISION" COLOUR RECEIVER (LARGE SCREEN) PROJECT ALL PARTS AVAILABLE. SEND OR PHONE FOR LIST. WORKING MODEL ON SHOW WITH TELETEXT. (PANEL TEST SERVICE AVAILABLE).

NEW SAW FILTER IF AMPLIFIER PLUS TUNER COMPLETE AND

ALL PARTS AVAILABLE. SEND OR PHONE FOR LIST. WORKING MODEL ON SHOW WITH TELETEXT. (PANEL TEST SERVICE AVAILABLE).

NEW SAW FILTER IF AMPLIFIER PLUS TUNER COMPLETE AND TESTED FOR T.V. SOUND & VISION £32.80 p.p. £1.20.

TELETEXT 5V STABILISED MAINS POWER SUPPLY (FOR TEXAS OR MULLARD DECODERS) £6.70 p.p. £1.00.

TELETEXT 23 BUTTON DE-LUXE HANDSET WITH 5 YDS. CABLE £11.30 p.p. £1.20. XMII INTERFACE PANEL (THORN) £2.10 p.p. 75p. CROSS HATCH UNIT KIT, AERIAL INPUT TYPE, INCL. T.V. SYNC AND UHF MODULATOR. BATTERY OPERATED. ALSO GIVES PEAK WHITE & BLACK LEVELS. CAN BE USED FOR ANY SET £12.65 p.p. 60p. (ALUM CASE £2.60 p.p. 80p.)

ADDITIONAL GREY SCALE KIT £3.35 p.p. 45p. UHF SIGNAL STRENGTH METER KIT £20.00 (VHF VERSION £21.60). ALUM CASE £2.00 DE LUXE CASE £5.95 p.p. £1.80.

CRT TESTER & REACTIVATOR PROJECT KIT FOR COLOUR & MONO £28.00 p.p. £2.00.

BUSH Z718 BC6100 SERIES IF PANEL £5.75 p.p. 90p.

BUSH A816 IF PANEL (SURPLUS) £1.90 p.p. 90p.

BUSH A816 IF PANEL (SURPLUS) £1.90 p.p. £1.40.

DECCA "GYPSY" IF + TUNER £14.38 p.p. £1.60.

GEC 2110 DECODER, IF, RGB PANELS (EX RENTAL) £5.75 EACH p.p. £1.00.

GEC 21010 SERIES TIMEBASE PANEL £1.15 p.p. £1.00.

GEC 2010 SERIES TIMEBASE PANEL £1.15 p.p. £1.30.

THORN 3000 VID, IF, DEC, Ex Rental £2.88 p.p. £1.55.

PYE 697 Frame T.B. ex Rental £2.88 p.p. 90p.

PYE 697 Line T.B. P.C.B. type salvaged £4.80 p.p. £1.30.

THORN 3000 VID, IF, DEC, Ex Rental £5.75 each p.p. £1.30.

THORN 3000 VID, IF, DEC, Ex Rental £5.75 each p.p. £1.30.

THORN 3000 VID, IF, DEC, Ex Rental £5.75 each p.p. £1.30.

THORN 8000/8500 FRAME T.B. PANELS Salvaged £5.52 p.p. £1.60.

THORN 9000 LINE T.B. (incl. LOPT etc.), SALV., SPARES £8.62 p.p. £1.60.

THORN 9000 IF/DECODER PANELS Salvaged £8.90 p.p. £1.60.

THORN 9000 IF/DECODER PANELS SAlvaged £8.90 p.p. £1.60.

THORN 8000/8500 FOWER/SALV. SPARES £8.62 p.p. £1.60.

THORN 9000 LINE T.B. (incl. LOPT etc.), SALV., SPARES £8.62 p.p. £1.60.

THORN 9000 IF/DECODER PANELS Salvaged £8.90 p.p. £1.60.

PHILIPS 210, 300 Series Frame T.B. Panels £1.15 p.p. 80p.

PHILIPS G6 Single standard convergence panels £2.90 p.p. £1.30.

PHILIPS G6 Single standard convergence panels £2.90 p.p. £1.20.

G8 IF Panels for small spares £1.75 p.p. 95p.

G8 Decoder panels salvaged £4.25. Decoder panels for spares £2.00 p.p. £1.35.

VARICAP, U321, ELC 1043/06 £7.82, ELC 1043/05 £6.35 p.p. 60p;

G.I. type (equiv. 1043/05) £4.00 p.p. 60p. Control units, 3PSN £1.40, 4PSN £1.75, PSN £2.00, 6PSN £2.10, Special Offer 6PSN £1.15 p.p. 50p.

BUSH "Touch Tune" and Varicap Control Unit £5.75 p.p. 85p.

VARICAP VHF MULLARD ELC 1042 £7.95 p.p. 60p.

UHF/625 Tuners, many different types in stock. UHF tuners transisted. incl. s/m drive, £3.28. Mullard 4 position push button £4.80 p.p. £1.30.

TRANSISTORISED 625 IF for T.V., sound, tested. £7.82 p.p. 95p.

MULLARD EP9000 Audio Unit incl. LP1162 Module £4.38 p.p. 85p.

LINE OUTPUT TRANSFORMERS. New guar. p.p. £1.25.

BUSH 145 to 186SS series £8.80
BUSH, MURPHY A816 series £9.80
DECCA 20/24, 1700, 2000, 2401, £8,50
FERG., HMV, MARCONI, ULTRA
850 to 1580£6.80
GEC 2000, 2047 series, etc£8.50
INDESIT 20/24EGB£8.50
ITT/KB VC1 200, 300£8.50
MURPHY 1910 to 2417 series £8.50
PHILIPS 19TG 170, 210, 300 £8.50
PYE, INVICTA, EKCO, FERR.
368, 169, 569, 769 series £8,50
. , ,
SPECIAL OFFER
GEC 2114J/FINELINE
PYE 40, 67£5.50
THORN 1590/1591 65.50

R.B.M. A823	£5.60
R.B.M. Z179	
DECCA Bradford (state Model No.) i	10.13
DECCA 80, 100	£9.50
GEC 2028	£7.82
GEC 2040	EII.30
GEC 2110 Series	
ITT CVC 5 to 9	21.013
ITT CVC 30 Series	21,013
PYE 691-697 (BOBBINS)	£7.60
PYE 713-715	
PHILIPS G8, G9	E10.15
PHILIPS 570	
THORN 3000/3500 SCAN, EHT	
THORN 8000/8500	
THORN 9000	

COLOUR LOPTS p.p. £1.30

THORN 1590/1591 £5.50
KB VC ELEVEN (003) £3.25
OTHERS AVAILABLE OTHERS AVAILABLE, PRICES ON REQUEST. ALSO F.OPTS.

THORN 950 3 Stick Tray £1.15 p.p. 55p. Most others available. **THORN** 3000/3500, 8000, 8500, MAINS TRANSF. £10.15 p.p. £1.80
6-3V CRT Boost Transformers £5.00, Auto Type £3.20, p.p. £1.20.

CALLERS WELCOME AT SHOP PREMISES Telephone 01-794 8751/7346 THOUSANDS OF ADDITIONAL ITEMS AVAILABLE, ENOUIRIES INVITED LARGE SELECTION TESTED COLOUR PANELS POPULAR MODELS


MANOR SUPPLIES 172 WEST END LANE, LONDON, N.W.6.

NEAR: W. Hampstead Tube Stn. (Jubilee) Buses 28, 159 pass door W. Hampstead British Rail Stns. (Richmond, Broad St.) (St. Pancras, Bedford) W. Hampstead (Brit. Rail) access from all over Greater London.

Mail Order: 64 GOLDERS MANOR ORIVE, LONDON N.W.11.

ALL PRICES INCLUDE VAT AT 15%

					_	
TRAMSISTORS, ETC. Type	0.16 BC209* 0.3 0.22 BC211* 0.1 0.24 BC212* 0.1 0.25 BC212* 0.1 0.26 BC212* 0.1 0.27 BC212* 0.1 0.29 BC213* 0.1 0.30 BC238* 0.2 0.20 BC238* 0.2 0.21 BC238* 0.2 0.22 BC238* 0.2 0.30 BC261* 0.2 0.21 BC238* 0.2 0.30 BC261* 0.2 0.30 BC261* 0.2 0.31 BC261* 0.2 0.32 BC262* 0.2 0.34 BC262* 0.2 0.35 BC261* 0.2 0.36 BC262* 0.2 0.37 BC268* 0.2 0.38 BC268* 0.2 0.39 BC268* 0.2 0.39 BC269* 0.3 0.38 BC268* 0.2 0.39 BC269* 0.3 0.38 BC269* 0.	8 86377 0.29 9 86394 0.39 9 86440 0.52 7 86441 0.59 7 86461 0.78 7 86477 0.29 8 8 8 6 6 6 8 8 6 6 6 6 8 8 6 6 6 8 8 6 6 8 8 6 6 8 8 6 8 8 6 8 8 6 8 8 6 8 8 6 8 8 6 8 8 6 8 8 6 8 8 8 8 6 8	80234 0.68 80235 0.63 80236 0.63 80237 0.68 80238 0.68 80238 0.68 80238 0.68 80238 0.68 80238 0.68 80238 0.68 80238 0.68 80238 0.68 80238 0.68 80238 0.68 80238 0.68 80232 0.70 80435 0.70 80435 0.70 80435 0.70 80437 0.74 80438 0.76 80539 0.88 80539 0.88 80559 0.88 80559 0.88 80559 0.88 80559 0.88 80559 0.88 80589 0.86 80718 1.56 80720 2.29 80738 1.56 80720 0.63 87115 0.48 87115 0.48 87115 0.48 87117 0.56 87120 0.57 87160 0.20 87179 0.78 87160 0.20 87179 0.78 87160 0.20 87179 0.38 87179 0.48 87163 0.68 87179 0.58 87160 0.20 87179 0.38 87179 0.48 87160 0.50 87179 0.50 87179 0.50 87179 0.50 87179 0.50 87179 0.50 87179 0.50 87179 0.50 87179 0.50 87179 0.50 87179 0.50 87179 0.50 87179 0.50 87179 0.50 87179 0.50 87179 0.50 87179 0.50 87179 0.50	Fig. Price (E) SF222 SF224 S	Price (C)	Type
BRC1330 0.93 SN7601 CA810QM 2.44 SN7601 CA3005 1.85 SN7601 CA3012 1.45 SN7602 CA3014 2.23 SN7602	Price (2) Price (2) Price (2) Price (2) Price (2) Price (2) Price (3) TBA240A 3.9 TBA396 2.4 TBA396 2.4 TBA396 2.4 TBA396 2.4 TBA300 2.2 TBA510° 2.2 TBA510° 2.2 TBA510° 2.2 TBA510° 2.2 TBA530P 2.2 TBA530P 2.3 TBA550° 3.1 TBA550° 3.1 TBA550° 3.1 TBA560° 3.2 TBA50° 3.3 TBA720A 3.3 TCA270A 3.5 TCA270A 3.5 TCA270A 3.5 TCA270A 3.5 TCA260A 4.1 TCA750 4.1 TCA750 3.2 TCA750 3.3 TCA640 4.1 TCA750 3.3 TCA640 4.1 TCA750 3.3 TCA640 4.1 TCA750 3.3 TCA640 3.3 TCA640 3.3 TCA640 3.3 TCA640 3.3 TCA640 3.3 TDA1034 3.9 T	7 DIODES 8 7 Type 7 Price (£) 77 AA113 0.17 8 AA119 0.21 0 AA129 0.28 0 AA143 0.18 4 AA730 0.28 1 AA213 0.42 1 AA213 0.42 1 AA213 0.42 1 AA215 0.35 8 BA100 0.24 4 A7102 3.85 8 BA100 0.24 3 BA100 0.29 8 BA110 0.80 8 BA150 0.17 8 BA156 0.12 8 BA158 0.28 8 BA158 0.28 8 BA158 0.28 8 BA158 0.28 8 BA164 0.10 8 BA158 0.28 8 BA166 0.12 8 BA170 0.10 8 BA182 0.27 8 BA182 0.27 8 BA182 0.27 8 BA183 0.27 8 BA184 0.19 8 BA166 0.10 8 BA216 0.10 8 BA216 0.10 8 BA217 0.10 8 BA218 0.07 8 BA219 0.11 8 BA219 0.10	7/ype Price (c) 8Y114 0.60 8Y1118 1.10 8Y1118 1.10 8Y127 0.21 8Y127 0.21 8Y127 0.21 8Y127 0.21 8Y133 0.35 8Y140 1.40 8Y164 0.76 8Y176 2.80 8Y169 0.83 8Y189 5.30 8Y189 5.30 8Y189 0.26 8Y238 0.25 8Y23	VA1108/09/10/ 11/12 all 0.24 VA8850	VALVES Type Price (c) DY86/87 0.75 ECC81 0.78 ECC82 0.95 ECC82 0.95 ECC83 0.78 ECH81 0.83 ECH81 0.82 EF80 0.80 EF80 0.80 EF183 0.75 EF184 0.75 EF184 0.75 EF184 0.75 EF90 0.94 EL34 3.08 EV51 1.20 EV86/87 0.87 EV51 0.94	RESISTORS Carbon Film (6%) 10 of one Es value 50pc 100pc 500pc 10 pcs of any value: 10 pcs o
10nF 1000V DC 22p 4	10nF 500V AC 30p 3k 15nF 300V AC 30p 3k 22nF 300V AC 32p 8k 100nF 1000V DC 48p 470nF 1000V DC 60p	/ 1.5nF 20p / 10, 22, 47, 82, 100, 120, 150, 180, 200, 220pF 30p	10kV 1nF	67p POTEN 5, 7, 10 200, 500	ERGENCE ITIOMETERS , 15, 20, 50, 100, 0Ω 138p each	EAST CORNWALL COMPONENTS WEM, SHROPSHIRE SY4 5PQ. TEL: WEM (0939) 33680. TELEX: 35544. OFFICE OPEN: 11.00 AM-3.00 PM MON-FRI AND, 7.30 PM-9.00 PM MON-SAT (EXCEPT WED). No callers, please, unless by appointment.



TELEVISIOM

EDITOR

John A. Reddihough

ASSISTANT EDITOR

Luke Theodossiou

ART EDITOR

Roy Palmer

ADVERTISEMENT MANAGER

Roy Smith 01-261 6671

CLASSIFIED ADVERTISEMENTS

Colin R. Brown 01-261 5762

COVER PHOTO

Our cover photo this month shows the Mullard SAA5040 i.c. before encapsulation. This MOS device provides teletext data acquisition and control, and is in production at the Mullard Southampton semiconductor plant.

State of the Market

Opinions are divided as to whether the worst of the economic recession in the UK is over and the extent, if any, of the recovery we can expect during the coming months. That may be so overall, but within our own industry it's possible to see things a little more clearly. The extraordinary thing is that trade at the retail level has kept up remarkably well. TV sets are things that people just have to have nowadays it seems. The total UK colour TV receiver market has remained steady at just under two million a year over the past two-three years. Deliveries of small-screen (14 and 16in.) CTV sets have risen from 175,000 in 1978 to 470,000 last year, while at the same time the replacement set share of the large-screen (18in. upwards) market rose from 30% to 64%. These figures suggest that a lot of small-screen second sets are being bought, and that the replacement cycle for sets sold during the famed 1972-3 boom is now peaking. It also suggests that the days of hybrid sets are now numbered, and leads one to wonder what sort of life expectancy their cooler solid-state successors will have.

On top of this reasonably healthy CTV market we've had something of a VCR boom—with the UK taking a European lead. Various figures have been quoted (it's never possible to be precise, since delivery figures are known but stock levels keep varying). It seems however that around 400,000 VCRs were sold/rented in the UK last year, representing over 30% of European disposals. This was a huge year-on-year increase, with a coverage now of some 3% of homes in the UK. There's still a substantial market potential here, and the message would seem to be to jump in while public interest is on the increase. Further sales potential exists in the imminent introduction of video discs.

The retail market is healthy then: what about the setmaking side? What's left of it doesn't seem to be doing too badly either. Thorn are understood to be producing sets at maximum capacity – the firm's always impeccable timing saw them with the advanced, simple to produce TX9 and TX10 chassis at just the right time (the far more cumbersome 9000/9600 series has now been finally phased out). Thorn's successes have been recognised with a 1981 Queen's Award for Technological Achievement for the TX colour television range, which has given Thorn a much increased share of the home market and has also been successful in export markets (with orders from Hong Kong, China, Scandinavia, Italy, Portugal, Nigeria, Zambia, Ireland and New Zealand to date).

Apart from Thorn, the Japanese firms active in the UK appear to be happily building up their set making capacity. Mitsubishi are looking for a site to increase production now that their Haddington plant is working at maximum capacity; Panasonic are to double their output in S. Wales; and Toshiba have restarted production at Ernesettle. One striking example of confidence is a newcomer to the UK's CTV market, and a home grown one at that – some advance details of Fidelity's interesting colour portable are given overpage.

The field in which most of us would like to see greater success is teletext. Here is one development in which the UK leads but has been unable so far to reap the commercial benefits. It seems that the public are unwilling to put their hands in their pockets and pay the extra required for sets incorporating a teletext decoder. This could change now that the price differential is decreasing sharply. In 1978 you'd have had to pay over twice as much for a set with full remote control and teletext as for a basic colour set (about £625 and £300 respectively). This price differential of around £325 is expected to fall to about £130 this year (£40 for the remote control facilities, £90 for the teletext decoder). Will the market take off now that the price barrier has been so significantly reduced?

Thorn's Commercial Director David Hewitt has put forward the interesting view that to achieve greater success teletext must become integral with the entertainment offered by the broadcasting authorities, rather than being simply a news and information service. He backs this up with the argument that there will be increasing demand for TV screen time, with four channels to choose from plus breakfast TV, discs, cassettes, games and so on. Teletext, he comments, must compete with these other demands for screen time. It's an interesting point, though we can't help but feel that news and information are basically what teletext is for.

Success with teletext would certainly mitigate for the fact that the UK's TV industry has lost out so far in the video field. The latter point is brought home to us whenever we try to get basic information on developments in this field — on VCRs, cameras or whatever. We find that we have to puzzle over poorly translated information, there being no home grown reference sources of the sort we've been used to in the past. What a life: from the commercial secrecy of EMI, Hayes in the early thirties to the inscrutable orientals of the eighties!

Teletopics

THORN BOOST FOR TELETEXT

Thorn have introduced a new range of models (37003, 3795 and 3796, with 20, 22 and 26in. tubes respectively) equipped for teletext reception. The sets use the basic TX9 and TX10 chassis, with remote control and a teletext decoder added. Thorn point out that, unlike their earlier teletext sets, the TX series chassis were designed with teletext in mind at the outset. The remote control and decoder use purpose-designed Mullard i.c.s, the net result being an efficient, cost-effective teletext system.

Introducing the new models, Thorn's Deputy Director of Engineering Doug Topping contrasted the present streamlined system with the dealer teletext demonstration Thorn had provided only some four years previously, when a 19in. rack behind a curtain had been required to house the necessary electronics! The arrangement used in the new sets allows extremely simple interfacing between the teletext decoder and the main chassis - in fact all that's required when adding teletext to a fully equipped remote control receiver is some plug and socket connections. A noteworthy technical feature is the extremely fast blanking, which enables the text to be inserted into the picture precisely when the mixed picture/text mode is selected. The interface panel also contains a simple audio bleep circuit, intended to give greater confidence when entering a long series of numbers, e.g. those required for the alarm page.

Since the rise and fall times of the teletext video signal are determined by the decoder's character generator and are not restricted by the transmitted signal bandwidth, the text display can be crisper than an off-air picture. To make the most of this, the large-screen TX10 chassis uses class AB video output circuits.

At the same time, Thorn introduced three accessories and a 25W hi-fi speaker/amplifier (Model 3739-7) for use with the TX10 chassis. The fact that the TX10 chassis employs a mains-isolated power supply means that video and audio signals can be fed in and out simply and safely. Hence the accessories. The TA110 extracts the audio signal for feeding, via a two-pin DIN socket, to an external speaker: it has a three-position switch for speaker selection and a jack plug socket for headphones or a hearing aid. The TA120 extracts the audio signal for feeding, via a five-pin DIN socket, a hi-fi system or the 3739-7 speaker/amplifier. The TA124 incorporates high-performance buffer amplifiers for video/audio input/output interfacing, the video connections being via coaxial sockets and the audio connections via a five-pin DIN socket.

To enable the 3739-7 speaker/amplifier unit to be positioned close to the TV set without affecting the colour purity, the loudspeaker drive unit employs a specially selected low leakage field magnet. The sound level remains under the control of the receiver's remote control system, the mains power also being controlled by the TV set. Muting is used to prevent objectionable plops and thumps when changing channels.

SALES/RENTAL FIGURES

TV rental has predominated for many years in the UK. There's been a fair amount of change however in recent years. The following figures were provided by Thorn's, market analyst Nigel Schofield. Up to 1973, rental

accounted for 75% of the market. 1975 saw a substantial decline, with rental falling below 50%. Various unusual circumstances played a part that year however, in particular the urge to beat the budget when an advance warning of a major tax increase was given. During 1976-7 the rental share of the market stabilised at just over 60%. After 1977, there was considerable growth in cash business, the rental share of the market falling to 51% in 1980. A factor here however has been the increased share of the market taken by small-screen sets. Rental still accounts for 61% of large-screen set deliveries.

FIDELITY ENTER CTV MARKET

Fidelity Radio have announced a 14in. colour portable which will be produced at their London factory. The new set, Model CTV14R, is expected to sell at around £200, including infra-red remote control for switching off and stepping through six preset channels. Use of the latest technology has enabled an extremely compact single board (plus c.r.t. base board) layout to be achieved, with low power consumption. The set can be powered from a standard car battery by fitting an adaptor. Fidelity report that advance orders for 25,000 sets have already been received.

The CTV14R joins the company's FTV12 and TVR120 12in. monochrome portables. We hope to give technical details of these sets in a later issue.

At the same time Fidelity unveiled a revolutionary new radio which will recharge an ordinary PP9 type battery up to four times. Recharging takes place whenever the set is plugged into the mains supply, whether or not it's switched on. With the high price of batteries, a substantial saving is possible – Fidelity estimate this at around £18 over a five year period.

TOSHIBA RESTART UK TV PRODUCTION

Following the closure of the joint Rank-Toshiba TV setmaking operation, Toshiba have set up a new company, Toshiba Consumer Products (UK) Ltd., and have restarted TV manufacture at the Ernesettle, Plymouth plant. The aim is to produce around 100,000 sets in the first year, the majority being destined for the UK market. Managing director Geoffrey Deith commented "we shall be making a proven product range on the world's most advanced colour television production line, manned by a fully-experienced workforce." Toshiba have achieved single union representation in the plant, and have set up an elected advisory board which will have access to full information about the company's operations. The purpose of the board will be to advise management on all matters affecting the running of the company.

GEC INTRODUCE VCR

GEC have introduced a VCR, Model V4000H, using the VHS format and based on the Hitachi 8000 series machine. The anticipated retail price is around £499, and features include microprocessor control, quartz locked direct drive motors, cord remote control, three hours' playing time, programming up to ten days in advance, twelve hour digital clock with fluorescent blue display, built-in test signal generator for accurate playback tuning, visual search at five times normal speed, both forwards and backwards, still frame and frame advance, and protection against humidity and tape damage by means of built-in sensors.

LOW-LIGHT TV ADAPTOR

Mullard Ltd. have introduced an add-on image intensifier which can be used to convert any standard closed-circuit

TV camera using a C-mount lens and $\frac{2}{3}$ in. tube into a low-light level unit. Conversion is simply a matter of removing the existing lens and fitting the module in its place, the lens then being screwed on to the end of the module. The device can cope with car headlights, flashlights, etc. and has a gain of 70,000, being effective down to below starlight levels of illumination. It consists of a Mullard XX1500 image intensifier housed in a container along with a relay lens. The add-on unit plus camera would cost around £3,000, which is considerably less than a standard low-light level camera.

GRUNDIG-PHILIPS VCR SYSTEM

Grundig and Philips are both expressing optimism over the future of their joint V2000 VCR system – and backing this with further investment. The points being made are that the V2000 is a "second generation video recorder", with inherent potential for technical development, and that the European VCR market is rapidly increasing. Philips comment that European VCR sales are expected to reach 4.35 million by 1984 – and they are committed, with their partners, to taking a 50% share of that market. Philips are converting their Krefeld, West German TV factory to VCR production, giving the company a production capacity of well over a million machines a year, while production at the £75m Vienna plant is now getting into full swing. Grundig have announced that the production level at their Nuremburg plant is being increased.

At this year's trade shows Grundig will be showing a new machine called the 2×4 Super – supplies are expected to become available in September. The new machine has a very different look from Grundig's two previous V2000 system VCRs, being more compact and having a letterboxstyle slot for cassette insertion. In addition to the standard record and playback facilities, the 2 × 4 Super will offer the following features: seven times normal speed picture search; five times normal speed reverse picture search; one third speed slow motion; freeze frame; timer can be set to record up to five programmes 99 days in advance; LED display of main function; optional infra-red remote control. A major advantage is that the memory is maintained when cassettes are changed or the recorder is used to play back another cassette between the timer being programmed and the start time being reached. Also, when a cassette is inserted the digital display shows its total hourly length and the time already recorded or, at the touch of a button, the time remaining.

Pye will also be showing at their trade show a machine, Model 20VR20, using the V2000 system.

GEC's 30AX CHASSIS

We've been taking a look recently at the circuitry used in the GEC 30AX chassis, which is produced at the joint GEC-Hitachi plant at Hirwaun, S. Wales. The front end is similar to the GEC-Hitachi 90° chassis, with the same interesting tuner (with its dual-gate MOSFET r.f. amplifier), SAWF and HA11215 i.f. i.c., but much of the rest of the chassis is quite different. For a start, there's a switch-mode power supply of the self-oscillating chopper variety, the chopper transformer providing mains isolation. Some extra circuitry in this area shuts down the power supply when the remote control system gives the stand-by command. Then there's the need for an EW raster correction diode modulator with the 110° 30 AX tube. The same HA11235 sync separator plus line and field oscillator i.c. is used, but this time with a discrete component field driver/output circuit. The RGB output stages, again mounted on the tube base panel, are similar, but the decoder chip on the signals

panel is a $\mu PC1365C$. The over-voltage trip thyristor puts a short-circuit across the h.t. line, with the result that the switch-mode power supply shuts down. The infra-red remote control system uses ITT i.c.s, with a Texas i.c. employed for channel selection.

WORLD VCR MARKET

According to Mackintosh Consultants, VCR deliveries to the main world markets in 1980 were as follows: W. Europe 1,300,000; Japan 915,000; US 805,000. Substantial increases in all these markets are expected over the next few years — as our report in the March issue pointed out, planned Japanese VCR production for 1981 is around seven million units.

NAB CONVENTION

At the recent Las Vegas National Association of Broadcasters annual convention RCA unveiled the first broadcast quality combined TV camera/VCR unit – named Hawkeye. It's been jointly developed with Matsushita and represents a major step in electronic news gathering, giving the operator far greater flexibility. Half inch pickup tubes and half inch tape are used, and the quality is said to be superior to that provided by the $\frac{3}{4}$ in. tape systems at present generally used for ENG purposes.

Also unveiled was the new Marconi Mk. IXB camera, an advanced variant of the Mk. IX fully automatic colour camera. It's an all electronic system with no motorised parts, a purpose-designed microprocessor controlling the automatic registration sequence of each channel.

STATION OPENINGS

The following relay transmitters are now in operation:

Amlwch (Anglesey) BBC Wales ch. 22, HTV Wales ch. 25, BBC-2 ch. 28, Welsh fourth programme ch. 32.

Cemaes (Anglesey) BBC Wales ch. 40, HTV Wales ch. 43, BBC-2 ch. 46, Welsh fourth programme ch. 50.

Kerry (Powys) BBC Wales ch. 21, HTV Wales ch. 24, BBC-2 ch. 27, Welsh fourth programme ch. 31.

Lea Bridge (N. London) Thames/London Weekend Television ch. 39, BBC-1 ch. 55, TV4 ch. 59, BBC-2 ch. 62. A wideband or group E aerial is required.

The above transmissions are all vertically polarised.

MATSUSHITA'S MINITV

Matsushita (National Panasonic) is planning to start production of a miniature monochrome TV set with a $1\frac{1}{2}$ in. c.r.t. A detachable hood with \times 1·3 magnifying lens gives around 70 per cent enlargement of the screen. The set will be called the Solo, Model TR1010P, and will sell in the USA at around \$200. Approximate measurements are $1\frac{3}{4} \times 3\frac{3}{4} \times 6\frac{1}{4}$ in., and the set will operate from the mains, dry cells, nickel-cadmium rechargeable batteries or a car battery. For comparison, the planned Sinclair pocket TV (plus v.h.f. radio) measures $1 \times 4 \times 6$ in. and has a 3in. screen.

RETRA'S NEW PRESS OFFICER

Charles Ward has joined the Radio, Electrical and Television Retailers' Association (RETRA) as press and information officer and editor of the association's magazine RETRA Dealer. He takes over from Pam Calvert, who is now public relations executive with Mains Shop Superstores Ltd., a division of the British American Tobacco Company. Charles is well known in the domestic electrical/electronics field, having spent nine years as news editor of Electrical and Radio Trading.

Letters

Taking up the suggestion in your editorial entitled "Tackling Technology", I'd like to comment as one in a technical liaison department. The problem basically seems to be one of funding – or, if you like, how much the board is prepared to spend on a department which to them, normally being non-technical types, appears to do little to improve the firm's financial position. The old, old story of the accountants' tail wagging the technicians' dog.

Our technical department has three members who, in addition to answering phone queries both idiotic and uninteresting, have other duties to perform – such as writing letters, authenticating spares, checking circuit diagrams, etc. Apart from endeavouring, not always successfully, to keep up with new models – VCRs, hi-fi equipment, portable radios and so on as well as TV sets, also new techniques, and yet another i.c. – we go on courses (when the phone stops ringing) and are expected to be able to diagnose faults on equipment ranging from the latest to that of twenty years ago, some of which we've never seen let alone worked on. We're supposed to be experts you see – or did you say oracles? On top of all this we have to suffer barbs from people like Steve Beeching, who ought to know better.

It all seems to boil down to the problem of correct funding, and in these days of economic depression this is unlikely to happen. In conclusion, I only hope that copies of *Television* are distributed liberally round boardroom tables. *P.A.B.*

Sutton.

I'm in complete agreement with the comments made in your April issue editorial leader — regarding manufacturers' technical liaison with those in the field, or rather lack of it. Yes indeed — including the ever engaged hot line to their technical offices. At least on the mainland various technical seminars are available however. Can you imagine the frustration that some of us servicing outside the Home Counties feel? Here in Northern Ireland, manufacturers' seminars just don't exist. Their products are on sale, but the technical back up is not available. How about a page in Television giving details of the venues of future seminars? Over to you!

E. Boyle, Belfast.

Editorial comment: Seminars are usually run when a new chassis is introduced, and are notified to dealers through the usual channels. If setmakers would care to advise us of forthcoming seminars, we would be happy to publish details.

VIDEOTAPE SWAPS

I got in touch with Dr. Buchanan Jr. of Chattanooga, USA following his letter last August requesting those interested and with VHS recorders to consider swapping tapes on an exchange basis only. Since the US and UK TV standards are totally different, this is not an entirely straightforward business, but as Dr. Buchanan mentioned he has a PAL system VHS recorder and colour camera and is thus able to prepare "optical standards transfers" which can be played back on UK equipment. The results are obviously not as good as would be obtained with direct PAL exchange, but I must say that I've been very pleasantly surprised by the

tapes I've received so far.

Unfortunately, problems have arisen in the form of HM Customs and Excise. A short time after starting my video exchanges I was surprised to receive a parcel containing two VHS tapes accompanied by a large surcharge. On checking, I was told that tapes coming into this country are subject to customs charges which can be up to £4 for each consignment, making such exchanges rather an expensive hobby. There appear to be no restrictions on tapes entering the USA. A spokesman told me that "gifts" would be allowed on an occasional basis only – occasional meaning once or twice a year. This seems ridiculous to say the least, and I'd be interested to hear from anyone else who's had difficulties in this respect.

I'd like to thank Dr. Buchanan for his kindness and consideration since we started exchanging cassettes. With the exception of the customs problem, the exchange has been most enjoyable.


Arthur Milliken, 64, Douglas Bank Drive, Sprinfield, Wigan, Lancs.

THIS IS THE LIFE!

May I say how much I enjoy the magazine, particularly the doings of Les Lawry-Johns, who seems to echo so accurately the feelings of many of us near desperate dealer/engineers throughout the country. I often wonder whether there are any statistics for our profession relating to "suicides whilst the balance of mind was rational". It might be helpful to include articles on some of the more general aspects of servicing - things like "how to loose money and still look happy", "how to convince the customer that six hours' work on his music centre should command nearly the fee for changing a tap washer", "how to run your car for nothing for free and fictitious calls", and so on. A series could be called "how the hell do you make any money out of it", and would doubtless be popular, if only as a help in dispelling the incredulity of HM Inspector of Taxes.

There's a serious aspect to all this however – the trade's "image", certainly this branch of it. The multiples, rental organisations and so on can get round some of the basic problems by refusing unprofitable work, "take it or leave it" price structuring, dealing with only a limited range of models and so on. In addition, frustrating technical problems are not so formidable when they can be dealt with in a workshop employing several engineers - as the buck is passed from one to another, there's a fair chance that someone will have the appropriate magic wand! Alas for us small businesses, there's little recourse. Our customers stand there haggling over their bills (especially the ones with inconsequential occupations, who manage to earn twice what you do). You know the sort – "Daylight robbery. A pound for making a lead for my video?! Don't know what my missus will say when she gets back from Florida! Bloke at the cash'n'carry said they were only a couple of bob but he hadn't got one. My mate down the site would have done it for nothing, but I want to use it tonight having bought it this afternoon . . ."

All this might be going on just as an intermittent fault you've been waiting for all afternoon shows up. Why were you sitting waiting for it, you might ask? Because the bench you reserved for such cases when you built a nice system for in-out-soak test work flow is already occupied by a couple of other nasties, while the rest is full of sets waiting parts, sets waiting acceptance of estimate (while the customer takes three months to make up his mind to buy a



THE VERY LATEST SC110 LOW POWER. FULLY PORTABLE OSCILLOSCOPE.

The new Thandar SC110 represents a break-through in oscilloscope development. The SC110 is LESS THAN TWO INCHES thick and weighs under two pounds, yet retains the standard features and controls of a bench oscilloscope.



1980 GOLD MEDAL winner of the B.R.N.O. EXHIBITION, the largest Trade Fair held in Eastern Europe.

Full Sized Performance

- * 10 mV per division sensitivity 10 MHz bandwidth.
- Full trigger facilities are provided including TV frame, or TV filtering. Runs on 4 to 10V DC via disposable batteries, re-chargeable cells, or AC adaptor.

 Size 255mm × 148mm × 50mm.

Scope £139.00 + £20.85 V.A.T. Carry case £7.70 + £1.16 V.A.T. x 1 Probe £7.00 + £1.05 V.A.T. x 10 Probe £7.70 + £1.16 V.A.T. (AC Adaptor £4.95 + £0.74 V.A.T.) (Overseas purchasers please state voltage.) Re-chargeable cells £7.50 + £1.13 V.A.T.

THANDAR TM354 HAND HELD LCD DIGITAL MULTIMETER THANDAR I MISSA HAND HELD LCD DIGITAL MULTIMETER
The TM354 is a compact 3½ digit hand held multimeter featuring a LARGE
0.5" liquid crystal display, 0.75% basic accuracy and a 2000 HOUR battery
life. The meter provides five functions in fourteen ranges.

* DC voltages 1 IV to 1000V

* AC voltages 1 IV to 500V

* DC current 1 JA to 2 Amps

* Resistance 1 Ω to 2 MΩ

* Diode check



- Diode check

Complete with test prods and vinyl pouch. £39.95 + £5.99 V.A.T.

World-wide post free service. Overseas orders welcome. Please deduct U.K. V.A.T. Mail Order only. Callers by appointment.

Barclaycard/Access orders welcome, Cheque/Bank draft etc., with

order please.
Large S.A.E. for technical leaflet and complete Thandar list.

B. K. ELECTRONICS, Dept. 'T',

37 Whitehouse Meadows, Eastwood, Leigh-on-Sea, Essex SS9 5TY. Tel: (0702) 527572.

TECHNICAL TRAINING IN ELECTRONICS AND **TELECOMMUNICATIONS**

ICS can provide the technical knowledge that is so essential to your success, knowledge that will enable you to take advantage of the many opportunities open to the trained man. You study in your own home, in your own time and at your own pace and if you are studying for an examination ICS guarantee coaching until you are successful. coaching until you are successful

City & Guilds Certificates

Telecommunications Technicians Radio Amateurs **Electrical Installation Work**

Certificate Courses

Colour TV Servicing Electronic Engineering and Maintenance Computer Engineering and Programming Radio, TV, Audio Engineering and Servicing Electrical Engineering, Installation and Contracting

POST OR PHONE TODAY FOR FREE BOOKLET

To: International	Correspondence
Schools	-

School	5
ICC	Dept. 283H Intertext House, London

SW8 4UJ or telephone 622 9911	
Subject of Interest	_
Name	_
Address	

Tel.

Interested in Television Servicing? Try a ZED Pack. Effect Repairs at Minimum Cost.

Z1 300 mixed \(\frac{1}{2}\) and \(\frac{1}{2}\) watt resistors \(\frac{1.95}{2.10}\) Z18 20 Assorted Zeners. \(\frac{1}{2}\) att and 400 mw \(\frac{1}{2}\) 150 mixed 1 and 2 watt resistors \(\frac{1.95}{2.10}\) Z19 12 .125" Til 209 Red Leds \(\frac{1.00}{2.100}\) Z40 100 Miniature Reed Switches amazing value \(\frac{1.95}{2.20}\) Z20 10 Assorted Zeners. \(\frac{1.95}{2.125" Til 209 Red Leds \(\frac{1.00}{2.100}\) Z40 100 Subminiature Reed Switches including: \(\frac{1.00}{2.125" Til 209 Red Leds \(\frac{1.00}{2.100}\) Z41 100 Subminiature Reed Switches including: \(\frac{1.00}{2.125" Til 209 Red Leds \(\frac{1.00}{2.100}\) Z41 20 Miniature Reed Switches including: \(\frac{1.00}{2.125" Til 209 Red Leds \(\frac{1.00}{2.100}\) Z41 20 Miniature Reed Switches including: \(\frac{1.00}{2.125" Til 209 Red Leds \(\frac{1.00}{2.100}\) Z41 20 Miniature Reed Switches including: \(\frac{1.00}{2.125" Til 209 Red Leds \(\frac{1.00}{2.100}\) Z41 20 Miniature Reed Switches including: \(\frac{1.00}{2.125" Til 209 Red Leds \(\frac{1.00}{2.100}\) Z41 20 Miniature Reed Switches including: \(\frac{1.00}{2.125" Til 209 Red Leds \(\frac{1.00}{2.100}\) Z41 20 Miniature Reed Switches including: \(\frac{1.00}{2.125" Til 209 Red Leds \(\frac{1.00}{2.100}\) Z41 20 Miniature Reed Switches including: \(\frac{1.00}{2.125" Til 209 Red Leds \(\frac{1.00}{2.100}\) Z41 20 Miniature Reed Switches including: \(\frac{1.00}{2.125" Til 209 Red Leds \(\frac{1.00}{2.100}\) Z41 20 Miniature Reed Switches including: \(\frac{1.00}{2.125" Til 209 Red Leds \(\frac{1.00}{2.100}\) Z41 20 Miniature Reed Switches including: \(\frac{1.00}{2.125" Til 209 Red Leds \(\frac{1.00}{2.100}\) Z41 20 Miniature Reed Switches including: \(\frac{1.00}{2.125" Til 209 Red Leds	8 for £1.00 es £2.30 itches £4.20 s £1.00 ches £1.00 8) 8 for 60p
Z3 300 mixed capacitors, most types amazing value £3.95 Z20 12.125" Til 209 Red Leds £1.00 Z40 100 Miniature Reed Switches including: Z41 100 Subminiature Reed Switches including: Z41 200 Switches	es £2.30 itches £4.20 s £1.00 ches £1.00 8) 8 for 60p
amazing value £3.95 Z20 10 Assorted switches including: Z41 100 Subminiature Reed Swi	s £1.00 ches £1.00 B) 8 for 60p
	s £1.00 ches £1.00 B) 8 for 60p
Z4 100 mixed electrolytics £2.20 Pushbutton, Slide, Multipole, Z42 20 Miniature Reed Switches	ches £1.00 B) 8 for 60p
Z5 100 mixed Polystyrene Capacitors £2.20 Miniature etc. Fantastic Value £1.20 Z43 12 Subminiature Reed Switch	8) 8 for 60p
Z6 300 mixed Printed Circuit Z21 100 Assorted Silver Mica caps £2.20 Z44 TO3 Mounting kits (BU208	
Components £1.95 Z22 10 Mixed TV convergence Pots £1.00 Z45 TO 220 Mounting kits (TIP33	
Z7 300 mixed Printed Circuit Z23 20 Assorted TV Knobs including: Z46 TO 126 Mounting kits (BD1	
Resistors £1.45 Push Button, Aluminium and	12 for 60p
Z8 100 mixed High Wattage Resistors, Control types £1.20 Z47 Pack of each Mounting kit.	
wirewounds etc. £2.95 Z24 10 Assorted Valve bases All include insulators and w	
Z9 100 mixed Miniature Ceramic and B9A, EHT, etc. £1.00 Z48 3a 100v Diodes (IN 5408 ty	
	8 for £1.00
Z10 25 Assorted Potentiometers £1.50 Z26 20 Assorted Sync Diode Blocks £1.00 Z49 Brushed Aluminium Push B	
Z11 25 Assorted Presets, Skeleton etc £1.00 Z27 12 Assorted IC Sockets £1.00 Knobs, 15mm long × 11	mm Diam.
Z12 20 Assorted VDR's and Z28 20 General Purpose Germanium Fit standard 3½mm square s	
	10 for £1.00
Z13 I lb Mixed Hardware, Nuts, Bolts, Z29 20 Assorted Miniature Tantalum Z50 Chrome finish 10mm × 1 ²	Diam
	10 for £1.00
Z14 100 mixed New and marked Z30 40 Miniature Terry clips, Z51 Aluminium Finish. Standard	d Fitting
transistors, all full spec. includes: ideal for small Tools etc. £1.00 Slider Knobs. (Decca)	10 for £1.00
PBC108, BC148, BF154 BF274, Z31 5 CTV Tube Bases £1.00 Z52 Decca "Bradford" Control	Knobs
BC121L, BC238, BC184L and/or Z32 10 Ey87/DY87 EHT bases £1.00 Black and Chrome, 4" Shaft	8 for £1.00
Lots of similar types ONLY £4.95 Z33 20×PP3 Battery Connectors £1.00 Z53 Tuner P/B Knobs, Black an	nd Chrome.
(7.14A) 200 Transistors as above but	i,
including power types like BD131, Z34 6×Miniature "Press to Make" ITT, THORN, GEC etc.	8 for £1.00
2N3055, AC128, BFY50 etc. £9.95 Switches, Red Knob £1.00 Z54 Spun Aluminium Control K	Inobs (ITT)
Z15 100 Mixed Diodes including: Z35 12 Sub Min S.PC.O. Slide 4" Shaft, suitable for most s	sets
Zener, Power, Bridge, Signal, Switches £1.00 with recessed spindled	8 for £1.00
	12 for £1.00
open.	12 for £1.00
Z16 20 IN 4148 Gen Purpose Diodes £1.00 Z38 4×HP11 Batt Holders Z57 16 Pin DIL TO QUIL I.C.	
Z17 20 IN4003/10D2 £1.00 (2× Flat type) 4 for £1.00 Sockets	10 for £1.00

CAPACITORS

ELECTROLYTIC		ALUM
20 for £1.00	0.15μf 40v	12 for £1.00
10 for £1.00	0.33µf 40v	12 for £1.00
20 for £1.00	0.47µf 40v	12 for £1.00
20 for £1.00	0.68µf 40v	12 for £1.00
10 for £1.00	2.2µf 40v	12 for £1.00
8 for £1.00	3.3µf 16v	12 for £1.00
20 for £1.20	12 of each value	£5.00
20 for £1.50	Pack of 20 Assor	ted,
10 for £1.00		our selection £1.20
8 for £1.00		001 00.000.01. #112.
10 for £1.00		
	20 for £1.00 10 for £1.00 20 for £1.00 20 for £1.00 10 for £1.00 8 for £1.00 20 for £1.20 20 for £1.50 10 for £1.00 8 for £1.00	20 for £1.00

SPECIAL OFFERS 100 Assorted Polyester Canacitors.

£2.00 £2.00

£2.00

"9000" Tripler on Mounting Plate complete "3500" Transductor

"8500" .0022 2000v Line Capacitor
"1590/91" Portable metal boost Diode (W11)

"3500" Focus Assembly with VDR "8500" Focus Assembly, Rotary type

"900/950" 3 stick triplers "1600" Dropper 18 + 320 + 70 + 39Ω

"1500" Bias Caps 160µf 25v

THORN SPARES

000µf 35v 6 for £1.00 Axial. All others are Radial.		100 Assorted Polyester Ca Mullard C296's and others 160y-400y only	
CAN TYP	ES	100 Assorted Mullard C28	60's
200μf 40v	60p	Cosmetic imperfects etc.	£2.0
200μf 63v	70p	200 Mullard Miniature	
700µf 40v	80p	Electrolytics Cosmetic imp	erfects
500μf 35v	50p	etc.	£2.0
20μf 400v ITT/RBM	1.00	PACK OF EACH	£5.0

8 for £1.00

10 for £1.00

8 for £1.00

THYRISTOR

470uf 35v 1000µf 16v

1000µf 25v*

1000µf 35v

3 for £1.50, 10 for £4.50

33v REGULATOR Equivalent to TAA550, SN76550, ZTK33 etc. 8 for £1.00

EHT STICKS

TV18 KV 50p each, 3 for £1.00 Replacement Tripler Sticks
(Thorn) 10 for £1.00

SEMICONDUCTORS

TRANSISTORS

BC154, BC149, BC	157, BF195,
BF495, PBC108	
12 of one type	£1.00
12 of each	£5.00
2N3055H	60p eacl
BD 181	50p each
BD 132	4 for £1.00

ZENER DIODES

2v7, 4v3, 4v7, 5v6, 6v2, 6v	8, 7v5,
27v, 30v. ALL 400mw.	
10 of one value	80p
10 of each	£6.10
1.3 watt, 12v, 13v, 18v	
10 of one value	£1.00
10 of each	£2.50
DIODES	

DIODES	
25 × IN4002	£1.00
10 × SKE 4F2/06	
(600v 2a fast switching)	£1.00
12 × BY127	£1.00
10 × BA158 (600v 400ma)	£1.00

£4.50 3 for £12.00

£1.20, 3 for £3.00

£1.50

10 for £1.00

20 for £1.50

3 for £1.50

SURPRISE THE MILKMAN

With our 24 tune computerized doorchime. Battery operated, Amaze your friends with a different tune everytime they call. Tunes include: Colonel Bogie, God Save The Queen, William Tell, and

TRADE ENQUIRIES WELCOME

MISCELLANEOUS

Line output Transformer for RBM 823A	£4.25 each, 3 for £10.00
ITT VC200 4P/B Transistor Tuner, Suitab	le for some Pye
and Philips sets, 3 hole fixing.	£2.75 each
Decca Bradford Tuners, 5 button type	£3.00 each, 5 for £12.50
Decca Bradford Triplers	£3.00 cach
Philips K70 Varicap Tuner	£6.45
UHF Modulator UHF out Video in. Ch. 36	5.
2\frac{1}{2} \times 2" \times \frac{1}{2}" complete with 9 foot coaxial le	ad and plug.
With connection data	£3.00 each, 2 for £5.00
Video Game Boards. All new but incomple	te. Hundreds of
useful components. C.M.O.S. IC's, transist	ors, diodes, sockets,
switches etc. Pack of five assorted boards	£3.00
GEC Hybrid 2040 series Focus Assembly	with lead and
VDR rod.	£2.00 each, 3 for £5.00
Convergence Panel for above. Brand new !	eads and plug. £3.00 each
GEC 2010 Transistor Rotary Tuner with A	
leads.	£1.95 each, 3 for £5.00
Bush CTV 25 Quadrupler type Q25B equi-	
TU25 3QK	£3.00 each, 2 for £5.00
PYE 697 Line and power Panel, damaged	
components missing but ideal for spares	£2.20 each, 3 for £6.00
Grundig UHF/VHF Varicap Tuner for 15	
	£12.50 each, 3 for £30.00
EHT Lead with Anode cap (CTV) suitable	
sets 1m long.	60p each, 3 for £1.50
	Op per metre, 10 metres £2.50
Anti Corona Caps	3 for £1.00
4.433 Mhz CTV Crystals	£1.00 each, 3 for £2.50
Cassette Mains Leads, 7ft with fig 8 plug	60p each, 3 for £1.50
PYE CT200 Varicap P/B Assembly with I	
6 MHZ sound filters, ceramic 3 pin "TAIY	'O" type 50p each, 3 for £1.00

GEMINI ELECTRONIC COMPONENTS

Dept. TV, The Warehouse, Speedwell Street, London S.E.8.

Please quote ZED code where shown. Send cheque* or Postal Order. Add 60p P&P and 15% VAT. *Schools etc. SEND OFFICIAL ORDER

ZED PACKS now available for CALLERS at 50 Deptford Broadway, London, S.E.8.

new one at the cash'n'carry instead), and sundry junk that was saved for some long forgotten reason.

One's off duty moments provide the relaxation necessary to be able to survive these rigours. The luxury of sinking into the tired Pirelli webbing of the armchair recently acquired from Oxfam, or the cup of coffee made from the week's special offer. This is the life! Serenity is likely to be short lived however as the distaff side asks "why do we have to put up with that funny looking aerial that works only when it's propped up against the wastepaper basket", or "can't you do something so that we don't have to wedge matchsticks in the front to make it work", or "while we're on the subject, what happened to the plug off my hairdryer?". The only counter to this is the take the dog for a walk ploy, popping into the local while you're about it. The perfect sanctuary, except when the fellow sidles up to you and says "I had this firm round to do my telly. The mechanic was there only thirty five seconds and I got a bill for sixty five quid . . ."

I suppose things are much as they've always been in this trade, though the complexities of present day equipment hardly seem to make it worthwhile. Oh for the days when distortion in a Marconi Jubilee set could be cured with a lead pencil, and you could blow all the valves in a Double Decca at the drop of a hat. That's let the cat out of the bag, hasn't it?!

There rests my case for your engaging an extra staff member – a resident psychiatrist.

Pat Mason,

Woodford Green, Essex.

THAT EHT CABLE

A further comment on the e.h.t. lead problem mentioned by Robin Smith last month may be helpful. The Philips TS7 monochrome portable chassis is unusual in having a screened e.h.t. lead — with the screening earthed at both ends. The cable contributes to the line output transformer tuning therefore, and for this reason must not be shortened. L. Chilvers.

London E17.

SWITCH-MODE POWER SUPPLY

Luke Theodossiou has done a grand job with his colour portable project, but I think his description of the operation of the switch-mode power supply leaves something to be desired. Since the circuit is a bit unusual, and is not one with which many readers will be familiar, I hope that the following brief account may be of help.

The chopper transistor Tr2 switches on when a positive-going pulse from winding 11-13 on transformer T1 appears at its base. The current path when Tr2 switches on is from the negative plate of the mains rectifier's reservoir capacitor C19, via fuse F2, resistor R6, Tr2, winding 1-7 on the transformer, to the positive plate of C19. Now since the collector of Tr2 is inductively loaded by T1, the current will build up linearly, which in turn means that a sawtooth voltage will be developed across R6. This appears at the gate of SCR1, via R5, and when the gate is sufficiently positive with respect to the cathode, which is tied to the negative plate of C19, SCR1 fires. This places C5, which is charged by D3, across the base-emitter junction of Tr2. Tr2 switches off therefore. Regulation is achieved by varying the point at which SCR1 fires and Tr2 switches off.

This is where Tr1 and the associated circuitry come in. D4/C6 produce a negative bias for the gate of SCR1, the bias being modified by the action of Tr1, which is an error

detector/amplifier. Winding 9-15 on the transformer senses the module's output conditions, D2 producing across C2 a voltage proportional to these. Tr1 compares a potted down (R1/VR1/R2) portion of this voltage at its base with a fixed voltage, provided by zener diode D1, at its emitter. The result is that variations in the output from T1 vary the conduction of Tr1, which in turn varies the bias at the gate of SCR1. SCR1's triggering time, and the point during the circuit's cycle of operation at which Tr2 switches off, are thus adjusted, providing the required regulation.

At the end of the half cycle following Tr2's switch off, tag 11 on the transformer swings positively and Tr2 switches on again.

A. Mole,

London W4.

Luke Theodossiou comments: It's a difficult task judging the amount of theory to include in any article, especially one concerned with a practical project. We try not to get too involved, sticking to points that will assist constructors in getting the circuit working should any problems arise.

I'm in agreement with Mr. Mole's account. There are some other aspects of the circuit's operation that are worth considering however. The diagrams below show the voltage and current characteristics of Tr2 and the output rectifier diodes. When Tr2 is conducting, its collector current is rising linearly due to the inductive load presented by T1. This period is known as the energy storage time and is designated tc. When Tr2 switches off, the polarity of the voltage across the primary winding reverses. The RC network comprising C8 and R9 together with the value of the rectified mains voltage and the peak current through Tr2 determine this period, known as the turn off transition time (designated ta). The next bit of the waveform is td. This is known as the energy transfer time, when the diode rectifiers at the output switch on and transfer the energy stored in the transformer to the reservoir capacitors. This time ends when all the energy has been transferred.

When the energy has been transferred, the voltage sustained across the primary winding of T1 collapses. This falling voltage causes a positive-going voltage to be developed across the drive winding (terminal 11 and 13), turning Tr2 on and starting the next cycle. The time taken for the primary voltage to collapse is known as the relaxation time (tb), and is a function of the transformer's primary inductance and capacitor C8.

On page 365 in last month's issue the mains fluctuation figure of $\pm 2\%$ should have read $\pm 20\%$.

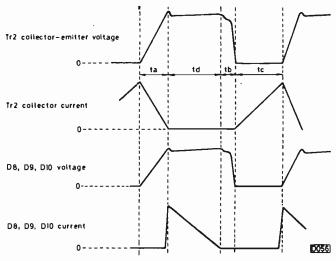


Fig. 1: Self-oscillating switch-mode power supply waveforms.

Knowing One's Job ...

Les Lawry-Johns

EACH day that passes convinces me more that I don't know my job and never will. The fact that we successfully service thousands of sets is pure luck, backed by a little knowledge of some basic facts and polished by our experience gained over the years. Look at what happened yesterday for example.

A chappie, with some help, brought in a large Baird console that had a Thorn 3500 chassis lurking somewhere within. "Smoke" he said. "Lots of grey smoke every time we switch on." This to me meant that the fault was not a serious one, since there was not enough current passing to operate the trip – assuming that the trip was intact, and that it hadn't been shunted with 30A fuse wire. So I took a look inside and was surprised to find a strange small panel lying on the bottom left video board, connected by wires to the convergence assembly. It consisted of a couple of coils on magnets, with a knob for adjustment. Realisation burst upon me that it was the blue radial convergence assembly, snapped off the main block – probably by a heavy hand.

"The smoke comes from up here" he said, indicating the top right line timebase and beam limiter department.

"How long since this bit was snapped off?" I enquired.

"Oh that's not important: it was like that when I got the set a couple of years ago."

"That's not possible" I said with authority. "You just couldn't watch the picture with that off."

I removed the line timebase panel however, and found that C514 ($4.7\mu F$), which decouples the h.t. supply on the panel, was looking decidedly distressed. So I replaced it, refitted the panel, and switched on: first to prove that the smoke no longer issued and that the set worked, and secondly to show that you just can't do without blue convergence.

The picture took some time to appear, due to the age of the tube, but when it did become watchable (just about) it had only slight misconvergence. No doubt if the blue gun had been up to scratch the misconvergence would have been more noticeable, but there we were and I couldn't argue.

"That'll do me Lawry, at least until I start work and can afford one of those things you say I need." And off he went, after I'd secured the loose convergence assembly to prevent it shorting anything out. I was afraid to try fixing it back into its approximate position you see, because it might have messed up the convergence . . . Who needs blue correction anyway?

Another Failure

After this queer one, another one just had to follow. It was a Bush set, fitted with the Z718 chassis. I'd recently replaced the e.h.t. stick, as the original one had been causing the set to trip. So naturally the owner brought it back saying that the new stick was defective as the set was still tripping. It continued to do this with the stick disconnected, so even the owner had to admit that it must be something else. But what?

Tests proved that the line oscillator was working, and that line drive was reaching the output stage. To my

befuddled mind it seemed likely that if the line output transistors were o.k., the line output transformer had probably taken exception to the load presented to it by the faulty stick, but I was loath to accept this diagnosis, mainly because I didn't have a transformer in stock. If it had been the T20 chassis, I'd have fitted a new line output transformer without hesitation, but the Z718 chassis is a different proposition altogether in this respect.

So I checked the line output transistors and found slight leakage in both. Two new ones went in and made no difference at all. "I must have the set today, because I'm going abroad on Monday and I must leave it working for the family." More frantic checks, all to no avail.

"I think it's the line output transformer" I confessed, "but I'm not sure. Nip it up to Geoff in Moon Lane and see what he and Eddy think. Two heads are better than one, and they probably have a transformer they can fit today." So off he went, leaving me with a severe dose of lost confidence, something that always makes me mean to the cat.

Some time later Geoff phoned to say that it hadn't been the transformer, and that Eddy had met this one before. After some preliminary checking, he'd diagnosed a faulty potentiometer – the NS pincushion phase control 5RV2. Later I had a look at the circuit. The defective potentiometer was presumably loading the field output stage, and as this obtains its 32V supply from the line output stage there would be an excessive load here as well.

Every One's a Killer

"Before you go" Geoff continued, "there's a little story you might like to hear." Apparently an engineer friend of his had been attempting to deliver a set to a customer, but couldn't get in through the front gate because of the ferocious dog that was barring his way, barking its head off.

The lady of the house looked out of the window and gave him instructions. "Kick his balls and he'll be friendly" – meaning the small balls it played with in the garden of course.

"If you'll turn him round I will" bawled the frustrated engineer.

"You horrid man. I'll report you for this."

Thank you Geoff. Every one's a killer. "You haven't heard anything yet" continued Geoff, warming to his task. "You remember Sam Magrew whom you described with such loving detail in the April *Television*?" As if I could forget him.

"He's on our back now. Came in for the cheapest colour set we could offer him, which also turned out to be the heaviest, a Thorn 3000 with sliding doors and all mod cons. Bloody great thing. Delivered it to his house and left it working fine. Next day he came in to say the set wasn't right and what were we going to do about it? Went up there and found that his crippled old mum had lugged it round to the other side of the room and mucked about with the aerial plug etc.

So we put that right and left it working again. We've been up there half a dozen times since to sort it out. She (or is it he?) can't leave it alone for more than a couple of hours.

I wish we'd never set eyes on him."

"What a shame Geoff" I tittered. "If there's anything I can do to help, like pushing him off the end of the pier, just let me know."

No on/off

A common complaint in recent years is that "the on/off isn't working." This is the customer's complaint, or rather statement, based on the fact that when they switch on nothing happens. Once in a while, usually after a lengthy explanation has been given as to why the switch need not be at fault, it turns out that they are right and the customer looks at you pityingly and says "what else could it have been?"

In the majority of cases however they're wrong and you could be on to a merry chase, especially if the fault is intermittent and the set comes on when you are about to make a key measurement that would solve the problem. The Philips G11 chassis is a particularly apt example: the upper right line output board can cunningly conceal dry-joints that contact at the slightest vibration. How you tackle this sort of thing is a matter for personal preference: resoldering every joint on the board may seem silly and time wasting, but it's often the only long term remedy if call-backs are to be avoided.

A Tedious G9

A recent time waster was a Philips set fitted with the G9 chassis. It turned out to have two intermittent faults, one producing the "dead set" symptom and the other an audible tripping as the h.t. line rose to 125V and then collapsed to zero, rising and collapsing cyclically. The faults would then clear and the set would behave impeccably for the rest of the day. We eventually managed to make some brief measurements at one or two points on the power supply panel, and discovered 10V across a 7.5V zener diode. When we replaced the diode the faults seemed to clear, but on switching on next day the h.t. was haywire again with a narrow, fluctuating picture.

We spent much time on the power supply panel, since the fault would clear for long periods. Whilst making a couple of adjustments on the line scan panel however we accidentally found that the fault could be provoked by applying pressure around the centre electrolytic C138 $(2,200\mu F)$, which decouples the emitter of the line output transistor and acts as a reservoir for the 45V supply obtained from the EW diode modulator. Thinking that we were on to a dry-joint, much time was spent in the happy pursuit of resoldering, to no end of course. We then did what we should have done initially: we removed C138 and found that its end tags had deteriorated. A new electrolytic restored reliable operation, once the beam limiter had been set up correctly.

Enter the Flower Seller

A gypsy lady then came in and offered either to sell me some flowers or tell me my fortune. She seemed remarkably like the fortune teller I'd encountered at the seaside on that rainy summer day all those years ago – the one who warned me about the blue tants in Bob's TV set twenty years later. Not a person to be trifled with, even though it had cost me two and sixpence at the time. Seeing that I wasn't going to buy any flowers, she gave me a sample of her psychic power.

"You're not appreciated" she said. "People take you for granted and don't reward you enough for what you do."

"That's true" I agreed immediately. "Television sets cost no more now than they did ten years ago, so people don't want to pay any more for the repair than they did then, but everything else has gone up ten times. That's why I'm poor while everybody else is getting richer."

"You'd be better off emptying dustbins" she sympathized. "You need one of my lucky charms, then you'll be able to get away with charging more."

"Our dustbins aren't emptied" I protested. "We have to put our rubbish in these black plastic bags which they throw into the back of a big lorry thing with a big screw that goes round and chews everything up, and the dustmen tell me that if I don't give them a bigger tip this Christmas they'll throw me in and I'll be screwed."

"You'll get screwed if you don't stop talking rubbish and get on with some work" said Honey Bunch, trotting down stairs. "Oh what lovely flowers! Can I have some?"

So she and the flower seller lady engaged in some hard bargaining, whilst I was left out in the cold as usual without finding out whether red tants are any more reliable than blue ones.

SERVICE NOTES FROM PHILIPS

G11 chassis: Due to spreads in the characteristics of the TDA2591Q line oscillator/sync separator i.c., line jitter can be experienced. To overcome this problem, a $27k\Omega$ resistor has been added in parallel with C2029 $(0.1\mu F)$.

In models with full infra-red remote control, the SAA5000 i.c. (IC3606) used in the hand-held remote control unit has been superseded by the SAA5000A i.c., which has a lower power consumption. Along with this change, the values of R3601-5 and R3609 have been increased from $33k\Omega$ to $100k\Omega$.

KT3 chassis: In sets that include teletext facilities, the value of C2160 in the i.f. module is 33pF – it's 120pF in non-teletext sets. A few cases of poor data capture have been reported due to C2160 not being of the correct value.

K30 chassis: To prevent power supply shut down when tuning, the value of R7322 on the U11 supply drive/control panel has been reduced from $3.9k\Omega$ to $2.2k\Omega$.

To increase the field flyback blanking period and prevent

the vertical interval test signals causing interference at the top of the screen, a 15pF ceramic plate capacitor has been added between the collector and emitter of transistor T1535, mounted on the print side of the panel.

TX chassis: On some sets a light vertical line may be present near the left-hand edge of the screen, more noticeable on dark scenes. The following modification should clear the trouble. Add a BY207 diode and a $10k\Omega$, $\frac{1}{4}W$ resistor in series between the anode of the 95V rectifier diode D453 and the emitter of the video output transistor TS560. The anode of the added diode is connected to the anode of D453, i.e. the junction of R450/D453. Cover the diode and resistor with PVC sleeving, and connect a 7in. (18cm) length of wire to the free end of the resistor. The wire is taken to the video transistor: position the components in the sleeving along the near edge of the panel, away from the line output transformer, and keep the length of wire away from any components that generate heat.

VHF Log-periodic Aerial

Gareth Foster

WHEN I first started to think about a DX-TV installation, one of the prime considerations was a simple aerial system. I decided to use just two aerials, one covering the u.h.f. bands and the other the v.h.f. spectrum from 45 to 230MHz. For the latter purpose, a log-periodic aerial seemed a suitable choice, but of course such an aerial is not available commercially in the UK. So I had to build one, which is the subject of the present article.

The aerial has twelve elements, connected to a pair of parallel booms in the usual log-periodic alternating manner, i.e. element one has its left half connected to the top boom and its right half connected to the lower boom, the next element having its right half connected to the top boom and its left half to the lower boom, and so on. The booms consist of two lengths of $1 \times 1 \times \frac{1}{8}$ in. U-section aluminium, spaced at 0.6in., with a shorting link between the booms 16in. behind the longest element. Table 1 shows the dimensions of, and spacing between, the twelve elements. The first six elements were made of $\frac{1}{2}$ in. diameter aluminium tubing, elements 7-12 being made of $\frac{3}{8}$ in. tubing, with the wall thickness 22 SWG or thicker.

Construction

The elements were fixed to the booms by drilling holes along one side of each boom, the holes being drilled so that when the elements are inserted they lie flat against the bottom of the channel inside the U section - i.e. the edges of the holes are $\frac{1}{8}$ in. up the side of the channel. Start by drilling the $\frac{3}{8}$ in. holes for elements 12, 10 and 8, with centres $\frac{5}{16}$ in.

D047 Distances in inches from front of boom Drill holes & from

Fig. 1: Boom details.

from the bottom (outside) of the boom, then drill in. holes for elements 6, 4 and 2, with centres $\frac{3}{8}$ in. up. Element 12 is spaced 0.7in. from the front end of the boom. Then turn the boom over and drill the $\frac{3}{8}$ in. holes for elements 11, 9 and 7 and the $\frac{1}{2}$ in. holes for elements 5, 3 and 1. See Fig. 1. The two booms should be identical, so that when one is turned over and placed on the other they match up.

When cutting the elements, remember to make each section 3 in. longer than half the full element length to allow for the part that lies within the U-section boom. Plug both ends of each element section to keep out water - aerial manufacturers use rubber or plastic bungs, I used Isopon. The longer elements, say all the half inch ones, should have rope inserted within them to prevent them resonating in the wind.

I clamped each element in position using a $\frac{1}{2}$ in. strip of 20 SWG aluminium, bent to form a bracket as shown in Fig. 2. The element was inserted in its hole, squared up, and two 6BA clearance holes were drilled through the ends of the bracket and the boom, the holes being countersunk from the underside. Fixing was done with brass screws and star washers beneath the nuts. A third hole was then drilled through the centre of the bracket/element/boom, a long screw being inserted to give stability.

The booms were spaced apart using pieces of $\frac{3}{16}$ in. thick Paxolin, screwed to the sides, one pair being adjacent to element one, with another adjacent to element 11 (see Fig. 3). Plated 2BA steel screws were used for this. The booms are cut off 16in, behind element one, a shorting link being fitted at this point. A small aluminium block, $1 \times 0.6 \times$ $\frac{3}{16}$ in., filed from a scrap piece of $\frac{3}{16}$ in. sheet, was used for this purpose, linking the booms and secured with 6BA screws (see Fig. 4).

Table 1: Element lengths and spacings.

Element 1	<i>Length (in.)</i> 131·2	Spacing (in.)
·		23.8
2	109⋅3	19.8
3	91	
4	75.8	16.5
5	63.1	13.7
		11.4
6	52⋅6	9.5
7	43.8	7.9
8	36.5	
9	30.4	6.6
		5.5
10	25.3	4.6
11	21.1	3.8
12	17.5	3.0

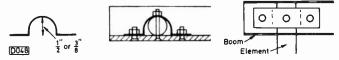


Fig. 2: Method of securing the elements to the booms.



Fig. 3 (left): Boom spacing, with pieces of Paxolin at each side, towards the front and back of the aerial.

Fig. 4 (right): Boom shorting block.

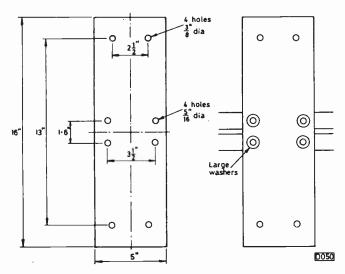


Fig. 5: Centre support/mounting plate.

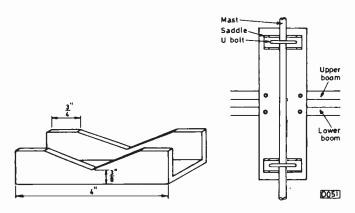


Fig. 6: Method of clamping the aerial to the mast.

The booms need support at the centre as well. The centre support, fitted on one side only, was also used to clamp the aerial to its mast. Ideally, a piece of $\frac{3}{8}$ in. thick Paxolin, 16×5 in., should be used (see Fig. 5). I used two $\frac{3}{16}$ in. pieces together however as it was all I had available. Fig. 5 shows the positions of the eight holes that were drilled in the Paxolin, which is bolted at right angles to the booms, at their balance point, using $\frac{5}{16}$ in. plated steel bolts. Large washers, about 1in. diameter, were placed under the heads of the bolts.

The top and bottom pairs of holes were used to clamp the aerial to the mast, using $2\frac{1}{2} \times \frac{3}{8}$ in. U bolts – available from Tandy. It's not wise to clamp the mast directly to the Paxolin, which could bend round the mast and crack.

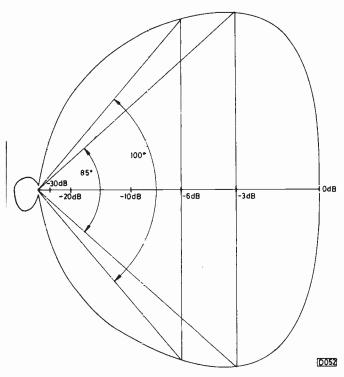


Fig. 7: Polar response at 94-9MHz.

Instead, I made a pair of saddles for the mast from pieces I'd cut off the booms, see Fig. 6. The Vs were cut out using a hacksaw: no attempt was made to smooth the cuts, a rough edge gripping the mast better.

The cable connection is made at the front of the aerial, with the inner of the coaxial cable connected to the upper boom and the screen connected to the lower boom. To achieve a self-balancing effect, the cable should be brought back under or inside the lower boom to the rear of the aerial, so that the cable cannot be "seen" by the upper boom. In practice the cable can be taken back as far as the mast and then brought down in the usual way.

The cable connection must be waterproof of course. I used a hard rubber junction box taken from an old Band I X aerial, filling the four holes for the original elements with Isopon. The box was bolted to a pair of small angle brackets at the end of the booms — the same bolts were used to make the connections to the cable inside the box.

Performance

The polar diagram (Fig. 7) shows that the acceptance angle, at 94.9MHz, is fairly wide – 85° at the –3dB points. The front-to-back ratio is 23.5dB. The wide acceptance angle often enables one to catch signals that might otherwise go unnoticed (with a sharper lobe). Experience with the aerial suggests that the polar response is similar throughout the frequency range. The gain is probably around 3-4dB, which is modest for Band III but o.k. for Band I.

The aerial has given good service for a couple of years at my location near Heathrow airport, at about 50ft. above sea level, with the aerial at about 42ft. I get virtually daily reception of Lopik ch. E4 and Lille ch. F8A, and during Sporadic E openings I've received signals from Iceland, the USSR and Spain, the latter giving a colour display. During tropospheric openings, low-power Band III transmitters in Switzerland have been received without a preamplifier. The aerial is mounted on a rotatable mast, along with a Vorta VPX22 u.h.f. aerial. Guying is essential, as the aerial is rather heavier than a commercially made one would be.

Servicing the Rank T20 Chassis

Derek Snelling

THE Rank T20 chassis has been around for three or more years now and, whilst reliable, is prone to cause problems for the unwary. One of the first things to do is to make sure that it actually is a T20 chassis, since Rank produced three similarly constructed chassis in succession. The earlier Z718 differs in several important respects, having a two-transistor line output stage, an unregulated power supply circuit and a Toshiba tube. The T20 chassis was introduced when the Mullard 20AX tube came along. The subsequent T22 is similar in many respects, differing mainly in having a totally different signals panel.

There are only two common faults in the T20's decoder/i.f. section. One involves the plug and socket via which the i.f. panel is connected to the decoder: the other is rather more awkward, giving misleading symptoms, and requires a modification to provide a cure. The symptoms associated with this latter fault are flickering of the picture and varying brightness, with possible faint interference on the sound – similar to the symptoms one would expect with a faulty aerial plug or arcing in the line output/e.h.t. area. The fault is caused by the earth connection from the c.r.t. base to chassis however: it's routed through plug 3Z6, then via the decoder to chassis. Two modifications have been introduced to cure it. The first involves connecting a heavy gauge wire from pin 9 of the plug (the one which protrudes on the component side of the decoder) to chassis. If this doesn't cure the trouble, carry out the second modification remove the wire from the tube base to the socket, soldering it directly to the decoder instead.

Line Output Panel

The line output panel is where most of the problems arise, and it's easy to make mistakes here. Beginning with the easy faults, the line output transformer is not very reliable (unlike the earlier A823 and Z718 chassis). Failure is usually made obvious by the presence of burn marks on the e.h.t. overwinding. The next obvious problem is the line output transistor, and this is where mistakes can be made, particularly if the manual is not to hand. A large number of sets are fitted with a Toshiba BU208 line ouput transistor you see, so you naturally go and fit another BU208 – which will not work correctly. The manual indicates that a BU208A should be used, and the reason for the apparent contradiction seems to be that the Toshiba BU208 is in fact a BU208A. Always use a BU208A then.

The line driver transistor 5VT3 fails occasionally, and again care is required in fitting the replacement. Either a BD150A or a TE538 may be fitted, but these have different pin connections and use different holes in the print. Whilst they are interchangeable, they require different heatsinks. So replacement with the same type is advisable.

The main cause of confusion on this panel however is the protection circuit – transistors 5VT1/2 and a couple of resistors mounted on the main board, plus a small vertically-mounted subpanel. The circuit removes the drive at the base of the line driver transistor in the event of a faulty tripler or an overvoltage condition. Since most of the supplies in the set are derived from the line output stage, the

set is apparently dead when the trip operates. To reset the trip, the set must be switched off for a few seconds. There are three inputs to the subpanel. The orange wire connects the line output transformer derived 36V supply to potential divider 5R7/6 on the panel; the mauve wire links the tripler to 5D5; while the yellow wire connects the slider of the overvoltage trip preset 5RV1 to 5D4. The preset is connected in series with 5R9 across the 50V pulse winding on the transformer, the pulses being rectified by 5D4/5C6. If any of these inputs rises sufficiently to exceed the zener diode's breakdown voltage (5D2), the diode conducts and both 5VT2/1 switch on, earthing the base of the line driver transistor 5VT3.

If you suspect that the trip is operating, first check the h.t. voltage. This should be 200V. Next check the voltage at the base of 5VT3. This should be 1V — significantly less suggests that the trip has operated. As a final check, switch off for a few seconds then switch on again: if the e.h.t. and the sound appear for a fraction of a second before the set goes dead, the trip is operating.

Having established that the trip is operating, finding the cause is not so easy. Try disconnecting the input to the tripler. If the set then operates normally (though without e.h.t. of course), the tripler may be at fault. The same effect can be produced should 5VT1 or 5D5 be defective however. The most common cause of the trip operating is failure of one or both transistors (5VT1/2) in the trip circuit. This can be proved by removing 5VT2, when the set should operate normally. Don't leave it at that however, and don't remove 5VT2 for test unless you are sure that the cause of the fault does not lie elsewhere. The simplest course here is to replace both transistors – they are not expensive. This can cause another possible problem however. 5VT2 is shown in the service manual as type BC158A, but for some reason fitting one of these won't always work. In fact I've taken a working set and several brand new BC158As, and on fitting them in turn to the set got normal working in only half the cases. A far better replacement is the BC308A, which is in fact fitted by Rank in most sets and always works.

If the set works perfectly for a couple of hours or so and then goes dead due to operation of the trip, check 5R8 which is in series with the base of the line output transistor. It has a tendency to go low, and should be replaced with a 2.5W wirewound type. If, after all this, you still have problems with the trip operating occasionally for no

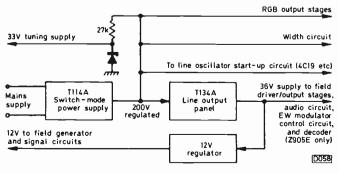


Fig. 1: Power supply arrangements, Rank T20/T22 chassis.

apparent reason, fit an 0.0022µF capacitor across 5R1: this will help to prevent spikes triggering 5VT2.

Should any components in the overvoltage trip circuit be replaced, 5RV1 may need resetting. Set the brightness and contrast to minimum, and turn 5RV1 fully anticlockwise. Connect a meter switched to the 100V range across 5C6, and adjust 5RV1 until the trip just operates. Note this reading. Switch off, reset 5RV1 fully anticlockwise, then switch on and readjust 5RV1 for a reading of 1V less than the previously noted trip reading. Finally, remember that the trip will operate if the h.t. rises significantly above 200V, so always check this and if necessary investigate the power supply.

Power Supply

This brings us to the regulated power supply, which is of the self-oscillating chopper type. 7VT2 is the chopper transistor, thyristor 7THY1 fires to switch 7VT2 off early during its cycle, while 7VT1 provides the regulating action, adjusting the bias at the gate of 7THY1. 7THY2 acts as an overvoltage/excess current crowbar, connecting 7R15 across the bridge rectifier's output when it fires, with the result that fuse 7FS1 blows. Note that the set's chassis – as with many modern chassis – is at half mains potential.

Faults in this area usually consist of failure of 7VT2, and when this has to be changed it's essential to change 7THY1 as well and preferably 7VT1 also. Failure to do this usually results in the replacement BU326 shorting at switch on. If fuse 7FS1 has blown, be careful when replacing it as 7C13 can hold its charge for thirty seconds or so after switch off. Note that 7FS2 was originally 1.6A, but was uprated to 2.5A to reduce the incidence of fuse failure.

If 7FS1 blows immediately after the set is switched on, disconnect plug 5Z2 to isolate the power supply from the rest of the set. If another fuse then fails, check the crowbar thyristor. If it seems to be o.k., it's being triggered by an overvoltage condition. Cold checks on the semiconductor devices in the power supply will usually reveal the cause of the problem. Failing this, a variac is really needed to carry out any detailed fault finding. With a variac, the mains voltage can be increased slowly and kept to a value that prevents the ouput voltage rising sufficiently to trigger the crowbar thyristor. Fault finding can then be carried out with a meter, and the operation of the stabiliser can be checked.

An unfortunate point is that the bridge rectifier's reservoir capacitor 7C13 is mounted on the panel vertically. As it ages, it tends to leak over adjacent components. In bad cases it can corrode the leads of these components, making their replacement necessary as well. It's a good idea to remove nearby components whilst cleaning up, so that they can be checked and a thorough cleaning job done.

Timebase Panel

The other board that gives rise to occasional problems is the timebase panel. Faults here generally centre around the field output stage, and can be resolved by changing one or more transistors. Other things to check in the field output stage are the biasing diodes and resistors. With all field faults, check any resistors associated with a failed transistor as they have a habit of becoming defective. Finally, note that the sync/line oscillator chip is a TBA950 rather than the more common TBA920, and that a tool suitable for adjusting the various controls on this and the other panels will be found clipped to the chassis by the convergence board.

next month in

TELEVISION

VIDEO EFFECTS GENERATOR

Designed as an integral complement to the video mixer featured in our February issue, the combination provides a versatile monochrome studio set-up for the amateur TV programme maker. The basic effects are vertical wipe from side to side or top to bottom, vertical and horizontal split screen wipes, T wipe, three corner wipes, centre rectangle wipe and centre cross from all four corners. Simple title superimposition and keying can be achieved.

• SERVICING FEATURES

Service notebook – more reports from George Wilding on various TV faults and how to nail them. Eugene Trundle provides a bench test report on the Trio CS1352 scope. Chas Miller on a real lemon – a GEC hybrid colour set that came up with just about every fault known on this chassis. Plus VCR clinic, Simon, etc.

COLOUR PORTABLE PROJECT

Part 3 deals with the timebase panel. The line timebase is perticularly interesting, using a Mullard BTW58 gate controlled switch as the output device, with a class AB driver stage.

• ELECTRONIC AERIAL SWITCHING

Roger Bunnev's latest ingenious idea. To simplify operation and reduce the number of cable runs, he decided to employ aerial switching at the masthead. This has been achieved by the use of pin diode circuits that provide 65dB of isolation between the aerials connected to the remote switching unit.

PLUS

ALL THE REGULAR FEATURES

ORDER YOUR COPY ON THE FORM BELOW:

10	(Name of Newsagent)			
Please reserve/deliver TELEVISION (70p), on continue every month uni	sale June	17th, and		
NAME				
ADDRESS				

Fault Summary: Rank T20/T22 Chassis

John Coombes

ONE of the most common faults on these sets is a defective on/off switch — this doesn't usually produce the dead set symptom, the switch sticking instead in the on position. The other common fault is no results. Unfortunately quite a number of things can produce this symptom: the cause can be in the power supply module, or on the line output or scan drive panel. The T114A power supply module and the T134A line output and T136A scan drive panels are common to the T20 and T22 chassis, the main difference between them being that the former is fitted with the Z923E signals panel (Z905E decoder panel plus Z908A i.f. panel) while the latter is fitted with the T130A signals panel.

Operation of the Power Supply

We'll take the power supply module first. It uses a self-oscillating chopper circuit (see Fig. 1) which at first sight looks a bit daunting. Before considering faults therefore it's worthwhile outlining what does what.

The mains bridge rectifier 7D14-17 produces an output of something over 300V across its reservoir capacitor 7C13. This is applied via fuse 7FS1 to the chopper regulator circuit. The output from this is rectified by 7D1, which produces a regulated 200V h.t. supply for the line timebase and the RGB output stages across its reservoir capacitor 7C2. The chopper transistor is 7VT2: it's connected across the unregulated 300V supply via 7R10 in its emitter circuit and winding 16-10 on the chopper transformer. Feedback between the base and emitter of the transistor is provided by winding 14-1 on the transformer and the network 7D3/7C3/7D4/7R2.

When tag 14 on the transformer swings positively, 7VT2 switches on. It's switched off when thyristor 7THY1 fires, the point at which this occurs being varied to provide the voltage regulation action. Let's consider first how 7THY1 is triggered on. The rectifier circuit 7D8/7C7 provides a negative bias for the thyristor's gate, while the rectifier circuit 7D5/7C5 provides a positive supply for its anode. Its cathode is connected to the negative side of the 300V supply. 7THY1 fires when its gate is made positive with respect to its cathode. When the chopper transistor 7VT2 switches on, a sawtooth voltage is developed across 7R10 (since 7VT2's collector is inductively loaded). This sawtooth is applied to the gate of 7THY1 via the set current limit control 7RV1. When the sawtooth has risen sufficiently, 7THY1 fires. This places 7C5, which has been charged by 7D5, across the base-emitter junction of 7VT2, which thus switches off. Regulation is achieved by using the circuit around 7VT1 to vary the bias at the gate of 7THY1 and thus its switch-on time.

For regulation purposes, winding 12-5 on the chopper transformer senses the module's output conditions, the rectifier circuit 7D2/7C4 producing a proportional voltage which is applied to 7VT1 and its associated components. 7VT1's emitter voltage is held constant by zener diode 7D6, its base sensing voltage variations. As a result its collector current, and thus the gate bias on 7THY1 and hence its firing point, are varied to effect regulation.

Though the circuit is self-oscillating, it's not self-starting. So to get things going a positive pulse derived from the

mains is fed to the base of 7VT2. This is applied via 7D11, 7C10 and 7R9, zener diode 7D9 clipping the pulse.

Protection is provided by the crowbar thyristor 7THY2, which fires and thus blows fuse 7FS1 in the event of excessive current flowing in the circuit or the output voltage rising excessively. Excess voltage is sensed by zener diode 7D13. Excessive current flow is sensed across 7R10, via 7D3, 7D5 and zener diode 7D7.

Incidentally, the T114B regulated power supply module used in the later T26 (30AX tube) chassis is almost identical, the only difference being that the output voltage is reduced to 155V. To achieve this, 7D1 is tapped down the primary of the chopper transformer – it's connected to pin 7.

A useful feature of this type of power supply is that it can be removed from the set and repaired on the bench. A suitable load is two 60W bulbs in parallel to simulate the normal load condition (120W) and three 60W bulbs in parallel for maximum load (174W). The output should be set at 200V by means of 7RV2, under normal load conditions.

Power Supply Faults

Now to faults in this area, starting with the easy ones. There's quite a lot that can go wrong, resulting in some difficulty with fault finding, though the unit is generally reliable.

Assuming that the fault is no results, a simple first step is to disconnect plug 5Z2 and check whether there's 200V across 7R1. If there is, the power supply is operating correctly and attention should be directed to the line output stage. The BU208A line output transistor may well be short-circuit.

If there's no output from the power supply module, check the fuses. Note that 7FS1 is an HRC type, and that 7FS2 was uprated from 1.6A to 2.5A. If 7FS1 is open-circuit, check 7R15. If this is also open-circuit, suspect the crowbar thyristor 7THY1 of being short-circuit. If 7R15 is all right, check the chopper transistor 7VT2 (which must always be replaced with 7THY1 as a pair), the regulator transistor 7VT1, and the h.t. rectifier 7D1. 7D7, 7D12 and 7D13 can also be responsible for 7FS1 being open-circuit, by operating the crowbar.

If the mains fuse 7FS2 has blown on the other hand, the things to check are the filter capacitor 7C19, the bridge rectifier diodes 7D14-17, the reservoir capacitor 7C13 and the dual-posistor 7TH1 is the degaussing circuit. Both 7C19 and 7C13 can be responsible for intermittent fuse blowing.

7R17 can go open-circuit to give the dead set symptom: this usually happens when one of the bridge rectifier diodes has gone short-circuit.

If the fuses are in order but the receiver won't start, check the start circuit components -7R9 for value and 7D9 by substitution. Note that 7R9 was $2 \cdot 2k\Omega$ in early production sets, and was reduced to 220Ω to ensure reliable starting – also there should be only one ferrite bead on 7VT2's base lead. Another possibility is that 7D8 is short-circuit.

If there's still no output, check diodes 7D3 and 7D4. If one of these is short-circuit, 7D7 may also be short-circuit. Also check whether 7R10, 7R2 or 7R11 is open-circuit. If

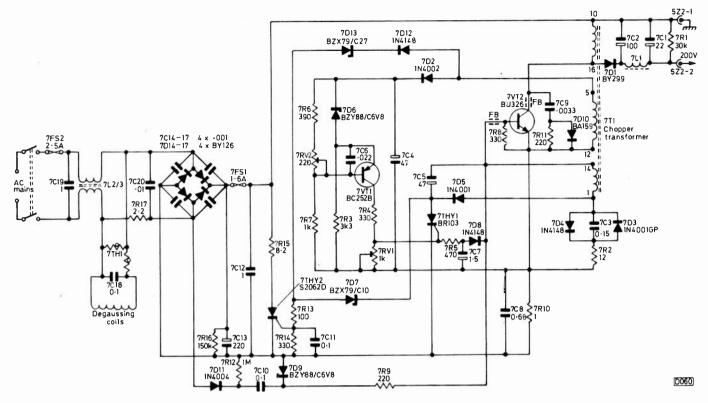


Fig. 1: Circuit of the self-oscillating switch-mode power supply (type T114A).

necessary, check the electrolytics 7C4, 7C5 and 7C7.

7C4 and 7C5 can also be responsible for the h.t. being low. Other things to check for this fault are 7C3 and 7D5 (by substitution). If 200V can be obtained only when 7RV2 is set to maximum, check 7VT1 and 7D6. If the output is low and fluctuating, 7C13 is probably open-circuit.

Line Output Panel

Returning to the no results fault, if the power supply is in order the line output panel is the next place to check. If, with plug 5Z2 connected, the voltage at pin 2 is very low, the line output transistor 5VT4 is likely to be short-circuit. Also check the line driver transistor 5VT3 and its fusible feed resistor 5R3. If the driver transistor is o.k. but 5R3 keeps opening, check 5C5 which may be short-circuit. On rare occasions, the problem could be due to shorted turns on the line driver transformer 5T1.

We've had more awkward cases of 5R3 going open. If you find that 5VT3's base voltage is varying, changing the TBA950 sync/line oscillator chip on the scan drive panel may cure the trouble. On one occasion however we found that the cause of the problem was the chassis connections between the scan drive and line output panels – at pin 2 of plug 4Z2. The other component that can result in 5R3 going open is diode 5D1 – check whether it's short-circuit.

If the line driver stage is all right, there may be a fault in the overvoltage protection circuitry. Check the transistors 5VT1/2 and zener diode 5D2, the operation of the trip control 5RV1, and for dry-joints around the trip subpanel. If 5R5 is cooking, check whether 5D5 is short-circuit and/or 5R13 open-circuit. Spurious operation of the trip can often be cured by adding a 2,200pF capacitor across 5R1 (5C19 in later production).

The overvoltage trip will operate, removing the drive from the base of the line driver transistor, if any of the following items are faulty: the tripler (try disconnecting it); the EW modulator diodes 5D6/7; 5C18/13; or the line output transformer.

The line output stage will be dead if 5R8 or 5R11 is open-circuit. 5R8 is a metal oxide type in early sets, and should be replaced using a wirewound resistor – the metal oxide type tended to change value, causing lack of width, sometimes intermittent, foldover and damage to the line output transistor. Other possible causes of a dead line output stage are a short-circuit flyback tuning capacitor (5C14), or fuse 5FS1 (if fitted) being open, possibly due to 5C10 being short-circuit. Note that the line output transistor may read all right on a meter but still be faulty.

If the tripler is faulty, make sure that 5C14 is in order. Note that the line output transformer is suspect on these sets. Finally, check that the chassis plug/socket connection between the scan drive and the line output panels is in order, that the wire link between pins 10 and 11 of plug/socket 5Z1 is making contact, and pin 1 of 5Z1 for discolouration. In the latter case, check for dry-joints – it's best to replace the plug and socket and the cableform. This particular point can give the alternate symptom of line collapse.

Scan Drive Panel

If everything associated with the line output panel is in order, you may have to turn attention to the scan drive panel for the cause of no results. The TBA950 sync/line oscillator chip may not be operating. It's easy to check this by plugging in a replacement. Other things to check are 4C17 which decouples the supply pin, the presence of the 12V supply at 4R48, and the various components associated with the start-up supply – 4C19, 4R49 and 4D11/13/14. The 12V supply comes from a series regulator on this panel, and on one occasion we traced the dead set symptom to the absence of this supply as a result of 4R16 being open-circuit. Awkward, that one.

Scan Derived Supplies

Why all these possible causes of no results? Because, apart from the regulated 200V line, all the other supplies in

the set are derived from the line output stage. Thus a faulty line output stage, or loss of line drive, shuts everything down. The EW modulator produces the 36V line (across 5C8), and the 12V supply is derived from this via a series regulator circuit (4VT6/7).

Focus Faults

Focus troubles are common on these sets, usually due to pin 9 of the tube base socket being corroded. The only sure cure is to replace the socket, using the modified type available from Rank. A temporary cure can be achieved by cleaning, but the corrosion is usually so bad that the socket pin is broken. Other things that may need to be checked for this fault are the focus unit 5RV2, which is mounted on the line output transformer, and $12R1\ (100k\Omega)$ on the c.r.t. base panel.

Excessive Width

Excessive width is an occasional problem. If the width control has no effect, check the associated transistor 4VT14 (BC148B) for being short-circuit. If this transistor is o.k., check the Darlington pair EW modulator driver transistors 4VT17 (BC157) and 4VT18 (2N5296). One of them may be open-circuit. Excessive width with bent verticals and no voltage at the collector of 4VT18 was traced to the EW modulator diode 5D7 (BYX71) reading about 10Ω each way.

Sync Problems

Next sync problems. For no sync, plug in another TBA950 sync/line oscillator i.c. If this doesn't solve the problem, check the video input coupling/biasing network 4C18 ($0.068\mu F$), 4D12 (1N4148), 4R50 ($1.2M\Omega$) and 4R51 ($470k\Omega$). If the sync is still poor, check whether the correct input is coming from pin 10 of the TCA270Q i.c. (T20 chassis) or pin 15 of the TDA2560 i.c. (T22 chassis).

If the line hold doesn't break correctly at each end of the control's range, check that 4R59 is $10k\Omega$ rather than $11k\Omega$ as originally fitted.

With field sync problems, the TBA950 i.c. is again suspect. If necessary, check the pulse integrating/feed components 4R53 $(4.7k\Omega)$, 4C20 $(0.0047\mu F)$, 4C7 $(0.047\mu F)$ and 4R22 $(22k\Omega)$.

Field Faults

For field collapse, first check the output transistors 4VT3 and 4VT4 (both type 17466) by substitution and adjust the field output bias control 4RV6. Check the condition of 4R8. If it's burnt up, replace it along with the biasing diodes 4D1/2/4. Other things that might need to be checked are the feed resistor 4R13 (if open-circuit, check the decoupler 4C4 for being short-circuit), the discharge transistor 4VT10 (BC252), 4R40 (8·2k Ω), the flyback clamp diode 4D3, 6R9 (1·8 Ω) on the convergence panel and the continuity of the scan coils. 4VT10 can be responsible for intermittent field collapse or intermittent lack of height. For height variations, replace the height control 4RV4 (100k Ω).

Signal Circuits

A common fault on these sets is intermittent black lines. Clean the pins of plug 3Z6, and remove the earth braid from pin 9 (Z905E decoder panel only), soldering it direct to the earth print adjacent to 3R65. Another cause of this

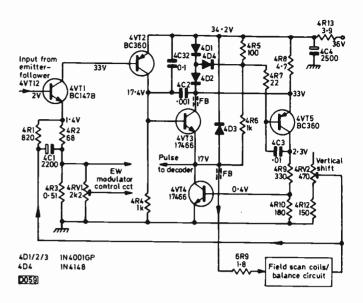


Fig. 2: field driver and output stage circuit.

trouble with the Z905E decoder is dirt or a thin film on the pins of the TCA800 demodulator/matrixing i.c. Scrape the pins carefully, taking care not to bend them. It's advisable to remove and replace the i.c. using an extractor and an inserter. The T603A/B tuner unit used in the T20 chassis can also cause this trouble: check by replacement.

The decoders used in the T20 and T22 chassis are completely different. The Z905E decoder used in the T20 chassis employs the earlier Mullard three-chip arrangement (TBA560C/TBA540/TCA800), with class A RGB output stages. The T22's decoder uses the later TDA2560/TDA2522/TDA2532 i.c. combination and class AB RGB output stages.

We'll deal with the Z905E decoder first. If the problem is a bright raster with flyback lines, check transistor 3VT10 (BC328) which forms a common low-impedance emitter load for the RGB output transistors. Also check the setting of 3RV13 (set black level) which biases 3VT10's base. This control may require adjustment if a new decoder panel is fitted.

A key check is the voltage at 3TP2. If this is 0.8-1V, the decoder is generally working correctly. If the reading is 2.5V and colour is restored after removing the colour-killer link 3LK2, the TBA540 i.c. should be replaced. If the reading is 4V, the burst signal is missing. The burst signal can be removed by shorting test points 3TP3/4: the set a.c.c. control 3RV2 can then be adjusted for 4V at 3TP2. If the reading is 6.5V, the ident is incorrect.

With no colour, check first that the 12V supply is present at pin 3 of the TBA540 i.c. If there's no voltage here, check whether the feed resistor $3R47~(10\Omega)$ is intact. If so, replace the i.c. If these points are in order, check the crystal, the TBA560C i.c. and the chroma delay line, all by substitution. Also check the line pulse clamp diode 3D2 (1N4148) and 3C22 (22 μ F) which decouples pin 13 of the TBA560C for shorts. 3C24 (10 μ F) is another possibility. Intermittent loss of colour is often due to the set a.c.c. control 3RV2.

The single T130A signals panel used in the T22 chassis combines the i.f., audio, decoder and RGB output circuits. If there's loss of colour, check the TDA2560 i.c. by replacement, and that the 12V supply is present at pin 8 of this i.c. If the supply is missing, check R98 (10 Ω) and C81 (100 μ F). Note that C84 (0·22 μ F) was a tantalum capacitor and was later changed to a polymylar type to overcome lack of colour or colour drop out. In the i.f. section of the

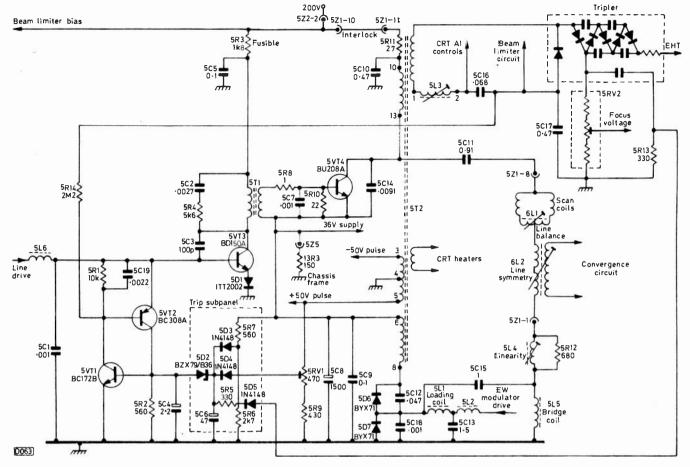


Fig. 3: The line output, line driver and overvoltage trip circuits (T134A line output panel). In earlier production models an 800mA fuse (5FS1) was included in series with 5R11. A short-circuit between the tripler's focus voltage terminal and chassis will also operate the trip, the high negative voltage which then develops across 5C17 being detected by 5VT2 via 5R14. In later production an 0 0027µF capacitor (4C33) was added between the collector and base of the EW modulator driver transistor 4VT18 on the scan drive (timebase) panel to eliminate possible line tearing at the top of the raster.

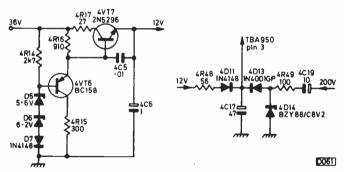


Fig. 4 (left): The 12V regulator circuit.

Fig. 5 (right): Power supply feeds to the TBA950 sync/line oscillator i.c. The 200V feed via 4C19, 4R49 and 4D13 provides a start-up supply. In later production a 1N4001 diode was used in position 4D11 to avoid possible failure of the oscillator to start.

panel, C16 was changed from $1\mu F$ to $2.2\mu F$ to avoid field bounce. For tuning drift, check the ZTK33 voltage stabiliser.

Returning to the signals side of the T20 chassis, excessive volume with the volume control having no effect, or alternatively intermittent loss of volume, can be due to pin trouble on the i.f. subpanel. Remove the panel and clean the pins. If there's no sound, check the sound output transistor 3VT14 and its constant-current feed transistor 3VT15 (both type BD166). If the fault is distorted sound, check 3R88 $(2\cdot 2\Omega)$ and the setting of the set audio current control 3RV9 – this should be adjusted for 0.44V across 3R88. If

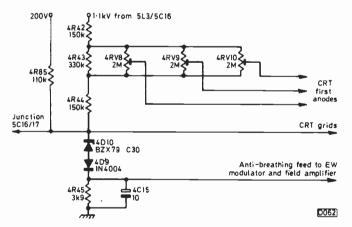


Fig. 6: The first anode supply and beam limiter circuit. The e.h.t. current returns to chassis via 4R42-4/4D10/4D9/4R45, 4R85 providing bias for 4D10. In the event of excessive e.h.t. current, 4D10 ceases to conduct and the negative voltage then present at the junction of 4R44/4R85 is applied to the c.r.t. grids, biasing back the tube. E.H.T. variations are sensed across 4R45, which provides an anti-breathing signal for the line and field timebases. 4R85 later changed to $150k\Omega$.

these points are in order, check the TBA120SB intercarrier sound chip on the i.f. subpanel.

The 33V stabiliser in the T20 chassis is type MVS460-1 and is mounted on the Z912D tuner subpanel. It's often the cause of tuning drift. If replacement doesn't cure the fault, change the tuner. Note that the T603A or T603B tuner is used in the T20 chassis, the tuner in the T22 chassis being type T603D.

Colour Portable Project

Luke Theodossiou

Part 2: The Signals Board

This month we are tackling the signals board, which is virtually identical to the one published in the September/October 1980 issues. The principal circuit differences involve the deletion of the teletext connections, removing the contrast control from the p.c.b. (since this can now be operated via the remote control) and some component pruning to simplify the circuit as much as possible.

The original design

For those readers who built the 1980 signals board, it is a simple matter to make it compatible to the updated one. All component references refer to the original circuit.

Remove: R2, R11, R13, R17, R19, R20, R22, R24, R25, R26, VR1, C26, C27, C28.

Replace with wire links: R23, R42, R43, R44, D2, D3, D4.

Changed values: R 14 is now 1k5. R 12, R 18 and R 21 are now 10k. VR2, VR3, VR4 and VR5 are now 470Ω .

Add: 100pF ceramic plate capacitor in parallel with R5.

The major difference between the two boards from a practical point of view is the different connections, although since every connecting terminal on both circuits is labelled, this should not result in any serious difficulties.

Circuit description

From now on, we shall refer to the new circuit, shown in Fig. 1. A full circuit description was given in the October/November issues and of course this still applies, but for the benefit of new readers, here's a brief account of how the circuit works.

The tuner used is a Telefunken unit which has the advantage over similar tuners of using a dual-gate MOSFET input stage resulting in better overall performance. A slight modification to the tuner is recommended and details are given in the section dealing with construction.

The output from the tuner is coupled to a ready-built and aligned i.f. module which provides the following outputs: a 1V pk-pk positive-going video signal which is fed to the colour decoder; a 3V pk-pk negative-going video signal which is used for sync separation on the timebase board; an audio signal controlled by an electronic attenuator (volume control) which is fed to the audio output amplifier; an a.f.c. signal for the tuner which is mixed with the incoming tuning voltage from the tuning potentiometers; and an a.g.c. output for the tuner.

The audio signal is fed to IC2 which is connected as a virtual earth amplifier and then to the loudspeaker. The addition of capacitor C31 ensures complete stability of the

amplifier under all operating conditions.

The 1V composite video signal is split into two paths by R2 and R5. The luminance content is delayed by 270ns by the luminance delay line DL1 after the chrominance content has been removed by the *LC* network C1 and L1. It is then capacitively coupled to the luminance processing section of IC3. The second path is connected to the resonant circuit comprising L2 and C4. This filters the chrominance information which is then fed to the chrominance section of IC3 via C6.

Single chip decoder

The TDA3560 is a single-chip colour decoder that combines all the functions required for the identification and demodulation of PAL signals. It also contains a luminance amplifier, an RGB matrix and output amplifiers which enable direct drive of the video output stages. It also features separate inputs for data insertion such as teletext, but these are not used in this project. It offers d.c. operated controls for contrast, brightness and colour saturation with a control range of roughly between 0V and +5V. This is conveniently derived from the remote control system, thus minimising the component count around the control pins.

The video output stages are of the class AB type noted for their good performance and low power consumption. The addition of another small signal transistor offers freedom of black level drift with temperature variations and better performance due to the extra gain being utilised in increased negative feedback.

The board also incorporates the +33V regulator for deriving the tuning voltage and the +12V regulator which powers all the small signal sections.

Construction

The p.c.b. copper track pattern and component location are shown in Fig. 2. Construction is very simple; we suggest you start by soldering all the low-profile components first and gradually progress to the i.f. module, heatsink and finally the tuner. We do not recommend the use of a socket for IC3 – the i.c. is more reliable than most sockets!

In order to increase the bandwidth of the tuner so that it doesn't interfere with the bandpass shaping characteristics provided by the SAWF in the i.f. module, a 1k resistor should be wired directly across the i.f. output coil inside the tuner. We suggest a very small resistor $(\frac{1}{8} \text{ or } \frac{1}{16} \text{W})$ and a little care.

Setting up information will be given in a later issue. Next month we shall deal with the timebase board.

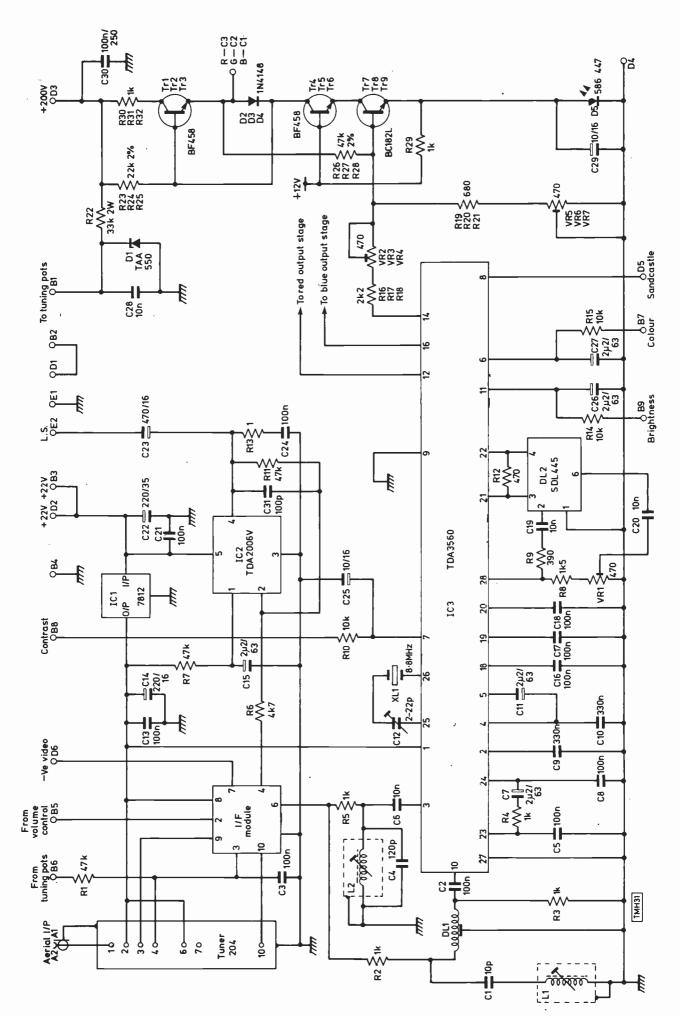
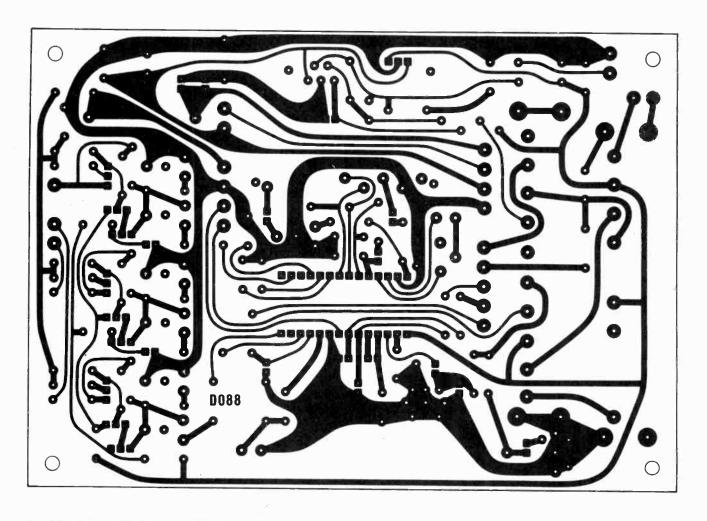


Fig. 1: Circuit diagram of the simplified signals board.



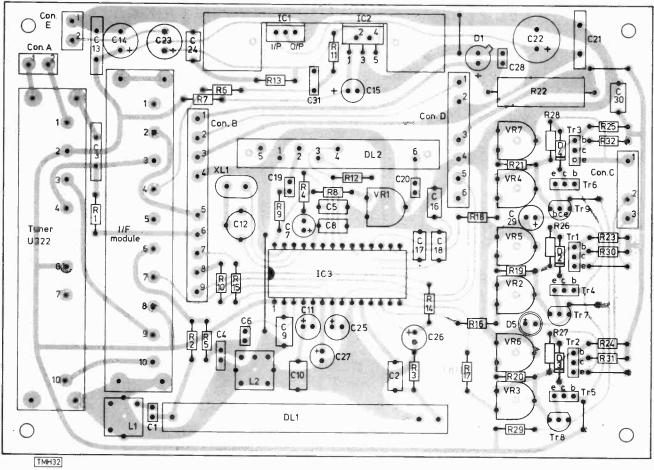


Fig. 2: The copper pattern (top) and component location diagram (bottom).

★ Components List

	Resistors: 0.25W carbon film, $\pm 5\%$ except where stated				
	Resist R1 R2 R3 R4 R6 R7 R89 R112 R8114 R8116 R8118 R8120 R8212 R8226 R827 R829 R829	ors: 0.2 47k 1k 1k 1k 1k 1k 4k7 47k 1k5 390 Ω 10k 470 Ω 10k 2k2 2k2 680 Ω 680 Ω 680 Ω 680 Ω 33k 22k 47k 47k 47k 1k 1k	2W ±2% ±2% ±2% ±2% ±2%	0.5W metal film	
ĺ	R31 R32 VR1 –	1k 1k VR7	470Ω	miniature horizontal mounting skeleton presets	

Semiconductors:

TAA550 D1 D2-4 1N4148

D5 RS Components 586-447


BF458 Tr1-6 Tr7-9 BC182L IC1 7812 TDA2006V IC2 IC3 TDA3560

Capacitors:

C1 10p ceramic plate C2 100n 100V Siemens B32560 C3 100n 100V Siemens B32560 C4 120p ceramic plate C5 100n 100V Siemens B32560 C6 10n ceramic plate **C7** Dubilier CEB2R263 63V 2μ 2 **C8** 100n 100V Siemens B32560 Siemens B32560 C9 330n 100V C10 330n 100V Siemens B32560 Dubilier CEB2R263 C11 2μ 2 63V 2-22p miniature trimmer C12 C13 100n 30V ceramic disc C14 220µF 16V Dubilier CEB22016 C15 2μ 2 63V Dubilier CEB2R263 C16 100n 100V Siemens B32560 C17 100n 100V Siemens B32560 100n 100V Siemens B32560 C18 C19 10n ceramic plate C20 10n ceramic plate C21 100n 30V ceramic disc 220µF 35V Dubilier CEB22035 C22 C23 470µF 16V Dubilier CEB47016 Siemens B32560 C24 100n 100V **Dubilier CEB1016** C25 10µF 16V C26 $2\mu 2$ 63V Dubilier CEB2R263 $2\mu 2$ C27 63V Dubilier CEB2R263 C28 10n ceramic plate C29 **Dubilier CEB1016** 10µF 16V C30 100n 250V Siemens B32560 C31 100p ceramic plate

Miscellaneous:

Tuner: Telefunken type 204 I.f. module: Ref. no. 39-13-09 L1 00D0-914-001 L2 PC501-L602 XL1 8.8MHz crystal DL1 Orega TLC1392 DL2 Sylvania SDL445 Heatsink for IC1/IC2 is 50mm length (i.e. half) of RS Components type 401-497 P.c.b. ref. no. D088 Molex 0.2" pitch connectors P.c.b. pillars



We understand from TW Electronics (Kennet Building, Woolton Hill, Newbury, Berks RG15 9U5) that they have experienced difficulties in supplying the i.f. module specified in the September/October 1980 issues. At the time of going to press we are informed that an alternative manufacturer for the module has been found and that delivery is imi-

Practical TV Servicing: Dealing with AFC Problems

S. Simon

AUTOMATIC frequency control (a.f.c.), like its sister automatic gain control (a.g.c.), is a feature that's rarely appreciated until it goes wrong. A.G.C. is simply a matter of adjusting the gain of a signal amplifier strip to cater for varying signal strengths, so that the output obtained from the amplifier remains fairly constant despite varying reception conditions. It's also a must in radio receivers – reception without it would be well nigh impossible.

The general public expects to be able to select a programme and receive it, and to go on doing so each time without retuning for optimum reception. To be fair, most tuners are perfectly able to do this without correction, i.e. once a particular frequency has been selected, the tuner will stay tuned to this frequency for a considerable period of time without drifting off frequency. It's inevitable however that sooner or later, and in some cases sooner, the setting will vary slightly, and the first casualty will be the colour. This is because the colour signal occupies a narrow frequency band at one side of the channel bandwidth, and is thus easily lost. It's most desirable therefore that some means of correction, i.e. a.f.c., is employed.

AFC Action

It's impractical at u.h.f. to alter circuit inductance, but it's quite easy to alter the capacitance. We've seen before in this series of articles — well, in the previous Beginners' Guide series — that some types of semiconductor diode are made so that the capacitance across them varies with the voltage applied across them — varicap diodes of course. As far as mechanical tuners are concerned, and as the correction required is only small, all that's necessary is to correct the frequency of the tuner's local oscillator. We can therefore use just a single varicap diode to apply a.f.c. to such a

tuner. More modern, i.e. varicap, tuners use varicap diodes to adjust the tuning of all the tuned circuits in the tuner – except the i.f. output tuned circuit of course. A tuning voltage swing of 0-30V will cover channels 21-65, and once the correct voltage is applied the tuner will produce the correct output frequency to feed into the i.f. strip where the main amplification and bandpass filtering take place. So we can apply our a.f.c. voltage to the common varicap diode tuning line.

If the tuning is inaccurate, the tuner's output will not correspond with the i.f. strip's tuned passband. This gives us a simple method of obtaining our a.f.c. voltage. At some point in the i.f. strip we can compare the signal with a fixed frequency, and use the output obtained as our control voltage. We use a circuit which produces zero output when the two signals are of identical frequency, the output being positive- or negative-going as the frequency of the input signal varies up or down. The control voltage is fed back to the tuner to correct the tuning error there. This is something of an over simplification, but serves to outline the basic idea.

Initial Tuning

When the set is first tuned in, or when it's being retuned to a different channel, it's an advantage to be able to render the a.f.c. inoperative. Otherwise it will be difficult to achieve accurate tuning. In many older sets a switch was fitted in an obvious position to enable this to be done. In some more modern sets a small rotary switch is fitted near the tuning presets, which may be found under a flap at the rear; in other sets the channel selector button defeats the a.f.c. action when pushed in and held.

If the desired channel can be tuned in accurately with

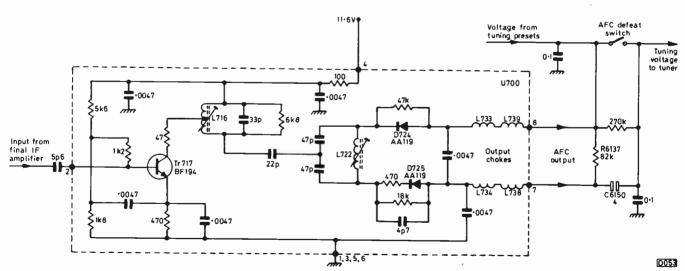


Fig. 1: The a.f.c. circuit used in the Philips G8 chassis. The a.f.c. voltage, which is developed across R6137, is applied in series with the tuning voltage from the channel selection presets. When the tuning is correct, the voltage across R6137 is zero. To prevent signal lock-out when switching to a new channel, the a.f.c. defeat switch is operated by the latch plate on the push-button selector. For ease of tuning, the a.f.c. defeat switch is also operated when a selector button is fully depressed.

the a.f.c. defeated, but is detuned when the a.f.c. action is restored, the reference, i.e. fixed frequency, coil in the a.f.c. circuit is in need of adjustment. First identify the correct coil, recheck the tuning with the a.f.c. switched off, restore the a.f.c. and tune the coil to get the same results as with the a.f.c. off. The setting should thereafter hold the channel even though the button or selector is slightly detuned. If you have the appropriate service manual, follow the instructions given for the correct setting up of the a.f.c. circuit – there may be more than one coil to adjust.

The Philips G8 System

Let's take a typical example, the a.f.c. circuit used in the popular Philips G8 chassis – see Fig. 1. As you can see, there's not a lot to consider. The a.f.c. module (U700) is located to the right of the tuner. Replacement modules can be obtained and fitted in a few minutes, but it's instructive to remove a faulty unit and strip it down. After the bottom cover has been removed, the small panel can be taken out for inspection. Before going this far however we would first check that the circuit is receiving its 11.6V supply (from TP19). This would hardly be in doubt, since the supply is common to other parts of the set.

Having removed the panel from the module, we can proceed to check the transistor and diodes in the usual way, but before doing this it's a very good idea to prove the continuity between the output chokes and pins 7 and 8. It's extremely likely that one of these will be found open-circuit, and with the aid of a magnifying glass you may be able to locate the break — it will probably be in the locality of the soldering post. Some dexterity is required to carry out the repair, but it can be done. If the chokes have continuity, the next thing to do is to check the back-to-front resistance of the two detector diodes.

With the unit repaired and refitted, adjusting the coil core nearest the rear of the set should prove that the unit is now fully functional. Slight adjustment of this coil core can sometimes help to clear vision buzz on the sound – when the buzz can be tuned out using the selectors, but returns as soon as the selector unit is restored to its "parked" position.

AFC Inoperative

If there's no difference whether the a.f.c. is defeated or not, and the tuning of the channel selectors is critical, it's likely that the a.f.c. is inoperative. This could be due to several factors of course, including the switch. It may be incorporated in the station selector unit and may be permanently lodged in the on position — when the switch closes, it shorts out the a.f.c. voltage. So the first thing to do is to make sure that the switch is off. Then check any plug and socket connection before moving on to the a.f.c. circuit itself. The circuit may consist of one or two transistors (with the second one used to amplify the control voltage), a couple of coils, a pair of diodes and a pair of output chokes in addition to the resistors and capacitors. In more recent chassis the a.f.c. circuitry is tucked away inside an i.c., but an external tuned circuit is still required.

Circuit Details

Let's take a closer look at the circuit shown in Fig. 1. An input from the collector of the final i.f. amplifier transistor is fed via the small 5.6pF capacitor to the base of the a.f.c. transistor Tr717. The primary and secondary windings L716 and L722 of the a.f.c. discriminator transformer are both tuned to the vision i.f. carrier frequency (39.5MHz).

Should the output from the i.f. amplifier vary due to mistuning, the discriminator circuit will be detuned and instead of 0V (the balanced condition) appearing across the output pins 8-7 a positive- or negative-going output voltage will appear. This, as you can see, is added to the voltage from the tuning potentiometers. In short then a shift in signal frequency unbalances the a.f.c. circuit, as a result of which a correction voltage is produced and applied to the tuner to correct the error.

On the Bench

If the G8's selector unit is examined, the small button at the rear will be found to lift a spring from the print when it's depressed. When the spring is in contact with the print, the a.f.c. is shorted out ("defeated") and the channel can be accurately tuned in by means of one of the small tuning wheels. A.F.C. action is restored by pressing the button, thus lifting the spring. Ensure that this is happening, and that the contact is good. With the unit in its parked position, the button is permanently depressed and the a.f.c. is operative – provided the a.f.c. module is functioning.

If the tuning is changed when the a.f.c. action is restored, the previously mentioned coil core is in need of adjustment. The top of the coil can is covered (initially) with paper, which identifies it. The fine trimming tool required to adjust the core can be used to carefully puncture the paper at the rear end of the can and locate the coil: the heavy-handed should remove the paper and use a light to locate the core.

We don't wish to flog dead horses, but the reason we chose to deal with the G8's a.f.c. system (and thus the G9 also) was that the U700 module is likely to give trouble leading to the set being left without a.f.c., the effects of this not always being apparent because of the tuner's inherent stability. Just to make one point again, the usual cause of failure is open-circuit output chokes.

Having said that the tuner is inherently stable, we must hasten to add that the selector unit is not. This is because of poor contact between the leaf springs and the print: careful cleaning will put this right once the two halves of the unit have been separated. Cleaning is by spirit, not by switch cleaner, by the way. We mention this because poor contact here can throw suspicion on the a.f.c. module. Just remember that hinging the unit down shorts out the a.f.c., so that any tuning inaccuracies must then be due to the selectors — or to the components that provide and stabilise the tuning voltage supply, or the tuner unit of course . . . Finally, in awkward cases of tuning troubles the non-polarised electrolytic C6150 is not above suspicion, and in some sets the capacitors which decouple the tuning line $(0\cdot 1\mu F)$ here) can give rise to difficulties.

CORRECTIONS

Last month's issue seemed to be bedevilled by more silly slips than usual. Apart from the literal in the leader, points we've since noticed are as follows:

- (1) Fig. 1, page 352. The electrolytic that decouples the U4 supply to the TBA800 audio i.c. is Co1, not Ca1.
- (2) The colour portable power supply regulation performance (page 365) mains voltage fluctuations of \pm 20% (not 2%!) are reduced to below 1%.
- (3) The zener diode in the Sanyo VTC9300 VCR's 12V regulator circuit (mentioned on page 373) is a 6.2V type (not 10V). Some confusion can arise since the circuit in the manual shows a voltage reading of 10.6V across the diode.

Long-distance Television

Roger Bunney

As a result of solar activity during late February and early March there has been an increased number of reports of signals received via F2 layer propagation — a welcome continuation of signals I'd thought we'd seen the last of until (hopefully) next winter. Unusually, the reception has been more from a southerly/south easterly direction, giving enhanced reception from Zimbabwe on many days. In fact from March 1st to the 18th, Zimbabwe was received (signals of sorts, anyway) on most days, sometimes with Ghana on the same channel (E2). Hugh Cocks (East Sussex) even reports receiving Dubai ch. E2 at 1000 GMT on March 13th.

Cyril Willis (Cambridge) also logged ZTV ch. E2 on several days, though farther north Arthur Milliken (Wigan) was generally unsuccessful despite considerable monitoring. ZTV and Ghana ch. E2 were logged here at Romsey on several days: perhaps the best reception was on the 7th, when additional F2 signals were received from Russia (ch. R1). The first sighting of Gwelo/ZTV using the PM5544 test pattern was reported by Hugh Cocks on the 19th!

An aurora on the 5th was widely reported, with enhanced signals from around 1530 GMT, fading out at 1800. The second phase of the aurora apparently started at around 2200, and continued until well after 2400. During the first phase, several Scandinavian Band I stations, northern/Scottish BBC Band I transmitters and RTE (Eire) ch. B signals were received in southern UK. Despite the disruption of the ionospheric conditions, extremely strong ch. E2 signals were received here from the south via F2 the following morning – a test raster followed by a programme, starting at 0820 GMT.

Sporadic E conditions have been improving slowly as the main SpE "season" approaches. Strong ch. R1 signals from CST (Czechoslovakia) were seen on February 25th, with the EZO test pattern. The tropospherics have been mainly

quiet, apart from a lift on the 26th when many W. German, RTL (Luxembourg), French and Benelux signals were received in the eastern and south eastern parts of the UK, in Band III and at u.h.f.

Our Australian correspondents Robert Copeman, Wenlock Burton and Norman Edge report continuing F2 reception, with Vladivostok ch. R1 being received on the 15th, both on test pattern and with programmes, and further evidence of the same signals on the 16th. Todd Emslie remarks that his ch. R1 reception near Sydney has been the strongest he's ever seen.


CB Interference

Interference of two types from CB equipment has been reported — harmonic interference and overload breakthrough. The harmonic radiation, appearing at around 54MHz in Band I from equipment operating in the 27MHz band, is a problem that's likely to get worse. Some CB units produce more harmonic radiation than others, the "Midland" series apparently being without any harmonic suppression (at least the cheaper models). The radiation can be suppressed only at source — once the operator can be located. Since operators give unusual call signs and no home address, the only way of doing this is to contact the local CB club or one of its members.


Firms dealing in CB accessories can provide in-line low-pass filters that have an insertion loss of under 1dB and provide attenuation of over 40dB above 30MHz. Such firms can be found by referring to CB publications, e.g. Breaker and CB World. When the trouble is overload interference due to the proximity of a CB transceiver on the other hand the fault lies with the TV set. It can normally be overcome by fitting a high-pass filter in series with the Band I feeder – before any amplifier that may be used. Such 75Ω filters as the Post Office type 45A provide over 40dB attenuation below 40MHz, with a low insertion loss above 45MHz.

Amateur TV Handbook


The British Amateur Television Club recently sent me a copy of their new book, the Amateur Television Handbook, by John Wood and Trevor Brown. It runs to 100 pages and includes practical sections on aerials, receivers, transmitters, cameras, pulse generators, PAL colour – in fact all you need to know about amateur TV transmission/reception. One section even gives details of



The AFN-TV (Munich) test pattern, which is commonly used in N. America. Photo courtesy Alexander Wiese.



The standard EBU test pattern – with Dutch greeting! Photo courtesy Ryn Muntjewerff.



Satellite reception of the familiar Russian 0249 test pattern by Steve Birkill, at $3.675\,\text{GHz}$.

simple modifications to the ELC1043/05 u.h.f. tuner to enable it to cover the 430MHz band. I can highly recommend this to all readers interested in ATV activities, and feel that for a specialist publication the price is very reasonable – £2.35 including post and packing to non-members of the BATC, from BATC Publications, 14 Lilac Avenue, Leicester LE5 1FN.

News in Brief

A scheduled TV service has been started in Burma, using system M and equipment provided by Japan. There's a two-hour programme period during week days and more during the weekends...Quatar is to open a high-power ch. E37 transmitter covering the whole gulf area...China is to start a second TV network with transmissions at u.h.f.

The East German DDR-2 Helpterberg ch. E22 transmitter is now in operation.

Turkey via SpE?

The latest EBU station supplement reports that the Turkish broadcasting authority TRT opened a 5kW e.r.p. ch. E3 transmitter at Bagisli on November 11th. This suggests that reception from a new country may be possible during the coming SpE season, probably via double hop. The co-ordinates are 44E03 37N43, and the transmissions are horizontally polarised.

Monitoring the Low VHF Band

The 30-50MHz band is used extensively in the USA and Canada for mobile police communications and other utility purposes (paging stations etc.). Most SW receivers end their coverage at 30MHz, while v.h.f. receivers covering the spectrum above this point tend to be expensive and in short supply. The Radio Shack/Tandy company however have on offer in their retail outlets an American Realistic "Patrolman 50" for only £39.50. This has five bands – MW (a.m.), v.h.f. 88-108MHz, v.h.f. 108-174MHz, 450-512MHz (using an internal wire aerial) and, of greatest interest, 30-50MHz. All bands except MW are for f.m., and all v.h.f. bands use an extending whip aerial. Typical sensitivities, according to the service manual, are 7µV for the 30-50MHz and 88-108MHz bands and $10\mu V$ for the 108-174MHz band. The set is a portable type, and an external aerial can be connected on all the v.h.f. bands. It

GOLDEN ANODISED AERIALS: SUPERB ECONOMY AMPLIFIERS; EST 26 YRS. ALL PRICES INCLUDE VAT. EST, 26 YRS.

Masthead Amps	Турэ	Gain	Price	
Astrax 1441	VHF/UHF	21dB	£12.82	
Astrax 1450 LN	Bands 4&5 (TV)	28dB	£15.49	
Astrax 1455	Bands 1&3 (TV)	25dB	£16.81	
Astrax 1520	power unit for above	e amps	£9.15	
All mast amps require a 1520 power unit.				

26 YEARS

SPECIAL OFFER HIRSCHMANN ROTATOR
ESTABLISHED

IMPORTANT Quote TVM
For highly graphic lists and
Brochure Send 52p. Refund of
30p on 1st purchase over £5.

Stockists of the finest aerials available in Britain:
OPTIMAX (Malta)
FUBA TV & FM aerials (W.Ger.)
MARGON TV aerials (Hol.)
UKW FM aerials (E.Ger)
ANTIFERENCE TV & FM aerials (U.K.)

The fabulous golden anodised FUBA XC391

£39.95

We specialise in Rotator & DX work. Bands I & III stocked.

ASTRA (GOLDEN D.I.Y.) AERIALS SOME OF OUR SUPERB TV & FM AERIALS.

Name	Group:W/Band	Gain dB	Price	After discount	
Margon 103 (TV)	both stocked	19.5/21.5	£61.41	£52.19	
Margon 91 (TV)	both stocked	18.5/20.5	£44.16	£37.53	
Fuba 91 (TV)	both stocked	18.5/20.5	£48.61	£43.75	
Optimax 14 (FM)	Band 11 W/B	14	£57.50	£48.88	
Optimax 8 (FM)	Band 11 W/B	9.5/10.5	£32.54	£29.29	
Fuba 8 (FM)	Band 11 W/B	10.5	£40.85	£36.77	
Over 3,000 aerials stocked, all transmitters, poles; lashings; rotators; clamps; wall brackets; amplifiers; diplexers; triplexers; notch filters; coax white or brown.					

Many of our customers come from recommendation. 53 WHITEHORSE ROAD, CROYDON, SURREY.

 Nr. Spurgeons Bridge
 Tel: 01-684 4300


 Open 9.00-5.30 TUE-SAT.
 01-684 5262

 Closed 12.30-1.30 Closed All Day Mon.
 24 hr. answering service

FM & TV AERIALS AND ROTATORS ON DISPLAY

South West Aerial Systems

10 OLD BOUNDARY ROAD, SHAFTESBURY, DORSET. SP7 8ND tel.0747 4370




The Wolsey 'Quicksilver' (model HG36) is an economically priced high gain multiple director system intended for fringe/weak signal use. Made by Wolsey Electronics, one of Britain's foremost aerial/MATV manufacturers, the HG36 features full BASC electrical/mechanical standards and designed for extreme environmental exposure. The aerial is available in grouped versions (A, B, C/D) with a forward peak gain of 18dB. and a front/back ratio of 25-30dB.


South West Aerial Systems provide a comprehensive service for all types of TV/FM aerial system — local, fringe and DXing — and backed with an indepth knowledge of reception engineering by noted experts in the field. Customer consultancy is available to resolve reception difficulties. We also manufacture a Band 1 aerial range.

Wolsey HG36 'Quicksilver' (state group)	£31.50
Labgear CM7068 3 stage 'group' head amplifier (29dB gain, Group A	۹.
4dB NF, 12 volt operation)	£19.75
Labgear CM7061 12 volt 23mA power supply (mains)	£14.00
Jaybeam GPA27 a full ¼ wave lightweight ground plane (adjustable	
27-54MHz)	£22.50
Pye/Labgear Model 7056 Teletext adaptor (SAE leaflet)	£228.50

All prices include VAT/packing/carriage.
Our 1981 catalogue costs 45p. Please include SAE with all enquiries.



TVR (Rumania) network identification.



TVE (Rumania) station identification, ch. R3.

Photographs courtesy Henny Demming

uses four SP7 batteries or an external 120V a.c. input (not 240V!). I've been using one of these sets for two years and can recommend it – the Tandy catalogue number is 12-776. A similar radio set, called the Portavision 5, catalogue number 12-775, is available in the USA, covering Band I (ch. A2 upwards) and Band III for TV sound, but with easy modification can reach down to ch. E2 sound. When switching between bands, different front ends are brought into circuit rather than just switching in different coils!

From our Correspondents . . .

Petri Pöppönen (Lahti, Finland) has now heard from East Malaysian TV at Sahab: they confirm his reception of their Network 3 on November 7th last from the ch. E2 Limbang transmitter, which runs at only 10kW e.r.p. (the

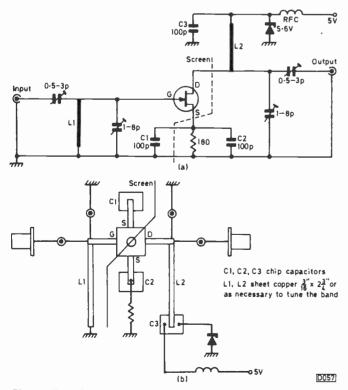


Fig. 1: Experimental gallium-arsenide f.e.t. u.h.f. preamplifier constructed by Jerry Pulice. (a) Circuit. (b) Layout.

only ch. E2 transmitter incidentally, and not others listed elsewhere). Petri also suspects that he's receiving weak signals from the Russian Stat-T satellite (99°E) at 714MHz. The craft is a hundred miles over his horizon (-1·5°), so the signals would be received via tropospheric scatter. Our Indian friends tell us that the Stat-T programmes now run daily from 1300-2200, 1015-2200 on Sundays (Madras time). The new direct broadcast craft will operate at 754MHz, replacing the 714MHz transmissions. Changeover is expected later this year.

A long letter from Jerry Pulice of Staten Island, NY, USA contains much of interest. His F2 successes have included W. Germany, France, UK, Sweden and Zimbabwe - all with pictures. Unusually, Jerry uses a crystal lock for the various line standards. His equipment is certainly sophisticated. In answer to a query of mine regarding a 655-line TV standard, Jerry comments as follows: "It's a non-broadcast standard that's been used for film production cinema producers have been using TV equipment for movie production in the USA, later transferring from tape to film for release in the form of 35mm prints. The quality obtained is fairly good. Part of the Star Wars sequel was shot in this way and most people didn't notice, even with 70mm film stock. The industry wanted a 24 frame/second TV standard that was as close as possible to the 525-line standard (15,734·26/60Hz), and the answer was 655 lines (15,720/48Hz). It's too bad that a world standard can't be achieved: it seems that we shall forever be saddled with the 50 and 60Hz difference. An interesting point is that in Venezuela both 50 and 60Hz mains supplies are found depending on where the local power supply company got its generators. So you get 525- and 625-line transmissions, depending on the station's location. This means that when you change channels you may have to fool around with the hold controls. That's the legend anyway, but I think it's true. Incidentally, WNEW (ch. A5) have switched over to a new World Trade Centre transmitter and use the PM5544 test pattern, with identification MTM-NYC!"

Finally, Jerry gives details of an experimental u.h.f. preamplifier he's built, using a Mitsubishi MCF1400 gallium arsenide f.e.t. (see Fig. 1). The performance is remarkable – gain 25dB, noise figure less than 1dB, and overload proof. The device is expensive however (\$28) and narrow band. Construction is reasonably straightforward, but the power supply must be well regulated and care taken since the device can be destroyed if incorrectly powered.

Fault Report

Mick Dutton

Rank Z718 Chassis

The complaint with a set fitted with the Rank Z718 chassis was field foldover at the bottom and a trapezium shaped scan at the top. Adjusting the height control would simply move flyback lines up and down the screen, but tapping the panel would cure the fault. We eventually discovered that the trouble was due to the top field linearity control 4RV3 being intermittently open-circuit at one end, a replacement providing a complete cure.

Quite a common fault now on these sets seems to be failure of the line hold control, due to dirt on the track.

Rank T20 Chassis

A Bush set fitted with the T20A chassis was brought into the workshop with the complaint that it was intermittently dead. We switched on, but nothing happened. So we checked the power supply module's output, which was correct at 200V. There was no voltage on the main chassis however – due to plug/socket 5Z2 being open-circuit on the earth connection side.

A case of intermittent tripping on one of these sets was traced to the 36V zener diode 5D2 in the trip sensing circuit.

Thorn 9800 Chassis

We've had several sets fitted with the Thorn 9800 chassis for attention recently. The first one suffered from intermittent tuning drift, which could occur when the set had just been switched on or when it had warmed up. It was also sometimes apparent on one channel only. These sets use touch tuning, so to decide whether the fault was in the touch tuning department or on the tuner panel we fitted the latter in another set, which promptly produced the same fault. The TAA550 tuning voltage stabiliser and the tuner unit were both replaced in turn, but the fault persisted. We then noticed that there are a couple of AA143 diodes in series with the TAA550 stabiliser. Replacing the one on the chassis side (W13) cured the fault, though the diode worked perfectly when tried in another set. Presumably the heat used to unsolder and solder it had cured an intermittent connection in the glass body of the diode.

The second of these sets led us a real dance — the complaint was no raster. Initial checks revealed that the main power supplies were in order and that a very faint raster could be obtained by advancing the preset brightness control. The first anode and e.h.t. voltages were low, so it seemed likely that something in the line output stage was amiss. The line output transformer is of the diode-split variety, so we decided to try a new one. This made no difference, neither did a replacement line output transistor and tuning capacitor. Every component on the line output panel was checked and found to be o.k. The line drive waveform was checked with the scope, and corresponded exactly with that shown in the manual. Time to look elsewhere.

Disconnecting the line scan coils made no difference, neither did removing the scan correction transductor. The

only possibility left was the convergence circuitry, so I started disconnecting the feeds to this from the line output stage. When C504 ($0 \cdot l\mu F$) was disconnected, up came a lovely picture. This capacitor couples line flyback pulses to the blue width coil L503 in the blue lateral convergence circuit (see Fig. 1). Close inspection revealed that L503 was slightly discoloured, and when its resistance was compared with that of another coil in a working set it was found to be a virtual short-circuit.

Intermittent loss of colour was the problem with another of these sets, and a scope check revealed that the level of the reference signal dropped when the fault was present. So we checked around the TBA395 reference oscillator i.c. with the freezer, and found that when C190 $(0.0039\mu F)$ was cooled the colour reappeared. A replacement provided a complete cure.

Colour was the problem with another of these sets, which was at a house in a heavily wooded area where ghosting was a problem. The set would work perfectly elsewhere, but on a signal with bad ghosting the colour would drop out on ITV during commercials. A friend suggested I try a modification that was introduced on later versions – adding a $12k\Omega$ resistor (R.270) in series with C194, and this provided a complete solution.

A frequent trouble spot on these sets is the soldering on the line output panel, under sockets PL851 and PL852. Symptoms are an intermittent dead set, field jitter or field collapse.

If the set fails to start up from cold, it's worth checking the 10µF tantalum capacitor C720 in the ramp generator transistor's base circuit (this capacitor, and resistor R740 in series with it, were deleted in later production).

Print Faults

A couple of awkward faults due to cracked print have come our way recently. The first was on a Philips set fitted with the G8 chassis, the symptom being that the set would die very occasionally - usually in the middle of the customer's favourite programme. I had the set for several days, but it worked perfectly: back in the customer's home, it started to act up again. When I ait last saw the fault, I made checks and discovered that the power supply was working and that the h.t. supply was reaching the line output transistors. I suspected line oscillator failure, but whilst trying to take voltage readings on the timebase panel the set came back to life. The transistors and capacitors around the line oscill'ator were changed, but the trouble remained. I eventually found that there was a crack in the print from the cathode of D4513 to earth - this diode is in series with the emitter of the line oscillator transistor. The print from this point passes very close to the panel fixing screw, and the crack had occured close to this point.

The second case concerned a set fitted with the Pye 741 chassis, the symptom being intermittent loss of EW correction. The fault was not tap sensitive, and could occur

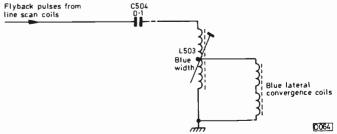


Fig. 1: The blue lateral convergence circuït used in the Thorn 9800 chassis.

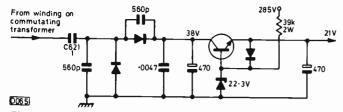


Fig. 2: 21V regulator circuit, Grundig 5010/6010 series.

at any time. The EW modulator diodes and the three transistors in the drive circuit were changed: no difference. We tried to take voltage readings under the fault conditions, and eventually found that the voltage at the junction of the modulator transformer T588 and C589 (4.7 μ F) was different from that at R610, which is in series with the drive to the transformer, though these points are directly connected. The print path was carefully traced, and a crack was found above the line output transistor heatsink. Linking this cured the problem.

Distorted Sound

The complaint with a Grundig 6011 colour set was sound distortion. When we checked, we found that the set would operate normally for a few minutes, after which the sound would gradually become distorted. Easy we thought, change the TBA800 audio i.c. No difference! So we monitored the 21V supply to the i.c., and found that though this was correct with the volume at a low level, the voltage began to drop and vary in sympathy with the sound as the volume was advanced.

The supply is obtained from a winding on the commutating transformer in the line timebase, via a rectifier and a simple stabiliser circuit (see Fig. 2). The voltage at the collector (input) of the stabiliser transistor was found to be low, at only 25V instead of 38V, and as the setting of the volume control was advanced the voltage fell to just 20V. Hence the stabiliser circuit couldn't operate correctly. The rectifier circuit itself was in order. The feed comes via a $1\mu F$ capacitor, C621, and when this was bridged up came the volume and the sound returned to normal. C621 had fallen in value to $0.2\mu F$, increasing the supply impedance and thus resolucing the output when a load was applied.

Grumdig Model 1510

The owner of a Grundig 15 10 portable colour set cornplained that sometimes when he turned the set on it made a "pinging" noise and kept going on and off. The "pinging" turned out to be the commutating transformer rattling. This sort of thing is usually caused by dry-joints in the line output stage, so we removed the back with some confidence. There were several bad dry-joints, but the fault was still present after these had been resoldered.

We next found that the width control was inoperative, due to the control transistor $Tr\,524$ (BC237S) being open-circuit base-to-emitter. After replacing this the width control worked normally and the set seemed fine. When we turned it on next morning however the original fault was present – it cleared before any action could be taken. The set was left switched on, and when the test card appeared later in the morning we noticed that the width was a little wide. Tr524 had again failed, and whilst replacing it we noticed that C517 $(0.47\mu F)$, which is in series with the load winding on the width control transductor, had a black burn mark near one of its leadout wires. When the outer casing of this capacitor was broken away, we found that large areas of the foil

inside were burnt. Fitting a replacement cured the Tr524 failure problem and the hunting effect when the set was first switched on.

It's unusual to find a capacitor in series with the width transductor load winding – it's not present in the larger-screen Grundig models.

GEC Portable

A GEC 3133 monochrome portable was brought in as dead. When switched on however it worked for a while then died. The set is one of those using a transistor pump power supply circuit, Tr451 (BU111) being the pump transistor. Replacing this cured the fault, but I've since been told that other causes of these sets switching themselves off after a period of use are D451 and D452 (both type 1N4004) and C451 $(0.022\mu F)$. These components are in Tr451's base circuit.

Fuse Blowing

The problem with a 20in. Decca colour set (88 chassis) I was called to see was no results. The mains fuse had blown, but a quick check proved that the bridge rectifier diodes and the regulator thyristor TY600 were o.k. So I replaced the fuse and switched on. Up came the picture - and remained. The grey scale needed adjustment, but I couldn't find anything else wrong. A few days later however the customer called back to say that the set had gone dead again, and this time the fuse was blackened. Once more the bridge rectifier diodes and thyristor read o.k., but a replacement fuse blew just after I switched on. So I connected the meter across the power supply output, fitted another fuse, and switched on and off. The h.t. rose to the correct 165V. Maybe the overcurrent protection trip, which fires a crowbar thyristor, was operating? There were no h.t. shorts however, and the line output transistor was o.k. Next disconnect the tripler and try again: the line output stage came to life, and this time the fuse didn't blow. So I replaced the tripler and switched on again - only to be greeted by a loud bang as the mains fuse shattered.

I checked the wiring connections, and was just about to condemn the new tripler when I noticed that R330 ($2.7k\Omega$) and R331 ($33k\Omega$) looked as if they'd been getting a bit warm. Now these two resistors are on the earthy side of the e.h.t. circuit, their junction being taken to the beam limiter circuit. When measured, their total resistance was only 160Ω . Fitting replacements of the correct value cured the fuse blowing, and after adjusting the grey scale again the set produced an excellent picture.

Philips G8 Chassis

We've encountered a couple of interesting faults recently on the Philips G8 chassis. The first was on one of the earlier sets, with the separate i.f. and decoder panels. The customer's complaint was that the channels would change on their own, which proved to be so – the tuning would drift by two-three channels. The a.f.c. was defeated by holding the tuning button in, and things then returned to normal. I've had cases of similar symptoms due to dry-joints in the a.f.c. can and poor contact of the small ceramic capacitors here (the cement continuing too far down the leads). All the joints were resoldered and the can replaced, but the fault was still present. Substitute panels were then tried, and it was discovered that the fault was on the tuner subpanel. A look at the circuit suggested that the most likely culprit would be the $4\mu F$ non-polarised electrolytic (C6150)

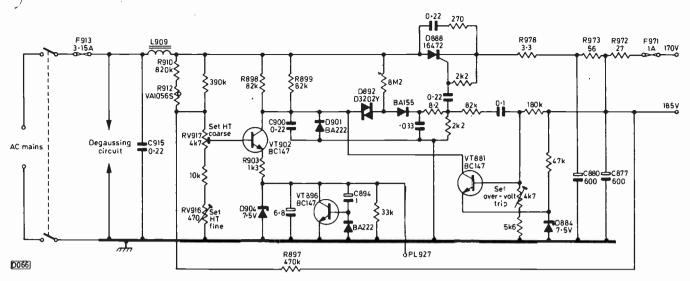


Fig. 3: Regulated power supply circuit used in the Pye 725 etc. chassis. If the zener diodes need to be replaced, use type BZX79C7V5. To reduce drift and improve the regulation, the following modifications were introduced in late production: R898/899 changed to $56k\Omega$, 1W; R910/R912 deleted; R897 changed to $330k\Omega$ and R903 to 680Ω ; an $82k\Omega$, 1W resistor (R929) added between the collector of VT896 and the cathode of the thyristor D888.

which smooths the a.f.c. voltage, and after replacing this no further trouble was experienced.

The second G8 was one of the later type with the single i.f./decoder panel. The complaint was picture jitter, which turned out to be h.t. hunting due to the over-voltage circuit operating. So we changed the h.t. rectifier thyristor and adjusted the presets. Everything seemed fine. Two days later however the customer complained that the same thing was happening. The h.t. was found to be high again, so this time the trigger diac and the control transistor were replaced and the circuit was set up once more. The next day there was a repeat call, and the h.t. was high at around 220V. This time however adjusting the set h.t. control had no effect, and when the 470k Ω resistor (R1368) in series with the control was checked it was found to be completely open-circuit. We assumed that its value had been drifting gradually, so that resetting the h.t. had made the circuit operational for short periods.

Pye 731 Series Power Supply

Intermittent field bounce was the problem with a Dynatron set (Model CTV20) fitted with the Pye 741 chassis. The diagnosis was jitter due to the over-voltage protection circuit in the power supply tripping, so we measured the h.t. voltage which was high at 198V, even with both the coarse and fine controls backed off fully. Any slight voltage rise would operate the trip.

In the past I've found that the first thing to check when this sort of fault is present is the voltage across the 7.5V zener diode D904 (see Fig. 3) in the control transistor's emitter circuit. If this diode goes open-circuit, the transistor's emitter voltage follows its base voltage and there's no regulator action. If the diode is o.k., the next thing to check is the two resistors in the charging circuit that fires the diac to trigger the thyristor. These are R898/9, both $82k\Omega$, and both can go low in value. Another possibility is a leaky thyristor, though I've found this to be unusual. In this particular case none of the above faults was present, the trouble being eventually traced to the feedback resistor R897, which had fallen in value.

It's quite common to find these sets dead due to a fault in the power supply. If the set is a Dynatron model however the fault may be on the control panel rather than the power supply panel. This point can be checked by unplugging the flying lead to PL927. If the set then works, the fault is on the control panel (see later).

Given a dead power unit, the first thing to check is for 250V a.c. at the anode of the thyristor. If this is present, the continuity of the mains switch, the fuse and choke L909 has been proved. Next check whether there's any voltage at the cathode of the thyristor. If the voltage is low, at approximately 100V, it may just be that there's a dead spot on the coarse set h.t. control, in which case it's best to fit a replacement. If there's only some 5-10V present, the cause of the problem is usually that the 3.3Ω surge limiter section (R978) of the power resistor is open-circuit. If there's no output at all, there are probably no pulses to trigger the thyristor. Check for 7.5V across D904: if this is missing, either D904 or the slow-start transistor VT896 is shortcircuit. If all's well here, check for voltage at the collector of the control transistor (VT902). If this voltage is missing, check whether the clipper diode D901 is short-circuit or VT881 and/or D884 in the trip circuit is short-circuit. Less likely possibilities are an open-circuit thyristor or diac.

D884 and VT881 can be damaged by a dry-joint on the input choke L909. The result in this case can also be a large hole in the board. While a patching up job will work for a time, it's very likely that the choke will become noisy and will probably fail again after a short time.

An unusual fault I've had twice is the power supply taking a long time to get going, due to C894 ($1\mu F$) in the slow-start circuit. In both cases the capacitor measured o.k. out of circuit.

In the case of a dead Dynatron, if disconnecting PL927 brings the set back to life check the 6.2V zener diode D1022 on the control panel – it will probably be found to be short-circuit. VT1019 (BD131) and D1020 (1N4148) may also be damaged. If VT1019 has gone short-circuit collector-to-emitter, approximately 9V will have been applied to the remote control receiver, which will probably mean that the 5.1V protection zener diode in the receiver will have gone short-circuit. Any other faults in the remote receiver unit are best dealt with by obtaining an exchange panel from Philips!

A confusing fault on these Dynatron sets occurs when the 33V supply fails, for example if the TAA550 has gone short-circuit. There are no channel lights, giving the impression that the fault is in the remote control receiver or on the control panel.

Developments in Projection TV

Vivian Capel

PROJECTION TV has been a part of the domestic television scene since the earliest days — in the thirties. The period of its greatest popularity was in the mid-50s, when the standard c.r.t. screen sizes were only 9 and 12in. Most of the projection sets of those days were self-contained, with the projection unit and the screen combined in a single cabinet: the screen sizes were modest by today's standards. Other larger systems projected the picture on to a separate screen.

The development of large-screen, wide-angle c.r.t.s put paid to domestic projection systems for some years, though enthusiasts claimed that they gave the better picture when correctly set up – the overall focusing was certainly better. In recent years there's been a general tendency towards smaller TV screen sizes, with portable models becoming increasingly popular. At the same time however there are now probably more domestic projection TV systems on the market than for many years, mainly as a result of technical developments and an increased market for such sets in the USA and Japan.

The problem today of course is colour. Though systems using a single colour tube and a lens have been produced and sold, the brightness of the projected picture is limited. So colour projection sets generally employ three tubes, one for each of the primary colours red, green and blue, with various lens systems. This makes them proportionately more expensive in comparison to conventional sets than their monochrome counterparts of old.

Basic Optical Systems

There are two basic optical systems used in domestic projection TV equipment, the Schmidt type and the refractive lens system. Fig. 1 shows the basic Schmidt system (the technique was originally devised for astronomical photography). A small c.r.t., operated at high e.h.t., projects a picture on to a mirror. The mirror then reflects the light back through a correcting lens on to the screen. The use of a combined mirror/lens system is optically efficient and thus capable of producing a bright picture. All the early monochrome domestic projection sets sold in the UK used a modified version of this system – extra mirrors were employed so that the light path could be "folded", thus reducing the overall size of the unit. The optical system employed was the famed Mullard one.

Current Techniques

Direct projection systems, giving a colour display and using the basic Schmidt technique (in triplicate) with a separate screen, became popular in the USA some years ago – mainly for use in shops and bars. As those familiar with the old UK domestic monochrome projection sets will know however, a certain amount of maintenance is necessary. To reduce this problem, the US Advent Corporation developed the lightguide tube. This is a projection tube in which the Schmidt mirror is housed within the tube itself (see Fig. 2) – a sort of integrated Schmidt system. Sets using integrated Schmidt optics have been distributed in the UK – in fact the current Panasonic

Model TC6200G is of this type.

Most of the domestic colour projection systems at present on sale in the UK use three tubes, with three refractive lenses, to project the three primary-colour pictures on to the screen (see Fig. 3). The current Advent, Grundig, Mitsubishi, Philips, Sharp, Sony and Toshiba models are of this type. There are two main differences to be found in these models. Some, such as those from Grundig and Philips, have separate projection and screen units. The Japanese manufacturers on the other hand tend to favour integrated projection/screen models, with an extra mirror to deflect the output from the projectors up on to the screen, which is mounted above. As industry watchers would expect, Sony do it somewhat differently from everyone else they project two light beams on to the screen, one a combined red/blue picture, the other the green one. The red and blue pictures are combined, using a dichroic lens system, before being projected.

The differing complexity of these systems is reflected in their prices. The Panasonic projection system with its lightguide c.r.t.s and folded light path comes at the top end of the range. In the middle come folded light path models using a refractive lens projection system. At the lower end of the price range come the relatively simple two-unit models with refractive lenses. Folded light path models tend to be more expensive due to the additional mirror, more complex cabinet and the need for extra electronic raster correction. Whilst the Schmidt system is inherently more efficient than a single lens arrangement, the difference in light outputs is in practice not great with current techniques. To obtain a brighter picture, all these models use a directional, aluminised screen – this provides a gain of about ten compared to an equivalent flat matt screen.

Mullard Empress III System

In fairly recent times a Mullard group set about the task of investigating how a low-cost projection system giving superior performance in terms of brightness and overall focus quality could be achieved. The result is the Mullard Empress III projection system, which reverts to the use of the basic Schmidt optical technique. The group investigated all possible projection methods, and came to the conclusion that a Schmidt package offered the best solution. The use of a lightguide tube, and techniques in which dichroic lenses are used to combine the primary-colour pictures before projection, were rejected on the basis (mainly) of complexity and manufacturing cost. Lightguide tubes could also be a deterrent to users because of the cost of replacements.

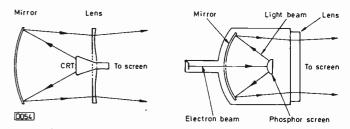


Fig. 1 (left): The basic Schmidt optical system.
Fig. 2 (right): The integrated Schmidt lightguide tube.

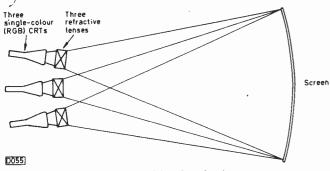


Fig. 3: Use of three tubes with refractive lenses.

Refractive lens systems were rejected on the basis that they introduce an unnecessary optical limitation to the system's performance. The Mullard group point out that earlier work, in producing the Pye Mammoth projection system for professional use, led to the development of advanced optical replication techniques, making it possible to produce a high-quality correction lens, with good overall focusing, at low cost. The optical system used in the Empress III can resolve 1,000 TV lines over most of the viewing area, with a minimum resolution of 600 TV lines at the extreme corners

of the screen. This is better than the system's overall resolution (500 lines).

The three tubes used in the Empress III projection system are the P8-110GK, P8-110BF and P8-110YA, for green, red and blue respectively. They have conventional $6\cdot3V$, $0\cdot3A$ heaters, and operate at 30kV – just 5kV higher than the $2\frac{1}{2}$ in. MW6-2 tube used in the original Mullard monochrome projection system. The beam current is typically $100\mu A$, giving a screen dissipation of 3W. The focusing electrode requires 7-9kV, with 1kV on the first anode.

Two models, with different screen sizes, are envisaged by the Mullard designers — one with a 4ft. diagonal screen and a projection distance of 6ft., the other with a 6ft. screen and a 10ft. projection distance. The only change, apart from the screen, would be the need for a different correction lens. The three projectors are mounted in-line horizontally, with their axes converging on a single point at the centre of the screen: the angle from one axis to the adjacent one should be 7°. Included with the deflection yoke are two centre-tapped convergence coils for vertical and horizontal adjustment.

It will be interesting to see whether setmakers take up the Empress III system.

Letter from America

Jim Edwards

A POST in the New World, primarily promoting the sales of European consumer i.c.s to the colonials, was recently offered to me, so I thought why not? That's how I came to board a 747 at Heathrow one Monday morning, and was then subjected to one of the bumpiest Atlantic crossings so far. I'm sure that any TV set on board would have disintegrated, but thank God and Boeing they don't build avionics that way.

Eleven hours later I checked in at my hotel and turned on the customary TV set. Not much happened. Turn off and on again, still nothing other than a silly lamp telling me which channel I was supposed to be tuned to. Think that maybe I'm not doing things properly, so change channels and turn up the volume. Still bugger all. Resort to first principles and thump set. Again no effect, so turn off and take shower. Return to set twenty minutes later and turn on again. Sound of degaussing circuit doing its thing, but everything otherwise dead. Decide h.t. supply has failed, so search back of set for cut-out button. None to be found, so take easy way out — write note of complaint and head for bar. Set fixed and working again next day, so suspect a dead fuse.

During next three weeks, find that all TV sets in hotel rooms at least produce a picture first time, though on one the scan yoke was about 15° off angle (not easy with a PIL tube!), giving the most amazing convergence etc. Write another letter of complaint. Don't nowadays carry a screwdriver with me, otherwise I might have been tempted. Many of the sets here have hex-headed screws, à la Rediffusion, to stop unofficial tinkering.

And so I got over the initial pains. What's American TV like nowadays? Well, it's on for 24 hours a day, and some of the material (mainly imported from the UK – Dr. Who every night of the week!) is worth watching. Not all sets produce terrible pictures – only most of them, because they're misadjusted. The NTSC colour system doesn't seem to produce quite such bad results as I'd been led to expect, only a very little adjustment to the hue control being

required (for those not familiar with the NTSC colour system, the hue control adjusts the phasing of the colour demodulators, and is set for optimum flesh tones).

Once you've adjusted the hue control, the only other adjustment I've found necessary is to the channel — and thereby hangs a problem. There are so many to choose from, even though most of what's available is not worth watching. Where I am at the moment, I have signals on channels 2, 4, 5, 7, 9, 10, 11 and 12 (v.h.f.), and 24, 38, 44 and 56 (u.h.f.). There's some duplication, due to networking, but there's still a choice of some eight programmes most of the time.

Now these signals account for only the off-air transmissions. Being connected to a cable network would give me a choice of up to 32 (at present) stations, piped in from other areas, also locally generated items such as stock exchange figures. With that sort of selection, by the time you decide what to watch it's all over.

One of the main advantages of the cable systems is that they put on new movies long before these get to be shown by the networks. You have to pay for the privilege of course, but since it's about the same as a UK TV monthly rental it's reasonable enough. In fact the cable TV business is the fastest growing segment of the US consumer electronics market at present. The colour TV set market itself is around ten million sets a year, growing at a rate of about 2% a year.

The first TV manufacturer I visited was Zenith which, unlike other companies in the field, is concerned with consumer electronics only. The company produces some two million colour sets a year, and I'd say its R and D operation compares with the whole of European Philips TV. The Japanese setmakers are well established here – familiar names like Toshiba, Matsushita, Sony and Sanyo, all with local factories. In fact it reminds me quite a bit of the UK!

When I've had a chance to nose around the manufacturers a bit more, to examine the products and designs, I'll be reporting back further.

VCR Clinic

Steve Beeching, T.Eng. (C.E.I.)

The play key of a JVC HR4100 portable VCR ejected almost as quickly as it was pressed. If it was held down the recorder would play, though for only a short while. The cause of the trouble was failure of the cassette compartment lamp.

A similar problem occured on another of these machines, but this time was more intermittent. There are several safety circuits that will cause unthreading, so each has to be monitored. Is the capstan motor running? If so, is the head drum revolving, and are both spools rotating and driving the tape counter? Each of these points may need to be checked, visual inspection usually being adequate. With this particular machine we noticed that when the problem occurred the head drum was not revolving, the cause being a faulty drum motor.

Ferguson Videostar

A reader of *Television* came along with his Ferguson Videostar VCR, the problem being intermittent unthreading, creating problems with timer recordings some twenty-forty minutes into the programme. We found that after such a period of time the take-up spool would start to revolve erratically, the take-up tension being low. The trouble was overcome by cleaning all the surfaces with AF spray and adjusting the forward tension.

Apologies Department

I received a number of complaints about being too hard on Grundig following the notes on the 2×4 machine in the March issue. So I checked up on the situation in this area,

and discovered that dealers had sold some 75-100 machines that had no faults at all, only some five having come to me for attention. I must also mention that I sell the 2×4 plus machine myself, and have had little to complain about. So don't take everything too much to heart, and remember that the faults sent to me to put right are usually the ones that others won't touch – a sort of "the buck stops here!".

Also Fig. 1 in the March issue is inaccurate – it was "got at" by the editor. (Fig. 1 this month shows the luminance playback/drop-out compensation system accurately.)

Wobble

The problem with a couple of VCRs that came along recently was picture wobble. The first was a JVC HR3660, and a replacement head drum motor soon put matters right – after setting up the servo of course. The second machine was, dare I say it, a Grundig $2 \times 4!$

The wobble occurred about three-quarters of the way through the tape, and after some checking I noticed that the tension arm was then vibrating. This could be felt with one's finger: a bit of finger pressure either way and it stopped. Fortunately Peter (he who knows Grundigs better than I do) arrived on a flying visit. A short time later, after changing the sequence module which contains the tension electronics, we concluded that the fault was due to one of the tape drive motors. That's to say, I said I thought it was a motor going lumpy, Peter thought it was a sensor optocoupler. We'd no proof of either diagnosis, except that there was an a.c. waveform on top of the d.c. motor supply. I sent for a motor and changed it, which is no mean feat and decidedly not advisable without the correct equipment. Anyway, the fault was still present, so I changed the optocoupler. Peter, being a smarty pants, was proved right. Motto: change the easier bits, even if it's more difficult to do it another way. Or something like that.

New Audio Head

The new audio head for a Grundig 2×4 plus machine – see the April VCR Clinic – duly arrived and was fitted with very little trouble. The ceramic parts of the head assembly

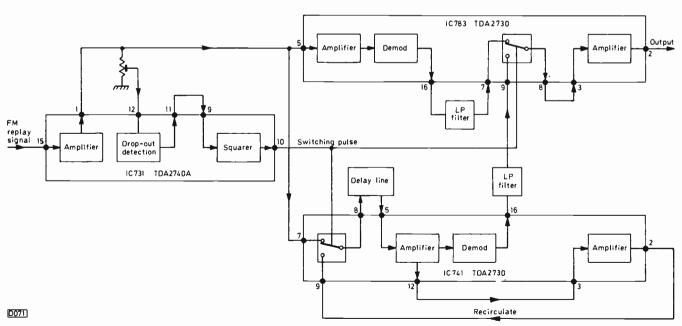


Fig. 1: The luminance playback/drop-out compensation system used in the Grundig 2×4 VCR. When a drop-out occurs, the f.m. playback signal envelope collapses. This is detected by IC731, which produces a switching signal at pin 10 to operate the electronic switches in IC783 and IC741. As a result, the signal is obtained from the 64μ sec delay line. In the event of a sustained drop-out (longer than one line), the signal is recirculated via pins 12, 3, 2, 9 and 8 of IC741.

are tape exit guides. I found it reasonably easy to carry out alignment for a symmetrical f.m. replay, with the head actuator disconnected of course. Only the audio bias signal needed altering, in accordance with the markings on the head - coloured blobs.

No Signals

A new, stock JVC HR3320 came in with no E to E video - that's to say, there seemed to be no output from the tuner. This was rather strange, as faults in this area have been few. With a cassette inserted and the record button pressed, there was indeed no output. An oscilloscope check showed that there was no signal at TP72, i.e. at the video output from the tuner/i.f. panel. There was a signal at TP12, i.e. at the input to the video i.c. - IC201, type AN345 - but nothing at its output (TP41). A replacement AN 345 i.c. put that right.

Spotty Picture

Finally this month an HR4100 that led us a bit of a

dance. The customer had complained of spots on the picture, and the dealer had diagnosed the need to clean the static discharge brushes. This had made no difference. The "noise" consisted of fine black spots around areas of the picture with the sharpest focus or h.f. transients. Now this pointed to a number of possibilities - say the replay limiters and carrier balance. Adjustments here made the flecks worse, not better, but before changing the limiter i.c.s one has to consider other possibilities. The record carrier frequency and deviation for a start, in case there was over recording. The f.m. record and replay levels were all right, and the problem was still with us. Next try adjusting the replay preamplifier equalisation - and find that one of the damping controls, R33, was slightly out. Correct adjustment of this with a test tape cured the problem: this fault took a fair while to sort out, but I've never said that servicing VCRs is an easy task.

There was an editorial slip in our note on the Sanyo VTC9300 VCR last month - the zener diode (D712) in the 12V regulator circuit is a 6.2V type, not 10V (beware - the circuit in the manual shows a reading of 10.6V across the diode ...).



DERS PCB SE

All boards are epoxy glassfibre and are supplied ready drilled and roller-tinned.

Any correspondence concerning this service must be addressed to READERS' PCB SERVICES LTD, and not to the Editorial offices.



August 1979

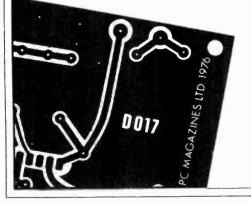
August 1979 September 1979 October 1979 October 1979 November 1979 January 1980 February 1980 February 1980 March 1980 May 1980 June 1980 July 1980 Sept/Oct 1980 January 1981 December 1980 December 1980 January 1981 January 1981 Feb/March 1981

May 1981

1 toject		
Ultrasonic Remote Control	D007/D008	£3.85 per
Teletext Decoder Power Supply	D022	£3.75
Teletext Decoder Input Logic	D011	£12.50
Wideband Signal Injector	D031	£1.00
Teletext Decoder Memory	D012	£10.50
Teletext Decoder Display	D013	£11.00
Teletext Decoder Switch Board	D021	£1.75
CRT Rejuvenator	D046	£3.00
Colour Receiver PSU Board	D052	£4.00
Colour Receiver Signals Board	D053	£10.75
Commander-8 Remote Control System	D054/5	£6.00 per
Colour Receiver Timebase Board	D049	£17.13
Colour Pattern Generator	D062	£14.50
	D063	£9.15
Teletext Decoder Options Board	D064	£8.50
Teletext Decoder New Mother Board	D065	£6.00
Simple Sync Pulse Generator	D067	£4.00
New Teletext Signal Panel	11331	£8.00
Teletext Keyboard	D057	£3.50
Teletext Interface Board	D058	£5.00
Colour Receiver Remote Control	D066	£5.00
Remote Control Preamplifier	D061	£3.75
Teletext/Remote Control Interface	D070	£9.50
LED Channel Display	D071	£4.00
Improved Sound Channel	D072	£3.25
Monochrome Portable Signals Board	D074	£6.25
Monochrome Portable Timebase Board	D075	£7.75
Monochrome Portable CRT Base Board	D076	£1.00
New CTV Signals Panel	D077	£9.50
Small-screen Monitor Board	D078	£8.50
Video Camera Pulse Generator Board	D079	£4.50
Video Camera Video/Field Timebase Board	D080	£5.50
Video Camera Power Supply Board	D082	£2.00
Video Camera Line Timebase/H.T. Board	D083	£4.00

D086

£4.50 £6.75



Prices include VAT and post and packing. Remittance with order please. NAME	Please sup	oply p.c.b.(s) as indicated below:		
NAME	Issue	Project	Ref.	Price
NAME				
NAME				
NAME				
ADDRESS	Prices incl	lude VAT and post and packing. Remittance w	ith order please.	
		•		
Post Code	NAME_	•		

Switch-mode Power Supply

Service Bureau

Requests for advice in dealing with servicing problems must be accompanied by a 75p postal order (made out to IPC Magazines Ltd.), the query coupon from page 435 and a stamped addressed envelope. We can deal with only one query at a time. We regret that we cannot supply service sheets nor answer queries over the telephone.

LUXOR 2621

The fault with this set is field jitter when the height is increased or on channel change. The boost voltage is correct at 700V: when this is reduced, the field jitter stops but there's lack of width. We've tried replacing the field timebase valves (PC92 blocking oscillator and PL508 output), and have also changed the electrolytics in the PL508's cathode circuit and carried out a suggested modification in the field oscillator circuit (adding a $390 \mathrm{k}\Omega$, $\frac{1}{2} W$ resistor and $1 \mu F$ capacitor in series between the anode and chassis, readjusting the height and linearity controls), but the fault remains.

The link between the field and line timebases is the fact that the field charging circuit is fed from the boost rail, as is usual in hybrid sets. The problem you describe is very common on this chassis, and is due to instability in the line drive circuit. It should show up only when the height or the boost voltage is excessive. Unfortunately however the component tolerances on some sets are such that jitter occurs at normal settings. If the filter network modification in the field oscillator circuit has not cured the fault, try the following: add a $220k\Omega$, 1W resistor and $50\mu F$, 50V capacitor in parallel between the collector of the line driver transistor Q751 and chassis, and a $50\mu F$, 25V electrolytic from the cathode (pin 7) of the PL508 to chassis.

PYE 697 CHASSIS

For some weeks the colour has been coming and going, but recently it's been very weak when present. The colour can be restored by overriding the colour killer – but goes negative when changing channels!

The trouble could be due to the reference oscillator preset control RV10 being out of adjustment, but more likely the tuning of the ident coil L27 has become capacitive – a half turn clockwise should remedy this.

BUSH TV161 SERIES

The problem on this set affects the lower v.h.f. channels. With the contrast set at minimum, two or more vertical white lines are present — usually two on the left and one at the centre of the screen. When the setting of the contrast control is advanced, the interference spreads right across the screen. The line timebase valves have been replaced without improving matters.

Make sure that plug/socket 6/2 and the line output transformer frame are firmly earthed, ensure that the line output transformer screening can is present, and check that the aerial input lead is not routed past the back of the

receiver. If these measures fail to provide a cure, fit a capacitor of not more than 10pF and not less than 8kV rating between the top cap of the PL504 line output valve and chassis. This capacitor can be made from a section of "figure eight" mains lead, with the conductors left parallel for about four inches.

THORN 1500 CHASSIS

When the brightness is turned up to nearly maximum, everything white appears very white – as if over-contrasted. The picture is only fairly good with the brightness set at a lower level.

The video output transistor VT9 (suitable types BF178, BF257A or BF336) could be defective, but it's far more likely that one or other of its two series-connected collector load resistors R40 and R41 has increased in value. Also check the video output transistor's base coupling capacitor C37 (64 μ F), and C38 (12 μ F) which smooths the h.t. supply to the video output stage.

PYE 569 CHASSIS

The trouble with this set is loss of field sync – the field can be locked for a few seconds by adjusting the hold control, but then slips. Several transistors (sync separator VT11, field sync pulse clipper VT12, and field oscillator VT6) look as though they could be responsible, but replacing them has made no difference.

VT6 is only half the field oscillator stage in this chassis, the triode section of the PCL805 field timebase valve forming the other half. A new valve may well cure the fault, but first check the value of R108 $(1.5 M\Omega)$ which is in series with the field hold control – it often changes value on these sets. If the fault persists, check the value of the sync separator's base bias resistor R125 $(4.7 M\Omega)$, then check the 330pF capacitors C87/C89 in the filter circuit between VT11 and VT12.

THORN 9000 CHASSIS

There's a good picture on this set, but on dark scenes field flyback lines are present. Removing the aerial makes no difference, and the lines cannot be tuned out.

It seems that the field flyback blanking system is not operating properly. The best thing to do would be to check with a scope that field flyback blanking pulses are passing from the collector of VT401 in the field oscillator stage via plug/socket 22/1 and 4/6, then R172, to pin 6 of the SN76227N chroma demodulator and luminance/chroma matrixing i.c. If they are, the chip itself is suspect.

RIGONDA VL100

All the transistors in this set are strange Russian types. I'm having difficulty with replacement timebase transistors. Any suggestions?

There are no recommended alternatives unfortunately, so substitutes must be tried on a trial and error basis. We've found that a couple of AC188 transistors can be used in the field output stage, though heatsinks may have to be added. An AU110 will work in the line output stage, though it may be necessary to adjust the values of the flyback tuning capacitors C81/2 to get the width right. Most of the other transistors used in the timebases are types MN38A, MN40, MN41, and KT315. The KT315 can be replaced with a BC107/8, an AC187 will replace the MN38A, while the MN40 and MN41 can be replaced with an AC188. A BF337 can be used to replace the KT601A video output transistor if necessary.

PHILIPS TS7 CHASSIS

The trouble with this portable (Pye T175) is lack of brightness. With the brightness control turned to maximum the picture becomes brighter but is still too dark.

The first thing to check is the voltages in the video output stage – there should be 3.9V at the emitter, 4.1V at the base and some 65V at the collector of TS20. Last time we had this problem it was due to a changed value resistor, and TS20 (BF337) had to be replaced as well. In this connection note that the emitter of TS20 is biased from the 10.8V rail via R190. If all is well here, make sure that the beam limiter diode D18 (V06C or BY206) is not open-circuit, then if necessary check the brightness control potentiometer, its series resistor R195 (820k Ω), and the first anode supply circuit, which includes the brightness preset R200.

THORN 9000 CHASSIS

The problem is field collapse. When this first happened, the field output transistors VT406/7 were changed, restoring the picture – but for only a couple of minutes or so.

The simplest course would be to change the two driver transistors VT405/8, the output transistors VT406/7, the diodes W406/7/8 in the output stage bias network and check the associated resistor R405 (4.7Ω). Check that the output stage mid-point voltage is 10.9V, and ensure that the c.r.t. Aquadag coating is earthed to the c.r.t. base panel.

GEC 3135

There's a strange fault with this portable. The set is dead until I parallel a $140\mu F$ electrolytic across C405. It then starts up. C405 has been renewed, but I still have to connect a capacitor across it to get the set to start.

C405 is one half of a capacitive potential divider which provides a kick-start voltage. The other components in the start-up circuit should all be checked therefore — C404 (680µF), R403/4, $2.7k\Omega$ and $150k\Omega$ respectively, and D403 (1N4004). If everything is in order here, it could be that the SN76544N/07 sync/timebase oscillator i.c. IC251 is reluctant to start working.

KÖRTING SOLID-STATE COLOUR CHASSIS

This set would blow the mains fuse, then work o.k. for a few weeks with a new fuse. On the last occasion however R1019 burnt out when a new fuse was fitted and the set was switched on, and D1011 was found to be short-circuit.

D1011 produces the 220V supply (U3) for the RGB output stages, by rectifying the positive-going flyback pulses at tap h on the line output transformer. R1019 is the associated $2\cdot7\Omega$ surge limiter resistor. The most likely cause of the trouble is that the reservoir capacitor C1030 ($2\cdot2\mu F$), or maybe the decoupler C1032 ($0\cdot15\mu F$), is short-circuit or leaky. If these capacitors are o.k., we suggest you disconnect the U3 supply and try again. "Possibles" further along the line are C606c (100 μF) and C251 ($0\cdot1\mu F$).

ITT VC200 CHASSIS

The line hold is very unstable, though lock can be obtained by adjusting the line oscillator coil L56. Unfortunately lock is lost when the channel is changed. The picture will also drift from left to right. The PCF802 line oscillator valve has been replaced, and the flywheel sync discriminator diodes D7/8 have been checked.

Start by shunting a $33\mu F$ or $25\mu F$ electrolytic capacitor across the line oscillator h.t. supply (HT5) in case the smoothing electrolytic C87 is open-circuit. If the fault remains, check R146 (150k Ω) which biases the cathode of the triode section of the valve, then check the $47k\Omega$

resistors R139 and R142 which provide pulse coupling/integration in the discriminator circuit. If you have a scope, confirm the presence of a sawtooth waveform at the anode of each discriminator diode, and that line sync pulses are arriving at both cathodes via C115. If the fault is stubborn, check the value of the discriminator load resistors R143/4 ($2.2M\Omega$).

DECCA 100 CHASSIS

The fault with this set is that all of a sudden the picture will bow in at the sides, i.e. the width will reduce by about three inches at either side of the centre line, the width at the top and bottom being nearly correct. There's also a vertical line about an inch from the left — this is normally present at switch on, but disappears after a few seconds. The fault is temperature sensitive, i.e. switch off for a while and normal results are restored, operate the set with the back off and the picture is perfect for hours.

This is not uncommon on these sets, and is usually due to dry-joints on the line output panel — at the EW modulator transformer T402 or sometimes at the filter coil L401 or the associated plug pins where they solder to the print on the panel.

THORN 1613 CHASSIS

There's an odd audio fault on this set — weak sound, which fades completely when the volume control is moved to increase it! The voltages in the audio circuit seem to be o.k., the volume control itself is all right, and the voltage across it rises and falls as the slider is moved.

The volume control acts on pin 5 of the TBA120C intercarrier sound i.c. This pin is decoupled by C47 (2.2 μF). If the voltage across C47 is about 2.5V at maximum volume, touch either side of the audio coupling electrolytic C58 (0.22 μF) with your finger. If a rasping buzz is heard, suspect the TBA120C i.c. and its l.t. supply feed resistor R32 (680 Ω). If not, the TAA611/B12 audio output i.c. is probably responsible for the fault.

RANK A816 CHASSIS

The picture collapsed to a 4in. band across the centre of the screen, with foldover at the top and a bright white line at the bottom. The picture was restored by replacing the lower field output transistor 3VT14 (BC323), but on two further occasions it's gone again. All the voltages in the field timebase are normal when the set is working, so I'm a bit puzzled.

3VT14 seems to be vulnerable in this chassis – 3C32 was changed from $1\mu F$ to $1.5\mu F$ to provide increased protection, and it's recommended that this capacitor should always be replaced at the same time when 3VT14 has to be replaced. If further difficulty is experienced, replace both field output transistors, using a BC287 if possible in the 3VT13 position, the field coupling capacitor 3C31 $(1,000\mu F)$ and the flyback diode 3D7.

QUERY COUPON

Available until 17th June, 1981. One coupon, plus a 75p (inc. VAT) postal order, must accompany EACH PROBLEM sent in accordance with the notice on page 434.

TELEVISION JUNE 1981

TELEFUNKEN 711 CHASSIS

The trouble with this set is bad raster distortion – apparently something is wrong with the NS correction circuitry. Any stock troubles here?

Check the NS driver and output transistors T501 (BC327) and T503 (BD177) – they are inclined to go short-circuit base-to-emitter. Also check for dry-joints on the NS phase coil L501.

THORN 1600 CHASSIS

The trouble with this set is that the field output i.c. burns up. This has happened twice so far, and I suspect that the replacement i.c. may have been defective. Most of the components around the i.c. have been checked.

It's important to ensure that the supply to the i.c. is not excessive – it should be 28V at pin 10. If it's high, the shunt

regulator may be inoperative due to R157 (39 Ω) being open-circuit. Things to check if necessary in the field output stage are the coupling capacitor C99 (1,000 μ F), C91 (0.001 μ F) in the stabilising network, and the feedback resistor R103 (22 $k\Omega$). We assume that the replacement i.c. was of the fully winged type.

KUBA FLORENCE

When a tape is being played back through this set from a Sony SL8000UB VCR, the top of the picture is distorted, with vertical lines curling around to an almost horizontal position.

As with other sets using a TBA920 sync/line oscillator i.c., pin 10 of the i.c. should be connected to chassis for VCR use. If off-air reception is affected when this is done, add a switch to short out the components connected to pin 10.

TEST CASE

222

Each month we provide an interesting case of television servicing to exercise your ingenuity. These are not trick questions but are based on actual practical faults.

TV sets are not all pictures and colours, as we discovered this month. Among the queue of sets awaiting attention in the workshop we found a monochrome table model fitted with the Philips E2 chassis. The job card said "weak sound", and as we'd been battling with intermittent faults and horribly complicated circuits all day we turned to this set for some light relief — and to restore our faith in the triumph of logic over obscurity! On test, the sound was indeed weak, but with a degree of hum and background noise way above the normal level. With the volume control turned to maximum, the sound level was rather less than what would be the normal listening level.

The arrangements used in the sound channel in this chassis are quite conventional, consisting in the main of two chips — a TBA120AS intercarrier sound i.c. and a TDA2611AQ audio amplifier/output i.c. The only feature that's a bit unusual is the use of a BC636 transistor (TS425) as a simple emitter-follower shunt stabiliser for the 23V supply to the audio chip. Our first suspicion was naturally that the supply voltage to this chip was incorrect, due maybe to TS425 or the decoupling electrolytic C425 (470 μ F). The voltage at pin 1 was correct however. Back to the intercarrier sound chip then.

Voltage checks on all pins were made with the multimeter, but all were within 10% of those shown on the circuit diagram. We concluded therefore that the chip itself was innocent, which seemed to be born out by the "lively"

response at the various pins. Adjustment of the quadrature coil S401 was next tried, but no improvement was obtained — in fact adjusting the coil produced little effect. Attention was next turned to the 6MHz input to the chip. This comes from a tuned circuit at the output of the TDA2541 i.f. amplifier/demodulator i.c. The tuning of this circuit was found to be spot on, and in fact the full output was being passed to the intercarrier sound chip.

Capacitor trouble maybe? The TBA120AS's supply decoupling electrolytic C409 (220µF), and C406 (1µF) which couples its output to the volume control, were next checked. Both proved to be in order! What had we overlooked? See next month for the answer, and for another item in the series.


ANSWER TO TEST CASE 221 - page 382 last month -

Our Sony KV1822UB last month was suffering from the no signal condition, because virtually no tuning voltage was reaching the u.h.f. tuner. As the circuit we showed made clear, the sliders of the tuning potentiometers RV151-8 are each linked to the base of the output emitter-follower transistor Q155 via a diode. These diodes are included to isolate the unselected potentiometers, preventing them from upsetting the tuning voltage obtained from the selected potentiometer.

Now in circuits of this type these diodes sometimes become faulty, causing tuning problems. None of them had become leaky or short-circuit however, as we first suspected. Apart from this, the diode associated with the selected potentiometer has to be switched on somehow to get the required voltage at the base of Q155. In this circuit R168 ($8.2M\Omega$) is included for the purpose – and was found to be completely open-circuit, leaving the diodes "wagging their tails in the air" as our engineer put it.

When making tests in this and similar circuits, it's important to bear in mind that the source impedance of the tuning voltage at the base of Q155 is very high. Thus application of an ordinary multimeter here will vastly alter the tuning voltage.

Published on approximately the 22nd of each month by IPC Magazines Limited, King's Reach Tower, Stamford Street, London SE1 9LS. Filmsetting by Trutape Setting Systems, 220-228 Northdown Road, Margate, Kent. Printed in England by Carlisle Web Offset, Newtown Trading Estate, Carlisle. Distributed by IPC Business Press (Sales and Distribution) Ltd., Quadrant House, The Quadrant, Sutton, Surrey SM2 5AS. Sole Agents for Australia and New Zealand Gordon and Gotch (A/sia) Ltd.; South Africa – Central News Agency Ltd. Subscriptions: Inland £10, Overseas £11 per annum payable to IPC Services, Oakfield House, Perrymount Road, Haywards Heath, Sussex. "Television" is sold subject to the following conditions, namely that it shall not, without the written consent of the Publishers first having been given, be lent, resold, hired out or otherwise disposed by way of Trade at more than the recommended selling price shown on the cover, excluding Eire where the selling price is subject to currency exchange fluctuations and VAT, and that it shall not be lent, resold, hired out or otherwise disposed of in a mutilated condition or in any unauthorised cover by way of Trade or affixed to or as part of any publication or advertising, literary or pictorial matter whatsoever.



COLOUR BAR GENERATOR

- Now Available with Sound Modulator
- Built-in rechargeable battery PLUS Mains Unit.
- Push-Button operation selects: Colour Bars, Red Raster, Crosshatch, Grey Scale and Peak White.
- UHF or VHF Output, plus (optional) 1V P to P Video.

COMPARE OUR PRICE & SPECIFICATION AND SEE WHY HUNDREDS OF SERVICE ENGINEERS, BROADCAST ENGINEERS, UNIVERSITIES AND TECHNICAL COLLEGES, WORLD WIDE, CHOSE **THE N7118**

SPECIFICATION

Line frequency: $15,625 \text{ Hz} \pm 0.1\%$ Field Frequency: 50 Hz ± 0.1%

Interlace: 2:1

Colour System: PAL

Standard 75% Saturated, 100%

Amplitude Colour Bars

SOUND

Carrier frequency: 6 MHz or 5.5 MHz Modulation: 1 KHz Sinusoidal/Unmod.

Output: 1V P to P Positive

into 75 ohms



INTRACEPT

EXTRACT FROM APRIL 1980 TELEVISION MAG.

"The N7118 was substituted for our Philips PM5509 and used for some weeks on all bench repair jobs. It worked well, providing over a millivolt of u.h.f. signal without any sign of modulator or receiver overload . . ." "This bar generator really came into its own in field servicing. The ten-hour capability of the internal battery last for many weeks of field servicing . . . "

PRICES	TOTAL
N7118 Kit £49.95 + VAT. & PP	£59.50
N7118 Built & Tested £75.00 + VAT & PP	£88.25
Sound Module (kit) £8.95 + VAT	£10.29
Sound Module (Built) £9.95+ VAT	£11.44
Video Module (kit) £8.95 + VAT	£10.29
Video Module (Built) £9.95 + VAT	£11.44

(Please add 58p Post & Packing if ordering sound or Video module,

under separate cover)

ELECTRONICS LTD., 203 Picton Road, Liverpool L15 4LG Tel: 051-733 3042

TV LINE OUTPUT TRANSFORMERS

by FAST RETURN OF POST SERVICE PRICES INCLUDE P. & P. & 15% VAT

COLOURTRANSFORMERS

CS1730, 1733, 1830, 1835 DECCA DECCA DECCA 30 series Bradford Chassis 80, 100 series CVC 5 to CVC 9 CVC 20, CVC 30, CVC 32 PHILIPS G8. G9 Chassis

K80 (Rewind only old unit required -£12)

£10.50 RETAIL £9.00 TRADE

(Trade Orders only)

WINDINGS

BUSH	Colour Hybrid quadrupler type	£6.00
RANK	T20A chassis	
PHILIPS	G6 EHT Overwind (exchange basis only)	
PHILIPS	G6 Primary	
PYE	691 to 697 EHT Overwind★	£3.00
PYE	691 to 697 Primary Winding *	£4.00
	★please state which	
EMO	90 degrees	£7.00

MONO LOPTS Most British & Foreign makes supplied.

£9.50 RETAIL £8 TRADE Separate windings also available.

REWINDS Rewind Service Available Mono or Colour SAE all enquiries.

Open Mon. - Fri.

9 to 5.30 pm

Callers Welcome

All lopts and windings are new and guaranteed for 6 months.

PAPWORTH TRANSFORMERS

80 Merton High Street London SW191BE

Barclaycard and Access welcome



01-5403955

USING YOUR SPARE TIME PROFITABLY?

If not, you're losing money. Money that you could be making by selling used colour televisions from home in the evenings. In fact, provided you start correctly and know exactly how to operate, you can easily earn a substantial CASH INCOME with a starting capital of less than £20. Our new unique publication "How to Deal Successfully in Used Colour Televisions" enables you to follow in the footsteps of many experts who have a great deal of combined experience in this lucrative home business, and who have 'pooled' their knowledge to help you. After all, to follow the advice of someone who has travelled the ground before you, is to be given the best possible start. And the hundreds of valuable trade secrets, hints, tips and suggestions in the guide show exactly how anyone of average intelligence can succeed immediately

Every aspect, from securing the first television right through to rapid expansion of sales, is covered with the detailed knowledge of experts to ensure **certain** success. Indexed information on almost all makes of television is presented in clear tabular form, describing performance, reliability, price and service. In particular, the tips on expanding the business are very practical, and are almost automatic when put into practice. Pages of unique advice on advertising ensure that maximum sales are secured, and sources of supply are described in detail—for both televisions **and** new/used soares. Monochrome sets are also covered, as are "invisible" cabinet repairs. Plus FREE on-going advice and FREE regular up-

You can start tomorrow - but you'll need our guide. The latest big illustrated edition is out now, and costs just £4.95 - a small price to pay for financial independence!

ORDER TODAY FROM:

GLOBUS INDUSTRIES LTD., UNIT 18, DARLEY ABBEY MILLS, DERBY.

Please send by return post "How to Deal Successfully in Used Colour Televisions". Lenclose cheque/p.o. for £4.95.
NAMEADDRESS

To: Globus Industries Ltd., Unit 18, Darley Abbey Mills, Derby.

13 WORCESTER ST., WOLVERHAMPTON, WV2 4LJ Tel: (0902) 773122

Telex: 336810



Telepart Pattern Generator -

* Exceptionally light and durable

* Pocket size for outside service

* PP3 battery power source

* Five different test patterns for colour and mono TV

* Cross hatch grid

* White raster

* Horizontals

* Verticles

A lightweight, extremely portable and versatile pattern generator for black/white and colour T.V. alignment and service at the customers home. At the turn of a switch, the generator can provide five essential test patterns for correct installation, fast checks and repairs. Pattern stability is first class and compares favourably with other more costly bulky generators only suitable for bench work. The generator is pocket size measuring 10×7.5×4 cm and weighs only 190 grams.

PRICE £14.95 (Subject to V.A.T.)



Telepart **Colour Bar Generator**

*Exceptionally light & durable
*Compact 13×17.5×5.5 cms
*Battery powered for mobility *Cross hatch
grid
*White raster
*Grey scale *Colour bars

* Grey scale * Co * Sound

A Versatile Generator for Servicing or aligning mono or colour TV receivers. Lightweight and very compact for outside service. Features sound facility often not found on more costly generators.

PRICE £49.95 (Subject to V.A.T.)

Power Supply

Power Supply can be supplied for the Telepart COLOUR BAR GENERATOR. A Power Supply can be supplied for the Telepart CULOUR DAN GENERALS...
This compact unit mounts by 2 screws into the Battery compartment and converts the unit to a bench instrument.

PRICE £5.50 (Subject to V.A.T.)

CONTAINER LOADS OF 200 OR 400 BUSH


SINGLE OR DOUBLE CHIP **AVAILABLE BY RETURN** SHIPPED ANYWHERE IN WORLD **QUOTATION BY RETURN**

SUITABLE NEW VHF TUNERS PYE ELC 1042 **ALSO AVAILABLE**



CREDCOLL HOUSE. 92 MARSH LANE. LEEDS LS9 8ST.

TELEX: 557323 TRISTO G



Be very clear about this: Gemshayde is the most exciting development since viewing began - because it gives you viewing as it should be. Sprayed directly onto glass TV screens, or the acrylic outer screens of word processors and computers, Gemshayde sharpens the image, cuts out diffusion, and even in full daylight a Gemshayde-treated screen gives crystal clarity. A wide range of Gemshayde tints are available. Manufacturers of TV sets and screened office equipment should get in touch with Gemshayde at once. You can be sure that your competitors will

Gemshayde Ltd., Graphic House, Russell Way, Chelmsford, Essex. Telephone: 0245 62127/64630



APOLLO

HIGH TEMPERATURE PUMPED COLOUR TUBES

Fast Mail Order service to any part G.B. Just phone for a quotation. Delivery Manchester area £3.50. Two year guarantee. Fitting while you wait £20 extra.

 $A47-342\!\times\!343\times$ £37.00 18" 19" A49 - 120×/192 × £37.00 A51 - 220×/110× £38.00 20" £38.00 22" $A56 - 120 \times / 123 \times / 140 \times$ £39.00 25" A63 - 120 × $A66 - 120 \times A67 - 120 \times /140 \times$ f39.00 26"

These tubes replace many Toshiba types. Callers welcome, please phone first.

061 799 0854 Reg Office:

43 Clarke Cres, Little Hulton, Nr. Manchester M28 6XM.

CARDIFF CENTREVISION EX RENTAL T/V's

*In stock now. Philips G8 Thorn 3500

Philips K9 26" 110° VCR Position from 45.00 Also Mono from £2.00

Large range of spares. Call and see our 4000 sq. ft. warehouse, you won't be disappointed.

Over 1,000 sets in stock

Unit 2 corner of Penarth Road and Hatfield Road. Tel. Cardiff 0222 44754

WMTV LTD. – THE TV PROFESSIONALS



THE BEST DEAL IN TV's

- Britains most reliable source of Quality T.V.'s.
- ★ Hundreds of working polished T.V.'s.
- ★ Full customer testing facilities.
- Thousands of untested S/S Colour T.V.'s from £10.
- ★ Quantity deliveries arranged anywhere in Britain or the World.

Special Deals

- ★ Mixed 25" 4 for £30
- ★ GEC 19" 10 for £100
- ★ BRC 26" 10 for £250
- ★ Pye 691 22" 10 for £120
- ★ PYE 205 22" 10 for £199
- ★ Personal collection only All above prices are plus 15% V.A.T.

RING 021-444 6464 FOR DETAILS OF QUANTITY DISCOUNTS

MAIL ORDER TV's - Working Colour TVs supplied by Mail Order and fully tested before despatch.

- ★ BRC 22"/26" **£70**
- ★ BUSH 184 22" £40
- ★ BRC 8000 17" £65 ★ BUSH A823 22"/26" £60
 - Above MAIL ORDER prices include V.A.T. but please add £12 p & p/T.V. Set.
- ★ New T.V. Stands.
- ★ Fully adjustable.
- ★ £6.25 plus £1.75 p & p.
- * Quantity discounts.
- ★ Price inc. V.A.T.



EXPRESS MAIL ORDER SPARES

Ex-equipment Panels

	Con	Power	Line	Decoder	Video	IF	Frame	Tripler	LOPTX
RBM 823	7.00	6.00	14.00	14.00	-	6.00	9.00	3.00	3.00
BRC 3000	6.00	14.00	14.00	6.00	6.00	6.00	6.00	4.00	6.00
BRC 3500	9.00	14.00	14.00	6.00	6.00	6.00	6.00	4.00	6.00
GEC 2100	6.00			8.00	6.00	6.00	10.00	5.00	5.00
PYE 205	6.00		12.00	8.00	7.00	6.00	5.00	5.00	7.00

Postage & packing £1.25 Panels 50p Triplers

Ex-Equipment \	/alves	Ex-Equipme	ent
	Untested	d Colour Tubes	
ECC82	10	All fully tested	
PCF80	10	, ,,,,	
PCF802	9	17// / 0 4 4 0 7 4 3 ()	040.00
PCL82	10	17" (A44–271X)	£18.00
PCL84	10	18" (A47-342X)	£18.00
PCL85/805	9	_ ,	649.00
PCL86	10	18" (A47–343X)	£18.00
PFL200	10	19" (A49–191X)	£18.00
PL36	10	20////51 1200	£25.00
PL504	10	20" (A51–120X)	125.00
PL508	18	22" (A56–120X)	£17.00
PL509	30	25" (A63-200X)	£10.00
PL519	40	'	
PL802	_	26" (A66–120X)	£17.00
PY500	20	26" (A67-120X)	£17.00
PY800/81	10	20" (A07-12UA)	£17.00
PY801/88	10		
30FL1/2	20		
★ p & p paid but minimum	order of £3.00	Please add £5.00 p & p	per C.R.T.

- please. Deduct 10% discount on orders over
- £20.00

Equipment Spares


- *Always available

 * Colour and Mono Scan Coils £1.50 + £1.00 p & p.
- * Tuners for all makes of Colour and Mono £4.00 + £1.00 p & p.
- * Reconditioned 50p meters £92.00/Box of 10 incl. p & p.
- ★ PLESSEY SL918 colour ICs with circuit for substitution of SL917 £2.00 + 25p p & p.
- ★ NEW VHF/UHF Varicap Tuners with circuit and full data £1.25 + 75pp & p.

FOR SPARES WE ARE OPEN MON-FRI 9.30-1.00 WED CLOSED ALL DAY FOR SETS WE ARE OPEN MON-SAT 9.30-5.45 WED CLOSED ALL DAY PLEASE NOTE - ALL THE ABOVE MAIL ORDER PRICES INCLUDE 15% V.A.T.

WMTV LTD. 92 HIGH ST (A435) KINGS HEATH B'HAM B14 7JZ TEL. 021-444 6464 021-444 2575

IDEAL FOR FEEDING INTO YOUR HI FI **TELEVISION SOUND**



TV Sound Tuner Kit £9.50 plus VAT plus 50 pence P.&P.

SENDZ COMPONENTS

63 Bishopsteignton, Shoeburyness, Essex SS3 8AF.

MAIL ORDER PROTECTION SCHEME

The Office of Fair Trading have agreed that the notice of the Mail Order Protection Scheme to appear in periodicals carrying mail order advertising should appear as follows:-

"MAIL ORDER ADVERTISING

British Code of Advertising Practice

Advertisements in this publication are required to conform to the British Code of Advertising Practice. In respect of mail order advertisements where money is paid in advance, the code requires advertisers to fulfill orders within 28 days, unless a longer delivery period is stated. Where goods are returned undamaged within seven days, the purchaser's money must be refunded. Please retain proof of postage/despatch, as this may be needed

Mail Order Protection Scheme

If you order goods from Mail Order advertisements in this magazine and pay by post in advance of delivery, Television will consider you for compensation if the Advertiser should become insolvent or bankrupt, provided:

- (1) You have not received the goods or had your money returned: and
- (2) You write to the Publisher of Television summarising the situation not earlier than 28 days from the day you sent your order and not later than two months from that day.

Please do not wait until the last moment to inform us. When you write, we will tell you how to make your claim and what evidence of payment is required.

We guarantee to meet claims from readers made in accordance with the above procedure as soon as possible after the Advertiser has been declared bankrupt or insolvent.

This guarantee covers only advance payment sent in direct response to an advertisement in this magazine not, for example, payment made in response to catalogues etc., received as a result of answering such advertisements. Classified advertisements are excluded."

COLOUR BAR GENERATOR UHF AERIAL INPUT PATTERN GENERATOR

GREY SCALE

WHITE



VERTICALS ★

DOT MATRIX ★

* HORIZONTALS

CROSS MATCH ★

★ ADD ON PAL COLOUR BARS ★

Send SAE for full specifications. Batteries not included.

PG6RF Kit £28.75 Kit £20.75 CPG6RF Kit £48.30 Built £72.45

Built £37.95 Built £29.90

ACCESS ORDERS ACCEPTED



Price includes P&P and 15% VAT. VHF versions available. Full 12 month guarantee on built units.

MAIL ORDER ONLY FROM

TECHNALOGICS LTD. (Dept TV),

394 SCOTLAND ROAD, TAYLOR STREET INDUSTRIAL ESTATE. LIVERPOOL, 5. 051 207 3799

RADIO/TAPES BARGAINS

LW/MW Mains/Battery Radios £9.00

each (P&P£1.00). LW/MW Car Radios with Speaker £9.00 each (P&P£1.00).

Small VHF/MW Battery Radios £7.00 each (P&P 50p).

8-C60 High Gain Cassettes £2.00 (P&P 50p).

5-C90 High Gain Cassettes £2.00

Stereo Headphones with Lead & Jack Plug £4.50 (P&P 50p).

AERIAL AMPLIFIERS
Aerial amplifiers can produce
remarkable improvement on the picture and sound in fringe or difficult areas.

- for mono or colour this is tunable over complete UHF television

band. B11 - for stereo or standard VHF/FM

radio.
B12 - for VHF television band 1 & 3.

All amplifiers are complete and ready to use. Battery type PP3 or 8v to 18v dc, next to the set type fitting. Prices £6.70 each.

SIGNAL INJECTORS with (pre-set) variable AF, which emits RF harmonics into the UHF band. Protected up to 300 volts dc. Complete with leads £5.70 each. All prices include VAT at 15%. P&P per order 30p. S.A.E. for leaflets. Access cards.

ELECTRONIC MAILORDER LTD.

62 Bridge Street, Ramsbottom, Via Bury, Lancs. BLO 9AGT. Tel. Ramsbottom (070 682) 3036.

REBUILT CATHODE RAY TURES IN SOUTH WALES

C.R.T. SERVICES

274 Chepstow Road, Newport, Gwent. Tel Newport 272005.

CURRENT PRICE LIST

A44-271X, A47-342X/343X £30 A49-120X, A51-110X £30 A56-120X, A56-140X £33 A63-120X, A66-120X £36 A66-140X, A67-120X/150X £36

470ERB22, 470FTB22 A51-161 A56-500X, 560HB22

A66-500

Add 15% VAT to all prices

Prices are based on a type for type exchange tube suitable for reprocessing.

TWO YEAR GUARANTEE ON ALL TUBES

LOOK! Phone: LUTON BEDS. 38716

OPPORTUNITIES TRADE SALES

ALL SETS GUARANTEED COMPLETE

OVER SIX HUNDRED SETS

ALWAYS IN STOCK

Pye 20T, Philips G8; Ferguson 3-3k5 Murphy, Bush, Decca, GEC All from

£35.00 £50.00

Square Screen, Mono's from

£5.00 ALL MODELS

Sets for spares from

£2.00

All include VAT

OPPORTUNITIES

9A, Chapel Street, Luton, Beds. **LUTON 38716**

9.30-6.00 p.m. Weekdays, 10.30-1.00 p.m. Sundays.



2 YEAR GUARANTEE! 4 YEAR OPTION

A56/120X 22" only A66/120X 26" only A67/120X 26" only A51/110 20" only F28.00 ALL PRICES PLUS VAT. OLD GLASS RETURNABLE. PERSONAL CALLERS WELCOME



INDUSTRIAL ESTATE, 32 BURNBANK ROAD, HAMILTON. TEL: (0698) 282141.

QUALITY TV's ALWAYS **AVAILABLE**

GOOD STOCKS OF MODERN COLOUR PLENTY OF SINGLE STANDARD MONO VERY COMPETITIVE PRICES COME TO THE BEST IN THE WEST

TELETRADERS

ST. LEONARDS WAREHOUSE ST. LEONARDS ROAD, NEWTON ABBOT, DEVON Telephone: (0626) 60154

THE

TELEMISION

COLOUR RECEIVER PROJECT

SIGNALS BOARD EXPORT VERSION

A v.h.f./u.h.f. PAL B/G version of the colour portable signals board featured in this issue is now available. Fully compatible with the original large-screen receiver in addition to current pro-

The kit contains all components and comes complete with printed circuit board, circuit diagram, component overlay diagram and setting up instructions. Suitable for any of the following countries:

Afghanistan, Algeria, Andorra, Australia, Austria, Azores, Banrain, Bangladesh, Belgium, Canary Islands, Denmark, Finland, W. Germany, Ghana, Gibraltar, Iceland, Indonesia, Iran, Israel, Italy, Jordan, Kenya, Kuwait, Liberia, Libya. Madeira, Malaysia, Netherlands, New Zealand, Niger a, Norway, Oman, Pakistan, Portugal, Qatar, Sie-ra Leone, Singapore, Spain, Sudan, Sweden, Switzerland, Thailand, Turkey, Uganda, United Arab Emirates, Yugoslavia, Zambia.

V.H.F./U.H.F. PAL B/G SIGNALS BOARD KIT REF. NO. 26811 £60.00 + £6.50 p.&p. V.H.F./U.H.F. PAL I (for use in Eire) SIGNALS BOARD KIT

re REF. NO. 26812 £60.00 + £1.50 p.&p. Ail prices are in Sterling

Also available for the colour portable project:

RESISTOR PACK ref. ■o. 15811	£3.35
CAPACITOR PACK ref. no 15812	£8.40
SEMICONDUCTOR PACK ref. no. 15813	£3.60
MISC. COMPONENTS PACK ref. no. 15814	£18.00
COMPLETE KIT OF PARTS ref. no. 15815	£28.75

Apove kit prices are inclusive of VAT and p.&p. for U.K. orders.

Overseas customers please enquire for postage rates.

110 FIRST AVENUE, EUSH HILL PARK, ENFIELD EN1 1EP

TELEVISION TUBE SHOP

NEW TUBES AT CUT PRICES

EUROPEAN TYPE Nos.			
	Price £	VAT £	
		15%	
A28-14W	. 21.95	3.29	
A31-19W/20W	. 19.95	2.99	
A31-120W/300W	. 17.95	2,69	
A31-410W/510W	. 17.95	2,69	
A34-100W/510W	. 18.50	2.77	
A38-160W/170W		2.63	
A44-120W	. 27.00	4.05	
A50-120W	. 17.95	2.69	
A59-23W	. 21.50	3.22	
A61-120W	. 19.95	2.99	
U.S.A./JAP. T	YPE No	5.	
9AGP4		3.27	
190AB4/C4	. 23.00	3.45	
230ADB4		4.28	
230DB4/CT468	. 26.60	3.99	
240AB4A	. 17.95	2,69	
CT507 equiv	.21.95	3.29	
CT512	. 27.50	4.12	
310DGB4/DMB4	. 23.00	3.45	
310EUB4		2.99	
310EYB4	. 18.75	2.81	
310FDB4	. 27.50	4.13	
310FXB4	. 17.50	2.62	
310GNB4A		4.13	
310HCB4		4.13	
340AB4		3.38	
340AYB4	. 30.00	4.50	
340RB4/CB4		3.90	
340AHB4	. 26.00	3.90	

Some Rebuilt Japanese & European Types Available from £14.00 + VAT £2.10

COLOUR TUBES New and Mullard Colourex*

14cm and 1	Mullaru Colour	CY.
12VARP22	62.50	9.37
330AB22	73.50	11.03
A44-271X	60.00	9.00
A47-342X		9.45
A47-343X		9.45
A49-191X		7.95
A51-161X	67.00	10.05
A51-220X		9.60
A56-120X	54.00	8.10
A63-120X		10.42
A66-120X		9.75
A66-140X/410		10.57
A67-120X	65.00	9.75
A67-140X/200		10.42
A67-150X		11.25
Old Bulb Re		lourex
ALL TURES	•	

ALL TUBES TESTED BEFORE DESPATCH & GUARANTEED FOR 12 MONTHS. 4 YEAR GUARANTEES AVAILABLE ON **MOST TYPES**

CARRIAGE

Mono £3.00 Colour £10.00 Mainland only. Overseas Rates on Application.

TELEVISION TUBE SHOP LTD.

52 BATTERSEA BRIDGE RD., LONDON, SW11. Tel. 228 6859/223 5088

COLOUR TV from £10.00

(complete but not working)

from £30.00

(working)

MONOCHROME TV from £1.00

(not working)

from £5.00

(working)

ROBINSON'S

89 High St., Huntingdon, Cambs.

Tel (0480) 56311.

It's easy to complain about advertisements.

Every week, millions of advertisements appear in the press on posters or in the cinema.

Most of them comply with the rules contained in the British Code of Advertising Practice and are legal, decent, honest and truthful.

But if you find one that. in your opinion, is wrong in some way, please write to us at the address below.

We'd like you to help us keep advertising up to standard.



A.S.A. Ltd., Brook House, Torrington Place, London WC1E 7HN.

N.G.T. COLOUR TUBES

First Independent Rebuilder with

B.S.I. CERTIFICATION

(Certificate No. 004) 2 year guarantee: 4 year option

All Colour Tubes are debanded, high temperature pumped and rebanded using new adhesives and new tension band.

19" £30, 20" £32, 22" £33, and 26" £38.

Exchange prices: add VAT at 15%

N.G.T. ELECTRONICS LTD., 120, SELHURST ROAD, LONDON S.E.25

Phone: 01-771 3535.

20 years experience in television tube rebuilding.

EMO - EUROSONIC - GRUNDIG - TELETON + ALL BRITISH MAKES ETC., ETC. ● ALL SPARES READILY AVAILABLE ●

IMMEDIATE CREDIT AVAILABLE—TRADE ONLY

Almost any TV Component supplied by return "off the shelf" e.g. LOPTX -EHT trays - droppers - OSC coils - switches - cans - smoothers - I.C.'s, etc., etc.

YOU CAN BE 95% SURE WE CAN SUPPLY ANY TV COMPONENT BY RETURN IF YOU NEED SPARES FAST - RING NOW!

(WTON) THE TELEGERINE, WORDESIER & WORDESI THE TELECENTRE. WORCESTER ST..

"TUBE **REPLACEMENTS" PROUDLY** OFFFR

"WELLVIEW"	EXCHANGE COLOUR
A44-271X	£29
A47-342X	£29
A47-343X	£31
A49-120X	£29
A51-110X	£29
A51-110LF	£31
A55-14X	£33
A56-120X	£33
A63-120X	£38.50
A66-120X	£38.50
A66-140X	£38.50
A67-120X	£38.50
A67-150X	£38.50

"WELLVIEW" EXCHANGE MONO

A44-120 WR	£11
A47-26 WR	£12
A50-120 WR	£11
A59-120 WR	£12.50
A61-120 WR	£13.50
NEW A31-300 (18 months gua	arantee)

£15.00

All above plus VAT @ 15%. Carriage £4.50 inc. VAT.

ALSO YOUR VALVE SUPPLIER **NEW AND BOXED** (inclusive of VAT)

DY802=74p EF184=64p PCL82=78p PFL200=£1.15 PL509=£2.82 PY800=70p

ECC82=64p PCC=72p PCL84=92p PCL86=97p PL519=£2.92

EF183=78p PCF802=98p PCL805=97p PL504=£1.38 PY88=70p PY500A=£1.52

Postage and Packing 10p per valve. All orders over £10 Free of charge.

Colour Sets

1000 ex-rental TVs Good sets good prices Sets from £10 only Bush, Pye, GEC, Grundig, ASA, BRC, Philips, Skantic

The prices will amaze you.

TUBE REPLACEMENTS

Unit No. 1, Monmouth St., Bridgwater, Somerset. Tel. 0278 425690-722816 **BIRMINGHAM AND DISTRICT DEALERS/ENGINEERS**

NEWS FLASH

HIGH VACUUM QUALITY REBUILTTELEVISION **PICTURE TUBES**

COMPETITIVE PRICES

CONTRACTTERMS **AVAILABLE**

2 YEAR GUARANTEE

17" 18" 19" £31.00 + VAT £4.65 20" £34.00 + VAT £5.10 22" £36.00 + VAT £5.40 25" £40.00 + VAT £6.00 26" £43.00 + VAT £6.45

PIL Tubes our speciality. All Prices For Tubes available on a Sound "Glass for Glass" basis otherwise £20 surcharge

> Built up to a standard not down to a price.

TUBESURE LTD.

Unit 111, Middlemore Industrial Estate, Middlemore Road, Smethwick, llands. Telephone: 021-558 7777. West Midlands.

STANDARD T.V. TUBE

HIGH QUALITY COLOUR AND MONO-CHROME REPLACEMENT TUBES AT COMPETITIVE PRICES.

- ★ Complete New Gun fitted to every Tube.
- ★ Two year Guarantee
- ★ Every Tube Electrically Tested.
- ★ Every Tube Picture Tested.
- Supplier to Major Rental Companies.

18", 19" 20", 22" 25", 26" £25 £27

All prices quoted assume the return of your old glass rebuildable condition. Old CRT cash/cheque with order. Please add VAT at 15%.

S.STANDARD TV TUBE CO. 11-29, Fashion Street. London E1

Tel. 01-247 3097

DISPLAY ELECTRONICS

LEADERS IN TUBE **TECHNOLOGY** SINCE THE 60's.

REGUNNED COLOUR TUBES **2 YEAR GUARANTEE**

Up to 19"	£29.50
20"	
22"	£33.50
25"	£35.50
26"	£37.50

The above prices are for standard 38mm Delta Gun Types. Prices on application for P.I.L. Tubes etc. Some types available without pre-supply of glass at extra cost.

REGUNNED MONO TUBES **2 YEAR GUARANTEE**

20".....£11.00 24".....£13.00

BUDGET CORNER

Buy any 5 mixed types Cash 'n Collect - Take 20% discount.

OR

Buy any 5 Mono mixed sizes Cash 'n Collect at £8.50 (20") and £10 (24").

PLEASE ADD 15% VAT.

CALLERS WELCOME

Late night Thursdays until 8pm Saturdays until midday.

N.B. Customers intending to collect orders are requested to telephone in advance: -- even popular types may be out of stock for short periods.

V.D.U./RADAR TUBES

Home and export enquiries for Radar Display Tubes manufactured from new (with phosphors to specification) are invited.

WATERLOO ROAD. **UXBRIDGE**, **MIDDLESEX**

Telephone: Uxbridge 55800



SETS & COMPONENTS

QUALITY REBUILT TUBES

HIGH TEMPERATURE PUMPING COLOUR (2 year Guarantee)

90° up to 19" **£33** 90° 20" – 22" **£35** 90° 25" – 26" **£36** 110° and PIL **£40**

MONO (including thin necks) from £12.

All prices + VAT Delivery UK Mainland £6.

4 year Optional Guarantee Send or phone for full list and terms.

WELTECH PICTURE TUBES
Unit 3-10 Wembley Commercial Centre,
East Lane, Wembley, Middx.
01-908-1816

TRIANGLE TELEVISIONS COLERAINE. N.I. quality working sets. Clean. Cabinets Decca, Bush, Kirting. Phone Coleraine 3600.



SMALL ADS

The prepaid rate for classified advertisements is 25p per word (minimum 12 words), box number 60p extra. Semi-display setting £4.80 per single column centimetre (minimum 2.5 cms). All cheques, postal orders etc., to be made payable to Television, and crossed "Lloyds Bank Ltd". Treasury notes should always be sent registered post. Advertisements, together with remittance, should be sent to the Classified Advertisement Manager, Television, Room 2337, IPC Magazines Limited, King's Reach Tower, Stamford St., London, SE1 9LS. (Telephone 01-261 5846).

NOTICE TO READERS

Whilst prices of goods shown in classified advertisements are correct at the time of closing for press, readers are advised to check with the advertiser to check both prices and availability of goods before ordering from non-current issues of the magazine.

SUFFOLK TUBES LIMITED

214 Purley Way, Croydon, Surrey. Tel: 01-686 7951/2/3/4

SUPPLIERS OF MONO AND COLOUR TUBES TO MAJOR RENTAL COMPANIES.

ALL COLOUR TUBES HOT PUMPED AT 385c AND REBANDED TO BRITISH STANDARD. 415 1972 CLAUSE 18-2.

19" and 22" TUBES APPROVED. OTHER TYPES PENDING.

BRITAINS LARGEST INDEPENDENT REBUILDER FOR 21 YEARS.

CAMPBELL ELECTRONICS LTD. COLOUR T.V. PANEL EXCHANGE/ REPAIR SERVICE

THORN, RANK, PHILIPS, GEC, DECCA, TELPRO, GRUNDIG etc.

90 Day Guarantee on all repairs – same day postal service.

Telephone Telford (0952) 502422 for catalogue and price list.

CAMPBELL ELECTRONICS LTD.,

Unit 5, Heath Hill Estate, Dawley, Telford, Shropshire.

NEW PHILIPS 511 G6 SPARES. Pre-war onward valves. wireless. SAE: Sole, 37, Stanley Street, Ormskirk, Lancs L39 2DH.

T.V. SPARES, PANELS AND MANUALS PHILIPS GRUNDIG

TELEVIEW 01-994 5537 194, Acton Lane, London W.4.

TV PATTERN GENERATOR

UHF output, plugs straight into aerial socket, provides cross-hatch and peak white and 8 bar grey scale. Size 100 x 75 x 40mm.

£17.75

price includes battery, P&P, and VAT.
Further details of this and our other products on request.
C. L. JERVIS,
15 Marcar Grove

C. L. JERVIS, 15 Mercer Grove, Wolverhampton, WV11 3AN. TEL (0902) 736606.

COLOUR PANEL EXCHANGE SERVICE

BRC 3000/3500, 8000/8500 GEC 2110 series Philips G8, G9 and G11

Three months guarantee on all Exchange Panels.

Free delivery in London area.

Also Ex-Equipment Panels Thorn 3500 for sale.

All guaranteed Perfect Working Order.
Phone or send SAE for Catalogue.

KAY JAY TV SERVICE, 34, Clauson Avenue, Northolt, Middlesex. Phone 864-0350.

T.V.s FOR EXPORT

We have a selection of Bush and Ferguson colour T.V.s in good working order.

VHF/UHF suitable for countries using PAL system. We also supply The Home Market.

Write:

Tele Spares Ltd., 7 Walkinstown Road, Dublin 12, Ireland. Tel: Dublin 520485. When replying to Television Classified Advertisements please ensure:

- (A) That you have clearly stated your requirements.
- (B) That you have enclosed the right remittance.
- (C) That your name and address is written in block capitals, and
- (D) That your letter is correctly addressed to the advertiser.

This will assist advertisers in processing and despatching orders with the minimum of delay.

FOR QUALITY USED T.V.s

200 EX RENTAL COLOUR AND MONO TVs **ARRIVING WEEKLY GOOD CLEAN CABINETS**

Bush ★ Decca ★ GEC Pve ★ Philips ★ Thorn

Grundig ★ Sanyo ★ ITT Etc

TROLLEY STANDS AND ALL SIZE REGUN TURES.

DELIVERY IF REQUIRED Call or phone now to:

SOUTHERN TRADE SERVICES 21 COLINDALE AVE., LONDON NW9 TEL 01-200-7337.

BUSH 20" AND 24" S/S Mono's. Working order £10 each. Minimum 10. C.O.D. available. (0706) 623404.

CAMPBELL ELECTRONICS LTD.

Distributors of specialist spares to radio and television service depts.

We stock semiconductors, I/Cs, special T.V. and audio spares, service aids, rebuilt CRTs etc.

Fast off the shelf delivery of stock items. Send S.A.E. or telephone for full catalogue and price list.

CAMPBELL ELECTRONICS LTD.,

Unit 5, Heath Hill Estate, Dawley, Telford, Shropshire. Telephone Telford (0952) 502422.

TURN YOUR SURPLUS capacitors, transistors, etc. into cash. Contact Coles-Harding & Co., 103 South Brink, Wisbech, Cambs. 0945 4188. Immediate settlement.

LOOK!

THORN 3000/3500 & 9000 TRIPLERS

High Quality Silicon Replacement Units T3500 only £4.95 inc. P.P. Add 74p V.A.T. T9000 only £5.45 inc. P.P. Add 82p V.A.T.

Quotes for 50+. 1 Year Guarantee
WING ELECTRONICS

WE HAVE WAYS OF MAKING YOU BUY, WE ARE GOING TO THUMP YOU WITH BARGAINS, MAKE YOU SQUEAL WITH PAIN AT THE BIG DISCOUNTS, TWIST YOUR ARM WITH LOW PRICES.

LEVISIO

NOW YOU'VE HAD ENOUGH, GET YOUR CASH AND A WAGON & COLLECT (OR YOU'LL BE SORRY!).

GENERAL **FACTORS**

GOOD MOTORWAY ACCESS EXPORT ENQUIRIES

UNION ST, DONCASTER DN1 3AE TELEPHONE (0302) 49583-68416

OPEN MON to SAT

\star TELEBEST \star

Good quality sets always available, working - non working.

G8 * 3500 * 8500 * Grundig etc.

Discount on quantity.

841 Romford Road. Manor Park, London E.12 Tel: 01-514 1333.



T.V. REPAIR TOOL KITS

Impress your customers with our smart executive case containing, radio side cutters, and pliers, small and large screwdrivers, pencil bit iron, cross point screw-drivers, B.A. nut spinners, large component box and spare space for your own electronic meter.

PRICE £49.00 p.p. inclusive. Money refund in disatisfied

KITONICS 7 The Meadows, Berwick-Upon-Tweed

WERNETH ELECTRONICS LIMITED

FREEPOST.

Tests emission & auto. reactivates colour/in line/mono/port. mono. + Now with p.c.b. base adaptors. TX80S - £49.85 inc.

TV-TUBE TEST INSTRUMENTS.

Send s.a.e. for information pack.

P.O. BOX 9, MARPLE, STOCKPORT, CHESHIRE. SK6 6YE.

WERNETH ELECTRONIC PRODUCTS - WINNINGTON RD - MARPLE - STOCKPORT - CHESHIRE

Southern Valve Co., 2nd Floor, 8 Potters Road, New Barnet, Herts. Tel: 01-440 864 I for current prices, & availability, all popular valves stocked. SAE Lists. Cash with order. Same Day Postal Despatch. (Lunch 12.30-2p.m.) Not Thurs

Valves, Tubes, Aerials etc by LEADING-MAKERS, Send SAI Lists or Phone for current prices. Counter. NO COD. Speed Despatch assured. No order under £1.

espace assured. No order under 2.1.
Philip Bearman, 6 Potters Road, New Barriet, Herts.
Tel: 01-449 1934/5 (1934 Recording Machine).
Closed Thurs, Please phone for opening hours.

TELFURB T.V. LTD.

No. 1 in

- Used colour T.V.'s
- Competitive prices
- Technical expertise
- Fully equipped premises
- Export

Phone or Call

51-53 HIGH STREET, WHEATLEY, OXFORD.

086-77-3849

TRADE ONLY N. W. ELECTRONICS

Have for disposal large quantities of good class

Bush, Pye, GEC, Thorn, Hitachi, Philips, etc, (Ex Co-op). Not junk, very clean cabinets.

Genuine change over TVs and repossessions.

From only £20. Delivery arranged.

We export large quantities of TVs weekly, can we help you? Call now and see our selection, over 1000 TVs to choose from.

N. W. Electronics, Bolingbroke Buildings, Bolingbroke Street, Bradford 5. 3 Mins from Motorways. Tel. 0274 390121.

VALVE BARGAINS

BOXED & TESTED 30p EACH

ECC82, EF85, EF183, EF184, PFL200, PCF80, PCF8C2, PCC84, PCC89, PC97, PC86, PC88, PCL84, PCL805, PCL86, PY800, PY88, PL36, PL504, 6F28, 30PL13, 30PL14.

COLOUR VALVES 65p EACH

PY500/A, PL508, PL509/519, PL802.

Postage & Packing 30p, no VAT

VELCO ELECTRONICS

9 Mandeville Terrace, Hawkshaw, Via Bury, Lancs.

TV DX.

High Quality, proven equipment supplied by an expert in the TV DX field

UHF Mosfet preamplifier. This is a tunable amplifier (set side) which has very low cross modulation/noise figures. Mains powered.

Upconverter. This is an ideal way to view VHF sporadic E signals on a UHF only TV. A tuned RF stage ensures low conversion noise and cross modulation. £10.30

Band I/II tunable Mosfet preamplifer. 25dB gain. Very low noise/cross modulation figure. £25.95.

Philips G8 selectivity modules. One or two of these placed between the tuner and IF strip of your TV gives reduced bandwidth essential for serious DX work. £1.50.

FM DX! 88-108MHz tunable Mosfet preamplifier. Reduces local signal overload. Mains powered, £25.95.

TV DX receivers available. Please send sae for my product list to:

H. COCKS,

Cripps Corner, Robertsbridge, Sussex TN32 5RY. Phone 0580 83317.

The above prices include post/packing. Overseas enquiries welcome (2.IRC's). Callers welcome. Please telephone first.

AERIALS

TV-DX AERIALS for Bands 1, 2, 3, UHF, amplifiers and filters (all bands), wideband up-converters (VHF/UHF, no tuning needed), hardware, etc. South West Aerial Systems – The experienced specialists – Catalogue 45p from 10, Old Boundary Road, Shaftesbury, Dorset. SP7 8ND. Tel: (0747) 4370.

BOOKS & PUBLICATIONS

COMPLETE FAULT GUIDES with circuits and step by step charts for Thorn CTV's 3K-8K-9K series. £4 each. Chassis type. Sandhurst Publications, 49C Yorktown Road, Sandhurst, Camberley, Surrey.

OUT OF PRINT BOOK SERVICE, 17, Fairwater Grove (E), Cardiff. Send S.A.E. for details.

ANY SINGLE SERVICES SHEET £1. L.S.A.E. Thousands different repair/service manuals/sheets in stock. Repair data your named TV £6 (with circuits £8). S.A.E. Newsletter, price lists, quotations. AUS 76 Church Street, Larkhall, Lanarkshire (0698 883334).

EDUCATIONAL

BETTER JOB! BETTER PAY!

GET QUALIFIED WITH ICS IN: COLOUR & MONO TV SERVICING COLOUR & MONO TV ENGINEERING COLOUR & MONO TV MAINTENANCE

PLUS: Telecommunications, radio, electronics, electrical engineering, technical communications, radio communications, etc etc

NEW: Self-build radio courses with free kits

Train in your own home, in your own time with ICS, the world's most experienced home study college.

RETURN THIS COUPON TODAY FOR FREE BROCHURE!

Int. Correspondence Schools 284H Intertext House, Stewarts Rd. London SW8 4JJ. Tel: 01-622 9911

Name

Address.....

TELEVISION COMPUTER **COMMUNICATION &** RADAR SERVICING

TWO YEAR full-time Modular Diploma course to include a high percentage of practical work.

- ELECTRONIC PRINCIPLES
- MONO TV & CCTV
- COLOUR TV & VCR
- MICROELECTRONICS & **DIGITAL TECHNIQUES**
- MICROPROCESSORS & COMPUTERS
- **COMMUNICATIONS &** RADAR

Each of the above Modules are 13 weeks in duration, Individual Modules can be arranged for applicants with suitable electronics background.

Tuition fees (UK & Overseas) £1500 per year (i.e. £500 per Module).

Next session starts September 14

Prospectus from:

LONDON ELECTRONICS COLLEGE

Dept: TT, 20 Penywern Road, London SW5 9SU. Tel: 01-373 8721,

VETERAN & VINTAGE

"SOUNDS VINTAGE"

The only magazine for all vintage sound enthusiasts, packed with articles by top writers, covering gramophones, phonographs, 78s, wireless, news, history, reviews, etc. reviews, etc.

Bi-monthly, Annual subscription £6.60 (airmail extra). Send 75p for sample copy.

28 Chestwood Close, Billericay, Essex

WANTED

NEW VALVES and CRT's required. PCL805. PL504, PL509, PY500A etc. Cash waiting. Bearman, 6/8 Potters Road, New Barnet, Herts. 01-449 1934/5.

WANTED. Oscilloscope suitable TEC. Servicing for hobbyist. Thomas, 58, Farmfield Road, Cheltenham.

TUBE REGUNNING EQUIPMENT, supplies and information wanted. - Wilson, 0244 542471 (North Wales)

NEW OR SECONDHAND PHILIPS PM2552 DMM & case required. Good price paid. 'Karenza', School Hill, Mevagissey, St. Austell, Cornwall.

MISCELLANEOUS

RIGONDA AGENTS. For all spares and repairs. Fast dispatch trade service available, 01-476-1928. Star Radio, 272 Barking Road, London E.13.

BURGLAR ALARM EQUIPMENT. Latest Discount catalogue out now. Phone C.W.A.S. Alarm. 0274 682674.

FOR SALE

STILL THE FIRST NAME FOR



First for quality, value and choice. The biggest selection of late model sets you'll find under one roof. Working or untested. Free delivery anywhere in the U.K.

Midland TV Trade Services, Worcester Road, Kidderminster, Worcs. Tel: (0562) 61907 or (0562) 67390.

MULLARD COLOUR TUBE BARGAIN. 19" Colourex A49120X, trade price £52. Our price £35. Old glass not required. New Mill Radio, Crossroads, New Mill, Huddersfield. Phone 0484 892711.

ESTABLISHED T.V. BUSINESS FOR SALE, Flat. with garage £40,000 freehold. London area. Replies Box No. 161.

T.V. TUBE REBUILDERS. For sale, little used. 1 Radyne Induction Generator 1.5 K. Watt Comp., 3 Hyvac 7 Oil Pumps. Price £1,200. Phone 0308 25099.

NEW BACK ISSUES of 'Television' available 95p each post free. Cheque or uncrossed P/O returned if not in stock. Bell's Television Services, 190 King's Road, Harrogate, N. Yorkshire. Tel. (0423) 55885.

OSCILLOSCOPE £85 (no reasonable offer refused). Made by Telequipment London. Double beam 10 meg band width. Doncaster (0302) 855017.

AERIAL FOR SALE, Wideband Yagi. 23 element. Over 15 feet long. Offers? Lea Valley (0992) 762564.

T.V. COLLECTORS. Various vintage receivers for sale, from 1952 to 1964. Ring 0536 520933 after 6

LABGEAR CM6052/DB Colour Bar Signal Generator. Excellent condition £180.00. Audio Generator £10. Phone Romford 24944.

SERVICE SHEETS

SERVICE SHEETS, Radio, TV, etc., 10,000 models. Catalogue 25p plus SAE with orders-enquiries. Telray, 5 Henderson Street, Preston PR 1 7XP.

SERVICE SHEETS from 50p and S.A.E. Catalogue 25p and S.A.E. Hamilton Radio, 47 Bohemia Road, St. Leonards, Sussex.

30,000 SERVICE SHEETS IN STOCK COLOUR MANUALS ALSO AVAILABLE

TV Monos, Radios, £1.25. Tuners £1.25. Tape Recorders, Record Players, Transistors and Stereograms + S.A.E. from £1.25 each except Colour TV Circuits £2. Car Radios from £1.25. All Radiograms from £1.25.

State if Circuit will do, if sheets are not in stock. All TV Sheets are full length 24 x 12, not in Bits & Pieces, All other Data full lengths.

Free Fault Finding Chart or TV Catalogue with order. Crossed PO's Returned if Sheets Not in Stock.

C. CARANNA, 71 BEAUFORT PARK, LONDON NW11 6BX. 01-458 4882.

MAIL ORDER SAE.

SANDHURST PUBLICATIONS

Television service sheet specialists. Workshop manuals. Large selection Japanese TV sheets. Thorn step by step repair guides. TV tuner circuits. Catalogue 25p, plus SAE.

49c Yorktown Road, Sandhurst, Camberley, Surrey.

SERVICE SHEETS. SERVICE MANUALS PRACTICAL AND TECHNICAL BOOKS

COVERING COLOUR & MONO TELEVISIONS, RADIOS, CASSETTES, MUSIC CENTRES, ETC.

SERVICE SHEETS £1.00 PLUS S.A.E. SERVICE MANUALS ON REQUEST.

BOOKS

TVT '79 TRANSISTOR EQUIVALENT & DATA BOOK. (A TO Z). 272 Pages £3.50 TVT '79 TRANSISTOR EQUIVALENT & DATA BOOK. (A TO Z). 272 Pages £4.75 NEWNES COLOUR TELEVISION SERVICING MANUAL by G. J. King. Vol. 1 £9.75 NEWNES COLOUR TELEVISION SERVICING MANUAL by G. J. King. Vol. 2 £9.75 NEWNES COLOUR TELEVISION SERVICING MANUAL by G. J. King. Vol. 3 £9.75 COLOUR TELEVISION SERVICING BY G. J. King. 2nd Edition £9.80 COLOUR TELEVISION THEORY by G. H. Hutson. £7.95 LONG DISTANCE TV RECEPTION FOR THE ENTHUSIAST by R. Bunney. £2.35 AUDIO EQUIPMENT TESTS by G. J. King. £7.50 RADIO CIRCUITS EXPLAINED by G. J. King. 2nd Edition £7.95 SERVICING WITH THE OSCILLOSCOPE by G. J. King. 2nd Edition £7.95 BEGINNERS' GUIDE TO TELEVISION by G. J. King. 3rd Edition £7.95 BEGINNERS' GUIDE TO COLOUR TELEVISION by G. J. King. 2nd Edition £4.00 CATHODE-RAY OSCILLOSCOPE AND DITS USES by G. N. Patchett £4.40 CATHODE-RAY OSCILLOSCOPE AND DITS USES by G. N. Patchett £4.40 TELETEXT AND VIEWDATA by S.A. Money £6.25 TOWERS' INTERNATIONAL TRANSISTOR SELECTOR. 2nd Update £10.35

COLOUR TV MANUALS

COVERING FOLLOWING MAKES PLEASE SEND S.A.E. FOR QUOTATION

ALBA, BRC, BUSH, DECCA, GEC, DEFIANT, MARCONI, EKCO, PYE, FERGUSON, DYNATRON, NATIONAL, HITACHI, INVICTA, ITT/KB, RGD, GRUNDIG, SOBELL, STELLA, SONY, MURPHY, PHILIPS, HMV, ULTRA & OTHERS.

VCR SERVICE MANUALS

We can supply Service Manuals for the most popular makes of Video Cassette Recorders, Please ring for a quote.

WE STOCK NEW AND SECONDHAND EDITIONS OF "RADIO AND TELEVISION SERVICING" BOOKS. FROM 1971-72 EDITION UP TO DATE. PRICES ON REQUEST.

BACK ISSUES OF FOLLOWING MAGAZINES AVAILABLE. CURRENT PRICE PLUS 25p POSTAGE PER COPY. P. WIRELESS, P. ELECTRONICS, E. ELECTRONICS, TELEVISION, ELECTRONICS TODAY, ELEKTOR

BELL'S TELEVISION SERVICES

190, KINGS ROAD, HARROGATE, N. YORKSHIRE. TEL. HARROGATE (STD 0423) 55885

OPEN TO CALLERS DAILY 9.00 a.m. TO 5.00 p.m. (HALF DAY WEDNESDAY) PLEASE INCLUDE AN S.A.E. WITH ENQUIRIES

Thousands of different full size service sheets

(Many of above are unique to us and obtainable nowhere else.)

Updated collection of British colour TV circuits/layouts etc. Contained in 3 huge binders — special price £39.50.

Updated foreign colour TV repair system for £22.50. (2 manuals, 1 binder) chassis from Grundig, Hitachi, Skantic, Luxor, Mitsubishi, Kuba, Zanussi.

Complete set of 10 unique TV repair manuals — only £49.50. Mono — colour from dual standards to latest models, McCourt & Tunbridge.

SA.E. any quotation, also price lists, newsletter, bargain offers, details of our unique TV repair systems.

£1 + large S.A.E. any single service sheet.

Phone: 0698 883334, anytime. Callers 4-6 pm. weekdays, Saturday from 10 am.

G.T. TECHNICAL INFORMATION SERVICE
76 CHURCH ST., LARKHALL, LANARKSHIRE ML9 1HE.

CA270CE	Equivalent EQ TCA 270 s		I.C.'s—con	t.	Semiconductors—	-cont.
CA30890 LC.; 50p SN7650N f.1.00 BF137 20p MC1345 LC.; 50p SN7653 f.1.00 BF181 20p MC1345 P SN7653 f.1.00 BF181 20p MC1345 P SN7653 f.1.00 BF182 20p MC1345 P SN7653 f.1.00 BF182 20p SN7654 N SN7654 N F.1.00 BF182 20p SN7655 f.1.00 SN7666 N 50p BF120 20p SN7656 f.1.00 SN7666 N 50p BF120 20p SN7656 f.1.00 SN7666 N 50p BF237 B SN765 SN765 SN765 SN765 F.1.00 SN7666 N 50p BF237 B SN765 S	CA270CE	50p			BF127	20p
MC1319						20p
MC436P	I.C.'s	-				20p
MC1352P 1						
MCITIASCPI PUA1758PC FIDATSPRC FIDAT	MC1349	50p				20p 20p
PUATSBPC		75p 50n		50p	BF195	7p
S7246/Ned100	PUA758PC	£1.0Ò				7p 20p
SAA1021	\$7246/N64100 \$441020			50p	BF237B	7p
SAA1025 SAS560 £1.00 SAS570 £1.	SAA1021	£5.00				7p 7p
SAS570 £1.00 SAS57				236E	BF263P	15p
SAB-37	SASS60	£1.00	ET3055			20p 7n
Si.901			Thorn 3500 A1 diod	es 15p	BF274	7p
Section Sect				£1.00		24p
TAA470 (£2.00) TAA570			BD116	25p	BF234 PNP	7p
AC128			*Denotes with her	itsink.		12p 12n
TRAA700 40p TBA120A 40p TBA120A 40p TBA120B 40p ACIST/SK pair 50p BFY50 15p TBA120B 40p ACIST/SK pair 50p BFY50 15p TBA120B 40p ACIST/SK pair 50p TBA120B 40p ACIST/SK pair 50p TBA120B 40p ACIST/SK pair 50p BFY50 15p			AC128	25p	BFR79	15p
TBA120AS			AC153K AC176K	25p 25n		
TBA120B		40p	AC187/8K pair	50p	BFY50	15p
BA120S		40p 40p				
Instance		40p	BA159	7p	BSS68	20p
TBA120U	TBA120SB	40p				5p
TBA396	TBA120U	40p	BAV10	7p	BT100	30p
TBA480Q		£1.00				
TBA520Q £1.00 BC116 7p BT138/10A 70p TBA530 £1.00 BC116 7p BT138/10A 70p TBA550Q £1.00 BC142 15p BT146 25p TBA550Q £1.00 BC142 15p BT146 25p TBA550Q £1.00 BC142 7p BT138/10A 70p BT146 25p TBA550Q £1.00 BC148B 7p BT1812/4 £1.00 BC148B 7p BT1812/4 £1.00 BC148B 7p BT1812/4 £1.00 BC148B 7p BT1812/4 £1.00 BC17BA570 £1.00 BC149C 7p BT18224 £1.00 BC184 7p BU105 50p BU105 50p BC184 7p BU105 50p BC182 7p BU105 50p BU106 50p BU105 5	TBA480Q	£1.00	BC107	7p	BT109	£1.0Ò
IBAS30						
TBA550Q			BC116	7p	BT138/10A	70p
TBA550CQ	TBA550Q			7p 15n		
TBA625			BC147C	7p	BTT822	£1.00
IBA621	TBA570	£1.00		7p 7n		
IBA673			BC154	7p	BTY80	20p
IBA720A	TBA651	80p	BC157 BC158	/p 7p		
TBA800 40p BC173 7p BU126 £1.00 TBA810S £1.00 BC1734 7p BU204 40p TBA820 £1.00 BC183 7p BU205 £1.00 TBA820 £1.00 BC183 7p BU205 £1.00 TBA920 £1.00 BC183 7p BU208 70p TBA920 £1.00 BC2131A 7p BU208/02 a1.00 TBA950 £1.00 BC2131A 7p BU208/02 a1.00 TBA950 £1.00 BC2131A 7p BU208/02 a1.00 TBA950 £1.00 BC2131A 7p BU208/02 a1.00 TCA2700 £1.00 BC238 7p DBU208/02 a1.00 TCA2700 £1.00 BC238 7p CA2705 50p TCA2708 £1.00 BC238 7p CA2705 50p TCA4500 £1.00 BC238 7p CA2705 50p TCA4500 £1.00 BC238 7p CA2706 50p TCA4640 £1.00 BC238 7p R2008B £1.00 TCA6640 £1.00 BC250 7p R2008B £1.00 TCA6650 £1.00 BC250 7p R2008B £1.00 TCA800 £1.00 BC251 A 7p R2008B £1.00 TCA800 £1.00 BC257 30p CA2706 50p TCA830S £1.00 BC257 30p CA2706 50p TCA2706 £1.00 BC257 30p CA2706 50p TCA2707 £1.00 BC257 30p CA2706 50p TCA2707 £1.00 BC250 7p R2008B £1.00 TCA800 £1.00 BC257 30p CA2706 50p TCA2706 £1.00 BC257 30p CA2706 50p TCA2707 £1.00 BC257 30p CA2706 50p TCA2708 £1.00 BC257 30p TCA2			BC171	7p	BU108	£1.00
BASUO	TBA750Q	£1.00				
TBA820						
TBA920Q £1.00 BC 183LB 7p BU 208A £1.00 TBA950Q £1.00 BC 207 7p BU 208A £1.00 BC 208 7p BU 208 7p	TBA820	£1 each	BC182L			
TBA920Q						
TBA950Q	TBA920Q		BC207	7p	BU208/02	a1.00
TBA9900 £1.00 BC2378 7p CA2700 £1.00 TCA2700 £1.00 BC238 7p CA2700 £1.00 BC238 7p CA2700 £1.00 BC238 7p CA2700 £1.00 BC238 7p CA270SQ £1.00 BC238 7p CA270SQ £1.00 BC238 7p CA270SQ £1.00 BC238 7p CA270SQ £1.00 BC245 7p R2008B £1.00 TCA640 £1.00 BC250 7p R20010B £1.00 TCA650 £1.00 BC251A 7p R2008B £1.00 TCA800 £1.00 BC251A 7p R2603 50p RCA16573 30p CA800 £1.00 BC257 30p CA800 £1.00 BC303 30p CA800 7p CE122CQ £1.00 BC307 7p MIE2955/15A 50p TCE120CQ £1.00 BC307 7p MIE2955/15A 50p TCE527 20p BC308B 7p MIE2801 30p CTDA11003 £1.00 BC337 7p MIE2801 30p BC336 20p BY127 10p BC317 7p MIE2801 30p TDA1190C £1.20 BC337 7p BY133 10p TDA1190C £1.20 BC355 20p BY176 type 25p TDA1327 £1.00 BC365 10p BY176 type 25p TDA1327 £1.00 BC365 10p BY176 type 25p TDA2680 £1.00 BC462 7p BY18701 10p BY18701 10p BC454 7p BY18701 10p BC455 7p BY18701 10p BC456 7p BY18701 10p BC456 7p BY18701 10p BC458 7p BY18701 10p BC456 7p BY18701 10p BC460 20p BY190 40p TDA2680 £1.00 BC462 7p BY18701 10p BY18701 10p BC460 20p BY190 40p BY190 40p BY190 40p BC462 7p BY204/4 7p BY206/40 £1.00 BC463 7p BY206 10p BY206 10p SN76003 £1.50 BD213 30p BY296 10p SN75108AN £1.00 BD132 30p BY296 10p SN75108AN £1.00 BD132 30p BY296 10p SN75108AN £1.00 BD132 30p BY296 10p SN76003 £1.50 BD221 20p BY313 SA/1500V 25p SN2964 £1.00 BD132 30p BY296 10p SN76003 £1.50 BD239 12p BY333 SA/1500V 25p SN76003 £1.50 BD239 12p BY333 SA/1500V 25p SN76033 £1.50 BD231 25p BY333 SA/1500 25p BY316037 £1.50 BD231 25p BY333/500 25p BY316037 £1.50 BD231 35p BY225 4.8 amps 10p SN76033 £1.50 BD233 35p BY225 4.8 amps 10p SN76033 £1.50 BD233 35p BY235 5.50 BD336 25p BN3660 50p BN36035 £1.50 BD235 35p BY338/500 55p BY351627 50p BD561/2 pair 30p BY33666 7p BY351626 50p BD561/2 pair 30p BY33666 7p BY351626 7p BD561/2 pair 30p BY33666 7p BY351626 7p BD561/2 pair 30p BY3566 7p				7p 7		60p
TCA270Q			BC237B	7 p	BU500	£1.00
TCA4500A	TCA270Q	£1.00				
TCA640			BC238C	7 p	E1222	20p
TCA740	TCA640	£1.00	BC243 BC250			
TCA800	TCA650 TCA740	£1.00 £1.00	BC251A	7p	R2603	50p
TCE82	TCA800	£1.00	BC252C BC257			
TCE157			BC300	30p	OT112	£1.00
TCES27		£1.0Ò	BC303 BC307			
TCEP 100	TCF527	20n	BC308B	7p	MJE1661	25p
TDA1190Z	TCEP100	£1.20 £1.00	BC336	20p	BY127	10p
TDA1327	TDAI170	£1.20	BC337	7p	BY133	10p
TDA1412	TDA1327	£1.00	BC365	10p	BY176	50p
TDA2680	TDA1412	50p	BC413C	7p		35p
TDA2680	1572002	£1.00	BC455	7p	BY187/01	10p
TDA2690 £1.00 BC463 7p BY206 10p SN1682AN £1.00 BC546 7p BY210/400 7p SN1682AN £1.00 BC548A 7p BY210/800 10p SN16964AN 50p BC559 7p BY210/800 25p SN29764 £1.00 BD124 £1.50 BY226 10p SN75108AN £1.00 BD132 30p BY296 10p SN75108AN £1.00 BD132 30p BY296 10p SN76001 £1.00 BD132 30p BY298 12p SN76003 £1.00 BD207 30p SN76003 £1.00 BD207 30p SN76003* £1.50 BD221 20p SN76013* £1.50 BD221 20p SN76013* £1.50 BD238 25p SN76013* £1.50 BD238 20p SN76013* £1.50 BD239 12p SN76034 £1.50 BD239 12p SN76034 £1.50 BD239 12p SN76034 £1.50 BD239 12p SN76035 £1.50 BD239 12p SN76036 £1.50 BD331 25p BYX38/600 50p SN76033* £1.50 BD331 25p BYX38/600 50p SN76033* £1.50 BD332 25p BY254 & amps 10p SN76034* £1.50 BD332 25p BY254 & amps 10p SN760131 50p BD595 35p BY225 4 & amps 10p SN76131 50p BD595 35p BY225 4 & amps 10p SN76226 £1.00 BD595 35p BYX38/300 25p SN76227 50p BD596 35p BYX72/300 25p SN76227 50p BD596 35p BYX72/300 25p BD581 50p BD581	TDA2680	£1.00				
SN16964AN 50p BC559 7p BY233 5A/1500V 25p SN29764 £1.00 BD124 £1.50 BY296 10p SN75108AN £1.00 BD132 30p BY296 12p SN76001 £1.00 BD136 10p BY298 12p SN76003 £1.50 BD207 30p SN76003* £1.50 BD207 30p SN76008KE £1.00 BD228 25p SN76013* £1.50 BD238 20p SN76013* £1.50 BD238 20p SN76018KE £1.00 BD239 12p SN76018KE £1.00 BD239 12p SN76033* £1.50 BD239 12p SN76033* £1.50 BD331 25p SN76033* £1.50 BD331 25p SN76033* £1.50 BD331 25p SN76033* £1.50 BD238 35p SN76033* £1.50 BD253B 35p SN76226 £1.50 BD253B 35p SN76226 £1.50 BD561/2 pair 30p BY225 4.8 amps 10p BY76226 £1.50 BD561/2 pair 30p BY271/350 25p BY772/300 25p SN76227 50p BD561/2 pair 30p BY771/350 25p BY772/300 25p BN76226 £1.50 BD596 35p BY772/300 25p BN76226 £1.50 BD596 35p SN76227 7p SN76226 £1.50 BD681 25p BN76226 £1.50 BD681 25p BN76226 £1.50 BD681 25p SN76226 £1.50 BD681 25p SN76226 £1.50 BD596 35p SN76226 £1.50 BD681 25p SN76266 £1.50 BD681 25p SN76266 £1.50 BD681 25p SN76266 £1.50 E1.50	TDA2690		BC463	7p	BY206	10p
SN16964AN 50p BC559 7p BY233 5A/1500V 25p SN29764 £1.00 BD124 £1.50 BY296 10p SN75108AN £1.00 BD132 30p BY296 12p SN76001 £1.00 BD136 10p BY298 12p SN76003 £1.50 BD207 30p SN76003* £1.50 BD207 30p SN76008KE £1.00 BD228 25p SN76013* £1.50 BD238 20p SN76013* £1.50 BD238 20p SN76018KE £1.00 BD239 12p SN76018KE £1.00 BD239 12p SN76033* £1.50 BD239 12p SN76033* £1.50 BD331 25p SN76033* £1.50 BD331 25p SN76033* £1.50 BD331 25p SN76033* £1.50 BD238 35p SN76033* £1.50 BD253B 35p SN76226 £1.50 BD253B 35p SN76226 £1.50 BD561/2 pair 30p BY225 4.8 amps 10p BY76226 £1.50 BD561/2 pair 30p BY271/350 25p BY772/300 25p SN76227 50p BD561/2 pair 30p BY771/350 25p BY772/300 25p BN76226 £1.50 BD596 35p BY772/300 25p BN76226 £1.50 BD596 35p SN76227 7p SN76226 £1.50 BD681 25p BN76226 £1.50 BD681 25p BN76226 £1.50 BD681 25p SN76226 £1.50 BD681 25p SN76226 £1.50 BD596 35p SN76226 £1.50 BD681 25p SN76266 £1.50 BD681 25p SN76266 £1.50 BD681 25p SN76266 £1.50 E1.50	SN1682AN			7p 7p		7p 10n
SN29848 50p BD131 30p BY296 10p SN75108AN £1.00 BD136 10p BY299 10p SN76001 £1.00 BD136 10p BY299 10p SN76003 £1.50 BD221 20p BY3123 wire end 50p SN76013* £1.50 BD228 25p BY3124 20Kv 50p SN76013* £1.50 BD238 20p BY3124 20Kv 50p SN76013* £1.50 BD239 12p BY336/600 10p SN76013* £1.50 BD239 12p BY336/600 10p SN76023* £1.50 BD331 25p BY55/350 10p SN76033 £1.50 BD331 25p BY55/350 10p SN7603* £1.50 BD238 25p BY55/350 10p BV336/603 5N76033* £1.50 BD238 25p BV25/348 amps 10p SN76033* £1.50 BD238 35p BY25/34/350 25p BN76115 50p BD416 25p SN76131 50p BD561/2 pair SN76227 50p BD561/2 pair 30p BY771/350 25p SN76227 50p BD596 35p SN76227 50p BD596 35p SN76227 50p BD681 25p SN3055 35p 2N3055 35p			BC559	7p	BY233 5A/1500V	25p
SN75108AN	SN29848	50p	BD131	30p	BY296	
SN76003					BY298	12p
SN76008KE	SN76003	£1.00	BD207	30p	BYF3123 wire end	50p
SN76013*				20p' 25n	BYF3126 wire end	50p
SN76023*	SN76013*	£1.50	BD238	20p	BYX36/600	10p
SN76033			BD331	12p 25p		50p
SN76115 50p SN76131 50p BD416 25p BX771/350 25p SN76226 £1.00 BD595 35p SN76227 50p BD596 35p BD681 25p BVX72/300 25p SN76227 LL.I. Infrared Led Phototransistor Opto BD681 25p BD807 10/a/70V 25p 2N390 7p 2N390	SN76033	£1.00	BD332	25p	BY 225 4.8 amps	10p
SN76131 50p BD561/2 pair 30p BX771/350 25p SN76226 £1.00 BD596 35p SN76227 50p BD596 35p BD681 25p 2N390 7p 2N222 7p 2N3055 35p BD681 25p 2N3055 35p 2N3055 35p BD681 25p 2N3055 35p BD681 25p 2N3055 35p BD681 25p 2N3055 35p BD681 25p 2N3055 35p	SN76115	50p	BD416	35p 25p		
SN 76227 Sop BD596 35p 2N390 7p	SN76131	50p	BD561/2 pair	30p	BYX72/300	
I.L.I. Infrared Led	SN76227		BD596	35p	2N390	7p
Isolators 50p BD534 20p 2N3566 7p		oto			2N3055	35p
Dicardowii y Okage 2.500 y 19F19 9 watt 25p 2000 50	Isolators	50p	BD534		2N3566 2N4355	7p
	Dicardowii voitag	2.500 ¥	i iatia a Mart	23p		' P

N4442	60p
N4442 N4444	£1.00
2N5983	30p
2N6099	25p
2N6348	50p
2N6399A 2SK30A	30p
2SK30A	7p
TIP20C	20p
TIP29A	20p
TIP30A	20p
ΓΙΡ29C ΓΙΡ29A ΓΙΡ30A ΓΙΡ31A/Β	20p
TIP32 TIP33B 10A/80V	20p
TIP33B 10A/80V	25p
ΓΙΡ41 A-42 pair	50p 30p
TIP100 TIP2955.S	30p
NPN TIP130 60V/8A	40p 25p
N60	3p
N3899	50p
IN4003	5p
N4004	5p
IN4005	5p
N4006	5p
IN4007 VV 2122 4000 Thoma	5p
XK3123 4000 Thorne Diodes	£1.00
IR 106	40p
Y716	20p
Y827	30n
Y716 Y827 1 amp/400V	20p
1 amp/400V 3 amp/100V 3 amp/300V 3 amp/1200V W04 bridge	7p
3 amp/100V	7p
3 amp/300V	10p
3 amp/1200V	7p 15p
W005 bridge	25p
ITT bridge 1+A C73	20p
3 amp bridge	25p
	12p
B30C 500A6 B30C 500	12p
1 amp/100V	20p
NKT279, AC128	12p
MC7724CP	40p
Condensers	чор
4700/25	25p
470/25 470/25 220/40	10p
220/40	5p
1500/40	10p
1500/40 1250/50 220/63	10p
1000/63	10p 15p
700/350	35p
800/250	30p
4/300	5p
	8p
8/350 400/350 330/460	50p
10/500	50p
33/500	10p 10p
33/500 .1/800	10p
.047/1000	10 ₀
.047/1000 .01/1000 .47/1000	10p
.47/1000	30p
.0047/1500	10p
.0047/1500 1N8/1500 2N2/1500	10p
.1/2000	10p
	15p
Tuner Units Varicap and M	
renaired. Please ask for est	imate.

Various Mixed Pac	:ks
20 Mixed Convergen	
Pots	£1.00
100 Mixed EHT	£1.00
Rectifier Sticks 10 Thermistor	
20 Slider Pots	50p £1.00
30 Presets	50p
40 Pots	£1.50
300 Condenser	£1.50
300 Resistor	£1.50
150 Electrolytic	£2,00
15 bulbs	45p
100 diodes	£1.00
100 20mm fuses	£2.00
100 W/W resistors	£1.50
200 ceramic and plate condensers	£1.00
2·7 meg & 4·7 meg 10% resistor 100, OFI	F 50p
300 Carbon film ¼W	
1R to 2M ITT	£1.50
20 slider knobs	£1.00
1800/4KV 4-7NF/5KV	5p 10p
180PF/6KV	10p
210PF/8KV 270PF/8KV	10p 10p
330PF/8KV	10p
1000PF/10KV 1200PF/12KV	10p
1000PF/12KV	10ր 10թ
6200PF/2000V	10p
BYW56 1000V/2A BDX32	£1.20
TIC126N Thyristors	
800V/12A	65 p
4000 Thorn Set Thickin Stock.	k Films
8" Insulated Pliers	£2.00
7 Lamps for Push Bu Units	25 p
Stereo Headphone S 4 Channel	H870Q £5.00
U322 V/Cap T/Unit U.H.F.	£6.00
47M/250V	10p
680M/40V	10p
8M/300V	5p

8 mixed gun switches £1.00

SW150 Surface Acoustic Wave Colour T.V. Filters £1.00 each SENDZ

9000 Thorn Line O/P Transistors with Heatsink T903 8V £1.00

COMPONENTS

63 BISHOPSTEIGNTON, SHOEBURYNESS, ESSEX, SS3 8AF

Reg. Office Only. Callers by appointment only. Add 15% VAT and 50p P. & P. All items subject to availability.

Add postage for all overseas parcels.

EHT lead for split diode LOPT.	SPEAKERS
£1.00	5×3 80r or 50r. 50p
7 push button unit VHF/UHF. £7.00	G9 70r. £1.00 5×3 35 ohm. 75p
CVC 9 ITT Control panel.	5×3 35 ohm. 75p 6×4 15 ohm. £1.00
£4.00	GEC 8 ohm. 70p
CVC 20 ITT 6 push button unit	GEC 15 ohm. 70 p
& Input panel. £5.00	NE 2B6H 2 small neon lamps
DUTE TWENT IN 2014	used in GEC. 3p
Philips TV IF Modules 38 Mc/s 1st and 2nd IF. £1.50	Red and Green LED, 14 mixed. £1.00
	TLR 102 small red LED 5p
3500 6 push button unit for Thorn 3500. Varicap £1.00	20 small red LED. £1.00
Thorn 3500. Varicap £1.00	MAINS DROPPERS Thorn 50R-40R-1K5 50p
6 position 12.5KV Resistor	Thorn 6+1+100r. 35p
Unit for varicap. 50p GEC IF panel (204C). £7.50	Pye 69+161. 40p
GEC IF panel (204C). £7.50 I.T.T. (CVC 5) 7 push button	Pye 147+260r. 40p (731) 3+56+27r. 50p
unit for V/cap tuning £7.00	CERAMIC FILTERS
New portable T/V chassis.	5.5 MHz. 15p
Mono £10.00 New I.F. panel T/V 3 I.C.	6MHz. 25p 3.5mm Jack socket. 7p
TBA750 & SC950 3p	NPN/PNP 60v 5 amp/80w,
MSC950 £3.00	pair. 660-661. 20p
ELC 2000M New. £7.00	6 way ribbon cable, per
GEC VHF/UHF 8CH touch tune units 41C 1xSN	metre. 20p
29862N+1xSN	TV XTALS 4.433; 610 KHz. 50p
16861NG+2xCBF	6 volt 23 watt soldering
New circuit supplied.	iron. £2.00
CVC panel with pots and main	Infra-red emitting diode, T1L30. 20p
switches 250K, 100K, 423	T1L30. 20p 750 MFD 50V. 10p
500K. £1.00 New (NSF/AEG) UHF/VHF	THERMISTORS
Varicap tuner units.	200+200+75+25 4 fuse holder
Cost £10. only £4.00	+2BY133+resistors. I.T.T panel. CVC 9. £1.50
Convergence panel for GEC 2040, 11 pots, 5 coils, 2	ITT PT266 3W12 (Thermistor
resistors etc. New. £1.50	degausing) fits most sets. 15p
PYE 731 6 push button unit	PTH451A or B. 20p PT 37P. Fit Pye, Bush etc.
and 100KA pots. £3.00	25p
New circuit supplied with UHF 8ch Light action unit	H.T. thermistor neg. VA1104 35p
4 i/c for Varicap tuning GEC	GEC 4700M/25v. 15p
C2001/C2201. £5.00	1000M/63v ITT axle. 15p
UHF Mullard 4 push button	22M/375v ITT. 20p THYRISTORS
tuner unit. £2.00	Philips G11. G122M. 60p
ITT Control Panel with Mains	5 amp/300v. 25p
lead, 4 slider pots, Mains filter. £2.50	52600D 7 amp/400v. 30p
filter. £2.50	RCA 40506. 50p
4 push button unit (for Varicap	PYE 22N4444/OT113/BT116. 85p
Tuning) 20K. 50p	MR 501 3 amp/100v. 7p
4 pots and 6 push button unit for Varicap. Mains on/off	MR 508 3 amp/800v. 12p
switch + Nains filter.	SCR 957. 65p
I.T.T. CVC 20. £3.50	SP 8385 Thorn. 25p
Philips T/unit UHF. £2.00 Transistor UHF units with Ae	ELC 1043 AEG. £4.00
socket and leads. GEC 2000	PHILIPS SNIPS: CUTS MOST THINGS. £1.50
rotary type. £2.00	CO-AX plugs. 12p
Thorn UHF tuner unit and panel for 900 series. £8.00	UHF Aerial socket and leads.
Thorn 900 frame panel. £9.00	PYE, ITT, THORN. 35p
Mullard VHF Tuner V/cap	AE Isolating socket. UHF and lead, PYE, THORN, ITT. 35p
V314. £5.00	Plug and socket 3+6 pin
U321 T/unit V/cap. £6.00	printed circuit type, pair. 10p
Thorn 3500. Thorn 8500 focus unit.	GEC aerial T/V socket &
Decca focus unit.	lead 35p GEC Mains and battery
Large or small. £1.00 each	switch. Or stand by. 30p
4 push button for varicap with	B9A print V/holder. 5p
pots. 50p	PYE 697 long. 15p
Decca Bradford Tuner, 5	TV 11 25p
button (4 push). £2.75	TV 13 25p
Line O/P Trans. CVC 20. £5.00	TV 18 EHT. 40p
12" TV tube Hitachi	100k 40 turn pots for V/cap
A31/300W. £12.00	tuning. G9-G11 & Thorn. 20p
	·

	NEW SONY KV.1400. Chrom	a Panel cost £60.00 £7.00
SPEAKERS	Tuner unit	£3.50
$5 \times 3 \ 80 \text{r or } 50 \text{r}.$ 50p	Touch button unit with I.C.	£3.50
G9 70r. £1.00		
5×3 35 ohm. 75p	FRONT END FOR MUSIC C	ENTRE
6×4 15 ohm. £1.00	VHF/MW/LW size $13 \times 3\frac{1}{2}$ ".	
GEC 8 ohm. 70p	4 push button unit, / transis	tors, V/condenser, 10 coils rod
GEC 15 ohm. 70p		(no power supply and output
	stage). Circuit supplied.	£6.00
NE 2B6H 2 small neon lamps	Output stage for music centre.	6.00
used in GEC. 3p	Pre-amp panel 4 pots transistor	etc. Plugs and sockets. £1.00
Red and Green LED, 14 mixed.	Mains on/off ratery 12	G. 1: 2000/2010 G.:
£1.00	Mains on/off rotary. 13p	Grundig 3000/3010, Seimens
TLR 102 small red LED 5p	Mains on/off push. 20p	TVK 52. £3.00
20 small red LED. £1.00	D/P push button on/off. 10p ITT mains on/off push	ITT LP 1174/NC. £3.00
MAINS DROPPERS	button switches. 25p	MULTI CAPACITORS
Thorn 50R-40R-1K5 50p		_ 1000 + 2000/35v. 25p
Thorn $6+1+100r$. 35p	IF panel. £1.00	2000 + 2000/35v. 30p
Pye 69+161. 40p	20 watt O/Put stage. £1.00	2500 + 2500/63v. 50p
Pye 147+260r. 40p	DE-SOLDER PUMPS. £4.00	$\boxed{}$ 470 + 470/250v. 40p
(731) 3 + 56 + 27r. 50p	ORP 12. 40p	-150 + 200 + 200/300v. 70p
CERAMIC FILTERS	LP 1173/10 watt. £1.00	= 100 + 200/325v. 40p
5.5 MHz. 15p		ELC 1043 on panel for
6MHz. 25p	LP 1170. 50p	I.T.T. CVC 9. £5.00
3.5mm Jack socket. 7p	AM/FM tuner unit	175 + 100 + 100/350v to fit
NPN/PNP 60v 5 amp/80w,	(seconds). 50p	3500 Thorn. £2.00
pair. 660-661. 20p	10 watt Mullard amps.	For T/V Sony Transformer &
	NEW. £2.00	Lead & Sockets for earpiece.
6 way ribbon cable, per	AT 1025/08 Blue lateral. 15p	8 ohms. £1.00
metre. 20p	Thorn hearing aid unit for ext.	THORN SPEAKERS
TV XTALS	loudspeaker. £2.00	$1500 \ 5\frac{1}{2} \times 2\frac{1}{2} \ 3 3500 \ 7 \times 3 \ 80$
4.433; 610 KHz. 50p		$-1590.5 \times 2\frac{1}{2}12 - 9000.7 \times 3.16$
6 volt 23 watt soldering	AD161/162, pair. 60p	$= 3500.5 \times 3.80$
iron. £2.00	731 PYE 600/300v, also	5×3 loudspeaker for GEC 15
Infra-red emitting diode,	Bush & GEC. 75p	£1.00
T1L30. 20p	EHT rectifier BY212. 10p	UHF Modulator, CCIR. £3.00
750 MFD 50V. 10p	3X G770/HU37EHT. 10p	Circuit supplied.
THERMISTORS	EHT rec 2m/a small. 20p	
200+200+75+25 4 fuse holder	EHT rec 2m/a large. 30p	Flush mounting socket. FM/TV
+2BY133+resistors, I.T.T		35p
panel. CVC 9. £1.50	Both 12KV.	ELC 1042. Mullard. £6.50
ITT PT266 3W12 (Thermistor	EHT rec used in Thorn	ELC 1043/05. Mullard. £6.00
degausing) fits most sets. 15p	$1400/1500 \times 80/150$ 5p	Power supply 30V 1 amp Reg.
PTH451A or B. 20p	CSD 118xMH rec for Thorn	£2.00
PT 37P. Fit Pye, Bush etc.	3500. 10p	Small DX Tuner V/cap 48-88
25p	GEC 8N 2/2000V. 8p	MHz and 175-220MHz
H.T. thermistor neg. VA1104 35p	UHF T/V aerial for	automatic changeover. £5.00
	portable T/V 50p	Thorn Transductor. £1.00
	TRIPLERS	Transductor AT4041/41 50p
1000M/63v ITT axle. 15p	Thorn new type 9000. £4.00	8 push button switch and 1 to 8
22M/375v ITT. 20p	Thorn TS 25-11TDT. £2.50	V/Ristor unit 21-68 CH. £2.00
THYRISTORS	Thorn Q500. £4.00	R2540. £1.00
Philips G11. G122M. 60p		BUY 69 (RCA 1693). £1.00
5 amp/300v. 25p	PYE TS25-11TBQ. £1.50	
52600D 7 amp/400v. 30p	PYE 731. £4.00	ROTARY. Min UHF T/unit for
	GEC 1040 £4.00	portable Mono T/V. £4.00
	G.8 £5.00	Sound O/P. Thorn 9000. £1.50
PYE	11 TEZ £2.50	PYE, GEC, THORN,
22N4444/OT113/BT116. 85p	LP 1194 (731 Pye). £3.50	– PHILIPS, etc. 15K, 22K, 67K,
MR 501 3 amp/100v. 7p		100K 40 turn pots for V/cap.
MR 508 3 amp/800v. 12p	TS25-11TBW fits Autovox,	20p
SCR 957. 65p	Saba, Bang Olufson, Grundig,	400M/400V. 40p
SP 8385 Thorn. 25p	Tanberg. £3.75	DL 50. Mullard. £1.00
	GEC 2110 after 27.1.77. £3.50	Thorn mains on/off switches,
ELC 1043 AEG. £4.00	GEC G2100 TVM 25. £2.00	T/V. 20p
PHILIPS SNIPS:	Philips G9. £3.75	Focus units, I.T.T. etc. 80p each
CUTS MOST THINGS. £1.50		1 ocus umis, 1.1.1. etc. oup each
CO-AX plugs. 12p		VOLTS-OHMS-
UHF Aerial socket and leads.	CERIN7	MILLIAMPERES
PYE, ITT, THORN. 35p	SENDZ	AALII TIAACTED
AE Isolating socket. UHF and		
lead, PYE, THORN, ITT. 35p	COMPONE	
Plug and socket 3+6 pin	COIVIL DIAC	
printed circuit type, pair. 10p		

63 BISHOPSTEIGNTON, SHOEBURYNESS, ESSEX SS3 8AF.

Reg. Office only.

Callers by appointment only. Add 15% VAT. Add 50p P. & P. Add postage for all overseas parcels





£5.00 $1 \mbox{K}\,\Omega/\mbox{V}$ on DC/AC



Fast, efficient, high quality film processing is now as close to you as your nearest post box. Hundreds of thousands of magazine readers are delighted with this reliable Colour Print Film Service—and the replacement film that comes free every time they use it! So why don't you give it a

Here's what you do. Send any make of colour print film inside the envelope enclosed in this issue. Or fill in the coupon below and send it with your colour film in a strong envelope to:

Television Colour Print Service, Freepost, Teddington, Middlesex TW118BR. No stamp is required.

SEND NO MONEY

We are so confident in the reliability of the service and the quality of our prints, (each one is date stamped with the month and year of developing) that you don't pay until you have received them!

LUXURY COLOUR PRINTS

You will be amazed at the beautiful colours and hi-definition

In the event of any query, please write to: Customer Relations Dept., Colour Print Express Ltd., 19-21 Lower Square, Isleworth, Middlesex, or phone 01-568 6565. sheen finish of the prints we supply . . . with elegant rounded corners and borderless to give you maximum picture area. And now with the new Giant Superprints you get 30% more picture area than the standard enprints at no extra cost.

UNBEATABLE VALUE

The new Giant Superprints cost you only 17p each and a further charge of £1 is made towards postage and packing. That's all you pay and, when we send your prints, a replacement film, of the size you use, is included absolutely free. That's a saving of up to £2.19.

The offer is limited to the U.K. For Eire, C.I. and B.F.P.O., a handling surcharge will be made.

One album voucher is sent with each film we process. Collect 3 vouchers and we send you a set of FREE album sheets to fit into our specially designed album to show off both superprints and standardprints.

MORE BENEFITS TO YOU

You benefit in two additional ways. Firstly, you enjoy a personal service with every care taken over each individual order. And secondly, you pay only for what you get—with no credit vouchers as with many other companies. An invoice comes with your prints, so it is a straight business transaction.

Your prints will normally be despatched within five working days of receipt, but please allow for postal times and possible delays.

unies and possible delays.

Offer exc. Minolta & Sub-miniature film. Roll film 20p surcharge. 400 ASA 20p surcharge. Superprints can only be produced from Kodacolour II, C41 and Agfa CNS cassette and cartridge film not half frame. Prices correct at time of going to press.

Use this label if you have no envelope, or pass it to a friend. It is used to send your prints and FREE film.

From: Television Colour Print Service, Freepost, Teddington Middlesex, TW11 8BR. Please print my film Superprint Standard Enprint size (delete size which is not required).
Mr/Ms Address
Postcode