# **Technical** Training in Radio, **Television and Electronics**

ICS have helped thousands of ambitious people to move up into higher paid, more secure jobs in the field of electronics— now it can be your turn. Whether you are a newcomer to the field or are already working in the industry, ICS can provide you with the specialised training so essential to success.

# Personal Tuition and Guaranteed Success

The expert and personal guidance by fully qualified tutors, backed by the ICS guarantee of tuition until successful is the key to our outstanding record in the technical training field. You study at the time and pace that suits you best and in your own home. In the words of one of our many successful students: "Since starting my course, my salary has trebled and I am expecting a further increase when my course is completed."

# City and Guilds Certificates

Excellent job prospects await those who hold one of these recognised certificates. ICS can coach you for: Telecommunications Technicians Radio, TV Electronics Technicians Technical Communications Radio Servicing Theory Radio Amateurs Electrical Installation Work

Also MPT Radio Communications Certificate

## **Diploma Courses**

Colour TV Servicing Computer Engineering and Maintenance Computer Engineering and Programming Radio, TV and Audio, Engineering and Servicing Electrical Engineering, Installations and Contracting

# Qualify for a New Career

Home study courses for leading professional examinations and diploma courses for business and technical subjects.— Purchasing

G.C.E 60 subjects at "O" & "A" levels Accountance

Engineering Farming Heating Industrial

Sales

Storekeeping

Work Study

Management Mechanical

Conditioning Building

| AACT AL |  | VY FOR F | <br>7.7 1 ED |
|---------|--|----------|--------------|
| 4.4     |  |          |              |

| To: International Correspondence Schools                           |
|--|
| Dept H277 Intertext House, London<br>SW8 4UJ or telephone 622 9911 |
| Subject of Interest  |
| Name   |

Telephone Number

# J. BIRKETT

# Radio Component Suppliers

25 The Strait, Lincoln LN2 1JF. Tel: 20767

BF 679 STRIPLINE 1000 MHz PNP TRANSISTORS # 25p.
BF 362 STRIPLINE 800 MHz NPN TRANSISTORS # 25p.
BF 362 STRIPLINE 800 MHZ NPN TRANSISTORS # 25p.
MINIATURE VARIABLE CAPACITORS S.M. Drive 250 + 20 + 20 + 20 + 20 pf
# 75p, Direct Drive 25 + 25 + 25pf # 75p.
X BAND GUNN DIODES CYX 11 A # 23 each.
X BAND DETECTOR DIODES LIKE SIM 2 # 15p or 1N 23 # 25p.
STRIPLINE FET with data 2N 4417 # £2.20 each.
100 C280 CAPACITORS assorted for 57p.
200 ½, ½ watt RESISTORS assorted values # 75p.
50 2 watt ZENBE # 850 red united # 57p.
TOKO 10-7 MHz FILTER CFS 10-7M # 27p, MURATA 10-7MHz FILTER SFW
10-7mA# 27p, 5-5MHz SFC 5-5mA# 27p.
VERNITRON FM# 10-7MHz FILTER # 50p or 3 for £1.
STC CRYSTAL FILTER B.W. ½ 7-5KHz # 55.
455KHz CRYSTAL FILTER B.W. ½ 7-5KHz # 55.
455KHz CRYSTAL FILTER B.W. ½ 7-5KHz # 50p.
RADIO TELEPHONE MIKE INSERTS YA 8548 # 50p.
UA 742 ZERO CROSSING ACT RIGGER TRIGAC with data # 25p.
FX 1115 FERRITE BEADS at 15p doz.
3/16" COIL FORMERS with core at 6 for 25p.
20 PHOTO TRANSISTORS AND DARLINGTONS assorted untested # £1.
6000 YOLT PIV 1 AMP DIODE ASSEMBLY # £1 each.
DAU TRIMMERS 2 to 9pf # 15p, 7 to 35pf # 15p, 6 to 45pf # 15p, 8 to 140ft # 15p. DAU TRIMMERS 2 to 9pf @ 15p, 7 to 35pf @ 15p, 6 to 45pf @ 15p, 8 to 125pf @ 15p, 8 Thinkings 2 to 5pt e 13p, 7 to 35pt e 13p, 6 to 35pt e 13p, 6 to 140pt e 15p.

MULLARD CAPACITORS C 281 Type - 1uf 250v.w. at 20p doz.

CRYSTAL PACKS 30 10XAJ ≈ £1-10, 20. FT 241A ≈ £1-10, 20. FT 243 ≈ £1-50, 25.

10X Types ≈ £1-25.

50. AC 128 TRANSISTORS Branded but untested for 57p. 50. AC 128 TRANSISTORS Branded but untested for 57p.
50. VARI-CAP DIODES LIKE BA 102 untested \$57p.
50. 1 AMP THYRISTORIS TOS Case untested for £1.
25. 5 AMP STUD MOUNTING THYRISTORS untested \$£1.
20. PHOTO TRANSISTORS AND DARLINGTONS assorted untested \$£1.
50. BC 107-8-9 TRANSISTORS AND DARLINGTONS assorted untested \$£1.
50. BC 107-8-9 TRANSISTORS ASSORTED UNTESTERS assorted \$60p.
UNIJUNCTION TRANSISTORS 2N 4871 \$22p, 2N 6028 \$25p, 2N 6029 \$25p,
MEU 21 \$22p, MU 4894 \$22p, 4JD5E29 \$22p, Similar to T15 43 \$20p.
FET'S J310 \$20p, E304 \$20p, E111 \$12p, E113 \$12p, 2N 38197 \$20p, BF 256 \$25p, BF 244 \$25p, DUAL GATE MOS FET'S 40673T \$32p, MFE 131 \$50p.
STUD MOUNTING DIODES 100 PIV 10 amp \$15p, 100 PIV 20 amp \$25p.
1 amp TRIACS T05 Case 400 PIV \$35p sech.
RF-1.F. 1.C. RCA CA 3011 with data \$50p.
MULLARD TRANSISTORS BC 548 \$10p, 6 for 50p, BC 549 \$10p, 6 for 50p.
TRANSFORMERS 240 voit AC input Type 1. 24 voit Tapped at 14 voit 1 amp \$£1.30 (FAP 25p). PIGAP 25p.)
Please add 20p for post and packing on U.K. orders under £2. Overseas postage at cost.

# PHILIP H. BEARMAN

6 POTTERS Rd. NEW BARNET HERTS. Tel: 01-449-1934/5.

# LARGE RANGE OF BVA & QUALITY VALVES. SAE LISTS.

## NEW MONO TUBES, USUALLY 2 YEAR GUARANTEE.

£18.50 incl VAT A31/120; A31/300; A31/410W. A34/100; CME 1420, M6529 FZP. £19.50 incl VAT A38/160; CME1520, Thorn. £19.50 incl VAT A44/120; CME1713, Thorn. £19.50 incl VAT AW47/91; CME1903, A47.14W £10.00 incl VAT £15.00 incl VAT A47/11W; A47.26WR, Mullard. £15.00 incl VAT A47/13W; CME1906, Thorn. A50/120W; CME2013, Vega. £18.00 incl VAT £11.00 incl VAT A59/15W (AW59.91), Mullard. £16.00 incl VAT A59/23WR (A59.11W), Mullard. A61/120WR (CME2413) Vega £21.00 incl VAT **VARIOUS OTHERS - NO 90° PORTABLE TYPES** 

CARRIAGE MAINLAND £2 EACH, ENQUIRIES SAE. (310, 340 SERIES).

SPECIAL OFFER SEMICONDUCTORS
TBA800 50p. LM3900 40p. 741 8 pin 6 for £1.00. NE555 22p. ZN414 75p. IN4005 10 for 35p. 723 REGS 35p. OC140 TRANS. 40p. BX504 opto isolators 25p. 2N5062 (100V 800MA SCR) 18p.

MINIATURE TOGGLE SWITCHES. SPST 8×5×7mm 49p. DPDT 8×7×7mm 53p. DPDT centre off 12×11×9mm 78p. HEAVY DUTY TOGGLE DPDT 240V AC 10 amps 35p.

MINIATURE SOLID STATE BUZZERS. 33×17×15mm white plastic rectangular case, output at 3 feet 70dB, Low consumption only 15MA, 4 voltage types available, 6-9-12 or 24V DC 75p each. LOUD BUZZER. 50mm diameter 6 or 12 volts 60p. GPO ADJUSTABLE BUZZER, 6-12V DC 25p.

DE-SOLDERING TOOL. Good suction. Teflon nozzle. £4.75p.

MOTORS. Miniature model motors 1.5-6V DC 20p. 12V DC 5 pole motors 35p. 8 track replacement motors 12V DC 55p. 'Big inch' tiny precision motor 115V AC 3 rpm 30p. Smiths Clock Motor Synch., 240V AC 1 rev. per hour £1.75p.

SURPLUS BOARDS. No. 1 has 14 encapsulated reed relays, 12V £1.95p.

No. 2 has 11 50V 2, 5 amp scrs., one relay and various transistors including UJT £1.95p.

No. 3 car radio Boards 2 transistors, LM382 IC trimmers 1Fs etc. 65p.

No. 4 car radio boards with 6 transistors including Dover output types IF's choke etc. 75p.

TELEPHONE PICK UP COIL. Succious type with lead and plue 55p.

TELEPHONE PICK UP COIL. Suction type with lead and plug 55p.

Terms - Cash with order (or official orders from schools etc.) Postage 30p. (Overseas at cost) VAT inclusive. SAE for illustrated lists

# **PROGRESSIVE RADIO**

93 Dale Street, Liverpool L2 2DY.

# Electronics. Make a job of it

Enrol in the BNR & E School and you'll have an entertaining and fascinating hobby. Stick with it and the opportunities and the big money await you, if qualified, in every field of Electronics today. We offer the finest home study training for all subjects in radio, television, etc., especially for the CITY AND GUILDS EXAMS (Technicians' Certificates); the Grad, Brit, I.E.R. Exam; the RADIO AMATEUR'S LICENCE; P.M.G. Certificates; the R.T.E.B. Servicing Certificates; etc. Also courses in Television; Transistors; Radar; Computers; Servo-mechanisms; Mathematics and Practical Transistor Radio course with equipment. We have OVER 20 YEARS' experience in teaching radio subjects and an unbroken record of exam successes. We are the only privately run British home study College specialising in electronics subjects only. Fullest details will be gladly sent without any obligation.



# Become a Radio Amateur.

Learn how to become a radio-amateur in contact with the whole world. We give skilled preparation for the G.P.O. licence.

Brochure without obligation to:

# **British National Radio & Electronic School**

P.O. Box 156, Jersey, Channel Islands

NAME

Block caps please



**ADDRESS** 



ALL PLASTIC RANGE Size (mm) Code No. Price 100×50×25 £1.70 65-2516G 65-2518H 65-2520J £1.91 £2.15 100×50×40 150×80×50 £2.45 65-2522K 188×110×60

## METAL FRONTED RANGE

| 75-1237J | 85×40×154   | £2.80 |
|----------|-------------|-------|
| 75-1238D | 85×60×154   | £3.06 |
| 75-1239K | 85×80×154   | £3.65 |
| 75-1411D | 205×140×75  | £4.26 |
| 75-1412K | 205×140×110 | £5.53 |
| 75-1410J | 205×140×40  | £3.80 |

Aluminium top panel 65-3851A (120×65×40) £3·31 Sloping front panel 75-1798K (171×121×75/37·5) £4·82 Sloping front panel 65-2523E (220×174×100/52) £6·90

# 19" CARD FRAME/CASE SYSTEM

| Card Frame/Case              | 71-3841-L  | £24-50     |
|------------------------------|------------|------------|
| Card Frame/Case              | / 1-30-1-L | +£1-25 p&p |
| Pair end plates              | 71-3842-F  | £1.01      |
| 8" Module                    | 71-3843-A  | £5.00      |
| 4" Module                    | 71-3844-G  | £3-80      |
| Veroboard                    | 09-3979-K  | £1.35      |
| 2" Front panel               | 71-3845-B  | £2.37      |
| 1" Front panel               | 71-3846-Н  | £2.06      |
| Veroboards (less connector)  | 09-1034-F  | £1.42      |
| Plain board (less connector) | 09-1040-J  | 94p        |
| DIP board (less connector)   | 10-1041-J  | £2.66      |
| Connector, plug, 31 way      | 17-0267-н  | £1.09      |
| Connector, socket, 31 way    | 17-0268-C  | £1.20      |
| VO DIP board                 | 01-0044-C  | £1.17      |

All prices INCLUDE VAT, at current rates. Please note our minimum U.K. post & packing charge, except where indicated, is 30p.

CATRONICS LTD., COMMUNICATIONS HOUSE, (Dept. 987) 20 WALLINGTON SQUARE, WALLINGTON, SURREY SM6 8RG.

Tel. 01-669 6700 (9 a.m. to 5.30 p.m. Sat. 1 p.m.)



# Wilmslow Audio

# THE firm for speakers!

SEND 15P STAMP FOR THE WORLD'S BEST CATALOGUE OF SPEAKERS, DRIVE UNITS, KITS, CROSSOVERS ETC. AND DISCOUNT PRICE LIST.

AUDAX ● AUDIOMASTER ● BAKER ● BOWERS & WILKINS ● CASTLE ● CELESTION ● CHARTWELL COLES ● DALESFORD ● DECCA ● EMI ● EAGLE ● ELAC ● FANE ● GAUSS ● GOODMANS ● I.M.F. ● ISOPHON ● JR ● JORDAN WATTS ● KEF ● LEAK ● LOWTHER MCKENZIE ● MONITOR AUDIO ● PEERLESS RADFORD ● RAM ● RICHARD ALLAN ● SEAS ● SHACKMAN ● STAG ● TANGENT ● TANNOY VIDEOTONE ● WHARFEDALE ● YAMAHA

# WILMSLOW AUDIO (Dept. P.W.)

SWAN WORKS, BANK SQUARE, WILMSLOW. **CHESHIRE SK9 1HF** 

Discount Hi-Fi Etc. at 5 Swan Street and 10 Swan Street Speakers, Mail Order & Export 0625 529599 Hi-Fi 0625 526213 **EDITOR** 

Geoffrey C. Arnold

**ASSISTANT EDITOR** 

Dick Ganderton C. Eng., MIERE

**ART EDITOR** 

Peter Metalli

TECHNICAL EDITOR

Peter Preston

NEWS & PRODUCTION EDITOR

Alan Martin

**TECHNICAL SUB-EDITOR** 

Joe Bishop

**TECHNICAL ARTIST** 

Rob Mackie

ASSISTANT ART EDITOR

Keith Woodruff

**SECRETARIAL** 

Sylvia Barrett Debbie Chapman

## **EDITORIAL OFFICES**

Westover House, West Quay Road, POOLE, Dorset BH15 1JG Telephone: Poole 71191

ADVERTISEMENT MANAGER Telephone: 01-261 6636

Dennis Brough

CLASSIFIED ADVERTISEMENTS

Telephone: 01-261 5762

Colin R. Brown

MAKE UP & COPY DEPARTMENT

Telephone: 01-261 6570

Dave Kerindi

# **ADVERTISEMENT OFFICES**

King's Reach Tower, Stamford St., London, SE1 9LS

TELEX: 915748 MAGDIV-G

# **Opinion**

LTHOUGH we have, over the years, reviewed quite a number of kits, for items ranging from intruder alarms to ignition systems, it has long been editorial policy that reviews of ready-built equipment were confined to pieces of test equipment which were likely to appeal to the electronics or radio enthusiast. This was considered to be the right approach for a magazine which was aimed principally at constructors.

We have recently been receiving a growing stream of letters from readers, asking for advice and comment on currently-available communications receivers and other radio equipment for the short-wave listener and amateur, and it is to meet this demand that we are now embarking on a series of reviews. You may rest assured, however, that this change in policy does not mean that we shall be devoting less attention to designs for home-constructed equipment.

It is not our intention to carry out any *Which*-style comparative tests, nor to suggest a "Best Buy". Neither shall we be carrying out full-scale specification testing, in the way that the hi-fi magazines do on tuners, amplifiers and the like. We shall simply try to convey the feel of the equipment as gained from user tests, to give an idea of how good the instruction manual, etc. is, and to say what accessories or options may be available.

In choosing items for review, we have selected what seem to be the most popular, plus any others available within roughly the same price bracket. This month it is the turn of the Yaesu FRG-7 receiver—future plans include several more receivers, transmitters, transceivers, aerials and various pieces of ancillary equipment. We also hope to comment on some professional receivers now available on the second-hand market. We hope that you will find the reviews interesting and useful, and would be glad to receive suggestions for items to include in the future.



# Charles Molloy G8BUS—"On the Air" Contributor

Trained as a telecommunications engineer, Charles worked abroad for several years and became an associate member of the IEE. He is now a technical author in electronics.

Interest in the medium waves began when a schoolboy in the mid-1930s, after constructing a receiver for domestic use. He later turned to the short waves after building a one-valve receiver from a design by F. J. Camm in *Practical Wireless*, and became a regular SWL while living in the Middle East.

Although a holder of a class B amateur licence, appearances on 70cm and 2m are infrequent as the main interest in radio these days is in broadcast band DXing.

Charles collects books on the early days of radio, and enjoys messing about in boats. Other interests include classical music, opera and attending ballet with wife Mary, who is a devotee. He is looking forward to retirement and the opportunity to catch up with a number of outstanding radio projects.

Practical Wireless, July 1979

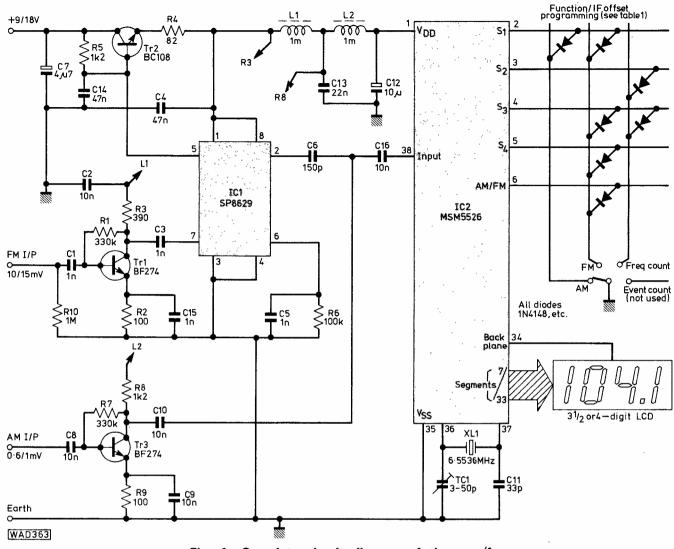
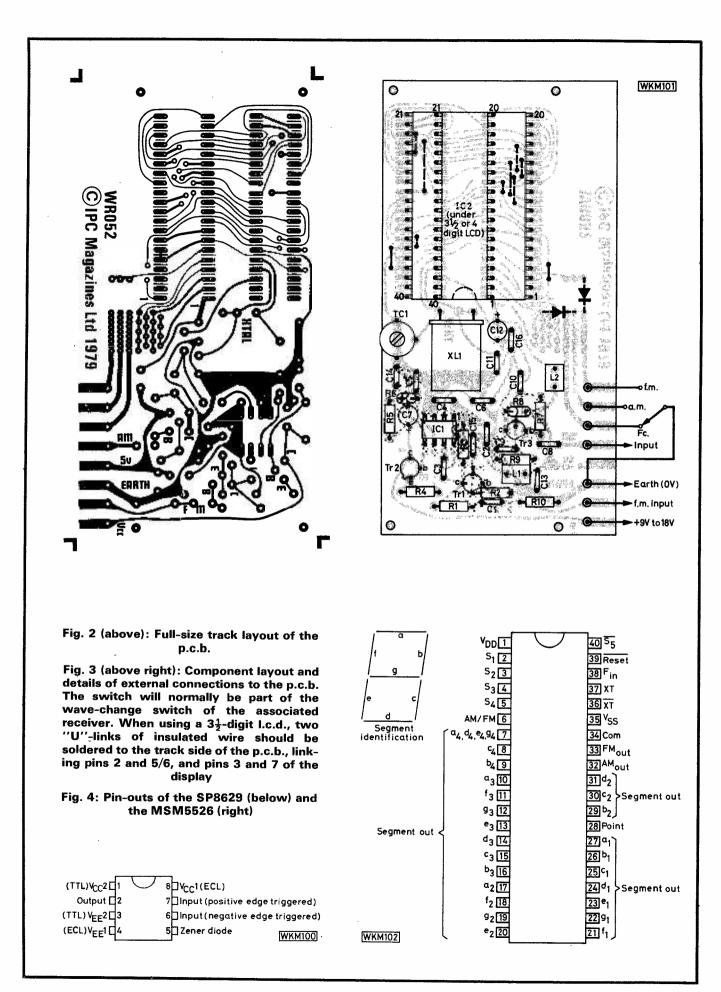


Fig. 1: Complete circuit diagram of the a.m./f.m. frequency readout based on the OKI MSM5526 i.c.

| LCD 3   | 1 Digit  | LCD 4   | 4 Digit  |
|---|--|---|--|
| PIN   | PIN  | PIN   | PIN  |
| 1 Back Plane 2 - Bar 3 b <sub>4</sub> , c <sub>4</sub> 4 nc 5 nc 6 nc 7 nc 8 DP3 9 e <sub>3</sub> 10 d <sub>3</sub> 11 c <sub>3</sub> 12 DP2 13 e <sub>2</sub> 14 d <sub>2</sub> 15 c <sub>2</sub> 16 DP1 17 e <sub>1</sub> 18 d <sub>1</sub> 19 c <sub>1</sub> 20 b <sub>1</sub> | 40 Back Plane 39 IBar 38 Over Range 37 nc 36 nc 35 nc 34 nc 33 nc 32 g <sub>3</sub> 31 f <sub>3</sub> 30 a <sub>3</sub> 29 b <sub>3</sub> 28 DP4 (colon) 27 g <sub>2</sub> 26 f <sub>2</sub> 25 a <sub>2</sub> 24 b <sub>2</sub> 23 g <sub>1</sub> 22 f <sub>1</sub> 21 a <sub>1</sub> | 1 Back Plane 2 nc 3 nc 4 nc 5 e <sub>4</sub> 6 d <sub>4</sub> 7 c <sub>4</sub> 8 DP3 9 e <sub>3</sub> 10 d <sub>3</sub> 11 c <sub>3</sub> 12 DP2 13 e <sub>2</sub> 14 d <sub>2</sub> 15 c <sub>2</sub> 16 DP1 17 e <sub>1</sub> 18 d <sub>1</sub> 19 c <sub>1</sub> 20 b <sub>1</sub> | 40 Back Plane 39 nc 38 nc 37 94 36 f <sub>4</sub> 35 a <sub>4</sub> 34 b <sub>4</sub> 33 nc 32 g <sub>3</sub> 31 f <sub>3</sub> 30 a <sub>3</sub> 29 b <sub>3</sub> 28 DP4 (colon) 27 g <sub>2</sub> 26 f <sub>2</sub> 25 a <sub>2</sub> 24 b <sub>2</sub> 23 g <sub>1</sub> 22 f <sub>1</sub> 21 a <sub>1</sub> |



# SPECIAL PRODUCT REPORT



# LOGIC PROBE KIT

If you are involved in digital electronics it is essential that you have some means of detecting pulses and logic states. Without this necessary equipment you will be totally in the dark when trying to find out why your latest creation does not work.

There are many logic probes on the market but for the amateur they tend to come a touch on the pricey side. Continental Specialties Corporation, who also make a range of logic probes, have recently introduced a kit for a probe which will detect and display logic levels, pulses and voltage transients.

The kit is complete down to the last piece of wire and even includes a length of solder. All the components appeared to be of good quality and fitted the holes drilled in the glass fibre printed circuit board without any problems.

The instruction manual is very comprehensive and covers not only the building of the probe but also notes on how to use it.

# \* specifications

Input impedance:  $300k\Omega$ 

Threshold: Logic 1 (Hi-l.e.d.) 70% Vcc

Logic 0 (Lo-l.e.d.) 30% Vcc

Detectable pulse width: 300 nanoseconds min.

Input signal frequency: 1.5MHz max.

Pulse detector: High-speed pulse train or single

events (positive or negative transitions), active 0.1 second pulse

stretcher

Input voltage: ± 50V continuous, 120V a.c. for less

than 15 seconds

Power requirements: 5 volt Vcc at 30mA


15 volt Vcc at 40mA

25 volts max., with power

lead reversal protection

Physical size:  $147 \times 25.4 \times 17.8$ mm

Weight: 85 grams



Construction proved to be very simple and straightforward, the step-by-step assembly instructions proving easy to follow. Unlike traditional British component placement drawings however this one did not show the copper track pattern of the p.c.b. and no holes are shown so that it is very important to check twice that the components are correctly placed.

No problems were encountered and the probe worked first time, but if you are unfortunate a page is devoted to trouble-shooting and two pages to testing the probe following construction.

The plastics case, which is available separately and has been used for the *PW* Car Test Probe, is very neat and the two labels supplied with the kit are self-adhesive giving the finished probe a professional look.

The probe is simple to use, requiring the power leads to be clipped to suitable voltage rails on the circuit under test and the probe tip to be held against the test point.

Indication of the status of the point is by a combination of three I.e.d.s which light, or pulse, depending upon the logic state being investigated.

As a simple means of determining logic states this kit is very good value for money.

Dick Ganderton

SEE NEXT MONTH'S ISSUE OF PRACTICAL WIRELESS FOR DETAILS OF A SPECIAL INTRODUCTORY OFFER FEATURING THIS KIT

# Hey, Good Looking!



Beautiful innit?, but a swish exterior can often be an eye catching cover for some very ordinary "guts", so what's so different about the WINTON?

Well, for a start we have discarded Bi-Polar output devices in favour of the far superior performance of the Hitachi Power MOS-FETS, which until now have only been available in some of the most expensive Hi-Fi Amplifiers around, (and we consider £700 to be expensive with a capital E!). Secondly, our extremely low distortion figures are obtained at FULL RATED OUTPUT with both channels driven, across the entire audio spectrum.

Further, at these power levels 2nd and 3rd order intermodulation components are typically less than 0.005% (See the March issue of P.W. for the full spec' and a few shots from the Spectrum Analyser.) Whilst we freely admit that ownership of a Winton will not prevent your hair from falling out, nor warts from growing on your nose, you will feel a nice sense of achievement when the job is complete, and you will own an Amplifier that will make your mates positively green with envy, until that is they see the light and obtain one of their own.

The WINTON Kit is available in the following form:—

V.A.T. & carriage. Pack (A) Capacitors & Fixed Value Resistors £21.45 Pack (B) Switches, Potentiometers, Pre-Sets & Knobs £13.26 Pack (C) Printed Circuit Board, and Terminal Pins £8.10 Pack (D) Hardware Pack, consisting of Chassis, Heat Sinks, Cabinet, Screws, Wire, Fuseholders etc., and a

Brushed Aluminium Fascia Front Panel Pack (E) Semiconductors (including HITACHI MOS Power Fets)

Pack (F) Toroidal Mains Transformer Complete Kit of all parts necessary to built the WINTON £32.99

Price Inc.

£30.53 £17.22 £120.00

ORDER WITH COMPLETE CONFIDENCE (Cash with order please)

T. & T. ELECTRONICS. GREEN HAYES, SURLINGHAM LANE, ROCKLAND ST. MARY, NORWICH, NORFOLK. NR147HH. PLEASE ALLOW 28 DAYS FOR DELIVERY.

# Heathkit electronic test equipment course.

Section 1. Analogue and digital meters,

Section 2. Oscilloscopes. Section 3. Frequency generation and measurement.

Section 4. Special measuring instruments.

# Heathkit car electrical systems course.

Section 1. Electrical principles of the car.

Section 2. Starting system fundamentals. Section 3. Car charging systems.

Section 4. Accessories and body electrical. Two new self-instruction courses from Heathkit. Based on step-by-step programmed instructions, they let you learn at your own pace in your own home

Each course is complete and contains audio/ visual material, text, and parts for 'hands on' experiments with the optional Heathkit experimenter trainer. So all you need is a cassette player and the will to learn.

Full details of Heathkit courses are available in the Heathkit catalogue, together with hundreds of kits you can build for yourself — computers, oscilloscopes, transceivers etc.... Send for your copy now.

There are Heathkit Electronics Centres at 233 Tottenham Court Road, London (01-636 7349) and at Bristol Road, Gloucester (0452 29451).

Registered in England, No. 606177



# Heathkit CI 1265 Digital Tach/Speedometer.

Push-button digital readout. Displays engine speed/rpm. Accurate to 1 mph or rpm variations of 100.

To: Heath (Gloucester) Limited, Dept. PW779 Bristol Road, Gloucester, GL2 6EE. Please send a copy of the Heathkit catalogue. I enclose 20p in stamps. 

Please send a copy of the Computer Brochure. I enclose 20p in stamps.

Name

Address

Iron offe FREE N.B. If you are already on the Heathkit mailing list you will automatically receive a copy of the latest Heathkit catalogue without having to use this coupon.

When you receive your catalogue you will get details of this free offer.



Practical Wireless, July 1979

Schlumberger



Dr G. BROWN

The aim of this design was to produce an educational toy capable of teaching rapid number recognition to children of  $2\frac{1}{2}$  years and upwards. The absolute minimum of instruction should be necessary, the idea being that the child learns as he plays, without external influence. The toy should thus be interesting to play with.

To a young child this means: (a) visual stimulation—things should be seen to happen; (b) tactile stimulation—the instrument should respond to touch, to pressure—there should be something to turn, something to switch.

This simple unit has all these facilities and can hold a child's attention for remarkably long periods. It can also double as a single die for use with other games.

# General Features

Fig. 1 shows the basic design blocks. A swept-frequency clock generator feeds the first decade counter, the digit outputs of which are used to drive ten light-emitting diodes (l.e.d.s) arranged in a circle. A second decade counter, fed from the same clock source, drives a single 7-segment l.e.d. numeric display. As the clock frequency rises from zero, the circular l.e.d. display assumes a rotating motion with a visible acceleration. As the clock frequency then falls to zero, the "flywheel" effects slows and stops at a random position.

The l.e.d.s are labelled 0 to 9, as are the positions on the manual number selector, which is a rotary switch. Provided that both decade counters are reset to zero initially, they will always remain synchronised, i.e., if the flywheel stops at position "4", then the 7-segment outputs will correspond to the figure 4 also.

The number selector is wired such that the 7-segment display is only illuminated when this switch is turned to the same number at which the flywheel has stopped. The normal fixed-frequency clock is used when the device is employed as a die.

Some simple logic is included to make the toy more interactive with the child, and will be described in the appropriate sections.

# The Swept-frequency Clock Generator

For this particular application, a manually-initiated frequency sweep was required from zero up to about 100Hz and back again to zero. The circuit is shown in Fig. 2.

The clock is designed around the ubiquitous NE555V integrated circuit connected in the astable mode.

If the circuit to the left of the dashed line is studied, the timing components R1 and C1 are easily recognised. C1 is

charged up through R1, and IC1 will discharge C1 when the voltage at point A reaches 0.67Vdd. The negativegoing edge corresponding to the discharge of C1 retriggers the cycle and the system becomes astable, the frequency of oscillation being given by:

$$f = \frac{1.44}{R1 \times C1} Hz$$

In the circuit to the right of the dashed line Tr1 and Tr2 are connected as a Darlington pair controlled by the touch plate connected to the base of Tr2. The quiescent-state voltage at point A is controlled by resistors R1, R2, and R3, the two transistors being effectively open-circuit. A simple Ohm's Law calculation shows that point A is held at 0.65Vdd and, because IC1 will not discharge C1 until point A reaches 0.67Vdd, the clock oscillator is biased off, its output being a logic "1" in this condition.

When a finger is applied to the touch plate, charge flows

When a finger is applied to the touch plate, charge flows into the electrolytic capacitor, C2. As this charges up, the potential at point B rises. With C2 fully charged (after about one second), both transistors are turned fully on and point B is taken almost to Vdd. Thus the Darlington pair may be regarded as a variable resistance, Rt, between point B and Vdd, this resistance varying from infinity to near zero. As soon as Rt becomes finite, point A is lifted above the threshold value of 0.67Vdd and oscillation begins.

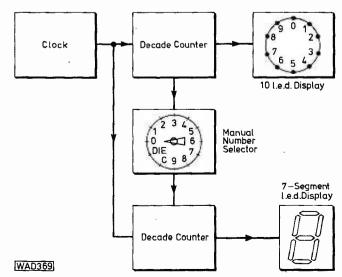


Fig. 1: The basic block diagram of the numbers toy

The frequency of oscillation is still given by the above equation, except that R1 must be replaced by the effective instantaneous value of R1, R2 and Rt. In the limit, with Tr1 and Tr2 turned fully on, R1 and R2 are virtually in parallel between Vdd and point A, and have an effective resistance of  $24.8 k\Omega$ . This gives a theoretical upper frequency limit of:

$$f = \frac{1 \cdot 44}{2 \cdot 48 \times 10^4 \times 3 \cdot 3 \times 10^{-7}} = 176 Hz$$

This figure is not attained in practice because Rt never falls completely to zero.

When the finger is removed from the touch plate, C2 discharges slowly through Tr1 and R3, and Rt increases correspondingly. The frequency of oscillation falls and finally reaches zero when point A falls again below its threshold value. This decay time is of the order of 10 to 15 seconds.

Switching R4 into the biasing network by closing S1 holds point A just above threshold and a constant-frequency output of about 15Hz is produced. The use of this clock frequency is described in a later section.

The touch plate is very sensitive in its action, and this encourages the child to experiment as he watches the effects of his finger's pressure illustrated on the flywheel display.

# The Decade Counters

Apart from the NE555V oscillator, this instrument employs c.m.o.s. devices which are relatively cheap and are ideal for this purpose. Fig. 3 shows the circuit diagram of

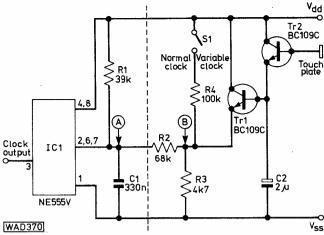
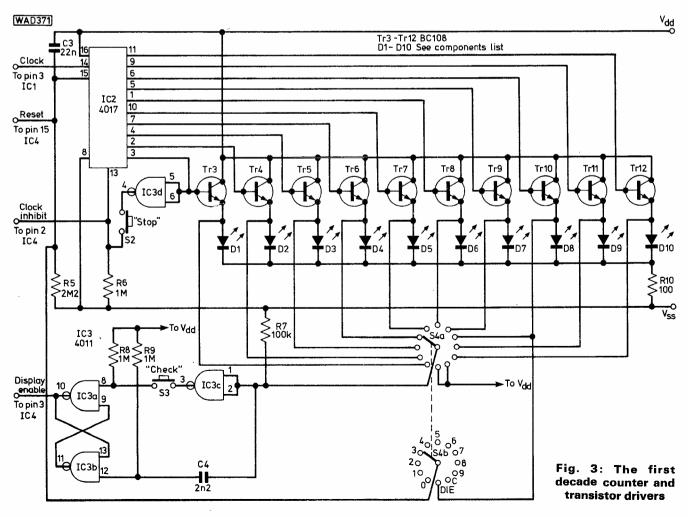


Fig. 2: Circuit diagram of the swept-frequency clock generator

the first decade counter and the transistor drivers for the 10-l.e.d. flywheel display. The 4017 decade counter is fed from the clock generator described above. In order to drive the flywheel l.e.d.s at 20mA, ten transistors operating as emitter followers are used. As only one l.e.d. is illuminated at any instant, only one current limiting resistor, R10, is necessary. It will be noted from Fig. 3 and Fig. 4 that the "reset" and "clock inhibit" functions are made common to both decade counters. This is to ensure complete synchronism of the two counters at all times. The combination of C3 and R5 resets both counters to zero when power is first applied.



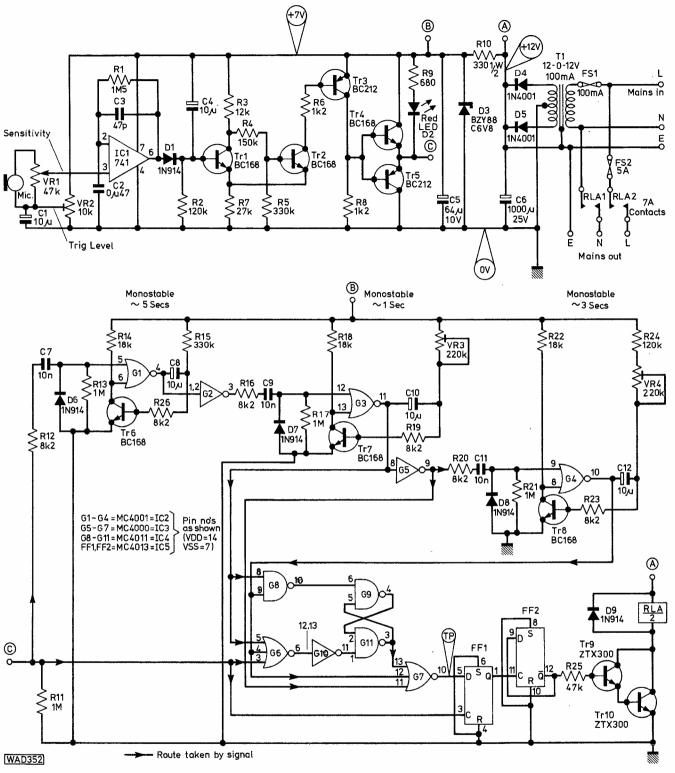
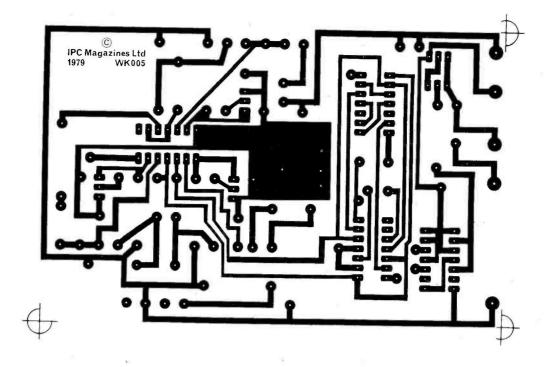


Fig. 1: Circuit diagram of the selective sound operated switch

The mains transformer is a 12-0-12V type designed to supply up to 100mA d.c. from a full-wave rectifier. Most of the current is drawn by the relay (60-80mA) with the rest taking less than 20mA. Thus if a relay is used which draws more than 80mA a larger transformer will be needed. A 100mA fuse is shown connected to the primary of the transformer and this is necessary for safety. If it is found that the fuse blows on switch-on an anti-surge fuse can be fitted. The other fuse supplying the appliance being controlled should be rated according to the relay contacts and mains cable used.

A suitable case for the unit can be made from a plastics Bimbox. When fitting components into the case, it is important to keep all the high voltage components (relay, transformer and fuse holders) well away from the other components so that there is no chance of any live connections touching any other part of the circuit. Holes are drilled in the case for the microphone, the l.e.d. and the gain control VR1. The circuit boards should be positioned within the case such that the presets VR2-VR4 can easily be reached to be adjusted. The boards are held in place using self-adhesive pads. When wiring up between the



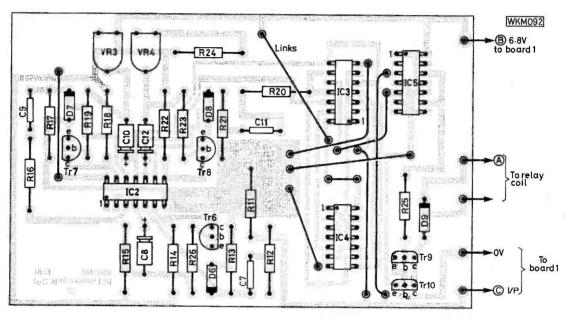


Fig. 2: The copper track pattern and component placement drawing for Board 2 shown full size.

# **Using the Switch**

Adjust VR1 so that the l.e.d. will not flash from background noise in the room, but will reliably respond to a hand clap. The l.e.d. will be found very useful for indicating whether the unit has "heard" a sound or not, when setting the sensitivity.

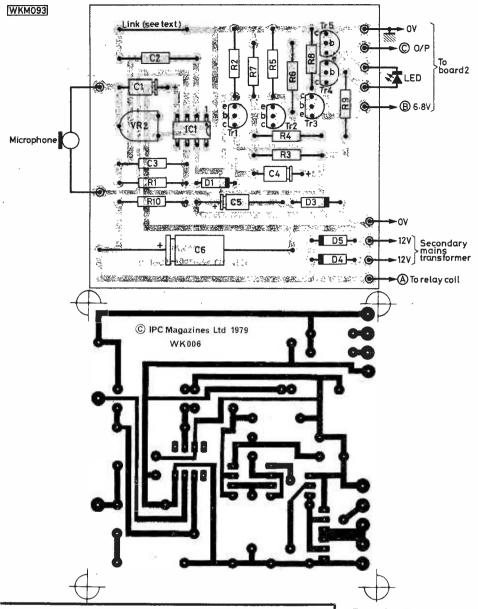
Although originally intended purely as a gimmick, the device has been found to be extremely reliable and may well have more practical uses. The prototype was left in an average sitting room for a week without triggering spuriously, but would immediately respond on hearing the correct sound sequence.

There could be practical uses where it is necessary to operate equipment remotely, possibly by a disabled

person, or in other cases where it is not possible to operate a switch directly.

# **Fault-finding**

Once the design had been finalised, it was found that the units could be relied upon to work correctly immediately they had been assembled and adjusted. Most faults are likely to be caused by wire links in the wrong places and diodes or transistors the wrong way round. Remember that the circuit uses both *npn* and *pnp* transistors. A puzzling intermittent fault in one unit was traced to C6 being open-circuit. This resulted in the supply rails



So You Want to Pass the RAE?

WWW WISLESS REPRINT

So You was to pass the RAE - (Radio Amateurs' Examination)?

So You was to pass the RAE - (Radio Amateurs' Examination)?

For details and coupon see page 30

Fig. 3: The copper track pattern and component placement drawing for Board 1 shown full size

carrying unsmoothed a.c. and played havoc with the logic functions.

Provided that the l.e.d. flashes in response to sounds then faults are best traced by first checking the outputs of the monostables (pins 4, 10, 11 of IC2) and then following the voltage levels through the rest of the circuit. Remember that the monostables give an inverse output, i.e. "1" in the quiescent state and "0" when active, and remember also that the circuit takes 5 seconds to complete its cycle and if it receives an input before G1 has reset it will ignore it.

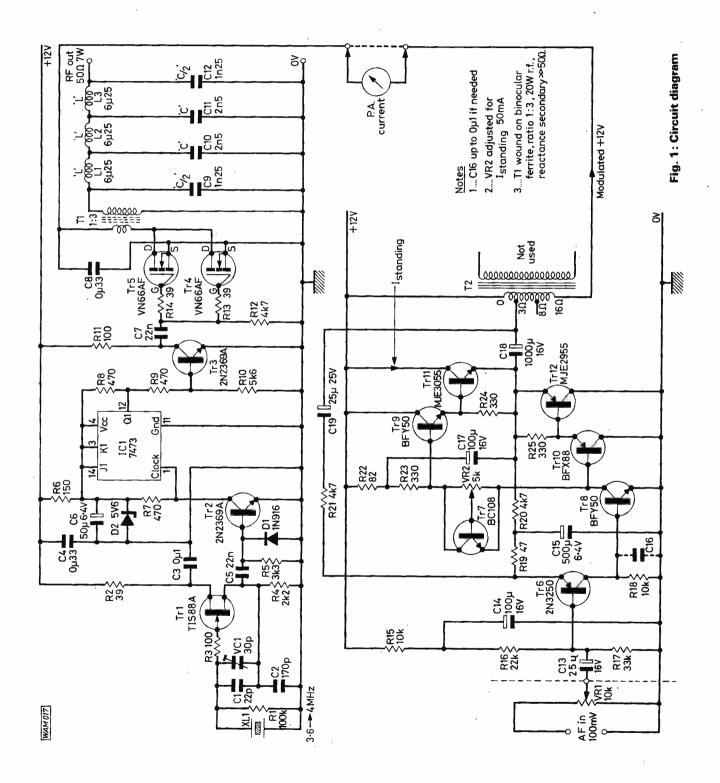
If the l.e.d. does not light up then first check IC1. The voltage on pin 6 (output) should equal that on the wiper of VR2, except at extreme settings of VR2. The Schmitt trigger, Tr1, Tr2 should turn on when the voltage on Tr1 base exceeds about 5V, turning on the l.e.d. via Tr3-Tr5, and should turn off sharply as the voltage is lowered. These functions can easily be checked with a multimeter and should show up the location of any fault. However, provided the unit is constructed carefully, there is no reason why it should not work first time.


For the prototypes, the p.c.b.s were made by the rather laborious drilling-painting-etching-cleaning techniques, which are more arduous than difficult. However, constructors who wish to purchase ready-made boards will find them available from advertisers.

Components used in the output filter should be exactly as specified—i.e., abnormally high voltage capacitors to take high circulating currents and air-cored inductors to

avoid the saturation which would occur with the smaller type of ferrite cores. Remember that the filter is passing 6-7 watts of r.f. energy and retaining 1-2 watts of harmonic energy.

Loss of harmonic power and the bottoming resistance of the power f.e.t.s are the principal causes of efficiency loss in this transmitter. The filter values may be "scaled" for other frequencies.








Fig. 2: The copper track side of the p.c.b. is shown full size at the top with the copper ground plane on the component side below it.





# **SERVICES**

194A Northolt Road South Harrow, Middx London, Tel: 01-864 1166



# **RF POWER METERS**

| JD 110 10 & 100w                | £11.88 |
|---------------------------------|--------|
| Reace UH74 432/144              | £15.28 |
| Hanson 20/200w-150Mhz           | £26.50 |
| Leader LPM 885 20/200/1Kw       | £55.08 |
| SWR 25 Twin 3.5/150Mhz          | £11.90 |
| Leader LPM 880 absorption watt- |        |
| meter 5/20/120w 1.8-500         | £85.00 |
| Inc. VAT & Delivery             |        |

JUST TELEPHONE YOUR CARD NUMBER OR SEND YOUR CHEQUE WITH ORDER





01-864 1166 01-422 9585

# YAESU PRICE LIST (inclusive VAT & Carriage)

| HF Equipment<br>FT901DM<br>FT 901D<br>FV 901DM<br>SP 901<br>FTV 901<br>FC 901<br>YO 901  | it | <br>£995.00<br>£825.00<br>£240.00<br>£27.00<br>£245.00<br>£129.00<br>£260.00  | FL 110<br>FR 101S<br>FR 101D<br>FR 101DD<br>FRG 7<br>FRG 7000<br>FT 7<br>FT 7B                          |    | <br>£144.00<br>£444.00<br>£585.00<br>£685.00<br>£210.00<br>£365.00<br>£297.00<br>£421.00                      |
|--|----|---|---|----|---|
| FT 101Z<br>FT 101ZD<br>FT 101E<br>FV 101B<br>SP 101B<br>FL 2100<br>Y0 101<br>FT 301<br>FT 301D<br>FT 301SD<br>FC 301<br>FY 301 |    | £562.00<br>£646.00<br>£569.00<br>£95.00<br>£21.00<br>£345.00<br>£190.00<br>£575.00<br>£656.00<br>£590.00<br>£120.00 | VHF Equipment 225RD FT 225RD FT 225RD Memory FT 227RA FT 227RA CPU 2500RK CPU 2500RK CPU 2500RKS FT 202 | nt | <br>£600.00<br>£545.00<br>£104.00<br>£227.00<br>£225.00<br>£325.00<br>£345.00<br>£295.00<br>£330.00<br>£99.00 |

Full range of Accessories Available PRICES SUBJECT TO CHANGE WITHOUT NOTICE


# **MICROWAVE MODULES**

| MMT 144/Any IF         |       |     | <br>£88.00  |
|------------------------|-------|-----|-------------|
| MMT 432/Any IF         |       |     | <br>£109.00 |
| MMT 432/28S            |       |     | <br>£133.80 |
| MMT 432/144            |       |     | <br>£149.60 |
| MMT 432/144R           |       |     | <br>£169.80 |
| MMV 1152/Tripler Var.  |       |     | <br>£34.80  |
| MMV 1296/23cm Tripler  |       |     | <br>£33.70  |
| MMD 050/500 DFM to 500 | 0Mhz  |     | <br>£69.00  |
| MMC 144/Any            |       |     | <br>£20.25  |
| MMC 144/28 LO          |       |     | <br>£20.25  |
| MMC 70/Any             |       |     | <br>£20.25  |
| MMA 144 Preamp         |       |     | <br>£14.60  |
| MML 144/100 Linamp     |       |     | <br>£139.50 |
| MMC 28/144             |       |     | <br>£20.25  |
| MMA 28 Preamp          |       |     | <br>£14.63  |
| Inc. VAT               | & Pos | st. |             |

# **JAYBEAM**

| ı | TIVI AIILEIIDAS          |      |            |
|---|--------------------------|------|------------|
| l | 5Y/2M 5 el yagi          | <br> | <br>£9.66  |
| l | 8Y/2M 8 el yagi          | <br> | <br>£12.25 |
| l | 10Y/2M 10 el yagi        | <br> | <br>£26.13 |
| ı | PBM 10/2M parabeam       | <br> | <br>£30.75 |
|   | PBM 14/2M parabeam       | <br> | <br>£37.55 |
|   | 5XY/2M 5 el x'd yagi     | <br> | <br>£19.50 |
| l | 8XY/2M 8 el x d yagi     | <br> | <br>£24.10 |
| ı | 10XY/2M 10 el x'd yagi   | <br> | <br>£31.76 |
|   | PMH/2C circular harness  | <br> | <br>£6.15  |
|   | Q4/2M 4 el quad          | <br> | <br>£20.17 |
|   | Q6/2M 6 el quad          | <br> | £26.70     |
|   | D5/2M el slot            | <br> | <br>£17.00 |
|   | D8/2M el slot            | <br> | <br>£22.20 |
|   | UGP/2M ground plane      | <br> | <br>£8.58  |
|   | SVMK/2M vertical slot    | <br> | <br>£5.30  |
|   | HO/2M halo head          | <br> | £4.20      |
|   | HM/2M halo mast          |      | £4.98      |
|   | PMH2/2M 2-way harness    | <br> | <br>£8.10  |
|   | PMH4/2M 4-way harness    | <br> | £18.94     |
|   |                          | <br> | <br>       |
|   | 70cm Antennas            |      |            |
|   | PBM18/70cm Parabeam      | <br> | <br>£22.53 |
|   | MBM48/70cm Multibeam     | <br> | <br>£26.45 |
|   | MBM88/70cm Multibeam     | <br> | <br>£34.62 |
|   | 12XY/70cm 12 el x'd yagi | <br> | <br>£35.52 |
|   | PMH2/70cm harness        |      | £6.93      |
|   | PMH4/70cm harness        | <br> | <br>£14.35 |
|   | C8/70cm 8db colinear     | <br> | <br>£46.03 |
|   |                          | <br> | <br>       |
|   |                          |      |            |

# **General Coverage Communications Receiver** FRG-7



# 0.5-29.9MHz Coverage with 10kHz Readout

The FRG-7 is a precision-built all-purpose communications receiver featuring all solid state construction for long life and high performance. Utilizing the Wadley Loop drift cancellation system, in conjunction with a triple conversion superheterodyne circuit, the FRG-7 boasts high sensitivity along with excellent stability. It provides broadcast listeners with such features as a 3-position tone selector, an RF attenuator, and an automatic noise suppression circuit. For many years of satisfying reception, the FRG-7 is the receiver for you.

Supplied with SM module and free Securicor delivery £210.

| QM 70  |          | Post  | & tax | paid | l eve | rywhere          |
|--|----------|-------|-------|------|-------|------------------|
| 70/28RC 4m-10m conv  |          |       |       |      |       | £18.46           |
| 144/28RC 2m-10m conv   |          |       |       |      |       | £18.46           |
| 432/28RC 70cm-10m conv.  |          |       |       |      |       | £26.99           |
| 432/144RC 70cm-2m conv   |          |       |       |      |       | £26.99           |
| 434/28RC 70cm-10m conv   |          |       |       |      |       | £26.99           |
| 434/144RC /0cm-2m conv.<br>432 + 434/28 two band 70cm-10m conv |          |       |       |      |       | £26.99           |
| 432 + 434/144 two band 70cm-2m conv                            | • • •    |       |       |      | • •   | £32.33<br>£59.00 |
| 144PA 10/40P10W in 40W out linear am                           | n with r | reamn |       |      |       | £59.00           |
| 144PA2/45 2W in 45W out FM Amp with                            | preami   | o     |       |      |       | £70.25           |
| <u> </u>   |          |       |       |      |       |                  |

# **ROTATORS**

| STOLLE 2010          | £48.5   | o |
|----------------------|---------|---|
| AR 30 VHF/UHF        | £47.5   |   |
|                      |         |   |
| AR 22 VHF Light HF   | £49.5   | 0 |
| AR 40 VHF Light HF   | . £54.5 | 0 |
| AR 33 AR40 De Luxe   | 007.0   | ñ |
|                      | £67.0   | v |
| CD 44 Heavy duty     | £108.0  | 0 |
| Ham III Heavy duty   | £156.0  | Ó |
| KR 400 HF            |         |   |
|                      | £96.5   | υ |
| DR 7500 HF           | £106.0  | 0 |
| KR 9502A VHF         | £46.0   |   |
|                      |         |   |
| Bearing CD 562       | £7.8    | 0 |
| Bearing RZ100 Stolle | £12.0   | ñ |
|                      |         | • |
| Incl. VAT & De       | livery  |   |
|                      | ,,,,,,  |   |

# **ICOM**

# Full range in Stock

|                     |        | 9- ··          |            |                  |
|---------------------|--------|----------------|------------|------------------|
| IC 701              |        |                |            | £810.00          |
| IC 701PS            |        |                |            | £136.00          |
| IC 211E             |        |                |            | £530.00          |
| IC 245E             |        |                |            | £393.00          |
| IC280E              |        |                |            | £265.00          |
| IC 240              |        |                |            | £185.00          |
| IC 202S             |        |                |            | £205.00          |
| IC 215              | . : -: |                |            | £169.00          |
| ICV 402 U<br>IC RM3 | HF     |                |            | £270.00          |
| IC SM2              |        |                |            | £94.00<br>£24.50 |
|                     | · νΔ1  | Г <b>я</b> . г | <br>Jelive |                  |

| Multi 700E    |        |        | £229.00 |
|---------------|--------|--------|---------|
| Multi U11     |        |        | £299.00 |
| Multi 2700    |        |        | £499.00 |
| TM 56B Revr 2 | 2m     |        |         |
| amateur       |        |        | £104.00 |
| TM 56B Marin  | e band | 1      | £113.00 |
| Inc. V        | AT & D | )elive | ry      |

# SMC MONITOR -SCOPE £79

inc. VAT DELIVERY FREE

# **ANTENNA TUNING UNITS**

| Amtech 300 1.5/30 Mhz<br>SST 1 Random Wire | £37.50           |
|--|------------------|
| 1.5-30Mhz                                  | £24.40           |
| 3.5-30Mhz<br>SST 3 Mobile Match            | £33.50<br>£14.90 |
| SST 4 ATU/SWR/PWR<br>1.8-30Mhz 30w         | £49.50           |
| Dentron MT3000<br>10-160Mhz 3kw            | £365.00          |
| Leader LAC 895 500w<br>SWR/PWR/ATU         | £103.00          |
| Incl. VAT & Delivery                       |                  |

| XTAL      | FI | LTI | ER | S      |
|-----------|----|-----|----|--------|
| YF 90H12  |    |     |    | £13.50 |
| YF 30H350 |    |     |    | £13.50 |
| YF 90H2.4 |    |     |    | £13.50 |
|           |    |     |    |        |

Practical Wireless, July 1979

SECURICOR - HIRE PURCHASE - ALL EQUIPMENTS SERVICED

THE COMMUNICATIONS RECEIVER THAT HAS IT ALL .



finest general-coverage synthesised communications receiver on the market

£210.00 inc. VAT

Also available from us with special 2m converter, all for just an extra £17.00



Phone for details of current stocks. both new and secondhand

# **AMATEUR RADIO EXCHANGE**

2 Northfield Road, Ealing, London, W.13.

Tel: 01-579 5311

Easy terms up to 2 years

Credit Card Sales by Telephone

Closed all day Wednesday



# **FRG7 Communications Receivers** Ours are Better . . .



... Why?

£210 inc vat\* and Securicor delivery

# **PLUS**

FREE: HEADPHONES

SHORT WAVE AERIAL

SAE FOR COLOUR BROCHURE

\*Price correct at 8th May.

We've been selling this receiver now for more than two years and, as value for money, its pretty difficult to beat. It's been our pleasure to introduce many hundreds of customers to the fascinating hobby of short wave listening and as the first step to obtaining their amateur radio transmitting licence. So why are our FRG7's better? Well, as enthusiasts as well as retailers, we're pretty fussy on the receiver performance and with mass production, limited factory alignment time and a journey of 6,000 or so miles, the untested, boxed item may not be giving its best performance.

That's why every unit we sell is first checked in our well equipped service department

for sensitivity, stability and mechanical soundness. In fact, the test equipment we employ for this task alone costs over £5,000! Once we are satisfied that the receiver performs to specification, we despatch to you via Securicor for safety and speed. Maybe we are a little more particular than most retailers, but that way we tend to get more satisfied customers.

For those of you with Barclay or Access cards you need simply telephone us, quoting us your number and address, and your receiver will be despatched by return

The Complete Ham Radio Centre:-

# **WATERS & STANTON ELECTRONICS**

31, SPA ROAD, HOCKLEY, ESSEX. TEL. 03-704 6835 Opening hours Mon-Sat. 9 a.m.-5.30 p.m. Exc. Wed. 1 p.m.

**BOX 6, CASTLETOWN,** S.E.M. ISLE OF MAN. TEL. MAROWN (0624) 851277



JOIN THE THOUSANDS OF OTHERS WHO HAVE IMPROVED **RECEPTION SENTINEL STANDARD FET 2 METRE PRE-AMPLIFIER** 

Ultimate performance pre-amp with a 1dB N.F. selected FET and 18dB gain. 12V nominal (9-15V) at 5mA.

£10.85. 70cms, Satellite and Marine Band also in stock.

# SENTINEL AUTO 2 METRE PRE-AMPLIFIER

Same performance as above with an r.f. switch so that the unit can be left in the tranceiver aerial lead and transmitted through. £17.35.

# SENTINEL H.F. WIDEBAND PRE-AMPLIFIER

Covers 2-40MHz. 15dB gain. Ideal for receivers where gain falls off above 20 metres. Weak signals e.g. OSCAR. When used with a short aerial acts as an ACTIVE aerial.

## SENTINEL AUTO H.F. PRE-AMPLIFIER

Same as above but with a relay for transmitting through, or to give straight through operation when switched OFF.

For further details on our S.E.M. Z Match A.T.U., Power Amplifier/Pre-Amplifier, Converters and Transverters do ring or write.

ACCESS/BARCLAYCARD/VISA or C.W.O. All units in stock. 12 months guarantee. Prices include VAT and delivery.

# **C.B. ELECTRONICS**

UNIT 3, 771 ORMSKIRK ROAD, PEMBERTON, WIGAN, WN5 8AT Telephone: Wigan (0942) 216567

## THE BEST IN THE NORTH-WEST

The Communications Receiver that has it all

£210.00 incl. VAT + £2.00 p&p./ins.


Also available from us with Microwave Modules converter all for just an extra

£20.25

All orders dealt with promptly by Mr. Jack Stephens

G3LRR

THE COMMUNICATIONS SPECIALISTS **EVERYTHING FOR THE RADIO AMATEUR** 



# YAESU FRG-7000

£329

The New Performance Standard in Communications receivers A high quality general coverage receiver for the discerning SWL and a worthwhile ad-

diton as a second receiver for the transmitting amateur.

How often have you wanted a true general coverage receiver of this calibre but been put off by the price.

The FRG-7000 is a cost-effective answer to your prayers.

\* Full and continuous coverage 250kHz to 29.99MHz \* Operation on SSB/AM/CW \* Switched selectivity and fine tune control for maximum efficiency on SSB \* Accurate digital frequency readout to 1kHz, using advanced CPU techniques \* Bullt-in digital clock with facilities for setting two time zones (GMT and local), selected at the flick of a switch \* CPU techniqued timing advanced the selection of the control of t digital frequency readout to 1kHz, using advanced upon termination with facilities for setting two time zones (GMT and local), selected at the flick of a switch + CPU controlled timing clock switches receiver on or off at preselected times; also enables control of external unit such as tape recorder # Wadley loop circuitry for minimum drift and maximum stability # Simple and accurate frequency selection; easy-to-use colour coded bandswitch and preselector.

Send large SAE for further details of this and other equipment – or use our Answerphone after hours.

# Western Electronics (UK) Ltd.

**HEAD OFFICE (All Mail/Enquiries)** FAIRFIELD ESTATE LOUTH, LINCS, LN11 0JH

**ACCESS** VISA **DINERS CLUB** H.P.

Tel: Louth (0507) 4955/6

|   |  |  | valves   | do NOT   | carry a  | ny guar   | antee,  | ssued on a<br>Enquire<br>atra cost   | prices.   |                                    |   |
|---|--|--|--|--|--|---|---|--|---|------------------------------------|---|
|   | NOTE   | : PLEAS  | SE VERIF   | Y CURRI  | NT PRI   | CES. Corr   | ec <b>82</b> p  | at time o  | f going t   | o press.                           |   |
| DY86/7<br>DY802<br>ECC81<br>ECC82<br>ECC83<br>ECC85<br>ECH81<br>ECH84<br>ECL80<br>ECL82<br>ECL86<br>EF80*<br>EF85 | 63p<br>63p<br>63p<br>55p<br>85p<br>52p<br>6Sp<br>72p | EF89<br>EF183<br>EF184<br>EH90<br>EL34<br>EL84<br>EL509<br>EM84<br>EY86-7<br>EY500<br>EZ80 | 75p<br>55p<br>55p<br>60p<br>£2.00<br>52p<br>£3.00<br>90p<br>48p<br>42p | GY501<br>PC86<br>PC88<br>PC97<br>PC900<br>PCC84<br>PCC85<br>PCC89<br>PCC189<br>PCF80<br>PCF80<br>PCF80 | 80p<br>75p<br>6Sp<br>35p<br>53p<br>50p<br>50p<br>60p | PCF802<br>PCF805<br>PCF806<br>PCF808<br>PCL82<br>PCL83<br>PCL84<br>PCL805<br>PCL85<br>PCL86<br>PCL86<br>PCL200<br>PD500<br>PFL200 | £1.75<br>75p<br>£1.75<br>65p<br>£1.00<br>70p<br>85p<br>£1.45<br>£3.70 | PL83<br>PL84<br>PL500 I<br>PL504 I<br>PL508<br>PL509<br>PL519<br>PL802*<br>PY88<br>PY800 | 70p<br>46p<br>50p<br>£1.20<br>£1.75<br>£3.05<br>£3.30<br>£2.90<br>90p | UL41<br>UL84<br>UY85<br>U25<br>U26 | £1,80<br>550<br>555<br>600<br>755<br>950<br>950<br>600<br>600 |
|   | We   |  |  |  |  | /O ONLY,<br>80p (m  |   | .D.  |   | NY OTHE                            |   |

STUCKISTS UHF WIDE BAND MAX 75p. LISTS AND ENQUIRIES. S.A.E. PLEASE!

3" only £3-70p incl. ALL PRICES INCLUDED TO STATE (Same prices)
ENQUIRIES WELCOMED FROM TRADE and RETAIL (Same prices)

ALL PRICES INCLUDE VAT @ 12 1/2%. EZ40/41, 70p each

# **Can YOUR Antenna** do all this?

A SMALL SELECTION FROM OUR HUGE FILE OF TESTIMONIAL LETTERS ON THE JOYSTICK VARIABLE FREQUENCY ANTENNA (-5-30MHz).

G4DJY's COPY LOG shows 68 North Americans worked in the ARRL W/VE con-

W6TYP worked WA6JPR over hundreds of miles on 40m, using the JOYSTICK VFA and MICROWATTS "equivalent to 1,000,000 MILES PERWATT"—A WORLD RECORD—we can supply conclusive evidence!

"I have used Rhombics,  $4\times\frac{1}{2}$  waves in phase, centre fed dipoles, etc., but the success I have had with the V.F.A. has been AMAZING . . . only 20ft. high . . . in front of my mobile home, I NEVER RECEIVE LESS THAN R7 AND MOSTLY R9 ON CWDX \(\text{VORKING—Bob Green, SUIKG/G3APH, W.B.E., W.A.C. Phone and CW. W70E, U.S.A. Government Electronics Engr. (retd.), claims "VFA 5ft. below

ground, same as dipole, elevated 15ft., one "S" point UP on dipole."

IN USE BY AMATEUR TRANSMITTING AND SWL STATIONS WORLD-WIDE AND IN GOVERNMENT COMMUNICATION

# **JOYSTICK ANTENNAS**

SYSTEM "A"

£41.00

200 w. p.e.p. **OR for the SWL** 

SYSTEM "J"

£47.95

500 w. p.e.p. (Improved "Q" on receive)

# "PACKAGE DEALS"

All packages include the JOYSTICK VFA (System "A") 8ft feeder, all necessary cables, matching communication headphones. Delivery Securicor our risk. ASSEMBLED IN SECONDS. You SAVE £14-15 on each PACKAGE DEAL!

PACKAGE No. 1. Features R.300 Rx.

£222.00

PACKAGE No. 2. Features FRG7 Rx.

£237.45

PACKAGE No. 3. Features SRX30 Rx.

£212.45

PACKAGE No. 4. Our "Rolls"-Rx, FRG7000.

£402.00

# RECEIVERS ONLY

R.300 **SRX 30** 

£184.50 £174.95 FRG7 £199.95 FRG 7000 £364.50

All prices are correct at time of going to press and include VAT at 121% and carriage



**Just telephone** your card number Phone 0843 62535 (ext. 5) (or 62839 after office hours)



or write for details, send 9p stamp



Patridge House, Prospect Road, Broadstairs, CT10-1LD. (Callers by appointment).

Every month is the right frequency When you're building a major project from a PW design, you want to be sure of getting every issue in sequence!

Use this order form for a year's supply to be posted to

ANNUAL SUBSCRIPTION RATES (including postage and packing) U.K. £10.60. Overseas £10.60.

# SUBSCRIPTION ORDER FORM

Please send me Practical Wireless each month for one year. I enclose a Sterling cheque/international money order for......(amount).

PLEASE USE BLOCK LETTERS

NAME Mr/Mrs/Miss ADDRESS

POSTCODE

Make your crossed cheque/MO payable to IPC Magazines Ltd., and post to: Practical Wireless, Room 2613, King's Reach Tower, Stamford Street, London SE1 9LS.



# **NUMBERS WITHOUT TEARS**

Continued from page 37

should not be taken to Vss via any wire connecting the c.m.o.s. to Vss. When Tr21 is switching a full 140mA, some very strange arithmetic may be evident from the counters if some of the wiring to Vss is common! Anyone contemplating a p.c.b. design is especially warned of this point.

In order to make the touch plate as mechanically simple as possible, a 6BA cheeseheaded bolt was mounted on (but insulated from) the metal front panel and recessed so that the head was flush with the panel. The entire box was earthed and connected to the mains transformer screen, and connected to Vdd via R26 (see Fig. 6).

In this way, a finger placed on the head of the bolt must also touch some of the surrounding painted panel, and this provides sufficient base current to operate the Darlington pair, Tr1 and Tr2. The instrument is thus electrically safe while providing 100 per cent reliable touch operation of the swept-frequency clock.

# Fault-finding

It may be found that, on closing S1, the clock does not run. Decreasing R4 to  $82k\Omega$  will solve the problem. Similarly, in the swept-frequency mode, it may be found that the clock is still "ticking over" even when C2 is discharged. Increasing R1 to  $47k\Omega$  should stop the clock.

These problems arise because of the 5% tolerance resistors used to derive quite a precise voltage at point A (Fig. 2). The author has not found this to be a problem, but theory shows that it is quite possible.

The mains switch, \$5, is a d.p.d.t. slider switch mounted on the side of the box adjacent to the top of the front panel. It is thus normally out of sight, reducing the temptation to tamper with it.

# Summary

This instrument is designed to appeal to children of  $2\frac{1}{2}$ years upwards. The visual effects produced by it are pleasant and interesting. There are switches to use, buttons to press, a knob to turn, and a touch-controlled flywheel display. It aids in the teaching of rapid number recognition

and matching, without obviously being a "teaching" toy.

It can also be used as a die for other board games when the numbers themselves have become of secondary impor-

With a little judicious help, the child will soon grasp the cyclic nature of counting in the decimal system—the progression from single-digit numbers to dual-digit numbers, the second (tens) digit being the number of complete revolutions of the flywheel, the first (units) digit being the number at which the flywheel stops.

# INEXPENSIVE AF electronic AF voltmeter

# M. TOOLEY BA G8CKT

Most multi-range meters offer a rather mediocre performance on the a.c. voltage ranges. The Avo 8 MkIV, which has long been one of the writer's favourite test instruments, exhibits an internal resistance of only 250 ohms on the most sensitive (2.5V) a.c. range. This is clearly very unsatisfactory regarding sensitivity and circuit loading when measurements are to be made on today's electronic circuits. The instrument described was therefore developed as a replacement for the Avo on the a.c. voltage ranges and it offers the advantages of a  $1 \mathrm{M}\Omega$  constant input impedance on all ranges and a frequency response which is substantially flat from 10Hz to well over 100kHz. Six voltage ranges are provided, with a maximum sensitivity of  $100 \mathrm{mV} \ r.m.s.$ 

The unit uses low cost readily available components and can be built for an outlay of around £10. Battery consumption is minimal and a small 9V battery will provide for many hours of operation.

# **Circuit Operation**

The a.c. voltage to be measured is applied to a switched potential divider, R1 to R6. The range is selected by S1 and capacitor C1 is used to remove any d.c. level present on the input voltage. R7 provides a measure of protection for the field effect transistor, Tr1, and C2 provides a degree of high frequency compensation. Tr1 operates as a

source follower and exhibits an extremely high input impedance (greater than  $100M\Omega$ ) thus minimising the loading effect on the potential divider. Tr1 provides a voltage gain of slightly less than unity, the output voltage being developed across R8.

Silicon transistors, Tr2 and Tr3, form a two-stage high-gain amplifier. Both transistors are operated in the common emitter mode. The amplifier incorporates three feedback loops which help to ensure unconditional stability, a wide operating bandwidth and a high degree of linearity. Stabilisation of the transistor bias is provided by means of direct current feedback from the emitter of Tr3 to the base of Tr2 using R9. C4 provides negative feedback in the second stage of the amplifier. This helps reduce any tendency to oscillation at high frequencies and also ensures that the frequency response "rolls-off" beyond a few hundred kilohertz. VR1, the emitter resistor of Tr2, is used to set the overall voltage gain by controlling the amount of negative feedback present.

Germanium diodes, D1 and D2, from a voltage doubler rectifier arrangement. The arrangement of C6 and C7 provides a means of reducing the surge current through the meter movement during switch-on. Silicon diodes, D3 and D4, provide a "last ditch" protection for the meter movement by offering a shunt path to current when a 600mV voltage drop of either polarity appears at the meter terminals; this corresponds to an eight times overload.

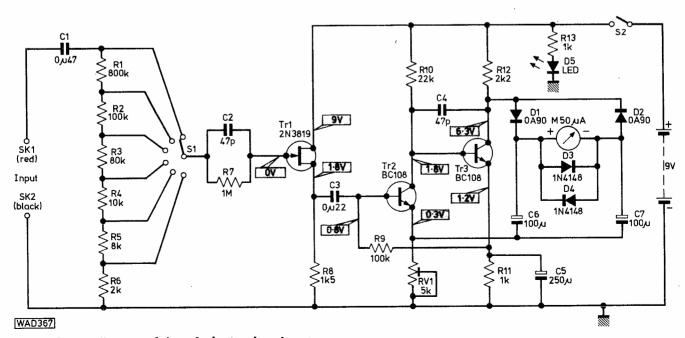


Fig. 1: Circuit diagram of the a.f. electronic voltmeter

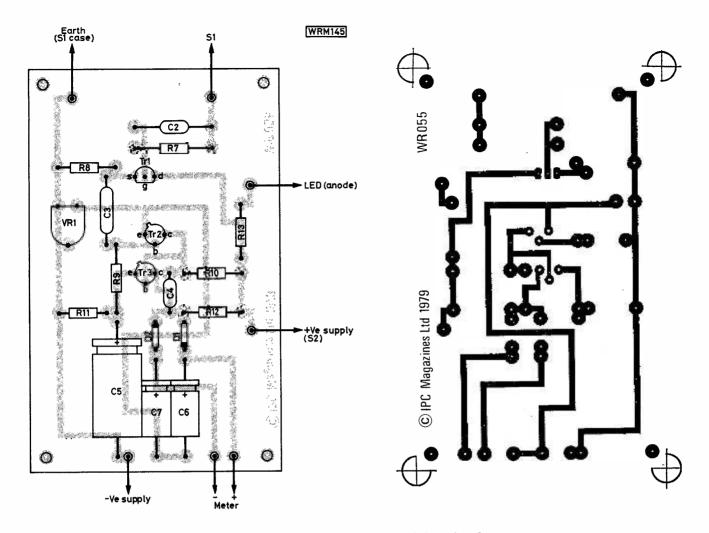
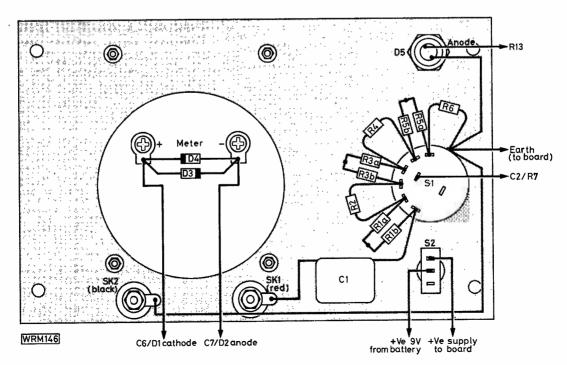


Fig. 2: (above left) The component overlay for the p.c.b. version of the a.f. voltmeter

Fig. 3: (above right) The copper track layout of the p.c.b. shown here full size

Fig. 4: (below) The wiring and layout of the front panel. The resistors on S1 are soldered directly to S1 tags and the end of R6 is soldered directly to the body of the switch







# by Eric Dowdeswell G4AR

The problem of identifying correctly an amateur callsign can present a problem to anyone unaccustomed to listening on the amateur bands. It often seems to be a jargon incapable of being decoded! The answer is not always obvious even if the station is in the clear, but if it is being clobbered with QRM then there really is a problem.

Although there is an ITU phonetic alphabet, given below, it is seldom adhered to by amateur operators who seem to use part of this alphabet and part of their own invention. In a perfect phonetic code the word used to represent a letter, such as "alfa" for A and "bravo" for B, must be neutral, one without any particular connotation and generally understood world-wide.

The approved code starts off all right but then uses "Charlie" for C, although personal and place names ought to be avoided since these can be misleading, especially in amateur use, where station locations and operator's names are constantly being exchanged.

| A<br>B<br>C<br>D<br>E | Alfa<br>Bravo<br>Charlie<br>Delta<br>Echo | J<br>K<br>L<br>M<br>N | Juliett<br>Kilo<br>Lima<br>Mike<br>November | V<br>W       | Sierra<br>Tango<br>Uniform<br>Victor<br>Whiskey |
|-----------------------|---|-----------------------|---|--------------|---|
| _                     |   | M                     | Mike  | V            | Victor  |
| D                     | Della                                     |                       |   | **7          |   |
| E                     | Echo                                      | N                     | November                                    | W            | wniskey   |
| F                     | Foxtrot                                   | O                     | Oscar                                       | $\mathbf{X}$ | X-Ray   |
| Ğ                     | Golf                                      | P                     | Papa  | Y            | Yankee  |
| Н                     | Hotel                                     | Q                     | Quebec                                      | Z            | Zulu  |
| T                     | India                                     | R                     | Romeo                                       |              |   |

There are several words in the phonetics list which I do not agree with personally, but the problem is to find suitable alternatives.

What causes most confusion however is the amateur's own version of the phonetic code, especially the use of "George" for the G in UK callsigns, particularly where the operator is called "Fred"! Might not matter too much among lads and nets on 2m or u.h.f., but used on the DX bands can only make identification of a callsign all that more difficult.

On numbers, the recommended procedure is to use the word "figure" before any number, to indicate that a figure is to follow, thus "Golf, figure four, alfa romeo". This can only help but it is seldom employed by amateurs unless

they have been trained on a military or commercial network of some kind. The use of phrases like "Red Hot Momma" for RHM in the suffix of a call may be amusing to some but meaningless to the amateur with little or no knowledge of the English language.

I appreciate that this little homily will have no effect whatsoever, but I hope it will serve to demonstrate to the innocent listener to the amateur bands that there is little or no "system" with amateur phonetics. Initially, it is better to write down in full what is heard and then the callsign ought to become apparent, aided by a good list of prefixes, but, as ever, experience will prove the best teacher.

# Here and There

Well known to this column for his SSTV reports in the past, Paul Barker of Sunderland is now busy on c.w. and s.s.b. with his new callsign G4HPS, having started off with G8OVD. Paul's first s.s.b. QSO was with FG7AS/FS7 on 10m, which is enough to make anyone's mouth water! He uses a TS520S transceiver to an 18AVT multiband vertical, plus an FT221R on 2m to an indoor 4-element quad. Paul managed to get QSLs from all six continents for SSTV reports before getting his ticket.

In Southport, **Peter Hawks** has got going with a DX160 but, like others, found the manual's calibration chart did not match up to reality. He's talking about a digital readout unit but I think he would be better off initially with a crystal calibrator. **Philip Charlesworth** (Southport) has got going with an outside aerial which he finds "staggering" after his indoor one. As he lives on the only hill in Southport he will find the advantage of much greater importance when he gets his ticket in due course. Philip mentions the PAOAA transmissions on 3750kHz for amateurs, followed by slow Morse transmissions. Details of the latest schedules would be appreciated.

Peter Lucas of Newport, Salop, has dumped his R207 and settled for an AR88 but needs to rewire a lot of it. A circuit or manual would be appreciated at 3 Queen's Drive if anyone can help. Pete's been hearing plenty on 10m of late with only a 16ft vertical. In Chiswick, London, George Gizebieniak BRS 41733 has bought an old SX24 receiver for £20 and found it worked fine on the 10m band, with converters for 2m and 70cm.

An appeal from **Jim Timoney** ZS1TK for a spare for his KW2000 transceiver, not having had any success with the descendants of KW in this country. He wants the 3-gang tuning capacitor on the pre-selector, part number C40 on the circuit diagram. Any offers of help to me direct please. Another reader in need of help is **M. David** of 46 Pentathlon Way, Cheltenham, Glos, who has got hold of a Star SR550 for just a £1! It works fine but he'd like a manual for copying and return. He's heard an HK on the 10m band and threatens to send in some logs in future.

# Come to the Great British Electronics Bazaar



# The Great Big 'Bazaar' for the hobbyist, amateur, and small buyer.

There's never been an event like this before.

First, the very scale of the exhibition is huge. Virtually all the companies you're used to hearing about (and buying from) will be there. Companies like Fluke and Gould showing off their low cost multimeters; smaller but important manufacturers like Lektrokit and Chromasonics; and even the R.S.G.B. who will have a station 'on the air' throughout the 'Bazaar.'

Then there are the suppliers of low-cost components and equipment. Plus almost all the journals in the business. Plus, oh, so many more interesting people catering for your needs (including computer kits!).

And you get in FREE if you send

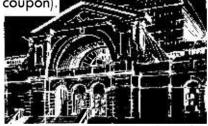
an s.a.e. (see alongside).

Our Symbol.
We think it tells
you just what the
Bazaar is all about.

# The Seminars.

If you would like to hear just what the experts have to tell you, a season ticket for three whole days can be yours for only £1.50.

Sendans.a.e. and we'll give you all the information (just use the



Our home for three days – Alexandra Palace, where it all began. (Our seminars are sited alongside the organ – for those who know this unique hall.)

# SEMINAR TICKETS

£1.50.

I'd like to sit in at your seminars. (And like a free ticket to the exhibition.) Send me full details, please, and I enclose a large-ish s.a.e.

Name: .....

Address: .....

G.

Post to: 'The Bazaar,' 34/36 High Street, Saffron Walden, Essex.

# When?

Between Thursday to Saturday 28th-30th June.

You'll be in very good company; some ten thousand enthusiasts – and over a hundred stands displaying all that you want to see.

# You'll come?

Eyes down for the appropriate coupon.

# **ADMISSION FREE**

(or 50p on the door).

I'd like to see 'The Bazaar' FREE. I enclose a large-ish s.a.e. and will receive by return a ticket and full information.

| Name:    |    |
|----------|----|
| Address: | ٠. |
|          | ٠. |

Post to: 'The Bazaar,' 34-36 High Street, Saffron Walden, Essex. If you'd rather just pay 50p, go to Wood Green Tube Station and take a bus (every 3 minutes) to Alexandra Palace. We're open 10 am-6 pm daily, Thursday to Saturday, 28th–30th June.

Practical Wireless. July 1979

**TRANSMITTER RECEIVER MK. 123** very compact Army unit for use in range  $2\cdot 5$  to 20 Mc/s receiver section 7 valves inc RF stage & BFO provides O/P for 4 K phones 3 bands with direct cal  $2\cdot 5$  to 5, 5 to 10 & 10 to 20Mc/s. Tx section  $2\cdot 5$  to 20Mc/s in 3 ranges O/P 15/25 watts over range C.W. only as crystal osc & 5B254 P.A. will match into the following loads 25, 100, 500 & 1500 ohm as int tune up meter, regs crystals type FT2543 in range  $2\cdot 5$  to 10 as int morser key with plug for ext key as int mains P.U. for 110/200/250v overhaul size  $30\times 9\times 14$ cm weight 4kg also supplied with ext invertor unit for use on 12v DC. Supplied in clean condition with 80 page handbook inc circs etc. Price £54.

**CABLE FAULT LOCATORS** standard mains operated unit contains CRT type DG7-5  $2\frac{1}{2}$ " 16 valves plus 2 Rect, slow motion dial, large number of misc parts in transit container £25.

**CONTROL BOX** aircraft radio sel box contains 4 min 1p c/o & 3 2p c/o minature toggle swts, 2 small amp units etc £2·30 ea or 2 for £4

**AERIALS** special purpose blade aerials precision made with BNC sk at base, length  $6\frac{1}{2}$  or 10'' from top of base £1.75 either type.

**AERIAL** dipole overhaul length  $50\frac{1}{2}$ "with centre moulded fairing  $2\frac{3}{4}$ " dia with BNC sk conn these contain int loading transformer were used on 20/50Mc/s or if this is removed can be used on nom 125Mc/s £2 ea or 2 for £3.50.

**BLOWERS** heavy duty single ended for use on 230/250v AC outlet  $2\frac{1}{2} \times 3\frac{1}{2}$ " fix flange 5" sq req ext cond 2uf new boxed £10.80.

VARIAC UNITS for use on 180 v 500c/s dual gang rated 15 amps per section these can be used on 50c/s if the I/P voltage is limited to 50, these can be used to provide var O/P from L.V. trans or across 200/250v taps of H.D. trans to provide var O/P good cond with knob f13.

**HELIPOT DIALS** standard 10tr type to fit 3/8th bush approx  $1\frac{3}{4}$ " dia £1.50 ea or 10 for £12.50 with 100K kelipot £2.

**SLOW MOTION DRIVES**  $9\cdot 1$  with  $\frac{1}{4}$  shaft with knob & skirt also  $2\cdot 5$  or 25 K 360' pot ex new equip £2·30.

**PANEL METER** edgewise type FSD 100-0-100 Ua scale 100-0-100 size front  $2\frac{1}{2} \times 5/8$ th  $3\frac{1}{2}$ " deep new £2-75.

U.H.F. T.V. tuners manual tuned type transis with circ new £2-50.

**PHOTO TRANSIS** type FPT120 end viewing high sensitivity with data new 60 p ea 2 for £1.

**PANEL METERS** assorted types mostly  $\frac{2}{3}$  dia types all moving coil new 4 different for £4.

**TEST SET DEVIATION** freq 65 to 75Mc/s with int crystal check at 70Mc/s, as 1 Ma meter, slow motion dial ass, atten etc no details thought to be part of Microwave Link test equip 200/250v I/P good cond £17.

**DYNAMOTORS** small American pattern I/P 24v DC o/p 250v at 60Ma suit command sets good cond £3·50.

**RECTIFIER UNITS** ex Army unit 200/250v I/P as dual DC O/Ps of 12v at 3 amps can be connected for 12v 6a or 24v 3a will do 4 amps okay for battery chargers in steel case good cond with circ £10·80.

**AUDIBLE WARNING DEVIZE**  $1\frac{1}{2}$ " dia will work on 6/12v DC solid state gives tone about 800c/s takes 100Ma at 12v new £1 ea 2 for £1·70 or 10 for £7·50.

**FILM RECORDERS** special aircraft 16mm film recorders for use on 24v DC with cassete good cond in transit container £16.

**FANS** extractor type fans for 230v 50c/s Adm Patt cont rated mounting flange  $7 \times 8''$  with front guard 7'' deep, new boxed £7·50.

**TEST SET** contains meter 5-0-5 Ua scale linear 5-0-5 3" dia complete in neat carrying case size  $10 \times 8 \times 7\frac{1}{2}$ " good cond meter tested £8.50

**DOME BELLS**  $11\frac{1}{2}''$  dia 6'' deep chrome with red base American made these are spring powered with solenoid control were used for supply failure warning, will adapt to most control voltages will ring when supply removed, new some blemishes due to storage £25.

**METER UNIT** 0 to 40 amps DC with shunt 2" dia m.c. flush mt new £3.

**MANUALS & CIRCUIT DIAGRAMS** we can supply these for ex M.O.D. equipments, test gear etc.

Above prices include Carriage & VAT.

Goods ex equipment unless stated new. S.A.E. for List 22 or enquiry.

# A. H. SUPPLIES

122, HANDSWORTH RD. SHEFFIELD S9 4AE

Phone: 444278 (0742)

# EUROSOLDERSUCKER

This 195mm long, all metal, high suction, desoldering tool with replaceable Teflon tip enables removal of molten solder from all sizes of pcb pads. Primed and released by thumb, it incorporates an antirecoil system and built in safety guard. Only £6.80 inc. VAT & P.P.



Logically laid out to accept both 0.3" and 0.6" pitch DIL packages as well as Capacitors, Resistors, LED's, Transistors and components with leads up to .85mm dia.

500 individual connections in the central breadboarding area, spaced to accept all sizes of DIL package without running out of connection points, plus 4 Integral Power Bus Strips around all edges for minimum inter-connection lengths.

All connection rows and columns are now numbered or lettered enabling exact location indexing.

Double-sided nickel silver contacts for long life (10K insertions) and low contact resistance (< 10m, ohms).

Easily removable, non-slip rubber backing allows damaged contacts to be rapidly replaced.

No other breadboard has as many individual contacts, offers all these features and costs only £5.80 each or £11.00 for 2- inclusive of VAT and P.P.

Snip out and Post

David George Sales, r/o 74 Crayford High St., Crayford, Kent DA1 4EF

| ا کے کے کے                             |  |                |
|--|--|----------------|
| David George Sa<br>r/o 74 Crayford     |  | PW779          |
| Crayford, Kent,                        |  |                |
| Please send me<br>or<br>or             | 1 EuroSolderSucker @ £6.80 [<br>1 EuroBreadBoard @ £5.80 [<br>2 EuroBreadBoards @ £11.00 [ | Please<br>Tick |
| (All prices inclu-<br>overseas orders) | de VAT and P.P., but add 15% fo  | or .           |
| Name                                   |  |                |
| Company                                |  |                |
| Address                                |  |                |
|  |  |                |
| Tel. No                                |  |                |
| Please make che                        | que/P.O.'s payable to David Geo  |                |



BELLS AND SIRENS CARTERS SIREN £5.95
INDUSTRIAL SIX INCH
BELL £8.95
PRICES INCLUSIVE.
SEND CHEQUE, P.O. to:



CWAS ALARM 11 Denbrook Walk, Bradford BD4 0QS 6 to 12v D.C.

SAE for full price list of Professional Burglar Atarm

# RARE DX UNDER QRM?

DIG IT OUT from tiring whistles and cw interference with a Tunable Audio Notch Filter. 350-5000Hz, 40dB notch, speaker amplifier, E8-90, MORE DX.

MISSING RARE DX? Get SPOT-ON with a Crystal Calibrator. InHIX. 100. 25KHz markers, £13-80.

SIG. GEN 10Hz-200KHz, logic and variable sine or square wave outputs, £10-80, linear frequency scale.

PROGRAMME YOUR OWN tunes on a MUSICAL DOORBELL, new tune each day, just needs bell transformer and speaker, £19-50, great fun.

Giro 21-923-4000. Each easy-assembly kit includes all parts, printed circuit, case, postage etc, money back assurance so SEND off NOW.

CAMBRIDGE KITS
45 (PU) Old School Lane, Milton, Cambridge.

BULK PURCHASE. Battery intercoms to clear. 50ft. lead & volume control £6.95 pair. J. HARMSWORTH (PW2) 34 Victoria Street, Eccles, Maidstone, Kent.

# **KEEP ONE HANDY IN THE WORKSHOP**



The unique aerosol treatment for minor burns and scalds. From Boots and other Chemists

BUILD you own 771B type Metal Detector, details SAE 117 Horton Road, Brighton, BN1 7EG.

# **Mail Order Protection Scheme**

The Publishers of Practical Wireless are members of the Periodical Publishers Association which has given an undertaking to the Director General of Fair Trading to refund monies sent by readers in response to mail order advertisements placed by mail order traders, who fail to supply goods or refund monies owing to liquidation or bankruptcy. This arrangement does not apply to any failure to supply goods advertised in a catalogue or in a direct mail solicitation.

In the unhappy event of the failure of a mail order trader readers are advised to lodge a claim with Practical Wireless within three months of the date of the appearance of the advertisement, providing proof of payment. Claims lodged after this period will be considered at the Publisher's discretion. Since all refunds are made by the magazine voluntarily and at its own expense, this undertaking enables you to respond to our mail order advertisers with the fullest confidence.

For the purpose of this scheme, mail order advertising is defined as:—

'Direct response advertisements, display or postal bargains where cash had to be sent in advance of goods being delivered'. Classified and catalogue mail order advertising are excluded.

| Please insert the advert | iseme <b>n</b> t below in the ne | xt available issue of Practical W | /ireless for insertion   |
|--------------------------|----------------------------------|-----------------------------------|--|
| enclose Cheque/P.O. fe   | or £                             |                                   |  |
| Cheques and Postal Or    | ders should be crossed           | Lloyds Bank Ltd. and made pay     | able to Practical Wireless).   |
|                          |                                  |                                   |  |
|                          |                                  |                                   |  |
|                          |                                  |                                   |  |
|                          |                                  |                                   |  |
|                          |                                  |                                   |  |
|                          |                                  |                                   |  |
|                          |                                  |                                   |  |
|                          |                                  |                                   |  |
|                          |                                  |                                   | PRACTICAL WIRELESS, GMG, Classified Advertisement Dept., Rm. 23 King's Reach Tower, Stamford Street, |
|                          |                                  |                                   | London SE1 9LS Telephone 01-261 54 Rate 22p per word, minimum 12 words. Box No. 60p ex               |

## SWITCHES\* TOGGLE 2A 250V SPST 28 DPST 34 DPDT 38 4 mile on off 54 OPTO ELECTRONICS WATFORD ELECTRONICS LEDS Plvs.Clip TIL2018 Red 125" 13 | 7 Segment Displays TIL211 Gn 125" 18 | LS400 TIL211 Gn 125" 18 | LS400 TIL212 Yellow 2 | TIL307 TIL32 Infra Red 58 | TIL312 & 313 3" 0 2 Red 0 | TIL312 & 313 3" 0 2 Red 19 | TIL312 & 313 3" 0 2 Red 9 | TIL312 & 313 3" 0 2 Red 9 | TIL312 & 313 3" 0 2 Red 9 | TIL312 & 313 3" 0 2 Red 9 | TIL312 & 313 3" 0 2 Red 9 | TIL312 & 313 3" 0 2 Red 9 | TIL321 & 313 3" 0 2 Red 9 | TIL312 & 313 3" 0 2 Red 9 | TIL312 & 313 3" 0 2 Red 9 | TIL312 & 313 3" 0 2 Red 9 | TIL312 & 313 3" 0 2 Red 9 | TIL312 & 313 3" 0 2 Red 9 | TIL312 & 313 3" 0 2 Red 9 | TIL312 & 313 3" 0 2 Red 9 | TIL312 & 313 3" 0 2 Red 9 | TIL312 & 313 3" 0 3 Red 9 | TIL312 & 313 3" 0 3 Red 9 | TIL312 & 313 3" 0 3 Red 9 | TIL312 & 313 3" 0 3 Red 9 | TIL312 & 313 3" 0 4 Red 9 | TIL312 & 313 3" 0 5 Red 9 | TIL312 & 313 3" 0 5 Red 9 | TIL312 & 313 3" 0 6 Red 9 | TIL312 & 313 3" 0 7 Red 9 | TIL312 & 313 3" 0 7 Red 9 | TIL312 & 313 3" 0 7 Red 9 | TIL312 & 313 3" 0 7 Red 9 | TIL312 & 313 3" 0 7 Red 9 | TIL312 & 313 3" 0 7 Red 9 | TIL312 & 313 3" 0 7 Red 9 | TIL312 & 313 3" 0 7 Red 9 | TIL312 & 313 3" 0 7 Red 9 | TIL312 & 313 3" 0 7 Red 9 | TIL312 & 313 3" 0 7 Red 9 | TIL312 & 313 3" 0 7 Red 9 | TIL312 & 313 3" 0 7 Red 9 | TIL312 & 313 3" 0 7 Red 9 | TIL312 & 313 3" 0 7 Red 9 | TIL312 & 313 3" 0 7 Red 9 | TIL312 & 313 3" 0 7 Red 9 | TIL312 & 313 3" 0 7 Red 9 | TIL312 & 313 3" 0 7 Red 9 | TIL312 & 313 3" 0 7 Red 9 | TIL312 & 313 3" 0 7 Red 9 | TIL312 & 313 3" 0 7 Red 9 | TIL312 & 313 3" 0 7 Red 9 | TIL312 & 313 3" 0 7 Red 9 | TIL312 & 313 3" 0 7 Red 9 | TIL312 & 313 3" 0 7 Red 9 | TIL312 & 313 3" 0 7 Red 9 | TIL312 & 313 3" 0 7 Red 9 | TIL312 & 313 3" 0 7 Red 9 | TIL312 & 313 3" 0 7 Red 9 | TIL312 & 313 3" 0 7 Red 9 | TIL312 & 313 3" 0 7 Red 9 | TIL312 & 313 3" 0 7 Red 9 | TIL312 & 313 3" 0 7 Red 9 | TIL312 & 313 3" 0 7 Red 9 | TIL312 & 313 3" 0 7 Red 9 | TIL312 & 313 3" 0 7 Red 9 | TIL312 & 313 3" 0 7 Red 9 | TIL312 & 313 3" 0 7 Red 9 | TIL312 & 313 3" 0 7 Red 9 | TIL312 & 313 3" 0 7 Red 9 | TIL312 & 313 3" 0 7 Red 9 | TIL312 & 313 3" VDU Chip **VOLTAGE REGULATORS\*** and MODULE continued from opposite side) Convert your TV into a 12V 12V 15V 18V 7805 7812 7815 7818 4 pole on off SUB-MIN TOGGLE SP changeove SPST on off SPST biased DPDT 6 tags DPDT C/OFF DPDT Biased 3 pole c/over + ve 145p 145p 145p 145p VDU by using the new SPEAKERS IODES \*BRIDGE RC (plastic case) 1A/30 / 1A/300 / 1A/300 / 1A/300 / 1A/300 / 2A/300 / 4A/300 / 6A/300 / 6A/30 Thompson-CSFTV-CRT 4119 4129 59 54 85 70 79 115 150 controller chip, SF.F96364. 70220 Plastic Casing 7805 **80p** 7905 7812 **80p** 7912 7815 **80p** 7915 7818 **85p** 7918 7824 **85p** 7924 1730 1730 1715 1100 1100 1126 1127 1A 5V 12V 40Ω 2·5" 64 Ω 2·5" 8Ω 5W 16 line by 64 Characters 69 65 15 text refreshment, Cursor 85 Liquid Crystel Display 48 3½ OR 4 digit 885p management, Cursor 7"x4" 8Ω3W 6"×4" 190 15V IL74 TIL117 3 pole c/over 150 SLIDE 250V 1A DPDT 14 1A DPDT C/OFF 15 1A DPDT 13 4 pole 2-way 24 Management on screen. 12 12 160 24V Line erasing. Compatible TRIACS\* TRIACS\* 3A/100V 48 3A/400V 50 8A/100V 54 8A/400V 64 8A/500V 88 8A/800V 108 12A/400V 70 12A/400V 70 12A/800V 108 16A/100V 95 16A/400V 105 25A/800V 250 25A/800V 255 40669 95 A TO92 78L05 78L62 1033 49 with any Computing 148\* 75 100m Plastic Casing 30p 79L05 65p "PURBECK 30p 30p 30p 30p 30p system. 447 470 479 6V 8V SF.F96364E £10.99\* PUSH BUTTON Spring loaded OSCILLOSCOPE" 781.82 AY-3-1015 AY-5-1013 UART £5.60° 12 15 12 6 6 8 Latching SPST on off SPDT C/over DPDT 6 Tag £4.50\* 481 SFC71301 ROM £8.20\* Author Approved Parts including PCBs available. Send SAE for LM323K 625 MVR5 150 LM325N 240 MVR12 150 LM326N 240 TAA550 50 LM327N 270 TBA625B 50 CM723 39 TDA1412 150 185 CA3085 95 SFS80102 RAM £2.05\* MINIATURE Non Locking Push to make Push Break 191 74LS163 Leaflet. £1.18\* 495 **UHF Modulator** 250p\* Cathode Ray Tube 3PB1 £7.75\* (p&p insured add 95p) Wide Bandwidth Modulator ZENERS Rng: 2V7-39V 400m W 9p ROCKER: 5A, 250V, SPST 23 Special for Computers £4.70 914 WIRE WRAP SOCKETS\* 8 pin 25p; 14 pin 35p; 16 pin 48p; 18 pin 52p; 20 pin 65p; 22 pin 70p; 24 pin 73p; 28 Pitch 0-15 clad) 39p 50p 50p 67p 180p VEROBOARD\* 916 ASCII Coded 56 Key ROCKER: (white) 5A 250V SP change-over centre off 35 0.1 (cop **46p** 400/2\* 0-1 0-15 (plain) Rng: 3V3-33V 1-3W 15p Keyboard 24p 31p 31p pin 85p; 36 pin 105p; 40 pin 109p. £49.95\* (75p p&p) 4004/51 ROCKER: Lights red when on. Chrome Bezel. 3A 250V. SPST 52 VARICAPS 4006/7\* 74LS\* (Manufactured by Texas) 74LS00 11 74LS47 63 74LS123 70 74LS00 11 74LS47 63 74LS123 70 74LS01 11 74LS48 120 74LS125 480 74LS02 12 74LS49 120 74LS126 60 74LS04 14 74LS54 28 74LS132 95 74LS08 27 74LS51 28 74LS138 85 74LS08 27 74LS53 150 74LS138 85 74LS10 20 74LS74 41 74LS148 198 74LS12 23 74LS76 40 74LS148 173 74LS12 23 74LS76 40 74LS148 173 74LS12 23 74LS76 40 74LS159 96 74LS14 78 74LS83 115 74LS153 76 74LS12 22 74LS96 83 74LS159 96 74LS14 78 74LS83 115 74LS159 97 74LS12 24 74LS90 18 74LS159 97 74LS12 25 74LS96 18 74LS159 97 74LS12 27 74LS96 18 74LS16 128 74LS2 27 74LS96 18 74LS16 128 74LS32 27 74LS96 18 74LS16 18 128 74LS32 27 74LS10 74 74LS16 18 16 74LS34 39 74LS112 55 74LS166 126 74LS34 39 74LS112 55 74LS166 156 74LS34 28 74LS114 50 74LS169 150 4LS\* (Manufactured by Texas MVAM115140 BA102 25 BB104 40 BB105B 40 BB106 40 43p 120 183p 30p 85p 120p ROTARY: "Make-A-Switch" Make your own multiway Switch. Adjustable Stop Shafting Assembly, Accommodates up to 6 Wafers 74LS353 228 74LS365 65 74LS366 65 74LS367 65 74LS368 66 4148 50p 141p 44 V100V\* √400V\* √600V\* Mains Switch DPST to fit 180 160 Noise Diode Z5J 160 Break Before Make Wafers, 1 pole/ 12 way, 2p/6 way, 3p/4 way, 4p/3 way, 6p/2 way 1000V\* 30 140 140 132 130 166 136 100 140 Z5J 180 ALUM.BOXES with lide 3x2x5114 682 4x2x5114 683 4x2x17 78 4x2x17 78 4x51x17 78 4x51x17 78 4x51x17 78 4x61x17 78 10x7x3 192 10x4x3 192 10x4x3 192 10x8x3 250 10x8x3 250 VERO WIRING PEN® & Spool Spare Wire (Spool) 80p; Combs 7p ea 325p Spacer and Screen CR's\* FERRIC CHLORIDE\* 11b bag Anhydrous 65p + 35p p. & p. ROTARY: (Adjustable Stop) 1 pole/2 to 12 way, 2p/2 to 6 way, 3 pole/ 2 to 4 way, 4 pole/2 to 3 way ROTARY: Mains 250V AC, 4 Amp 45 | Nyristors | 3A30V | 28 | 3A30V | 30 | 3A30V | 30 | 3A30V | 3A30V | 3A30V | 3A300V DALO ETCH RESIST PEN. 75p COPPER CLAD BOARDS SRBP 7.5"×7" Single-sided 75p 130p PW PROJECTS PWPROJECTS General Coverage Receiver, Chromachase, 'JUBILEE' Electronic Organ, General Purpose SW Receiver, Gas & Smoke Sensor Alarm, 'PURBECK' Oscilloscope, Audio Distortion Meter, 'AVON' 2m FM Transmitter, Acoustic Delay Line, 'HYTHE', Jumbo Wall Clock, 'IMP' 3-Waveband Receiver, AM-FM Frequency Readout. Send SAE Dius 50 perils. 70p SOLDERCONPINS\* 100 pins 50p: 468 | 74LS44 240 | 74LS44 290 | 74LS49 294 | 74LS66 286 | 74LS67 48 74LS673 186 74LS674 500 pins 200p 90 00 DIL SOCKETS\*: Low Profile (TEXAS) 8 pin 10p; 14 pin 12p; 18 pin 13p; 18 pin 16p; 20pin 22p; 22 pin 25p; 24 pin 26p; 25 | 28 pin 39p; 40 pin 50p; 64 pin 220p Send SAE plus 5p per list

| INDEX TO                  | JA                | יעו      |                   | n I  | ISEKS                    |        |  |            |      |  |         |      |
|---------------------------|-------------------|----------|-------------------|------|--------------------------|--------|--|------------|------|--|---------|------|
| A D F C ' 'A              | 66a               | %        | 4.16              | 80   | Electrovalue             | 4.40   | 4.5                                    | 400° s     | 78   | Precision Instrument Laboratories              | s Ltd.  | 1    |
|                           | * 46              | Decide a | * * *             | 85   | Electrovance             | 31 % * | 14.5                                   | 7466       | 15   |  |         |      |
| A.E. Supplies             | 1-1/6             | 4.9      | $y_i(x) = y_i(x)$ | 83   |                          |        |  |            |      | Radio Book Services                            |         | . 8  |
|                           | W->-              | 506S .   |                   | 77   | En la English            |        |  |            |      | Radio Components Specialists                   |         |      |
| Altek Instruments         |                   | ,a,a4    | 7521              | 14   | Fidelity Fastenings      | 199    | 23.                                    | 31 168     | 15   | 5 6 -  |         |      |
| Amateur Electronics       |                   | 6,00     | 95.9              | 54   | Flairline Supplies       | 10.00  | FG 1                                   |            | 12   | Radio Exchange Ltd Radio & T.V. Components Ltd |         |      |
| Amateur Radio Exchange    | 9                 | 0.40     | 401.0             | 57   |                          |        |  |            |      | (·)  |         |      |
|                           |                   |          |                   | 7    | 0                        |        |  |            |      | R.S.C. (Hi-Fi)                                 |         | _    |
| Amcomm Services .         |                   | W        |                   | 53   | George Sales, David      |        | 201.00                                 | , w/\$1.0° | 77   | R.S.T. Valve Mail Order Co.                    |         | . 7  |
| otes Dal.                 |                   |          |                   | 80   | Golledge P.R             |        | 200 3                                  | 9.14       | 82   |  |         |      |
|                           |                   |          |                   |      | Greenweld Electronics    |        | 47.4                                   | 200        | 14   | Sandwell Plant Ltd.                            |         | . 8  |
|                           |                   |          |                   |      | G.T. British Electronics |        |  | 19 614     | 68   | Scientific Wire Co. The                        |         |      |
|                           |                   |          |                   |      | G.T. Information Service | es     | . 15                                   | 4.8%       | 83   | S.E.M.   |         |      |
|                           |                   |          | See 4.            | 16   |                          |        |  | 9 -12      |      | Smith, Dick                                    |         |      |
| Bearman, P.H              | E W               | 4        |                   | 8    |                          |        |  |            |      | Solid State Security                           |         |      |
|                           | 12.74             | 21.09    | 18                | , 19 | H.A.C. Shortwave         | 6      | 41544                                  |            | 85   | 0  |         |      |
| Birkett J.                | colenie           | 2 54     |                   | 8    | Heathkit                 | 3.444  | 91 6 4                                 | F + 21     | 29   |  |         |      |
| lowes C.                  |                   |          |                   | 80   | Home Radio               | . 4%   | 181                                    | 3765       | 80   | South Midlands Communications                  |         |      |
| Iritish National Radio &  | Flectro           | onics    |                   |      |                          |        | 1.00                                   | 21901      |      | Southern Valve Co                              |         | 5    |
| 0 1                       |                   |          | 10                | . 81 |                          |        |  |            |      | Squires, Roger                                 |         |      |
| Prooken D                 |                   |          | , 0               | 54   | I.L.P. Electronics       | 4 4,4  | 643                                    | 7          | 13   | Stephens-James Ltd                             |         | 5    |
| 2. rnozo                  | 0.0               | 244      | 0.00              | 84   | Intertext I.C.S.         |        | 10074                                  |            | 83   | Swanley Electronics                            |         |      |
| ourneze , , , ,           |                   | *-9 *    | 3.79              | 04   |                          |        |  |            |      | _  |         |      |
| Sambaidae Kir             |                   |          |                   |      | Klerksgate (Pty) Ltd.    | ars 2  | ***                                    | 1000°E.    | 83   | Technical & Optical Equipment                  | 41976   |      |
|                           | y ***             | A 10.1   | del Fra           | 84   | Kramer & Co              | ***    | at Car                                 | W#18       | 85   | Technomatic Ltd.                               |         | 7    |
|                           | 12                | 0.44     | 5,515             | 83   |                          |        |  | etro       | _    | Teleradio                                      | 4 49 2  |      |
| atronics                  | ww.               | Aut i    | 57974             | 10   |                          |        |  |            |      | Timetron                                       |         | 8    |
|                           | 4 :               |          | 100               | 59   | Leeds Amateur Radio      | See    | Sec.                                   | 77%        | 54   | T.K. Electronics                               |         | 8    |
|                           | I <sub>30</sub> e | -54      | Supplier          | 6    | Lowe Electronics         | Fina   | ele X                                  | 100        | 78   | T.T. Electronics                               |         | _    |
|                           | 16.3              |          | 100               | 15   |                          |        |  |            |      | TUAC   |         |      |
| olomor                    |                   |          |                   | 2    |                          |        |  |            |      | 10.10  |         |      |
| ontinental Specialities ( | Corp. (           | UK) Ltd  | d                 | 5    | Magnum Audio Ltd.        |        | 45-15                                  |            | 88   |  | · É     |      |
| ox Radio (Sussex) Ltd.    | · ·               |          |                   | 82   | Manor Supplies           |        | *140                                   |            | 4    | Van Karen Publishing                           | a pia   | 8    |
| .R. Supply Co             |                   |          |                   | 82   | Maplin Electronic Supp   |        | J. 850                                 | Cove       | r IV | Vero Electronics                               |         | Ĭ    |
| rescent Radio Limited     | 4.5               | 9.(9. L) | 19/47             | 4    | Marshall A. (London) Lt  |        | W 500                                  |            | 16   | Vintage Wireless Company                       |         | -    |
| rimson Elektrik           |                   |          |                   | 78   | Metac                    |        | 2 12                                   | Cove       |      | tiniago triicicas company                      |         | •    |
| MALA C                    | 6.5               | ** *     | * 65              | 84   | Monolith Electronics     | 217    | 7 455                                  |            | 6    |  |         |      |
|                           | et a              | 100      | 4 454             | 04   |                          | Sea    | 1.67                                   |            | •    | Waters & Stanton Electronics                   |         | 5    |
|                           |                   |          |                   |      |                          |        |  |            |      | Watford Electronics                            |         | 6.8  |
|                           |                   |          |                   |      | Osmabet                  | 1100   | 1000                                   |            | 12   | Western Electronics                            | _       | -, - |
| Datong Electronics Ltd    |                   | 6.4%     |                   | 57   | Locks Locks              | -3.1   | 177                                    | 5.44       | . 2  | AACO' A CO                                     |         | -    |
|                           |                   |          |                   |      |                          |        |  |            |      | \$4.01   |         | _    |
|                           |                   |          |                   |      | Partridge Electronics    |        | eroldy.                                | 0.00       | 59   | Wilmslow Audio                                 | 1.09    | 1    |
| lectronic Design Associa  | ates              |          | + 51 mm           | 2    | Progressive Radio        | 10 F B | 1504                                   |            | 8    |  |         |      |
| lectronic Mail Order Ltd  |                   |          |                   | 82   | Powell, T.               |        | ************************************** | Cove       |      | Z & I Aero Services                            |         | 8    |
|                           |                   |          |                   |      |                          | 44.78  | 2011 - 1                               | COVE       | 1 11 | Z & ! Aero Services                            | E BAS V | 8    |