# **NOVEMBER 1983 90p** ractical New Zealand \$1.60 Malaysia \$4.95 IR £1.30 (inc. VAT) THE RADIO MAGAZINE Paritie | 200 | 144 MHz QRP Contest This is to certify that was placed in the results of the above contest w DART **IF Signal** Generator • **Directional TOP BAND Response Indicator** TRANSMITTER

#### **AUTHORISED DEALERS FOR ALL EQUIPMENT WE SELL**













£335 inc VAT & Carriage

100			
FT1	H.F. Transceiver - Gen. Cov.		
	Receive	1395.00	(-)
FT102	Amateur Band H.F. Transceiver	685.00	(—)
SP102	Matching speaker	49.00	(2.00)
FC102	Matching A.T.U. 1.2kW.PEP/AV	225.00	(2.00)
FC902	All Band A.T.U.	135.00	(1.50)
SP901	External Speaker	31.00	(1.50)
FT77	HF mobile transciever 9 band	459.00	(-)
FP700	Power supply/speaker	110.00	-
FC700	A.T.U.	99.00	(1.00)
FT757GX	H.F. Amateur Bnd Tx Gen.	33.00	(1.00)
FI/5/GA	Cov. Rx	POA	
FC757AT	Automatic A.T.U.	POA	
FP757GX	Power Supply	POA	
FT726R(2)	Multimode multiband base		
	station C/W 2M	675.00	(-)
FT230R	Transceiver 2M 25W F.M. mobile	239.00	(-)
FT290R	Transceiver 2M 2.5W Multimode		
	portable	249.00	()
FT790R	Transceiver 70cm 1W Multimode		
	portable	299.00	(-)
NC11C	Trickle Charger (240V ac)	9.20	(0.75)
MMB11	Mobile mount	24.90	(1.00)
CSC1A	Soft carrying case	3.85	(0.75)
FL2010	Linear Amp. 2M 10W	59.00	(1.20)
FT480R	2M Multimode mobile		
10 20271 97750	transceiver	POA	()
FT780R	70cm Multimode mobile		
	transceiver	POA	(-)
FT208R	Handheld 2M F.M. transceiver	199.00	()
FT708R	Handheld 70cm F.M. transceiver	209.00	(-)
NC9C	Trickle charger (240V ac)	8.00	(0 75)
NC8C	Base Fast charger	50.00	(1.50)
PA3	Battery eliminator and charger (12V dc)	14.20	(1.00)
FRG7700	H.F. Receiver 0.15–30MHz all	14.20	(1.00)
11107700	mode	335.00	(-)
FRG7700M	FRG7700 c/w 12 channel memory		(-)
		98.00	(1.00)
MEMG7700	Memory Unit Antenna tuner/switch	42.50	
FRT7700			(1.00)
FRA7700	Active Antenna	38.70	(1.00)
YM34	Stand mic 500/50K 8 pin	23.40	(1.50)
YM38	Stand mic 500/50K 8 pin + SCAN	27.20	(1.50)
YD148A	Stand mic 600/50K 4 pin	22.60	(1.50)
MD1B8	Stand mic 600/50K 8 pin + SCAN	49.80	(1.50)
FF501DX	Low pass filter	25.70	(1.00)
FSP-1	Mobile speaker 8 ohm 6W	9.95	(0.75)
YH-55	Headphones 8 ohm	9.95	(0.75)
YH-77	Lightweight headphones	9.95	(0.75)
QTR24D	World time clock (quartz)	31.40	(1.00)
ICOM		promote the s	
	N. N	000.00	1 60%
IC-751	New H.F. Transceiver	969.00	
IC 720A	H.F. Tx + Gen. Cov. Rx	949.00	()
IC PS20	P.S.U. for above with Speaker	155.00	(-)
IC PS15	P.S.U.	119.00	()

IC PS20	P.S.U. for above with Speaker	155.00	()	
IC PS15	P.S.U.	119.00	(-)	
IC 2KL	H.F. Linear 500 Watts O/P	915.00	()	
IC 2KLPS	P.S.U. for above	256.00	()	
IC AT500	1.8-30MHz Auto A.T.U.	349.00	()	
IC AT100	3.5-30MHz Auto A.T.U.	249.00	()	
IC 271E NEW	2M Multimode Base Station	POA	()	
IC 290H	2M Multimode Mobile	433.00	()	
IC 25E	2M FM Mobile 25W	269.00	()	
IC 2E	2M Handheld	179.00	()	
IC 4E	70cm Handheld	199.00	()	
IC BC30	Base Charger	45.00	(1.50)	
IC HM9	Speaker + Microphone	12.00	(1.00)	
IC ML1	10 Watt 2M Booster IC2E	59.00	(1.00)	
IC SM5	Desk Mic (8 pin for Icom only)	29.00	(1.00)	
IC R70	General Cov. Receiver	499.00	()	

Multi 700AX	2M FM Mobile 25W	215.00	()
Multi 750X	2M Multimode	315.00	(-)

**BNOS LINEARS - Send for details** 

11777			O.P
SP15M	SWR PWR Meter HF/ 200W	35.00	(1.00)
SP45M	SWR PWR Meter 2M/70cm 100W	51.00	(1.00)
SP200	SWR PWR Meter H.F./2M 1KW	69.95	(1.50)
SP300	SWR PWR Meter H.F./2M/70cm	97.00	(1.50)
SP400	SWR PWR Meter 2M/70cm 150W	69.95	(1.50
SP600	SWR PWR Meter H.F./2M/20KW	97.00	(2.00)
SP10X	SWR PWR Meter H.F./2M	24.45	(0.75)
SP350	SWR PWR Meter H.F./2M/70 200W	59.95	(1.50)
AC38	A.T.U. 3.5 to 30MHz 400W PEP	65.00	(1.00)
CT15A	15/50W Dummy Load (PL259)	7.95	(0.75)
CT15N	15/50W Dummy Load (N type plug)	13.95	(0.75)
CT300	300/1kW Dummy Load		
	250MHz (SO239)	49.50	(2.00)

#### COAXIAL SWITCHES

COAN				
4	2 Way Toggle Switch (H.F./2M)	6.00	(0.50)	
SA450	2 Way Diecast - SO239 (500MHz)	10.00	(0.75)	
SA450N	2 Way Diecast - N plugs (500MHz)	12.95	(0.75)	
CH20A	2 Way WELZ - SO239 (900MHz)	17.95	(1.00)	
CH20N	2 Way WELZ - N plugs (900MHz)	31.95	(1.00)	
E. A. Long Sept.	5 Way Western Rotary (H.F.)	15.95	(1.00)	
-	3 Way LAR Rotary (H.F.)	19.95	(1.25)	
DRAE	3-way rotary	£15.40	(0.75)	

#### TRIO

R600

R2000

HC10

(-)
(-1
(00
50)
(-)
(00)
50)
50)
(00)
(-)
(-)
.50)
.50)
.50)
.50)
.75)
.75)
.00)
(-)
(-)
.50)
(-)
(-)
()
.50)
.50)
(-)
()
.50)
0.50)
(00.1
(00.1
(00.1

#### 257.00 (-) 398.00 (-) 67.70 (1.50) 23.00 (1.00) 11.27 (1.00) 14.26 (1.00) Digital Station World Time Clock Deluxe Headphones Economy Headphones Mobile External Speaker PLEASE PHONE ANTENNA ENQUIR

Gen. Cov. Receiver Synthesiser 200KHz-30MHz Receiver

# MINI- PRODUCTS HQ-1

257.00

6ft Turning Radius 10-15-20M 1200 watts

£139 (£5 carriage)

#### **MOBILE SAFETY MICROPHONES**

ADONIS AM 202S Clip-on	24.50	(-)
ADONIS AM 202H Head Band + Up/Down Buttons	34.50	()
ADONIS AM 202F Swan Neck+Up/Down Buttons	37.00	(-)

#### DATONG **D70 MORSE TUTOR £56.35**



DATON	G PRODUCTS	3	с&р
PC1	Gen. Coverage Converter HF to 2M	137,42	(-)
VLF	Very Low Frequency Converter	29.90	(-)
FL1	Frequency Agile Audio Filter	79.35	(-)
FL2	Multi-mode Audio Filter	89.70	(-)
FL3	FL2 + Auto Notch	129.37	(-)
ASP	Auto RF Speech Clipper (4pin plugs)	82.80	(-)
D75	Manually controlled RF Speech Clipper	56.35	(-1
RFC/M	RF Speech Clipper Module	29.90	(-)
D70	Morse Tutor	56.35	(-)
AD370	Outdoor Active Antenna	64.40	(-)
AD270	Indoor Active Antenna	47.15	(-)
MK	Keyboard Morse Sender	137.42	(-)
Codecall	Selective Calling Device	33.92	(-)
RFA	Wideband Preamplifier	33.92	(-)
DC144/28	2M to 28MHz converter	39.67	(-)
MPU	Mains Power Unit	6.90	(-)
ANE	Auto notch filler (Audio)	67.85	(1
SRB2	Auto Woodpecker Blanker	86.25	(-)

SRB2		otch filler (Audio) /oodpecker Blanker	86.25	-
41.74			00.25	-
MICR	VAWC	E MODULES		
MMT144	/28	2M Transverter for HF Rig	109.95	(-)
<b>MMT432</b>	/28\$	70cm Transverter for HF Rig	159.95	(-)
<b>MMT432</b>	/144R	70cm Transverter for 2M Rig	184.00	(-)
MMT70/	28	4M Transverter for HF Rig	119.95	(-)
MMT70/	144	4M Transverter for 2M Rig	119.95	(-)
MMT129	6/144	23cm Transverter for 2M Rig	184.00	(-)
<b>MML144</b>	/30	2M 30W Linear Amp	69.95	(-)
MML144	/100S	2M 100W Linear Amp (10W I/P)	139.00	(-)
<b>MML144</b>	/100LS	2M 100W Linear Amp (3W I/P)	159.00	(-)
MML432	/30	70cm 30W Linear Amp (3W I/P)	99.00	(-)
MML432	/50	70cm/50W Linear Amp	109,95	(-1
<b>MML432</b>	/100	70cm 10/100W Linear Amp	228.64	(-
MM2001		RTTY to TV Converter	189.00	1-
MM4000		RTTY Transceiver	269.00	(-
MMC50/	28	6M Converter to HF Rig	29.90	(-
MMC70/	28	4M Converter to HF Rig	29.90	(-)
MMC144	1/28	2M Converter to HF Rig	29.90	(-1
MMC432	2/285	70cm Converter to HF Rig	37.90	(-)
MMC432	2/1445	70cm Converter to 2M Rig	37.90	(-)
MMC435	5/600	70cm ATV Converter	27.90	(-)
MMK129	96/144	23cm Converter to 2M Rig	69.95	()
MMD050	0/500	500MHz Dig. Frequency Meter	75.00	(-)
MMD600	OP	600MHz Prescaler	29.90	1-
MMDP1		Frequency Counter Probe	14.90	1-
MMA28		10M Preamp	16.95	(-)
MMA14	4V	2M RF Switched Preamp	34.90	(
MMF144	1	2M Band Pass Filter	11.90	(-)
MMF432	2	70cm Band Pass Filter	11.90	1-
MMS1		The Morse Talker	115.00	1-

#### **TELEREADERS (CW & RTTY)**

POWE	R SUPPLIE	S		
DRAE	4 AMP	30.75 (1.50)	12 AMP	74.00 (2.00)
	6 AMP	49.00 (2.00)	24 AMP	105.00 (3.00)

48.00 (--) 25 AMP 86.00 (--) 40 AMP

#### BNOS 6 AMP 12 AMP

**TONO 550** 

**TONO 9000** 

ROTATOR	S		
Hirschman	RO250 VHF Rotor	45.00	(2.00)
9502B	Colorotor (Med. VHF)	56.95	(2.00)
EMR400	Alinco	89.95	(2.50)
KR400RC	Kenpro - inc lower clamps	125.00	(2.50)
VBC00BC	Vanne inclause damps	175 00	13.001

#### **DESK MICROPHONES**

SHURE 444D Dual Impedance	45.95	(1.50)
SHURE 526T Mk II Power Microphone	56.00	(1.50)
ADONIS AM 303 Preamp Mic. Wide Imp.	29.00	(1
ADONIS AM 503 Compression Mic 1	39.00	()

#### TEST EQUIPMENT

Drae VHF Wavemeter 130-450MHz	27.50	()
DM81 Trio Dip Meter	71.00	(0.75)
MMD50/500 Dig. Frequency meter (500MHz)	75.00	1-1



MAIL ORDER

Mon-Sat. 9-12.30/1.30-5.30

All prices correct at time of going to press.

BREDHURST ELECTRONICS

Goods normally despatched within 24 hrs. HIGH STREET, HANDCROSS, WEST SUSSEX. TEL. 0444 400786

RETAIL Mon-Sat. 9-12.30/1.30-5.30



299.00

669.00

125.00 (--) 225.00 (--)



19	Directional Response Indicator  Murray Edington G8XCN
<i>31</i>	The Merriman Report G. C. Arnold G3GSR
<i>33</i>	IF Signal Generator S. Niewiadomski
<i>40</i>	Basic QSOs in Spanish—3 Gareth W. Roberts GW4JXN and Ildefonso Sevilla EA7BWX
<b>45</b>	PW "Dart" Top Band QRP Transmitter—1 Rev. G. C. Dobbs G3RJV and Colin Turner G3VTT
<b>49</b>	PW QRP Contest Results  Neill Taylor G4HLX
<b>54</b>	Air Test  AEA Moscow Muffler Woodpecker Blanker Gemscan 70—v.h.f./u.h.f. Scanning Receiver
<i>56</i>	Antennas—10 F. C. Judd G2BCX
<i>60</i>	Kindly Note PW "Marchwood"—June, July 1983 Structured Morse Learning Course—August 1983
<i>63</i>	Faroe Islands DX-pedition  Bruce Nicholson G4SAY
	Rogulars

#### **EDITORIAL OFFICES**

**Practical Wireless** Westover House West Quay Road Poole, Dorset BH15 1JG @ Poole 671191

Geoff Arnold T.Eng(CEI) G3GSR Editor

Dick Ganderton C.Eng., MIERE, **G8VFH** 

Assistant Editor

**Steve Hunt** 

Art Editor

John Fell G8MCP

**Technical Editor** 

Alan Martin G8ZPW

News & Production Editor Elaine Howard G4LFM

**Technical Sub-Editor** 

**Rob Mackie Technical Artist** 

**Keith Woodruff** Assistant Art Editor

**Sylvia Barrett** 

Secretarial

#### **ADVERTISEMENT OFFICES**

**Practical Wireless** King's Reach Tower Stamford Street London SE1 9LS Telex: 915748 MAGDIV-G

**Dennis Brough** 

Advertisement Manager £ 01-261 6636 £ 01-261 6872

Roger Hall G4TNT (Sam)

Ad. Sales Executive £ 01-261 6807

Claire Gerrish

Secretary

£ 01-261 6636

**Barbara Blake** 

Classified Supervisor £ 01-261 5897

Ian Sweeney

Make-up & Copy € 01-261 6570

# neguuls

94 Advert Index 39 Benny

25 43 65

News **Next Month** 

**PW RUIS** 17 Services

42, 84 Swap Spot 38 Uncle Ed

Comment 37 Did You Know?

27 **Products** 64 **PW Programs** 

On the Air

59 Mods

17

COPYRIGHT © IPC Magazines Limited 1983. Copyright in all drawings, photographs and articles published in Practical Wireless is fully protected and reproduction or imitation in whole or in part is expressly forbidden. All reasonable precautions are taken by Practical Wireless to ensure that the advice and data given to our readers are reliable. We cannot however guarantee it and we cannot accept legal responsibility for it. Prices are those current as we go to press.

# in matlock,

TELEPHONE 0629.2817 2430 4057 4995

Lowe Electronics in Matlock, located on the Chesterfield road out of Matlock, that is the A632 and open Tuesday to Friday from 9am to 5.30pm (closed for lunch 12.30 to 1.30) and Saturday, open all day from 9am to 5pm. A visit to Matlock can be an outing for the family, the local scenery, the Heights of Abraham, Lovers Walk etc. Ample free parking in our car park and when you have browsed then lunch in one of the towns pleasant restaurants. Amateur Radio with the family in

# in glasgow,

TELEPHONE 041.945.2626

Lowe Electronics in Glasgow, located at 4/5 Queen Margarets Road, which you will find off Queen Margarets Drive (take Great Western road out of the City and turn right at the Botanical Gardens traffic lights). A quiet sedate part of the city, easy street parking and a warm welcome from Sim, our shop manager. Open all day from Tuesday to Saturday, 9 am till 5.30pm during the week and 9am till 5pm on Saturday. Whilst in the area the Botanical Gardens are well worth a visit. The Glasgow Shop has a full display of our range of amateur radio products and a stock room to meet your every demand. For your Amateur Radio needs visit Lowe Electronics in Glasgow.

# in darlington,

TELEPHONE 0325.486121

Lowe Electronics in the North East of England, set in the delightful market town of Darlington, the shop displays the full range of amateur products sold by the company. Our address in the town is 56 North Road, that is the A167 Durham road out of Darlington. Open Tuesday to Friday from 9am till 5.30pm, Saturday from 9am till 5pm (closed for lunch 12.30 to 1.30). A huge free car park across the road, a large supermarket, bistro restaurant and banking facilities combine to make a visit to this delightful market town a pleasure for the whole family.

TELEPHONE 01.837.6702

Lowe Electronics in London, our shop in the Capital City, easily found on the lower sales floor of the Hepworths' shop on Pentonville Road, within 3 minutes walk of Kings Cross railway station. Open all day Monday to Saturday, six days a week, from 9.30am to 5.30pm during the week and from 9.30am to 5pm on Saturday, a warm and courteous welcome, together with sound advice awaits those who enter. The entire range of amateur products is on display, backed by a considerable amount of stock. When in the City, visit Lowe Electronics.

# LOWE SHOPS a new receiver from AOR, the **AR2001**.

We are proud to introduce the VHF/UHF communications receiver we have all been waiting for. A glance at the brief specification will tell you why the new AR2001 receiver is going to take the listener by storm.

Continuous coverage 25 – 550 MHz (no gaps). Receive modes of AM (for VHF/UHF airband), FM narrow (for amateur radio, CB, business radio) and FM wide (for broadcast and TV FM).

Digital display of frequency, mode and memory channel. Memory channels which store frequency and mode.

Full range of scan facilities.

The performance of the AR2001 sets new standards. Gone are the complaints of "deaf" receivers. The AR2001 has typical sensitivity of 0.2 microvolts for 12dB SINAD on FM (N) across the entire 25 - 550MHz range.

Finally, the AR2001 is small, light weight, and powered from any 12V dc source, so it can be used at home, in the car, boat or aircraft, and whilst out portable.

#### SALUTE THE NEW LEADER!

PROVISIONAL PRICE £298



# receiver coverage continuous from 25 to 550 MHz.

Now, an opportunity for you to buy at a greatly reduced price the LOWE TX40 c.b. transceiver. Now priced at £29.50 carriage £3.00, the LOWE TX40 is a reliable, well built and popular rig. A de-luxe version of the transceiver fitted wth an additional filter is available for an additional £8.50. Take this opportunity to buy at this fantastic price a LOWE TX40 c.b. transceiver.

### LOWE ELECTRONICS

Chesterfield Road, Matlock, Derbyshire. DE4 5LE. Telephone 0629 2817, 2430, 4057, 4995. Telex 377482. (Delivery of stock items normally by return of post





# the TRIO TM201A & the TRIO TM401A rigs that will actually fit in your car!

It has always been a major problem to find sufficient space to fit an amateur radio transceiver in a car. Today the problem is more acute with the modern car becoming more compact as a result of energy saving measures and no provision is made other than for mobile music.

With this problem in mind TRIO have concentrated on the size of the transceiver and its relationship to performance. Certain brand new concepts in mobile transceiver design have emerged. The result is not one new transceiver but two. TRIO, with their by now well known attention to the demands of the enthusiastic amateur, have simultaneously produced the TM201A two metre transceiver and its seventy centimetre version, the TM401A.

Using the transceiver is simplicity itself; VFO A steps in 25KHz steps, VFO B in 5KHz steps, controlled either from the front panel knob or the up/down mike switch. Dual function front panel switches are provided giving 5 memory channels as well as specific rig functions.

Memory 1 holds the priority frequency, memories 2 and 3 are standard memories and memories 4 and 5 hold receive and transmit frequencies independently.

The rig functions set by the six switches are; memory channel recall, memory scan, MHz changing, rig switching between VFO's A and B, initiating priority channel and finally frequency insertion in memory. A system of beep tones aids memory entry. Programmable scan is available using the frequency limits as set in memory 5 thus one can scan for example simplex frequencies between 145.200 and 145.575 and so avoid the rig locking on a repeater channel. repeater channel.

Of course all the standard repeater functions are available; 600KHz shift, 1750Hz tone burst and a locking reverse repeater shift. Both rigs have a bright yellow frequency display thus assuring maximum readability under mobile conditions.

An optional remote frequency controller (FC10) is available which connects to the TM201A/TM401A and gives in addition to frequency readout, control of the more important rig

The 2 metre TRIO TM201A gives 25 watts and the 70 centimetre TM401A 12 watts, both rigs giving 1 watt when switched to low power.

What more can I say? Just this, when I opened the first box in order to use the two rigs in my shack prior to putting together what you have just read, I was amazed! I thought that TRIO had forgotten to put the transceiver in the box. The rig is small, it is unbelievably small. The transceiver's dimensions are  $5.6(141)W \times 1.6(39.5)H \times 7.3(183)D$ , inches(mm) and each rig weighs only 2.8lbs(1.25Kg).

How has this been achieved? TRIO have not only removed the internal speaker and included with the rig, as standard, a separate 77mm diameter speaker, but have totally designed the transceiver with size as a major consideration, the result, modern mobile perfection. The two new rigs are outstanding, a natural result of TRIO's high technology combined with the dreams of the enthusiastic amateur.

TM201A £269.00 inc VAT. TM401A £299.00 inc VAT.

\*\*\*\*\*\*\*\*\*\*\*\*

Securicor Carriage £6



# the JRC **JST100** transceiver

**JST 100 AMATEUR BAND TRANSCEIVER** NDB500G POWER SUPPLY

£998.00 £149.00

Here at our head office in Matlock, we hold the largest stocks of transceivers, receivers, aerials, cable, meters, rotators, plugs, sockets, etc. for you, the radio amateur. If you link this comprehensive stock to the acknowledged fastest mail order service in the business then you have LOWE ELECTRONICS. If you don't live near a LOWE ELECTRON-ICS shop, then send 70p for a full catalogue or a large stamped addressed envelope for the specific leaflet you want, by return of post you will receive the information you require plus our latest price list together with extra information on current special offers. Remember for the fastest in mail order contact\_LOWE ELECTRONICS. And for your added convenience we accept orders on ACCESS, BARCLAYCARD and of course the LOWE CARD.

\*\*\*\*\*\*

# LOWE ELECTRONICS

Chesterfield Road, Matlock, Derbyshire. DE4 5LE Telephone 0629 2817, 2430, 4057, 4995. Telex 377482.



\*\*\*\*\*



# FREE FINANCE 2 YEAR GUARANTEE South Midlands

BRANCHES AT: SOUTHAMPTON, LEEDS, CHESTE



### YAESU PRICES ARE

Our Bulk buying from Yaesu + improved exchange rates, brings you lower prices on most popular models.





FT77HF MOBILE

FTONE £1450 FT980 £1215 FT102 £839 £515 FT77 £435 FT775 £515 FT707

Now Only £209 inc.

Now Only £1395 inc. Now Only £1150 inc. Now Only £685 inc. Now Only £459 inc. Now Only £399 inc. Now Only £499 inc.

Now Only £675 inc. FT726R £699 FT290R £285 Now Only £249 inc. Now Only £299 inc. FT790R £349 Now Only £239 inc. FT230R £255 Now Only £259 inc. FT730R £299



#### # FT290R **2M MULTIMODE**

FV102DM £250 Now Only £230 inc. Now Only £200 inc. £225 FRG7700M £399 Now Only £389 inc.

FC700 £94.65 Now Only £85 inc. Now Only £170 inc. FV707DM £200 Now Only £85 inc. FC707

### **NEW FROM YAESU**

FT708R £229



Frequency range 160-10m Tx, general coverage RX. 10 Hz VFO steps and 500 KHz band steps. Modes, USB, LSB, CW, AM, FM all as standard.

Power output 100W SSB, CW, FM 25W carrier AM, 3rd order products -40dB at 100W on 14 MHz. Dynamic range better than 100dB CW(N) at 14 MHz.

Frequency stability better than ± 10ppm after warm up

Dual VFO's and 8 memories with VFO/memory transfer feature allowing more flexible split frequency

Programmable memory scanning with scanstop threshold adjustable with the RF Gain control. All accessories installed including AM, FM, Marker, Speach processor, shift filters, 600Hz CW filter and

New heatsink design and ducted cooling system allow 100W o/p at 100% transmitter duty cycle Selectable semi break-in or full break-in and built in iambic keyer with dot-dash memory.

Three microprocessors control most of the switching and adjusting functions normaly done by hand FT757GX and an optional CAT interface unit allow further operating flexibility with an external computer.

REMEMBER

Only authorised Yaesu dealers have direct contact with the factory in Japan, and only if you buy your radio from an authorised dealer can you be assured of spares and service back up. So **BEWARE** of grey importers who offer sets a few pounds cheaper, they may not be around if your set goes wrong!!



SMC SERVICE SMC SERVICE
Free Securicor delivery on major equipment.
Access and Barclaycard over the phone.
Biggest branch agent and dealer network.
Securicor 'B' Service contract at £4.49.
Biggest stockist of amateur equipment. FREE FINANCE
On many regular priced items SMC offers
Free Finance (on invoice balance over £120).
20% down and the balance over 6 months or
50% down and the balance over a year. You pay no more than the cash price!!

GUARANTEE Importer warranty on Yaesu Musen products.
Ably staffed and equipped Service Department.
Daily contact with the Yaesu Musen factory.
Tens of thousands of spares and test equipment.
Twenty-five years of professional experience.

HEAD OFFICE S.M. HOUSE, RUMBRIDGE STREET, TOTTON, SOUTHAMPTON, SO4 4DP, ENGLAND MAIL ORDER Tel: Totton (0703) 867333, Telex: 477351 SMCOMM G, Telegram: "Aerial" Southampton

# ommunications Ltd.



P&P FOC FOC

RFIELD, BUCKLEY, STOCK GRIMSBY, JERSEY, EDINBURGH.

	ANTENNAS	VHF	ANTENNAS HF							
JAYBEAM			HY GAIN				HANSE			
4Y/4M PM/12/4M HM/2M HM/2M HM/2M LW5/2M LW5/2M LW16/2M LW16/2M LW16/2M LW16/2M PBM14/2M Q4/2M PBM14/2M Q5/2M D5/2M D6/2M	Halo héad only Halo with 24" mast Colinear omnivert Yagi 5 element Yagi 10 element Yagi 10 element Yagi 10 element 10 ele Parabeam Ouad 4 element Ouad 6 element Ouad 6 element Ouad 8 element Ouad 8 element Hagi 10 element Ouad 9 element Ouad 10	7.0886 11.37 £2.50 10.5086 224.15 £2.50 10.5086 224.15 £2.50 11.6086 236.23 £3.20 11.7086 224.85 £3.20 11.7086 224.85 £3.20 11.7086 224.85 £2.50 10.9086 239.10 £2.50 11.9086 239.10 £2.50 11.9086 239.10 £2.50 11.1086 234.50 £2.50 11.1086 234.50 £2.50 11.1086 234.50 £2.50 12.5086 238.55 £2.50 228.75 £1.50 £28.75 £1.50 £28.75 £1.50 £28.75 £1.50 £3.5086 £32.20 £2.50 13.5086 £32.20 £2.50 13.5086 £32.20 £2.50 14.8086 £32.20 £2.50 15.1086 £32.20 £2.50 14.8086 £32.20 £2.50 14.8086 £32.20 £2.50 14.8086 £32.20 £2.50 14.8086 £32.20 £2.50 14.8086 £32.20 £2.50 14.8086 £32.20 £2.50	12AVQ 14AVQ/WB 18AVT/WB 18AVT/WB 14RMQ 18V 103BA 105BA 155BA 155BA 203BA 205BA 205BA 402BA DB10/15A TH3MK3 TH3MK3 TH5DXX TH7DXX TH7DX TH7D	Vertical 10, 15, 20, 40, Roof mounting Kit 12A' 14AVQ & 18AVT Vertical 10, 15, 20, 40, 3Ele Yagi 10 metres 17 5Ele Yagi 10 metres 17 5Ele Yagi 10 metres 18 3Ele Yagi 15 metres 24 3Ele Yagi 20 metres 36 5Ele Yagi 40 metres 43 3 Ele Yagi 10-15-20M 23. 3 Ele Yagi 10-15-20M 2 Ele Yagi 10-15-20M 2 Ele Yagi 10-15-20M 2 Ele Yagi 10-15-20M	80M 19.0H .0	238.52 22.75 236.22 22.75 236.22 22.75 236.32 22.75 23.50 2155.25 23.35 250.85 23.50 250.85 23.50 250.85 23.50 250.85 23.50 250.85 25.30 2268.35 24.90 2247.25 26.50 2274.85 25.30 2274.85 25.30 2274.85 25.30 2274.85 25.30 2274.85 25.30 2274.85 25.30 2274.87 25.35 2274.85 25.30 2275.85 25.30 2275.85 25.30 2275.85 25.30 2275.85 25.30 2275.85 25.30 2275.85 25.30 2275.85 25.30 2275.	HANSE FS710H FS710V FS50H FS50VP FS50H FS50VP FS50OH FS300V FS300H FS601N FS601N FS601N FS601N FS601N FS601N FS711U HB1 UB1 UB1 FS5E FS7 SWR3E SWR3E SWR3E SWR50 FS20D FS800 JD JD110 MIRAGE			
SMC-HS SMCGDX1 SMCGDX2 GDXA SMCVHFL SMCGP23 SMCGP144V SMCGP2M SMCSQ144	Corner reflector  I Harness 2-way  Discone 80-480MHz 3dBj 3.3 Discone 50-480MHz 3dBj 8.3 Discone 50-480MHz 3dBj 8.3 Discone 65-520MHz Rx only 3 Colinear 2M 3 × § wave 7.8 V Colinear 2M Multi § wave 6.5c § wave c/w ground plane 3.4 ZM Swiss Quad for vertical m Colinear 70cm 3 × § wave 6.6 Colinear 70cm 3 × § wave 6.7 GM HBSQV 2 Driven elements	240.25 22.50 249.45 52.50 5.0° 233.75 22.50 5.0° 215.70 22.50 18] 11.6° 239.85 52.50 18] 10.2° 227.60 52.50 18] 10.2° 257.60 52.50 18] 10.2° 257.60 52.50 18] 10.2° 257.60 52.50	SMC-HS AN SMCHF5R SMCHF3R SMCHF3VNE	Verical 10, 15, 20, 40, Radial kit loaded 6.5-7. Radial kit loaded 6.5-7. Verical 10-18-24M 1000W PEP 16.0'H NB: PRICES INCLUD Carriage extra, maini	80M 15.7 3' E VAT AT 15% and rate shown	ORS	MP2 SMC S3-30L T3-170L MORSE BKU1 HK703 HK704 HK706 HK707 HK710 HK808 HK711 BK100			
SMCHS770 SMC2QW SMC2NE SMC2VF SMC78F SMC78F SMC88F SMC258 SMC358 SMC70N2M SMCHS770 SMCGCCA SMCSOMM	144/432 Duplexer SOW 300B Element 144MHz 5/8 wave 3. Element 144MHz 1/2 wave 3. Element 144MHz 1/2 wave 3. Element 144MHz 7/8 wave 4. Element 144MHz 8/8 wave 5. Element 432MHz 2 × 5/8 5.5 Element 432MHz 3 × § 6.3df	Solation   \$15.35 \ \tilde{5}.50 \ \tilde{5}.80 \ \tilde{5}.85 \	RLD3 505 AR30 KP250 9502B AR22 9508 AR40 BT1 KR400 KR500 AR50 KR400RC CD45	Thro 6 Core Elevat Bell 5 Position Me	Duty r Duty r Duty r Duty m Duty m Duty m Duty set Medium m matches KR:	£112.12	MK701 MK702 MK703 MK706 IKP60 SR1 MORSI KP100 KP200			
2M ASCOT	ANTENNAS MOBILE	£6.10 £1.50 £8.10 £1.50 £10.38 £1.50 £7.71 £1.50 £10.00 £1.50	KR600RC HAM IV KR200RC T2X H300 Control Cab RC4W RC5W RC6W RC6W RC6W RC6W RC6W RC6W RC6W	Bell 8 Core Heavi Bell 8 Core Heavi Bell 8 Core Very I Bell 8 Core Digital	er Duty er Duty leavy Duty Readout Carriag Carriag Carriag Carriag	£258.75	Datong D70 MICRO MM200 MM400 MM400 MMS1 MMS2 MM100 MM100			

STATION	<b>ACCESSORIES</b>
CIAIION	ACCESSORIES

1.8-60MHz 15/150/1500W Pep 50-150MHz 15/150W Pep 1.8-80MHz 20/200/2000W Pep

п	FS50VP	50-150MHz 20/200W Pep	£88.70	FOC
П	FS500H		£69.75	FOC
ı	FS500V	50-150MHz 20/200W Pep	F 154 75	FOC
ı	FS300H FS300V	1.8-80MHz 20/200/1000	£46.40 £46.40 £50.60	FOC
ı	FS300V		£46.40	FOC
	FS200	1.8-150MHz 20/200 Pep 1.8-30MHz 20/200W Pep 1.8-30MHz 200/2000W Pep 50-150MHz 20/200W Pep	250.60	FOC
ı	FS001M	1.8-30MHZ 20/200W Pep	£51.35	FOC
٠	FS601MH FS800M	50.150MHz 200/2000W Pep	£51.35	FOC
п	FS600M			FOC
	FS210	1 8-150MHz 20/200W Auto SWR	£55.20	FOC
	FS301M	2-30MHZ 20/200W	1.40 00	FOC
	FS301MH	2-30MHz 200/2000W	£36.65 £35.65	FOC
	F5302M	50-150MHz 20/200W	£35.65	FOC
н	FS711H	2-30MHz 20/200W Head		FOC
	FS711V	50-150MHz 20/200W Head	08.863	FOC
П	FS711U HB1	430-440MHz 5/20W Head FS711H Coupler FS711V Coupler	£36.80 £23.75 £23.75	FOC FOC
٠	VB1	FS711V Coupler	£23.75	FOC
П	UB1	FS711U Coupler	£23.75	FOC
П	FS5E	3.5-150MHz 20/200/1000W HF	£37.20	FOC FOC
П	FS5S	1.8-150MHz 20/200/1000W HF	£37.95	FOC
П	FS7	145&(432MHz) 5/20/200 144	£41.00	FOC
	SWR3E	3.5-150MHz 20/200/1000W HF	£25.00	FOC
d	SWR3S SWR508	FS/11V Coupler FS/11U Coupler 3.5-150MHz 20/200/1000W HF 1.8-150MHz 20/200/1000W HF 458.(432MHz) 5/20/200 144 3.5-150MHz 20/200/1000W HF 3.5-150MHz F/S Meter ant. 3.5-150MHz Twin Meter	128.46	FOC
П	FS20D	2 1EOMUL E/20M	C27 0E	FOC
	FS800	1.8-150MHz 6/30/150W	£115.00	FOC
	JD	1.0-130MHz 0/30/130W	£113.00	100
	JD110	1.5-150MHz 10/100W	£13.80	FOC
	MIRAGE		5-207-6259	1000
	MP2	50-150MHz 50/500/1500W Pep	£100.00	FOC
	SMC	141-1 00	00.00	500
	\$3-30L	Mini CB 3.5-170MHz Relative	08.83	FOC
	SMC S3-30L T3-170L MORSE KE	Ve	£14.95	FOC
Н	DVIII		£30.30	£1 20
	HK703 HK704 HK706 HK707 HK710	Squeeze Key Straight Key Mechanical Bug Single Lever Paddle Squeeze Key Squeeze Key Squeeze Key	£25.70	£1.20
П	HK704	Straight Key	£25.70 £17.65	£1.20
П	HK706	Straight Key	£14.60	£1 00
	HK707	Straight Key	£13.75 £36.40	£1.00
	HK/10	Straight Key	€36.40	£1.75
Н	HK808 HK711 BK100 MK701	Straight Key	£45.60 £29.50 £22.25	£1./5
	DK100	Machanical Burn	£29.00	£1.50
н	MK701	Single Lever Paddle	£25.25	£1.60
8	MK702	Single Lever Paddle	C26 45	C1 60
٠	MK703	Squeeze Key	£25.96	£1.75
٠	MK705	Squeeze Key	£22.60	£1.75
	MK706		£19.50	£1.75
П	IKP60	lambic	£25.96 £22.60 £19.50 £9.95	FOC
П	SR1	Straight Key	£12.65	FOC
	MORSE EC	UIPMENT		
	KP100	Saucese CMOS 220 /12 01/	669 00	62 00
	KP200	Memory 4096 Multi Ch Mem	200.00	22.00
		Back Up 230 /13.8V*	£155.25	£2.50
			250 20000	
	2.9			
	Datong	Hama Total	000 00	500
	D70 -	Morse Tutor	£56.35	FOC
p	MICROWA	VE MODULES - RTTY EQUIPMENT		
	MM2001	RTTY to Demod. /Convertor	£189.00	FOC.
	MM4001	RTTY to Demod. /Convertor RTTY Transceiver	£219.00	FUC
	MM4001	RTTY to Demod. /Convertor RTTY Transceiver IKB RTTY Transceiver c /w Keyboard Morse Talker Advanced 'Morse Talker' ASCII to Morse Convertor	£299.00	FOC
	MMS1	'Morse Talker'	£115.00	FOC
	MMS2	Advanced 'Morse Talker'	£155.00	FOC
	MM1000	ASCII to Morse Convertor	269.95	FOC FOC FOC
	MM1000K	KB ASCII to Morse conv c /w keybd	289.00	FUC
		PRICES INCLUDE VAT AT 156	,	
		Mainland carriage where applicable		

YAESU SPECIAL **OFFERS** 

FTV107R TRANSVERTER c/w 2m FTV901R TRANSVERTER c/w 2m FTV707R TRANSVERTER c/w 2m DMS 107 DMS UNIT for FT107

£89.00 £139.00 £99.00 £69.00

**FV101DM VFO** FV901DM VFO FT227RA FP107 PSU

£119.00 £119.00 £155.00 £79.00

Mainland carriage where applicable



LEEDS CHESTERFIELD SMC (Leeds) SMC (Leeds) SMC (Leeds) SMC (Leeds) SMC (Leeds) SMC (Sack Twendy) Ltd Street Unit 27, Pinfold Lane Leeds (1632) 782326 Chesterfield (0246) 453340 9-5.30 Mon-Sat 9-5.7 uses-Sat 9-5.30 Mon-Sat 9-5.7 uses-Sat 9-5.30 Tues-Sat 9

Prices including VAT and carriage, but accessories are extra unless sent with rotators.

SMC STOCK CARRYING AGENTS WITH DEMONSTRATION FACILITIES

Neath John GW4FOI

**NB:PRICES INCLUDE VAT AT 15%** 

(0639) 52374 Day (0639) 2942 Eve

Bangor John Tandragee Mervyn

G13KDR (0247) 55162 G13WWY (0762) 840656

Stourbridge Andrew

(0384) 390916

# THE ONLY BRAND WORTH GOING FOR WITH ANY FREQUENCY

...is the brand that gives you the best service in every aspect of Amateur Radio, and it's name is~ICOM from Thanet Electronics.

# ICOM's Latest THE IC-745, HF Transceiver



The IC-745...a new all band HF transceiver with SSB, AM, CW, RTTY and an FM option.. plus, a 100KHz – 30MHz general coverage receiver.

And...the IC-745 has a combination of features found on no other transceiver at such an incredibly low price. See the IC-745 at our shop and showroom at Herne Bay or contact your local authorised ICOM dealer for more information.

#### IC·2E,VHF/FM IC·4E UHF Portables



is as good and takes the same accessories

NEW! IC-271, VHF Multimode Base station



Icom have made improvements to the popular IC-251 and brought it up to date.

Power can be adjusted up to 25W on all modes SSB, CW and FM. Squelch works on all modes and a listen-input facility has been added for Repeater work. RIT shift is shown on the display. Options include: SM5 desk mic. Internal chopper PSU Speech synthesizer announcing displayed frequency. 22 Channel memory extension - with scan facilities.

10 Hz tuning facility. There is a switchable front end pre-amp. There is now a 70 cm version available - the IC-471.

### IC·R70, HF Receiver



The R-70 covers all modes (when the FM option is included), and uses 2 CPU-driven VFO's for split frequency working, and has 3 IF frequencies: 70MHz, 9MHz and 455KHz, and a dynamic range of 100dB. It has a built-in mains supply.

Other R-70 features include: input switchability through a preamplifier, direct or via an attenuator, selectable tuning steps of 1KHz, 100Hz or 10Hz, adjustable IF bandwidth in 3 steps (455KHz). Noise limiter, switchable AGC, tunable notch filter, squelch on all modes, RIT, tone control. Tuning LED for FM (discriminator centre indicator). Recorder output, dimmer control.

The R-70 also has separate antenna sockets for LW-MW with automatic switching, and a large, front mounted loudspeaker with 5.8W output. The frequency stability for the 1st hour is  $\pm$  50Hz, sensitivity- SSB/CW/RTTY better than 0.32  $\mu$ v for 12dB (S+N)÷N, Am-0.5 $\mu$ v, FM better than 0.32 for 12dB Sinad. DC is optional



#### The IC-751 HF Transceiver



Think about the IC-740,

One of the most popular amateur bands transceivers, make a few improvements such as adding 36 memory channels, doing away with mechanical bandswitching and then add full HF receive capabillity (0.1-30 MHz) which is even an improvement on the famous R70 and you get a pretty good idea of what the IC-751 is like. It is fully compatible with Icom Auto units such as the AT-500 and IC-2KL and a further option for computer control can be added. There is also a digital speech synthesizer option which will be ideal for blind operators For power supplies you have the option of the IC-PS740 (which fits inside) or the PS-15/PS20 range for external use.

As you would expect there is a built in speech processor, a switchable choice of a J-FET pre-amp, straight through or a 20dB pin diode attenuator and two VFOs allowing split frequency operation.

Other standard features include:- 36 memory channels with scan facility and start/stop timers, a marker, 4 variable tuning rates, Pass Band Tuning, notch, variable noise blanker, monitor switch, DFM (direct feed mixer) in the front end, full break-in on CW and AMTOR compatibility. The first IF is 70.045 MHz. Any XIT and RIT adjustment is shown on the display. The transmitter features high reliability 2SC2904 transistors in a low IMD (-32dB/r/100W) full 100% duty cycle. Power is restricted to 40W on AM and adjustable from 10W on all modes. FM and the IC-FL44A crystal SSB filter are both fitted as standard. As you can see from this brief description the IC-751 is certainly a transceiver worth considering - Why not call us for details?

#### C-290H, VHF ltimode Mobile



The recently introduced IC-290H has proved so popular that we have decided to concentrate on this (25W) model 2m multimode. With its bright green display, 5 memories, scan facilities on either memories or the whole band, tone-call button on the microphone and instant listen input for repeaters, this little box really is a beauty.

As well as stocking the complete ICOM range of equipment suitable for European use, we also sell Yaesu, Jaybeam, Datong, Welz, G-Whip, Western, TAL, Bearcat, Versatower and RSGB publications from our shop and showroom at the address below Come in for a demonstration or just a chat, our qualified sales staff and technicians will be glad to assist you.

### RTTY, Morse & ASCII

Shortwave listeners and amateurs are able to take more interest in other modes of transmission than speech with the latest range of decoders and senders available. As well as amateur transmissions, there is an abundance of news and other interesting broadcasts which can be read using these space-age devices

Some models in our range are the Tono 550, 9000E and the Telereader CWR-670, CWR-685E and CWR-610E. There is now available a professional version of the Tono 9000E, the PRO-1, which has a built-in scrambler. The Telereader CWR-670 is also available with a built-in VDU which can include a 40 column printer.

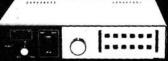
**TONO 9000E** Sender/Decoder





CWR-610E, Decoder

TONO 550, Decoder



As U.K. importers of the renowned TONO and TELEREADER products, we can offer you a wide range, from a simple morse and RTTY reader which can be plugged into your TV., to a complete send and receive system with memories and built-in displays, or outputs for high-definition VDU.

### NEW IC-120, 1296 MHz FM



#### Thinking of 1296? Then Icom IC-120 could be the answer.

Now you can have the sophistication of today's technology on this up and coming band-all built into a unit the same size as the IC-25E, very compact...

Features include:

Frequency coverage 1260 - 1300

Adjustable Repeater Shift

6 Memories - with scanning facility

Spurious Emissions - 40dB or better

Output Power = 1 Wormore

Mode:-FM

2 VFO's

Deviation + 5 KHz RIT

8 W and 16W (Puma) Linear Amps available shortly.

Please telephone first, anytime between 0900 - 2200 hrs.

Thanet Northern, G3LEQ Tel: Knutsford (0565) 4040

Interest-free credit available Securicor or post despatch free, same day if possible.





THE SYMBOL OF TECHNICAL **EXCELLENCE** 

### Your number one source for YAESU

When you buy from Amateur Electronics UK you are dealing with a FACTORY APPOINTED IMPORTER with the largest stocks of equipment and spares in the country. Our delivery and after-sales-service is second to none and for your convenience we offer the following facilities ● On- the-spot credit sales (against recognised bank or credit cards) ● Interest free finance (50% deposit - balance over 12 months) • Free Securicor delivery on all major items

FACTORY BACKED EQUIPMENT - write or phone for all the details.

#### YAESU - Latest...

Latest news from YAESU - Expected soon is the new FT-757GX allmode HF transceiver - 160 thru ten

of course plus general coverage RX. FM and all options fitted including dual VFO's, eight memories, programmable memory scan, full breakin on CW, 100 watts PEP/DC output at 100% duty cycle and all this in a package measuring 238W × 93H × 238D mm!

## KEEP AHEAD WITH THE YAESU FT-102!

STOP PRESS pleased to announce price breakthrough on this superb transceiver -£685 inc.



#### FRG-7700 HIGH PERFORMANCE COMMUNICATIONS RECEIVER



YAESU's top of the range receiver. All-mode capability, USB, LSB, CW, AM and FM 12 memory channels with back-up. Digital quartz clock feature with timer. Pictured here with matching FRT-7700 Antenna tuner and FRV-7700 VHF converter.

#### FT-708R/208R SYNTHESIZED **UHF/VHF TRANSCEIVERS**

NC-7 - Standard charger

NC-8 - Standard/quick charger/DC Power supply

NC-9C - Compact charger (220-234V)

PA-3 - Car adapter

YM-24A - Speaker/microphone

FL-2010 - 10 watt power amplifier for FT-208R

FL-7010 - 10 watt power amplifier for FT-708R

#### FT-290R/790R 2m & 70cm PORTABLES

10 memories, 2 VFO's, LCD display, C size battery, easy car mounting tray, FT-290R 0.5 low/2.5 high watts out FT-790R 0.2 low/1.0 high watts out (incorporates speech compressor).

\*FT290R NOW ONLY £249 inc.





FT-230R/730R 2m & 70cm FM MOBILES

●Two independent VFO's ● 10 memories Priority function
 Memory and band scan


• 12.5/25KHz steps (25/100KHz FT-730R)

Large LCD readout.



FT-480R/780R 2m & 70cm MOBILES

The most advanced 2 metre and 70 cm mobiles available today - USB, LSB, FM, CW full scanning with priority channel, 4 memory channel, dual synthesized VFO system.





10 ele. yagi for 2m crossed 2 ele. 10m mono band beam 3 ele. 10m mono band beam

2 ele. 15m mono band beam 3 ele. 15m mono band beam VP mini size 15m 2 ele.

74.95 51.50 74.95

(n/c) (n/c)

(n/c) (n/c)

(n/c)

AX210N HB10F2T HB10F3T

HR15F2T

HB15F3T HB15M25P

	HB15M25P	VP mini size 15m 2 ele	69.50	(n/c)	
	HB15M35P	VP mini size 15m 3 ele	102.30	(n/c)	
	HB34D	4 ele. tri band beam 10/15/20m .	222.90	(n/c)	
	HB33SP	3 ele. tri band beam 10/15/20m .	192.50	(n/c)	
	HB35C	Tri band array 10/15/20m	283.95	(n/c)	
	HB35T	5 ele. 10/15/20m	278,50	(n/c)	
	MV3BH	Vertical for 10/15/20m	37.99	(n/c)	
	MV4BH	Vertical for 10/15/20/40m	48.90	(n/c)	
١	MV5BH	Vertical for 10/15/20/40/80m	63.95	(n/c)	
ı	MLA4	Loop antenna 10/15/40/80	105.60	(n/c)	
	SQ22	Phased 2 ele. swiss quad 2m	58.95	(n/c)	
	SQY06	6 ele. quagi 2m	45.75	(n/c)	
	SQY08	8 ele. quagi 2m	52.75	(n/c)	
	HB210S	10 ele. dual driven yagi 2m	47.99	(n/c)	
	TE214	14 ele. long yagi 2m	74.40	(n/c)	
	SSL720	9 x 2 ele. (18) slot fed 70cm	77.20	(n/c)	
	HB23SP	2 ele. tri band beam 10/15/20m .	135.60	(n/c)	
	SSL218	9 x 2 ele. (18) slot fed 2m	144.79	(n/c)	
	TPH2	Phasing harness 2m	17.25	(n/c)	
	QYU10	10 ele. quagi 70cm	67.90	(n/c)	
	SQ007	70cm 2 ele. phased swiss quad	66.99	(n/c)	
١	SQ10	Swiss quad 10m	97.50	(n/c)	
	SQ15	Swiss quad 15m	106.90	(n/c)	
	YAESU AN	TENNAS			
	Base				
	RSL145GP	wave base ant. 2m	21.20	(1.50)	
	RSL435GP	wave co-linear 70cm	31.60	(1.50)	
	HF Mobile	Control of the Control of Control			
	RSL3.5	3.5MHz resonator & whip	12.21	(0.50)	
ľ	RSL7.0	7.0MHz resonator & whip	11.80	(0.50)	
١	RSL14.0	14.0MHz resonator & whip	11.45	(0.50)	
	RSL21.0	21.0MHz resonator & whip	11.20	(0.50)	
	RSL28.0	28.0MHz resonator & whip	11.00	(0.50)	
	RSL2A	Mast to suit above	5.00	(0.50)	
	RSM2	Gutter mount/Feeder/PL259			
		suit above	10.94	(0.75)	
l	VHF Mobile				
١	RSL145	2m { wave fibreglass whip	12.10	(0.50)	
ı	RSL145S	2m g wave steel whip foldover	9.25	(0.50)	
ı	RSL150SS	2m 1 wave PL259 shock spring	3.90	(0.50)	
ı	RSM2	Gutter mount/Feeder/PL259	Waster of	541000	
ı		(RSL145)	10.94	(0.75)	
l	RSM4M	Heavy duty mag/Feeder/PL259	13.25	(1.00)	
ı	<b>UHF Mobile</b>				
l	RSL453S	wave antenna	15.50	(0.50)	
١	ANTIFEREN	ICE ANTENNAS			
ı	VHF Mobile				
1	TAP3009	wave 3db snap-in hinged whip .	13.00	(3.00)	
	TAP3677	wave 3db snap-in shock coil	14.56	(3.00)	
l	TAP3002	wave unity gain snap-in			
		bloomed suble	9 96	13 001	

hinged whip . . . . . . .

Mag mount/Feeder to suit above

TAP3697 K220

	b.) bo		
	rious/Accessories Mini beam 10/15/20m 2 ele. 1kW	139.00	(4.00)
C4	Vertical 10/15/20m	48.50	(3.00)
G4MH	Mini beam 10/15/20	88.00	(4.00)
	Gutter mount/Cable assy. SO239	6.90	(0.50)
PC1	50KHz to 30MHz receive converter	137.42	(0.50)
	Very low freq. converter	29.90	(0.50)
FL1	Frequency agile audio filter	79.35	(0.50)
FL2	Multimode audio filter	89.70	(0.50)
ASP/A	Auto RF speech clipper (YAESU) .	82.80	(0.50)
ASP/B	Auto RF speech clipper (TRIO)	89.70	(0.50) (0.50)
D75 RFC/M	Manual RF speech clipper	56.35 29.90	(0.50)
D70	RF speech clipper module	56.35	(0.50)
AD270	Active dipole RX ant. (indoor)	47.15	(0.50)
AD370	Active dipole RX ant. (outdoor)	64.40	(0.50)
MK	Morse keyboard	137.42	(0.50)
DC144/28 RFA	2m converter	39.67 33.92	(0.50)
MPU	Broadband preamplifier	6.90	(0.50) (0.50)
MICROWAVI	F MODULES	0.30	10.507
Transverters	L MODULES		
MMT28/144	10m transverter	109.95	(2.50)
MMT70/144	4m transverter	119.95	(2.50)
MMT432/144		184.00	(2.50)
MMT1296/14	4 23cm transverter	184.00	(3.00)
MMT70/28	4m transverter	119.95	(2.50)
MMT144/28	2m transverter	109.95	(2.50)
MMT432/285 Linear Amplif		159.95	(2.50)
MML28/100S		129.95	(3.00)
MML70/50S	4m 50W linear amp.	85.00	(2.50)
MML70/100S	4m 100W linear amp	139.95	(3.00)
MML144/30L	S 2m 30W linear amp. 1-3W in	69.95	(2.50)
MML144/50S		85.00	(2.50)
	LS 2m 100W linear 1-3W in	159.95	(3.00)
MML144/100	S 2m 100W linear 10W in	139.95	(3.00)
MML432/50 MML432/100	70cm 50W linear amp	109.95 228.65	(3.00) $(4.00)$
MML1296/10		199.00	(2.50)
MML432/30	70cm 30W linear amp. 1-3W in	99.00	(3.00)
Converters	Toom oott moar ampi i ott m		200-01-02
MM1000KB	ASC11 morse converter with		
	keyboard	99.95	(3.00)
MM4001	RTTY to TV converter	189.00	(2.50)
MM4001KB	RTTY transceiver	269.00	(2.50)
MM4000KB MMC28/144	10m to 2m converter	299.00	(1.00)
MMC50/28	6m to 10m converter	29.90	(1.00)
MMC70/28	4m to 10m converter	29.90	(1.00)
MMC70/28L0	4m to 10m with LO	32.90	(1.00)
MMC432/285		37.90	(1.00)
MMC432/144		37.90	(1.00)
MMC435/600		27.90	(1.00)
MMC1296/28 MMC1296/14		34.90 69.95	(1.00)
	37.51691MHz meteosat converter	129.95	(2.50)
Morse Talker		1000000	
MMS1	Morse tutor 2-20WPM Side tone	115.00	(2.50)
MMS2	Morse tutor (advanced)		
7.002740	6-32WPM + speak back	169.00	(2.50)
Amateur TV	70 0011/0001	***	(2 EQ)
MTV435 MMC435/600	70cm 20W (PSP) transmitter		(2.50)
Preamplifiers		27.30	11.007
MMA144V	2m preamp RF switched	34.90	(1.00)
MMA28	10m preamp		(1.00)
MMA1296	23cm preamp	34.90	(1.00)
Frequency Co	ounters		10000000
MMD650/500	500MHz digital meter	75.00	(1.00)
MMD600P MMDP-1	600MHz pre scaler	29.90 14.90	(0.50)
Filters	Probe	14.30	(0.50)
MMF144	2m band pass 40W max	11.90	(1.00)
MMF452	70cm band pass 40W max		(1.00)
Various			
MMS384	384MHz signal source		(1.00)
MMR15/10	15db 10W attenuator	11.90	(1.00)
HI-MOUND	MORSE KEYS	24 50	(0 E0)
HK702 HK704	Up down keyer marble base	24.50 16.68	(0.50)
HK705	Up down keyer	12.50	(0.50)
HK706	Up down keyer	13.75	(0.50)
HK708	Up down keyer	11.96	(0.50)
HK808	Up down keyer marble base	39.57	(0.50)
MK704	Twin paddle keyer	10.95	(0.50)
MK705	Twin paddle keyer marble base	22.00	(0.50)
MOULDING		19.95	(0.50)
II.	lambic keyer	13.35	10.501

Please send your order direct to Dept. SH at our main address below, including carriage charges where applicable and your full delivery address.

9.96 (3.00)

(2.00)

20.00

**Amateur Electronics UK** 504-516 Alum Rock Road · Birmingham 8 Telephone: 021-327 1497 or 021-327 6313 Telex:334312 PERLEC G

Opening hours: 9.30 to 5.30 Tues, to Sat. continuous - CLOSED all day Monday.

Carriage shown apply to UK mainland only.

All prices include Goods by return

All prices subject to alteration without notice.

токуо ну			
HC150	HF ATU SWR/Power meter 200W PEP	62 50	(n/c)
HC2000	HF 2kW ATU SWR/Power meter	04.00	110.07
	6 POS ant. switch. 6 to 1 vernier		
	high Q coils 2kW peak 1kW		
	continuous	276.55	(n/c)
Antenna Ro	otators & Accessories		
9502	Channel master med duty	5,000,00	Missis.
	up to 8 ele.	57.00	(3.50)
9523	Alignment bearing for 9502	15.81	(1.25)
KR400	Med/Heavy duty 180° meter	90.85	(3.50)
KR400RC	Med/Heavy duty 360° meter		,
1111100110	Load 200Kg 1 + "-2" masts	114.94	(3.50)
CASTING	Lower casting set	15.00	(1.25)
KR600RC	Heavy duty 360° meter		
	Load 200Kg Rot600Kg/cm Brake 4000Kg/cm 1‡"-2"masts	163.30	(3.50)
Antenna S	witches		
SA450	SO239 connectors 1 in 2 out	9.75	(0.50)
SA450N	"N" type connectors 1 in 2 out	12.75	(0.50)
Baluns			
BL50A	RAK 50 ohm ferrite BALUN 1:1		
	1.8-38MHz 1kW	12.88	(1.50)
BL-40X	Balun 2K PEP 1.1	11.52	(1.50)
<b>Dummy Lo</b>			
T30	30W DC 500MHz PL259	6.61	(0.50)
T100	100W DC 500MHz SO239	20.12	(1.00)
T200	200W DC 500MHz S0239	31.36	(1.50)
T210	Wide band 10W 1.2G-2.4G	24.50	(0.75)
AW05	Pocket RF wattmeter 5W up to 500MHz BNC	19.75	(1.00)
DRAE PRO			
DRAE4	4 amp PSU	30.75	(2.00)
DRAE6	6 amp PSU	48.00	(2.50)
DRAE12	12 amp PSU	74.00	(3.00)
DRAE24	24 amp PSU	105.00	(4.00)
DRAE WM	135-450MHz wavemeter	27.50	(1.00)
"N" Conne	ctors (Silver Plated)	12755	
N58	"N" Male connector RG58	2.25	(0.25)
NB	"N" Male connector RG8	2.40	(0.25)
N308	"N" T adaptor (three female)	2.40	(0.25)
N307	"N" L adaptor (1 male 1 female)	1.90	(0.25)
N306	"N" Double female adaptor	2.50	(0.25)
N310	"N" Double male adaptor	2.10	(0.25)
NB304	"N" Female to BNC male adaptor . "N" Plug to SO239	2.05	(0.25)
N402	"N" Socket to PL259	2.00	(0.25)
N403 N404	"N" Socket to SO239	1.80	(0.25)
токуо н			_
HL32V	VHF 30W linear 1-5W drive		
nL32V	HI-LOW output	53.50	(n/c)
HL82V	VHF linear preamp output meter 2-12W in 35-85+ out	144.50	(n/c)
HL160V	VHF linear preamp output meter	144.50	111101
HETOUV	1-10W in 160W+ out	242.40	(n/c)
HL45U	UHF linear preamp 2-15W in		
	10-45W out	119.75	(n/c)
YAESU			
YH55	Headphones Low Z	10.00	(0.50)
YH77	Lightweight headphones Low Z , .	10.00	(0.50)

Simply phone or write and leave the rest to us



				•	-																						
SWR/Power	M	le	te	9																							
YAESU																											
<b>/S200</b>		×	,		4	×	÷	(6)			-	٠	,								34	52	.90	)	In/	c)	
<b>/S2000</b>			i,	÷					í												18	69	79	•	(n/	c)	
Other Makes																											
RF2000	T								8.5 W									S				18	.25		(1.00	0)	
YM1X	T	w	in	r	ne	et	er	:		5-	1	51	01	M	H	Z	F/	S	ca	le		14	.99		(1.00	0)	
				٠,	٠.		•	~	٠.		-							- ^								-,	

#### COMPUTERS

Commodore 64. 64K, sprites, sound chip etc	343.85	(n/c)
Vic 20 + C2N datasett + intro to base part 1		
+ 4 games. Special price	139.99	(3.00)
Commodore 1541 174K disk drive	299.00	(n/c)
Vic 3K ram pack	29.95	(0.25)
Vic 8K ram pack	44.95	(0.25)
Vic 16K ram pack	74.95	(0.25)
Vic 20 reference guide	9.95	(0.25)
Commodore 64 reference guide		(0.50)
C2N datasett	44.95	(1.75)
Spectrum 48K	129.95	(1.75)
Spectrum 16K	99.95	(1.75)
ZX Printer	39.95	(0.50)
Plus selection of software for all models.		1.1.000.001





or attractive H.P. terms readily available for on-

the spot transactions. Full demonstration facilities. Free Securicor delivery.



#### THE WAY AHEAD

#### SLIMLINE MASTS or LATTICE TOWERS **FIXED TOWERS or MOBILE TRAILERS**

#### PORTABLE MASTS or WINDOW MOUNTING YOU NAME IT! WE PROBABLY MAKE IT!

#### SOME TYPICAL DESIGN FEATURES

- VERSATILE MOUNTING, POST, WALL OR TRAILER.
  UNIQUE 15FT SECTIONS FOR MINIMUM LOWERED
  HEIGHT AND EASY TRANSPORT.
  PURPOSE DESIGNED AND ENGINEERED TO B.S.I.
  STANDARDS: WIND LOADS TO CP3 CHAP. PT. 2.
  ROBUSTLY CONSTRUCTED IN QUALITY STEEL (TO BS
- 775, BS 980, BS 4360
- OPTIONAL HEAD UNITS (Extra).

- WELDED BY ELECTRONICALLY CONTROLLED M.I.G. FOR EXTRA STRENGTH TO BS 4872.

  MORE THAN 50 TYPES OF MAST OR TOWER FROM 30FT TO OVER 100FT.

  TELESCOPIC TILTOVER FOR EASY ACCESS.

  SAFETY LATCH TO RELIEVE CABLE.

  SIMPLE WINCH OPERATION (Single and Double).

  HOT DIP GALVANIZED FOR PROTECTION (BS 729).

#### A FEW POPULAR MODELS FROM OUR WIDE RANGE

SLIMLINE MAST SM30, Unobtrusive, Telescopic, Tiltover, up to 31ft. SM30WM (Wall Mount) £230.00. SM30PM (Post Mounting) £241.00. Optional Reducer Tube RT1 £12.50. Rotor Head RH1 £30.50. Ground Socket GS1 £23.50.

LATTICE TOWERS - TELESCOPIC - TILTOVER Series 1. 32AT.AT32PM for £363.00. AT32WM £348.00 Series 2. Heavy duty 44ft. AT42PM £461.50. AT42WM £445.00. 56ft. AT52PM £599.50. AT52WM £579.00.

Prices include all winches, luffing gear, brackets, head unit etc. As applicable. Mainland carriage (door to door). And VAT @ 15%. Terms C.W.O. Send for details. Prices may alter. Stock items normally delivered within 7 days.

We design – we make – we supply direct. At manufacturers prices. You get best value and service. We offer no gimmicks. No free gifts. Just competitive prices, quality, reliability and knowhow.

Callers welcome. / Samples on display. Opening hours: Mon-Frí. 9 am-5 pm. Sat. 9 am-12.45 pm.

ALL ALTRON PRODUCTS ARE EXCLUSIVELY MANUFACTURED IN THE U.K. BY

#### ALLWELD ENGINEERING

UNIT 6, 232 SELSDON ROAD, SOUTH CROYDON, SURREY CR2 6PL. Telephone:

01-680 2995 (24 hr) 01-681 6734







### **SURVEYORS**

angley, Berks. 0753 46655

3 High Street, Iver, Bucks. 0753 651652

#### An Estate Agency Service for the Radio Amateur in the South of England

That lovely tower — the shack under the stairs — the site on the Downs could help sell your house.

If you are looking for a property we may have one for you already set up for your hobby.

Excellent mortgage facilities with two major **Building Societies.** 

Contact John Betts, FRICS, Chartered Surveyor G4HMG or Diana G4MVV.

After 25 years experience in Estate Agency, we have now started a special register for the Radio Amateur.

Competitive commission rates to Vendors.

Full details on request.

# selectronic

RADIO, TV AND RADIO COMMUNICATION **SPECIALISTS** 

#### 934MHz UHF RADIO EQUIPMENT



\*

We have in stock the full range of Reftec equipment, i.e. Mobile Transceiver MTR 934/2 plus full range of aerials and fittings, etc. S.A.E. for full details.

An easily installed radio system, with uses for small businesses, from home to small boats and a useful home to car two-way private radio system. Ranges of up to 200 miles are being obtained by present users.

- \* STOCKISTS OF AMATEUR RADIO EQUIPMENT: Yaesu, Trio, F.D.K. Tonna, Jaybeam, Revco etc.
- REPAIRS & MODIFICATIONS BY EXPERIENCED & QUALIFIED STAFF
- CREDIT TERMS AVAILABLE.
- TANDY MODEL 100 PORTABLE NOW IN STOCK.

For further information please ring: Mike Machin on (0268) 691481.



203. HIGH STREET. **CANVEY ISLAND** 



# AMATEUR RADIO EXCHANGE

#### A PERSONAL APPROACH

Advertising in magazines is a very important part of our business, and judging by the response that we have, a great many amateurs and radio enthusiasts do read these ads. But we've often wondered if in fact the repetition of page after page of similar ads offering identical products at similar prices does not indeed become boring and monotonous to our readers.

So in the way of a change let us take time to discuss what after all you really want to know about, and that is what is new and even more important what items constitute real bargains.

First of all let it be said that nearly every item advertised by our competitors can be purchased through AMATEUR RADIO EXCHANGE – AND NEARLY ALWAYS AT BETTER PRICES AND WITH BETTER SERVICE THAN ELSEWHERE. Ask around if you want proof of that statement. We mail order all items, just phone before midday and give us a credit card No. and we will despatch the same day, if it is in stock.

#### NOW FOR THE BARGAINS

Firstly ICOM's now well known and tried IC 740 solid state HF transceiver listed at £769, available from us while stocks last at £599, including VAT & delivery. Our second offer is the YAESU FT 102, and HF transceiver proved beyond doubt as a fine piece of equipment. Employing 3 × 6146B PA valves, a super receiver with notch and IF shift also FM facilities. List price £839 but from us £675 including VAT & delivery.

How about VHF? There is no need to reveal once again all the excellent qualities that go to make up the performance and reliability of the YAESU FT 290. Just look around any Radio Rally and see just how many people are carrying one over their shoulder. Then consider this; we can supply the FT 290R at £239, or with Mutek Board fitted £279, whilst most of our competitors are still asking £289 for the rig alone.



FT-102

IC-740





#### LETS GO ON

FC 902 ATU – List Price £135 – Our Price £99 + £5.50 Securicor FTV 901 Transverter – List Price £285 – Our Price £149 + £5.50 Securicor FV 101 DM Digital VFO – List Price £260 – Our Price £129 + £5.50 Securicor

#### SPECIAL OFFER FRG 7700 £275

For a limited period only.

You may well ask, how do we do it? Why is it that we can usually make the opposition look silly when it comes to price. Well its no secret. We buy big and very often straight from the manufacturer. Where our competitors think twice about buying 5 pieces of a model we will not hesitate in buying 50, and by doing so we will obtain a very much better price.

So enough of the ego, lets consider our old friend TRIO – or is it KENWOOD? Call it what you will it is still excellent equipment, all made by KENWOOD in Japan and marketed throughout the world as KENWOOD, except in the U.K. where, probably by accident in translation or purely for convenience, it became known as TRIO. Different perhaps, but so is the price. Why pay £469 for a TRIO TW 4000 when we will supply the KENWOOD TW 4000, with full European specification, 25 watts out on each band at £425. Why pay £736 for the TRIO TS 430 when the KENWOOD TS430 can be bought for £695, or if your pocket will stretch to it the fabulous TRIO TS 930 can be bought elsewhere for £1216 and from us at £1095.

Then also remember at these prices there is available to you interest free H.P., Securicor delivery and a first class service department with 3 full-time engineers and an excellent supply of spares.

Now for the bits and pieces that are essential in completing any radio shack. We stock over 5000 different items from power supplies, capable of 50 amps, to 500 MA fuses. Items advertised in this magazine can be supplied by us from Towers to

Transistors, from LOG periodics to HALO'S – nothing is too much trouble and no order is ignored, even if it is just for a few pence. We now also stock a full range of PMR equipment and have available our own VHF Community Repeater situated in the centre of London.



Yaesu Bencher Trio/Kenwood TET lcom Alinco FDK Drae Tono **Bnos** Datong Tasco Weltz Strumeck Mutek Tonno Adonis J Beam Microwave Modules Diamond

#### REMEMBER THIS

We started business 7 years ago with 3 pieces of new equipment and lots of empty boxes, a tin of coffee and an electric kettle, and in 7 years we have become one of the largest suppliers of Amateur Equipment in the country. Of course the coffee helped, but the goodwill, the service and the smile did a lot more. So phone us now – let's talk about that new rig or the second-hand one, or the part-exchange, or if you like, perhaps the weather. We are available to you 5 days a week from 9.30 till 5.30, or if those times are not suitable leave a message on the ansafone and we will return your call.




**373 UXBRIDGE ROAD, ACTON, LONDON W3 9RH Tel: 01-992 5765/6/7** Just 500 yards east of Ealing Common station on the District and Piccadilly Lines and 207 bus stops outside.

136 GLADSTONE STREET, ST HELENS, MERSEYSIDE Tel: 0744 53157 Our North West branch run by Peter (G4 KKN), just around the corner from the Rugby Ground.

Closed Wednesday at Acton and Monday at St Helens, but use our 24-hour Ansafone service at either shop.

# **AMPLIFIERS**





Over the last few years we have received feedback via the general public and industry that our products are from Taiwan, Singapore, Japan, etc... ILP are one of the few 'All British' electronics Companies manufacturing their own products in the United Kingdom. We have proved that we can compete in the world market during the past 12 years and currently export in excess of 60% of our production to over twenty different countries - including USA, Australia and Hong Kong. At the same time we are able to invest in research and development for the future, assuring security for the personnel, directly and indirectly, employed within the UK. We feel very proud of all this and hope you can reap some of our success.

I.L.Potts - Chairman



In keeping with ILP's tradition of entirely self-contained modules featuring, integral heatsinks, no external components and only 5 connections required, the range has been optimized for efficiency, flexibility, reliability, easy usage, outstanding performance, value

With over 10 years experience in audio amplifier technology ILP are recognised as world leaders.



#### BIPOLAR MODULES

Modula Number			T.H.D. Typ at 1KHz	I.M.D. 60Hz/ 7KHz 4:1	Supply Voltage Typ	Size mm	WT gms	Price inc. VAT
HY30:	15	4.8	0.015%	<0.006%	1.18	76 × 68 × 40	240	£8,40
HY60	30	4.8	0,015%	< 0.006%	: 25	76 x 68 x 40	240	19.55
HY6060	30 + 30	4.8	0,015%	< 0.006%	± 25	120 x 78 x 40	420	£18,69
HY124	60	4	0.01%	< 0.006%	2 26	120 x 78 x 40	410	£20.75
HY128	60	8	0.01%	< 0.006%	± 35	120 x 78 x 40	410	£20.75
HY244	120	4	0.01%	< 0.006%	± 35	120 x 78 x 50	520	125,47
HY248	120	8	0.01%	< 0.006%	± 50	120 x 78 x 50	520	125,47
HY364	180	. 4	0.01%	< 0.006%	± 45		1030	£38.41
HY368	180	8	0.01%	< 0.006%	± 60		1030	£38,41

Protection: Full load line, Slew Rate: 15v/ys, Risetime: 5ys, S/N ratio: 100db, Frequency response (-3dB) 15Hz -50KHz, Input sensitivity: 500mV rms, Input Impedance:  $100K\Omega$ , Damping factor: 100Hz > 400.

Module Number	Module	Functions	Current Required	Price inc.
HY6	Mono pre amp	Mic/Mag. Cartridge/Tuner/Tape/ Aux + Vol/Bass/Treble	10mA	£7.60
HY66	Stereo pre amp	Mic/Mag. Cartridge/Tuner/Tape/ Aux + Vol/Bass/Treble/Balance	20mA	£14,32
HY73	Guitar pre amp	Two Guitar (Bass Lead) and Mic + separate Volume Bass Treble + Mix	20mA	£15.36
HY78	Stereo pre amp	As HY66 less tone controls	20mA	£14.20

Most pre-amp modules can be driven by the PSU driving the main power amp. A separate PSU 30 is available purely for pre amp modules if required for £5.47 (inc. VAT), Pre-amp and mixing modules in 18 different variations. Please send for details.

Mounting Boards

For ease of construction we recommend the 86 for modules HY6-HY13 £1.05 (inc. VAT) and the 866 for modules HY66-HY78 £1.29 (inc. VAT).

Model Number	For Use With	Price inc. VAT	Model Number	For Use With	Price inc.
PSU 21X	1 or 2 HY30	£11.93	PSU 52X	2 x HY124	£17,07
PSU 41X	1 or 2 HY60, 1 x HY6060, 1 x HY124	£13.83	PSU 53X	2 x MOS128	£17.86
PSU 42X	1 x HY128	£15.90	PSU 54X	1 x HY248	£17,86
PSU 43X	1 x MOS128	£16.70	PSU 55X	1 x MOS248	£19.52
PSU 51X	2 x HY128, 1 x HY244	£17.07	PSU 71X	2 x HY244	£21,75

#### MOSFET MODULES

Module Number	Output Power Watts rms	Load Impedance		RTION I.M.D. 60Hz/ 7KHz 4:1	Supply Voltage Typ	Size mm	WT gms	Price inc. VAT
MOS 128	60	4-8	<0.005%	<0.006%	± 45	120 x 78 x 40		£30.41
MOS 248	120	4-8	<0.005%	<0.006%	± 55	120 x 78 x 80		£39.86
MOS 364	180	4	<0.005%	<0.006%	± 55	120 x 78 x 100		£45.54

Protection: Able to cope with complex loads without the need for very special protection circuitry (fuses will suffice). Slew rate: 20v/µs, Rise time: 3µs, S/N ratio: 100db Frequency response (-30B1: 15Hz - 100KHz, Input sensitivity: 50QmV rms Input impedance:  $100K.\Omega$ . Damping factor: 100Hz > 400,

#### 'NEW to ILP' In Car Entertainments

Mono Power Booster Amplifier to increase the output of your existing car radio

or cassette player to a nominal 15 watts rms

Very easy to use. Robust construction.

£9.14 (inc. VAT)

Mounts anywhere in car. Automatic switch on.

Output power maximum 22w peak into  $4\Omega$ . Frequency response (-3dB) 15Hz to 30KHz, T.H.D. 0.1% at 10w 1KHz S/N ratio (10N AUDIO) 80dB, Load Impedance  $3\Omega$ . Input Sensitivity and impedance (selectable) 700mV rms into 15K $\Omega$  3V rms into  $8\Omega$ .

Size 95 x 48 x 50mm, Weight 256 gms.

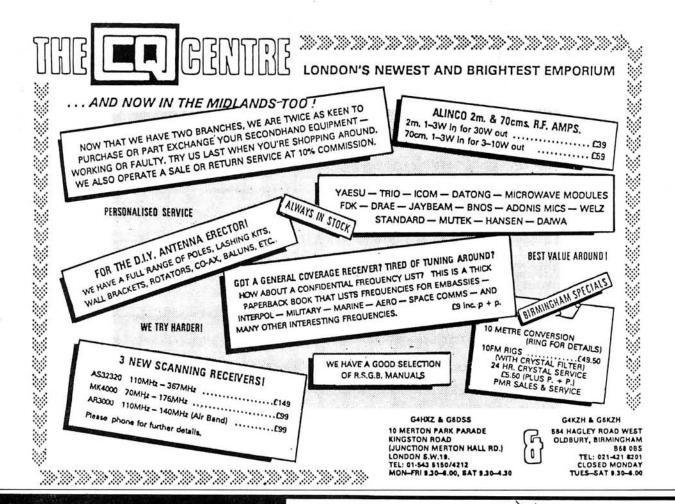
Stereo version of C15.

Size 95 x 40 x 80. Weight 410 gms,

£17.19 (inc. VAT)

Model Number	For Use With	Price inc.	
PSU 72X	2 x HY248	122,54	
PSU 73X	1 x HY364	122,54	
PSU 74X	1 x HY368	£24,20	
PSU 75X	2 x MOS248, 1 x MOS368	124,20	

X in part no. indicates primary voltage, Please insert "O" in place of X for 110V, "1" in place of X for 220V, and "2" in place of X for 240V.



STEEL DISHED

OUTER INSULATION

SECONDARY WINDING —

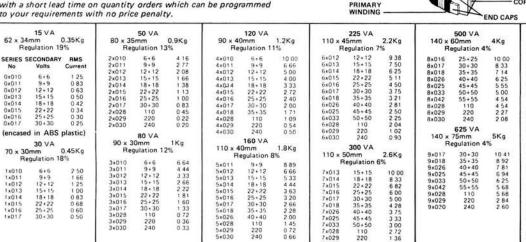
INSULATION

9x028

9×029

The toroidal transformer is now accepted as the standard in industry, overtaking the obsolete laminated type. Industry has been quick to recognise the advantages toroidals offer in size, weight, lower radiated field and, thanks to I.L.P., PRICE.

Our large standard range is complemented by our SPECIAL DESIGN section which can offer a prototype service within 7 DAYS together with a short lead time on quantity orders which can be programmed to your requirements with no price penalty.



Price	s includ	ling P&P and	VAT		
VA	Size	£	VA	Size	£
15	0	6.79	160	5	11,67
30	1	7.58	225	6	13.64
50	2	8.60	300	7	14.87
80	3	9.64	500	8	19.30
120	4	10.51	625	9	22.62

1x013

1x014 1x015 1x016 1x017

For 110V primary insert "O" in place of "X" in type number. For 220V primary (Europe) insert "1" in place of "X" in type number. For 240V primary (UK) insert "2" in place of "X" in type number. IMPORTANT: Regulation - All voltages quoted are FULL LOAD. Please add regulation figure to secondary voltage to obtain off load voltage.

Mail Order — Please make your crossed cheques or postal orders payable to ILP Electronics Ltd.

- We will open your credit account immediately upon receipt of your first





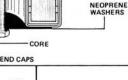
7×026

7x025 7x025 7x028 7x028 7x029 7x030

45+45 50+50 110 220 240

3 00 2 72





Why a Toroid?

Smaller size & weight to meet modern 'slimline' requirements.

Low electrically induced noise demanded by compact equipment.

High efficiency enabling conservative rating whilst maintaining size advantages.

Lower operating temperature.

Why ILP?

Ex-stock delivery for small quantities.

Gold service available. 21 days manufacture for urgent deliveries.

5 year no quibble quarantee. Realistic delivery for volume

orders.

No price penalty for call off

ECTRONICS LTD



# 2/2/1

### It's Western for YAESU and KENWOOD

Since we first introduced the "Yaesu Musen" brand name to the UK market in 1970 and more recently the "Kenwood" name for Amateur Radio equipment, you can buy with confidence where experience counts. We maintain links with the factories for spares though we maintain stocks also. We also have extensively equipped service facilities with extensive (and expensive!) test equipment. It's gratifying to hear that more and more discerning prospective customers object to the "knocking and false rumours" put around by our competitors. Thank you Mr A. in Kent for your order for Kenwood TS-530S a few minutes ago. Remember, Kenwood is THE brand name throughout the world. It's only for UK that Trio is used. At 'WESTERN' we are not part of any illegal price ring and we are pleased to supply KENWOOD brand equipment known and recognised throughout the world.

### **Western** – FOR VALUE FOR MONEY WITH

FT-101ZD £569

THIS MONTH'S SPECIAL CHOICE . . . YAESU PRICES (carr. paid)

#### **YAESU FT-101Z £499**

- Digital frequency readout on 'D' model QRM-beating Variable IF Bandwidth High performance RF processor Rugged 6146B PAs with RF negative feedback Full band coverage 160-10 metres Compatible with all '901 accessories

#### VUETIME EQUIDMENT

	OHF EUUI		
1234	FT-290R	2m all mode transceiver, portable	245.00
1242	FT-720RV	2m FM mobile transciever, 10W	189.00
1241	FT-720RU	70cm FM mobile transceiver, 10W	219.00
1263	FT-230R	2m FM mobile transceiver, 25W	230.00
1210	MMB-11	Mobile Mount for FT-290R	21.50
1202	CSC-1A	Carrying Case for FT-290R	3.25
1220	FP-80A	AC PSU, 4.5Amps	53.00
1595	C NICADS	Set of 8 Nicads for FT-290R	21.00
1205	FP-4	AC PSU, 4Amps	42.00
1211	NC-11C	Charger for FT-290R	8.00
1200	NC-1	Desk Charger for FT-202R	19.00
1201	PA-1	12V adapter for FT-202R	19.00
1258	NC-7	Base charger for FT-208/708R	26.00
1253	NC-8	Deluxe fast charger for FT-208/708R	42.00
1260	FBA-2	Battery sleeve for NC-7, NC-8	3.00
1262	NC-9	Compact trickle charger	8.00
10000	FT-208R	VHF Handie FM Transceiver	189.00
	FT-708R	UHF Handie FM Transceiver	199.00
	FT-726R	VHF/UHF multiband transceiver (2m installed)	
	FT-730B	70cm 10W FM SSB Transceiver	
	FT-790R	70cm SSB/FM Transceiver	

#### KENWOOD PRICE LIST

1301	212-1	base stand/charger for TK-2400	43,00
1302	KB-1	Deluxe knob for TS-530/830 series	10.50
1307	PS-20	DC PSU for TR-9000	49.00
1308	PBK-24K	Spare battery pack for TR-2400	16.00
1309	MC-30S	Hand microphone, 500 ohm	13.00
1312	MC-50	Desk microphone, 500 ohm/50k	30.00
1313	MC-60	Desk scanning microphone, dual impedance	50.00
1317	MB-100	Mobile mount for TS-130S	18.00
1318	SP-100	Speaker for R-1000	26.00
1322	TS-130S	HF transceiver	
1323	DFC-230	Digital remote frequency controller	130.00
1324	TS-430S	HF transceiver with gen. cov. receiver	705.00
1328	R-600	Receiver	
1329	SP-930	External speaker	55.00
1330	TS-930S/ATU	HF transceiver with gen. cov. receiver & ATU	1263.00
1331	TS-930S	HF transceiver with gen. cov. receiver	
1332	R-1000	General coverage receiver, digital	
1333	DCK-1	DC operating kit for R-1000	8.26
1335	R-2000	New general coverage receiver	389.00
1337	TR-2400	2m FM hand portable transceiver	
1339	TR-9130	2m Multimode transceiver, 25W	
1341	TR-9500	70cm FM/SSB/CW mobile transceiver	
1343	TR-8400	70cm FM mobile transceiver, synthesised	
1344	DS-2	DC converter for TS-830S	42.00
1319	SP-430	Speaker for TS-430S	30.50
1320	AT-130	Aerial tuning unit 100W	91.00
1321	MB-430	Mobile mounting bracket for TS-430S	12.50
1325	AT-230	Aerial tuning unit, all band, matches TS-830S	135.00
1326	TS-530S	HF Transceiver 160-10m with new bands	515.00
1327	SP-230	External speaker unit	
1334	FM-430	FM option unit for TS-430S	33.75

#### from the KENWOOD STABLE FOR . . . the discerning DX-OPERATOR . . . or . . . DX-SWL ... the TS-930s, £1199 ... and ... R-1000 £279





Since, at 'WESTERN', we sell both Yaesu and Kenwood, we do not try to push a prospective purchaser into a particular brand of equipment . . . we have no "axe to grind" one way or the other.

Our M.D. (He's spoilt! He just takes home what he fancies for a trial evaluation!) thought he'd try the top of ranges FT-1 and TS-930S. He promptly brought the FT-1 back to the stock-room (Mr Hasegawa, please note!). Then he took the FT-102. He hitched the FT-102 and TS-930S up together but brought the FT-102 back. Said he'd got too old and lazy to bother with controls like PA Tune, PA Load, Pre-selection tuning, when the TS-930S does the same job with less knobs. He's grown to like the 930S so much he hasn't tried it against the Yaesu FT-980 - although no doubt it's only a matter of time (The FT-102 is back in the demonstration room!). The 'Noise Blanker' really cuts old "Woody Woodpecker" down to size! UA's will have to find something new to annoy a TS-930S owner.

How often have you found a rare DX-station only to discover he has a good pile-up too! With the '930' you just press "M In" and store his frequency in the memory and carry on tuning round or QSO elsewhere. Then to come back smack onto the rare DX you just select 'Memory' instead of the VFO, and up pops your DX station. Since there are 8 memory channels there are more than enough for anyone!

The R-1000 is an un-cluttered simple to use and excellent general coverage receiver. It brings the world to your fingertips in seconds. With its PLL synthesised receiver you get excellent stability and accuracy.

#### Features are:-

- Covers 200kHz to 30MHz continuously
- 30 1MHz bands
- Noise Blanker
- Terminal for external tape recorder

- Built-in 12hr, quartz digital clock with auto-timer facility to switch 'On' at pre-determined time
- 'S' meter with 'dimmer' control to panel lighting
- Built-in 4" speaker
- Built-in attenuator to prevent overloading
- Digital readout to 1kHz and analogue dial

# Electronics (UK) Ud



£75.89 £112.70 £164.45

SERIES

... the DX-26Q ... 6-BAND QUAD

its a formidable force on the band!

5.9 WA70PZ OREGON 5.9 VP8AEN. ANTARTICA 5.9+20dB, CX8CB 5&7. 5WIDZ

5H3JR "Strong Signal" G4HRN/W5 "Very outstanding signal" W4US/HR1. "Wow Man! are you really in England? VK81F "Thought you were local"

The above are a few of the reports and comments received over the course of a few hours operating. They (or the antennal) speak for themselves. When you uprade your antenna system to a quad, you'll only have one regret ... and that's not having done it sooner! one regret . . . and that's n Send SAE for specification.

DX-24Q

2 Elements

DX-26Q 2 Elements

2,10,15,20m DX-34 4-element 2KW 10-15-20m

£199.99 £234.59 £82.79 £82.22

2,10,12,15,16 & 20m

£224.25 £106.95

DX-6V Vertical 10-80m DX-103 3-element, 10m DX-51, Dipole Rotary for 14, 18, 21, 24 and 4 4 4 4 4

£90.85

DX-105 5-element, 10m TD1/10/80 Trapped dipole, 10, 40, 80m TD1/15/80 Trapped dipole, 15, 20, 40, 80m £52.90

ROTATORS . . . we only stock the best . . . buy RELIABILITY . . . buy EMOTO



Prices (Inc. Carr. and VAT)

DX-31 Dipole, 2KW, 10-15-20m, Rotary DX-32 2 element, 2KW, 10-15-20m DX-33 3-element, 2KW, 10-15-20m

# **EMOTO**



... WE ARE THE SOLE U.K. DISTRIBUTORS!

Models 103SAX and 502SAX (illustrated) now have 360° circular dial presentation.

EMOTO 103SAX For light HF and large VHF arrays

EMOTO 502SAX For heavier HF beams plus VHF/UHF

E171.3

EMOTO 1102MXX The really big one for large HF monobanders

EMOTO 1102MXX As 1102MXX but greater turning power

EMOTO 1103MSAX Circular dial

EMOTO 1103MSAX Circular dial

EMOSTO 1103MSAX Circular dial

EMOSTO 1103MSAX Circular dial

E303.6

EMOTO 1103MSAX Circular dial

E303.6

EMOTO 1103MSAX Circular dial

E303.6

EMOTO 1103MSAX Circular dial £123.05 £171.35 £240.35 £303.60 £309.35 £17.25 MB-300 Rotary bearing 450 Flexible mount for '103' 451 Felxible mount for 1102/3 F6 32

T

公 公 公 公

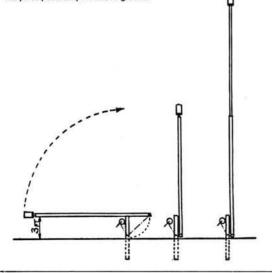
☆ ☆ ☆

VHF ROTATOR only £39.95 ask for Cat. No. 1145

HF ROTATOR only £86.25 ask for Cat. No. 1144

The 30ft ULTIMAST

A new mast for the budget-conscious amateur. Constructed in two sections, the lower being a square section tube and the upper a 3" dia. round tube, the ULTIMAST telescopes up to 30ft and down to 15ft. The tilt-over allows easy antenna access with the pivot point only 3ft above ground.



#### ANOTHER WESTERN WINNER!

#### We designed our ULTI-MAST for PEOPLE WITH 2 HANDS!

Seems our competitors got it wrong! They need 3 hands according to the review in 'Practical Wireless" of March, 1983.

REMEMBER . . . the ULTI-MAST was so called because it is the

#### ULTI-MATE IN DESIGN

Our structural engineering department came up with the maximum of strength for the minimum of cost. It's impossible to get MORE strength for LESS cost...so beware of cheap copies . . . they may not have the correct material.

> Slim, unobtrusive For VHF and HF antennas Simple ground fixing

One-winch operation Telescopic and Tilt-over Self-supporting

THIS IS THE TELESCOPIC YOU CAN AFFORD!

Ultimast, UM-1 Reducer head, UHD-1 (reduces to 2" dia stub) ......£16.10 Rotor head, UHD-2 (takes up to Emoto 103SAX)....£35.65 PRICES INCLUDE DELIVERY AND VAT AT 15%

ACCESS

BARCLAYCARD

DINERS CLUB

• H.P. ARRANGED

PART EXCHANGE

Western Electronics (UK) ltd OPEN HOURS: 09.00-12.00; 13.00-17.00 Mon/Fri; SATURDAYS 09.00-12.00

FAIRFIELD ESTATE, LOUTH, LINCS LN11 0JH Tel: Louth (0507) 604955. Telex: 56121 WEST G

Goods supplied by return of post.

Agent:--Northern Ireland Tom Greer GI4TGR Norma Greer GI4TBP Tel: Drumbo 645



# THE LEICESTER AMATEUR RADIO SHOW

WILL BE HELD THIS YEAR AT THE GRANBY HALLS LEICESTER

ON FRIDAY & SATURDAY OCTOBER 28th & 29th, 1983

10.00am-6.00pm

**ENQUIRIES TO FRANK G4PDZ LEIC 553293** 



# The Squeeze Is On

EVENTS IN THE UK, and more recently in Belgium where the Administration is seeking to limit quite severely the access to Amateur Bands at u.h.f. and above, give considerable cause for unease. The Merriman Report, discussed elsewhere in this issue, was produced solely as a means of generating recommendations on how the very rapid growth in demand for radio communications (especially in the Mobile Service) and broadcasting channels is to be met. It concludes that the Mobile Service will reach saturation within about six years "unless significant use can be made of other bands and/or new technology". Already, Bands I and III have been earmarked for use mainly by Mobile Services when the existing TV transmitters are closed down in 1984, and the 431–432MHz segment of the 70cm Amateur Band has been given to the Mobile Service in the London area.

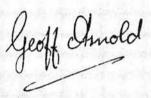
This pressure on the spectrum **is** going to affect Radio Amateurs in the future, as well as other radio users; of that there is no question. One cannot help wondering whether the revised Schedule of allocations to UK Amateurs which was published in February 1982 and the more recent revisions to the Belgian Amateur allocations were a "try-on", just to see what reaction it would provoke from Radio Amateurs and their national society. Perhaps I have a nasty suspicious mind, but there have been occasions when I've had similar thoughts in other fields—the big petrol-coupon book scandal a few years back for example. Was the intention to introduce rationing at the time, or was it a prudent step

in preparation for the worse that might be to come? Or was it just a scare-story dreamed up by some person or persons unknown?

In another area of interest to the radio enthusiast lies the question of the legality of listening in the UK to transmissions from stations other than the permitted "authorised broadcasting stations and licensed Amateur Stations", as laid down in the Wireless Telegraphy Acts. As I've said in the past, this prohibition strikes me as a bad law, simply because it is unenforceable, except in a police state. Far better to acknowledge that there are millions of radio receivers in use capable of receiving other sorts of transmission (on Band II v.h.f. to name but one example), and make it an offence instead for a listener to make use of any information he might gain by listening to a station in another category.

Now, I understand that a number of countries, in Europe and elsewhere, are proposing to ban scanning receivers totally, or even to make "general coverage" receivers illegal. Under new legislation, short-wave broadcast receivers would have to tune across the broadcast bands only. I don't see how they will enforce it.

I get the feeling that this could all be the thin end of a rather nasty wedge.





# Services

#### QUERIES

While we will always try to assist readers in difficulties with a *Practical Wireless* project, we cannot offer advice on modifications to our designs, nor on commercial radio, TV or electronic equipment. Please address your letters to the Editor, "Practical Wireless", Westover House, West Quay Road, Poole, Dorset BH15 1JG, giving a clear description of the problem and enclosing a stamped self-addressed envelope. Only one project per letter please.

Components for our projects are usually available from advertisers. For more difficult items, a source will be suggested in the "Buying Guide" box included in each constructional article.

#### PROJECT COST

The approximate cost quoted in each constructional article includes the box or case used for the prototype. For some projects the type of case may be critical; if so this will be mentioned in the Buying Guide.

#### INSURANCE

Turn to the following page for details of the PW Radio Users Insurance Scheme, exclusive to our readers.

#### CONSTRUCTION RATING

Each constructional project will in future be given a rating, to guide readers as to its complexity:

#### Beginner

A project that can be tackled by a beginner who is able to identify components and handle a soldering iron fairly competently. Generally this category will be used for simple projects, but sometimes for more complicated ones of wide appeal. In this case, construction and wiring will be dealt with in some detail.

#### Intermediate

A project likely to appeal to a wide range of constructors, and requiring only basic test equipment to complete any tests and adjustments. A fair degree of experience in building electronic or radio projects is assumed.

#### Advanced

A project likely to appeal to an experienced constructor, and often requiring access to workshop facilities and test equipment for construction, testing and alignment. Constructional information will generally be limited to the more critical aspects of the project. Definitely not recommended for a beginner to tackle on his own.

#### SUBSCRIPTIONS

Subscriptions are available at £13 per annum to UK addresses and £14 overseas, from "Practical Wireless" Subscription Department, Room 2816, King's Reach Tower, Stamford Street, London SE1 9LS. Airmail rates for overseas subscriptions can be quoted on request.

#### **BACK NUMBERS AND BINDERS**

Limited stocks of some recent issues of PW are available at £1 each, including post and packing to addresses at home and overseas.

Binders are available (Price £5.50 to UK addresses, £5.75 overseas, including post and packing) each accommodating one volume of *PW*. Please state the year and volume number for which the binder is required.

Send your orders to Post Sales Department, IPC Magazines Ltd., Lavington House, 25 Lavington Street, London SE1 OPF. All prices include VAT where appropriate.

Please make cheques, postal orders, etc., payable to IPC Magazines Limited.

# RADIO USERS INSURANCE SCHEME



Practical Wireless Radio Users Insurance Scheme was devised by Registered Insurance Brokers B. A. LAYMOND & PARTNERS LIMITED following consultation with PRACTICAL WIRELESS to formulate an exclusive scheme designed to meet the needs and requirements of: Amateur Radio Enthusiasts ● CB Radio Users ● Taxi Companies and Fleet Users with Radio Telephones. A copy of the Policy can be inspected at the offices of B. A. Laymond & Partners Ltd., or of Practical Wireless in Poole.

Cover (as defined in policy) ● Index Linked Cover to combat inflation ● Includes Personal Liability All Risks Cover ● "New Lamps for Old" cover against damages payments of up to £500000 to members of the public • Licence protection—covers legal costs arising from any breach of your licence conditions • Equipment covered anywhere in the UK, Channel Islands and Isle of Man, but not Northern Ireland and Eire • Fixed Antennas (Aerials) covered ● Frequency, Power and SWR Meters and similar radio-related test equipment covered ● 30 days cover on Western Europe included Free of Charge • Absolute Security as this scheme is underwritten by a leading member of the British Insurance Association on the London Insurance Market • Practical Wireless radio receiver and transmitter projects covered (when stated in feature) . Available to Clubs and

Organisations† • Available to Companies† tWrite directly to B. A. LAYMOND & PARTNERS LTD, for a special application form and full details enclosing the coupon below.

B. A. Laymond & Partners Ltd., Practical Wireless and the Underwriters wish to make it clear that it is an offence to instal or use a radio transmitter in the UK except under the authority of a licence granted by the Secretary of State and it is not their intention to provide cover for or to encourage or condone the illegal use of CB and/or other communications equipment.

Cover for property contained in vehicles is subject to a Limit of Liability of £250, increased to £750 where the vehicle is protected by a reputable audible alarm, correctly set and operational.

When the vehicle is unattended, mobile equipment secured so that tools or a key are required to remove it must be disguised or concealed from view. Portable and mobile equipment not so secured must be removed and placed in a locked boot or otherwise concealed from view, or removed from the vehicle entirely. Equipment not in a secure building or vehicle must not be left unattended.

Sum to Insure	£1000	£3000	£5000
Annual Premium	£20	£35	£45

The premium is charged on sums insured in pre-selected bands. Thus equipment totalling £3750 would be in the band up to £5000, and the premium would be £45. Quotations for larger sums available on application.

Type of Loss		Excess
From saloon cars and hatchbacks with fully concealed luggage compartments  From estate cars, vans and hatchbacks without concealed luggage compartments		15% of claim (minimum £25)
		25% of claim (minimum £25
All others:	Sums insured up to £3000 Sums insured up to £5000	£25 £50

# How To Insure

_					O USERS INSURANCE SCHEM		
Vam	e ir	n full (State Mr, Mrs	, Miss or Title	)			
Add	res	SS	V				
						Post Code	
Осс	up	ation		Age	Phone No. (Home)	(Work)	
I/We	e h	ereby apply to insure	e the equipme	ent detailed bel	ow		
SE		Manufacturer's Name	Model	Serial No.		quipment to be insured n; Mobile; CB; etc.	VALUE £
	1						
35	2					ŧ	
	3	Antennas (Aerials),	, s.w.r. meters	, etc.			
	Please continue list of equipment on a separate sheet if necessary  TOTAL SUM TO INS						

that the contract will be on the Underwriters normal terms and conditions for All Risks and Legal Costs/Expenses cover unless otherwise agreed. 4. I/We have not\* sustained any loss or damage to any radio communications equipment or been involved in litigation relating to use of radio equipment during the past three years, whether insured or not. 5. All the above statements made in connection with this proposal are true and no material information has been withheld. 6. I/We understand no liability shall attach until this proposal shall have been accepted by Laymond's and the premium paid in full and a Certificate issued.

\* If you have, please give details on a separate sheet.

Signed

Rush us details of PW Club Insurance □ PW Company Insurance

DELAY IN ARRANGING COVER COULD COST YOU A GREAT DEAL OF MONEY. COMPLETE THIS APPLICATION AND POST WITH YOUR PREMIUM MADE PAYABLE TO "LAYMOND'S" NOW. ADDRESS TO: PRACTICAL WIRELESS (INSURANCE ), B. A. LAYMOND TELEPHONE: 01-452 6611. & PARTNERS LTD., 562 NORTH CIRCULAR ROAD, LONDON NW2 7QZ.

# A DIRECTIONAL RESPONSE INDICATOR

Murray Edington G8XCN

The directional response indicator (d.r.i.) design presented in this article, in conjunction with any d.c. coupled 'scope, will produce a polar pattern from any periodically varying d.c. voltage applied to its input.

To test r.f. antennas, the d.r.i. must be used in conjunction with the antenna mounted on a stand and rotating at the same rate as the time-base of the d.r.i., i.e. once a second. A transmitter positioned about 2.5m away provides a signal directed at the antenna. The r.f. output from the antenna is rectified and the resulting d.c. voltage is picked off the rotating mount by piano-wire brushes, tipped with copper pads. These make contact with two copper slip-rings etched on a circular p.c.b. mounted on the rotator spindle. Any noise generated at the brushes is considerably reduced by putting a 0.1μF capacitor across the brushes, while screening the motor reduces r.f.i. picked up by the antenna.

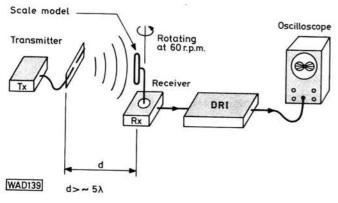


Fig. 1: The basic test set-up required to evaluate receiving transducers e.g. scale model antennas, directional microphones or photocells. The motor driving the model antenna rotates at the same rate as the d.r.i. scan. A full display will be provided on a high persistence or storage type oscilloscope

Thus a d.c. voltage proportional to the signal strength is fed to the d.r.i., where it may be amplified or attenuated as necessary. The d.r.i. may be adjusted to accept inputs between 50V and 100mV or less.

The rotator motor does not need to be connected to the d.r.i. at all. If a 60 r.p.m. mains synchronous motor is used, little adjustment is necessary once set up, since the d.r.i. timebase is very stable. If thought necessary, an additional toothed slip-ring could be fixed to the rotator and the signal derived from this could be used to synchronise it to the d.r.i. using the phase-locked-loop principle.

The overall arrangement of the antenna test rig is very similar to that used by F. C. Judd G2BCX. For further details of this set-up readers are recommended to read Aerial Design Using Scale Models and Aerial Performance Test Set contained within the PW publication Out of Thin Air.

Practical Wireless, November 1983

#### The Op. Amps

The prototype used TL084 quad f.e.t.-input op. amps, although the circuit would work reasonably well with 741s. The main difference is that the slew rate of the 741 is not as high, resulting in reduced accuracy and spurious spikes originating from the comparators. This leads to a messy-looking display. When correctly set up, the device will give an accuracy of better than a few per cent. If a logarithmic response is required, IC4(d) will have to be changed.

#### **Circuit Description**

Integrated circuits IC2(a) and IC2(c) form two integrators and together with the series inverter stage IC2(d) provide a resonant circuit set to 1Hz by R9 and triggered by S1. The output sine wave is stabilised by providing positive feedback via IC2(b) which has a gain of approximately 1/200. The 90 degrees mutually out-of-phase X and Y components are fed to integrators IC1(a) and (b) which are reset at 360Hz by reset pulses, generated by IC1(c) and shaped by IC1(d), applied to c.m.o.s. analogue switches—IC3(a) and (b).

The square wave output obtained from IC1(c) is adjusted to 360Hz by R2 and differentiated by R5 and C2 to provide a triangular wave input to IC1(d). This input is compared by IC1(d) with a voltage selected from potentiometer R6, allowing the duty cycle of the 360Hz square wave to be altered independently of frequency. Initially the duty cycle (high:low) should be set to approximately 1:4.

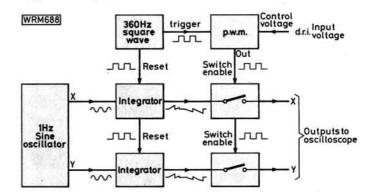
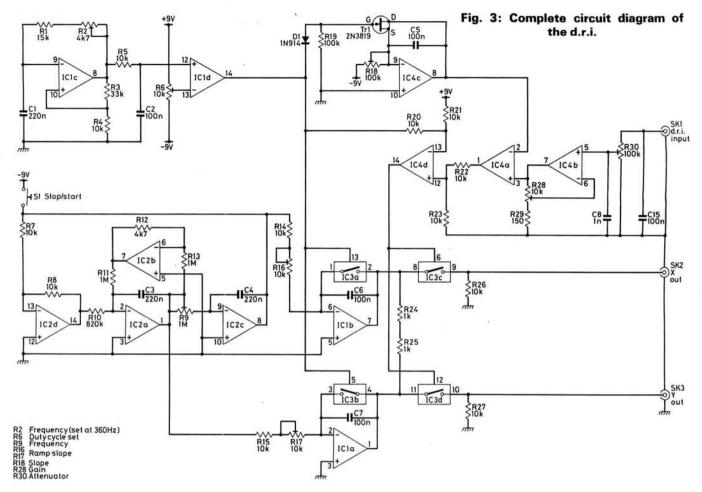
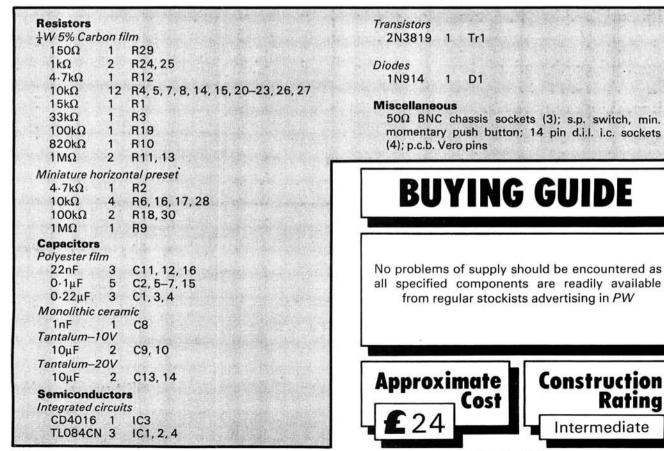


Fig. 2: Block diagram showing the operation of the d.r.i. circuit

Variable resistors R16 and R17 are adjusted to give maximum amplitude of the sinusoidally varying amplitude ramps without positive or negative saturation. The switched outputs of IC1(a) and (b), whose peak values vary sinusoidally, are fed via sockets SK2 and SK3 to the X and Y plates of an oscilloscope to produce the familiar



#### \* components



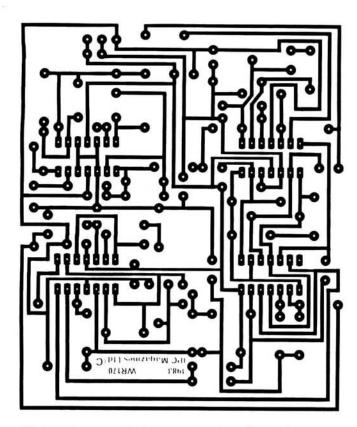


Fig. 4: Component placement and p.c.b. track pattern of the d.r.i. shown full size. The waveform drawings shown opposite relate to the indicated points on the circuit diagram, Fig. 3

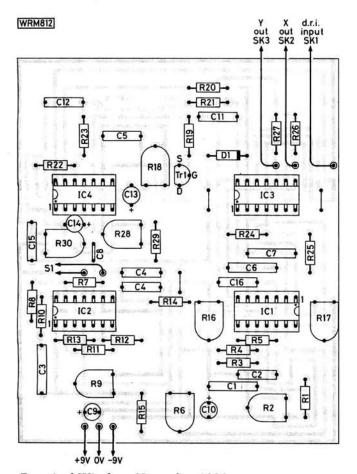


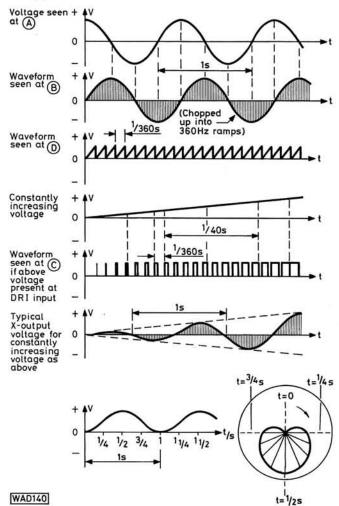
Fig. 5: Supply rail and de-coupling arrangements. Note that pin 7 of IC3 is not connected

circular polar pattern which is continuously traced out in one degree increments. If the resulting pattern has a "hole" in the centre then the length of the reset pulses must be increased by adjustment of R6 until IC1(a) and (b) are completely reset during the reset period and the above procedure repeated.

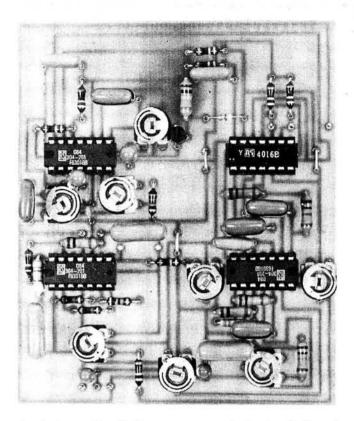
#### Output Modulator

The remaining parts of the circuit are designed to modulate the radial length of the circular pattern so that it is directly proportional to the d.r.i. input voltage obtained from the test signal source.

Variable resistor R18 is adjusted so that IC4(c) produces a ramp output which is of maximum possible amplitude without reaching saturation. The integrated constant voltage obtained from IC4(c) is reset by Tr1, D1 and R19 which are in turn controlled by reset pulses from IC1(d).



Practical Wireless, November 1983



A photograph of the prototype d.r.i. circuit board which may be compared with Fig. 4

Integrated circuit IC4(a) compares the ramp input to that of the input voltage which has been amplified/attenuated by IC4(b) and R30. The duty cycle of the output of IC4(a) varies with the input voltage. A further stage formed by IC4(d) prevents these pulses from going positive while the reset pulses are also positive.

The resulting signal is a series of square wave pulses synchronised with the ramps which become positive when the ramps from the trace generators have just been reset and which become negative after a period which is directly proportional to the d.r.i. input voltage. This ensures that the fraction of each ramp entering the c.m.o.s. output switches IC3(c) and (d), which is allowed through to the output, is directly proportional to the d.r.i. input voltage.

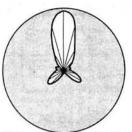
#### PCB and Construction

Details of the track pattern for the single-sided p.c.b. used for the prototype d.r.i. circuit is given in Fig. 4. The resistors used were CR25 type, since these are small and allow close packing of the components. All the capacitors other than the tantalum supply decoupling ones were polyester C280 types while the  $0\cdot1\mu F$  input capacitor was a plate ceramic, although none of these component types are very critical.

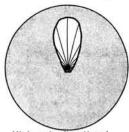
Please note that the d.r.i. design is the subject of patent application No. 8020180.

#### Other Applications

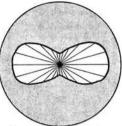
The d.r.i. may be used to replace the conventional rotary chart recorder as used to characterise directional antennas, microphones etc. by manufacturers. The



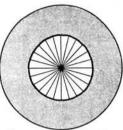
High-gain directional antenna with unsuitable side-lobes



High gain directional two-element beam



Response of typical dipole



True omni-directional response

Drawings that show some typical response characteristics for the d.r.i.

WRM689

oscilloscope may be used to replace linear chart recorders and could also be adapted to provide a cheap radar-type monitor by providing a means of modulating the intensity of the trace. An acoustical "radar" system could easily be designed around the unit.

# S.W.C. HAS MADE IT A TRIO YAESU – ICOM – KENWOO

All under one roof and only 7 miles from the Severn Bridge
Come and compare:- judge for yourself, where else can you see s
models?

TW400A £435.00


All stock of Kenwood should be in our showroom by the time this appears.

All goods normally subject to availability.

Price correct at going to press.

REMEMBER IT'S CHEAPER WHEN YOU USE YOUR S W C CLUB

SWC CLUB MEMBERS
Don't forget to phone your card numbers
For a FREE CHRISTMAS GIFT



**South Wales Communications D** ICOM

**2** 02915-552



At S.W.C. you will find an extensive range of amateur radio equipment. Our informal showroom provides a relaxing atmosphere to view and compare equipment. Our friendly and experienced licensed staff are on hand to advise you and of one thing you can be sure S.W.C. are fully AUTHORISED DEALERS with full factory and importer Don't forget S.W.C. club members discount! GW4 SWC CLUB

YAESU		SWC CLUB			
<u> </u>	Price	Deposit	Monthly		
FT one	£1395.00	£139.00	£58.00		
FT 980	£1150.00	£115.00	£44.00		
FT 102	£685.00	£68.00	£26.00		
FT 101Z	£559.00	£56.00	£21.00		
FT 707	£499.00	£50.00	£19.00		
FT 77 NEW	£459.00	£46.00	£18.00		
FL 2100Z	£475.00	£48.00	£18.00		
FT 726R NEW	£675.00	£67.00	£26.00		
FT 208R	£199.00	£20.00	£8.00		
FT 708R	£229.00	£25.00	£9.00		
FT 290R	£249.00	£25.00	£10.00		
FT 790R	£299.00	£30.00	£12.00		
FT 230R	£239.00	£24.00	£9.00		
FRG 7700	£335.00	£35.00	£13.00		
FRG 7700M	£399.00	£40.00	£14.00		
REMEMBER NO	DEPOSIT RE	QUIRED FO	OR S.W.C.		
CARD HOLDER'S					
50% down and 1 cash price. A.P.R.	2/ment's to				

ICOM		SWC	CLUB
IC720A	£949.00	£95.00	£36.00
IC740	£769.00	£77.00	£29.00
IC730	£695.00	£70.00	£27.00
IC271E 25W	£579.00	£58.00	£22.00
IC251	£479.00	£47.00	£19.00
IC290E	£379.00	£38.00	£15.00
IC290H	£433.00	£44.00	£18.00
IC2E	£179.00	£18.00	£8.00
IC4E	£199.00	£20.00	£8.50
ICAT500	£349.00	£35.00	£14.00
ICAT100	£249.00	£25.00	£10.00
R70	£549.00	£55.00	£21.00
S.W.C. Club Me	embers must de	duct 6% off	list price.

#### **ACCESSORIES**

any

vert

RD!

\*

Full range of YAESU + ICOM accessories available

#### S.W.C. CLUB MEMBERS

S.W.C. club members don't forget your card number is all that's required for goods to be despatched no forms, no posting cheques, and most of all no fuss. S.W.C. club members deduct 6% from list prices. Watch out for our special S.W.C. "Club Corner" for club members special offers

#### \*\* \* \* \* \* \* \* \* \* \* \* \* \* \* \* SPECIAL OFFER CORNER

SWC helping where it hurts again! We have reduced the price of Yaesu's finest.

S.W.C. price just £1,250.00 c/w F.M.



#### SWC CLUB MEMBERS £1,185.00 c/w F.M.

But hurry only 3 available at this price, new but slight blemish. Some other models

\*\*\*\*\*

All goods normally despatched within 3 days subject to availability.
Price correct at going to print.



#### MICRODOT II

Call in and see the MICRODOT II at our showroom. It has everything you require for C.W. to SLOW SCAN T.V. — what more can you ask for even the price is right, so contact us for details.

For a limited period only we have reduced the price of a FT102 from £837,00 to

£685.00 inc.



#### DON'T FORGET ITS CHEAPER IF YOU'RE A CLUB MEMBER.

Learning Morse? Here's the answer: Facilities include repeat last letter. continuous morse, group of five random letters, speed & space control, practice oscillator, built-in P.S.U.

£48.90 incl. VAT & p&p



#### WAVEMETER

Meet your license require-ment with a DRAE wave meter designed to meet home office requirements for V.H.F. List price £27.50 inc. VAT

10 memory's LCD display dual VFO's U/D from mic NICAD 2.0 A/hr "C" £2.70 inc SLOW CHARGER (220ma) £8.80 inc SOFT CASE £3.45 inc. RUBBER DUCK ANTENNA £5.50 inc.



£249.00 inc.



NEW IC290H 25 WATTS RF OUTPUT On SSB CW and FM, standard and non-standard repeater shifts 5 memories and P/ch two VFO's 25Khz & 1Khz on FM 1Khz & 100hz on SSB. £439.00 inc.



15 Khz to 30Mhz inc FM SSB (LSB/USB) CW AM 1Khz digital, plus analogue display c/w clock. FRG7700 FRT7700

£42.55 inc

# £38.70 inc

FRA7700

#### SWC CLUB **OSCAR**

70cm i co/lin 6.8db base	£29.90	£2.20 p&p
70cm + 2mtr co/lin 5.7 2.7db	£29.90	£2.20 p&p
70cm 3 × 1 6.8db mobile	£16.85	£1.80 p&p
70cm + 2mtr co/lin mobile	£16.40	£1.80 p&p
2mtr 3 × 1 co/lin base 8db	£39.50	£3.00 p&p
2mtr co/lin base 6.5db	£27.60	£2.20 p&p
2mtr & f/over mobile	£13.80	£1.80 p&p
2mtr & f/over ball joint	£13.80	£1.80 p&p
10mtr fold over 1 wave	£13.80	£1.80 p&p
15mtr fold over 1 wave	£14.55	£1.80 p&p
20mtr fold over 1 wave	£17.65	£1.80 p&p
Gutter mount with keymobile	£4.60	£0.80 p&p
Boot lip base mount mobile	£8.45	£0.95 p&p
Cable ass c/w PL259 mobile	£5.00	£0.80 p&p
Mag mount c/w cable mobile	£9.95	£1.20 p&p

#### **SWC CLUB AZTEC ANTENNA**

ī	DO IT YOURSELF KITS		
	2mtr å c/lin 6/5db base	£14.99	£2.20 p&p
	2mtr HB9CV not kit base	£6.90	£1.80 p&p
	2mtr 5 ele yagi	£5.99	£2.20 p&p
	2mtr 8 ele yagi	£9.20	£2.20 p&p
	2mtr 10 ele yagi	£17.50	£3.20 p&p
	2mtr crossed 5 ele yagi	£11.50	£2.80 p&p
	2mtr crossed 8 ele hagi	£19.95	£3.20 p&p
	2mtr crossed 10 ele yagi	£22.50	£3.50 p&p
	70HB9CV	£5.00	inc. p&p
	2mtr (Slim Jim)	£4.00	£1.20 p&p
	2mtr 4 ele Quad	£14.90	£3.80 p&p
	2mtr 6 ele Quad	£16.95	£4.60 p&p
	2mtr 8 ele Quad	£19.95	£4.80 p&p
	2mtr 10 ele Quad	£27.95	£5.20 p&p
	PORTA mast with guys 11'6"×1"	£7.90	£1.80 p&p
	PORTA mast with guys 17'6"×13'		£2.80 p&p
	PORTA mast with guys 23'3" x 2"		£3.60 p&p
	PORTA mast with guys 27'5" x 2"		£4.25 p&p

#### PAN ANTENNA PRODUCTS

Glass Fibre Tube and Rod suitable Brew Antenna's Quad's, Yagi's, etc. Post Max Post Max 1.5 mtr's £0.12 p&p £0.15 p&p £0.19 p&p £0.23 p&p £0.30 p&p O/DIA I/DIA 6.35mm Tube 3.5mm 9.5mm Tube 6.35mm 16.2mm Tube 12.2mm P/per mtr £0.56 £0.71 19.0mm Tube 12.7mm £1.99 25.4mm Tubew 19.4mm £3.16 Minimum postal charge £2.20

 
 Larger quantities are only in 5 mtr lengths.

 Quant
 Deduct
 Carriage

 20mtr
 10%
 £5.00

 25mtr
 12.5%
 £5.00
 17.5% £6.50 20%

When these larger quantities are ordered please allow 14 days for delivery. Other sections available are angle, bar, channel, half-round. PAN SPIDERS

Pan spiders are used to mount fibre spreaders to your boom up to 2" diameter, the 8 pole is angled to allow construction of a tri-band antenna, for two elements no boom is required, further elements may be added with the 4 pole spider.

PS4 4 pole Spider

£8.80
£2.20 p&p

De added with the 4 pole spider. F8.80 £2.20 p&p F3.80 pole Spider £16.60 £3.20 p&p £3.20 p&p

### S.W.C. CLUB MEMBERS CORNER \* Cash SWC Club \*

Price \* Price FT720RV 10 watts (VHF) £185.00 FT720RV 25 watts (VHF) £197.50 £189.00 FT720RU 10 watts (UHF) £209.00



#### MAIL ORDERS EXPRESS







#### DEALERSHIP ENQUIRIES WELCOME

Opening hours 10.30-5.30 weekdays. 10.30-4.30 Saturday. Showroom closed Mondays GRAIG-Y-MASTER PENYCAEMARW, NR. USK, GWENT
IN ASSOCIATION WITH THE HASTERRY LTD GROUP OF ENTERPRISES

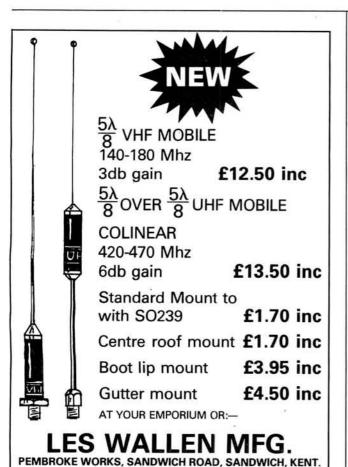


# M COMPONENTS LTD. VALVE & COMPONENT SPECIALISTS SELECTRON HOUSE, WROTHAM ROAD, MEOPHAM GREEN, MEOPHAM, KENT

PHONE 0474 813225 **TELEX 966371** 



					ne ti	77705-58	80000	2012	(2502/2F)	2001207	4/4/2	INTEGRAT		S	EMICO	NDUCTOR	s	DF100		TIP31C	0.42
NEW BRANDED VALVES		PCL82	0.80	6AJ7 6AK6	2.00	12AT7 12AT7W	0.85 A 2.50	CIRCUIT		AC127 0.20   BC170B 0.15			BF199 BF200	0.14	TIP32C TIP41C	0.42					
					-0	PCL83 PCL84	0.85	6AL5	0.52	12AU6	1.50	AN214Q	2.50	AC128	0.20	BC171	0.09	BF258	0.28	TIP42C	0.47
A2087	11.50	ECC85	0.60	EM80	0.70	PCL85	0.80	6AM4	3.25	12AU7	0.55	AN240 LA4400	2.80	AC141K	0.34	BC172	0.10	BF259	0.28	TIP47	0.65
A2134	14.95	ECC88	0.85	EM81	0.70	PCL86	0.85	6AM5	6.00	12AV6	0.80	LA4422	4.15 2.50	AC176	0.22	BC173B	0.10	BF336	0.34	TIP146 *	2.75
A2239	6.50	ECC91	2.00	EM84	1.10	PCL805	0.90	6AN5	3.95	12AX7	0.65	LC7120	3.25	AC176K	0.31	BC182	0.10	BFX29	0.30	TIP2955	0.80
A2900	11.50	ECC804	0.60	EM85	1.10	PD500	3.50	6AQ5	1.20	12AX7W		LC7130	3.50	AC187	0.25	BC183	0.10	BFX84	0.26	TIP3055	0.55
C1148A		ECC807	2.50	EM87	2.50	PFL200	1.25	6AS5	1.50	12AY7	4.00	LC7131	5.50	AC187K	0.28	BC184LA	0.09	BFX85	0.32	TIS91	0.20
DAF91	0.45	ECF80	0.85	EN91	1.10	PL36	0.95	6AS7G	7.50	12AZ7A		LC7137	5.50	AC188 AD142	0.25	BC212 BC212L	0.09	BFX86 BFX88	0.30	2N3054	0.59
DAF96	0.65	ECF82	0.85	EN92	4.50	PL81A	0.72	6AT6	0.75	12BA6	1.50	MB3712	2.00	AD142	0.70	BC212L	0.09	BFY50	0.25	2N3055 2N3702	0.52
DET22	28.00	ECF86 ECF806	1.70	EY84 EY86/87	6.95 0.50	PL84	0.65	6AU6 6AV6	0.85	12BE6 12BH7	1.05	MC1330P	0.76	AD161	0.39	BC213L	0.09	BFY51	0.21	2N3702 2N3704	0.12
DET24 DF91	35.00	ECH3	2.50	EY88	0.55	PL500 PL504	0.95	6AW8A	2.95	12BL6	0.70	ML231B	1.75	AD161/2	0.90	BC237	0.10	BFY52	0.25	2N3705	0.12
DF92	0.60	ECH35	1.60	EZ80	0.60	PL508	1.95	6BA6	0.69	12BY7A		SL901B SL917B	4.85 6.65	AD162	0.39	BC238	0.09	BFY90	0.77	2N3708	0.12
DF96	0.65	ECH42	1.00	EZ81	0.60	PL509	4.85	6BA7	4.50	12E1	17.95	SN76003N	1.95	AF124	0.34	BC307	0.09	BT106	1.49	2N3773	1.95
DK91	0.90	ECH81	0.58	EZ90	0.96	PL519	4.95	6BA8A	3.50	12GN7	3.95	SN76013N	1.95	AF125	0.35	BC327	0.10	BT108	1.49	2N5294	0.42
DK92	1.20	ECH84	0.69		30.00	PL802	5.50	6BE6	0.72	12HG7A		SN76023N	1.95	AF126	0.32	BC461	0.35	BT116	1.20	2N5296	0.48
DK96	2.50	ECL80	0.60	G55/1K	9.00	PY88	0.82	6BD6	1.00	30FL2	1.35	SN76033N	1.95	AF127 AF139	0.32	BC478 BC547	0.20	BU105 BU108	1.22	2N5496	0.65
DL92	0.60	ECL82	0.65	GS10C	12.00	PY500A	1.79	6BH6 6BJ6	1.95	40KD6 38HE7	4.50	SN76131N	1.30	AF239	0.42	BC547 BC548	0.10	BU124	1.69	2SA715	0.95
DL96 DLS10	2.50 8.00	ECL84 ECL86	0.74	GY501 GZ30	1.20	PY800 PY801	0.79	6BL7GTA	1.20	75C1	4.50 1.70	TAA661B	1.20	AU106	2.00	BC549A	0.08	BU126	1.60	2SC495 2SC496	0.80
DLS16	10.00		16.95	GZ32	1.00	QQV02-6		6BN7	4.50	85A1	6.50	TA7061AP TA7120	3.95 1.65	AU107	1.75	BC557	0.08	BU205	1.30	2SC1096	0.80
DM160	2.75	EF37A	2.00	GZ33	4.50	QQV03-10		6BN8	2.75	85A2	2.00	TA7130	1.50	AU110	2.00	BC558	0.10	BU208	1.39	2SC1173	1.15
DY86/87	0.65	EF39	1.00	GZ34	2.15	QQV03-20	AC	6BR7	4.15	90CG	13.15	TA7204	2.15	AU113	2.95	BD131	0.32	BU208A	1.52	2SC1306	1.00
DY802	0.72	EF42	3.50	GZ37	4.50		18.50	6BR8A	2.15	92AG	12.50	TA7205AP	1.50	BC107	0.10	BD132	0.35	BU326A	1.42	2SC1307	1.50
E80CC	7.00	EF55 EF80	2.25	KT66 US		QQV06-40		6BS7	4.50	92AV	12.50	TA7222	1.80	BC108 BC109B	0.10	BD133 BD135	0.40	BU526 MRF450A	1.90	2SC1449	0.80
E80CF E80F	10.00	EF83	3.50	KT66 UK KT77	9.50	QS150/45	18.00	6BW6 6BZ6	5.35	150B2 150C4	3.95	TA7310	1.80	BC139	0.20	BD136	0.30		12.50	2SC1678 2SC1945	1.25
EBOL.	11.50	EF85	0.50	KT88 US		QS1200	3.95	6C4	0.80	807	1.50	TBA120S	0.70	BC140	0.31	BD137	0.32	MRF453		2SC1943	0.95
E81CC	3.50	EF86	1.25	KT88 UK		QS1209	2.00	6C5	1.95	811A	12.95	TBA520Q TBA530	1.10	BC141	0.25	BD138	0.30	MRF454	23.50	2SC1957	0.80
E82CC	3.50	EF89	0.85	KTW61	2.00	QS1212	.3.20	6CH6	10.35	813	18.50	TBA540	1.25	BC142	0.21	BD139	0.32	MRF475	2.50	2SC1969	1.95
E83CC	3.50	EF91	1.25	M8079	6.00	QV03-12	4.95	6CL6	3.50		115.00	TBA550Q	1.45	BC143	0.24	BD140	0.30		10.00	2SC2028	1.15
E83F	3.50	EF92	2.50	M8083	3.25	UCH81	0.65	6EA8	2.50	5642	8.50	TBA641.BX1	3.00	BC147	0.09	BF179	0.34	OC71	0.40	2SC2029	1.95
E86C	9.50	EF93	0.69	M8100	2.85	UF80	0.80	6F6G	2.00	5651	3.20	TBA800	0.89	BC148 BC149	0.09	BF180 BF183	0.29	R2008B	1.70	2SC2078	1.45
E88CC E88CC	7.95 2.60	EF94 EF183	0.85	M8137 M8162	5.50	UL84 YL1020	0.85 29.00	6F28 6GH8A	1.25 0.80	5670 5687	3.50	TBA810S	1.35	BC157	0.12	BF194	0.11	R2010B R2540	1.70	2SC2091 2SC2166	0.85 1.95
E130L	19.95	EF184	0.65	ME1402	29.50		19.85	6GK6	2.00	5696	3.50 3.50	TBA920Q	1.65	BC158	0.09	BF196	0.11	TIP29	0.40	2SC2166 2SC2314	0.80
E180F	6.50		11.50	N78	14.95	ZM1001	5.00	6H6	1.35	5749	2.50	TDA1004A TDA1170	2.20 1.95	BC159	0.09	BF197	0.11	TIP29C	0.42	3N211	1.95
E182CC	9.00		14.50	OA2	0.85	1X2B	1.15	6J5	1.50	5751	3.50	TDA1190	2.15	BC160	0.28	BF198	0.16	TIP30C	0.43	3SD234	0.50
E810F	16.00	EH90	0.72	OB2	0.85	2D21	0.95	6J5G	0.75	5814A	3.25	TDA1327	1.70			Manue					
EABC80	0.65	EK90	0.72	PC86	0.80		24.95	6.16	0.65	5842	6.50	TDA1412	0.85	1				ems availa			
EAF42 EB91	0.52	EL33 E L 3 4	5.00	PC88 PC97	0.75 1.10	4CX250B 4CX350A		6JB6 6JS6C	3.95	5965 6060	2.25	TDA2020	2.45			Please pr	none se	nd list for	quote		
EBC81	0.85	Philips	3.50	PC900	0.75	4X150A		6KD6	4.50	6080	2.25 5.75	TDA2030	2.80	1	Goods	s normally	y despa	tched with	hin 24 h	ours	
EBC91	0.75	EL34	2.25	PCF80	0.65	5U4G	1.00	6L6GC	2.50	6146B	6.45	TDA2532 TDA2540	1.95 1.25	0.5							
EBF80	0.50	EL36	1.50	PCF82	0.60	5U4GB	2.50	6L6GT	2.75	68838	6.45	TDA2590	2.95	1.V		LD	. 1	WE	r	M	1
EC8010	6.00	EL38	6.00	PCF86	1.20	5V4G	0.75	6U8	0.85	7025	2.50	TDA2611A	1.95	UM	ᄔ	Ln.	3	VVE	LL	UIV	IC
EC90	0.70	EL82	0.58	PCF200	1.80	2222	0.85	6V6GT	0.80	7027A	4.65	UPC566H	2.95	1							
ECC81 ECC82	0.85	EL84	0.69	PCF201	1.80	6AB7 6AB8	0.60	6X5GT	0.50	7199	3.20	UPC575C2	2.75	* Entran	ce on A	4227 50yd	is		4	Hours	
ECC82	Philips	EL85 EL86	4.50 0.85	PCF801 PCF802	0.60	6AC7	2.00	7B7 7S7	1.40	7247 7360	2.00	UPC1001H	2.50			nam Green		023.50			
20002	1.10	EL90	1.25	PCF802 PCF805	1.25	6AF4A	2.50	866A	3.50	7475	7.50 5.00	UPC1025	2.50	Export enquiries welcome MonFri. 9.30-5.3					5.30		
ECC83	0.65	EL360	7.95	PCF808	1.25	6AG7	1.95		16.50	7591A	3.95	UPC1156H UPC1182H	2.75 2.95							2000	
ECC83	Philips	EL519	6.95	PCH200	1.10	6AH6	1.50	12AT6	0.59	866A	3.95	UPC1185H	3.95	i. Gr. Jop. Hease add V.A.I. at 1576						c	
	1.10	NVM DOM	No Company	Distriction.	20212	32670050	1995.73	200000000	A 1000 (100) (1000 (1000 (1000 (1000 (1000 (1000 (1000 (1000 (1000 (1000 (1000 (1000 (1000 (1000 (1000 (1000 (1000 (1000 (100) (1000 (1000 (1000 (1000 (1000 (100) (1000 (1000 (1000 (100) (1000 (1000 (100) (1000 (100) (1000 (100) (1000 (1000 (100) (1000 (100) (1000 (100) (1000 (100) (1000 (100) (1000 (100) (1000 (100) (1000 (100) (1000 (100) (1000 (100) (1000 (100) (1000 (100) (1000 (100) (100) (1000 (100) (100) (1000 (100) (100) (1000 (100) (100) (100) (100) (1000 (100)	. Petron	15.25(0)	UPC2002H	1.95								



0304 614598

#### THE ENFIELD EMPORIUM WE STOCK THE FULL RANGE OF ROTATORS ANTENNAS **O** ICOM Kenpro - Diawa -ASP – Jaybeam – Hirschmann Tonna – Čue Dee **EQUIPMENT AND** Large selection in Now in stock stock ALL ACCESSORIES ARE AVAILABLE FDK-**ADONIS** TONO Boom Linears - RTTY microphones Decoders - Morse available for AZDEN Decoders - Full TR2500 - IC2E range available Yaesu 208/708 Secondhand Full range of Equipment We stock a We always have a yaesu full range of large selection of secondhand (/SOMMERKAMP) WELZ equipment in stock equipment Please phone for available details. Slim Jim – Only £7.50 inc. p+p. PART EXCHANGES WELCOME Stamped Addressed Envelope for brochure etc. All prices include VAT. Goods normally despatched by return, but please allow up to 7 days. 281 HERTFORD ROAD, EDMONTON N9.

Telephone (01) 804 0128 Buses 249, 279 and 149 stop outside the door.

Opening hours: Mon-Thur 9-6; Fri 9-8; Sat 9-6 AND NOW Sun 9-1



#### The Datong Woodpecker Blanker Story

Anyone who saw the mystery prototype of the Datong Automatic Woodpecker Blanker being demonstrated at the RSGB exhibition earlier this year may be wondering why it took so long for Datong to actually get the product onto the market.

Dr. David Tong G4GMQ, managing director of Datong, has written to us explaining why this happened, so, here's the story in his own words:

"When we realised that we had a novel product we decided that the best thing to do was to apply for a patent. Twice before our products have been copied by a country that shall remain nameless, and patent protection seemed like a good idea.

"We applied for a patent and the application was sent in as normal by our agent and we then went to the Dayton show in the USA to demonstrate that and our other products, secure in the knowledge that the application was on file and that our priority date was therefore protected even if we disclosed how it worked.

"Then back in Britain two weeks

after the show came the bombshell: a letter arrived from the Patent Office forbidding us to communicate the details of the invention to anyone until after it had been vetted by the Ministry of Defence in case it contravened the Official Secrets Act!

"By this time our orders for component parts were in the pipeline as were our forthcoming advertisements about the product (bearing in mind that advertising lead times are anything up to two months). In other words a lot of money, plus a lot of expensive R & D, were suddenly placed at risk.

"Now after six nail-biting weeks, with the product sitting on the shelf because if we shipped it I risked prison and my company risked disaster, the secrecy order has been lifted and we can begin to honour our obligations to customers.

"In time no doubt the whole thing will begin to look almost amusing, even to me. But the fact is that in a highly competitive world market our sales efforts have lost valuable momentum. In today's market place one cannot afford to mess about and this kind of delay does not help a small company to be

competitive one little bit.

"It is also interesting to speculate what would have happened if permission had not been granted to continue with the product. I am advised that there is no mechanism through which we could be compensated for the losses which we would have incurred. Presumably therefore the several thousand pounds worth of special parts for our first batch would have been scrap, and our advertising expenditure would have been totally wasted.

"Also what if we had broadcast the details to all and sundry at Dayton safe in the knowledge that our Patent priority was secure? Would I now be heading for prison having committed an offence in total innocence? Shades of Kafka!

"Anyway, to anyone who wondered what had happened to our new baby that's the story. We have the product on the shelf and it looks as if it's going to be another winner!"

David Tong G4GMQ

The Automatic Woodpecker Blanker, Model SRB2, referred to in this story is featured on the *Products* page this month.

#### Midlands VHF Convention

The Midlands VHF Convention will now be held at the British Telecom Training School, Stone, Staffordshire, on Saturday 15 October, starting at 11.00am. The date for the Convention has been changed from 8 October to avoid conflicting with the ARRA exhibition at Doncaster Raecourse.

The Convention will feature lectures by G3RKL on the GB3SF experimental pilot s.s.b. repeater, G3RZP on solid-state power amplifiers and G3USF on the first six months of UK 50MHz operation. There will also be extensive measurement facilities and demonstrations, a bookstall, bring and buy stall and all the other attractions expected of a VHF Convention, it should be noted that this event is not a rally.

The new location offers superior facilities than the cramped Wolverhampton site used in previous years, also there is extensive free parking adjacent to the Convention area. Talk-in will be provided on S22.

Admission to the Convention only is £1.00 at the door and evening buffet tickets are available, price £4.00, by advance booking.

Further details from: G3UBX, 28 Coalway Road, Wolverhampton WV3 7LX.

Practical Wireless, November 1983

#### World Communications Year

Mr. Kenneth Baker MP, Minister of State for Industry and Information Technology, visited Burma Thailand and India between 24 August and 8 September.

The purpose of the visit, during World Communications Year, was to promote UK trade with those countries and included talks on collaboration in telecommunications and electronics.

#### Small Satcom Station

Researchers at the NASA Ames Research Center and General Electric have developed a remote communications system which can fit into two suitcases. It consists of a terminal and a folding antenna and can be operated from an ordinary mains power supply or even from a car battery.

Although the terminal employs the latest modern electronics, it is used with a 15 year old satellite. An operator can use the terminal to communicate with any of several ground stations using the ATS-3 satellite, an experimental spacecraft which NASA has been operating since 1967.

The equipment allows an operator anywhere in either North or South

America (as well as anyone over much of the Atlantic or Pacific oceans) to communicate with a fixed earth station. It takes only about two minutes to set up the station: the antenna must be unfolded and directed towards the satellite by reference to a chart, a compass and an elevation indicator.

BD

#### The Leicester Radio Show

In the wake of the ARRA moving their radio show to a new venue at Doncaster, many traders and amateurs were concerned that a "Leicester" show at the Granby Halls would not be held this year.

This prompted the formation of an organising committee drawn from the ranks of the Leicester Radio Society and the Leicestershire Repeater Group. The efforts of this committee have resulted in The Leicester Amateur Radio Show to be held at the Granby Halls, Leicester on Friday 28 and Saturday 29 October 1983.

Further details from: Frank Elliott G4PDZ, Secretary—Leicester Amateur Radio Show, 40 Treasure Close, Glenfield, Leicester LE3 8LT. Tel: (0533) 553293.

# News:

#### STS-9 Space Shuttle Mission

At the time of going to press, I received information that the STS-9 Space Shuttle Mission launch date has been put back from 30 September to 28 October 1983.

Readers of this column will recall that Dr Owen Garriott W5LFL, one of the astronauts who is also a radio amateur, intends to operate a 144MHz handheld transceiver from space.

The original frequencies allocated were either not in the region 1 allocation or fell in the beacon and repeater sub-bands, consequently, the only region 1 simplex frequency that is accessible with Owen's 20kHz step transceiver is 145.550MHz, S22, and this will be the main frequency used when overflying region 1.

#### **New Catalogue**

A completely redesigned format heralds the publication of the latest catalogue from electronic case specialists West Hyde Developments Ltd.

The catalogue contains full information on thousands of top quality cases and accessories, all at competitive prices. Also, for the first time, two £1 vouchers are included. Each of these can be exchanged with orders for goods worth £10 or more.

Many new products are included in this 100-page edition and each product is illustrated with a photograph and dimensioned drawing, whilst the text describes it fully and gives some indication of use.

The catalogue can be obtained by sending a cheque or PO for £2 to: West Hyde Developments Ltd., Unit 9, Park Street Industrial Estate, Aylesbury, Bucks. HP20 1ET. Tel: (0296) 20441.

#### **QTI Talking Newspaper**

QTI Tape Magazine will shortly be changing its name to QTI Talking Newspaper in order to ease registration with the Charity Commissioners.

This free service of recorded readings from magazines has now helped numerous blind radio amateurs and short wave listeners world-wide. As a result, the Manpower Services Commission has granted a part-time worker to administer the service. New members are always welcome.

Further details are available from either: G4MRB, QTHR or QTI Talking Newspaper, 79 Narrow Lane, North Anston, Sheffield S31 7BJ; alternatively, telephone Dawn on (0909) 566301 on weekdays between 10.00am and 4.00pm.

# BBC Satellite Service to the Far East

Since the 1 August 1983 the BBC's External Services programmes for the Far East have been transmitted by satellite to Singapore. From there they are relayed to millions of listeners as far apart as Hong Kong and New Zealand.

As a result of an agreement reached in October last year, the Telecommunications Authority of Singapore has provided the BBC with four high-quality sound channels from London to Singapore via the Indian Ocean Region satellite. The programmes from the Bush House studios in London are transmitted to the satellite via the British Telecom Earth Station at Madley. The same signals are used to feed two Foreign and Commonwealth Office stations on Cyprus and Masirah which also relay BBC programmes.

A significant improvement in the sound programme quality is expected as a result of using high-quality digital pulse code modulation on the satellite. Previously telephone circuits or direct reception of h.f. and s.s.b. transmitters were the only means of relaying live broadcasts from the UK.

BBC, Engineering Information Department, Broadcasting House, London W1A 1AA.

# Amateur Radio and Computing

Readers, with a particular interest in computers, will be interested to know of the existence in the UK of two computer user-groups specifically catering for radio enthusiasts.

For details of their activities, users of all micros excepting Sinclair products should contact: RAMTOP, The School, Wellingborough, Northants NN8 2BX; and for Sinclair users: SARUG, 3 Red House Lane, Leiston, Suffolk IP16 4JZ. In both cases an sae is essential.

Readers may also like to know that the British Amateur Computer Club in Oxford has an amateur radio section.

#### See You There

The ARRA are holding what they intend to be the biggest and best amateur radio and electronics exhibition they have ever organised at the exhibition centre, Doncaster Racecourse (Leger Way), on the 6, 7 and 8 October.

Practical Wireless will have a stand at this event and in addition to current and recent projects being on display we will have for sale: Parabolic dishes (£10 each), PW Radio Programs—1\* and 2 cassette tapes, plus copies of Out of Thin Air, Passport to Amateur Radio and recent issues of Practical Wireless. \*Now available for either the 16 or 48k ZX Spectrum.

#### News from the RSGB

1984 President: The Society recently announced that the 1984 President will be Mr. R. G. Barrett GW8HEZ. Not only will "Bob" Barrett, who is just over 40 years old, be one of the youngest people to achieve the Society's highest office, but it will be the first time that a Class B licensee will be President.

Bob Barrett has been interested in amateur radio from an early age, and since being licensed in 1972 has held numerous offices within the Society.

When not involved in amateur radio, Bob is Head of Production in a video facilities company: he was with the BBC for some 18 years in the television and film areas, travelling abroad a good deal. GW8HEZ is also an active participant in local Raynet activities and is a founder member of his local repeater group, looking after GB3BC. His other chief hobby is sailing small dinghies.

Provisionally, the Presidential installation will take place on 14 January 1984 at Cardiff Castle.

Very Nasty: There would appear to be a potentially serious health hazard in

many amateur shacks. Some high voltage transformers, large dummy loads and "oil"-filled capacitors contain derivatives of a group of substances known as polychlorinated biphenyls, or PCBs—fluids of this type were used in manufacture as recently as the late 1970s. However, it has been shown that PCBs have been linked to various types of cancer—notably cancer of the liver—and their use is now prohibited in the USA.

PCBs are usually colourless liquids and are harmless so long as the container remains securely sealed. However, any spillage is likely to be hazardous and fumes from a warm dummy load could also be injurious to health according to a recent American report. PCBs should not, under any circumstances, be disposed of by tipping them down the drain. Should anyone have reason to believe that any components are leaking or liable to leakage, they are advised to contact their local area health authority. Alternatively, the local fire station may be able to help, as the fire service holds details of potentially hazardous materials and their disposal.

Practical Wireless, November 1983

# Products

#### Single-handed Soldering

One of the most useful and innovative soldering products I have seen for a long time, turned up on my desk recently. Patented and called the GPE Self-Feed Soldering Iron, it is manufactured in England, to comply with BS recommendations, by Gardner Precision Engineering.

The iron enables two of the soldering functions, heating the joint and applying the solder, to be carried out using only one hand. Constructors will immediately recognise the benefits of this facility, if like me, they have regularly experienced the inadequacy of not having a third hand when soldering.

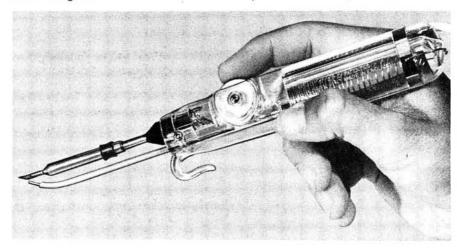
This new development in soldering iron design with a combination of light weight and the unique one-handed operation, should prove a boon to constructors, engineers and the handicapped. It is also extremely useful when making connections in inaccessible locations.

As the photograph shows, the fluxcored solder is visually stored in the transparent polycarbonate handle and fed through a stainless steel tube to the bit. The solder is transported through the stainless steel tube by turning the serrated wheel with the index finger, and applied directly to the joint.

The standard iron costs £14.95, is powered by a.c. mains (other voltages are available to order) and draws 18 watts which provides a maximum bit temperature of 390°C. The total weight of the iron, including four metres of solder, is only 80g, leakage current is less than 2µA with breakdown voltage better than 2500V a.c.

The bits available are iron-coated slide-on types, a 2.3mm bit is supplied as standard but 3mm and 4.7mm bits are available at £1.21 each. A pack of four solder refills costs £2.44 and replacement elements cost £2.26. All prices quoted include VAT and carriage.

For further details contact the manufacturers: Gardner Precision Engineering, North Road, Woking, Surrey GU21 5DS. Tel: (048 62) 20722.



#### Top Pocket Rig

Recently received from Lowe Electronics is the Belcom LS-20XE Pocke Tra 2, a 144MHz f.m. portable transceiver that really is pocket sized.

The rig covers 144 to 146MHz in 5kHz steps, selected by three thumbwheel switches and a tiny pushbutton for 0 or 5kHz. In addition to volume, on/off and squelch, three

Total State of the State of the

Practical Wireless, November 1983

switchable controls located behind a slide panel, include repeater shift (+ or -), automatic tone burst on/off and r.f. power out high-medium-low (1W, 500mW and 100mW respectively). The p.t.t. switch is located on the side of the unit, as are three sockets for remote microphone, and charge only—if NiCad cells (4 × AAA type) are employed.

Optional accessories include a.c. mains charger, mobile charger, speaker microphone, battery carrying pack, soft case and a matching headset with built-in VOX, which provides simple operation whilst cycling or walking etc.

The LS-20XE costs £128, including VAT, plus £2.50 p&p, and is available from: Lowe Electronics, Chesterfield Road, Matlock, Derbyshire DE4 5LE. Tel: (0629) 2817/2430/4057/4995.

#### Mystery Solved

Advertisements of a well-known emporium in Derbyshire have from time to time carried a photograph with the caption "Deluxe Knob", but no other explanation. Intriguing, eh? Well, at a recent exhibition we managed to lay hands on one of these mystery objects, and can now reveal all, as they say.

The knob (known to its friends as KB-1) is intended to give super-grade main tuning control featuring, as the blurb puts it "easy operation, attractive style, high inertia and an excellent feeling"—we could all do with some of that.

Before you all rush out to buy one, it is only intended to fit Trio range rigs TS-830S, TS-530S, TS-820S and receiver R-820, though at 51mm overall diameter (6mm shaft size), it could no doubt be used on some others.

Seriously though, it adds a nice finishing touch, with the "fast-winding" handle being actually ball-race mounted. No more worn-down index-fingers!

Further details from Lowe Electronics and Trio dealers.



# Products

#### 1GHz Frequency Counter

Not so long ago most budget price test equipment was designed, manufactured and imported from the land of the rising sun.

Now, however, Black Star, the Huntingdon based instrument specialists, offer a range of quality frequency counters at highly competitive prices, that have been wholly designed and manufactured in the UK.



The top of the range instrument, the Meteor 1000, covers a frequency range of 5Hz to 1000MHz (typically 2Hz to 1·2GHz) in three switch selectable ranges with readings displayed on a large 8-digit, 0·5in high, 7-segment l.e.d. readout.

Three switch selectable gate times are provided, 0.1, 1 and 10 seconds with resolution to 1kHz, 100Hz and 10Hz respectively. Input sensitivity is quoted as greater than 25mV for 40 to 600MHz and less than 50mV up to 1GHz. Also a low frequency filter is provided with a cut-off frequency of 50kHz (50 $\Omega$  source impedance).

Power for the unit is derived from a separate 9V d.c. at 600mA (max.) supply or via a purpose-built a.c. mains adaptor which is supplied free with the instrument, or by six NiCad 'C' type cells for which a built-in charger is installed as standard.

Two input sockets are provided (BNC type) for 5Hz to 100MHz and 40MHz to 1GHz, plus a front panel trigger level control is incorporated.

Overall measurements of the Meteor 1000 are 219 × 240 × 98mm and optional accessories include NiCad cells, telescopic pick-up antenna, passive probes and an external reference input frequency at 10MHz.

The Meteor 1000 is priced at £159, the Meteor 600 at £115 and the Meteor 100 at £89. VAT must be added to the prices quoted and the a.c. mains adaptor/charger is supplied with each model.

Further details are available from: Black Star Ltd., 9A Crown Street, St. Ives, Huntingdon, Cambridgeshire PE17 4EB. Tel: (0480) 62440.

#### Automatic Woodpecker Blanker

The Model SRB2 Automatic Woodpecker Blanker from Datong provides a major advance in dealing with interference caused by the Russian overthe-horizon radar system which operates at phenomenal strength and has become the scourge of the h.f. bands. The unit blanks out the interference pulses at both r.f. and a.f. and is unique in featuring fully automatic operation.

No synchronisation, pulse width, or in/out adjustments are required as the Model SRB2 uses its novel circuitry (patent applied for) to analyse the Woodpecker's signals and then tailor the width, number and position of the blanking pulses to match. It can even remove more than one Woodpecker at the same time.

An automatic antenna changeover relay is built-in which will handle the output of most popular h.f. transceivers and the unit connects in series with the antenna and the loudspeaker terminals of the receiver or transceiver. The r.f. blanker circuit stops the Woodpecker pulses from reaching the receiver's antenna input—and therefore avoids desensing, while the a.f. blanker removes any remaining clicks from the loudspeaker. This combination allows good copy of s.s.b., a.m. and c.w.



signals even with the severest of Woodpecker interference. When no Woodpecker interference is present, no blanking occurs, and the receiver or transceiver operates exactly as normal.

The unit requires a power supply of 10 to 16V d.c. at 200mA and is controlled by three front panel switches which select power on/off, pulse repetition rate (10/16Hz), and beforeand-after monitoring. A red l.e.d. indicates when the unit is actually blanking.

The price of the Model SRB2 is £86.25, including VAT, and it can be obtained from Datong dealers or direct from the manufacturers: Datong Electronics Ltd., Spence Mills, Mill Lane, Bramley, Leeds LS13 3HE. Tel: (0532) 552461.

A rather interesting story relating to the introduction of this product is published in this month's *News* column.

#### **Beckman Multimeters**

Semiconductor Supplies International Ltd. can supply two quality digital multimeters from Beckman at very reasonable prices.

Both instruments, the T100 and T110, are robustly constructed in a shock-resistant case, and as the photograph shows, offer a wide and versatile selection of functions and ranges, which includes a dedicated diode test function and the choice of high or low power on the ohms range. All functions and ranges are selected via a central rotary switch and displayed on a large  $3\frac{1}{2}$  digit l.c.d. readout.

The T110 also possesses an audible tone instant continuity test function and accurancy is 0.25% on Vd.c. Accuracy for the T100 is 0.5% on Vd.c.

Supplied complete with test leads, operator's manual, battery and spare fuses, the T100 costs £49.50 plus VAT and the T110 £59.50 plus VAT. A full range of accessories are available, including current clamps, high voltage probe, r.f. probe and temperature probe.

The instruments are obtainable from: Semiconductor Supplies Ltd., Dawson House, 128/130 Carshalton Road, Sutton, Surrey SM1 4RS. Tel: 01-643 1126.



Practical Wireless, November 1983

# ALTHOUGH WE CAN'T MAKE THE NORTHERN EXHIBITIONS THIS YEAR, WE WILL STILL OFFER THE SAME DEAL WE DID AT THE N.E.C. IN MARCH THIS YEAR



### STANDARD RIGS

C58 - £249

C5800 – **£359** 

£359 C7900 - £239 ALL PRICES INCLUSIVE OF VAT

C8900 - £219

10% DISCOUNT FOR CASH OR FREE H.P. ON ALL STANDARD RIGS PURCHASED IN OCTOBER/NOVEMBER 1983!!

400 EDGWARE ROAD. **LONDON W2** 01-723 5521 Tix 298765






Normally 24hr despatch but please allow up days for delivery.

**NEAREST TUBE:** PADDINGTON

**OPENING TIMES:** EDGWARE ROAD 9.30am-5,30pm Mon, Tues, Wed, Fri. 9.30am-1pm Thurs. 10am-4.30pm Sat.



### (140(P) ELECTRONICS

The G40GP robust unique clip on feeder space for open wire feeder, now sold world wide. Still the easiest and most efficient way of getting your R.F. from transmitter or transceiver into the aerial. For SRV rhombics long wire vees dipoles etc. Build a feeder in literally minutes. Very light: 20 weigh just 3.5 ozs or 100 milligrams so you do not need to use very thick and expensive copper wire therefore bring the cost of a full size half wave dipole for 160 to 10 for as little as £17 align. That's pounds cheaper than any aerial on the market and using open feeder you get into the aerial all that R.F. that would otherwise be lost in standing waves or velocity factors of inferior other types of feeder. Still only 55p each or 20 for 80 foot of feeder for only £10 plus 99p for p&p. This includes all instructions, etc., etc.

#### COMPLETE AERIAL KITS Like 5RV type full size with cable spacers, full instructions, for only £15.95 plus 95p p&p.

Basic short wave listners ATU £45 + £1.95 p&p.

**AERIAL TUNING UNITS** 

Transmitting Types



200 watt PEP in die cast box with PL239 socket 1 to 1 and 4 to 1 £8.95 + £1 p&p. 1 kilowatt PEP in metal box with PL239 socket £15.95 + £1.25 p&p. 1 to 1 and 4 to 1.



MORSE PRACTISE OSCILLATOR In ABS box complete with speaker volume and tone control. Requires PP3 battery (not supplied). Only £6.95 plus 85p p&p.

#### INTRODUCTORY OFFER



SWR and PWR metres. Will read directly up to 1) Kwatt in silk matt black powder coating in die cast box with input and output socket. 1 to 30mcs. £27.95 plus £1.95 p&p.

#### **AERIAL SERVICE**

We also operate an aerial service whereby we will come to your QTH, view your site, design an aerial for the site and frequencies you require within the HF spectrum (1.8 mcs to 30 mcs), erect and test it. Please write or phone for free quotation.

#### THERMO COUPLE RF METERS

New advanced design, very easy to use. Will handle nearly every type of aerial and impedence for 1mcs to 30 mcs (160 to 10 metres). Very rugged and well proven. Prices start at £75 for Mk IA to £197 for

our Super Mk VA capable of handling 2Kwatt PEP. Complete with automatic preset SWR and power output meter with calibration chart. Will read from 0.5 of a watt to 1.5 kilowatt. In all steel cabinet

finished in new powdered very resiliant finish grey to match most transceivers.  $8'' \times 8'' \times 12''$  deep.

Brand new from £3.50 to £6.50 plus 75p p&p. Ex Govt. used thermo couples in Bakelite case with in and out of circuit switch. Will screw on shack wall. All checked at only £7 including postage and packing.

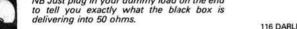
NB Just plug in your dummy load on the end

SPECIAL NOTICE FROM G40GP SPECIAL NOTICE FROM G40GP

Don't let the callsign fool you folks, I have been involved in radio and specialised electronics, both in the service 12 years, and civilian avionics and industrial, so I do have the proof of over 30 years experience under my belt. This is just to set the record straight in case you might think I was a new boy.

BEST 73 dE Tony G40GP

**G40GP ELECTRONICS** 



SHOP 116 DARLINGTON STREET EAST

PHONE 0695-27948 0695-26345

0942-497609

MAIL ORDER AND WORKS • UNIT 4 GLADDEN PLACE GILLIBRANDS SKELMERSDALE LANCS.

Prices are subject to alteration. Most goods despatched within 48 hrs. (ATU's - 4 weeks). All equipment except the meters manufactured by G40GP Electronics.







West Midlands only authorised TRIO dealer



Now in stock! TWA 4000A



#### The dual band FM mobile transceiver Come in and try it for yourself

Also stockists of DAIWA-WELTZ-DAVTREND-TASCO TELEREADERS MICROWAVE MODULES-ICS AMTOR-AEA PRODUCTS DRAE-BNOS-JRC

Dewsbury Electronics, 176 Lower High Street, Stourbridge, West Midlands.



Telephone: Stourbridge (0384) 390063. Hire purchase available.



# RRIMA by Geoff Arnold G3GSR As I mentioned in "Comment" last month, the final Report of the Independent Review of the Radio Spectrum

(30-960MHz)\* chaired by Dr J H H Merriman, CB, OBE, F Eng, makes no direct recommendations as to any reallocation of frequency bands.

Other than in the Annexes, it makes no reference whatever to Amateur Radio, but many of the comments give a useful feel as to the "writing on the wall" regarding the future use of radio in general.

We reproduce here (printed in heavy type) the Summary of Conclusions and Recommendations from the report. Some of our comments and observations are added (in light type).

The full report, which runs to 137 pages, contains much other useful information including summaries of evidence and completed questionnaires from a number of organisations and individuals, information on Radio Regulatory practice in other countries, papers on frequency demand and growth, and on spectrum pricing.

#### LAND MOBILE BANDS

While the situation in the land mobile bands is likely to be manageable until the late 1980s, problems thereafter are likely to become acute unless significant use can be made of other bands and/or new technology.

The transfer of broadcasting Bands I and III to other services, mainly Land Mobile, recommended in the Interim Report has been accepted by the Government.

#### BROADCASTING

We recommend in relation to ancillary services that:

- (i) as a matter of some urgency, the demand emerging from the enlarged community of programme makers be taken into account in policy formulation;
- (ii) the broadcasting authorities be given every encouragement to make the maximum use of the existing broadcasting bands to accommodate their ancillary requirements; and
- (iii) any further requests for spectrum for these various services be given very close scrutiny in view of the many other competing claims for frequencies.

There is no justification for the provision of additional spectrum for terrestrial TV or sound services without very serious consideration of the frequency implications, in the light of the undoubted emergence of alternatives. Within the timescales we are considering, there is no scope for any reduction in the use of spectrum for terrestrial broadcasting.

Ancillary services are: point-to-point links for outside broadcasts, both to carry programmes, talk-back and engineering services; radio microphones, etc.

#### **DEFENCE BANDS**

There is little scope for the reductions in defence spectrum usage which some respondents have suggested.

Account is taken of the general disbelief of this statement by the inclusion of Governmental usage in the recommended five-year review (see under "Frequency Spectrum Manage-

My own impression is that the problem stems from the fact that military radio systems are becoming so complex and therefore take so long to develop. As a result there are always a number of different systems in use for the same purpose at any given time, each of a different technological vintage and working in a different band. A development time-scale of some fifteen years from conception to full introduction is not unknown.

#### **FIXED SERVICES**

We recommend that early special arrangements be made with all parties concerned to review the policy and practice of frequency spectrum management in relation to fixed services so that overall strategies can be developed in the face of the saturation likely to begin in the late

The Committee extended its sphere of consideration into the microwave bands up to 30GHz here, and stressed that the use of fibre optics and other line communications where practicable would be essential if the traffic demands were to be met.

#### **GENERAL GROWTH**

In respect of the processes of frequency, management and the operational requirements of the major users:

- (i) there is no prospect of any significant reserves of unused or underused spectrum being identified in the 30-960MHz range and reallocated;
- (ii) the long timescale involved in bringing about major changes in the pattern of use means that fundamental decisions will have to be taken at an early date on the relative priorities to be accorded to different services.

#### FREQUENCY SPECTRUM MANAGEMENT We recommend that:

- (i) an Annual Report be published by RRD reviewing spectrum policy and management;
- explanatory material be produced, to a high standard of presentation, for the user, potential user or general reader;
- (iii) regular reviews be instituted by the RRD at not less than five year intervals related to specific user groups or systems and covering growth in spectrum usage, technical and operational changes taking place or foreseen, and spectrum efficiency;
- (iv) the Frequency Allocation Table be published.

RRD is the Radio Regulatory Department of the Department of Trade and Industry (previously of the Home Office).

\*Cmnd 9000, HMSO, £8.40, ISBN 0 10 190000 7

All these recommendations are intended to improve the information flow and the public image of the RRD. The availability of frequency bands for some specialist applications is not made widely known, for example, giving the impression that an attitude of: "If potential users know it's allocated, they might want to use it!" exists in the RRD.

A Frequency Allocation Table, showing national usage rather than international as laid down by the ITU, is published in several other countries but not in the UK.

- (v) a high-level Advisory Committee be established;
- (vi) the overall allocation of spectrum for defence purposes be reviewed periodically, perhaps every five to ten years, by a small committee of Privy Councillors or people of similar standing, to whom the appropriate classified details of defence arrangements could be disclosed;
- (vii) cost/benefit analysis or similar techniques be, wherever relevant, an element in spectrum management decisions; and that applicants be encouraged to submit supporting evidence of such analyses where available;
- (viii) more general techniques of costing spectrum use be progressively developed;
- (ix) in appropriate frequency bands, the basis for calculating licence fees be amended so as to further regulatory objectives and in particular to encourage by financial incentives both the use of less frequency-demanding equipment and the use of less congested frequency bands.

In other words—if someone wants to use a particularly heavily populated part of the spectrum, he may have to pay more for the privilege. It is hoped that this will encourage development and use of narrow-band modes.

(x) adequate resources be devoted to spectrum monitoring, particularly of the mobile and fixed bands, as an aid to efficient spectrum usage and effective management.

### FREQUENCY ASSIGNMENT MANAGEMENT We recommend that:

(i) responsibility for assignment be delegated, wherever practicable and defensible, to definable and responsible common interest groups, subject to two safeguards: the imposition of technical criteria where appropriate, and of a requirement to report annually to the RRD.

This is already done in some areas, such as Civil Aviation, and in some ways in Amateur Radio, where the RSGB acts as a clearing house for applications to establish repeaters and beacons in the UK, and participates with other IARU member societies in drawing up band-plans.

(ii) wherever practicable, preference be given to the establishment of further service-providing systems when spectrum is being reallocated; and that longterm regulatory policy be directed to encouraging users to use such systems rather than to seek individual assignments.

The use of "trunking", where a number of users participate in a radio service provided by a radio specialist, rather than each having their own service, can give great savings in spectrum space.

#### (iii) fixed-term assignments be adopted.

A user can at the moment expect to have his licence and frequency allocation renewed without question each year.

There could be a place for fixed-term assignments, where users might be expected to give up their allocation and change to (presumably) a less-congested part of the spectrum at a future date when the technology allows.

(iv) short-term provisional assignments be introduced to increase planning and development efficiency.

Where new radio systems are being planned there is at present a "chicken-and-egg" situation. The RRD will not assign a frequency to an applicant until a fully-completed application form is submitted. A system cannot be planned and an application form completed without knowing what frequency might be allocated.

We make no formal recommendation on spectrum pricing. We incline to the view that it may well be *impracticable*. However, if Government believe that this matter should be further pursued we recommend that before any action is taken a detailed and critical feasibility study be commissioned.

The idea of having to rent a segment of the spectrum, rather than expecting access as a right, has received much attention, particularly in the USA, and is seen by some as a means of limiting demand. The use of radio for point-to-point links, simply because it is cheaper than the alternative wired link, is a case in point.

Some countries already place limits on such use, even in the Citizen's Band service.

#### STAFFING AND RESOURCES

We recommend that:

- a special grade structure be created, with appropriately increased salary levels, for the engineering staff in RRD.
- (ii) regular interchange of staff between the RRD and industry be introduced.
- (iii) RRD interests in the SERC "Specially Promoted Programme into Radio Communication Systems" be increased and adequately resourced (both in the programme and the RRD).
- (iv) RRD experience, knowledge and guidance, not only at technical, but also at policy levels, be made available to SERC.
- (v) an annual review of the relevance and effectiveness of the SERC programmes be made by the RRD and SERC and incorporated in the Annual Report of the RRD.
- (vi) system-oriented research, with the maximum practicable industrial participation, be increased.

SERC is the Science and Engineering Research Council.

### THE PLACE OF RADIO REGULATION IN THE GOVERNMENTAL STRUCTURE

We recommend that:

- radio regulation remains within Government rather than being made the responsibility of a non-Governmental body.
- (ii) a separate ministerial department responsible for telecommunications be created.
- (iii) failing (ii), responsibility for telecommunications be concentrated in a distinct unit with its own Minister, within an existing Government department;
- (iv) failing (iii), the Radio Regulatory Department be transferred from the Home Office to the Department of Industry.

The RRD was transferred from the Home Office to the Department of Trade and Industry in June 1983, shortly after the General Election.

**IF Signal Generator** 

## S.Niewiadomski

The signal generator presented in this article was developed to aid testing and alignment of i.f. strips and detectors. The centre frequency of the generator can be set to any of the normal intermediate frequencies around 455kHz and then varied about that frequency. This facility is useful for determining the response of i.f. transformers and filters either contained in an i.f. strip or on their own.

Modulation can be applied to the output waveform from internal oscillators. Amplitude or frequency modulation can be applied with a variable degree of depth (or index in the

case of f.m.). Two audio oscillators are included, nominally set to 1kHz and 400Hz, thus, a.m. and f.m. can be applied simultaneously so that, for example, the a.m. rejection of an f.m. detector can be investigated.

By using the generator without modulation an s.s.b. or c.w. signal can be simulated as they appear to an i.f. strip as a single frequency component at the intermediate frequency. In this way detectors which rely on the injection of a carrier signal can be tested and the carrier insertion oscillator set to the correct frequency.

A buffered output from the 455kHz oscillator is provided which can be connected directly to a frequency counter without any significant loading effects. Accurate measurement of the frequency is necessary if a filter response is being determined, hence the need for a buffered output.

As this instrument provides the functions of signal generators which have a much greater frequency range, why bother to build such a specialised instrument? Well, in the first instance by restricting the frequency range, the output frequency can be set very finely and accurately. Secondly, the cost of most general purpose signal generators (for example the waveform generator described in *PW* February 1982) is fairly high compared with this design.

As well as being useful for testing and alignment, this generator can be used for educational purposes for showing the effects of modulation on carriers. Amplitude modulation can easily be seen on an oscilloscope but for a true appreciation of the production of sidebands, especially with f.m., a spectrum analyser is invaluable.

#### **Circuit Operation**

The complete circuit of the generator is shown in Fig. 1. IC1 is an LM1458 dual op.amp which with its associated components form 1kHz and 400Hz phase shift oscillators. Several circuits were tested before this design was adopted and they all suffered similar drawbacks. Loading effects of the active element (for example, a transistor) meant that the actual frequency of oscillation was very different from that calculated from the phase shift network component values. Also, unless a complicated feedback control circuit was employed considerable distortion was produced because output limiting was the only mechanism govern-



ing the overall gain. By using an op.amp for the gain element both of these problems are largely overcome. The high input and low output impedance of the op.amp minimises loading effects and by using a pre-set potentiometer between output and input, the gain can be adjusted so that the circuit is just oscillating. In this way an output sine wave with less than -45dB second harmonic content (relative to the fundamental) has been produced.

Integrated circuit IC1a and its phase-shift components form an oscillator at approximately 1kHz. The gain of the stage is determined by the ratio of R2 divided by R3. For oscillation to take place the gain must be at least 29. When using an op.amp with a 2-rail rather than a 3-rail supply the +v input (pin 3) must be biased to mid-rail. This is achieved by R8 and R9.

The second audio oscillator is formed by IC1b, at about 400Hz. Here the gain of the op.amp is the ratio of R17 to R15. The mid-rail biasing components are R10 and R11.

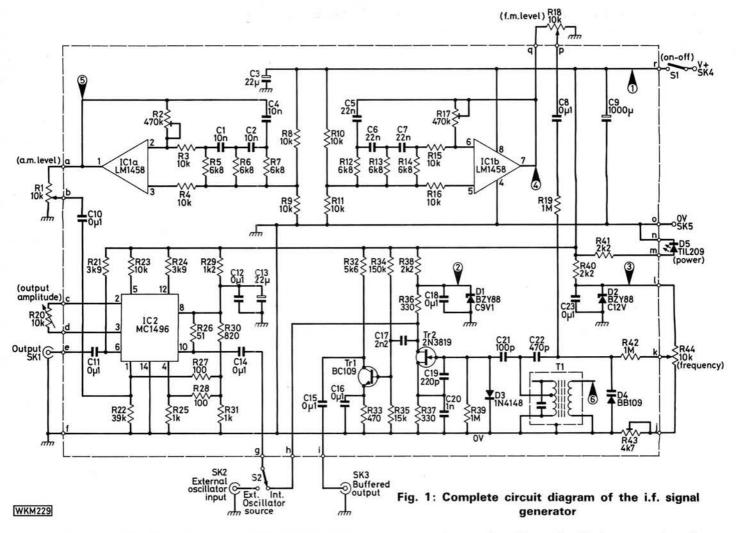
If a different frequency is required for these oscillators, then change the value of C1, C2 and C4 (all equal) and/or R5, R6 and R7 (again all equal). The components to change for IC1b are of course C5, C6 and C7 and/or R12, R13 and R14. The frequency of oscillation is given by:  $f = 1/2\pi \sqrt{6}$  RC.

The output of IC1a is applied via R1 to a balanced modulator i.e. IC2 (MC1496). In this application IC2 is operated in an unbalanced mode (R22 and R25 not equal). This means that as well as two sidebands being present at the output the carrier is also present. This is classical a.m. If required, double sideband suppressed carrier can be produced by making R22 and R25 equal at say  $27k\Omega$ .

IC2 obtains its carrier source either from the internal oscillator or from an external source depending on the setting of S2. According to the data available for the MC1496, the external source could be up to 300MHz, but no guarantees are given here for those frequencies. Two outputs are available from the MC1496, pins 6 and 12. Here the output has been taken from pin 6 with R21 and R24 providing the collector loads for the output transistors. By varying R20, the gain of the modulator can be changed, providing an output level control.

The internal carrier oscillator uses a conventional f.e.t. circuit and a cheap Toko i.f. transformer. A stabilised supply is derived from the main positive rail by R38 and D1. The frequency of oscillation is varied by altering the bias voltage on D4, a BB109 varicap diode. This can be accomplished either by changing the setting of R44 or by

applying a sine wave via C8 and R19.



A 12 volt stabilised supply is obtained for R44 by R40 and D2 and the range of frequency shift that R44 provides can be varied by R43. The method of setting up R43 is given later.

The path C8/R19 is the method of applying frequency modulation directly to the oscillator. Potentiometer R18 determines the level of modulation obtained.

Although the output voltage swing of Tr1 is adequate for driving IC2 it is not really sufficient to drive a simple frequency counter. For this reason and to eliminate loading effects on the oscillator, Tr2 is used to amplify the oscillator output.

An attempt was made to incorporate a mains power supply inside the unit but trouble was experienced with detectable f.m. at the output due to mains interference. The solution adopted was to take the power rails to terminals SK4/5 to which an external d.c. supply of 15–20 volts should be connected. If a well-smoothed mains p.s.u. is available, it can be used or alternatively two 9 volt batteries in series are suitable. There is room inside the unit to incorporate two 6–F22 (PP3) size batteries if desired.

#### Construction

All components within the dotted lines on Fig. 1 are mounted on the p.c.b. whose foil pattern is shown full size in Fig. 2. The positions of the p.c.b. mounted components are also shown in Fig. 2.

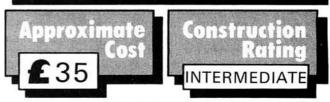
The use of sockets for the integrated circuits is recommended—be careful to insert the i.c.'s the right way round. It is probably best to leave Tr1 until last and use

the normal m.o.s. handling and soldering precautions for this device. Work systematically from one end of the board to the other, checking for solder bridges and splashes as you go.

The circuit layout does not seem to be critical as one prototype was built on Veroboard without trouble. This construction method is a good compromise if a p.c.b. cannot be obtained. The only problem when using Veroboard is in mounting the inductor T1 because of its pin spacing.

# **BUYING GUIDE**

No problems should be encountered in obtaining components for this versatile test instrument. The prototype was housed in a Verobox No. 202-21038



Practical Wireless, November 1983

### **★** components

-W Carbon Film 51Ω	1	R26
100Ω	2	R27, 28
330Ω	2	R36, 37
470Ω	1	R33
820Ω	1	R30
1ΚΩ	2	R25,31
1·2kΩ 2·2kΩ	1	R29
2·2κΩ 3·9kΩ	3 2	R38, 40, 41 R21, 24
3.9kΩ 5.6kΩ	1	R21, 24
6.8kΩ	6	R5-7, 12-14
10kΩ	9	R3, 4, 8–11, 15, 16, 23
15kΩ	1	R35
39kΩ	1	R22
150kΩ	1	R34
1ΜΩ	3	R19, 39, 42
Miniature horizo	ntal pr	
4.7kΩ	1	R43
470kΩ	2	R2, 17
inear Carbon tr	ack po 4	
10kΩ	4	R1, 18, 20, 44
Capacitors Polyester—100	V	
10nF	3	C1, 2, 4
22nF	3	C5-7
Ceramic		
= 100pF	1	C21
220pF	1	C19
470pF	1	C22
1nF	1	C20
2-2nF	1	C17
0-1μF	9	C8, 10–12, 14–16, 18, 23
Tantalum Electro	olytic-	–16V
22μF	2	C3, 13
Single-ended El	ectroly	rtic—25V
100μF	1.	C9
Semiconducto		
ntegrated circui	its	
LM1458	1	IC1
MC1496	1	IC2
Transistors		The state of the s
BC109C 2N3819	1	Tr1
2N3819		Tr2
Diodes BB109		D4
TIL209	1	D5
BZY88C9V1	1	D1
BZY88C12V	1	D2
1N4148	1	D3
1114140		



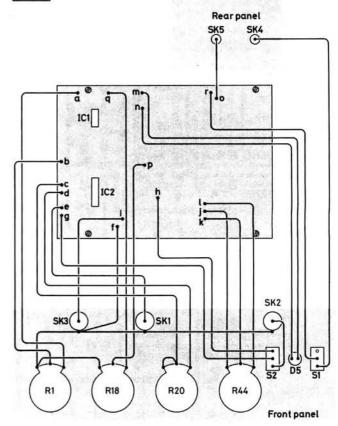


Fig. 3: Interconnecting wiring diagram between the p.c.b. and the panel mounted components

Lengths of stiff wire (resistor leads are useful here) can be carefully soldered onto the used pins and then pushed through the Veroboard, standing the transformer about 10mm above the board.

Six test point locations are provided on the p.c.b. and these should have Veropins (or lengths of stiff wire) soldered into them.

Fig. 3 shows the connections between the p.c.b. and the panel mounted components. A Verocase size  $180 \times 120 \times 65 \text{mm}$  was used to house the prototype generator—the four mounting screw hole positions shown on the p.c.b. correspond to the mounting pillars moulded into the Verocase.

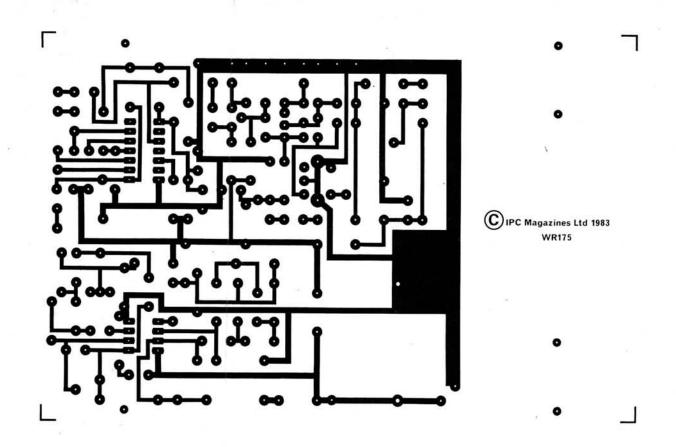
### **Testing and Adjustments**

After checking the p.c.b. for short circuits and dry joints and also verifying that the wiring is OK, switch on. Place the negative lead of a voltmeter or scope probe on the negative lead of C9 and measure the voltage on TP1—it should be at least 15 volts. Then check that TP2 is at approximately 9 volts with TP3 at 12 volts.

Next place a scope probe on TP4 and adjust R17, watching how the oscillation starts at a certain setting and then becomes more clipped as the control is advanced further. Back R17 off until the clipping is just noticeable, at which setting the harmonic content will be acceptably low. Repeat the procedure with R2 while monitoring TP5.

Place the scope probe on point B on the p.c.b. and check that the amplitude of the sine wave varies as R1 is rotated. Repeat with point P and R18. When the audio oscillators are working correctly move on to the 455kHz oscillator.

120 x 65mm; knobs (4); Veropins and p.c.b.



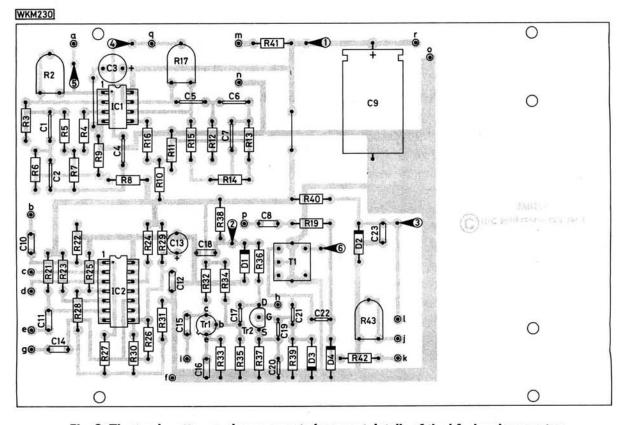


Fig. 2: The track pattern and component placement details of the i.f. signal generator

Set R43 and R44 to approximately mid position and monitor TP6. A fairly low level (approximately 600mV peak-to-peak) sine wave at about 455kHz should be seen. Now move to point I and check that a much higher level (and probably more distorted) sine wave is present. Connect a frequency counter to the buffered output socket and adjust the core of T1 until a frequency of 455kHz (or the centre frequency required) is indicated. Rotate R44 between its limits and note the high and low frequencies obtained. Adjust R43 gradually, swinging R44 each time until the desired frequency range is obtained. It may be necessary to adjust the core of T1 again as variations in R43/R44 and T1 are not independent.

The operation of the amplitude modulator can now be checked. Switch S2 to select the internal oscillator and monitor the output socket. Make sure that R1 is at its minimum setting so that no modulation is applied to IC2. By varying R20 the output amplitude should range from about 100mV to 3V peak-to-peak. Still monitoring the output, the effect of rotating R1 can be seen. The modulation depth can be seen to vary from zero to one hundred per cent. Rotate R1 back to the zero level and the f.m. effect can be checked.

Display about 10 cycles of the output sine wave on the scope and rotate R18 gradually. The effect of f.m. can be seen as a fuzziness in the sine wave towards the right hand side of the scope screen. If a spectrum analyser is available it is interesting to monitor the output with it and see the amplitudes of the side-bands vary as R18 is rotated. Any textbook which deals with the theory of f.m. will contain tables or graphs of the sideband amplitudes.

One final check is to select the external source with S2 and inject a sine wave, monitoring the output again. Only a.m. can be applied to the external source, any f.m. having

to be applied directly to the external oscillator.

### **Using the Generator**


To use the i.f. signal generator to align an i.f. strip, attach a length of coaxial cable to the output socket. Remove the braid from the free end of the cable for about 50mm, leaving the centre conductor insulated by the dielectric. For most purposes sufficient input will be injected into the i.f. strip by simply placing the end of the cable near the input. If insufficient injection is obtained a small capacitor can be connected between the cable end and the circuit under test. Potentiometer R20 can be used to reduce the level of injection to prevent overloading the i.f. stages.

If the i.f. strip is part of a complete receiver, remember to disable the receiver's local oscillator before starting the test. The a.g.c. action of the i.f. stages can be checked by varying R20 over a certain range and monitoring the a.g.c. line and the output of the i.f. strip.

A useful feature of this generator is that a.m. and f.m. can be applied simultaneously and at different frequencies. This allows the a.m. rejection of an f.m. detector to be


To set the frequency of a carrier insertion oscillator or b.f.o. for an s.s.b. or c.w. detector, set the generator accurately to the i.f. centre frequency. Then monitor the audio output of the detector and adjust the b.f.o. frequency until the audio output is at about 1800Hz. Two settings of the b.f.o. will be found to produce this output frequency, one above the intermediate frequency and one below. The setting above the i.f. will demodulate lower sideband modulation and the setting below the i.f. will demodulate upper sideband.

When using the generator to determine the response of a filter couple the output to the filter with a small



Photograph of the author's prototype showing the general layout of components

capacitor. Remember to terminate the input and output terminals of the filter with the impedances recommended by the manufacturer.



That the earliest BBC microphones were held together with Vaseline?

Before broadcasting began in Britain, the only microphones available were those used in telephones, usually with the addition of a cardboard horn attached to the mouthpiece. That was the type of microphone the world-famous soprano Dame Nellie Melba sang into during her famous pre-BBC broadcast from Chelmsford on 15 June 1920. The small range of frequencies that it could handle, and the fact that it had to be held to the broadcaster's mouth, made it unsuitable for BBC use, so the new broadcasting company standardised on the Marconi-Sykes "Magnetophone". This was a moving-coil instrument in which the sound waves directly activated a flat coil of aluminium wire within the field of a strong electromagnet that was switched on immediately before the performance of any item, and switched off again immediately afterwards. For technical reasons, the flat aluminium coil's mounting consisted of four cottonwool pads upon which it was stuck with dabs of Vaseline. Unfortunately, the coil had a tendency to fall off during transmissions, whereupon the formally attired announcer would jab his finger into a jar of Vaseline that was kept handy, re-anoint the coil and stick it back into position.

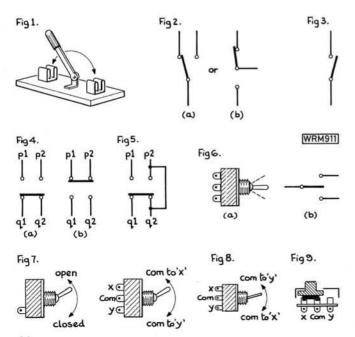
Eric Westman



### SWITCHES-1

Switches look a pretty simple, straightforward item, usually relegated to the "Miscellaneous" section of component lists in *Practical Wireless*. But in fact there are so many terms and abbreviations used to describe switches, even the sorts that the hobbyist might use, that it's a topic that baffles many readers. The Editor tells me his postbag often includes queries on switches, and so he's asked me to explain them for your benefit. First, I'll talk about the terms and abbreviations used in commonplace switches (toggle switches, slide switches, push-button switches), then go on to explore the more complicated or unusual types.

The earliest switches were the "knife" type (Fig. 1) such as you see on laboratory switchboards in the "Frankenstein" films. The insulating handle on the end of the moving blade lets you operate the switch without touching any live parts. The switch shown in Fig. 1 is single-pole, because it can control one line or pole of a circuit, and double-throw, because it can be thrown to the left to connect the moving blade to one spring clip contact, or to the right to connect it to the other spring clip contact. So it's a single-pole, double-throw switch, abbreviated s.p.d.t., and its circuit symbol would be as in Fig. 2. The moving blade is called the "com-



# Uncle Ed

mon" or "wiper" connection of the switch, and might be labelled "com" or "w" on a circuit diagram.

You could of course have just one spring clip contact (say the one on the left in Fig. 1) in which case the circuit will be **open,** with the moving blade "up in the air" as shown in the drawing, or **closed** when it's pushed down into the clip. This is known as a single-throw switch, so the abbreviation becomes s.p.s.t., and the circuit symbol is as Fig. 3.

The terms "pole" and "throw" are still used for the more modern types of switches, though often "throw" is replaced by "way" so our switch of Fig. 1 could also be described as a 1-p. 2-w. (one-pole, two-way). The term "way" is always used for rotary switches and multi-pushbutton switches where there are more than two ways. Watch out for a possible source of confusion here, as in some components (such as terminal strips) the word "way" is used to describe the number of circuit connection points available—in other words what would be called "poles" in a switch.

You could put two or more of the switches of Fig. 1 side by side and join all the handles together so that the switches can be operated together with one hand. It then becomes a multi-pole switch—two switches linked like this would be called double-pole (d.p.) or two-pole (2-p.) while three switches linked would be three pole (3-p.), etc.

### **Toggle Switches**

In toggle switches, a s.p.d.t. switch like Fig. 2 will have three terminals or tags on the back (or sometimes one on each end and one on the back for the bigger switches). You may sometimes come across one with four tags (Fig. 4). The switch operating lever or handle, properly called a "dolly", is linked to a contact-bar which can either join terminals q1 and q2, as in Fig. 4(a), or terminals p1 and p2, as in Fig. 4(b). This can be very useful if you have two circuits which are not linked together, and you want to complete one or the other but never both at the same time. Some manufacturers who make both sorts of switches distinguish between them by calling the 4-terminal version single-pole change-over (s.p.c.o.), but don't rely on that difference. Better to consider s.p.d.t. and s.p.c.o. as meaning the same thing until proved otherwise in a particular circuit. Incidentally, if you've got a 4-terminal version you can turn it into a 3-terminal one by linking p1 and q1 or p2 and q2, as in Fig. 5. You can't make a 3-terminal version into a 4-terminal one!

Whilst on the subject of using one switch to do another job, you can of course use a double-pole switch as a single-pole, either by simply ignoring one set of terminals or by linking them in parallel, which would be better practice as it will increase the current-handling capability and reduce contact resistance, of which more later.

In a similar way, you can use a double-throw switch as a single-throw, by connecting to the "common" terminal and one other, and ignoring the third.

Going back once more to Fig. 1, the old knife-switch gives you an option which isn't available on ordinary toggle switches. As well as being able to connect the "common" terminal to either one of the two end contacts, you can also leave it standing up as shown in the drawing, not connected to anything else. There is a special toggle switch that can do the same thing, and it's called a "centre-off" toggle as shown in Fig. 6, with the circuit symbol at Fig. 6(b).

In most toggle switches, the dolly lever stays in the position you put it in. But you can also get "biased" switches in which the dolly lever is spring-loaded so that it returns to its original position when you let go of it. In single-throw switches it's very often used to bias the action to the "OFF" position. In "centre-off" switches, biasing can be applied to return the dolly lever to the centre position. Sometimes both sides are biased to return to centre, in other switches one side is biased and the other is not.

#### Contacts

When a pair of switch contacts (and here a pair means two contacts of one pole, **not** as is sometimes thought by the beginner, two different poles) is opened, the current that was flowing wants to carry on, and forms an arc across the widening gap. In a.c. circuits, because the voltage falls to zero twice in every cycle, the arc will quickly be extinguished, but in d.c. circuits the arc will carry on until the contact gap gets too wide for it to be maintained. Because the arc damages the contact surfaces, it is not a good thing, and should be stopped as quickly as possible.

For a switch operating on d.c., it is best to use one with a quick-make-and-break action (q.m.b.). Some sort of spring-assisted mechanism (absolutely no connection with the biasing I talked about just now) pushes the moving contact over rapidly no matter how quickly or slowly the operator moves the dolly lever. On low-voltage d.c. (up to about 24 volts or so) the gap that the arc will jump is not very large, so it's not so important to have the q.m.b. action. In that case a simpler (and often cheaper) slow-make-and-break (s.m.b.) action will do.

There is a school of thought which says that s.m.b. switches are actually better than q.m.b. in a.c. circuits, on the principle that the s.m.b. will extinguish the arc near the zero voltage crossover, whereas the q.m.b. one may break at or near the peak of the a.c. cycle, which for 240V mains, for example, will be almost 340V ( $V_{peak} = V_{r.m.s.} \times 1.414$ ). I've never quite followed the logic of this argument, but perhaps some reader may care to enlighten me.

For switching in circuits which carry very low powers, such as signals at a.f. or r.f., contact resistance can become a problem, and the use of switches having contacts plated with gold and other exotic metals becomes essential.

Moving up a little in power levels, silver-plating becomes an adequate contact finish, but the natural tarnishing of

silver surfaces can produce poor contact. At reasonable powers (greater than about 6VA) the arc formed at making and breaking the contact will break through the tarnish. Below this, "wiping" contact arrangements are used, where the moving contact scrapes against the fixed contact and wipes the tarnish off each time the switch is operated. This may not be satisfactory if the switch is not moved for long periods. Incidentally, be warned that gold-plated contacts will not handle the same current and voltage levels as a silver-plated contact of the same size. So don't be tempted to standardise on gold-plated contact switches. They'll cost you around 50 per cent more anyway, which is another good reason.

Deciding on the relationship between the position of the dolly lever and the moving contact inside the switch is not easy. The only really reliable way is to check for continuity between the terminals with an ohmmeter whilst operating the switch. Generally, in the larger toggle switches, the contact is made on the same side as the dolly is moved to (Fig. 7), and in the miniature and sub-miniature ones the contact is made on the opposite side to the dolly (Fig. 8). If in doubt, check!

### Slide Switches


Slide switches are becoming a very popular alternative to toggle switches for low-voltage circuits, and are available in a range of sizes including some designed for direct p.c.b. mounting.

The way the contact mechanism works is shown in Fig. 9. The sliding actuator carries a contact spring strip which can be moved so that it either connects "com" to "x" or "com" to "y". It's a slow make-and-break type of course, and there is a point in the movement where neither "x" nor "y" is connected to "com". In fact, some slide switches have a "centre-off" position which can be felt as a notch when moving the actuator.


A more recent arrival on the slide switch scene is a 3-position version, equivalent to a 3-way in the terms I described earlier.

The contact mechanism arrangement of the slide switch is also used in push-button switches of the multi-gang type, of which I shall say more next month.

# **Benny**









Practical Wireless, November 1983

# BASIC **QSOs** PART 3

### G.W. Roberts GW4JXN and Ildefonso Sevilla EA7BWX

#### Social

From the shack I can see mountains/sea/moors.

I have a friend/wife/children in the shack with me.

He is a visitor/a shortwave listener.

She is a visitor.

He intends to sit his radio exam.

I am at home/at work/at a friend's house.

This is a demonstration/special station.

I have visited your country.

I hope to visit your country.

We had a nice time.

Excuse my Spanish.

I wish I could speak your language as well as you speak mine.

Can we continue in English?

May I say it in English?

May I explain it in English?

Desde mi cuarto de radio puedo ver montanas/el mar/paramos.

Tengo un amigo/esposa/hijos en el cuarto de radio conmigo.

Es una visita/un radio escucha.

Ella es una visita.

El va a examinarse de radioaficionado.

Estoy en casa/trabajo/casa de amigo.

Es una demostracion/estacion especial.

He visitado su pais.

Espero visitar su pais.

Lo pasamos muy bien.

Perdone, no hablo bien Español.

Desearia hablar su idioma tan bien como usted habla el mio.

Podemos continuar en Ingles?

Puedo decirlo en Ingles?

Puedo explicarselo en Ingles?

#### QSL

Could you please send me your QSL card. I would be very pleased to get a QSL card from you.

I shall send you my QSL card via the bureau/direct.

My name is in the American/British callbook.

Is your name and address in the callbook?

Can you give me your address and telephone number over

What is your postal code/telephone code?

This is my address and my telephone number.

Por favor podria mandarme su QSL. Me gustaria mucho recibir su tarjeta de QSL.

Le enviare mi QSL via buro/directa.

Mi nombre esta en el Call Book americano/Ingles.

Esta su nombre y direccion en el call book?

Deme su direccion y telefono ahora?

Cual es su codigo postal/prefijo telefonico?

Esta es mi direccion y mi numero de telefono.

Por favor podhreea mandarme soo kooehse ehle.

May gwstareeia mootsho raytheebeer soo tarchayta day kooehse ehle.

Desavareea ablar soo eedioma tan be-en como oostedh abla

Desdee me kwarto day radio pooavhdo ver montanas/el

Tengo oon ameego/mee esposa/eechos en el kwarto day

mar/paramos.

radio conmego.

el meeo.

Elia es cona biseeta.

Av visitahdo soo pays.

Espayro visitar soo pays.

Lo pasamos mooee be-en.

Payrdonay no ablo be-en espaniol.

Podhaymos continooar en inglays?

Pooayhdo explicarsaylo en inglays?

Pooayhdo daythirlo an inglays?

Es oona biseeta/oon radio eskootsha.

El va a eximinarsay day rahdioafithionahdo.

Es oona demonstrathion/estathion espethial.

Estoy en casa/travacho/casa day ameego.

Lay enviaray me koo ehse ehle via bwro/directo.

Me nombre esta en al Call Book amayrican/inglays.

Esta soo nombre ee deerecthion en el call book. Daymay soo directhion ee telayfono aora?

Kwal es soo codheego postal/prayficho telefoniko? Esta es me directhiom ee me noomayro day telefono.

### **Concluding Remarks**

May I thank you once more for this call, and wish you a very good morning/afternoon/evening/good weekend.

Una vez mas gracias por la llamada, y le deseo buendia/ buenas tardes/buenas noches/buen fin de semana.

Oona veth mas grathias por la liamadha, ee le daysayo booendeea/booenas tardhes/booenas notshes/booen fin day semana.

Merry Christmas and a Happy New Year.
I send you my best regards.
All the best to you and yours.
I look forward to working you again.
May I wish you 73, 55, 88 and make this my final.

Back to ... from ... who is waiting for any concluding remarks from you.

So best wishes and good DX.

Goodbye until next time/until the pleasure of seeing you again.

This is . . . signing off and clear with . . . and now standing by for a call on this frequency.

- . . . now monitoring this frequency and waiting for any call.
- . . . now changing frequency to . . .
- ... now returning to the calling channel.
- . . . now going QRT.

Felices Pascual y prospero ano nuevo. Le envio mis mejores recuerdos. Todo lo mejor para usted y su familia. Espero que podamos copiarnos otra vez. Muchos 73, 55, 88 y me despido.

El cambio para . . . de . . . que espera cualquier otra cosa.

Mis mejores deseos y muchos DXs.

Adios hasta la proxima/vez que nos encontremos.

Aqui . . . terminando con y quedando atento a la frecuencia para cualquier llamada.

- . . . ahora espero cualquier llamada en esta frecuencia.
- . . . ahora vov a cambiar a . . .
- . . . ahora vuelvo al canal de llamada.
- . . . ahora quedo en QRT.

Faylithes Paskwal ee prospayro ano nooayvo.
Lay envio mees mechores rekooerdhos.
Todho lo maychor para oostaydh ee soo fameelia.
Ayspayro kay podhamos kopeearnos otra veth.
Muchos sehtentaeetrehs, seenkooentaheetheencoh, ohshentaheeohshoh ee may despidho.
El kambio para . . . day . . . kay espayra kwalkweear otra

Mees maychores deayos ee mootshos Day Exs. Adios hasta la proxiema/veth kay nos enkentraymos.

Akee . . . terminando con ee kooendando atento a la frookooenthia para kwalkwee-er liamadha.

- . . . aora espero kwalkweer liamadha en esta frekooenthia.
- . . . aora voy a kambiar a . . .
- . . . aora vwaylvo al canal day liamadha.
- . . . aora kwaydo en cuertay.

Numbers together with th				an names — it you have seen the		Time		
1 uno 2 dos 3 tres 4 cuatro 5 cinco 6 seis 7 siete 8 ocho 9 nueve 10 diez 11 once 12 doce 13 trece	oonoh dohs trehs kooahtroh theencoh says see eh teh ohshoh nooehveh dee ehz onsay dohsay trehsay	Angel Alfonso Antonio Alfredo Andres Alberto Bernardo Benito Carlos Carmelo Cristobal	Diego Damian Dionisio Eduardo Eulogio Enrique Emilio Ernesto Francisco Federico Felix	Guillermo Gerardo Gonzalo Igancio Isidoro Jose (Pepe) Juan Joaquin Luis Leon Manuel	Manolo Miguel Pedro Pablo Pepe Ramon Ramiro Rafael Salvador Santiago Tomas	1 o'clock 2 o'clock 2.05 2.10 2.15 2.20 2.25 2.30 2.35 2.40 2.45 2.50 2.55	son la una son las dos son las dos y o son las tres me	liez cuarto reinte einticinco nedia enos veinticinco enos veinte enos cuarto enos diez
14 catorce 15 quince 16 diezyseis 17 diezysiete 18 diezyocho 19 diezynueve 20 veinte	katorsay keensay dee eh zi says dee eh ze sea eh teh dee eh zi oshoh dee eh zi nooehveh veh in teh	Days of the Sunday Monday Tuesday	week Domingo Lunes Martes	Domes Loones Martes	ss	Wednesday Thursday Friday Saturday	Miercoles Jueves Viernes Sabado	Mee ehr coless Who eh vess Ve ehr ness Sahbahdoh
21 veinte y uno 22 veinte y dos 30 treinta 31 treinta y uno 40 cuarenta 41 cuarenta y uno 50 cincuenta 60 sesenta 70 setenta 80 ochenta 90 noventa 100 cien 200 dosciento 1000 mil	veh in teh oonoh veh in teh dohs treh in tah treh in tah oonoh koo ah rentah koo ah-rentah oonoh seenkoo entah sehsenta sehtentah ohshentah nohvehntah see-ehn dohsseehntoh mill dohs mill		sh alphabet — t callsigns (distintiv	chis is used to give yo de llamada).  ah bay say deh (like the e in eh ehfeh gheh (strong H lil asheh ee hohtah (like the c kah ehleh (like the e	let) ke in hell) o in home)	M eme N ene O o P pe Q co R ere S ese T te U u V uve WW uve doble X ehkiss (equ Y ee gree ehc	ehneh oh (like peh koo ehrreh ehseh teh (lik oo (like ooveh ooveh is) ehkiss	e ehgah

For those who have some knowledge of Spanish there follows a list of the most common technical words and phrases. The pronunciation is not given.

absorption wavemeter - ondametro de adsorbcion

ammeter — amperimetro

amplifier - amplificador

amplitude modulation — modulacion de amplitud

antenna — antena

antenna matching — adaptador de antena

antenna tuning unit — adaptador de antenas

aurora - aurora

auroral - auroral

balun - balun

band pass filter - filtro pasa banda

calibrator — calibrador

carrier frequency - frecuencia portadora

coaxial cable — cable coaxial

coil — la bobina

condenser — condensador

continuous wave — onda continua cross modulation — modulacion cruzada

deviation — desviacion

dial — el dial

a digital frequency meter — frecuencimetro

directional antenna — antena direccional

disturbance — perturbaciones

dummy load — carga fantasma

earth — tierra

to earth - a tierra

fading — desvanecer

feeder — linea de alimentacion

final stage — etapa final

fixed — fijo

frequency modulation - modulacion de frecuencia

ground wave - onda de tierra

high pass filter — filtro paso alto indoor antenna — antena interior

insulator — aislador

ionosphere — ionosesfera

jack - enchufe

lightning protection — proteccion pararayo

line of sight - al alcance de la vista

log book — libro de guardia

lower sideband — banda lateral inferior low pass filter — filtro paso bajo

metal case — caja metalica

a meter - un contador

modulated wave — onda modulada

omnidirectional antenna — antena omnidireccional

operator - operador

oscillations - oscilaciones

parasitic oscillations — oscilaciones parasitas

plug — clavija

power supply - fuente alimentacion

preset - pre-ajustado

preset potentiometer — potenciometro pre-adjustado

pulse modulation — modulacion pulsatoria

to radiate - radiar

the range - el alcance

readability — inteligible

receiver — receptor repeater — repetidor

r.f. amplifier - amplificador alta frecuencia

rig - el equioamento

rotating antenna — antena directiva

rotator - rotor

satellite - satelite

selectivity — selectividad

sensitivity - sensibilidad

shielded braiding — maya protectora

sideband — banda leteral

single sideband — banda lateral unica

skip zone — zona muerta sky wave — onda espacial

sound frequency — frecuencia (audiofrecuencia)

speech processor — compresor de audio

standing wave - ondas estacionarias

switch - conmutador

transceiver - transceptor

transistor - transistor

transmitter - emisor

troposphere - tropoesfera

tuned circuit - circuito sintonizado

to tune up - sintonizar

upper sideband — banda lateral superior

valve — una valvula

variable - variable

vertical antenna - antena vertical

vertical rod — varilla vertical

voltmeter - viltimetro

wavelength - longitud de onda

Have Trio TR3200 432MHz f.m. portable transceiver in v.g.c. Would exchange for IC202(S) 144MHz s.s.b. portable in similar condition. Tel: Alan G4NMA 043886 505 (evenings and weekends) or 0438 313388 ext 485 (weekdays). Walkerton,

Have party built Juliet 31 in gauge coal-fired locomotive. Chassis nearly ready plus parts for boiler. Would exchange the lot for 144MHz transceiver or amateur radio receiver or w.h.y. Tel: Norwich 662460 (evenings).

Have Super-Colour Swinger Land Camera made by Polaroid. Would exchange for useful gear for s.w.l., 144MHz converter for communications receiver or w.h.y. M. James, "Westholme", Church Lane, Lincoln LN2 1QJ.

Have Cybernet Beta 3000 CB rig, mobile and base station antennas, gutter mount, cable, s.w.r. meter and p.s.u. Would exchange for FT-290R 144MHz transceiver or FRG-7700 receiver. J. Whittle. Tel: Great Glen 3270.

Have Datong Morse Tutor and Hi-Mound key, as new in boxes. Would exchange for h.f. RX, v.h.f. gear or Sinclair computer. Tel: 061-303 1792 (Manchester area).

Have Dymar 144MHz f.m. portable transceiver with multi charger and eight NiCad packs. Would exchange for Sinclair Spectrum, ZX81 16K plus, heavy duty beam rotator and 144MHz linear or w.h.y. Tel: Sedgley 78792 (will return call).

Have CB rig converted to 28MHz (10m) band. Would exchange for decent scanner. Tel: Stevenage 722845 (evenings).

Have Marconi TF144G signal generator 85kHz-25MHz, internal and external modulation with output level meter, working but poor condition. Also valve a.c. voltmeter. Would exchange for frequency counter or cassette deck. Mr. P. M. Blackett. Tel: 01-647 8838.

Have Realistic 50-channel PRO2002 programmable a.m./f.m. v.h.f./u.h.f. receiver cost £300, excellent condition. Would exchange for good compressor 5 to 6 c.f.m. Tel: Sunderland 675955 (after 5pm).

Have Uniden 100 CB, 7amp p.s.u., Wot-pole, cable, s.w.r./power meter as new in boxes. Also Prinzsound stereo tuner. Would exchange for short wave receiver suitable for RAE student. Tel: Stevenage 350310.

# Setting up a station?

TRIO for OSCAR

Now that OSCAR 10 is working, it's time to start thinking about working the world on 2m and 70cm. From our QTHs in and around Newport Pagnell, we regularly work through this satellite and the equipment that we use may surprise you. Although we have access to most makes, we still prefer to use a Trio 9130 and a Trio 9500. These radios are beautifully

and a Trio 9500. These radios are beautifully made and have all the facilities that you could wish for. You've seen them advertised before, so we are not going to fill the page with a list of all their features. Instead we are more than willing to demonstrate them to you in our showroom. Why not call in and see us and also see just how easy it is to use OSCAR 10, described by

Karl Meinzer, DJ4ZC, of the European Command Centre, as '...the most perfect amateur satellite yet put into earth orbit'.

TR9130 £433 TR9500 £450

STILL IN STOCK: Don't forget to look at our ergonomically designed equipment desks when you are next in the shop.

Consult the professionals

You'll find all you need at Photo Acoustics. We can offer help and advice, the chance to try out the gear and financial facilities too. We offer Creditcharge Instant Finance and accept Access and Barclaycard. Part exchange welcome.

Four minutes from the M1. Exit Junc. 14. Head for the High St., Newport Pagnell. We're at No. 58. Parking at rear, opposite, or round the corner in Silver St.



COME AND SEE US: Derek G3TGE, Roy G3TLE & Kerry G6IZF – or phone 0908 610625

### THE BELCOM LS 20 XE

The Top Pocket Transceiver

- ★ Overall dimensions only 140mm × 69mm × 26mm
- ★ Weight only 260 grams (including aerial and batteries)
- ★ Dual gate MOS FETs for improved receiver performance
- Full coverage of the 2m band with repeater shift and automatic toneburst
- ★ Switchable output power for maximum battery life 1W, 500mW or 100mW

**OPTIONAL ACCESSORIES** 

SH2	Headset (VOX built-in)
CA610	AC charger
CS612	Mobil charger
SH1	Speaker mike
SFT20	Soft case
AAA	Ni-Cd battery (4 required)
CP615	Battery carrying pack

£128 inc. VAT (Carriage £2.50)

Photo Acoustics Ltd.

• OF NEWPORT PAGNELL •

ICOM












Delivery normally within 7 days





### CP-1 COMPUTER PATCH™


At last, a really professional radio interface for your computer, offering variable shifts and an excellent built-in tuning indicator.

Mains powered, separate Mark and Space filters and a TTL interface make it simple to use.

Works with most RTTY programs to give you a system better than most integrated commercial systems. A major advance over phase lock loop demodulators used by most computer enthusiasts.

Introductory Price: £175.00

(Software may be available for your computer. Please enquire).



### Other products from ICS:

CK-2	Contest Memory Keyer	£113.00
MBA-RO	Morse/RTTY/ASCII Reader (self-contained)	£198.00
Isopole 144	2 metre vertical antenna	£36.50
AMT-1	Amtor/RTTY/ASCII/CW Terminal Unit	£275.00
cw	Receive option for AMT-1	£25.00
VIC-20 or VIC-64	Software and interface kit for AMT-1	£55.00
Com PET	stand alone AMTOR program	£45.00
AMTOR Mk.	Board (converts existing RTTY station to AMTOR)	£135.00

**ICS** 

All prices include postage, packing and insurance and VAT @ 15%

I.C.S. Electronics Limited, PO Box 2 Arundel, West Sussex BN8 0NX Phone: (024 365) 590

V/ALV/EO



0.85 6LD20



0.70 19A05

0.85

SAE for details

# COMMUNICATION CENTRE OF THE NORTH

The largest range of communications equipment available in the North. Full range of receivers, transceivers, antennas, power supplies, meters. Ali tubing – wall brackets etc.

We are the only official TRIO stockists in the North West. Full range of equipment on display. Guaranteed after sales service.

#### **RECEIVERS**

TRIO R600 Solid State Receiver	£257.60
TRIO R2000 Solid State Receiver	£398.00
JRC NRD515 Receiver	£985.00
YAESU FRG7700 Receiver	£335.00
Diawa 2m FM Receiver	£46.00
CD600A Airband Receiver	£99.00
DRAKE R7A Solid State Receiver	£1,039.00
Please send SAE for full information	and up-to-date
prices as these fluctuate to change in	sterling rates.
For the caller a wide range of Aluminium etc. at competitive prices, i.e. $12' \times 2''$ Ali	Tubing <b>£9.00</b> .
<ul> <li>+ VHF – Aircraft Band Converters and</li> </ul>	d Receivers.

Part Exchanges welcome. Second hand lists daily. Send S.A.E. for details of any equipment. HP terms. Access/Barclaycard facilities. Open 6 days a week. 24 Hour Mail Order Service.

Phone 0942-676790.

### STEPHENS JAMES LTD.

47 WARRINGTON ROAD, LEIGH, LANCS. WN73EA.

VΔ	11	/ES		6AX4GT	1.30	6KG6A	2.70	19G3	11.50
300 COOCT 0				6AX5GT	1.30 0.55 0.60	607G 6SA7	1.30 1.00	19G6	8.50 39.55
A1065	1.40	1A3	0.85 0.50	6BA6 6BE6 6BG6G	0.55	65A/	1.00	19H5	
A2293	8.80	1L4	0.50	6BF6	0.60	6SG7	1.15	20D1	0.80
QQV03-25	Α	1A3 1L4 1R5 1S4 1S5 1T4 1U4 1X2B 2D21	0.60 0.45	6BG6G 6BJ6 6B07A 6BR7 6BW6 6BW7 6C4 6C4	1.60	6SJ7	1.05	20F2	0.85
	36,50	154	0.45	6BJ6	1.30	6SK7	0.95	20E1	1.30
QQV06/40	A 16.10	185	0.45	6B07A	0.85	6SL7GT	0.85	20P1 20P3 20P4	0.65
	16.10	1T4	0.45	6BR7	4.80	6SN7GT	0.80	20P3	0.75 1.25
QV03-12	4.20	1U4	0.80	6BW6	6.20	6SR7	1.10	20P4	1.25
SP61	1.80	1X2B	0.45 0.80 1.40	6BW7	1.80 0.50 0.55 8.20 2.75 8.50 3.80	6SR7 6SQ7 6V6G 6V6GT	0.95	20P5	1.35
TT21	23.00	2D21	1.10	6C4 6C6 6CH6 6CL6 6CW4	0.50	6V6G	1.50	25L6GT	0.95
TT22	18.50		1.85*	6C6	0.55	6V6GT	0.95	25Z4G 30C15 30C17	0.75
U25	1.15	2K25 2X2 3A4 3AT2	16.95	6CH6	8.20	6X4	0.95	30015	0.50
U26	1.15		24.50 *	6CL6	2.75	6X4WA	2.10	30C17	0.50
U27	1.15	2X2	1.15	6CW4	8.50	6X5GT	0.65	30C18	2.45
U191	0.85	3A4	0.70	6CX8	3.80	6Y6G	0.90	30F5	1.15
U281	0.85 0.70	3AT2	2.40	6CX8 6D6	0.70	6Z4 7B7	0.70	30C18 30F5 30FL2	1.40
U301	0.65	3A4 3AT2 3D6 3D22 3E29 3S4 4B32	0.50	6F6	1.60	7B7	1.75	30FL12 30FL14	1.25
U600	11.50	3D22	23.00	6F6GR	1.10	8BN8	2.95	30FL14	2.15
11801	0.90	3F29	19.00	6F7	2.80	9D2	0.70	30L15	1.10
UBC41 UABC80 UAF42 UBF80	1 20	3E29 3S4 4B32 5B/254M 5B/255M	0.60	6CY5	1.15	9D6	2.90	30L17	1.10
IIARC80	0.75	4B32	18.25	6F8G	0.85	10C2	0.85	30P12	1.15 1.25
IIAFA2	1.20	5B /254M	16.90	6F12		10510	0.70	30PL13	1.25
LIRERO	0.70	5B/255M	14 50	6F12 6F14	1.15	10P13	1.50	30PL14	2.45
UBF89	0.70	5B /258M	12.50	6F15	130	11E2	19.50	30PL14 35L6GT	1.40
UCC84	0.85	507230IVI	20.00	CE17	2.20	11E2 12A6	0.70	35W4	0.80
IICC85	0.70	EDACY	1.20	0017	0.75	12AT6	0.70	35Z4GT	0.80
UCC85 UCF80	1.30	FUAC	0.75	CE24	1.75	12AT7	0.65	50C5	1.15
UCH42	1 65	5VAG	0.75	0F24 6F22	10.50	12AU7	0.60	50C5 50CD6G	1.35
UCH81	0.75	EVECT	0.75	CEU0	4.30	12007	0.95	75B1	1 25
UCL82	0.75	573	1.50	CCAO	1.06	12AV6 12AX7	0.65	75C1	1.25 1.70
	1 25	57AC	0.75	CCHOA	0.06	12006	0.90	76	0.95
LIEBU	0.75 0.95 1.35 0.95 0.95 0.95	574GT	1.05	Aonoa	1.60	12BA6 12BE6 12BH7	1.25	76 78	0.95
UF41 UF80 UF85	0.95	6/3012	0.90	614	1.35	12BH7	1.95	80	1 70
UL84	0.95	EAR?	0.30	E MANA	2.00	12BY7A	2.30	85A2	1.40
UM80	0.90	6407	1.15	6 I5	2 30	1208	0.65	0074	2.55 *
UM84	0.90 0.70	6465	0.60	6 ISGT	0.90	12E1	10 05	807	1.25
UY82	0.70	EAHE	1.15	6.16	0.50	12.15GT	0.55		1.90 *
LIVES	0.95	FAKS	0.65	6 16/4/	0.00	12K7GT	0.70	813	19.32
UY85 VR105/30	1.25	6VK8	0.00	6 IEEC	2.05	12K8GT	0.80	0.0	88.50 *
VR150/30	1 25	EALE	0.00	61560	2.00	12E1 12J5GT 12K7GT 12K8GT 12Q7GT 12SC7 12SH7	0.60	829B	14.00
X66	0.95	601510	0.85	61116	E 0E	12507	0.65	832A	8.90
X61M	0.95 1.70	CALL	4.20	6000	0.00	12567	0.65	866A	3.80
XR1-6400/	1.70	CANAG	1.50	DK/	0.60	12SJ7	0.70	866E	625
VIII-04001	125.00	CANDA	2.50	DKUD	9.30	12507	1 45	931A	13.80
Z759	19.00	CADA	2.00	DLDM	2.60	1250707	0.85	954	0.60
Z749	0.75	CADE	3,90	61 CCC	2.50	1230/01	0.70	955	1.20
Z800U	2.45	CAOCIA	1.00	GLECT	2.00	1202	0.70	956	0.60
Z800U Z801U	3.45 3.75	6AQ5W 6AS6	1.80	6F14 6F15 6F17 6F23 6F24 6F33 6F24 6F33 6F48 6G18A 6G18A 6G18A 6G16 6J4 6J5 6J5 6J5 6J5 6J5 6J6 6J6 6J6 6J6 6J6	1.25	12SQ7GT 12SQ7GT 12Y4 13D3 13D5	0.70	957	1.05
Z803U	16.00	CATE	0.00	61.10	0.00	13D5	0.80	1625	1.80
Z900T	2.45	6AS6 6AT6 6AU6	3.40 1.00 1.80 1.15 0.90 0.60	6L6GT 6L7G 6L18 6LQ6	0.70	14S7	1.15	1629	1.85
25001	2.40	DAUD	0.00	bLUb	255	1437	1,13	1025	1,65

6AV6

Telephone enquiries for valves, transistors, etc retail 749 3934, trade and export 743 0899.

> COLOMOR 907/3530 London (ELECTRONICS) LTD. 170 Goldhawk Rd., London W.12

\*SPECIAL QUALITY
POSTAGE: £1-£3 45p; £3-£5 55p; £5-£10 60p; £10-£15 75p; £15-£20 90p; over £20 free
PRICES MAY VARY Delivery by return of post.

Tel. 01-749 3934 Open Monday to Friday 9-1 pm, 2.00-5.30



### by Rev G.C. Dobbs G3RJV & Colin Turner G3VTT PART 1

I remember well my first venture into phone on Top Band. It was in the days that a.m. ruled. I had built the obligatory valve transmitter for Top Band: EF50 v.f.o., EF50 buffer and 807 p.a. with cathode of the 807 keyed for c.w. operation. Then following the advice of an old timer I put a carbon microphone in the key socket and shouted into it. Lo and behold—amplitude modulation . . . and a sore throat. It all seems so complex in these days when single side band holds sway. What we offer here is a simple means of being able to put a voice transmission onto an amateur band.

Each year my family and I leave the safety of Birmingham and make a sojourn in Kent to the G3VTT household. During these visits we usually make time from wife pacifying and child amusing to work on some project in the shack. On one such visit I found Colin towards the end of making a little double sideband suppressed carrier (d.s.b.s.c.) transmitter for Top Band and we completed the project together. I liked it. Practically nothing in the box

## **BUYING GUIDE**

The Jackson air-spaced capacitors used in this unit are available from Bi-Pak Semiconductors. The SBL-1 double balanced mixer is obtainable from Ambit International. Neosid Small Orders have a kit, PW80, for inductors L1 and L7 priced £1.50 including post and packing. The author's prototype was housed in a box obtainable from Minffords of Sun Street, Ffestiniog, Gwynedd LL41 4NE. All other components are readily available from advertisers in this magazine.



and it put a useful signal onto the 1.8MHz (160m) band. The circuit appeared shortly afterwards in SPRAT, the journal of the G-QRP Club¹ and was named BREN after Colin's long suffering wife. Several G-QRP Club members built the transmitter with success. Bristol even produced a small 1.8MHz band net of people using the design. I have added a little to the circuit, standardised the components for ease of purchase, presented a p.c.b. layout and we now offer it to wider audience as the PW Dart.

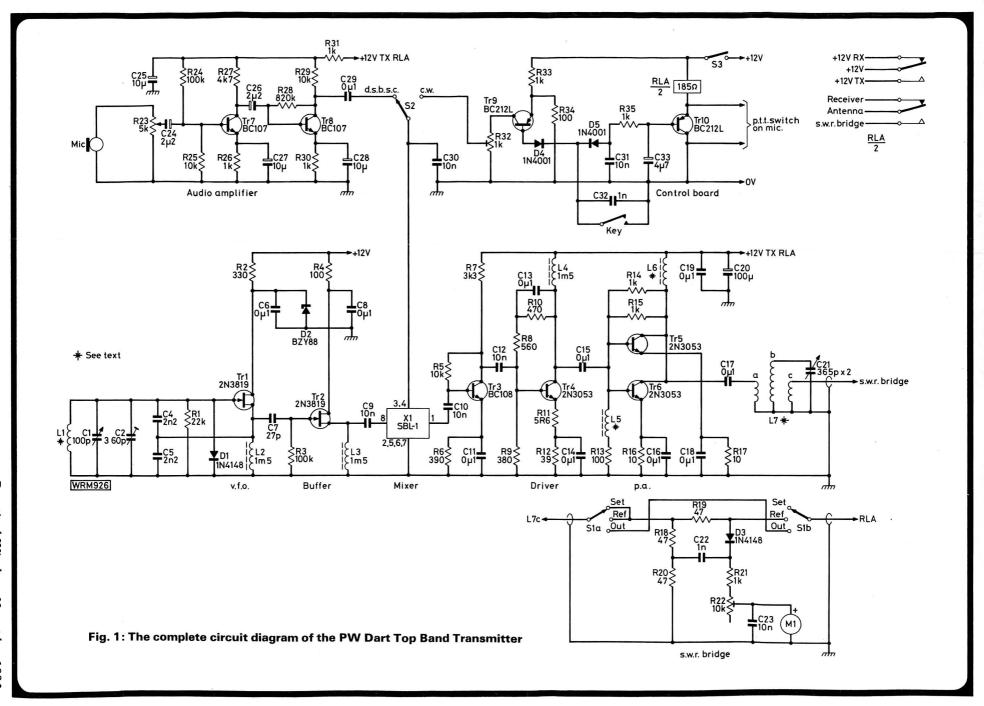
The circuit offered has several advantages. It uses cheap bipolar devices plus a couple of common f.e.t.s. together with standard inexpensive components. The circuitry is simple enough for most amateurs to tackle. It has been built without problems by a number of people. But best of all, it puts a useful couple of watts onto the 1.8MHz band on c.w. and the d.s.b.s.c. signal is of good quality and taken by most people for an s.s.b. transmitter. Many modern multiband transceivers do not offer a 1.8MHz band option and this is a simple way to get on that band.

What are we talking about when referring to d.s.b.s.c.? Well, it is an amplitude modulated signal in which the two sidebands are transmitted but the carrier is removed.

### The Circuit

The complete circuit of the transmitter is shown in Fig. 1. The key item in the circuit is the mixer, it is the splendid SBL-1 Double Balanced Mixer module. The v.f.o. signal on 1.8 to 2MHz is fed into one port and, in theory, no signal will emerge at the output port (pin 1) unless the mixer is unbalanced with a signal on the third port. If this port is supplied with an audio signal, a double sideband r.f. signal will emerge—suppressed carrier because it only appears in response to the audio input. If a d.c. voltage is keyed onto the third port a keyed c.w. signal will emerge. In practice a little of the v.f.o. signal will leak through the double balanced mixer (d.b.m.) but with careful construction and layout this leakage is minimal.


The v.f.o. is a simple common drain Colpitts Oscillator, Tr1, with a single buffer stage, Tr2. The output from the source of Tr2 gives a reasonable match into the d.b.m. The Power Amplifier Board may lack sophistication but uses inexpensive devices in a linear arrangement to produce some 2 watts of output. It consists of a pre-driver BC108, a driver 2N3053 and a pair of 2N3053 transistors



in the final. Other similar bipolars will probably give much the same results. The audio signal comes via a very scant two-stage amplifier, Tr7 and Tr8, which has more than adequate gain for full output from a cheap medium impedance CB type microphone. I hate microphone hugging and found even without full gain I could hold the microphone almost a metre from the mouth. The transmitter may even be capable of the "marble hall" effect that Italian s.s.b. operators seem to love. The key operates two d.c. switches Tr9 and Tr10. Keying produces a voltage through Tr9 onto a preset R32 which provides the d.c. voltage for the c.w. signal. Keying Tr10 operates a relay, RLA1, with a degree of hold on provided by C33 to give a semi-break in effect. On d.s.b.s.c. operation the "press-to-talk" switch shorts out Tr10 to put the circuits onto transmit. The two-pole changeover relay contacts switches the antenna between the transmitter and receiver and also provides 12VTX on transmit and 12VRX on receive from the 12 volt power line.

The output from the transmitter is tuned by a single tuned circuit, L7/C21, which has two small input and output link windings. This gives a low impedance output but most operators on Top Band cannot provide a  $50\Omega$  antenna . . . oh for the space of the dipole! So an integral s.w.r. bridge circuit is provided on the output. The circuit chosen has several advantages in that not only is it simple but also it offers impedance protection to the p.a. tran-

sistors and allows tuning-up to be a simple three switch action. The bridge is a resistive s.w.r. bridge based upon the Wheatstone Bridge beloved of physics masters. Resistors R18-20 provide three arms of the bridge, the fourth being the impedance of the antenna. When the output "sees"  $50\Omega$  the sensing circuitry, D3/C22, are at a null and the



### \* components

He	SIST	ors		
Cal	chan	Eilm	111/	50

Carbon Film	1W 5%	
5.6Ω		ŀ
100	2	F

1027	2	HID, 1/
39Ω	1	R12
47Ω	3	R18-20
100Ω	3	R4, 13, 34
330Ω	2	R2, 9

 $390\Omega$  1 R6  $470\Omega$  1 R10  $560\Omega$  1 R8

**R28** 

 $4.7k\Omega$  1 R27  $10k\Omega$  3 R5, 25, 29  $22k\Omega$  1 R1  $100k\Omega$  2 R3, 24

Midget Potentiometer

5kΩ 1 R23

Vertical pre-set

820kΩ

1kΩ 1 R32

Horizontal pre-set  $10k\Omega$  1

Capacitors

Monolithic Ceramics

1nF 2 C22, 32 10nF 6 C9, 10, 12, 23, 30, 31

0·1μF 7 C6, 8, 13-15, 19, 29

R22

Polystyrene

27pF 1 C7 1nF 1 C3 2·2nF 2 C4, 5 Electrolytic (axial)

4.7μF 16V 1 C33 10μF 25V 3 C25, 27, 28

Electrolytic (p.c.b. mounting) 2·2μF 16V 2 C24, 26

100μF 25V 1 C20

Miniature Layer Polyester

0·1μF 4 C11, 16-18

Miniature Trimmer

3-30pF 1 C2

Air-spaced Variable

100pF 1 C1 2 gang 365pF 1 C21

Semiconductors

Diodes

BZY88 1 D2 IN4001 2 D4, 5 IN4148 2 D1, 3

Transistors


BC107 2 Tr7, 8 BC108 1 Tr3 BC212L 2 Tr9, 10 ZN3053 3 Tr4-6

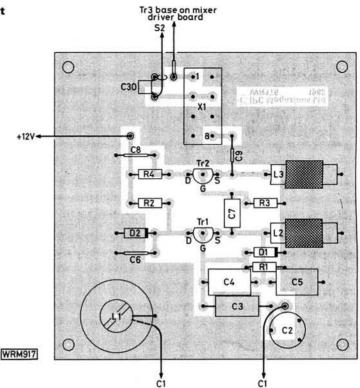
ZN3819 2 . Tr1, 2

#### Miscellaneous

p.c.bs; s.p.d.t. miniature toggle switch (2); 4p-3w wafer switch; 12V 2 pole changeover relay 185Ω coil; 1.5mH r.f. choke (3); ferrite beads (2); T68-2 torroids (2); SBL-1 double balanced mixer; 200μA moving coil meter (see text); 6:1 slow motion tuning control; 32 s.w.g. & 28 s.w.g. enamelled copper wire; case (see text).

Fig. 2: Full size p.c.b. track pattern and component placement of the v.f.o./mixer board





meter should read zero. So an external a.t.u. can be adjusted to obtain this match. This form of bridge is especially useful since even with a severe mismatch the transmitter output is always loaded by R18 and R20 which should be enough to stop the output transistors curling up their toes.

The tuning-up procedure is simplicity itself. The switch, S1, is placed in the SET position where it acts as an r.f. indicator. Capacitor C21 can then be adjusted for peak reading. The switch is then turned to the REF position where it acts as the resistive bridge. The external a.t.u. can then be adjusted for the minimum reading on the meter. The transmitter should now be matched and S1 can be moved to the OUT position which cuts out the resistive bridge and allows all the r.f. into the antenna. It is possible to tune up very quickly using this three step procedure without risk to the p.a. stages and only radiating a very low signal.

### Construction

Most of the transmitter is built on three small boards; a v.f.o. Mixer Board, a Power Amplifier Board and an

Audio/Changeover Board.

The v.f.o./Mixer Board is mounted in a small screened box within the body of the transmitter. The prototype used a diecast aluminium box 114 × 89 × 51mm in size, although any sturdy box would serve the purpose. Some constructors seem to have problems with stability in the v.f.o.s. In practice I have found that if a v.f.o. is built to be dropped from 9000m, it will probably be stable! The tuned circuit uses a toroid former which although not favoured by some for v.f.o. tuned circuits, seems to be very stable at this sort of frequency. Capacitor C1 should be a good airspaced capacitor of some 100pF, these can be very expensive though can be found on the surplus market, (but can't everything). In fact a value slightly over 100pF would be useful as with this value the v.f.o. barely covers the whole of the band. Capacitor C2, a semi-airspaced variable trimmer, sets the band edges. The critical fixed components are the capacitors C3, 4 and 5, these should be high quality temperature stable components. The prototype used polystyrene types but good quality silvered mica capacitors would also be suitable.

One of the problems of a simple d.s.b.s.c. transmitter is v.f.o. leakage through the mixer giving an unacceptable carrier level before the audio signal is applied. Short leads around the SBL-1 mixer, with good screening, are required. The SBL-1 is mounted on the v.f.o. printed circuit board within the v.f.o. case and the circuit board has a large copper ground mat around the mixer module as shown in Fig. 2. The filter capacitor, C30, although shown as part of the Audio Amplifier board in Fig. 1, is mounted as close as possible to the audio input port, pins 4 and 5, of the SBL-1. The mixer output capacitor, C10, is not board mounted but forms the connection between the output port of the SBL-1 on the printed board and a lead-through to take the signal out of the v.f.o. enclosure. The input and output leads to the mixer are all screened cables.

The tuning coil in the v.f.o., L1, is wound on a T68-2 toroidal core, and this core should be physically secure. The coil is 45 turns of 28 s.w.g. enamelled copper wire. The prototype was mounted onto the p.c.b. with a plastics OBA bolt and held above the board with a large plastics pillar. The tuning requires some form of slow motion drive; the inexpensive little 6:1 epicyclic drives seem suitable for this application. They are easy to use, reasonably smooth, and a circular scale made of metal or stiff card can be mounted onto the portion of the reduction shaft in front of the main gearing. It is wise to build the v.f.o. first and test it in its own right, if only by listening for it on a receiver.

Part 2 of this article will deal with the audio amplifier/changeover board and p.a. board.

Readers who intend to operate the PW Dart should be in possession of the appropriate licence issued by the Department of Trade and Industry to those who have passed the City and Guilds Radio Amateurs' Examination. Details may be obtained from: The Department of Trade & Industry, Radio Regulatory Department, Amateur Licensing Section, Waterloo Bridge House, Waterloo Road, London SE1 8 JA.

# RESULTS RESULTS RESULTS



# RESULTS RESULTS RESULTS

### by Neill Taylor G4HLX

The Practical Wireless 144MHz QRP Contest on 19 June 1983 was very well supported, with 160 entries received, making it one of the most popular single-band v.h.f. contests in the UK. Seventy of the entries were from single-operator stations.

For many entrants it was their first go at a v.h.f. contest, but there were also plenty of established clubs and groups active. The overall winners, the Blackwood Amateur Radio Society GW6GW/P fell into both of these catagories since they are a well-known group in v.h.f. contests, but in this event their operators were all newcomers having their first taste of contest working. From their site near Abergavenny they achieved an impressive lead which gains for them the winners' cup.

Runners-up G4LDR/P on Win Green Hill in Wiltshire, and third-placed G3UFB/P on the South Downs in East Sussex receive certificates.

The leading single-operator, John Otley G4CYA, at his home QTH in Sheffield receives a certificate, as do the second and third placed single-operators, G3JXN in Ealing, West London, and G8KQW in Harefield, Middlesex.

Certificates are also awarded to the leading fixed station, G6OOZ (multioperator) at Meopham in Kent, who just kept G4CYA from taking this title too, and to the leading Scottish station, GM6WIX/P, whose signals from the Keir Hills in Dumfriesshire were heard by many in the south.

Congratulations to the winners and to all who gained certificates, as well as to the many others whose efforts brought them close to the top of the results table.


### Logs

The standard of the logs submitted was high, by-and-large, although a few entrants had not read the rules carefully enough. Almost all stations lost some points during adjudication due to logging Practical Wireless, November 1983

errors, and a large number of stations lost a considerable proportion of their scores. On the other hand a couple of entrants, unable to count up the number of squares they had worked, will find they now have more points than they claimed!

Cross-checking the logs revealed all manner of errors, though the most common mistake was the dropping of the /P suffix from a callsign, or occasionally the adding of one which wasn't there. In some cases this could be found in many logs in contacts with the same station, suggesting that the fault was in the sending, rather than the receiving, operator.

With a few exceptions, however, if a callsign or QTH Locator was incorrectly logged, both stations involved lose a point. If a station had serious errors in all its claimed contacts in a given square, that square is not counted as a multiplier. A few stations have come to grief on this—when working a station in a rare square it pays to take particular care that the information is correctly sent and received.



E17DG/P on Three Rock Mountain, ten kilometres south of Dublin placed thirtyfirst overall, fourth single-operator and only E1 entry

The numbers of QSOs and QTH Locator squares worked as shown in the results table are *after* the above process has been applied.

Unmarked duplicate contacts found in the logs were penalised by loss of both QSOs, or by more severe loss of points if they occurred frequently. Most entrants seem to have been careful about this.

### Stations

Many entrants seem to have put a great deal of effort into their stations, particularly with regard to the antenna system and site from which they operated.

As regards equipment, 57 per cent of stations in the results table used a Yaesu FT-290R as their main transceiver. A further 9 per cent used an Icom IC202, and 8 per cent used a Yaesu FT-221R or FT-225R, the remainder using one of the many other popular multimodes, in fairly equal numbers. Sadly, only one station, G8INR, used a home-brew transceiver, although many users of commercially-made equipment reported the use of home-made accessories such as speech processors, receive pre-amplifiers, or power supplies.



G6VFR/P on Clee Hill, Salop placed thirtythird. The car is "home-brewed"

A wide range of antennas were used, as can be seen in the results table, and many of these were home-built, chiefly from the designs published in *Practical Wireless* (and re-printed in the *Out of Thin Air* Booklet). However, the single most popular antenna was the Tonna 9-element Yagi, used by 18 per cent of entrants.

Sites used ranged from sea level to 1000 metres above (GM3NHQ/P, who "took the opportunity of joining the contest while out climbing" on Ben Vorlich for an hour or so). A number of extravagant locations were used, and in all 22 stations operated from a height of 400 metres or more above sea level.

### **Conditions**

Many groups arrived on site to find a good tropospheric lift to the continent underway, which ceased in most parts of the UK just before the start, or for the lucky ones just after the start, of the contest. Comments received show the variety of times at which the lift ended:

"Excellent conditions the previous evening . . . . died rapidly 'till at 0830 it was 'average'."—G6DRT/P (in AK square)

"Band closed about  $\frac{1}{4}$  hour before contest started."—G8VVY/P (YL square)

"A tropospheric duct into Denmark and N. Germany... continued to improve into the (Saturday) night... provided several very useful DX contacts in the early stage of the contest before it finally collapsed around midmorning."—G6VFR/P (YM square)

"Conditions . . . after a superb early start, faded by lunchtime."—
G4SDK/P (YM square).

General views of conditions were very varied, due, it would seem, to differing expectations of distances to be worked on QRP from a good site. A selection of views:

"No exceptional conditions—band was fairly flat."—G6PUS/P (ZK square)

"Excellent conditions."—G6EKR/P (AL square)

"Conditions seemed to go through a little dip on Sunday."—GM4RGC/P (YQ square)

"Excellent tropospheric conditions."— GM3NHQ/P (XQ square)

"Above average throughout, especially first thing."—G4SFY/P (AM square) "Slightly above average but no 'real' DX heard."—G3JXN (ZL square)



G4LDR/P on Win Green Hill in Wiltshire—runners-up. Operators are G4RLF (right) and G4LDR (left)

The winners made good use of the early lift:

"Propagation on the Saturday evening when the station was set up was near perfect . . . very good conditions (at start of contest) enabled Steve (GW6TGX) to score at a rate of more than one a minute even with no previous contest experience . . . propagation slowly decayed . . . only one EI and a noticeable lack of French stations."—GW6GW/P (YL square).

### Weather

After a long spell of mediocre and downright bad weather, the superb conditions on the day brought many comments such as these:

"WX unbelievable—must have been in high 70's, possibly low 80's."— G8VVY/P

"How did PW negotiate such good WX?"—G4SDK/P

"Too hot at times—overcome by flies."—G6PHF/P

"All operators and loggers were sunburnt by the end of the day."— G6NOL/P

### Signals

Many operators were appreciative of the generally cleaner sounding signals produced by the 3 watt power limit. Comments included:



G6MTH/P on Harts Hill near Nuneaton, Warwickshire—placed thirtysecond. From left to right G6REO, G6MTH, G6OQV, G6MTG, G6HQT

"QRP produced a lot less QRM than had been known in previous contests from the site."—GW6GW/P

"In one of the best reception sites in England, there was relatively little interference in spite of the many stations involved."—G6VFR/P

"Suffered very little QRM."— G6NOL/P

"So nice to work the band when it is not dominated by stations running full legal power (or more!) and 20 Yagis at 90m above ground."—G6EKR/P

There were at least four cases of two stations sharing the same hilltop, in each case with apparently no problems. For example:



G6LJO/P Yellow Welly Contest Group near Bulkely, Cheshire placed eighteenth

Practical Wireless, November 1983

"Another station turned up and found me in his 'favourite spot' . . . after a friendly chat he successfully worked from a position only 7m away."—GW6PKK/P

"We did not experience any QRM from other station not far away on same hill."—GM4RGC/P

Only a few entrants reported being troubled by bad signals, and in most of these receiver problems seem the most likely explanation as high gain pre-amps were in use. Nevertheless, a QRP signal can be broad if the TX is overdriven, and from a good site with a high gain antenna can cause considerable splatter at other stations. However there is no doubt that the standard of signals was generally much higher than in "open" contests. There were, of course, some higher power stations active, just "giving a few points away".

### **General Comments**

The contest was enthusiastically welcomed by most entrants:

"Very enjoyable contest."— G4LDR/P

"Has filled a gap in the contest calendar."—G6EKR/P


"Very worthwhile . . . just showing what can be done with 3 watts."—G6EPN/P

"Most enjoyable contest that gave everyone a fair chance."—G4SFY/P "Very enjoyable and friendly."— GW6PKK/P

"Truly a contest among contests—I loved every minute of it."—G4EZZ/P "A chance to show what can be done with QRP."—G6NOL/P

"It makes a change to be on equal terms as far as power goes."—
G4SIQ/A

The many newcomers to the contest



G8BGU/P Hedley on the Hill, near Newcastle-upon-Tyne. North East Radio and Communications Club placed joint seventysixth

scene seemed to find the experience worthwhile, e.g.:

"Our first attempt and we all found it immensely enjoyable."—G6MTH/P

"Much was learnt."—G6PUS/P and their presence on the band was appreciated by others:

"Nice to come across so many new callsigns."—G6EKR/P

Some were surprised at what QRP could do:

"The thrill of working that far west of Wales on  $1\frac{1}{2}$  watts and a quarter-wave almost equals IW0 on 100 watts!"—G6BHS/P

One regret was the general low level of activity on c.w.:

"Disappointed at the lack of CW activity—just two c.w. contacts made."—G4SDK/P

"No takers on c.w."—G3JXN

This was unfortunate as c.w. is so well suited to very low power operation.

G4PUP/P on Ditchling Beacon in Sussex—from where they gained seventh place in the results

Practical Wireless, November 1983

The scoring system was something of an experiment and seems to have been generally well-received.

"Simple, easy to work out and gave the added enjoyment of QRA chasing."—G4SFY/P

"Contacts x squares scoring system kept the beams turning and not all facing east."—GW6GW/P

"Straightforward and just about right."—G4SDK/P

Others were less sure:

"Not too sure if I like the scoring system."—G6NOL/P

and some had pre-conceptions about who would benefit from it:

"Scoring system penalised stations who operate near the coast."—
G6DRT/P

"QTH squares multiplier does really act strongly in favour of stations able to run portable from a good high point in central England."—G6VFR/P

although these views are clearly not borne out by the results, the first 20 places containing only two stations in ZL square and only one each in ZM, YL and YM, despite 41 per cent of stations being located in these squares.

Of course any scoring system is liable to create some geographical bias, although propagation conditions are likely to create even more. G3JXN is probably most realistic:

"Scoring system simple and, I would have thought, fair to all except those in Scotland and West Wales! Not many of them about I suppose."—G3JXN

This was one reason for awarding a certificate to the leading Scottish station, the leading English and Welsh stations receiving certificates anyway in other categories, and there being insufficient entries from GI or EI to warrant a separate award there.

Almost all entries carried a comment such as

"Here's looking forward to the next one."—G4SFY/P

"Hope it will become an annual event."—G6EKR/P

and some took it as a foregone conclusion that it would be:

"Will certainly take part next year."—G6NOL/P.

Accordingly, it is intended to repeat the event, the provisional date being 17 June 1984, 0900–1700GMT (an hour later than this year), along very similar lines, although some minor changes in the rules are likely.

In conclusion, many thanks to all who took part and submitted entries, and let's hope for an equally popular event next year.

	Name	Callsign	Score	QSOs	Squ's	Sing	ΩТН	Antenna <sup>1</sup>	a.s.l.	TX/RX
1	Blackwood ARS	GW6GW/P	9960	332	30	1 -	YL	9Y	430	FT-290R
2	Neil Underwood & Martyn Wright	G4LDR/P	8845	305	29	_	YK	6Q.	280	TS-770
3	Neil Brinkworth & Colin Richardson	G3UFB/P	8580	286	30	_	ZK	16Y	210	FT-221R
4	Three Counties ARC	G4RRA/P	8086	311	26	-	ZL	12Z	260	FT-221R
5	Warrington RC	G6WRC/P	7704	321	24	_	ZN	2 × 16Y	460	TS-700S
7	Durham ARC B. H. Philipp & others	G6ROL/P	7440	240	31	-	YO	17Y	680	FT-290R
8	East Kent RS	G4PUP/P	5550	222	25	-	ZK	14Y	250	IC-251E
9	Fylde Coast Contest Group	G6EKR/P G4ITR/P	5538	213	26	-	AL	19Y	40	IC-202S
10	Worthing & District ARC	G3WOR/P	5292 5175	252 225	21 23	_	YN ZK	10P 2 × 16Y	430	TR-9000
11	Telford & District ARS	G6NOL/P	4899	213	23	_	YM	13Y	200 490	FT-290R FT-290R
12	David Lloyd & Roger Bullock	G6CLX/P	4693	247	19	_	YN	12Z	310	IC-211E
13	Ray Walton & others	G4RWT/P	4600	200	23	-	AL	14P	130	FT-290R
14	Ian Burns & Simon Thornton	G600Z	3969	189	21	_	AL	17Y	160	IC-202
15	John Otley	G4CYA	3880	194	20	S	ZN	2 × 12Z	220	IC-202E
16	A. R. Thompson & R. Daniels	G6HUN/P	3859	227	17	_	ZL	9Y	310	IC-202S
17	Tim Wander & Mike Beach	G6GUX	3820	191	20	_	ZM	16Y	0	FT-290R
18	Yellow Welly Contest Group	G6W0/P	3640	182	20	-	YN	15Y	280	IC-251E
19	Harlow & District ARS	G6BUT/A	3586	163	22	_	AL	14Y	90	FT-225R
20	Ray Baker & others	G4SFY/P	3542	154	23	-	AM	17Y	70	FT-221R
22	South Dorset RS  Dr. John Tindle	G4SDS/P	3540	177	20	_	YK	9Y	180	FT-221R
23	Michael Robertson & Thomas Gemmell	G3JXN	3420	190	18	S	ZL	11Y	80	FT-221R
24	Bug Bashers Contest Group	GM6WIX/P GW4TTU/P	<b>3340</b> 3315	<b>167</b> 195	<b>20</b>	_	YP	8Y	370	FT-290R
25	Mark Wheeler & Clive Wankling	G6DOD	3281	193	17	_	YL ZL	13Y 2 × 9Y	550	FT-290R
26	Dave & Bill Contest Group	G8COI/P	3276	156	21		ZL	2 × 9 Y	180 310	FT-290R FT-290R
27	N. Barrington & M. A. Ray	G4PUZ/P	3268	172	19		ZL	16Y	270	FT-290R FT-290R
28	lan Lamb	G8KQW	3249	171	19	s	ZL	20Y	90	TS-700
29	Michael Dent & David Andrew	G6PHF/P	3197	139	23	_	YO	8Y	630	FT-290R
30	David Flanagan	GW6PKK/P	3006	167	18	S	YN	5Y	260	FT-290R
31	Robert Loftus	EI7DG/P	2904	121	24	S	WN	13Y	450	IC-202S
32	John Hackett & others .	G6MTH/P	2788	164	17	_	ZM	19Y	190	FT-290R
33	Dr. Kevin Tyler	G6VFR/P	2640	165	16	S	YM	5S	480	IC-260E
34	Julian Tether	G6LOH	2628	146	18	S	ZM	17Y	170	FT-290R
35 36	Stephen Aram & Michael Hainge	G6SRY/P	2580	172	15	-	ZL	13Y	240	FT-290R
37	Lincolnshire Yellow Bellies	G4PYD/P	2574	143	18	<del></del> -	AN	16Z	120	FT-290R
38	Douglas Valley ARS Robert Tribe	G3BPK/A	2540	127	20	_	YN	12Y	100	TS-700G
39	The 456 Group	GW6HEW/P G4SQJ/P	2533 2502	149 139	17 18	S	YM	11Y	480	FT-290R
40	Peter Hutchinson	G6DRT/P	2489	131	19	s	ZK AK	13Y 8Y	210	FT-290R
41	E. W. Harvey & K. Hickey	G4TNQ/P	2430	162	15	_	ZK	19Y	210 220	TR-9000
42	Brighton & District RC	G4GQR/P	2420	121	20	_	ZK	9Y	250	TS-700G FT-221R
43	A. P. Pevy & others	G8NID	2353	181	13		ZL	16Y	110	FT-707 <sup>2</sup>
44	B. C. Kates & P. M. Crayden	G4LGK/P	2329	137	17		ZK	9Y	230	FT-290R
	T. Slack & P. Thompson	G4ANW/P	2145	143	15	-	ZK	16Y	240	FT-290R
46	Ibstock ARS	G6AAA	2132	164	13	-	ZM	9Y	170	TS-770
47	Peter Martin	G4SDK/P	2032	127	16	S	YM	13Y	460	FT-290R
48	Peter Dixon	G4JBR/P	1980	110	18	S	XL	9Y	320	FT-290R
49 50	S. Barlow & K. Brown Dukeries ARS	G4NVF/P	1940	97	20	_	YN	2 × 9Y		IC-260E
51	Redditch RC	G3SBW/P	1938	102	19		ZN	8Y		TS-700
52	Ketts Contest & Amateur Club	G6RRC/P G4TSJ	1918 1870	137 110	14 17	=	ZM AM	6Q 17Y		FT-290R
53	J. Stockton & G. Rogers	G6IKU/P	1848	132	14	_	YN	8Y		IC-211E IC-290H
54	Barry Gardiner & Alan Bathurst	G4SXL	1846	142	13		ZL	16Y		FT-480R
55	Quentin Campbell	G40EU/P	1840	115	16		YP	9Y		IC-202S
56	Devizes & District ARC	G6PUY/P	1824	152	12	_	ZL	?Z		FT-290R
E7 S	Dave Smith & others	GM4PKJ/P	1755	117	15		YQ	14P	460	FT-290R '
	Colin Walker	G6LXY/P	1755	117	15	S	ZK	60	270	FT-290R
	Gerd Willetts	G6MAN/P	1750	125	14	S	YM	9Y	250	FT-290R
	Barry Page & Malcolm Taylor	G6HZB/P	1738	158	11	_		7Z	440	FT-290R
	Robert Gordons College ARC	GM4RGC/P	1728	96	18			9Y	450	FT-290R
	Paul Empringham & others	G6GZS/P	1691	89	19			40	160	FT-290R
	Alan Butcher Falcon Contest Group	G8ZFL/P G4SGK/P	1664 1620	104 108	16			7Z		FT-290R
	Ripon & District ARS	G4SGK/P G4SJM/P	1596	114	15 14			7Y 17Y		FT-290R
	Skegness & District ARS	G4SKG/P	1596	84	19			14Y		FT-290R FT-290R
	Dave Warburton & others	G6LKB/P	1575	105	15			12Y		FT-290R
	North Avon Contest Group	G6HRQ/P	1560	104	15			9Y		C-58
69	Terry Dansey & Michael Gill	G6MZA/P	1529	139	11	-		9Y		FT-290R
	G. T. Wood	G6GDZ/P	1521	117	13	S	ZN	16Y		FDK-750E
	British Telecom Technical College ARC	G4NJR	1512	126	12			16Y	110	FT-221R
	John Nicholas	GW30IN/P	1496	88	17			5Y		IC-202E
	I. E. Davies	G3IZD/P	1494	83	18			60		FDK-750E
. (	Hayfever Contest Group Adrian McBride	G6NTJ/P	1494	83	18			13Y		FT-290R
(	Shefford & District ARS	GI6UCF/P G3FJE/A	1440 1428	90 102	16 14			12Z 17Y		FT-290R TS-700G
	North East Radio & Communications Club	G8BGU/P	1428	102	14			8Y		FT-221R
-									, ,	

Test		Name	Callsign	Score	QSOs	Squ's	Sing	ΩТН	Antenna <sup>1</sup>	a.s.l.	TX/RX
Second Process   Seco	70 5	Tiverton (South West) RC	G4TSW/P	81635		100			1 1259 13		
80   C. Knowles & C. Reevs   GFFWTP   1376   86   16	1 /8 5	그렇게 살았다. 선물의 살아 내는 아이들이 아니라 아이들이 아이들이 아니다.		1408	88	16	S	ZL	90	250	FT-290R
81 Silverhorn RC				1376	86	16		AL	5Y	90	IC-202S
82   Trevor Holden & Johnses   G4TLUP   1360   80   17	100000000000000000000000000000000000000					7.0	_		9Y	120	
Section Shelley & Leonard Shelley   G8VXY/P   1358   97   14	1.0000000						-		8Y	340	
Section   Color   Co						14	100	YL	14P		
Bef		Colin Bracher	G4SXR/P	The state of the s							
86	84 3	David Fifield	G8INR								
B8			G8NVI	April 10 (10)	97	13					
September   Care   Ca	87	Derek Andrews	G4EZZ/P	1254	114		S	ZL	8Y	130	
1   1   1   1   1   1   1   1   1   1	88	Andrew Wilson & others	G6NQQ/P	1248	96		10-	YL			
90	89	Tony Jones & Mike Bryant	G6NSH				l			(0)	
92 Martin Peters	T 10 10 10 10 10 10 10 10 10 10 10 10 10	[	G6USS	1209	93			ZL		2000	
93 John Hancock   G6ISM   1190   85 14   S ZM   8Y   90   FT-221R   95 David Binns   G6RSK/P   1116   93 12   S ZL   5Y   120   FT-290R   96   Stanford-le-Hope & District ARC   G4SLIH   1092   78 14   S ZL   9Y   150   FT-290R   97 Stanford-le-Hope & District ARC   G4SLIH   1092   78 14   S ZL   SY   120   FT-290R   98 John Dawson & Tony Lee   G6SXE/P   1050   75 14   S ZL   SY   100   FT-290R   99 John Dawson & Story Lee   G6SXE/P   1050   75 14   S ZL   SY   100   FT-290R   101 Peter Alkins   G4DUP   996   83 12   S ZL   SY   100   FT-290R   102 David Fine   G4DUP   996   83 12   S ZL   SY   100   FT-290R   103 David Fine   G6SXE/P   1050   75 14   S ZL   SY   100   FT-290R   104 David Fine   G6SXE/P   1050   75 14   S ZL   SY   20   FT-290R   105 David Fine   G6SXE/P   1050   75 14   S ZL   SY   20   FT-290R   106 David Fine   G6SXE/P   1050   75 14   S ZL   SY   20   FT-290R   107 David Fine   G6SXE/P   1050   75 14   S ZL   SY   20   FT-290R   108 Andover ARC   G6TEP   976   61 16   S AL   8Y   10   FT-290R   109 David Fine   G6SXE/P   100   100   100   S ZL	91	Russell Coward	G6HRI	1206	67	18		YN	2 × 10Y	20	FT-290R
94 Tony & friends Contest Group   GBXWE/P   1188   99 12	92	Martin Peters		776 YEST (C							
Section   Sect	93	John Hancock	G6ISM	1190	85		S	ZM	A LEGISLA CONTRACTOR	90	
Stanford-I-ehope & District ARC   GASLIH   1092   84   13	94	Tony & friends Contest Group		A supplied to the supplied to							
98   Willie   Wilkie   G4SIUA   1092   78   14     AL 9Y   20   FT-290R	95	David Binns		2152 Q 3855 W			S				
98   Willie Milkie   GASICI/A   1080   90   12   S   ZK   S   120   FT-290R	100			100000000000000000000000000000000000000							
99	1	사람이 얼마를 있다면 없어야지 않아야지 눈맛이 얼마를 보고 하나 보이 있는 것이다면 되었다. " ( ) ( ) ( ) ( ) ( ) ( ) ( ) ( ) ( ) (		13.000000000000000000000000000000000000							
100   Steven Johnson & others	12022.01	Willie Wilkie					S				
101   Peter Atkins	99	John Dawson & Tony Lee		100			-				
102 David Price	1 1 - 7 1 5 5 FV	Steven Johnson & others	G6THD	10115-5-2000-0-1		100					
103   Gilbert Tibbetts		Peter Atkins	G4DOL	1005	67	15		YK	$2 \times 9Y$	40	
103   Gilbert Tibbetts		David Price	G4BIX/P	996	83		S	ZL	8Y	170	IC-202S
104	103	Gilbert Tibbetts	G40GK/P	990	99	10	S	YM	40	460	
106	104	John Sutton	G6TEP	2500000000			S				
107   Starford & District ARS   GATTT/P   936   78   12   S	105	A. G. Wallis	G6PPK/P	9787077	1000000		S				
Adrian Sargent   G6CUP   902   82   11   S   ZL   BY   70   FT-290R   Mile Long & Colin Stangroom   G6FEX   900   60   15   S   AL   5V   20   FT-290R   10   Jeremy Sandford   G4SHS   884   68   13   S   AL   10X   150   FDK-750E   112   AJ Ruddell   G4BGH/P   864   72   12   S   ZL   HB9CV   190   IC-202   113   Dave & Jane Green   G4OTV   814   74   11   S   ZL   122   Z1   TF-290R   114   Christopher Rudge   G6LMW/P   810   81   10   S   ZL   122   Z1   TF-290R   115   Peter Appleyard   G6VGl   793   61   13   S   ZN   14Y   160   FT-290R   116   Meidstone YMCA ARS   G8TRF   790   79   10   AL   87   80   FR-9130   117   Robin Hooper   G6MFK   774   86   9   S   ZL   53   ST   74Y   160   FT-290R   118   Ainstale ARC   G4SMT/P   65   85   9   YN   16Y   140   FT-290R   119   Revin Cowdell & others   G8BDZ/P   754   58   13   YL   16Z   TF-290R   120   Nevin Brent & Martin Ellis   G6ICl   732   61   12   ZN   ZN   74Y   16Z   TF-290R   121   D. B. Cater   G6SZT   720   60   12   S   AL   60   30   FT-290R   122   Spen Valley ARC   G3SVC/P   710   71   10   ZN   72   730   FT-290R   123   B. E. Bush & G. Lawrence   G6EBW/P   702   78   9   YK   12Z   736   FT-290R   125   University of Birmingham ARS   G3IUB   G70   G7   10   ZN   ZN   ZN   ZN   ZN   ZN   ZN   Z				51740762000000			-				
108   Mike Long & Colin Stangroom   G6FPE   902   82   11	107	Stafford & District ARS		2859220			-				
Mile Loling solin Stangholm	100			100000000000000000000000000000000000000			S			100	
111   Tony Smith & Tom Howard   G4SHS   884   68   13	1			<ul> <li>632,030,834,14</li> </ul>	0.00000		=			25950	
112				200			S				
113   Dave & Jane Green   G4DTV   814   74   11   — AL 80   110   FT-290R     114   Christopher Rudge   G6LAW/P   810   811   0   S   ZL   12Z   210   FT-290R     115   Peter Appleyard   G6VGI   793   61   13   S   ZN   14Y   160   FT-290R     116   Maidstone YMCA ARS   G8TRF   790   79   10   — AL 8Y   80   TR-9130     117   Robin Hooper   G6MFK   774   86   9   S   ZL   5S   30   FT-290R     118   Ainsdale ARC   G45MT/P   765   85   9   — YN   16Y   140   FT-290R     119   Kevin Cowdell & others   G8BDZ/P   754   58   13   — YN   16Y   140   FT-290R     120   Kevin Brent & Martin Ellis   G6ICI   732   61   12   — ZN   17Y   120   FT-290R     121   D. B. Cater   G6SZT   720   60   12   S   AL 60   30   FT-290R     122   Spen Valley ARC   G3SVC/P   710   711   10   — ZN   72   130   FT-290R     123   B. E. Bush & G. Lawrence   G6EBW/P   702   78   9   — YK   12Z   136   FT-290R     124   T. R. Thrieffall & others   G4GNG   650   65   10   S   XL   10Y   3/V   FT-290R     125   University of Birmingham ARS   G3IUB   670   67   10   — ZM   10Y   130   FT-291R     126   E. J. T. Pearce   G6GNG   650   650   65   10   S   XL   10Y   3/V   FT-290R     127   Peeblesshire Contest Group   GM6JFP/P   630   422   15   — YP   2 x 9Y   710   FT-290R     128   Mike Sharp   G6TWT/P   612   68   9   — ZN   5Y   400   TR-9000     129   Mark Holloway   G6PUS/P   610   600   600   10   — ZK   13Y   110   FT-290R     130   Fareham & District ARC   G4ITG/P   600   600   10   — ZK   13Y   110   FT-290R     131   Tim Kirby & Jon Watson   G6BHS/P   568   71   8   — YL   5Y   240   FT-290R     133   Fareham & District ARC   G4ITG/P   468   39   12   S   BL   10P     136   Roland Jeffery   G6DSA   441   49   9   S   YN   8Y   50   FT-290R     137   John Beech   G8SEQ   423   47   9   S   YN   10X   230   FT-290R     138   Lamen (check log)   PETEWR/P   468   39   12   S   BL   10P     136   Roland Jeffery   G6DSA   441   49   9   S   YN   10X   230   FT-290R     141   P. A. Knight   G6DVO   336   48   7   S   ZL   5Z   70   FT-290R	100000000000000000000000000000000000000		1872 (1873 1873 1873 <u>-</u>	50 St. 65 St. 111 1			_				
114   Christopher Rudge	1000			1705514700			S				
115   Peter Appleyard	100000000000000000000000000000000000000			1975/1975							
116   Maidstone YMCA ARS   GBTRF   790   79   10   — AL   8Y   80   TR-9130     117   Robin Hooper   G6MFK   774   86   9   S   ZL   5S   30   FT-290R     118   Ainsdale ARC   G4SMT/P   765   85   9   — YN   16Y   140   FT-290R     119   Kevin Cowdell & others   G8BDZ/P   754   58   13   — YL   16Z   120   TR-9000     120   Kevin Brent & Martin Ellis   G6IC   732   61   12   — ZN   17Y   120   FT-290R     121   D. B. Cater   G6SZT   720   60   12   S   AL   6Q   30   FT-290R     122   Spen Valley ARC   G3SVC/P   710   71   10   — ZN   72   130   FT-290R     123   B. E. Bush & G. Lawrence   G6EBW/P   702   78   9   — YK   12Z   136   FT-290R     124   T. R. Threlfall & others   GW4TGT/P   689   53   13   — XL   10Y   370   FT-290R     125   University of Brimingham ARS   G3IUB   670   67   10   — ZM   70Y   130   FT-290R     126   E. J. T. Pearce   G6GNG   650   65   10   S   YL   9Y   110   FT-290R     127   Peeblesshire Contest Group   GM6JFP/P   630   625   10   S   YL   9Y   110   FT-290R     128   Mike Sharp   G6TWT/P   612   68   9   — ZN   5Y   400   TR-9000     129   Mark Holloway   G6PUS/P   611   47   13   S   ZK   9Y   10   FT-290R     130   Fareham & District ARC   G4HTG/P   600   60   10   — ZK   13Y   110   FT-290R     131   Time Kirby & Jon Watson   G6BHS/P   568   71   8   S   ZL   8S   70   FT-290R     132   Tom & Paul Lawless   GM6JOD/P   550   50   11   — XP   60   310   FT-290R     133   Robin Williams   G6POG/P   494   38   13   — YL   5Y   240   FT-290R     134   Robin Williams   G6POG/P   494   38   13   — YL   5Y   240   FT-290R     135   Evans & F. Bell   G8XQ/P   494   38   13   — YL   5Y   240   FT-290R     136   Roland Jeffery   G6DSA   441   49   9   S   ZM   13Y   110   IC-202E     138   John Graham   G6HYW   G6PN/P   360   423   47   9   S   ZM   13Y   110   IC-202E     139   P. Baxter   G6DYD   G6PN/P   360   48   7   S   ZM   5Y   50   FT-290R     140   Graham Sangster & Brian Meldrum   GM40BD/P   360   48   7   S   ZM   5Y   50   FT-290R     141   Edward Cawkwell   G8FN   301				1 1 1 1 1 1 1 1 1 1 1 1 1 1 1 1 1 1 1	25500	7,000,000					
117   Robin Hooper   G6MFK   774   86   9   S   ZL   5S   30   FT-290R   Ainsdale ARC   G4SMT/P   765   85   9   — YN   16Y   140   FT-290R   120   Kevin Cowdell & others   G6BDZ/P   754   58   13   — YL   16Z   120   TR-9000   120   Kevin Brent & Martin Ellis   G6ICI   732   61   12   — ZN   17Y   120   FT-290R   121   D. B. Cater   G6SZT   720   60   12   S   AL   60   30   FT-290R   122   Spen Valley ARC   G3SVC/P   710   711   10   — ZN   72   130   FT-290R   123   B. E. Bush & G. Lawrence   G6EBW/P   702   78   9   — YK   122   130   FT-290R   124   T. R. Threlfall & others   GW4TGT/P   689   53   13   — XL   10Y   370   FT-290R   126   L. J. T. Pearce   G6GNG   650   65   10   S   YL   9Y   110   FT-290R   126   E. J. T. Pearce   G6GNG   650   65   10   S   YL   9Y   110   FT-290R   127   Peeblesshire Contest Group   GM6JFP/P   612   68   9   S   YL   9Y   110   FT-290R   128   Mike Sharp   G6TWT/P   612   68   9   S   XL   80   Y   10   FT-290R   129   Mark Holloway   G6PUS/P   611   47   13   S   ZK   9Y   10   FT-290R   130   Fareham & District ARC   G4ITG/P   600   60   10   — ZK   13Y   110   FT-290R   131   Godfrey Manning   G4GLM   568   71   8   S   ZL   8S   70   FT-290R   131   FT-290R   134   Robin Williams   G6POG/P   496   62   8   S   ZM   9Y   10   FT-290R   134   Robin Williams   G6POG/P   496   62   8   S   ZM   9Y   10   FT-290R   134   Robin Williams   G6POG/P   496   62   8   S   ZM   9Y   10   FT-290R   135   B. Evans & F. Bell   G8XXO/P   494   38   13   — Y0   SY   150   FT-290R   137   John Beech   G6BSA   411   49   9   S   YN   8Y   50   FT-290R   138   John Graham   G6HFW   420   42   10   S   XN   10   T-290R   142   Allan Parry   G4SZI   343   49   7   S   ZL   12Z   100   FT-290R   142   Allan Parry   G4SZI   343   49   7   S   ZL   12Z   100   FT-290R   145   Rawrenard   G6HYZ   310   311   10   S   XN   9X   0   FT-290R   145   Rawrenard   G6HYZ   310   311   10   S   XN   9X   0   FT-290R   145   Rawrenard   G6HYZ   310   311   10   S   XN   9X   0   FT-290R   145   Rawr							S				
118   Ainsdale ARC   G4SMT/P   765   85   9   — YN   16Y   140   FT-290R   120   Kevin Cowdell & others   G8BDZ/P   754   58   13   — YL   16Z   120   TR-9000   120   Kevin Brent & Martin Ellis   G6ICl   732   60   12   S   AL   60   30   FT-290R   121   D   B   Cater   G6SZT   720   60   12   S   AL   60   30   FT-290R   122   Spen Valley ARC   G3SVC/P   710   71   10   — ZN   72   30   FT-290R   123   B   E   Bush & G   Lawrence   G6EBW/P   702   78   9   — YK   12Z   126   FT-290R   124   T   R   Threlfall & others   GW4TGT/P   689   53   13   — XL   10Y   3/V   FT-290R   125   University of Birmingham ARS   G3IUB   670   67   10   — ZM   72   730   FT-290R   125   University of Birmingham ARS   G3IUB   670   67   10   — ZM   10Y   130   FT-291R   126   E   J. T   Pearce   G6GNG   650   65   10   S   YL   9Y   110   FT-290R   127   Peeblesshire Contest Group   G6FWT/P   612   68   9   — ZN   5Y   400   TR-9000   129   Mark Holloway   G6PUS/P   611   47   13   S   ZK   9Y   10   FT-290R   130   Fareham & District ARC   G4HTG/P   600   60   10   — ZK   13Y   110   FT-726   131   Tim Kirby & Jon Watson   G6BHS/P   568   71   8   S   ZL   8S   70   FT-290R   131   Tim Kirby & Jon Watson   G6BHS/P   568   71   8   S   ZL   8S   70   FT-290R   131   Tim Kirby & Jon Watson   G6BHS/P   486   39   12   S   BL   10P   131   Tim Kirby & Jon Watson   G6BHS/P   486   39   12   S   BL   10P   131   Tim Kirby & Jon Watson   G6BHS/P   486   39   12   S   BL   10P   131   Tim Kirby & Jon Watson   G6BHS/P   486   39   12   S   BL   10P   131   Tim Kirby & Jon Watson   G6BHS/P   486   39   12   S   BL   10P   131   Tim Kirby & Jon Watson   G6BHS/P   486   39   12   S   BL   10P   131   Tim Kirby & Jon Watson   G6BHS/P   486   39   12   S   BL   10P   131   Tim Kirby & Jon Watson   G6BHS/P   486   39   12   S   BL   10P   131   Tim Kirby & Jon Watson   G6BHS/P   486   39   12   S   BL   10P   131   Tim Kirby & Jon Watson   G6BHS/P   486   39   12   S   BL   10P   131   Tim Kirby & Jon Watson   G6BHS/P   486   39   12   S   BL	14 10 22 2 2 2 1 2										
119   Kevin Cowdell & others   G8BDZ/P   754   58   13   — YL   16Z   120   TR-9000		12 M				11.00					
120   Revin Brent & Martin Ellis   G6IC    732   61   12											
121   D. B. Cater   G6SZT   720   60   12   S	100000000000000000000000000000000000000			1,1920,202,20							
122   Spen Valley ARC							40000				
123   B. E. Bush & G. Lawrence   G6EBW/P   702   78   9	1 C C C C C C C C C C C C C C C C C C C			Ph/9007000			9.58				
124   T. R. Threlfall & others   GW4TGT/P   689   53   13   — XL   10Y   370   FT-290R   126   L. J. T. Pearce   G6GNG   650   65   10   S   YL   9Y   110   FT-290R   127   Peeblesshire Contest Group   GM6JFP/P   630   42   15   — YP   2 x 9Y   710   FT-290R   128   Mike Sharp   G6FWT/P   612   68   9   — ZN   5Y   400   TR-9000   130   Fareham & District ARC   G4ITG/P   600   60   10   — ZK   13Y   110   FT-290R   130   Fareham & District ARC   G4ITG/P   600   60   10   — ZK   13Y   110   FT-290R   131   Tim Kirby & Jon Watson   G6BHS/P   568   71   8   S   ZL   8S   70   FT-290R   131   Tim Kirby & Jon Watson   G6BHS/P   568   71   8   — YL   5Y   240   FT-290R   131   Tim Kirby & Jon Watson   G6POG/P   496   62   8   S   ZM   9Y   190   FT-290R   135   B. Evans & F. Bell   G8XXQ/P   494   38   13   — Y0   8Y   150   FT-290R   135   B. Evans & F. Bell   G8XXQ/P   494   38   13   — Y0   8Y   150   FT-290R   136   Albane   G6POG/P   G6DSA   441   49   9   S   ZM   3Y   10   IC-202E   138   John Graham   G6PFW/P   468   39   12   S   BL   10P				F1286.1284.1384.1		40073					
125							-			190	
126   E. J. T. Pearce   G6GNG   650   65   10   S   YL   9Y   110   FT-290R   FT-290R   128   Mike Sharp   G6TVT/P   612   68   9							_				
127				1078 1070							
128   Mike Sharp   G6TWT/P   612   68   9   — ZN 5Y 400 TR-9000     129   Mark Holloway   G6PUS/P   6011   47   13   S ZK 9Y   10   FT-290R     130   Fareham & District ARC   G4ITG/P   600   60   10   — ZK   13Y   110   FT-726     31   Godfrey Manning   G4GLM   568   71   8   S ZL 8S   70   FT-290R     31   Tim Kirby & Jon Watson   G6BHS/P   568   71   8   — YL 5Y   240   FT-290R     31   Tom & Paul Lawless   GMGJOD/P   550   50   11   — XP   60   310   FT-290R     31   Robin Williams   G6P0G/P   496   62   8   S ZM 9Y   190   FT-290R     31   Robin Williams   G6P0G/P   496   62   8   S ZM 9Y   190   FT-290R     31   Roland Jeffery   G6DSA   441   49   9   S YN   8Y   50   FT-225RD     31   John Beech   G8SEQ   423   47   9   S ZM   13Y   110   IC-202E     31   John Graham   G6HFW   420   42   10   S YN   10X   230   FT-290R     31   P. Baxter   G6IAZ   418   38   11   S ZN   8Y   90   FT-290R     41   P. A. Knight   G6EPN/P   360   40   9   S XK   12Z   220   FT-290R     41   P. A. Knight   G6EPN/P   360   40   9   S XK   12Z   220   FT-290R     41   P. A. Knight   G6EPN/P   360   40   9   S XK   12Z   220   FT-290R     41   P. A. Knight   G6EYN/P   360   40   9   S XK   12Z   220   FT-290R     41   P. A. Knight   G6EYN/P   360   40   9   S XK   12Z   220   FT-290R     41   P. A. Knight   G6EYN/P   360   40   9   S XK   12Z   220   FT-290R     41   P. A. Knight   G6EYN/P   360   40   9   S XK   12Z   220   FT-290R     41   P. A. Knight   G6EYZ   310   31   10   S YN   9X   0   FT-290R     41   P. A. Knight   G6HYZ   310   31   10   S YN   9X   0   FT-290R     41   R. Warehand   G6DVO   336   48   7   S ZL   5X   70   FT-290R     41   R. Warehand   G6HYZ   310   31   10   S YN   9X   0   FT-290R     41   R. Warehand   G6HYZ   310   31   10   S YN   9X   0   FT-290R     41   R. Warehand   G6HYZ   310   31   10   S YN   9X   0   FT-290R     41   R. Warehand   G6HYZ   310   31   10   S YN   9X   0   FT-290R     41   R. Warehand   G6HYZ   310   31   10   S YN   9X   0   FT-290R     41   R. Warehand   G6HYZ   310				100000000000000000000000000000000000000			375				
129   Mark Holloway   G6PUS/P   611   47   13   S   ZK   9Y   10   FT-290R     130   Fareham & District ARC   G4ITG/P   600   60   10   — ZK   13Y   110   FT-726     311   S   Godfrey Manning   G4GLM   568   71   8   — YL   5Y   240   FT-290R     131   Tim Kirby & Jon Watson   G6BHS/P   568   71   8   — YL   5Y   240   FT-290R     133   Tom & Paul Lawless   GM6JOD/P   550   50   11   — XP   60   310   FT-290R     134   Robin Williams   G6POG/P   496   62   8   S   ZM   9Y   190   FT-290R     135   B. Evans & F. Bell   G8XXQ/P   494   38   13   — Y0   8Y   150   FT-290R     136   Roland Jeffery   G6DSA   441   49   9   S   YN   8Y   50   FT-290R     137   John Beech   G8SEQ   423   47   9   S   ZM   13Y   110   IC-202E     138   John Graham   G6HFW   420   42   10   S   YN   10X   230   FT-290R     140   Graham Sangster & Brian Meldrum   GM40BD/P   400   40   10   — YR   10Y   180   FT-290R     141   P. A. Knight   G6EPN/P   360   40   9   S   XK   12Z   220   FT-290R     142   Allan Parry   G4SZI   343   49   7   S   ZL   12Z   100   FT-290R     144   Colin Baker   G4KFJ   328   41   8   S   YN   7Y   200   FT-290R     145   Raymond Knighton   G6HYZ   310   31   10   S   YN   9X   0   FT-290R     146   Malcolm Reynolds   G6NLZ   308   28   11   S   AK   2 x 16Y   10   FT-290R     148   Edward Cawkwell   G8VEL   288   32   9   S   ZL   5Z   130   FT-221R     149   Tim Healey   G6HMS/P   232   29   8   S   AL   5Y   60   Liner 2				0.00 C C C C C C C C C C C C C C C C C C							
130   Fareham & District ARC   G4ITG/P   600   60   10				100000000000000000000000000000000000000			100000				
Second Content of the Content of Content o	0.0000000000000000000000000000000000000			100000000000000000000000000000000000000			S				
131	130		THE PROPERTY OF STREET	10000000000			_				
133   Tom & Paul Lawless   GM6JOD/P   550   50   11   — XP   60   310   FT-290R     134   Robin Williams   G6POG/P   496   62   8   S   ZM   9Y   190   FT-290R     135   B. Evans & F. Bell   G8XXC/P   494   38   13   — YO   8Y   150   FT-290R     Frank Laanen (check log)   PE1EWR/P   468   39   12   S   BL   10P     136   Roland Jeffery   G6DSA   441   49   9   S   YN   8Y   50   FT-225RD     137   John Beech   G8SEQ   423   47   9   S   ZM   13Y   110   IC-202E     138   John Graham   G6HFW   420   42   10   S   YN   10X   230   FT-290R     139   P. Baxter   G6IAZ   418   38   11   S   ZN   8Y   90   FT-290R     140   Graham Sangster & Brian Meldrum   GM4OBD/P   400   40   10   — YR   10Y   180   FT-290R     141   P. A. Knight   G6EPN/P   360   40   9   S   XK   12Z   220   FT-290R     142   Allan Parry   G4SZI   343   49   7   S   ZL   12Z   100   FT-290R     143   H. B. Warehand   G6DVO   336   48   7   S   ZL   5X   70   FT-290R     144   Colin Baker   G4KFJ   328   41   8   S   YN   7Y   200   FT-290R     145   Raymond Knighton   G6HYZ   310   31   10   S   YN   9X   0   FT-290R     146   Malcolm Reynolds   G6NLZ   308   28   11   S   AK   2 x   16Y   10   FT-290R     147   Bryan Faulkner   G6PSH   301   43   7   S   ZM   7Y   60   FT-290R     148   Edward Cawkwell   G8VEL   288   32   9   S   ZL   5Z   130   FT-290R     150   Jonathon Askey   G6SWJ   258   43   6   S   ZL   9Y   40   FT-290R     151   Trevor Froggatt   G6MKS/P   232   29   8   S   AL   5Y   60   Liner 2	131			10000000							
134   Robin Williams   G6POG/P   496   62   8   S   ZM   9Y   190   FT-290R   135   B. Evans & F. Bell   G8XXQ/P   494   38   13   — YO   8Y   150   FT-290R   136   Roland Jeffery   G6DSA   441   49   9   S   YN   8Y   50   FT-225RD   137   John Beech   G8SEQ   423   47   9   S   ZM   13Y   110   IC-202E   138   John Graham   G6HFW   420   42   10   S   YN   10X   230   FT-290R   139   P. Baxter   G6IAZ   418   38   11   S   ZN   8Y   90   FT-290R   140   Graham Sangster & Brian Meldrum   GM40BD/P   400   40   10   — YR   10Y   180   FT-290R   141   P. A. Knight   G6EPN/P   360   40   9   S   XK   12Z   220   FT-290R   142   Allan Parry   G4SZI   343   49   7   S   ZL   12Z   100   FT-290R   143   H. B. Warehand   G6DVO   336   48   7   S   ZL   5X   70   FT-290R   145   Raymond Knighton   G6HYZ   310   31   10   S   YN   9X   0   FT-290R   146   Malcolm Reynolds   G6NLZ   308   28   11   S   AK   2 x 16Y   10   FT-290R   148   Edward Cawkwell   G8VEL   288   32   9   S   ZL   5Z   130   FT-221R   149   Tim Healey   G6SWJ   258   43   6   S   ZL   9Y   40   FT-290R   151   Trevor Froggatt   G6MKS/P   232   29   8   S   AL   5Y   60   Liner 2	1			10,000,000							
135 B. Evans & F. Bell   G8XXQ/P   Frank Laanen (check log)   PE1EWR/P   468   39   12   S   BL   10P		14 7 0 11 1 1 3 1 1 1 1 1 1 1 1 1 1 1 1 1 1					0.000				
Frank Laanen (check log)				500000000000000000000000000000000000000			1				
136   Roland Jeffery   G6DSA   441   49   9   S   YN   8Y   50   FT-225RD     137   John Beech   G8SEQ   423   47   9   S   ZM   13Y   110   IC-202E     138   John Graham   G6HFW   420   42   10   S   YN   10X   230   FT-290R     139   P. Baxter   G6IAZ   418   38   11   S   ZN   8Y   90   FT-290R     140   Graham Sangster & Brian Meldrum   GM40BD/P   400   40   10   — YR   10Y   180   FT-290R     141   P. A. Knight   G6EPN/P   360   40   9   S   XK   12Z   220   FT-290R     142   Allian Parry   G4SZI   343   49   7   S   ZL   12Z   100   FT-290R     143   H. B. Warehand   G6DVO   336   48   7   S   ZL   5X   70   FT-290R     144   Colin Baker   G4KFJ   328   41   8   S   YN   7Y   200   FT-290R     145   Raymond Knighton   G6HYZ   310   31   10   S   YN   9X   0   FT-290R     146   Malcolm Reynolds   G6NLZ   308   28   11   S   AK   2 x   16Y   10   FT-290R     147   Bryan Faulkner   G6PSH   301   43   7   S   ZM   7Y   60   FT-290R     148   Edward Cawkwell   G8VEL   288   32   9   S   ZL   5Z   130   FT-221R     149   Tim Healey   G6HTI   272   34   8   S   YK   9Y   110   C-58     150   Jonathon Askey   G6SWJ   258   43   6   S   ZL   9Y   40   FT-290R     151   Trevor Froggatt   G6MKS/P   232   29   8   S   AL   5Y   60   Liner 2	135			Lan. (2000) (2000)						150	F1-290R
137   John Beech   G8SEQ   423   47   9   S   ZM   13Y   110   IC-202E     138   John Graham   G6HFW   420   42   10   S   YN   10X   230   FT-290R     139   P. Baxter   G6IAZ   418   38   11   S   ZN   8Y   90   FT-290R     140   Graham Sangster & Brian Meldrum   GM40BD/P   400   40   10   — YR   10Y   180   FT-290R     141   P. A. Knight   G6EPN/P   360   40   9   S   XK   12Z   220   FT-290R     142   Allan Parry   G4SZI   343   49   7   S   ZL   12Z   100   FT-290R     143   H. B. Warehand   G6DVO   336   48   7   S   ZL   5X   70   FT-290R     144   Colin Baker   G4KFJ   328   41   8   S   YN   7Y   200   FT-290R     145   Raymond Knighton   G6HYZ   310   31   10   S   YN   9X   0   FT-290R     146   Malcolm Reynolds   G6NLZ   308   28   11   S   AK   2 × 16Y   10   FT-290R     147   Bryan Faulkner   G6PSH   301   43   7   S   ZM   7Y   60   FT-290R     148   Edward Cawkwell   G8VEL   288   32   9   S   ZL   5Z   130   FT-221R     149   Tim Healey   G6HTI   272   34   8   S   YK   9Y   110   C-58     150   Jonathon Askey   G6SWJ   258   43   6   S   ZL   9Y   40   FT-290R     151   Trevor Froggatt   G6MKS/P   232   29   8   S   AL   5Y   60   Liner 2				200						(25.52)	ET OSES
138   John Graham   G6HFW   420   42   10   S   YN   10X   230   FT-290R   139   P. Baxter   G6IAZ   418   38   11   S   ZN   8Y   90   FT-290R   140   Graham Sangster & Brian Meldrum   GM40BD/P   400   40   10   — YR   10Y   180   FT-290R   141   P. A. Knight   G6EPN/P   360   40   9   S   XK   12Z   220   FT-290R   142   Allan Parry   G4SZI   343   49   7   S   ZL   12Z   100   FT-290R   143   H. B. Warehand   G6DVO   336   48   7   S   ZL   5X   70   FT-290R   144   Colin Baker   G4KFJ   328   41   8   S   YN   7Y   200   FT-290R   145   Raymond Knighton   G6HYZ   310   31   10   S   YN   9X   0   FT-290R   146   Malcolm Reynolds   G6NLZ   308   28   11   S   AK   2 × 16Y   10   FT-290R   147   Bryan Faulkner   G6PSH   301   43   7   S   ZM   7Y   60   FT-290R   148   Edward Cawkwell   G8VEL   288   32   9   S   ZL   5Z   130   FT-221R   149   Tim Healey   G6HTI   272   34   8   S   YK   9Y   110   C-58   150   Jonathon Askey   G6SWJ   258   43   6   S   ZL   9Y   40   FT-290R   151   Trevor Froggatt   G6MKS/P   232   29   8   S   AL   5Y   60   Liner 2	100000000000000000000000000000000000000	[ ] [									
139   P. Baxter   G6 AZ   418   38   11   S   ZN   8Y   90   FT-290R     140   Graham Sangster & Brian Meldrum   GM40BD/P   400   40   10   — YR   10Y   180   FT-290R     141   P. A. Knight   G6EPN/P   360   40   9   S   XK   12Z   220   FT-290R     142   Allan Parry   G4SZI   343   49   7   S   ZL   12Z   100   FT-290R     143   H. B. Warehand   G6DVO   336   48   7   S   ZL   5X   70   FT-290R     144   Colin Baker   G4KFJ   328   41   8   S   YN   7Y   200   FT-290R     145   Raymond Knighton   G6HYZ   310   31   10   S   YN   9X   0   FT-290R     146   Malcolm Reynolds   G6NLZ   308   28   11   S   AK   2 × 16Y   10   FT-290R     147   Bryan Faulkner   G6PSH   301   43   7   S   ZM   7Y   60   FT-290R     148   Edward Cawkwell   G8VEL   288   32   9   S   ZL   5Z   130   FT-221R     149   Tim Healey   G6HTI   272   34   8   S   YK   9Y   110   C-58     150   Jonathon Askey   G6SWJ   258   43   6   S   ZL   9Y   40   FT-290R     151   Trevor Froggatt   G6MKS/P   232   29   8   S   AL   5Y   60   Liner 2				0.0000000000000000000000000000000000000							
140       Graham Sangster & Brian Meldrum       GM40BD/P       400       40       10       —       YR       10Y       180       FT-290R         141       P. A. Knight       G6EPN/P       360       40       9       S       XK       12Z       220       FT-290R         142       Allan Parry       G4SZI       343       49       7       S       ZL       12Z       100       FT-290R         143       H. B. Warehand       G6DVO       336       48       7       S       ZL       5X       70       FT-290R         144       Colin Baker       G4KFJ       328       41       8       S       YN       7Y       200       FT-290R         145       Raymond Knighton       G6HYZ       310       31       10       S       YN       9X       0       FT-290R         146       Malcolm Reynolds       G6NLZ       308       28       11       S       AK       2 x 16Y       10       FT-290R         147       Bryan Faulkner       G6PSH       301       43       7       S       ZM       7Y       60       FT-290R         148       Edward Cawkwell       G8VEL       288       <											
141       P. A. Knight       G6EPN/P       360       40       9       S       XK       12Z       220       FT-290R         142       Allan Parry       G4SZI       343       49       7       S       ZL       12Z       100       FT-290R         143       H. B. Warehand       G6DVO       336       48       7       S       ZL       5X       70       FT-290R         144       Colin Baker       G4KFJ       328       41       8       S       YN       7Y       200       FT-290R         145       Raymond Knighton       G6HYZ       310       31       10       S       YN       9X       0       FT-290R         146       Malcolm Reynolds       G6NLZ       308       28       11       S       AK       2 x 16Y       10       FT-290R         147       Bryan Faulkner       G6PSH       301       43       7       S       ZM       7Y       60       FT-290R         148       Edward Cawkwell       G8VEL       288       32       9       S       ZL       5Z       130       FT-221R         149       Tim Healey       G6HTI       272       34       8 <td></td> <td></td> <td></td> <td>5 (4) (4) (4) (4) (4)</td> <td></td> <td></td> <td>10000</td> <td></td> <td></td> <td></td> <td></td>				5 (4) (4) (4) (4) (4)			10000				
142     Allan Parry     G4SZI     343     49     7     S     ZL     12Z     100     FT-290R       143     H. B. Warehand     G6DVO     336     48     7     S     ZL     5X     70     FT-290R       144     Colin Baker     G4KFJ     328     41     8     S     YN     7Y     200     FT-290R       145     Raymond Knighton     G6HYZ     310     31     10     S     YN     9X     0     FT-290R       146     Malcolm Reynolds     G6NLZ     308     28     11     S     AK     2 x 16Y     10     FT-290R       147     Bryan Faulkner     G6PSH     301     43     7     S     ZM     7Y     60     FT-290R       148     Edward Cawkwell     G8VEL     288     32     9     S     ZL     5Z     130     FT-221R       149     Tim Healey     G6HTI     272     34     8     S     YK     9Y     110     C-58       150     Jonathon Askey     G6SWJ     258     43     6     S     ZL     9Y     40     FT-290R       151     Trevor Froggatt     G6MKS/P     232     29     8     S     <											
143     H. B. Warehand     G6DVO     336     48     7     S     ZL     5X     70     FT-290R       144     Colin Baker     G4KFJ     328     41     8     S     YN     7Y     200     FT-290R       145     Raymond Knighton     G6HYZ     310     31     10     S     YN     9X     0     FT-290R       146     Malcolm Reynolds     G6NLZ     308     28     11     S     AK     2 x 16Y     10     FT-290R       147     Bryan Faulkner     G6PSH     301     43     7     S     ZM     7Y     60     FT-290R       148     Edward Cawkwell     G8VEL     288     32     9     S     ZL     5Z     130     FT-221R       149     Tim Healey     G6HTI     272     34     8     S     YK     9Y     110     C-58       150     Jonathon Askey     G6SWJ     258     43     6     S     ZL     9Y     40     FT-290R       151     Trevor Froggatt     G6MKS/P     232     29     8     S     AL     5Y     60     Liner 2				11/72/00/8/10/8							
144         Colin Baker         G4KFJ         328         41         8         S         YN         7Y         200         FT-290R           145         Raymond Knighton         G6HYZ         310         31         10         S         YN         9X         0         FT-290R           146         Malcolm Reynolds         G6NLZ         308         28         11         S         AK         2 x 16Y         10         FT-290R           147         Bryan Faulkner         G6PSH         301         43         7         S         ZM         7Y         60         FT-290R           148         Edward Cawkwell         G8VEL         288         32         9         S         ZL         5Z         130         FT-221R           149         Tim Healey         G6HTI         272         34         8         S         YK         9Y         110         C-58           150         Jonathon Askey         G6SWJ         258         43         6         S         ZL         9Y         40         FT-290R           151         Trevor Froggatt         G6MKS/P         232         29         8         S         AL         5Y         60											
145       Raymond Knighton       G6HYZ       310       31       10       S       YN       9X       0       FT-290R         146       Malcolm Reynolds       G6NLZ       308       28       11       S       AK       2 x 16Y       10       FT-290R         147       Bryan Faulkner       G6PSH       301       43       7       S       ZM       7Y       60       FT-290R         148       Edward Cawkwell       G8VEL       288       32       9       S       ZL       5Z       130       FT-221R         149       Tim Healey       G6HTI       272       34       8       S       YK       9Y       110       C-58         150       Jonathon Askey       G6SWJ       258       43       6       S       ZL       9Y       40       FT-290R         151       Trevor Froggatt       G6MKS/P       232       29       8       S       AL       5Y       60       Liner 2	Can be to a										
146       Malcolm Reynolds       G6NLZ       308       28       11       S       AK       2 x 16Y       10       FT-290R         147       Bryan Faulkner       G6PSH       301       43       7       S       ZM       7Y       60       FT-290R         148       Edward Cawkwell       G8VEL       288       32       9       S       ZL       5Z       130       FT-221R         149       Tim Healey       G6HTI       272       34       8       S       YK       9Y       110       C-58         150       Jonathon Askey       G6MKS/P       232       29       8       S       AL       5Y       60       Liner 2											
147         Bryan Faulkner         G6PSH         301         43         7         S         ZM         7Y         60         FT-290R           148         Edward Cawkwell         G8VEL         288         32         9         S         ZL         5Z         130         FT-221R           149         Tim Healey         G6HTI         272         34         8         S         YK         9Y         110         C-58           150         Jonathon Askey         G6SWJ         258         43         6         S         ZL         9Y         40         FT-290R           151         Trevor Froggatt         G6MKS/P         232         29         8         S         AL         5Y         60         Liner 2	Feb. 5000.40										
148 Edward Cawkwell       G8VEL       288       32       9       S       ZL       5Z       130       FT-221R         149 Tim Healey       G6HTI       272       34       8       S       YK       9Y       110       C-58         150 Jonathon Askey       G6SWJ       258       43       6       S       ZL       9Y       40       FT-290R         151 Trevor Froggatt       G6MKS/P       232       29       8       S       AL       5Y       60       Liner 2											
149 Tim Healey         G6HTI         272         34         8         S         YK         9Y         110         C-58           150 Jonathon Askey         G6SWJ         258         43         6         S         ZL         9Y         40         FT-290R           151 Trevor Froggatt         G6MKS/P         232         29         8         S         AL         5Y         60         Liner 2	124 (0.000)										
150 Jonathon Askey   G6SWJ   258   43   6   S   ZL   9Y   40   FT-290R   151   Trevor Froggatt   G6MKS/P   232   29   8   S   AL   5Y   60   Liner 2											
151 Trevor Froggatt G6MKS/P 232 29 8 S AL 5Y 60 Liner 2											
1974년 - 기계 1774년 177 - 1774년 -	ALC: NO COLUMN										
152 David ACKIII G6VMQ   216 36 6   S ZM 2Y 160 FT-290R											
	152	David Ackrill	GOVMO	216	36	6	S	ZM	24	160	F1-290R

	Name	Callsign	Score	QSOs	Squ's	Sing	ОТН	Antenna <sup>1</sup>	a.s.l.	TX/RX
153	Bruce Thomas	G4RRY	184	23	8	S	ZN	12Z	30	IC-202S
154	J. A. Barlow	GW6PQT	175	25	7	S	YN	8Y	?	FT-290R
155	G. Hands	G6WKK/P	160	32	5	S	ZM	8Y	190	FDK-700E
156	Frank Heritage	G6OLK/A	115	23	5	S	ZK	12Z	80	IC-290E
157	John Wainwright	GW6PBW/A	104	13	8	S	XN	5Y	10	FT-290R
158	Tom Harrison	GM3NHQ/P	96	12	8	S	XQ	5Y	1000	IC-202S
159	Graeme Caselton	G6CSY	80	16	5	S	AL	halo	80	TS-130 <sup>2</sup>
160	Mike Jones	G6RZZ	12	6	2	S	YL	S. Jim	25000	FT-480R

The stations marked in **bold** type are certificate winners.

<sup>1</sup>Antennas

16Y—16-element Yagi 6Q—6-element quad

14P—14-element Parabeam 5S—5 over 5 slot-fed Yagi

12Z—12-element ZL Special 10X—10-element XY <sup>2</sup>These stations used an h.f. rig in conjunction with a

transverter

### FOR YOUR DIARY

PW QRP CONTEST 17 JUNE 1984 0900—1700GMT

# **AIR TEST**

# USER REPORTS ON SETS AND SUNDRIES

## AEA WB-1C "Moscow Muffler" Woodpecker Blanker



The AEA WB-1C is designed to be inserted into the  $50\Omega$  coaxial feeder between antenna and rig. It generates a steady stream of blanking pulses which control a gate in the antenna feed-line, isolating receiver from antenna when the pulse is present.

Two variable controls allow the width of the pulses to be adjusted (from around 280µs to 25ms on the review model), and the pulsetrain to be synchronised with the received interference. There is also a push-button switch which selects 10Hz or 16Hz pulse rates, though the 10Hz is far more common at present.

A nominal 6dB pre-amplifier is incorporated into the WB-1C. This can be switched in or out as desired. On the review model, it provided around 4.5dB gain at 5MHz, 6dB at 16MHz and 9dB at 30MHz so that the response was flat within ±2dB from about 2.5–30MHz with the pre-amp in. Below about 2.3MHz the response of the WB-1C (with or without the preamp in operation) drops like a stone, so don't forget to switch the power OFF when listening to medium-wave broadcasts or Top Band.

The blanking level specified in the instruction manual is 45–50dB. On the test-bench, measured isolation ranged from 50dB at 10MHz to 40dB at 30MHz.

Very little information about the circuitry is revealed in the manual. A peek inside the unit reveals a very neat and tidy layout with a p.c.b. carrying 10 i.c.s, including a lot of low-power Schottky, 7 transistors and a 4MHz crystal which is obviously used to "clock" the pulse generator.

Power requirements for the unit are a normal 12V d.c. at 575mA, according to the data sheet, though I couldn't persuade ours to draw more than 200mA.

An r.f.-operated antenna transfer relay is built in, which allows automatic operation with transceivers of up to 150W output power. A rear panel control allows the "hang" time at the end of a transmission to be adjusted.

#### In Use

Operating the Moscow Muffler takes some practice to get the best results. The method recommended is to switch on with the pulse-width set over-long, adjust the SYNC until the Woodpecker signal is reduced, as indicated by a lower "S" meter reading on the receiver, finally reducing the pulsewidth for minimum interference level.

I found that there was no point at which the interference could be made to "disappear". Looking at the receiver audio output on an oscilloscope, the best that could be achieved was that the Woodpecker pulse could be reduced to two brief spikes, one at the beginning and one at the end, which could then be further reduced by using the receiver's conventional noise blanker and/or adjustment of a.g.c. time constant, as the instructions recommend. The unit can certainly cut down the total pulse energy reaching the receiver, turning an unusable channel into a usable one, but the clicks are still there.

Because the Moscow Muffler depends on a constant-rate, internally clocked pulse train, it cannot really cope with Woodpecker echoes or with multiple Woodpeckers, unless the two sets of pulses are very close together, so that they can be covered with a single blanking pulse. If the blanking pulses are set too wide, they will tend to chop-up received signals, and can render Morse unreadable.

The WB-1C Moscow Muffler is available from ICS Electronics Limited, P.O. Box 2, Arundel, West Sussex BN18 ONX, telephone 024 365 590, price £119.00 including carriage, insurance and VAT, or from appointed dealers. Our thanks to ICS Electronics for the loan of the review model.

Geoff Arnold

# **AIR TEST**

# USER REPORTS ON SETS AND SUNDRIES

GEMSCAN 70 Programmable VHF/UHF Scanning Receiver

A scanner can prove to be a very useful piece of equipment for both the s.w.l. and licensed amateur alike. The main requirements for a good scanner are a wide enough frequency range, sensitive receiver and sufficient functions to make listening around the bands easy.

The Gemscan 70 was on review for several months and in that time fulfilled each of the above three requirements satisfactorily.

The frequency range although classified as 7-bands can more easily be described as 4 separate frequency segments: 60–89MHz, 108–138MHz, 140–179MHz and 380–519MHz. For the radio amateur and s.w.l. this is very useful as it covers the 70MHz (4m) band, the 144MHz (2m) band and the 432MHz (70cm) band. Within the scanner's range there is coverage of various land mobile allocations including aeronautical and marine mobile frequencies.

The sensitivity of the receiver was more than adequate on both its own telescopic whip or the external antennas that were connected. The scanner comes with a spare antenna connector which enables the user to connect an antenna tuned for the band of their particular interest. This was very useful especially on 432MHz reception as most of the signals received from local repeaters were too weak for good reception on the telescopic whip. When a 432MHz band colinear was connected the signals greatly improved. The internal speaker audio was very good and there was never any need to connect an external speaker. even under mobile conditions. The audio output was approximately 2 watts r.m.s.

The scanner was quite easy to install in a mobile and the normal car radio antenna was used for reception with fair results. The battery back-up does retain all the memories when the supply is removed, so that moving the set from the base station to mobile doesn't require all the memories to be re-set. However, this does not apply to the clock setting, the time is not held by the back-up batteries and needs to be re-set each time the supply is removed. One useful function with the time display is that the scanner need not be switched on to display the time.



The functions of the Gemscan 70 are really too numerous to mention each one individually, so the ones described are those I found most useful during the review period.

The "scan speed" is just about right—5 or 10 channels per second—selectable by the SPEED button. Once the scanner finds a signal it stops on that channel until the carrier drops and then it resumes the scan. You can delay the restart of the scan on as many of the 70 programmed channels as you wish. This becomes a useful function whilst listening to the various calling channels.

There is a "lock-out" function also available on as many of the channels as required. I think this is one of the most useful functions as often one channel becomes busy and the scanner would stop on that channel until the QSO finished. Another "lock-out" facility is that complete blocks of channels can be locked-out i.e., channels 21-30 inclusive, 31-40 inclusive, 41-50 etc. This was most useful when one band of frequencies (144MHz) was programmed between channels 21 and 40 for example, then this group of channels can be missed during the scan cycle.

The clock is 24 hour and very easy to program, you enter the time using the numerical keyboard e.g., 143030 and as the E centre button is pressed the clock starts counting.

One function mentioned in the handbook, which I didn't try, was the facility to connect a tape recorder to the scanner. The scanner then supplies the tape recorder with approximately 500mA to switch the recorder on when a signal is received on channel 1.

There are many more functions that the scanner is capable of performing, and each operator will no doubt find these most useful to themselves.

The Gemscan 70 measured 270  $\times$  90  $\times$  230mm and weighed about 3kg. The numerical display is easy to read even in fairly bright sunlight, and has large red l.e.d. numerals. The power for the scanner can be either mains 240V a.c. or a 13.8V d.c. supply for both home and mobile operation.

The Gemscan 70 is available from Gemini Communications, 102 Derby Street, Bolton. Telephone 0204-392226 priced £258. I would like to thank them for their help and the review model.

Elaine Howard G4LFM

PLEASE

MENTION

PRACTICAL WIRELESS

WHEN REPLYING

TO ADVERTISERS



For practical purposes the most common performance measurements concerned with antennas are "gain" (or rather gain achieved by directivity), radiation patterns, polarisation, resonance and impedance. Although voltage standing wave ratio (v.s.w.r.) is associated with antennas it is normally the product of incorrect impedance matching between the antenna and its power source. In any case measurement of v.s.w.r. is a simple one, as are also impedance and resonance, for which suitable instruments are readily available. Polarisation may normally be assumed from the geometry of the radiating element(s)—unless special methods are employed to change it for specific purposes. However, the measurement of both gain and radiation pattern requires the availability of a suitable test site or what is often called an antenna test range, as well as accurate measuring instruments.

Although the measurement of gain and radiation patterns, etc., of antennas intended for the h.f. bands is not totally impossible, the problems involved put such measurements beyond the capabilities and/or resources available to the average radio amateur. What follows therefore, applies to v.h.f. and u.h.f. antennas intended for operation at frequencies from 70MHz and upward. It must be emphasised that the gain of an antenna and determination of its radiation pattern are the most difficult measurements to make and can be seriously in error unless proper procedures are adopted and the test site is as ideal as possible for the purpose.

### **Environment of an Antenna Test Range**

Because antennas have a reciprocal performance, gain and radiation patterns can be determined by using the antenna under test in either the transmit or receive mode.

It is more usual however, to use the receive mode for measurement with the r.f. signal source and its transmitting antenna located at a remote position, "illuminating" the test site position with r.f. in a constant but controlled manner.

Ideally of course, antenna measurements should be carried out in "free-space" i.e., without the influence of the earth and conducting objects in the vicinity of the test site—not very practicable of course. However, the main requirement is that the plane wave from the signal source antenna must fully and uniformly illuminate the effective aperture, or capture area of the antenna under test.

Since a radiation field expands as the distance from the source increases it would seem feasible to locate the source antenna as far as possible from the test site. On the other hand certain practical aspects must be considered and the most important, for the sake of convenience and easy

access, is to have the signal source antenna and the antenna under test as near to each other as possible and not too high above the ground. Under these circumstances reasonable uniformity of phase and amplitude in the plane wave can still be obtained despite the reflection from ground of signals from the signal source.

### The Test Range Site

The terrain should be flat, clear of obstructions that are conductive and have a uniform surface e.g., all grass, or all hard surface. For both gain measurements and plotting radiation patterns the minimum length of the range is determined by uniform illumination of the aperture area of the antenna under test.

The source antenna is generally a beam type with a gain not greater than that of the antenna being tested. It is the ground itself that presents the biggest problem because some of the radiation from the signal source antenna is reflected from ground to the antenna under test, whilst some will arrive by the direct path—antenna to antenna. This is illustrated in Fig. 10.1 and means that radiation from the signal source antenna could arrive at the antenna under test either completely, or partially, in or out of phase.

It is therefore necessary to set the height of the source antenna so as to obtain the *maximums* of the radiation amplitude at the test site as illustrated in Fig. 10.2. The antenna under test may then be situated in one of the regions of maximum field intensity e.g. within the first or second maximum at H1 or H2. Although this method is convenient it has the limitation that the height of both the source antenna and the antenna under test (and the distance between them), must be adjusted for different frequencies. Incidentally, other possible causes of a non-uniform field at the test location are an improperly directed source transmitting antenna or one from which the beamwidth is too narrow.

The next stage is to find that portion of the maximum chosen, preferably the first, where the signal amplitude does not vary by more than 1dB over the dimension (D) of the aperture of the antenna to be tested. This can be done by using a dipole or better, a simple low gain beam to probe the region vertically. This can be facilitated by using a vertical support mast of wood equipped with a means of raising or lowering the probe antenna which is connected to a detector/meter capable of registering deviations in amplitude of less than 1dB. The same mast could of course be used for supporting the antenna to be tested.

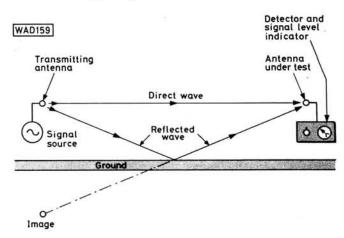


Fig. 10.1: Direct wave versus ground reflected wave from the signal source antenna to the antenna under test

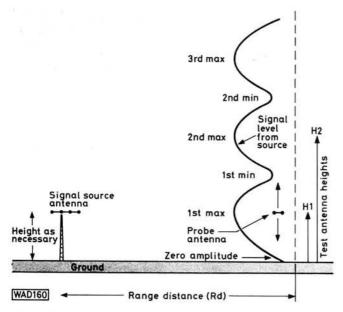


Fig. 10.2: Profile of the signal level at the test site from the signal source

A sample plot of a measured vertical amplitude profile for a first maximum is shown in Fig. 10.3. The aperture dimension (D) is within the 1dB limit and in compliance with the usually accepted phase difference of approximately 22 degrees at the extremes of this dimension. The antenna under test would normally be located at the point marked (P) and at a height on axis with this point.

### Effective Aperture

The minimum range distance (Rd) is based on  $2\frac{D^2}{\lambda}$ , in which "D" is the greatest aperture dimension of the antenna under test and  $\lambda$  is the free space wavelength in the same units as "D", for example in metres. The effective aperture, or capture area (Ae) of an antenna is derived from:

Gpi  $\frac{\lambda^2}{4\pi}$  with Gpi being the power gain over an isotropic radiator and  $\lambda$  the operational wavelength in metres.

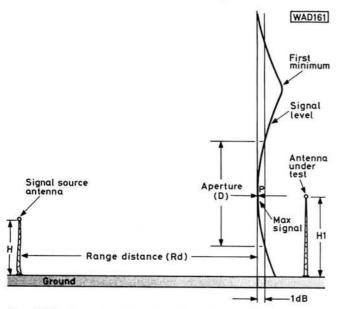


Fig. 10.3: A plot of the signal level over the first maximum and showing the ultimate position (P) of the antenna under test

With a 144MHz (2m) antenna having a gain of 12dBd, its gain over an isotropic radiator would be  $12 + 2 \cdot 15 = 14 \cdot 15$ dBi which is a *power gain over an isotropic* of approximately 26. Its effective aperture *area* is  $26 \times \frac{2^2}{4\pi} = 26 \times \frac{4}{12 \cdot 56} = 8 \cdot 2$  square metres, or an area  $2 \cdot 863 \times 2 \cdot 863$  metres. The required aperture dimension "D" as in Fig. 10.3 is  $2 \cdot 863$  metres.

For a 432MHz band (0.7m) antenna having a gain of say 15dBd, gain over an isotropic would be 17.15dBi which is a power gain of 52 (iso). This gives an effective aperture area of:

 $52 \times \frac{0.7^2}{12.56} = \frac{25.48}{12.56} = 2.02$  square metres and a dimension (D) of 1.42 metres.

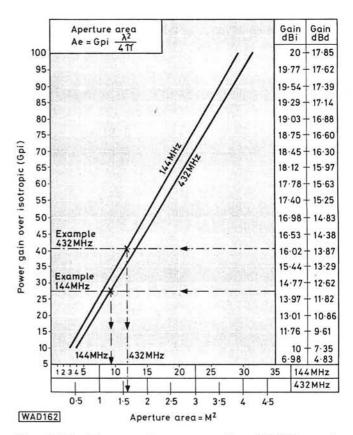


Fig. 10.4: The aperture areas for 144MHz and 432MHz antennas with the gain factors in dBd or dBi (right hand columns) and relative power gain over isotropic in the left hand (Y) column. Examples are shown with dotted lines

The graph Fig. 10.4 gives effective square aperture areas for single 432MHz and 144MHz antennas with gain factors ranging from nearly 5 to 18dBd and covering a power gain over isotropic range from 5 to 100. Note that the "X" scales at the bottom of the graph are, upper for 144MHz and lower for 432MHz. The examples indicate the wide difference in effective apertures for the two bands.

Antenna systems made up of stacked or bayed arrays have much larger effective aperture areas. For a pair of stacked Yagi antennas having a total gain of approximately 22dB the effective aperture area is just over 20 $\lambda^2$ . Operational on 144MHz the smallest dimension would be 8·3 metres and the largest, 15·1 metres, would be used as D<sup>2</sup> in calculating the range distance. The graph Fig. 10.4 does not cover antennas with a gain of 3dBd but for the sake of completeness the effective aperture for a 144MHz beam with this gain is approximately:

 $3.25 \times \frac{4}{12.56} = 1.03$  square metres. For a 70MHz band (4m) antenna with a gain of 3dBd the effective aperture area would be:

$$3.25 \times \frac{16}{12.56} = 4.1 \text{ sq. metres.} (3.25 = \text{Gpi})$$

With an antenna for 1296MHz (0.23 m) and a power gain over an isotropic of 100 (normal gain over isotropic 20dBi) the effective aperture area would be  $100 \times \frac{0.23^2}{12.56} = 0.42$  square metres — a further example of the reduction in aperture area with increasing frequency

despite the relatively high gain.

For any given power gain the effective aperture is proportional to the square of the wavelength. For example, an antenna with a gain of approximately 14dBd operating at 432MHz has an effective aperture some eight times smaller than an antenna for 144MHz with the same gain. An antenna for 70MHz has an effective aperture area approximately four times the size of its 144MHz counterpart i.e., one having the same quoted gain.

At 1296MHz the effective aperture area is about 75 times smaller than that of an antenna for 144MHz having the same gain. This means that as the wavelength is reduced (frequency increased) it becomes important to design the antenna so as to have a higher gain factor to compensate for this smaller effective aperture. This is par-

ticularly important in the receiving mode.

### Range Distance (Rd)

As already explained, the height of the signal source antenna is determined by an amplitude deviation of not more than 1dB over a signal maximum at the test site as illustrated in Fig. 10.3. The minimum range distance that can be used for antennas having a square aperture is:

 $Rd_{min} = 2 \times \frac{Aperture \ area \ in \ square \ metres}{\lambda \ metres}$ , or  $2 \frac{D^2}{\lambda}$  where D is the largest aperture dimension (see Fig. 10.5).

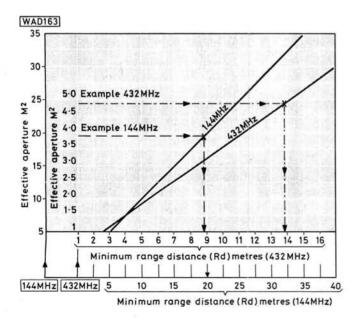


Fig. 10.5: The graph shows the minimum range requirement (Rd<sub>min</sub>) for various effective apertures for both 144MHz and 432MHz antennas

For a 144MHz band antenna with an aperture area of 20 square metres the minimum range distance (Rd) would be  $2 \times \frac{20}{2} = 20$  metres and for a 432MHz antenna with an aperture area of three square metres, the minimum range distance would be  $2 \times \frac{3}{0.7} = 8.57$  metres. It will be realised that considerable flexibility over the distance be tween the signal source antenna and the antenna under test and also their respective heights will be needed which is why masts on platforms that can be run along rail tracks to increase or decrease range distance are commonly employed. In addition the masts used are made of wood and are telescopic so that they can be raised or lowered.

There is also a wavelength to range distance relationship. For example, the range distance for 70MHz antennas will be approximately twice that required for 144MHz, but about one third of the distance needed for

144MHz will suffice for 432MHz tests.

### General Procedure

The measured vertical signal profile amplitude (1st or 2nd maximum) against height should be plotted and from this it can be determined whether the effective aperture dimension D can be accommodated as in Fig. 10.3. If the variation exceeds 1dB the source antenna should be lowered and the antenna under test raised in height. The same procedure applies for horizontally or vertically polarised antennas.

Although very little variation in amplitude of the transmitted signal profile will be obtained with horizontally polarised antennas, those antennas which are long and thin, such as vertically stacked colinears normally intended for vertically polarised omni-directional operation, should be tested in the horizontal mode i.e., with the long

dimension parallel to ground.

### Gain Measurement

Having established the antenna range distance the measurement of gain is usually accomplished by direct comparison with a standard gain antenna i.e., one with a very accurately known gain factor usually to within  $\pm 0.25$ dB of its real gain.

A "Standard Gain Antenna" is one for which the absolute gain relative to an isotropic radiator is known. Such antennas are difficult to construct and calibrate to the accuracy required. A design is given in the ARRL Antenna Handbook 13th Edition but may be found in other later

First the signal level obtained with the antenna to be tested is noted and then replaced with the standard or reference antenna at the exact location of the antenna under test. The difference in signal level between the two is added or subtracted to obtain the absolute gain factor which will be the gain relative to an isotropic radiator. This method is superior to and more accurate than using a dipole as the reference antenna. Naturally all antennas i.e., that for the signal source, the reference antenna, and the antenna under test must be carefully matched to their respective feed cables. The feed cable used for the reference antenna must be the same type and of the same length as that used for the antenna under test.

continued on page 60▶▶▶

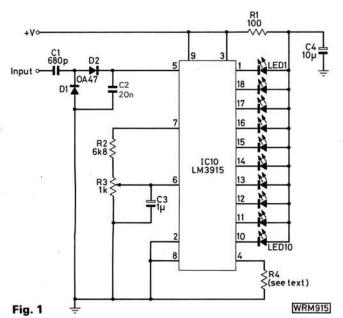
# -Mods

## No.26 Roger Hall G4TNT(Sam)

Now that I have eventually cleared my file of mods for the Yaesu FT-290R, I hope to be able to publish a few of the ones that have been sitting in my desk for more months than I care to remember. This first one is a good example of a mod that I have been trying to publish for almost a year. It was sent in by Panos G6JEU, but until now there has not been room to print it. His letter contained very comprehensive instructions for fitting a relative signal strength meter to the Icom IC-2E. Very few handhelds have an "S" meter fitted as standard and this is a pity. Knowing the strength of an incoming signal can be very useful. It makes life a lot easier when checking the input of a repeater to see if a contact can be worked simplex. I have also been confused at times because I have not known if a repeater is transmitting or not. This may sound silly but I have often had to back off the squelch on my handheld because the repeater has been transmitting a blank carrier and I have not known whether the squelch has been open or not. A handheld with an "S" meter can also be used for direction finding, especially when used with a small beam such as an HB9CV.

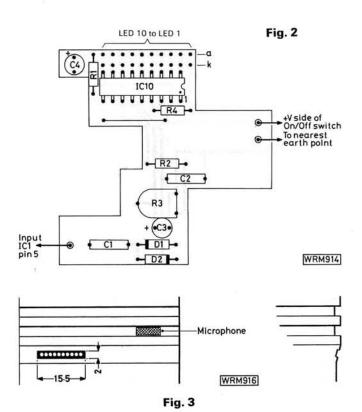
The circuit that Panos has designed is shown in Fig. 1. IC10 contains eleven operational amplifiers. Ten are wired as a parallel comparator analogue to digital converter and the other is a buffer amplifier with a high input impedance.

Pin 5 of IC1 (MP 5701) inside the IC-2E provides a convenient tap from the second i.f. and this 455kHz signal is detected by C1, C2, D1 and D2. The resultant d.c. voltage is then fed to pin 5 of IC10. This drives the high-impedance amplifier which in turn drives the a-d converter. Full scale deflection is set by the voltage appearing on pin 6 of IC10. This is derived by dividing an available reference voltage on pin 7 using R2 and R3 and then feeding it to pin 6. This voltage should be about 120mV; it



Practical Wireless, November 1983

IMPORTANT—The ideas presented here are suggestions only, and as they are untried by this magazine, we cannot accept responsibility for any resultant damage, however caused. Before alterations are attempted, care should be taken to ensure that any guarantee is not invalidated, and it should also be borne in mind that modifications usually have an adverse effect on resale prices. In cases where specialist skills or equipment are needed, most dealers will undertake the work for a reasonable fee.



### **★components**

IC10	C10 LM3915					
D1,2	OA47 (×2)					
R1	100Ω					
R2	6-8kΩ					
R3	1kΩ					
R4	1kΩ (see text)					
C1	680pF (polystyrene)					
C2	20nF (ceramic)					
C3	1μF (Tantalum Bead)					
C4	10μF (Tantalum Bead)					
The I.e.d.	s numbers 1-6 should					
be green	and the others red. All					
resistors						

can be adjusted with R3 which acts as a calibration preset. In some cases it may be necessary to insert R4 to desensitise the meter at the bottom end of its range, but a wire link should be all that is needed. Components R2 and C4 serve to filter out the switching noise from the IC-2E's power supply.

The total current drawn by this circuit should be less than 20mA when all of the l.e.d.s are lit. The quiescent current is about 3mA, a negligible drain on the batteries.

# Mods=

The printed circuit board layout is shown in Fig. 2 and if the board is no more than 0.6mm thick, it should fit inside the case without difficulty, although it may still be necessary to file the edges of the board. The l.e.d.s are soldered to the print side of the board and all of the other components go on the other side. All components should have their legs cut very short and be mounted as close as possible to the board. All links should be sleeved.

If the board layout is adhered to, the l.e.d.s will show through the cut-out shown in Fig. 3. A small piece of clear plastics can be glued over the hole to prevent dust

entering.

Calibration can be carried out by adjusting R3 while comparing the reading with the "S" meter on another

receiver.

One big drawback with this circuit is that the meter reads from right to left. The only way to overcome this is to re-route the tracks that lead to the l.e.d.s but this is quite tricky and should only be undertaken by those who have had plenty of experience at making p.c.b.s.

Thank you Panos for sending in a very useful circuit.

# ass it on

If you have a mod that you would like to pass on or if you have a request for a mod that you would like to carry out, please write to me at this address: R. S. Hall, Practical Wireless, Room 204B, Hatfield House, Stamford Street, London SE1 9LS.

### ANTENNAS—10

▶▶▶continued from page 58

### Measuring Instruments

It goes without saying that the receiver/detector unit and its read-out system (analogue or digital) must be capable of registering at least the equivalent of  $\pm 0.5$ dB.

For example the author uses a linear detector coupled via a calibrated attenuator to a d.c. amplifier which, in turn, drives a large scale linear reading dB meter with calibration to 0.5dB per division. Total dynamic range available is 50dB. The alternative is the use of a linear detector driving a meter with a linearly calibrated scale of say 1 to 100, used with a (dB) calibrated step attenuator having an input/output impedance equal to the antenna feed cable and the detector unit input.

### References

Antennas Theory and Design Vol. 2 H. Paul Williams published by Sir Isaac Pitman and Sons Ltd.

Antennas Professor J. D. Kraus. McGraw Hill Book Co. Inc. (USA)

Beam Antenna Handbook W. I. Orr. Radio Publications Inc. (USA)

Power Gain from Transmitting Aerials F. C. Judd.

Practical Wireless, Aug. 1980.

Part 11 of this series will deal further with antenna gain measurement and plotting of radiation patterns. It will illustrate the method of obtaining a reasonably accurate gain figure from a radiation pattern read-out.

# Kindly Note=

#### PW "Marchwood" June-July 1983

Several readers have complained to us about our use of RS Components Ltd. parts in this project.

We specify parts from a particular source for our projects only where some feature of the electrical specification or the mechanical details is critical. In the case of the PW "Marchwood" these are:

- 1. Reservoir capacitors C2, C3. These must be computer grade with a ripple rating of at least 23A if the supply is to operate reliably and safely at full load. No doubt suitable components are available from other sources; we quote the RS catalogue number for the convenience of readers.
- 2. Overvoltage Trip IC2. This is a Motorola device type MC3423. In our experience, Motorola semiconductors are not widely available on the hobbyist market-again we quote the RS number for convenience.
- 3. Fan. The physical size and shape must fit the case, which forms a vital part of the specially designed ventilation system.
- 4. Relay RLA/1. The release-time specification is critical for this component if it is to provide the designed protection to the supply. The RS part guoted has a guaranteed release time of 10 milliseconds maximum, in other words, within half of one a.c. mains
- 5. Thermal Switches S4 and TS1. Both these components must have the correct specification to provide the designed protection. S4 is an s.p.s.t. bi-metallic switch opening at 70°C ± 3°C and closing at 55°C ± 4°C. TS1 is a solid-state thermal sensor which changes its resistance from  $100k\Omega$  to  $100\Omega$  (approx) over a 10°C range at around 75°C.

We do not know of an alternative source of similar devices trading in the hobbyist market.

Hobbyists can obtain retail access to RS Components Ltd (who deal only with the trade) via radio/TV shops having accounts with RS Components, or via companies such as C. Bowes Electronics Ltd who regularly advertise in PW their readiness to supply parts from RS.

### Structured Morse Learning Course— August 1983

In the simple output port and morse practice oscillator shown in Fig. 1, IC4 pin 8 should be connected to +5V and IC1b pin 9 should be connected to pins 10 and 12. (IC1 pin 11 is not connected.)

PLEASE MENTION PRACTICAL WIRELESS WHEN REPLYING TO ADVERTISERS

# WATERS & STANTON

18/20 MAIN ROAD, HOCKLEY, ESSEX (0702) 206835 12 NORTH STREET, HORNCHURCH, ESSEX TELEPHONE (04024) 44765

### IF PRICES & SERVICE MATTER ... ... GIVE US A CALL

OUR TWO BRANCHES STOCK VIRTUALLY EVERY MAKE OF HAM RADIO EQUIPMENT.

TRIO - YAESU - ICOM - FDK - WELZ - AZDEN

FM dual band mobile trans. 2m/70cm 160-10m trans./gen. cov. receiver Aut. ATU 80-10m ham bands

Aut. AID 80-10m nam bands
HF trans. 160-10m/gen. cov. receiver
Mains PSU. built-in cooling fan
Matching speaker for TS430S
FM option unit for TS430S
FM option unit for TS430S

160-10m trans, with new bands VFO with mem and digital readout All band ATU & power meter.

Ex. speaker with switched filters 500Hz CW filter for TS430S

270Hz CW filter for TS430S 250Hz CW filter SPECIAL PRICE! 160–10m trans, with new bands

100w aerial tuner - new bands

160–10m 2kw linear. 3–500Z tubes inc Deluxe dual impedance desk mic. Deluxe desk mic, with built in pre-amn

Fist mic. 50K impedance
Fist mic. 500chm impedance
Up/down mic. for TR900/7800 etc.

469.00 1,216.00 141.75 2.50 5.00 2.50

> 697.75 5.00 243.75 5.00 135.75 5.00 41.25 2.00

243.75 135.75

37.25

55.25 2.00

736.00 5.00 112.75 5.00 29.50 1.50 11.25 1.50 34.50 1.00

0.75 0.75

0.75 5.00 1.75 5.00 1.75 39.00 575.00 93.00

1.25

TRIO TW4000

AT930

TS430S PS430 SP430

MR430

TS830S

SP230 YK88C YK88CN

YG445CN

AT130

TL922 MC50 MC60A

MC35S MC30S MC40S

MC42S LF30A

TS780

TR9130 TR7800

TR7930 TR2300 VB2300

TR2500

VB2530 SMC25

TR3500

R1000

R2000

VC10 HC10

YAESU

SP980 FC902

FAN

FT102

FC102 SP102 FM/AM

FT77 FM Unit FP700 FC700

FL2100Z FT290R

FT790B NC/WSE NC11C

CSC1A

MMB11 FL2010

FT208

FT708 NC9C PA3 FT230R

FT730R FT726R 430T726 50T726

SAT726 FRG7700

FRA7700

Active Antenna

BARCLAYCARD ACCESS AND INSTANT CREDIT

rs for FRG7700. Prices start from Padded 80hm head phones

FT757GX FT980

### **FDK NEW M725X 2m FM**



25w RF output 144 - 148 MHz 12½/25 KHz steps Up/Down Mic Control 70cm Option Mobile bracket/mic



### **IDK** NEW M750XX 2M FM/SSB/CW



20w RF output 144 - 148 MHz 5 KHz/100 Hz steps Up/Down Mic Control 70cm Option Mobile bracket/mic



#### AZDEN PCS4000 2M FM



25w RF output 144 - 148 MHz 12½/25 KHz steps 16 memories/scanning Up/Down Mic Control Mobile bracket/mic



FM

### JUST ARRIVED! "Super Snooper" RX40 Professional VHF monitor.

The RX40 is a new, highly sophisticated VHF monitor, packed into a remarkably small space. Built to professional standards, this unit will surely find application both commercially and for the enthusiast. It covers all VHF FM frequencies from 141.00 to 180mHz in 2.5kHz steps. This makes it suitable for all current channel spacings. Its comprehensive ranges include police, fire, ambulance, amateurs, marine, radio telephone, etc., etc. High sensitivity and complete portability enables the unit to be slipped into ones pocket and used as a "go anywhere" monitor. Frequency selection is by professional, thumbwheel selectors and power is via an internal ni-cad battery pack that provides up to 10 hours operation from a single charge (AC mains charger included). A detachable antenna is provided for. The built-in speaker provides good, clear audio with the facility of also using an earpiece and a squelch control enables the receiver to be muted when no signals are present. The RX40 is a new, highly sophisticated VHF monitor, packed





SEND SAF FOR ALL ITEMS IN STOCK 1983 CATALOGUE

14.75 15.25 21.25 843.00 Up/down hand mic. for TS930S HF low pass filter, 1kw rating 2m/70cm all mode transceiver 1.25 1.25 5.00 2.50 2.50 2.50 2.50 2m multi mode mobile/fixed station 2m FM syn. mobile/fixed station 25w 433.50 257.50 2m FM trans. with large LCD display 2m FM syn. portable trans. 10w amplifier for TR2300 305.25 152.00 65.75 1.50 232.50 2.50 2m FM syn. handheld 30w amplifier for TR2300 2.00 16.00 1.00 Speaker/microphone 70cm handheld trans. to match 2500 70cm syn. mulitmode mobile fixed. Syn. Gen. Cov. receiver 150kHz–30mHz 250.75 389.00 257.50 2.50 5.00 5.00 Syn. 200kHz-30mHz receiver Gen. Cov. Receiver 5.00 5.00 1.50 1.50 269.00 398.75 Gen. Cov. Receiver VHF unit for R2000, 118mHz-174mH 113.00 67.50 Digital station world time clock Gen. Cov. HF transc. New Gen. Cov. HF transc. Matching speaker 9 band atu SWR/PWR meter. External speaker for 901 and 101 9 band HF transc. SSB-CW-FM 1.b.a. 1,150.00 54.80 135.00 31.00 5.00 2.00 5.00 SP901 FT101ZDFM 2.00 5.00 665.00 14.20 685.00 200.00 Cooling fan for above 9 band HF transceiver 1.50 5.00 5.00 2.00 1.00 5.00 1.00 5.00 2.00 9 band matching atu External speaker plus AF filtering Unit for above SSB/CW 8 band 100w transceiver 459.00 25.30 110.00 99.00 PSU for FT77 ATU for FT77 ATO for F17/
160–10m linear amplifier
2m multimode portable 2½ watts
70cm multimode portable
2.2amp hour ni-cad pack for 290/790
230v AC charger for 290/790 5.00 2.50 2.50 2.50 2.00 1.00 0.75 475.00 249.00 299.00 22.00 9.20 3.85 Soft carrying case for 290/790 Mobile mount for 290/790 Linear amp for 290R 2 watts o/p 1.75 2.00 2.00 24.90 59.00 2m FM synthesised handheld 1 watt 70cm FM synthesised handheld 23 watts 229.00 2.00 209.00 70cm FM symulassed handheid 23 Wa slow charger Battery eliminator/charger 12v DC 2m 25 watt FM mobile transceiver 70cms 10 watt FM mobile transciever 3 band all mode base station 70cms module 8.05 14.20 0.75 2.50 2.50 299.00 5.00 2.50 2.50 6 metre module 170.00 6 metre module
Full duplex cross band unit
0.2–30mHz gen. cov. rec. digital display
As above but fitted memory unit
Memory module option for above
Antenna tuner unit for above 2.00 5.00 5.00 1.50 1.50 2.00 1.50 1.00 FRG7700M 399.00 MEMGR7700 FRT7700 98.90 42.55

MAIL ORDER SLIP to: Waters & Stanton Electronic	s, Main Road, Hockley, Essex
---	------------------------------

Name	
Address	
Please rush me the above.	Cheque enclosed for £

Goods required
Please charge to credit Card No

38 70

10.50

FROF

RESISTOR KITS a top-selling line for many years. E12 series, 5%, carbon film, 10Ωto 1M, 61 values, ratings ½W or ½W (state which).

SX200-N THE ULTIMATE SCANNER



Marine band SR-9, 156-162MHz, same spec. and price.

Starter pack 5 each value (305 pieces) £3.10
Standard pack 10 each value (610 pieces) £5.55 Mixed pack, 5 each 1W + 1W (610 pieces) £5.55 Giant pack, 25 each value (1525 pieces) £13.60

CRYSTALS FOR NR-56, SR-9, SR-11, HF-12, TM-56B All 2m channels from 0 (145.00) to 33 (145.825) incl. also 144.80, 144.825, 144.85 Raynet at £2.46 (+20p post per order). Over 40 popular marine channels at £2.85 (+20p post).

SR-9 monitor: 2m FM with 144-146MHz full coverage VFO + 11 xtal controlled channels; ideal for fixed,/M,/P use. 12V DC operation

CRYSTAL FILTER 10.7MHz, 121KHz spacing, ITT 901C £6.90

CRYSTAL FILTER 25KHz spacing type 909B £6.90

PYE RADIOTELEPHONE SPARES (sae full list). Ex. equip., fully guaranteed. CAMBRIDGE AM10 10.7MHz I.F. £3.65. 2nd mixer £3. 455KHz block filter 12½KHz £9.40. Ditto 25KHz £3. 455KHz AM I.F. £4.95. Audio bd. £1.95

WESTMINSTER W15/W30 AM RX RF 68-88MHz or 148/174MHz £6.95. 10.7MHz IF (inc. 12]KHz xtal filter) £8.25. 2nd Osc £2.10. 455KHz IF £5.65. 455KHz block filter (121KHz) £7.35. Squelch £1.45. QQ206-40a (quick-heat) RF tested £11.95. Aerial relays £1.50
PYE SPARES ARE OUR SPECIALITY — COMPLETE UNITS ARE

ALSO AVAILABLE

GAREX FM DETECTOR & squelch conversion for Pye R/T equipment. Ready assembled, full instructions. Tailor-made, easy-fit design, replaces existing squelch board, with minimum of modifications. For AM Cambridge £6.30; for Vanguard AM25B (Valve RX) £6.10; for Transistor Vanguard AM25T £6.95

MAIN DISTRIBUTOR OF REVCO AERIALS & SPECIAL PRODUCTS

(trade enquiries welcome)

PRICES INCLUDE UK POST & PACKING & 15% VAT.

MICROPROCESSOR CONTROLLED 32,000 CHANNELS

MICROPROCESSOR CONTROLLED 32,000 CHANNELS
AM & FM ALL BANDS
WIDER COVERAGE: 26-58, 58-88, 108-180, 380-514MHz; includes 10m, 6m, 4m, 2m, & 70cm Amateur bands.
5kHz & 12}kHz FREQUENCY INCREMENTS
16 MEMORY CHANNELS WITH DIRECT ACCESS
SPECIALLY DESIGNED FOR EUROPEAN MARKET
2 SPEED SCAN SCAN DELAY CONTROL
2 SPEED SCAN SCAN DELAY CONTROL
2 SPEED SEARCH UP AND DOWN
SEARCH BETWEEN PRESET LIMITS UP AND DOWN
3 SQUELCH MODES inc. CARRIER & AUDIO
RELAY OUTPUT FOR AUX. CONTROL
INTERNAL SPEAKER, ALSO EXTERNAL SPEAKER & TAPE OUTPUTS
LARGE GREEN DIGITRON DISPLAY BRIGHT/DIM

LARGE GREEN DIGITRON DISPLAY BRIGHT/DIM AM-PM CLOCK DISPLAY 12V DC, 230V AC OPERATION

FACTORY-BACKED SPARES & SERVICE, 12 MONTH WARRANTY & THE ALL-IMPORTANT PRE-DELIVERY CHECK BY GAREX, THE MAIN SERVICE & SALES

£299 INC. VAT Delivered

\* REVCONE \*

A new top quality 16-element, all British made, VHF/UHF broadband fixed station aerial from Revco. Ideally suited to SX200 and other VHF/UHF Receivers PRICE £24.95 inc



£47.50

### GAREX ELECTRONICS

Goods normally despatched

BARCLAYCARD VISA

7 NORVIC ROAD, MARSWORTH, TRING, HERTS HP23 4LS. Phone 0296 668684. Callers by appointment only.

YAGIS to NBS

Made in U.K.

Gain Optimised ★ P.T.F.E. Insulated Gamma

★ N Socket Termination ★ Easy Assembly

★ User Adjustable Matching

	CODE	MODEL	LENGTH	GAIN	COST (inc. VAT)
70 cms	432/19T	19 Ele	2.2 m	14.2 dBd	£33.90
	432/17X	17 Ele crossed	2.2 m	13.4 dBd	£46.83
	432/17T	17 Ele long	2.9 m	15 dBd	£37.33
2 M	144/7T	7 Ele	1.6 m	10 dBd	£19.99
	144/8T	8 Ele long	2.45 m	11 dBd	£31.26
	144/14T	14 Ele	4.5 m	13 dBd	£44.49
	144/19T	19 Ele	6.57 m	14.2 dBd	£53.22
	144/6X	6 Ele crossed	2.5 m	10.2 dBd	£37.86
	144/12X	12 Ele crossed	4.57 m	12.2 dBd	£54.95
4 M	70/3	3 Ele	1.7 m	7.1 dBd	£28.69
	70/5	5 Ele	3.45 m	9.2 dBd	£43.56

U.K. P&P on all above is £2.95

144/GP 2 m Base Station Ground Plane £14.41 + P&P £1.30

Please allow 14 days delivery

METALFAYRE 12 Kingsdown Road, St. Margarets-at-Cliffe, DOVER, CT15 6AZ

Tel: 0304 853021

Enquiries from Overseas dealers welcome

VISA

Ex-Gov. 27ft telescopic arial close to 5ft. Good condition, complete with all base & fittings £45. P&P paid. Callers welcome £25.

Pye Pocketfone Nightcall for PF1/TX/RX. New boxed £17.00.

Whip aerial Ex-Gov. 4ft collapsible £1.00.

Aluminium masts 4ft × 2in dia poles. Height 50ft, push in, complete in bags. Ex-Gov. stakes, ropes, base. Good condition £45.00. Callers £35.00.

### FOR CALLERS ONLY RACAL RA17 RECEIVERS £100 & £110.

We have also for sale the following items which are too numerous to advertise. Callers only, valves, transformers, tuning units, receivers, bases, wave-guide, scopes, plugs, sockets, power units, capacitors, arials, headsets, cable, signal generators, BC221.

> Opening times: Monday-Friday 8.30am-5.00pm Saturday 8.30am-12am

Please allow 14 days for delivery.

### A. H. THACKER & SONS LTD

HIGH STREET, CHESLYN HAY NEAR WALSALL, STAFFS.

### by Bruce Nicholson G4SAY

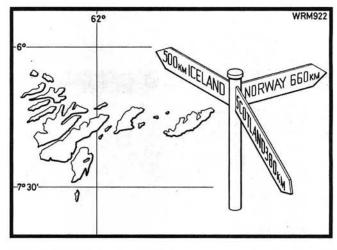
Ever thought of mounting a DX-pedition to that far away exotic sun-drenched island, in the Pacific, complete with cannibals? Well, the Faroe Is. aren't exactly in the Pacific, and they're certainly not sun-drenched, but on the other hand, they're not too far away, very civilised and rare on all bands. Here's a report on how seven members (G4SAY, G4MIK, G4MLM, G4RWA, G6LDN, G6LGO and an s.w.l.), of Imperial College Radio Society (G5YC), got on up there this summer during June and July.


We started off on the southernmost of the islands, Sunduroy, in WV square, arriving at four in the morning after three days of travel. The h.f. station was immediately set up on site 400m a.s.l., darkness not being a problem at night in these northerly latitudes. The station comprised an FT-902DM transceiver, a trapped vertical lent by G3REZ for the 7-28MHz bands and dipoles for 1.8MHz and 3.5MHz. The v.h.f./u.h.f. station proved a little more difficult to establish. We attemped to erect two 14-element 144MHz beams and an 88-element beam for 432MHz on an aluminium pole which we soon discovered wasn't up to the job, folding completely at the base, next to the rotator when the mast was being raised. The mast and rotator eventually supported a single 144MHz beam and 432MHz beam after another go with a stronger pole.

The 144MHz equipment used was an FT-221R and Tono 150W amplifier; and for the 432MHz band we had a TR-9000, MM432/144, and Microwave Modules 100W

amplifier.

Operation commenced on h.f. with 21MHz and 14MHz being the "bread and butter bands". 'Phone, and c.w. together with RTTY, using a MM4001, were used on most bands. The 28MHz band opened up a number of times into Europe; and many a pile-up was worked which was





What the gales did to our 144MHz Jaybeam



The second site on a very rare nice day



The well-equipped shack of 144/432MHz enthusiast John OY9JD

great fun. Operation on 7MHz was also fruitful, but the broadcast QRM made life very difficult. A handful of stations were worked on 3.5MHz, but again the levels of interference were high. A number of CQ calls were put out on Top Band but nothing resulted. QRN from our generator on 1.8MHz was a problem, and the shortness of the night up there didn't help propagation-wise. On 144MHz, we worked as far south as Aberdeen, working stations including GM4HIG. A number of 144MHz m.s. skeds including one RTTY sked were attempted but not completed, although a number of pings were heard.

On the Saturday morning of VHF NFD a big gale hit us and forced us off our site (literally!) and the air while equipment and operators dried out and moved back up to



One of the DX-pedition team operating the /P station

the shelter of the main island. Two days later, we were back on the air from just outside the capital town, Torshavn, on h.f. only as we were at sea level and shielded in most directions v.h.f.-wise by hills. Unfortunately VHF NFD was missed and so was an opportunity possibly, to make use of 432MHz.

We met quite a few of the eighty-odd local amateurs on the islands, most of whom use 144MHz mainly as a sort of local telephone system. A number though, are regularly on h.f. On the first and third Wednesdays of each month the Torshavn Club OY6FRA, meets and is to be found on h.f. in the evening with an IC-701, a four-element 14MHz beam, and dipoles for the other bands.

There's a lot of local 144MHz activity as most OY amateurs are licensed for 144MHz and other higher frequencies. Most of it is on the local repeater, OY6REA on R1, sited some 700m a.s.l. There is a 144MHz beacon, OY6VHF on 144.885MHz, but unfortunately for British amateurs it beams to Denmark as the amateur who constructed it is an OZ. It is possible though that the beacon may beam our way as well some time in the future. On s.s.b., John OY9JD is very active, going portable to a nearby hill at the first sign of a 144/432MHz opening.

Niels OY5NS is also active, mostly on 144MHz m.s. c.w., and is currently assembling a 432MHz e.m.e. station. Nearly all OY amateurs operate from WW square, but

OY9JD often goes portable to WV square.


Anyone planning a trip to the Faroe Is. shouldn't have any trouble, licences are easy to obtain from the Danish authorities. Amateurs going to the Islands are assured of a warm welcome from the local amateurs. To all the locals and particularly OY5J, OY5T and OY9JD, members of G5YC/OY would like to give their thanks. Thanks also to SMC, Microwave Modules, and Jaybeam for the loan of equipment.



Have you tried using your ZX81 home computer to further your favourite hobby?

The Practical Wireless ZX81 Radio Programs—1 cassette has eight useful and interesting programs for the radio amateur.

Track amateur satellites, keep a log, learn Morse, find your sproggies. These, and more, are on the cassette which is available by post from *Practical Wireless*, Westover House, West Quay Road, Poole, Dorset, price £3.50 inc. VAT and postage or from *PW* stands at selected rallies.



# Proctical THE RADIO MAGAZINE

# ZX81 RADIO PROGRAMS

Learn Morse the PW way using the ZX81+16K as your tutor. This program teaches you Morse code to the level needed to pass the Post Office Morse Test. As well as the cassette and ZX81+16K you will need a simple output port and practice oscillator as described in PW August 1983.

The cassette will be available from PW stands at selected Rallies and Exhibitions, price £5.00, or by post from—Practical Wireless Cassette Tape Offer, Department PWC1, Rochester X, Kent ME99 1AA price £5.75 inc. post, packing and VAT.

### PW STRUCTURED MORSE LEARNING COURSE

Use either side of tape Load as "M" (16K)

An output port and Morse practice oscillator are required for use with this program. A suitable circuit appeared in PW August 1983. Any output port designed for use with the ZX81 can be used providing the output goes HIGH for address 8192,2 and LOW for 8192,0

#### IMPORTANT

Many cassette recorders impress a brief and inaudible spurious pulse onto the tape when the play button is pressed. ON NO ACCOUNT STOP OR START THE TAPE OTHER THAN AT THE BEGINNING OR END. Disregarding this warning could result in permanent damage to the recorded program.

# mm on the air/mm

# MATEUR BANDS by Eric Dowdeswell GAAR

Reports to: Eric Dowdeswell G4AR, c/o 60 Blakes Lane, New Malden, Surrey KT3 6NX. Logs by bands in alphabetical order.

Having acquired a communications receiver and got it going with an antenna of some sort, the proud owner usually starts looking around for additions that can be made to the system in order to improve reception. The first item, which I consider to be of prime importance, is a pair of decent headphones. There are many signals which may be too weak to resolve using a speaker but which will appear perfectly readable on headphones.

Normally, plugging in the headphones will silence the set's speaker. Considering that the audio frequency response on commercially made transceivers in general use is tailored to a band between about 300Hz and 2700 or 3000Hz there is little point in using the stereo hi-fi headphones found around the home these days. Their wide response, perhaps be-tween 50Hz and 20kHz, will only emphasise the unwanted signals that are present at the audio output, thus reducing the readability of the wanted signal.

One way round this problem is to fit an audio filter, between the headphone socket and the headphones, which will restrict the audio response. Some of the more comprehensive filters include an audio amplifier and the gain and bandwidth may be adjustable. In addition, a notch or peak control may be fitted which is probably the most desirable feature of any audio filter enabling a particular frequency to be either emphasised or suppressed depending on whether it is a wanted or unwanted signal.

The receiver's output impedance will be around eight ohms, the same as the internal speaker, and most stereo headphones can be plugged straight in without worrying about impedance matching. Apart from any other considerations the headphones isolate the listener from all those outside noises that pervade the average household, thus again improving the wanted signal level. Once one has become accustomed to using headphones the speaker will only be used for listening to the nets on 3.5MHz (80m) s.s.b., or the local radio station!

If it is decided to buy a pair of headphones they should be a lightweight design, especially if long DXing sessions are planned. Contest operators will know the importance of this factor in reducing fatigue. The headphones used with personal stereos are ideal, being physically small and light in weight, and their earpads, although rather small, will still keep out a lot of ambient noise.

For c.w. reception there is nothing better than the old-fashioned magnetic headphones with a metal diaphragm,

which may be adjustable. They invariably had a sharp peak somewhere in the audio range that could be utilised by making the c.w. beat note correspond with the peak.

It should be remembered that audio filters will not make up for deficiencies in the front end of the receiver where a strong signal may cross-modulate a weak, wanted signal, creating internally generated interference that will be blamed on external sources when it is, in fact, the result of poor receiver design. Audio filters are best used for providing the very sharp selectivity required for good c.w. reception, perhaps with a bandwidth of 100Hz or less, preferably adjustable, and incorporating a notch/peak facility.

An interesting letter from Paul Hardy in Reading takes me to task on the bit I wrote on superhets in the September issue for not explaining why a local oscillator should be higher in frequency than the signal frequency circuits. Nothing taboo in it, OM, just coming under the heading of "accepted practice". As Paul points out, if the l.o. is lower, then the tuning range required on the l.o. is much wider than if it is tuning on the high side. He cites a typical example of a m.w. set covering, say, 550kHz to 1600kHz when the l.o. on the low side will need to tune between 80kHz and 1130kHz (a ratio of 12:1), assuming an i.f. of 470kHz, but only 1020kHz to 2070kHz (a ratio of 2:1) on the high side.

The tuning ratios of 12:1 and 2:1 are vastly different and the lower ratio of 2:1 makes the tracking or alignment of the various circuits very much easier. The signal frequency circuits, tuning between 550kHz and 1600kHz, represent an acceptable ratio of about 2.9:1. In practice, the ratios are adjusted by means of padding and trimming capacitors and adjustable coils.

Another very important consideration is harmonics of the local oscillator if it is lower in frequency than the signal circuits. The second harmonic in particular can appear as a very strong unmodulated signal when tuning the receiver and can cause a lot of trouble at high frequencies.

### In General

In the August issue of Radcom, Bob Treacher BRS32525 very rightly commented in his column on the poor quality of some s.w.l. QSL cards. In view of their high cost these days it is certainly time that they were laid out correctly giving the right type of information of use to the DX station. I saw one recently that did

not carry the s.w.l.'s name, and the address was an obscure town, a postal code, and "UK" not even mentioning the country concerned within the UK!

Such rubbish should be shunned. First of all, get samples, which a good printer will always provide for an s.a.e., before spending your hard-earned cash on useless cards. There is no doubt that many of these poor cards are off-shoots of the type used by CBers and are quite unsuitable for use on the amateur bands. To be quite brutal, there is not one in a thousand s.w.l. reports to an amateur station that is of the slightest use to the recipient, especially as far as the h.f. bands are concerned, the v.h.f. and u.h.f. bands being quite a different kettle of fish.

About the only operators who would appreciate reports from s.w.l.s are the low power (ORP) enthusiasts using c.w., but unfortunately the number of s.w.l.s who monitor the bottom ends of our h.f. bands is pitifully small.

One of our regular readers is a senior citizen living in Orpington, Kent, and he has a treasured Eddystone 940 receiver that he feels is in need of a check-up and possible realignment. Any volunteers? Drop me a line if you can help.



Summer date for the Sefton ARC was the Wigan Motor Show and special event station GB4WMS

Brian Patchett of Sheffield is usually mentioned in the DX notes every month, but he has written to say he has passed his code test and RAE, so congrats OM, and well done! After some nice, personal blurb he goes on to say that PW readers who are genuinely interested in getting a licence must discipline themselves to study, and having done that it really is not so difficult. Following a comment of mine in the Club notes on the lack of club activity in Sheffield, things have changed there, says Brian.

From Olney in Bucks another regular DX reporter, "Roger", says he too has passed the RAE and awaits a call. Sorry I

### on the air

can't quote your surname, OM, but can't unearth your last letter of a few months ago. The Morse code is expected to follow before long, as he's determined to stick to the h.f. bands. On the PW Marchwood project, Roger says the price of the listed RS Components killed it stone dead for him. Perhaps alternative sources ought to be given or the component details to enable other makes to be bought. (See comment under "Kindly Note"-Ed.)

Anne Edmondson GM4TCW in Edinburgh now has her DX40 and v.f.o. and hopes to be on the air and working the DX by the time that this appears in print. She has a G2DYM Unipole antenna and is about to sink some earth rods so we shouldn't have much trouble hearing her on the bands.

### DXing

Holidays have interfered with some readers of late, cutting down listening time. Jim Willett in Grimsby has been trying various antennas with his FRG-7700 and matching a.t.u., and has a 30m-long wire at the moment. Catches on 14MHz included 9M6YY, VP2MKD, ZL3LE, TG9WE (QSL Box 2358 Guatemala City), with HL1ANV, DU1NUY and AP2MQ on 21MHz.

Viv Doidge in Callington, Cornwall, found conditions not quite up to scratch with lots of short skip and plenty of QRN. Still his FRG-7700 and a.t.u. and a 40m-long wire brought in TU2NA, VP5WJR, 5H3FN and 9J2BL on 21MHz plus FY7YK, HZ1TC (QSL OE3YLK), and W5JMM/SU probably with a UN contingent. The 7MHz band threw up CP8ISE, G4JVG DXing in OHO/OJO, and HK4FLT, while the best on 3.5MHz was FM7WS, VK7AD (a

very good one indeed), ZP5PX, 3X4EX and 6W8AR, all around the top end of the band.

From South Harrow, Middx, Goff Curtis bemoans the lack of c.w. reports in the column. Certainly I used to get frequent reports for that mode but they have died out now, yet as Goff says, there must be some c.w. listeners. So what about it, you people who are getting ready for the code test, you must have something to report? During the war, Goff was aircrew signals and afterwards got going with an Eddystone 740 receiver. Now it's an R-600 and c.w. catches include ZD8YH on 28MHz, then CS1CBU, T28DC and 9J2BO on 21MHz and on to TR8DR, VS5DG (s.s.b.), 9V1VP and VR6TC copied on 14MHz.



In attendance at GB4WMS from the Sefton ARC were, back row. G8ZWZ, G8YPL, G6ICR, G6PZW, G4KIN, G6NRK and G6WFE. On their knees are G6NIN and G6EXC

Andy Durrant has decided to swop his second receiver, an HQ100A, for a good a.t.u. or trapped dipole. He was rather chuffed at copying G3XTC/P, the station

of the Wimbledon & District ARC operating at Chessington, Surrey, using a 76m wire held up by courtesy of a large kite, on 1.8MHz. Sticking to 14MHz, Andy logged 6Y5OM, C6ANY, EA9MO (QSL Box 162, Ceuta), VP5WJR (QSL KA5BPE) and WD4FSY/HP1 with cards to W4OSH. Andy uses an AR88 and 20m-long wire.

The old favourite FRG-7 is David Price's rig for DXing, aided and abetted by a 30m-long antenna feeding a homebrew antenna tuning unit. The log for 21MHz shows S79MC, 5H3DM (QSL G3NXR), 9X5SL (QSL DL8DF), VS5PP, 9J2BO (QSL W6ORD), YC3FQ, 6Y5MJ and 5W1DZ in Western Samoa, while on 14MHz he logged 3X-4EX in Guinea and QSL to N4CID, HL1DU, VS6DX, FG7AK, FM0FAE, HH5CB (QSL K9WJU) and KH6BB. Dave also commented on the number of French amateurs in Corsica, on holiday, all madly signing /FC!

May I once again appeal to readers who are interested in c.w. to have a look on the low ends of the bands and let me know of any interesting DX heard there. There must be many of you who are aspiring to pass their code test soon who are busy copying c.w., so let's hear from you!

A card from VS5HG was the first for Dave Shapiro BRS53844 of Prestwich, Manchester, where his DX200 and a 20m-long wire brought in J28BG, VP8ANT and YS1UL on 14MHz, plus FM7CD and DF3NZ/ST2 on 7MHz. On 3.5MHz it was OJ0MA and a good one in VK6LK, not bad for summer DX, then the OJ again on 1.8MHz, and EA9KB. Up to 21MHz and CEOZAD (QSL WB6WOD), C21BD, FR7CR, TA1AM, TL8ER, VP5WJR, VP8ANT, VS5HG (QSL POB 980, BSB, Brunei, N. Borneo), XT2AU, ZD7BW, ZD8LM, ZD9BV, 3X4EX (QSL N4CID).

### Club News

Acton, Brentford & Chiswick ARC G3IIU Next meeting is on October 18, a Tuesday, when G3XPC will talk on further experiences in DX countries. It's the Chiswick Town Hall, High Road, Chiswick, London W4, at 7.30, says sec W. G. Dyer G3GEH, 188 Gunnersbury Avenue, Acton, London W3.

Bath & District ARC G4TMH Now running successfully for around 18 months, the club caters for all AR interests and allied subjects according to G6HRX at 14 Arundel Road, Bennetts Lane, Bath. Both h.f. and v.h.f. antennas have now been erected, by kind permission of mine host at the Englishcombe Inn, E'combe Lane, Bath, on alternate Wednesdays (how I hate that expression), which I have worked out on my calendar to be October 5 and 19. 7.45 will do.

Braintree ARS G4JXG G6BRH At the Braintree Community Centre, Victoria Street, at 7.45 on the first and third Mondays. October 17 marks a visit by RSGB regional rep Tony Howe G3PLF, while on November 7 it is construction contest judging time. Club mag BARSCOM is full of interesting items and news, but Jeff Roberts G6OIX, 27 Medley Road, Rayne, Braintree, Essex, is waiting to tell you of the club's activities in detail, or buzz him on B'tree 44857.

British Railways ARS G4LMR Big event is the AGM on Saturday October 8 at Stanier House, Stephenson Street, Birmingham, adjacent to New Street Station, at 1pm. Members and prospective members most welcome. More from Geoff Sims G4GNQ, 85 Surrey

Street, Glossop, Derbys.

Bury RS G3BRS Club mag Feedback has interesting contents, including TV DXing, making a suppressed-zero voltmeter and a mobile microphone pre-amp plus much on club activities. Meetings every Tuesday at 8, the Mosses Community Centre, Cecil Street, Bury, with the principal gathering on the second Tuesday. October 11 date is a constructional contest to be judged by an anonymous bunch of home-brewers with cash prizes for the winners, says PRO Malcolm Pritchard G3VNQ who can be caught on Rochdale 355922, for the time being, in the absence of hon sec G4TBT who is in dock. Get well soon, OM.

Cambridge University Wireless Society G6UW During term time it's informal

meetings in St Johns College Buttery and Bar at 9pm, starting on October 9. The club has a well-equipped shack with h.f. and v.h.f. gear including RTTY, plus a couple of 20m-tall towers. Note on Tues/Wed Oct 4/5, the club will have a stall at the Societies' Fair at the Kelsey Kerridge Sports Hall, Cambridge. More from sec Laurence Barker G8NJJ, Selwyn College, Cambridge.

Cheltenham AR Association G5BK Seems to be first and third Fridays at the Stanton Room, Charlton King's Library, C'ham, and be there by 7.30, with main talks and lectures and the like on the first Friday. October 7 is joint meeting time with the GC ARC and Smiths Instruments RS, so don't miss the fun. According to CARA News, an interesting monthly mag, you should contact sec Gill Harmsworth G6COH on C'ham 25162.

Chesham & District ARS Foregathers every Wednesday at 8pm at The Stable Loft, Bury Farm, Pednor Road, Chesham, Bucks, with new or potential members most welcome, according to sec J. Alldridge G6LKS, 15 Whichcote Gardens, Chesham.

Chichester & District RC Apart from fun in the JOTA event, the club will have a junk sale on October 20, and make a note in the

### on the air 🚃

diary of Ron Ham talking on sporadic-E propagation and DXTV, on November 17. Meetings in the Green Room, Fernleigh Centre, 40 North Street, Chichester, on the first and third Thursdays at 7.30. The club net is on 145·275MHz, otherwise S11 on Weds at 7pm. Local facilities include an RAE course at the Bognor Adult Education Centre now under way, and a Morse code class to start at the same spot in January next. Do contact sec T. M. Allen G4ETU, 2 Hillside, West Stoke, Chichester, Sx, otherwise West Ashling 463.

Cornish ARC Something for everybody in the mag Cornish Link, with both radio and computer interests catered for. AR section meets at the Church Hall, Treleigh, which is on the old Redruth by-pass it seems. Next meeting on Thursday October 6, with G4EIK and G4DTB leading on "1296 and all that". Computer buffs have G3CZZ on peripheral control on Monday October 17, at the Social Club Room of the SWEB in Penrhyn Street, Redruth. PRO is S. Rodda (now G4PEM), Cliff Hotel, Penrose Terrace, Penzance, Cornwall, or Penzance 3948.

Darlington & District ARS Two RAE classes are run by G3UTI and G3GUV, with frequent talks on AR, and by the time you read this a club station should be on the air. Despite broadcasts on local radio and GB2RS, plus the local press nothing seemed to happen, so it is hoped this little epistle will help the club to get going after its few months of existence. Don't let me down, chaps! Get along to the Hurworth Community Centre, just south of Darlington, on a Friday at around 7.30. After all, as the hon sec says, PW is read also by the CB and s.w.l. fraternities. He is C. Webb G4NYJ, 34 Cleveland Terrace, Darlington, also D'ton 467271.

East Kent RS G3LTY G6EKR First mention, I think, of this thriving club with over 80 members on the books. Meetings first and third Thursdays at 8, The Cabin in King's Road, Herne Bay, ranging from informal natter nites to formal lectures plus film shows mainly in the winter months. AGM is scheduled for October 6. The club calls are used frequently in contests both fixed and portable. Try Stuart Alexander G6LZG, 66 Down Road, Canterbury, Kent, for further info, or 'fone C'bury 68913.

Flight Refuelling ARS G4RFR G6SFR First of all, your contact is Mike Owen G8VFY on Wimborne 882271. Meetings every Sunday evening at 7.30 at the FR Social Club, Merley, Wimborne. If you get this issue early you might make the h.f. transceiver chat by G3VBL on Oct 2, otherwise it's G6XM chatting on pre- and post-war work on 50MHz on the 9th. More of Nick's technical rambles (G8MCQ) on the 16th and G8YCA discussing video recording techniques on the 23rd, linked to a discussion on video matters on the 30th. Apart from that the club will operate GB2WDS and GB8WDS for the Wimborne District Scouts on Jamboree weekend Oct 15/16.

Fylde ARS At the Kite Club, Blackpool Airport, first and third Tuesdays at 7.45. You may be in time to get along to the October 4 do when G3AEP talks on and demonstrates some constructional projects. The 18th is devoted to discussion of the forthcoming year's programme. Good idea, chaps! Let me

know the outcome. Ah, yes, it will be too late if I leave it, so make a note of Nov 1 and G4DPI dealing with nucleonics. Prog sec is H. Fenton G8GG, 5 Cromer Road, St Annes, Lytham St Annes, Lancs.

Gosport (Rowner & District) ARS First and third Mondays at 7.30, at the Hardway & District Community Association, Fieldmore Road, Gosport, with an RAE course under way run by G4NEJ. More from C. Jackson G4NAB, The Police House, 30 Titchfield Road, Stubbington, or try (0329) 662144.

Greater Peterborough ARC Fourth Thursday of the month makes it October 27, when a local G4 will describe and demonstrate his home-brew transceiver. Note especially and get ready for the surplus gear sale at the November meeting. Details of the many club activities can be monitored on the club net on 21-2MHz at 8 on Mondays, or contact Frank Brisley G4NRJ, 27 Lady Lodge Drive, Orton Longueville, Peterborough (0733) 231848.

Halifax & District ARS Now has a new venue after general dissatisfaction with the old one, so note the Running Man, Pellon Lane, Halifax, but more from Phil G4JHS, 79 Windermere Road, Bradford, W. Yorks, also B'ford 576504.

Hastings Electronics & Radio Club G6HH Club mag Vital Spark is a very breezy affair covering a lot of interests. Meeting schedules are a bit complicated, like micro nights on first, second, fourth and fifth Wednesdays at Ashdown Farm Community Centre, with main meetings on the third Wed at West Hill Community Centre, all at 8pm. October 19 is junk auction evening and keep a place for an amateur TV demo on November 16 by G3TLB. Just to fill any gap there is Morse practice on Tuesdays at 7.30 and RAE course on Thursdays at 7.45 which has just got under way. If you could possibly want to know more, drop a line to George North G2LL, 7 Fontwell Avenue, Little Common, Bexhill-on-Sea, or Cooden 4645.

Inverness ARC New sec Bob Irwin, 40 Lawers Way, Kinmylies, Inverness, says club meets every Thursday at the Cameron Youth Club, Planefield Road, Inverness, at 7.30. Projects under way include a p.s.u. and a 144MHz transceiver, plus a weekly Morse code class.

Leighton Linslade RC Meets in Room A64, Vandyke Community College, Vandyke Road, Leighton Buzzard, Beds, on the first and third Mondays, from 7 to 10pm. Feature in October is on the 17th when G3RWL, Richard Limebear, will talk on AMSAT and the OSCAR satellities, with a live demo. Not to be missed! Contact sec Pete Brazier G6JFN, Kingsway Farm, Miletree Road, Heath & Reach, Leighton Buzzard, for more info on club events. Also try 052 523 270.

Lincoln SW Club G5FZ G6COL The City Engineers' Club, Central Depot, Waterside South, Lincoln, Wednesdays. October 12 sees a talk and demonstration of slow scan TV by G3CCH with the 19th devoted to RAE and Morse code instruction. European steam trains is the subject for the 26th by Alan Hoggett. Must tell you now of more RAE/c.w. work on November 2. Write to Pam Rose G4STO at the club address for more info.

Nene Valley RC G4NWZ G6CWZ October is a busy month in this club with a natter-nite plus on-the-air activity on the 5th, a

lecture on the activities of the Aylesbury Vale repeater group by G8MEH on the 12th, manning the JOTA station GB4WDS on the weekend 15/16th, and another natter-nite on the 26th, when a well-known electronics company will be showing and selling its products. It is hoped to get an RSGB lecture by G3RPE organised for the 19th. Visitors should note that the transmitting activities are held at the club room of the Scout Hall, First St Mary's, Finedon, while lectures and the like take place at the Dolben Arms, Finedon. It's junk sale time in November on a date yet to be fixed, so contact Lionel Parker G4PLJ, 128 Northampton Road, Wellingborough, Northants, for latest news.

Newark & District ARS Assembles at the Palace Theatre, Newark, on first Thursdays at 7.30 with code classes and the club station on the air at meetings, and there is a club net every Monday at 8 on 144-525MHz where details of latest club events can be obtained. Otherwise, ring Roger Hiscock G4MDV on East Stake 539.

Norfolk ARC G4ARN Sec is Peter Forster G3VWQ, 12 Thor Road, Thorpe-St-Andrew, Norwich, likewise N'wich 37709. Club meetings at the Crome Centre, Telegraph Lane East, N'wich, at 7.45 every Wednesday, but on Sunday October 9 there is a visit to the BBC in London.

Plymouth RC Another club with a new venue, the Penlee Secondary School, Somerset Place, Stoke, Plymouth, at 7.30, alternate Mondays which is OK if you remember that on October 17 there is a talk on air-sea-rescue work by G3XLU with the 31st given over to an activity night, mainly on the air with the club rig. There will also be a home-brew gear competition that evening. Publicity bod is Mike Newcombe G4FJZ, 56 Dolphin Square, Plymstock, Devon.

Radio Club of Thanet G2IC Note that the AGM is now on Saturday October 8 and the junk sale of equipment on Saturday October 22. The club meets at the Birchington Village Centre with a net on 28.4MHz at 9.30am Sunday mornings, plus 145.575 (S23) on Thursday evenings at 8. Your liaison is Ian Gane G4NEF, 17 Penshurst Road, Ramsgate, Kent, but you can call (0843) 54154 if you like for further info.

Radio Society of Harrow At the Harrow Arts Centre, High Road, Harrow Weald, Middx, at 8 on Fridays, in either the Belmont or Roxeth Room. Interesting letter from G8NRB in club mag QZZ shows how cheap CB rig can be easily modified for the 28MHz band. Unfortunately, there is a complete lack of any info on club sec, or anyone else, come to that! Digging deep into past records I find it is Chris Friel G4AUF, 17 Clitheroe Avenue, Harrow, Middx, also 01-868 5002, I hope!

Sefton ARC Next meeting of the club is on Wednesday October 5, then on the 9th and fortnightly thereafter, at the Walton Prison Officers' Club, Hornby Road, Walton. As will be seen from the appended photographs, the club had a fine old time running GB4WMS at the Wigan Motor Show back in June. Enquiries to Mike Webb G6ICR, 33 Belle Vue Road, Gateacre, Liverpool L25, which also answers on 051-487 0756.

Skelmersdale & District ARC Thursdays at 7.45, Dunlop Sports and Social Club, White Moss Road, S'dale, Lancs, so says George

### on the air 🚃

Rogers who is G6OMN at 113 Foxfold, Fosters Green, S'dale. Club mag *Feedback* is wide ranging in its contents, coming out bimonthly.

Southdown ARS The Chaseley Home, South Cliff, Eastbourne, at 7.30. Too late to tell you of Oct event, but on Wednesday November 2 there will be a talk and slide show concerning the moving of the Isaac Newton telescope, by G. Harding, while the AGM lifts its ugly head on Monday December 5. It's Peter Henley G8IQO, 45 Springfield Close, Westham, East Sussex, or (0323) 763123 for latest information on club activities.

Spen Valley ARS G3SVC A good year on the whole is the verdict on the club's activities, especially since a move to a new venue which has proved very popular, the membership now being in the 50's. Meetings on Thursdays at 8 at the Old Bank Working Men's Club, Mirfield, where on October 13 there is a committee project evening with the 27th devoted to G4MLW dealing with computers in AR. November 10 is equipment alignment night. Other Thursdays of the month are natter and noggin evenings. Club sec remains Ian Jones G4MLW, 54 Milton Road, Liversedge, Heckmondwike, W. Yorks.

Stevenage & District ARS G3SAD G8SAD First and third Tuesdays at 8, although you can join in the code class at 7.30, on TS Andromeda, Fairlands Valley Park, Shephall View, Stevenage, Herts, plus DF hunts on the second Tuesday at 7.30pm from the Fairlands Valley Lakes car park at Six Hills Way. Secretary is Cliff Barber G4BGP, 13 The Sycamores, Baldock, Herts, or (0438) 893736. A talk on batteries by a rep from Ever Ready happens on October 18, and on Nov 1 it will be a chat on SSTV by G4BWU.

Stockton & District AR Group Only too happy to promote this club that meets every Monday at 8 at the Oxbridge Hotel in Stockton-on-Tees with a very modest 50p membership fee and 20p at a meeting. An RAE class started on September 5, but I'm sure it's not too late to join now. Interested? Then contact John Walker G6NRY, the club's PRO, at 7 Widdrington Court, S-on-T, Cleveland.

Stourbridge & District ARS G6OI G6SRS First and third Mondays which are informal and formal respectively, starting at 8pm at the Garibaldi, Cross Street, Stourbridge. At a special meeting it was agreed that informal gatherings could remain at the pub but that main meetings should be held in a new and more formal spot. Main meeting on October 17 has G4HUP dealing with meteor scatter propagation at v.h.f. Nov's meeting is the annual surplus gear sale, on the 21st. Malcolm Davies G8JTL is the sec, at 25 Walker Avenue, Quarry Bank, Brierley Hill or ring Lye 4019.

Sutton & Cheam RS Following the resignation of sec George Brind G4CMU the post has been filled by Jack Korndorffer G2DMR of 19 Park Road, Banstead, Surrey. First meeting in October is on the 7th at the Sutton College of Liberal Arts, when the RSGB film The Hams Wide World will be presented. On the 21st there is a surplus gear sale at the Downs Tennis Club, Holland Avenue, Belmont. Meetings generally on Fridays at 7.30pm.

Swale ARC Sec Brian Hancock G4NPM, Leahurst, Augustine Road, Minster, Sheppey, Kent, who reports that an RAE course and c.w. practice is well under way, with details from Brian or at the club. Meetings every Monday at 7.30, at Nina's Restaurant, 43 High Street, Sittingbourne, Kent.

Torbay ARS G3NJA G8NJA Good news is that the club mag TARS Talk is about to be resurrected, which is bound to help keep the club together. It meets every Friday at 7.30 and on the last Saturday of the month at Bath Lane, which is at the rear of 94 Belgrave Road, Torquay. October event, on the last Saturday, is a showing of the RSGB's video cassette on satellites, and to which visitors are also most welcome. PRO is Tony Rider G6GLP, 7 Kingston Close, Kingskerswell, S. Devon, or (08047) 5130.

Wimbledon & District RS It's AGM time again when the club committee comes up for review, and that is on Friday October 14 at 8pm at St John's Ambulance HQ, 124 Kingston Road, London SW19. More info on the club's activities from Geoff Mellett G4MVS, 26 Paget Avenue, Sutton, Surrey,

01-644 8249, if he's still in office that is!

Wirral ARS G3NWR New meeting place! The Guide Hut, Westbourne Road, West Kirby, on the first and third Wednesdays, but arrive by 7.45 for a prompt start at 8.15. One group of members, headed by G4MIA, is on the air most evenings on 144·725MHz or thereabouts, at 7.30pm, sending slow Morse for the benefit of members. Faster speeds are sent later in the evening. Cedric Cawthorne G4KPY, 40 Westbourne Road, West Kirby, is the sec and is also available on 625 7311.

Vale of the White Horse ARS New meeting spot, so make a note of the Canteen & Social Club, Milton Trading Estate, Milton, near Abingdon, with October 4 slated for a surplus gear evening. So, it looks like the first Tuesday of the month and so I'd better tell you of the chat by G4DGU of MuTek Ltd on November 1, and advance notice of the Christmas social on December 6. Club sec is Ian White G3SEK, 52 Abingdon Road, Drayton, Abingdon, Oxon, otherwise (0235) 31559.

Yeovil ARC G3CMH G8YEO It's a new venue for club meetings, the Recreation Centre, Chilton Grove, Yeovil, Som, at 7.30 on Thursdays. Coming on Oct 6 is G3MYM on ionograms and the concept of virtual height (of the layers, I presume) with the same lad describing the potential (ugh!) of the amateur radio movement in the community, on the 13th. G3GC talks on choosing a v.h.f. site, and v.h.f. propagation, on the 20th. Relax on natter nite on the 27th. G3GC is also the new sec, at short notice, now that Adrian G4JBH's work has taken him outside the area. Eric Godfrey G3GC can be contacted at Dorset Reach, 60 Chilton Grove, Yeovil, Som, otherwise (0935) 75533.

May I ask club secretaries once again to put the full club meeting information on all correspondence or to see that it appears in full in club magazines, as well as the QTH, etc., of club official responsible for dealing with new member enquiries. The complete lack of info in some mags is appalling and quite unforgivable. If everyone would co-operate the club coverage would be more complete and I would not have to delve deep into old records to get the information myself, wasting precious time! Ta!

# MEDIUM WAVE BROADCAST BAND DX by Charles Molloy GBBUS

Reports to: Charles Molloy G8BUS, 132 Segars Lane, Southport PR8 3JG.

Last time we had a look at the possibility of picking up medium wave stations in North America, when it was suggested that newcomers to the band should make a start by searching for CJYQ St John's in Newfoundland on 930kHz. If propagation on the path from North America is favourable, CJYQ should be audible once the European QRM on 927kHz subsides. This happens around 2245UTC. Many DXers though prefer to wait until winter time arises, this year on October 23. Then one can decide before bedtime whether it is worth searching for DX. Even the most dedicated can be discouraged by staying up late only to find that reception is poor. As a diversion until next month we will have a look at a listening technique used

by a few DXers, which is simply to concentrate on several carefully chosen frequencies and see what turns up.

### Interesting European Channels

The amount of high power all-night broadcasting in Europe appears to have decreased recently. Certainly it is possible to find channels before midnight that are relatively quiet. Two that interest me are 927kHz and 747kHz.

At my QTH the dominant occupant of 927kHz is the 300kW Flemish-speaking Wolvertem in Belgium. By 2245 the transmitter will have been switched off

and we can now look for DX. If you hear Arab music it will probably be the Voice of Free Sahara in SW Algeria. It transmits with a power of 4kW to disputed territories formerly known as Spanish Sahara. The station is located at Beni Abbes. The 50kW Zakynthos in Greece is also on 927kHz but you have to be quick to catch it as it usually signs off shortly after 2300. If you hear "SW" in Morse it is an intruder operating on 930kHz and causing interference with broadcasting. This is an aeronautical beacon located in Estonia, I believe, which seems to agree with bearings taken with a loop. The really interesting find on 927kHz is a station in Asiatic USSR. I logged it recently at 0115 when it was



**DRAKE TR7A** 

£1099.95



The most famous of the General Coverage Transceivers



BEARCAT SCANNERS BC-100FB £345.00 Hand held 16 channel programmable

> BC-20/20FB (with air band)


40 Channels AM/FM £258.75



BENCHER PADDLES

BY-1 Black Base £37.95 BY-2 Chrome Base £48.30 £92.00 BY-3 Gold plated

ZA-1A Balun £15.00 ZA-2A Balun £17.25 ZY-2 CW Audio Filter £57.50



SPECIFICATIONS

Frequency range: 66-88 MHz Low Band 138-144 MHz Extended VHF

Range 144-148 MHz 2-Meter

148-174 MHz High Band

406-420 MHz Extended UHF

Range 420-450 MHz 70-cm Amateur 450-470 MHz UHF Band 470-512 MHz UHF "T" Band

9"W ×3"H ×91"D

Weight: 3 lbs

240 Vac, 50 Hz Requirements: (using

external wall outlet power

supply,included)
Audio Output: 800 milkwatts RMS

Antenna:

Telescoping (suppled) 1.0 µV for 12 dB SINAD

Sensitivity: Scan Rate:

Selectable, 5 or 15 channels per second

Connectors:

Externalspeaker card edge connector (optional accessory Model No. WH-1)

Wall outlet power supply. Plug-in power supply converts standard household current to

safe voltages used by 16 channels

Program 16 frequencies for automatic scanning in any combination of bands and frequencies.

Patented Track Tuning. Electra-patented feature allows scanner to peak on each transmission automatically for

Activate or lockout groups of channels quickly. Scan channels 1-10, 11-16, or both.

optimum reception.

Priority. Lets you sample a designated frequency, on Channel 1, every two seconds to prevent missing important calls.

On/Off Volume Power switch and continuously variable volume.

**Automatic squelch** control

Factory set for easier operation or manually adjust to block out

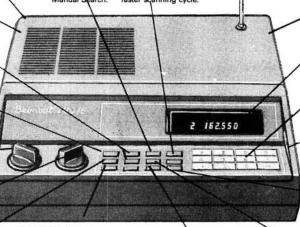
Dual scan speed. Scan at either 5 or 15 channels each second.

### Bearcat 200FB

£184.95

▼ /Limit key. Sets lower and upper Automatic Search. Also used to "step down" through frequencies in Manual Search.

Automatic lockout. By-pass any channel not of current interest for faster scanning cycle.



Patented Selective Scan Delay

Adds a two-second delay on desired channels to prevent missing transmissions when "calls" and "answers" are on the same frequency.

▲ /Hold key.

Stops searching action to hold on frequency of interest. Also used to

Single Antenna. Single telescopic antenna

provides optimized reception without the need for long low band antenna.

Crystal-free.

Program thousands of frequencies with pushbutton ease ... and without a single crystal needed.

Decimal display. Bright vacuum fluorescent display shows frequency being received.

One piece keyboard. Sealed keyboard with "key locator" ridges for positive, easy operation.

8 band coverage. Includes Low, High, UHF and UHF-"T" bands, 2meter and 70-centimeter Amateur ("ham") bands, extended Land-Mobile

Direct channel access. Go directly to any channel, without stepping through other channels.

Automatic search. Seek and find new active frequencies automatically between ency limits you

Performance and Value. Bearcat® 200FB



### RADIO SHACK LTD

188 BROADHURST GARDENS, **LONDON NW6 3AY** 

(Just around the corner from West Hampstead Station on the Jubilee Line) Giro Account No. 588 7151 Telephone 01-624 7174 Telex: 23718





## **GEMSCAN 70**



Freq. range:

148-179 MHz

380-470 MHz

470-519 MHz

DISPLAY

EPROM

CONTROL

AC/DC 2-WAY

**POWER SUPPLY** 

**SWITCHABLE** 

**COUNT FACILITY** 

STORE FACILITY MEMORY BACKUP

PROGRAMMABLE.

**AUTOMATIC TAPE** RECORDER

### 2 YEAR WARRANTY - TRADE AND EXPORT ENQUIRIES WELCOME

Freq. range:

60-89 MHz

108-138 MHz

140-144 MHz

144-148 MHz

- 70 CHANNELS MEMORY
- DIGITAL CLOCK
- **2 SCAN RATES** AUTOMATICAM/FM **SWITCH**
- LOCKOUT AND PRIORITY FACILITY
- **AUTOMATIC** SEARCH AND STORE



£258

We also carry a range of products from other manufacturers such as JAYBEAM, MÍCROWĂVE MODULES, L.A.R., DATONG, CUSHCRAFT etc.

A selection of marine, commercial and p.m.r. equipment is also available. ALL PRICES MAY CHANGE OWING TO CURRENCY EXCHANGE FLUCTUATIONS.

All prices include VAT. HP terms available. Part Exchange. Access and Barclaycard welcome Goods normally despatched by return of post.

New Address

102 DERBY STREET, BOLTON. ROY G4GHE Tel: 0204-392226

Your official Sommerkamp Importer We now stock a comprehensive range of electronic components.





9.30-5.30 Mon-Sat. Closed Wed. p.m.



### MICROWAVE MODULES LI

#### MML144/30-LS MML144/100-LS £69.95 (P&P £3) £169.95 (P&P £3.50)

These products have been specifically designed for the many low power multimode 2 metre transceivers, and have a switchable input for either 1 or 3 watt levels.

The MML144/30-LS provides 30 watts RF output power, whilst the MML144/100-LS will provide 100 watts. Both units require 13.8V DC and include an ultra low-noise receive preamp (3SK88), which can be controlled from the front panel.

An RF vox circuit is incorporated with switched delay times, suitable for FM or SSB, thus making

when the DC supply voltage is removed, a straight through path is made so that the transceiver can be used barefoot, without disconnecting any leads.

#### MML432/50 MML432/100 £129.95 (P&P £3.50) £245 (P&P £4.50)

These amplifiers are compatible with any 10 watt 70 cm multimode equipment, and can be sup-

plied for ATV use at no extra charge. The MML432/50 provides 50 watts RF output power whilst the MML432/100 will provide 100 watts

Both units require a 13.8v DC supply and include an RF vox circuit, thus making operation simple. (The MML432/50 also includes a low-noise receive preamplifier).

Current drain is 8 amps for the 50 watt version and 18 amps for the 100 watt.



MML144/30-LS



MMS 1



MMT432/144-R

www.americanradiohistorv.com

#### MMS1 £115 (P&P £3)

### £169 (P&P £3)

MMS1 - The Morsetalker An ideal morse tutor, which sends random morse code in the range 2-20 w.p.m., and provides speech talkback of the morse so that the pupil may check his/her ability.

Letters and numbers can be selected and the alphabet is formatted in 4 sections to

aid learning. Group lengths of 1, 5 and 50 characters can be selected, and the facility to send continuous morse without speech talkback is included.

A 12 volt DC supply is all that is needed and the unit can be used in a vehicle from the standard battery.

MMS2 – Advanced Morse Space Trainer This unit is based on the MMS1, and boasts the same basic features, with the following additions:—

1. The pupil may key in his/her own morse code. In this way, sending proficiency can be perfected.

2. An uprated speed range: 6-32 w.p.m.

### MMT432/28-S £159.95 (P&P £3)

#### MMT432/144-R £184 (P&P £3)

MMT432/28-S This transverter provides coverage of 432-436 MHz in two ranges, switch selectable, and is compatible with any 10 metre transceiver having a lowlevel output. (5-500mW).

The unit produces an output power of 10 watts and incorporates a low-noise receive converter, which together provide high performance in all respects.

MMT432/144-R Similar to the unit above, this transverter is compatible with 2 metre multimode transceivers, and incoporates a repeater shift of 1.6 MHz.

An attenuator is supplied to allow use with transceivers having an output power of 10 watts nominal. (An alternative attenuator allowing other levels is available to

> MOVE UP TO THE PEACE AND QUIET ON 70 cm! Goods normally despatched within 10 days



MICROWAVE MODULES BROOKFIELD DRIVE, AINTREE, LIVERPOOL L9 7AN, ENGL Telephone: 051-523 4011 Telex: 628608 MICRO G CALLERS ARE WELCOME, PLEASE TELEPHONE FIRS'

HOURS: MONDAY TO FRIDAY 9-12.30, 1-5.00

OUR ENTIRE RANGE OF PRODUCTS WILL BE EXHIBITED AND ON SALE AT MOST OF THE 1983 MOBILE RALLIES BY OUR SALES TEAM. SEE YOU THERE.

weak, even when using a long wire but the music was Asiatic and the language was nothing like Russian. This was Nebit Dag on the Eastern side of the Caspian Sea in Turkmenia.

I first became interested in 747kHz when a DXer in Western Canada sent me a tape of DX he had heard on this frequency. It turned out to be the interval signal from Holland plus a programme from Bulgaria. The Dutch station signs off at 2300 leaving the channel to two others easily separable with a loop. These are the 500kW Petrich in Bulgaria and an African broadcasting in French but with programmes of African music and drums. We are now south of the Sahara in Upper Volta and the station is the 100kW outlet at Ougadougou. Although never strong, it is consistent. I once managed to pick it up with my Vega 204 using the internal ferrite rod antenna. Of course I was looking for the station and I knew where to look but it does show what can be done with simple equipment.

There are other broadcasters on 747 and 927 and there are other relatively quiet European channels if you look for them. Tune slowly round the band and if

there is a gap, investigate.

# **Bearings and Distance**

Intrigued by a "small ad" on page 93 of the July 1983 issue of PW, which began "Beam Headings and Distances by Computer Printout from your own QTH." I sent off a cheque together with my latitude and longitude. By return post came a six-page list in alphabetical order (also available in prefix order) of 372 locations and countries giving the bearing in degrees of the Great Circle paths along with the distances in kilometres and miles from Southport. The list was headed with my name and the location with its latitude and longitude to the nearest tenth of a degree i.e. LAT 53.6DEG, LONG 03 DEG. You can find your Lat and Long from an Ordnance Survey map or your local library may be able to help.

Although intended for the radio amateur this list will also be of interest to DXers who use a medium wave loop antenna. The information is available from other sources of course. Owners of a ZX81 home computer can use the PW Bearings and Distances program whose listing appeared in the supplement in the December 1982 issue or in a ready-toload cassette PW Radio Programs-1 £3.50 from PW, Westover House, West Quay Road, Poole, Dorset. Also now available for Spectrum at £3.75. The Great Circle Map produced by the RSGB, Alma House, Cranbourne Road, Potters Bar, Herts EN6 3JN, for £2.12 post-paid, enables one to obtain range and bearings simply by using a ruler.

One advantage of a list is that comparisons are easily made. For example, the bearings of Newfoundland 282°, New York 287° and Cuba 278° are all roughly the same so far as a loop antenna

is concerned. The reciprocal (subtract 180°) passes through Central Europe (Czechoslovakia is 106°) which means that if you try to null out QRM from that direction you will also null out the DX from North America. A loop has two nulls in opposite directions to one another.

An interesting one is Bermuda at 272°. This country broadcasts on the North American channels 960kHz and 1230kHz and it might just be possible at my QTH to isolate it with a loop. Other paths of interest are Bogota in Colombia 260°, Puerto Rico 262° and Caracas in Venezuela 257°. These should easily be separable from North American DX. Natal in Brazil is on 219° which means that all of South America lies between 219° and 260° from my QTH. Some values may be significantly different from other locations in the UK.

# Direction Finding

When DXing, it is not necessary to know the precise direction to point the loop. All one does is to rotate it for the best reception but some DXers might like to try their hand at DF (direction finding). It can be an interesting exercise and a positive aid to station identification at times. In case some readers are not familiar with the conventions used, north is zero degrees written 000°. Going round clockwise, east is 090°, south 180°, west 270°, and on to 360°/000° which is north again. These are true bearings related to the geographical north pole and should be written with the suffix T. The compass points to the magnetic pole which is located in the north of Canada. The difference between true and magnetic is called variation, which is westerly in the UK lying between 006°



Radio Bermuda is seldom heard since it moved from 1235kHz to 1230kHz


and 011° depending on location. The exact figure can be found from an Ordnance Survey map. An average value of 008° will probably be accurate enough for most purposes. Taking St John's in Newfoundland from the Beam Headings list which gives true bearings, we have 282°T or 290°M (282 + 008), the latter being the compass bearing, the range (from my QTH) is 3680km or 2290 miles. Conversely, you can take a compass

bearing of a station then subtract the variation to get the true bearing and then compare this with the list or GC map.

Ideally one should use a compass outdoors but I have found that accurate bearings can be taken when standing in the middle of a room. This might not be the case though in a steel-framed building. The list is available from Randall Hill and Fare, Dial House, Dial St, Warrington, Cheshire, for £4 post-paid and do not forget to mention your latitude and longitude together with a note saying you want the alphabetical list.

# Readers' Letters

"I was wondering if you had come across a beautiful little portable by National Panasonic about 1977" writes E. S. Walden Vincent from Great Yarmouth. He is referring to the RF1105 LB/LBE. "The outstanding feature of the receiver is the ferrite antenna fitted outside the case. The antenna could be turned 90 degrees either way so that the receiver does not have to be turned to null out unwanted stations".



Caribbean Beacon located in Anguilla is on 1610kHz. Sent in by Philip Hodgson

Reader Shoyab Patel (Dewsbury) reports on DX heard during Ramadan last summer. He used an ICF M206 with several turns of wire wound round the set. One end of this wire was connected to a 5m long antenna while the other bare end, was held in the hand (earth?). Broadcasts heard with this set-up included Voice of the Arabs in Egypt on 819kHz, another Egyptian on 621 (Batra), the Voice of Free Sahara on 927kHz (Algeria), Radio Algiers on 531, 549 and 891, Jeddah 1512 and Dubai 1521 both in Saudi Arabia. Thanks for an interesting log old man, hope to hear from you again.

PLEASE MENTION
PRACTICAL WIRELESS
WHEN REPLYING
TO ADVERTISERS

# SHORT WAVE BROADCAST BANDS by Charles Molloy G8BUS

Reports: as for Medium Wave DX, but please keep separate.

"I have found that more important than a good antenna is a highly efficient earth system—my earth is composed of several long earth spikes and numerous radials covering most of the modest sized back garden" writes Matthew Probert from Haslemere. Our reader goes on to say that there is reduction in electrical interference when using his earth system. Two rather important points arise from this letter.

# A Good Earth

When using a random (long wire) antenna you need an earth to complete the electrical circuit formed by the antenna and the receiver. The mains earth will not do. It could be as long as the antenna! The mains earth is connected to other electrical equipment so there is a common path to earth for all, including your radio signals, which facilitates the transfer of noise into your receiver. What is required is a separate path to earth for your radio signals—a signal earth.

My own set-up is less ambitious than Matthew's. I use a single 1.2m long coppper-plated steel earth rod (Tandy item 15-530). It enters the ground in the space between two flagstones, a few inches away from the walls in order to avoid the foundations. A channel was opened up between the flags for the cable used as the earth lead, the rod was hammered down until the top was slightly below the level of the flags and rod and lead were then covered in cement to make, I hope, a weatherproof connection. An alternative to an earth rod would be a wire and earth clip to a water pipe close to where it enters the ground and quite separate from the mains earth.

# Connecting Earth to Receiver

How do we use our earth? Mine enters the shack via heavy-duty electrical cable which ends on a terminal block. This is the signal earth point. This earth is also used for the lightning arrestor located at the antenna switch though I intend providing a separate earth for this in the future.

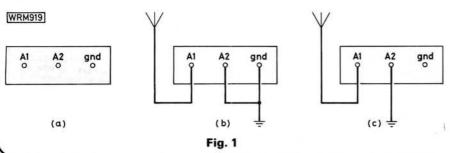
There shouldn't be a problem using this signal earth with a battery-operated set. Connect it to the terminal marked E (earth) or GND (ground). If your receiver does not have A and E terminals and you are attempting to increase pickup, perhaps by wrapping a few turns of wire around the plastics cabinet, connect one end of this wire to the antenna and the other end to the signal earth.

There may be problems with a mainsoperated set. The antenna terminals of my DX160, which are typical, are shown in Fig. 1(a). A1 and A2 are connected internally to the input (primary winding) of the antenna tuning inductors via the wavechange switch. GND is connected inside the receiver to the metal cabinet and to the mains earth. This is done in the interests of safety and should not be altered. When using a half-wave dipole or other balanced antenna such as a m.w. loop, which do not require an earth, join the incoming leads to A1 and A2. The normal arrangement when using a random wire is to connect it to A1 and join A2 to the GND terminal. A separate earth, if used, is now connected to GND, Fig. 1(b).

Personally I do not like this arrangement as we are connecting our signal earth to the mains earth. I do not use an external strap between the A2 and GND terminals and have joined the signal earth to A2. This is shown in Fig 1(c). Antenna to A1, signal earth to A2, GND connected internally to the receiver cabinet and to the mains earth via the mains plug.



Radio Nederland's Rotating beam antenna sent in by Mike Gater





The Tropical Bands Survey (Front Page)

Perhaps I am being fussy but there has been a noticeable reduction in electrical noise, TV buzz, etc., since I installed my signal earth and started using it this way.

# Short Wave Clubs

"I have read in many issues of Practical Wireless about radio clubs and British DX clubs scattered around the country but I have not read anything about DX clubs abroad" writes Andrew Hill from Cheslyn Hay. He goes on to say that he belongs to a DX club in Hungary—the Radio Budapest DX Club. "My only commitment to the club is to send just four reception reports each month. Unlike DX clubs in Britain, there is no membership fee."

Well, the cost of posting all these reception reports might be comparable with a club subscription! The success of any DX club depends on the input from the membership while one advantage to the individual member is that the club puts him in touch with what other DXers are doing and hearing. It is a two-way process. A club in the UK will have membership with similar interests and problems and it may be possible for the members to meet one another. However, there are two independent DX clubs located in Western Europe that have significant membership in the UK. These are:

The World Wide DX Club in West Germany. Its members are scattered all over the world and it produces a monthly publication in English for them called DX

# THE AMCOMM HOTLINE

**CALL 01-422 9585 (THREE LINES) NOW** 

# YAESU FT 757 GX

Here is a little General Coverage gem that does it all and has it all - Usual high consideration for the SSB man and - Lo and behold total consideration for the CW man - if you are into both you're on to a real winner - Look closely - no extrasl Everything you'll need already installed. Full Break In-CW Filter - lambic keyer - 25 Khz marker-IF/Shift width-Noise blanker - Switchable AGC and RF preamp plus a lot more including AM and FM fitted as standard. Twin V.F.O's, RX coverage 150 Khz to 29.999 Mhz - transmit 160 to 10 metres with a commercial version also available. Dimensions 238 x 98 x 238 mm and weighing only 4.5Kg - A real smash at a price you're going to like - send or call for full details and price. Tel: 01-422 9585.

# YAESU FT102 9 Bander.



See the reviews on this rig and call us...we'll tell you some more.

# ICOM 745/751/271

Three new ones just around the corner, two HF general coverage transceiver and one VHF base for 2M, stock should be with us by the time you read this, call 01-422 9585 for more information.

# YAESU FT290RB



The biggest selling 2M rig ever...hands up if you haven't got one. Call 01-422 9585, we'll tell you how to own one.

#### YAESU FT101ZD Mk III



Available while they last, complete with FC902 ATU at £649.

# YAESU FT980



Bob and Stan called us soon after we delivered, Bob said "At last a rig that does it all and does it right", Stan doesn't say a lot, "Magic" was his only comment.

#### **ICOM 740** 9 Band Transceiver



You'll hear nothing but good words on this one, ask an owner then call us on 01-422 9585.

# **ICOM 290H**



2M Multimode with same super performance as the 290E but with 25 Watts.

# YAESU 726R



2M, 70cms and 6M, think what three rigs would cost you and work out the value for money on this one. Call 01-422 9585, we'll give you the info and the price.

# YAESU FT77



Probably the best HF mobile ever made, low frills and low bills, call 01-422 9585 and we'll tell you how low.

# YAESU FT1



number one...one journal said "A lot of radio for a lot of Yaesu say it's money". If you can afford it...get the best, call for quote.

## ICOM R70 Gen.Cov.Rx



Silky smooth appearance with a silky smooth performance, thousand pounds value for well under £500, call 01-422 9585.

# YAESU FT 208R/FT708R Handhelds



Loads of facilities at extremely competitive price, call 01-422 9585.

# Amcomm Services.

194, Northolt Road, South Harrow, Middlesex HA0 2EN.

Tel: 01-422 9585 (3 lines) Telex: 24263. Opposite South Harrow Tube Station on the Piccadilly Line

SHOWROOM OPENING HOURS
JE-FRI 10.00am-6.00pm CONTINUOUS
SAT. 9.00am-5.00pm CONTINUOUS

ASK FOR DETAILS OF OUR INTEREST FREE AND LOW DEPOSIT H.P.

All goods despatched within 24hrs. of receipt of payment (Saturdays excluded).

# FAIR DEAL POLIC

At Amcomm, we believe we are here to do much more than sell boxes off the shelf. We are specialists in amateur radio equipment and our management and staff are all amateur radio enthusiasts. We sell nothing

Many firms can give you a so-called fair deal, at the time of purchase, but many tirms can give you a so-called fair deal, actine time of purchase, but only a handful of companies in the U.K. are fully equipped to give you a total after-sales service. Amcommisone, with a wide range of spares, and speedy access to factory stocks, we offer a complete service. Whether

speedy access to factory stocks, we offer a complete service. Whether you buy now or bought 10 years ago. What's more, we pride ourselves on being able to service everything we sell ourselves. Don't take our word for it, find out for yourself, ask around on the air, you'll keep coming up with the same answers, good competitive prices and excellent after-sales service. Go on, ask around.

# UNION MILLS, ISLE OF MAN Tel: MAROWN (0624) 851277



NEW. RF NOISE BRIDGE. Adjustable 0-1,000 ohms, 3" × 11 × 2" only. S0239s,

PLEASE NOTE that all our Dual Gate MOSFET 2m pre-amp and Power/Pre-amps have always used the BF981.

S.E.M. TRANZMATCH

S.E.M. IHANZMATCH
The most VERSATILE Ant. Matching system. Will match from 15-5000 Ohms
BALANCED or UNBALANCED at up to 1kW. Link coupled balun means no
connection to the equipment which can cure TV1 both ways. SO239 and 4mm
connectors for co-ax or wire feed. 160-10 metres TRANZMATCH £75.50. 80-10
metres £67.50. EZITUNE built in for £24 extra. (See below for details of
EZITUNE). All ex-stock. We sell many more with EZITUNE fitted.

3 WAY ANTENNA SWITCH 1Kw SO239s. Good to 2 metres. £15.00 Ex stock Or 4th position to earth output £17.50 Ex stock.

S.E.M. 2 METRE TRANZMATCH. 51/2" × 2", 3" deep. SO239s. £24.90 Ex stock. S.E.M. EZITUNE (with New Look)

Because no similar unit is made, it's usefulness is not appreciated until you have used one

We could not improve its performance, so we improved its appearance.

Clean up the bands by tuning up without transmitting.

Connects in aerial lead, produces S9 + (1 - 170MHz) noise in receiver. Adjust A.T.U. or aerial for minimum noise. You have now put an exact 50 Ohms into your transceiver. Fully protected, you can transmit through it, save your P.A. and stop QRM. SO239s. £29.50 Ex stock. P.c.b. to fit any A.T.U. £24 Ex stock.

SENTINEL 2M LINEAR POWER/PRE-AMPLIFIERS

Now feature either POWER AMP alone or PRE-AMP alone or both POWER AND PRE-AMP or STRAIGHT THROU when OFF. Plus a gain control on the PRE-AMP from 0 to 20dB. N.F. around 1dB with a neutralised strip line DUAL GATE MOSFET (BF981).

Ultra LINEAR for all modes and R.F. or P.T.T. switched. 13.8V nominal supply. SO239 sockets ...........

11. SENTINEL 35 Twelve times power gain. 3W IN 36W OUT. 4 amps. Max. drive 5W. 6" × 2½" front panel, 4½" deep, £62.50 Ex stock.

2. SENTINEL 50 Five times power gain. 10W IN 50W OUT. Max. drive 16W 6 amps. Same size as the Sentinel 35. £74.50 Ex stock.

3. SENTINEL 100 Ten times power gain. 10W IN 100W OUT. Max. drive 16W. Size: 6\frac{1}{2}^4 \times 4\frac{1}{2}^4 front panel, 3\frac{1}{2}^4 deep. 12 amps. £115 Ex. stock.

POWER SUPPLIES for our linears 6 amp £34, 12 amp £49.

SENTINEL AUTO 2 METRE or 4 METRE PRE-AMPLIFIER

1dB N.F. and 20dB gain, (gain control adjusts down to unity) 400W P.E.P. power rating. Use on any mode. 12V 25mA. Sizes: 1½" × 2½" × 4". £28.00\* Ex stock.

PA5 Same specification as the Auto including 240V P.S.U. £33.00

SENTINEL STANDARD PRE-AMPLIFIER. No R.F. switch. £15.00\* Ex stock.

PA3. 1 cubic inch p.c.b. to fit inside your equipment. £10.00 Ex stock. 70cm versions of all these (except PA5) £4.00 extra. All ex stock.

S.E.M. AUDIO MULTIFILTER (A very good filter at a very good price). To improve ANY receiver on ANY mode. The most versatile filter available. Gives "passband" tuning, "variable selectivity" and one or two notches. Switched Hi-pass, Lo-pass, peak or notch. Selectivity from 2.5KHz to 26Hz. Tunable from 2.5KHz to 250Hz. PLUS another notch available in any of the four switch positions which covers 10KHz to 100Hz. 12V supply. Sizes: 6" × 2\frac{1}{2}" front panel, 3\frac{1}{2}" deep, all for only £57.00 Ex stock.

SENTINEL AUTO H.F. WIDEBAND PRE-AMPLIFIER 2-40MHz, 15dB gain. Straight through when OFF, 9-12V.  $2_1^{*} \times 1_2^{*} \times 3^{*}$ . 200W through power. £19.55° Ex stock.

SENTINEL STANDARD H.F. PRE-AMPLIFIER. No R.F. switching. £12.62\* Ex stock.

S.E.M. IAMBIC KEYER

The ultimate auto keyer using the CURTIS custom LSICMOS chip. Tune and sidetone Switching. £34.50 Ex stock. Twin paddle touch key. £12.50 Ex stock.

S.E.M. VISA 80 METRE RECEIVER


Already a great success. If you want an 80 metre (3.5-3.8MHz) Rx. Only  $2_2^{tr} \times 6^{tr} \times 3^{tr}$ . 12 volt operation. I.W. o/p. This is for you. £45.

FREQ. CONVERTERS from 10KHz to 2 metres in stock

12 MONTHS COMPLETE GUARANTEE INCLUDING ALL TRANSISTORS.

Prices include VAT and delivery, C.W.O. or phone your credit card number for same day service.
\*Means Belling Lee sockets, add £1.90 for S0239s or BNC sockets. Ring or write for more information. Place orders or request information on our Ansaphone at cheap rate times.

Goods normally by return. ..........



Superb range of two meter antenna An essential asset for the serious DX man

A high quality 'performance' antenna backed by a full two year's guarantee. Made in England so your valuable pounds don't go abroad into foreign pockets! Full spares availability. Where else can you buy spares for your antenna?

Great value for money! Why pay more and get less?

Tiger LY6 £12.95

Tiger LY6 £12.95
The economical and portable beam.
6 elements boom length 63.5" weight 0.7 kilo wind load area 0.5 sq.ft, gain 9dbd beamwidth 50" connector S0239 Also in portable form.
Complete with clamps and plug shroud.

Tiger LY8 £19.50

For the operator who wants both high performance and compact size. 8 elements boom length 105" weight 0.9 kilo wind load area 0.65 sq.ft. gain 11 dbd beamwidth 38" connector S0239 rigid bracing. Complete with clamps and plug shroud. Tiger LY10 £32.95

For the discerning DX man who wants only maximum performance at the very best price! 10 elements boom length 185" weight 1.5 kilo wind load area 1.3 sq.ft. gain 14 dbd beamwidth 30" connector S0239 rigid bracing. Complete with clamps and plug shroud. Delivery by securicor £4.50 extra

All Saints Industrial Estate Baghill Lane, Pontefract, West Yorks. Telephone Pontefract (0977) 700949

Amateur, Marine, C.B., Aircraft Products and Commercial Aerials supplied

# SCARAB SYSTEMS

39, Stafford Street, Gillingham, Kent ME7 5EN. (0634-570441)

141, Nelson Road, Gillingham, Kent ME7 4LT. (0634-575778)

# AMATEUR RADIO PROGRAMS

ZX.81 SPECTRUM £13.45 £15.00 Cassette & PCB £25.10 Complete package £29.55 Assembled & Tested £30.00 £35.00

Please note these RTTY programmes do need a decoder/encoder.

BBC-B £9.20 VIC-20 £9.00 Dragon 32 P.O.A. PET £7.50 MPTU-1 RTTY/AMTOR terminal unit for use with £69.70. all computer based systems.

Morse Tutor programs all at £5.00 each for:-BBC-B\* DRAGON 32\* TRS-80\* SPECTRUM\*.

# MORE BBC. PROGRAMS.

CW.QSO. Complete Rx/Tx program £7.50 MULTIFILE. A versatile filing system £10.25 TELLTEX. 21-page VIDEO MAGAZINE £15.00


All prices include VAT & postage. Please allow 14 days delivery.

Write for further details of these and other programs. WANTED Amateur Radio, Technical & Business

software for all popular home micro's.

Practical Wireless, November 1983

# on the air



GENERAL SCHENECTADY, N.Y., U.S.A.

Special transmissions, other than the above, will be announced at sign-off periods on both stations.

## W2XAF in Schenectady New York

Magazine. Further information can be had by sending an IRC to the WWDXC, Postfach 1214, D6380 Bad Homberg 1, Federal Republic of Germany.

The Danish Short Wave Clubs International is located at DK-2670 Greve Strand, Denmark. Its monthly bulletin DX News is in English while the club has its own 15 minute radio programme called World DX News. This

can be heard from Sines in Portugal at 0900 on Sundays on 9.670MHz at the start of the Adventist World Radio half hour. There is a weekly Tips section by Finn Krone while the last Sunday of the month brings Barry Davies (UK) who gives the latest information about DX heard on the medium waves.

Some DXers find it an advantage to belong to two clubs; a local club in the UK which puts them in touch with DXing in this country and an international club which on account of the large membership, has the resources to provide a comprehensive service to its members.

# **Tropical Bands Survey**

The 11th (1983) edition of the TBS produced by the Danish Short Wave Clubs International has just come to hand. Compilation ended on 5 July 1983 and the 28-page A4 size list covers broadcasting in the range 2MHz to 5.0MHz. What I like about this list is that it shows what is actually being heard. It is compiled from reports from DXers living in more than 39 countries. Each entry in the list is classified as follows:- A = often reported, B = regularly reported, C = seldom reported, D = not reported but known active, E = possibly inactive, S =seasonal frequency (not used all 12 months).

The TBS, which is edited by the well known DXer Anker Peterson can be had by anyone sending nine International Reply Coupons to the DSWCI, DK-2670 Greve Strand, Denmark. Anyone seriously interested in DXing the Tropical Bands should get hold of a copy.

# Vintage QSL Cards

In reply to my request in the September issue Mike G4ICC has loaned me his PCJ QSL card which shows Radio Nederland's famous rotating beam antenna. The card which is dated 2 April 1948 is signed by Edward Startz. Eddie was in the chair at Radio Nederland Happy Station Programme for many years until his retirement. Mike writes: "I seem to recall that the station engineers distorted the rotating mechanism when Holland was invaded and that the beam was stuck facing north until the war ended. That was the story I was told anyhow!" Many thanks for the loan of the card Mike, it will bring back happy memories to many.

My own contribution is my first QSL card which came from W2XAF in Schenectady New York. This station relayed the domestic programme of WGY, with the Jack Benny show on every Sunday at midnight our time. QSL cards of this period are part of the history of wireless. Hopefully they will find a home somewhere after the present owners have switched off for the last time.

# Readers' Letters

Our reader Adrian Butcher is interested in producing a logbook suitable for broadcast band DXing. Anyone interested in this project should write to Adrian at 3 New Cottages, Rock Road, Washington, West Sussex, RH20 3BH.

# VHF BANDS by Ron Ham BRS 15744

Reports to: Ron Ham BRS15744, Faraday, Greyfriars, Storrington, West Sussex RH20 4HE.

"I've thoroughly enjoyed my first six months on the air and look forward to many more contacts in the future" writes newly licensed Susan Beech GM4SGB from Clackmannanshire. How true, Susan, your words perfectly echo the general attitude of most participants in this unique world of amateur radio.

# Solar

A few small bursts of solar radio noise were recorded at 136 and 143MHz by either Cmdr Henry Hatfield, Sevenoaks, or me on July 20 and 30 and August 10, 12, 13 and 19 and strong noise storm conditions on July 24 and August 1 and 3. Milder storms were recorded on July 29 and 31 and August 3 and 8, and Henry also received solar noise at 196MHz on the 31st, 8th and 9th.

"Three quite good spot groups, each with penumbral spots, crossed the central meridian on July 21 and August 3 and

13" writes Ted Waring, Bristol. He also counted 38 sunspots during his observations on July 21, 10 on the 28th, 36 on August 4, 17 on the 7th, 22 on the 11th and 30 on the 14th. No doubt it was the activity within this high number of sunspots that caused the ionospheric disturbance reported by the BBC World Service around 0500 on the 14th.

# The 50MHz Band

"As from July 22, VK6 stations have unrestricted use of 50 to 50-150MHz and other call areas can use the portion outside of TV hours" writes Graham Rogers VK6RO, Bunbury, West Australia. He adds, "The TV station concerned is on Ch. 0 with sound on 51.740 and 51.750MHz. However, we still have 52 to 54MHz for all VK". Thanks for the gen Graham, let's hope there is a G/VK hook up on 50MHz one day.

"C6ADV in the Bahamas is reported to have heard the UK 50MHz beacon GB3SIX by multi-hop sporadic-E on 3 successive days early in July" writes David Newman G4GLT, Leicester.

Following my report in our January issue that David heard ZS6RAC calling CQ on 50·100MHz c.w., I received a welcome letter from Simon Poysden ZR6AGN, who tells me that this is the call of the Rand Amateur Radio Club and in April they competed in the first of two v.h.f./u.h.f. annual contests. While operating from the QTH of Piet ZS6AQC and his XYL Riekje ZS6AQF, the club made 30 ZS contacts on the 50MHz band. Club members normally listen out on 50.099, 50.100 and 50-110MHz as well as 28-885 and 3.700MHz which is the Natal 50MHz back-up frequency. "RARC is a club which concentrates on generating and promoting interest in amateur radio" writes Simon and says their chairman ZS6AEU has demonstrated u.h.f., v.h.f.,

on the air

h.f., RTTY and SSTV gear for the club at various shopping centres and hobby fairs. Good luck to you all Simon, most of the clubs in the UK do their bit towards PR for amateur radio too. Readers hearing or working RARC club members should send their reports or QSL cards to RARC, P.O. Box 17501, Hillbrow 2038, Republic of South Africa.

At 2259 on July 13, David Newman worked crossband, 50/144MHz, with GD3ZEX who was at 100m at the top of a hotel overlooking the sea and David would like to thank the GD lads for taking part in the experiment. Our congratulations are due to David for a very comprehensive report, covering his study of the 50MHZ band between February 2 and July 31, which he has sent to the RSGB. This document, which I hope the society will publish in full, runs to eight A4 pages and covers such modes of propagation as auroral, meteor scatter, sporadic-E and tropospheric and gives credit to many other amateurs who took part.

Ted Waring received signals from the Gibraltar beacon ZB2VHF at 1730 on July 22 while experimenting with some 50MHz equipment which he is building.

# The 28MHz Band

During the month preceding August 10, Norman Hyde G2AIH, Epsom Downs, heard or worked stations in Brazil, Denmark, East and West Germany, Hungary, Finland, Israel, Italy, Norway, Portugal, Romania, Spain, Sweden, Switzerland, USSR and Yugoslavia on 28MHz. He also reported short skip conditions on July 20 and 21 and for a couple of hours on the 24th. "The short opening on the 24th was notable for me because I had just erected a half-size G5RV antenna exclusively for 28MHz and the first QSO I had with it, was a station in Romania YO2CEQ, who gave me 59!" writes Norman.

Following my reference in our September issue to the strong GM signals during the short skip opening on June 17, Jim Burke GM4TNP, Glenrothes, tells me that between 1800 and 2100 on that day he worked 5 south coast G stations ranging from Devonshire to Kent, 4 GMs one of whom, GM4HBG, was QRP with 2.5 watts and ON5SD in Deinze. Jim had been out portable during the day using a Trio TS-130S and Hustler vertical mobile

antenna on his Land Rover. When he arrived home he became involved in this opening and operated /P from outside his home for the evening. "Very little to offer on h.f. 28/29MHz, on the whole poor except odd days when European and UK activity was very strong due to short skip", writes Bill Kelly, Belfast. Peter Lincoln, Aldershot, wrote "There have been some sporadic-E signals in the month but some days I found the band completely dead". Very true Peter, I found the band dead on many days during the period of this report. "There was a remarkable short-skip event on 28MHz on August 4 and between 1800 and 1920, I heard EI, GD, GI and GM stations at 599 and I don't remember hearing them at such volume" writes Ted Waring who is a very consistent listener on the 28MHz band.


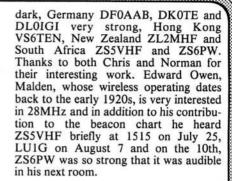


Fig. 2: Radio Leeds QSL received by Simon Hamer

# 28MHz Beacons

"There have been several short skip sporadic-E openings as shown by the reception of European beacons in the log" writes Norman Hyde, whose log, along with those of John Coulter, Henry Hatfield, Edward Owen, Ted Waring and I provided the information for this month's beacon chart, Fig. 1. Norman ran skeds with Chris Rees G3TUS/I6 near Ancona on 28-380MHz and made contact on July 13, 19, 20, 21, 23 and 29. "All six QSOs took place only on a day when the German beacon DK0TE was heard at this QTH" writes Norman who also pointed out that DK0TE is roughly on the same bearing and about two thirds the distance to Ancona. While in Italy, Chris has received signals from the 28MHz beacons in Australia VK2RSY, VK5WI and VK6IV, England GB3SX very strong at times even after



# **Amateur Satellites**

Both John Coulter, Winchester and I logged the message "V Congrats to AM-SAT OSCAR 10 successful operation from orbit de USSR Sputnik Group", from RS3A on 29·331MHz on August 10. However, while John used his ears and his skill as a c.w. operator, I read it the lazy way via my CW/RTTY reader and I believe that such instruments will help people like myself, with limited ability in using c.w., to better appreciate this mode of transmitting signals.

# Sporadic-E

Many years of observation have shown that there are rapidly varying degrees of sporadic-E and during the more extensive disturbances, both Harold Brodribb and I received very strong signals from East-European broadcast stations which operate within their own countries, between 66 and 73MHz and normally have a limited range. An average of 21 such stations were counted during 12 normal sized events which took place on July 20, 23, 26 and 30 and August 1, 2, 5, 9, 11, 15, 16 and 17. During major events on July 21 and 29 and August 19, the numbers heard were 34, 35 and 47 respectively.

# **Tropospheric**

Apart from about 50 hours around July 23 and 24 and approximately 30 hours on the 31st and August 1, the atmospheric pressure, measured at my QTH, hovered just above 30·0in (1015mb) from July 18 to August 19, peaking at 30·3 (1026) on the 20 and 29 and from August 3 to 9 the pressure was absolutely steady at 30·3, giving favourable v.h.f. conditions and frequent lifts throughout the period.

Early in July, Simon Hamer visited the Droitwich Rally and picked up a Daiwa Search 8 144MHz receiver. Then at 2200 on August 4 set the machine DXing and heard signals through the 144MHz repeaters GB3BX R2, MH and PW R3, VT R1, WH R2 and WR R0 and heard operators talking about the lift conditions. "144 MHz was very satisfying with access for long periods into the UK repeaters AR, AY, HI, MP and of course





Fig. 1: Distribution of beacon signals

# You win every time!

When you get this NEW & FREE project from GSC



**NEW:** an exciting range of projects to build on the **EXP300** breadboards. **NOW** anybody can build electronics projects; it's as easy as **A.B.C.** with **G.S.C.!** 

# **EXPERIMENTOR BREADBOARDS**

The largest range of breadboards from GSC. Each hole is identified by a letter/number system. EACH NICKEL SILVER CONTACT CARRIES A LIFE TIME GUARANTEE. Any Experimentor breadboard can be 'snap-locked' with others to build a breadboard of any size.



- EXP 325 £2.00 The ideal breadboard for 1 chip circuits. Accepts 8, 14, 16 and up to 22 pin ICs. Has 130 contact points including two 10 point bus-bars.
- 2. EXP 350 £3.45 Specially designed for working with up to 40 pin ICs perfect for 3 & 14 pin ICs. Has 270 contact points including two 20 point bus-bars.
- 3. EXP 300 £6.00 The most widely bought breadboard in the UK. With 550 contact points, two 40 point bus-bars, the EXP 300 will accept any size IC and up to 6 x 14 pin DIPS. Use this breadboard with Adventures in Microelectronics
- 4 EXP 600 £7.25 Most MICROPROCESSOR projects in magazines and educational books are built on the EXP 600.
- EXP 650 £4.25 Has 6" centre spacing so is perfect for MICROPROCESSOR applications.
- 6. EXP 4B £2.50 Four more bus-bars in "snap-on" unit.

## **PROTO-BOARDS**

The ultimate in breadboards for the minimum of cost. Two easily assembled kits.

7. PROTO-BOARD 6 KIT £11.00 630 contacts, four 5-way binding posts accepts up to six 14-pin Dips.

8. PROTO-BOARD 100 KIT Complete with 760 contacts accepts up to ten 14-pin Dips, with two binding posts and sturdy base. Large capacity with kit economy. F14 25





# FREE project:

#### **AUTO-DICE**

Liven up your board games with this sophisticated electronic dice circuit! When the 'throw' switch is pressed, a numerical display flashes up rapidly changing numbers. After a few seconds, the 'rolling' stops, and the final result is displayed; any number, randomly selected, from 1 to 6. A few seconds later the display turns off to conserve your battery, letting the games go on uninterrupted for weeks!

# **HOW DO YOU MAKE IT?**

Our FREE project sheet gives you a large, clear diagram of the components layed out on an EXP 300 breadboard. Each component is labelled, and the values are given in a component listing. Even the 'row and column' lettering of our EXP 300 is shown to make the location of the correct holes, in which to push the components, easy to find. There's no soldering involved; it couldn't be easier! As an extra bonus, there's a full circuit description, and the details of a regulated power supply on the other side of the sheet.

"Clip the coupon" and get your FREE project sheet with each EXP 300 bought. AND a free catalogue! Just ask about our other free projects too.



Goods despatched within 24 hrs from receipt of order.

For further details of our FULL PROTO-BOARD RANGE, please send for our free catalogue.

GLOBAL SPECIALTIES CORPORATION



G.S.C. (UK) Ltd. Dept 6B, Unit 1, Shire Hill Industrial Estate, Saffron Walden, Essex CB11 3AQ. Telephone: Saffron Walden (0799) 21682.

G.S.C.	(UK)	Limited	Dept	6B,	Unit	1,	Shire	Hill	Industrial	Estate,	Saffron	Walden,	Essex	<b>CB11</b>	3AQ.
Prices i	include	P & P ar	nd 15%	VAT											

1	QTY.	2	QTY.	2	QTY.	1	QTY.	5	QTY.	_	QTY.	7	QTY.		QTY.
Ľ	£3.16	_	£4.83	3	£8.05	4	£9.40	٦	£5.75	0	£3.73	′	£13.80	0	QTY. £17.53

Name \_\_\_\_\_Address

I enclose Cheque/P.O. for £ \_\_\_\_\_\_or debit my Barclaycard/Access/ American Express card no. \_\_\_\_\_expiry date \_\_\_\_\_

FOR IMMEDIATE ACTION – The G.S.C. 24 hour, 5 day a week service Telephone (0799) 21682 and give us your Barclaycard, Access, American Express number and your order will be in the post immediately

For FREE catalogue tick box

**G4JDT** HARVEY

# EAST LONDON HAM STORE

# LEXTON LIMITED 191 FRANCIS ROAD LEYTON E.10 TEL 01-558 0854 TELEX 8953609 LEXTON

TELEX 8953609 LEXTON G 01-556 1415

DRESSLER AMPLIFIERS

These are high power 240V linears using 4C  $\times$  150 or 4C  $\times$  250 or 4C  $\times$  350 Eimac Tubes NOT using the grounded Grid system. Fully protected, no thermal damage to PA finals possible.



#### DRESSLER AMPLIFIERS

#### GASFET DRESSLER PRE-AMPS

VV2 VV2GAAS 150W VV200GAAS 750W £44.00 £75.00 VV200GAAS 750W VV200GAAS 1KW VV2RPS S0259 VV2RPS N Type VV7RPS S0259 VV7RPS N Type New VV200 VOX Non switching £22.00 £24.00 £22.00

£84.00 250w PEP VOX Powered by the linear or with separate interface. 0.7 - 0.9dB signal to noise

£4.25 £12.00 £29.50

£20.00 £6.95 £39.50

£3.75 £9.75

£18.95



**GASFET MASTHEAD PREAMPS** 3SK97 GASFET Available separately £5.00



#### COMPUTERISED ROTATOR CONTROL

We are expecting delivery in early March of a revolutionaly new rotator. When under automatic control it has several unique features including:

Control is handled by an 8 bit CPU scanning between directions stored it can rotate to a specified angle it can scan between two specified

angles it will scan 360 degrees

continuously single step rotation available continuous steps over a certain range 360 continuous steps rotation to a direction stored in a

changing the origin of rotation adjustable scanning speed adjustable step angle and pause data can be stored and cleared from

Manual operation is also possible

ICOM,

Accessories ICLC/1/2/3 case ICWM9 SP/Mic

ICBP2 6V pack

ICBP3 9V pack ICBP4 empty pack ICBP5 12V pack

ICCP1 charging lead ICDC1 12V car pack

LC8 leather case BC30 Base Charge

the memory



WELZ

£350.00

ICOM	
IC740 HF 100W	£699.00
IC720 RHF 100W G/C	£850
IC730 HF 100W	£586.00
IC2KL Linear	£850.00
IC2KLPS P.S.U.	£230.00
PS15 P.S.U.	£110.00
PS20 P.S.U.	£145.00
AT500 A.T.U.	£325.00
RX70 Receiver	£475.00
YAESU	${\color{red} \longrightarrow}$
FT1 Gen. Coverage Tx/Rx	
FT980 Gen. Cov. Cat System	£1200.00
FT757 Gen. Coverage	£1050.00
FT102 150W 10m-160m	P.O.A.
1 102 1004 10III-100III	£750.00

FC102 A.T.U. FV102 V.F.O. SP102 Speaker £200.00 £225.00 £45.00 £450.00 FT77 - NEW £95.00 £90.00 £185.00 FTV700 D M FRG7700 Gen. Coverage Rx £295 00 RG7700 M Morre (coolers)
AEA MBA RO CW/RTTY reader (i.e.d.)
Tasco CWR 600 CW/RTTY reader
(u.h.f.) Tasco CWR 610 CW/RTTY reader (u.h.f.) £160.00 £180.00 Tasco CWR 685 CW/RTTY reader (monitor) Tx/Rx Tasco CWR 675 (monitor) £750.00

£420 ALINCO ELH 230 1-3W in 15-30W out (2m) £39.00 230D as above with pre-amp and 10V stabilazed supply £55,00 ELH 730 2-5W in 30W out (70cm) EMR 400 Rotator for H.F. beams £99.00 £55 00

ICOM IC2E 2mtr fm portable IC4E 70cm fm portable IC2EG 2mtr 25w fm IC290 2mtr 10w fm/ssb £179.00 £190.00 £235.00 £366.00 IC251 2mtr 10w fmkw/ssb/base IC451 70cm 10w fmkw/ssb/base IC490 70cm/fm/ssb mobile £425 00 £630.00 £445.00 IC271 NEW POA ICSP3 Speaker ICSM5 Mic £39 00 YAESU

FT790 FM/SSB £290.00 FT290R with mods FM/SSB £265.00 FT208 2mtr portable FM £195.00 FRV7700B 50-60/118-150 FRV7700C 140-170 FRV7700D 70-80/118-150 £65.00 £72.00 FT208 2mtr portable FM FT708 70cm portable FM FT230 2mtr FM mobile FT730 70cm FM mobile £205.00 £220.00 FRT7700 Aerial Tuner £42.00 FRA7700 Active Antenna FF5 Filter £240.00 £9.95 MMB11 FT290 Car Mount FT726 I6-20-70 (X Band) FRV7700A 118-150 £24.00 NC11C Charger NC8 Base Charger FT208/708 £45.00

DATONG D75 Manual clipper RFC Speach clipper AD270 Indoor active ant. AD370 Outdoor active ant. RFA Wide band AMP ANF Auto notch & filter £56.35 D70 Morse Tutor PC1 Gen. Coverage converter £56.35 £29.90 £137.00 £79.35 £89.70 FL3 Angle filter & notch £129.37 ASP Auto clipper

E82.80 ANF Auto notch & filter

BUE TO FLUCTUATIONS IN THE EXCHANGE RATE.

PRICES ARE SUBJECT TO ALTERATION

POWER SUPPLIES

MORSE KEYS
Morse keys Swedish
HiMound HK707
HiMound MK705
HiMound HK702 £49.00 £12.95 £11.50 £12 95 key KP100 electronic key £65.00
Kenpro KR200 Memory keyer £149.00
Daiwa DK210 Electronic £47.00

£64.40 £33.92 £67.85

Alinco EP 2500 25 amp IC Regulated with S/C protection £89.00 alen Daiwa PS300 £130.00

SP200 1.6-160MHz 20-200-1KW	£69.00
SP300 1.8-150MHz 20-200-1KW	£97.00
SP400 130-500MHz 5-20-150W	£69.00
SP15M 1.8-160MHz 5-20-200W	£35.00
SP10X small	£24.00
SP45 130-470MHz	£50
SP250 1.8-60MHz	£49.00
SP350 1.8-500MHz	£59.00
AC38 ATV 3.5-30MHz	£65.00
CT150 150W Dummy	£35.00
CT300 300W Dummy	£49.00
CH20A 2 way Coax Switch	£17.50
CH20N 2 way Coax Switch N Typ	e£31.00
$\overline{}$	${ ightharpoonup}$
TRIO/KENIMOOD	•

THE SHALL STATE OF THE STATE OF	
	£675.00
	£575.00
R2000	£380.00
TS430 inc. FM	£730.00
TR9130	£415.00
TR2500 2mtr portable	£215.00
	P.O.A.
	£135.00
	£41.00
	£70.00
	£230.00
	£230.00
	£230.00
	£45.00
	£57.00
	£156.00
CN2002. 2KW Auto A.T.U.	£228.00
CN518. 2.5KW A.T.U.	£175.00
CNW419, 500W PEP, Gen, Cov	verage
A.T.U.	£130.00
AF406. Active filter	120000000000000000000000000000000000000
	£63.00
	£113.00
DR7500A	£125.00
	TR9130 TR2500 2mtr portable TW4000 AT230 SP230 DM801 GDO R600 Receiver, AM/SSB TR3500 70cm portable DIAWAS RM940 Mic. Infrared CN620A. 1KW SWR CN1001, Auto A.T.U. CN2002. 2KW Auto A.T.U. CN518. 2.5KW A.T.U. CNW419. 500W PEP, Gen, Cov A.T.U. AF406. Active filter AF606 P.L.L. Active filter DR7500X

£163.00 £176.00 **DR7600R** 

2M-50W Linear amp. 1.3Win 2M-70W Linear amp. 10Win £90.00 2M-100W Linear amp. 10Win £90.00 7M-60W ATV 9 500 - CW/RTTY Terminal £290.00

SCANNING RECEIVER Scanning Receiver SX200N CD6000 AIR £295.00 £110.00 ROTATORS

Kenpro KR250 £44.95 £55.00 £110.00 £85.00 Hirshmann HR250 Kenpro KR400RC Kenpro Elevation rotator

£34.00 £34.00 £14.00 £17.00 £32.00 £20.00 £31.00 144 9 ele 144 9 ele cross 144 9 ele portable 144 13 ele portable Power splitters and portable

HB35C SQ22144 SQ220×144×4 HB33T £189.00 £202.00 P.O.A. £55.00 HB34T HB35T P.O.A. £90.001 P.O.A.

JAYBEAM TB3 3 ele Triband VR3 Triband vertical £189.95 £46.00 5XY/2M 5 ele cross Q4/2M 4 ele Quad £28.17 STANDARD

See the new Standard C5800 Multimode 25W SSB/FM/CW 2mtr C58 2mtr FM/SSB/CW C78 70cm portable C7900 70cm mobile C8900 2mtr mobile C5800 2mtr FM/SSB 25W £339.00 £219.00 £359.00 C1100 2mtr portable Plus All Accessories

HOXIN DX1 discone Tx-Tx £3 HF5DX 80-40-20-15-10 mtr GP5 2mtr colinear £33.00 £84.00

ALL ACCESSORIES AVAILABLE - PLUGS SKTS CO-AX 2MTR COLINEAR £33.00 70CM COLINEAR £33.00



PRICES INCLUDE VAT AT THE PRESENT RATE OF 15%
OPEN MON —FRIDAY 9:00—5:30. SATURDAY 10:00—3:00. INSTANT HP FACILITY AVAILABLE EASY ACCESS M2-M11-M1 NORTH CIRCULAR ROAD-EASY PARKING

VISA

# on the air

the Irish repeaters NI, LY and WT and EI7DAR and EI1DK", writes Bill Kelly, Belfast. He added, "We had many Cornish amateurs coming in to GB3NI and many others from the Midlands and North Devon". Bill also heard EI4AOB in Galway city working into EI7DAR and reported hearing GB3PW nearly 300 miles away.



Fig. 3: Radio Nottingham QSL received by Simon Hamer

# Band II

One of my regular contributors, Simon Hamer, New Radnor, has received QSL cards acknowledging his reports from BBC Radios Leeds Fig. 2, Nottingham Fig. 3 and Germany's Norddeutscher Rundfunk from Steinkimmen, Fig. 4.

Late on the 29th, Simon heard BBC Radio York from Acklam Wold on 90-2MHz and ILR Capital Radio on 95.8MHz. Harold Brodribb logged 15 French stations in Band II on July 20 and 21, 8 on August 3, 12 on the 4th, 8 on the 10th, and Dutch stations on July 21 and August 10. "The 20th and 21st of July have been very good for v.h.f. Band II stations" writes Denis Parkes, Brighton. He heard stations from Belgium, France and Italy on the 20th and many French, one Belgian at 102-8MHz and ILR Radio Gwent from Newport, on the 21st. Denis has tapes of v.h.f. DX from continentals going back some 15 years and says that if anyone in the Brighton area is interested they are to contact him. To do this, drop me a line and I will send it on to Denis. I counted about 10 very strong continental broadcast signals between 87 and 100MHz during the evening of August 15 and during the preceding month I heard several complaints from domestic users about interference to their favourite BBC station.

At 0510 on July 14, John Berridge, Cardiff, heard a French station transmitting classical music with harpsichord and piano, at 0515 he heard Belgian, Dutch and German stations with pop music above 100MHz, a German transmitter just below LBC and French, Dutch and Spanish stations at the lower end of the band. John takes a Sanyo fourband, full-coverage receiver with a longwire antenna and sets it up wherever his travels take him.

A report in the Gloucestershire Echo on June 27, under the heading Look You it's a TV freak, revealed that although some viewers in the Charlton Kings area had difficulty in getting Channel 4 they were at times receiving strong signals from Channel 4 intended for Wales which, an IBA spokesman said, was due to "freak signals" and coming from the Wenvoe transmitter. This prompted one of my readers, John Williams, to write to the editor and say that he regularly received Radio Cymru transmitted from Wenvoe on 96.8MHz in Charlton Kings. He also explained that under freak conditions he has heard v.h.f. f.m. signals from Spain's Radios Almeria, Castilia and Seville. Although there was no further interest in John's letter, a friend of his, local radio dealer E.J. Fear, remembered this letter and tuned to Radio Cymru on July 23 and was amazed to hear a Spanish station adjacent to it. Well done John, it always helps to use the press to tell the general public about these freak conditions and your own experiences.

# RTTY

Although Phil Hodson G8RBY, Leicester, has made RTTY QSOs on 144MHz with stations in 10 countries covering 38 QTH locator squares, he still needs to make contacts in XM and YO squares if anyone can help. Phil was amused when his print-out showed that a German amateur he worked on 144MHz had given his occupation, a policeman and his QTH "the little village of Borstel".

Between July 20 and August 19, I copied signals from RTTY stations in 21 countries, CT2, DF, DL, EA, F, GI, HK, HZ, I, JH, KJ, LA, OE, OH, OK, SM, TG9, VE, VK, W and YV on 14MHz

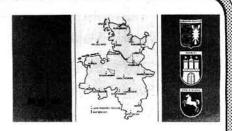


Fig. 4: German broadcast QSL received by Simon Hamer

(around 14·090MHz), 7 countries, DL, FM7, IT9, SL, W, YV and Y2 on 21MHz (around 21·090MHZ) and F6GSS/P on 28MHz (around 28·090MHz). My best DX on 14MHz was VK1RY and VK5RY on July 23 and the two-way QSO between JA3QBM and LA3WH on August 15.

"I have received a QSL card from 9V1UC, so the confirmed total in the RTTY mode is slowly going up" says Peter Lincoln, who, in addition to the European countries he usually logs, copied RTTY signals from EA9JZ, KJ2O, KV4BQ, TF3IB and 5B0CV, a special World Communications Year call, during the month before August 14.

In November and December the BARTG will be running cumulative contests on Monday evenings on 432MHz to increase RTTY activity in this band. Readers who are not members of BARTG and have not seen the group's summer newsletter can get more information by sending an s.a.e. to Ted Double, 89 Linden Gardens, Enfield, Middlesex EN14DX.

# Tailpiece

Congratulations to Susan Beech, Dollar, who passed both the RAE and Morse test and with her callsign GM4SGB has already worked stations on 144MHz in 41 QTH locator squares and 13 countries, all with 10 watts from an IC-290 at her QTH 170m a.s.l. During the sporadic-E openings on June 17, Susan worked DL1MBV and DJ8QP, on the 21st HG8CE, on July 7 EA3BRC and EA9AAW, and on August 9 EA4QR plus a few PAs.

# TELEVISION by Ron Ham BRS15744

Reports: as for VHF Bands, but please keep separate.

"From Norway to Portugal and Russia to Yugoslavia, what more could a Welsh TVDXer want?" asks Simon Hamer, who like us all has been wallowing in the sporadic-E, with a little tropo to make life even more interesting.

# Sporadic-E

I sensed the excitement in each of your letters about the mid-summer sporadic-E disturbances which have given us all a great deal of pleasure from our television gear. "This year has been absolutely fabulous for sporadic-E resulting in really excellent video from many countries", writes **Major Rana Roy**, Amritsar, India. He received Band I pictures from China on May 1, Fig. 2, the USSR on May 30, Fig. 3 and an Arabic station on June 1.



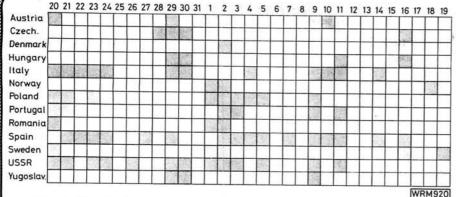


Fig. 1: Distribution of television signals received during Sporadic-E

Fig. 4. He adds, "I also saw a feature film in English with Arabic captions and American cartoon films like Donald Duck, Popeye and Tom and Jerry, from an Arabic station on Ch. 2. "On July 17, Band I was really open and many signals were pounding through", writes Alan Taylor, Coventry who reports "within the span of 5 minutes I found five different 'Norge' test cards, which just about sums up the band". I see from your log, Alan, that the five named were Hadsel, Hemnes, Melhus, Steigen and Televerket, which, I understand is used when the transmitter is being serviced. Alan's wife Julie and his father, another Alan, are also TVDXers and between them they sent me a very impressive sporadic-E log. On July 20, David Newman, Leicester, saw a puppet show on Ch. R1 49.75MHz, which he is sure was coming from Romania. Also Simon Hamer and I logged the German ARD Grunten test card on Ch. E2 48.25MHz, as well as various other stations listed in Fig. 1, which was compiled from the information in the logs I received from M.C. Bennett, Harold Brodribb, Iain Dunworth, Simon Hamer, Fraser Lees, David Newman and the Taylor family.

"At 0920 on July 21, I received a weak but steady test card from JTV Amman, not only the best DX of the month but the best reception via sporadic-E I have received yet", writes David Hackwell, Warrington. He was also pleased to receive pictures from East Germany, especially a children's TV caption from DDR, Fig. 5. Harold Brodribb, St. Leonards-on-Sea, received RTVE Aitana on the same day, and on the 22nd RTVE Gamoniteiro, while on the 23rd, Alan Taylor saw both signals. Following his report, Simon Hamer received a QSL letter from Mr Sverrir Olafsson, technical manager of RUV Iceland who explained that the word "Frettir" means "News Cast" and "Dagskra Kvoldsins" is "The Evenings Programmes.

At 1324 on July 30, I saw test cards from Yugoslavia JRT labelled BGRD and then ZGRB1 on Ch. E3 55-25MHz, with a digital clock showing 1424. At 1830 on August 16, while a YL presenter was giving Russian weather information,

pictures of cities appeared on the screeen with the names CNOPT, MNHCK and MOCKBA, accompanied by temperatures, superimposed on them. On July 8, M.C. Bennett, Slough, saw the Telediario 2 caption with a digital clock, followed at 2155 by adverts such as in Fig. 6.

From your letters I see that you have seen programmes on a very wide range of subjects from many countries. I know that your comprehensive reports are of great help to other readers-especially the captions. Do bear in mind that the spelling of these words is as near as possible because often they only appear on the screen briefly or the signal fades at the vital moment. This month you have received such captions as: AK, BPEMR, CNOPT, HIRADO, HOBOCTON, MbBOB, NPORPAMMA, NRK, PANON KARONKA, PNrA, PREZWRA, TACC, TB CCCP, TELEWIZJA POLSKA, TP TV Reklam and ZDF Teletext.

# **Amateur Television**

My opposite number in our sister magazine Television, Roger Bunney, using a Labgear CM7060 u.h.f. preamplifier into a Fortop 435/600 converter for ATV, received pictures from F6AGY in Boix, Fig. 7, at 530km around 0200 on July 16. He has also seen signals from F1EDN in Le Havre and G6MPE in Brighton.

# Tropospheric

"Around July 13 and 14, conditions on bands IV and V were nothing short of spectacular" writes **Martin Messias** G4JCN, London. He is equipped with a JVC CX610 GB receiver, Antiference XG8 antenna, on his balcony, rotated by hand and a Ferguson 3V30 Video recorder on which he recorded pictures from Belgium on Ch. 25, Fig. 8 and France Ch. 45, Fig. 9, on July 13 and Germany Ch. 54, Fig. 10, on the 14th. Martin's camera settings range from 0.25 seconds at f5.6 to 1 second at f11 using FP4 film.

Thanks for that gen Martin, readers often ask about camera settings.

From 2230 on the 29th, Steve Green, Malvern, watched a gardening programme on BBC1 North from Bel-mont on Ch. 22, and Shelley, on Yorkshire from Belmont on Ch. 25. Like Simon Hamer saw Tyne Tees TV from Bilsdale on Ch. 29. While Band III was open on August 10, Steve received pictures from Denmark on Ch. E8 and when he checked Band V he saw a documentary about an African tribe from Germany WDR 3 on 5 different frequencies. At 2210 he watched the news on ARD and at 2145 Nos Journal read by Fred Emmer on Nederland 2. Fraser Lees, Ringmer, received pictures from Belgium on Chs. 8 and 10, Holland Ijsselstein and Smilde on Chs. E4 and E6 respectively and Germany DDR on Ch. E6 and ARD/ZDF Ch. 8, on July 28. I logged Nederlands PTT-NED 2 around 0820 on both the 30th and 31st on Ch. E5.

While on the Sussex Downs around 1700 on August 19, using a TVR5D with its own rod antenna, I saw the negative image of the French TV caption FR3 and strong pictures from French stations on several spots between Chs. 21 and 30.

# SSTV

In addition to the usual European SSTV signals logged by **Peter Lincoln**, Aldershot, during the month prior to August 14, he also copied a few pictures from North America and a CQ call from LA4R, Fig. 11, thus adding Norway to his list of countries seen on slow scan television.

# Other Stations

The TVDX station of M.C. Bennett comprises a Plustron TVR5D, Labgear Tele-Verta and a Waltham receiver and a wide-band dipole on the roof for Band I, and he is delighted with the results from such a simple antenna.

Down in Cornwall, Iain Dunworth uses a Plustron TVRC5D (model with cassette recorder) with a dipole for Band I and has plans to install a Wolsey Colour King antenna for Bands IV and V.

Ray Howgego G4DTC, Caterham, became interested in DXTV after reading an article in Radio Constructor by Charles Rafarel back in 1962, and using a Bush TV56, Ray and his XYL, by careful fiddling of the line and height controls, found they could get consistent signals from Caen. Ray used an ex-RAF RF24 unit and an R1155 communications receiver for the sound. This equipment was followed with a modifed Bush TV125 and now they have a Philips 326. "My interest has been largely confined to Band I for which I use a Mullard Varicap Band I/III tuner feeding into the i.f. strip of the Philips", says Ray. He also has a simple dipole for Band I and during the past 15

# B.N.O.S.

# **ELECTRONICS**

Format	UALITY Capacit		Prices	
TOTAL .	oupour	1-9	10-24	25-9
AA	0-50Ah	0.90	0.85	0.8
*AA	0-50Ah	0.96	0.91	0.8
*JAA	0-25Ah	1.20	1.14	1.08
•1A	0.45Ah	1.53	1.45	1.3
*RR (sub C)	1.20Ah	1.70	1.61	1.5
C	2-20Ah	2.40	2.30	2.2
D (sub D)	1-20Ah	2.40	2.30	2.2
D	4-00Ah	3.50	3.32	3.1
*D	4-00Ah	3.59	3.41	3.2
•F	7.00Ah	6.85	6.50	6.2
*SF	10-00Ah	10.50	9.50	8.9
PP3	0-11Ah	4.35	4.10	3.8

	NICAD CHARGERS
AC1	Saft Mazda AA charger, charges 1 to 4
	AA cells £5.90
MC2	Altai Multicharger, charges 1 to 4 AA,
	C, D cells plus 1 PP3 cell. 8.50
PC.3	Saft Mazda PP3 charger, charges 1 or 2
	PP3 cells. 6.90
MC.4	Jeckson Multicharger, charges 1 or 2
	AA, C & D cells. 7.25
MC.5	Jeckson Multicharger, charges 2 or 4
	AA, C & D cells or 1 or 2 PP3 cells. 8.50

FERRITES Ferrite rings for TVI suppression (data sup	(hailed
Small type, 1½" dia ×½" (FX1588 material) Large type, 1½" dia ×½" (FX1588 material)	0.42
Ferrite Beads. Single hole type 4mm dia (FX1115) Six hole type 6mm dia (FX1898)	0.05 0.15

#### PREAMP TRANSISTORS 145MHz, 26dB gain, 1-1dB NF 145MHz, 18dB gain, 0-7dB NF 432MHz, 18dB gain, 1-9dB NF 1.20 BFR91

# R.F. POWER TRANSISTORS MRF280 145MHz, 10dB gain, 5W output 6.56 MRF281 145MHz, 6dB gain, 10W output 8.74 MRF282 145MHz, 63dB gain, 15W output 14.40 MRF284 145MHz, 5.2dB gain, 15W output 17.50 MRF281 145MHz, 5.8dB gain, 15W output 17.60 MRF247 145MHz, 7dB gain, 75W output 44.25 MRF385 1.590MHz, 10dB gain, 12W PEP 4.95 All figures for gain & output power are minimum values, full data supplied with all orders. Send SAE for free data sheet on any of the above

## **OUR GUARANTEE**

Our aim is to provide you with high quality products at realistic prices, to give you the best value for your money.

value for your money.

All products that carry our logo are designed and built by our engineers in the UK and carry a full 12 month guarantee which includes all parts and labour. We are so confident that our products are simply the best that we offer to repair your linear at component cost for up to 5 years from date of purchase. That means we will repair, calibrate and return to you free of charge.

All other products sold by us carry our standard 12 month guarantee.

# HIGH QUALITY R.F. CONNECTORS AT CHEAP CONNECTOR PRICES INNECTORS SUFFIXED 'S' DENOTES SILVER PLATED ALL OTHERS ARE NICKEL PLATED WITH DELRIN INSULATOR

1	1	UHF CONNECTORS	D2 /1		BNC CONNECTORS	2.0	N TYPE CONNECTORS	
1	Plugs			Plugs				Price
ı			0.50		For 0.2" cable (UR43)			2.45
ı			0.11		For 0-25" cable (UR90)			2.45
ı			0.11	BB03S	Elbow for 0.2" cable (UR43)	N/A		2.45
١			0.75	1			BN04S For 0.55" cable (UR83 & RG14/U)	2.93
١			0.62	1				
١			0.73	Contract			I	
١			0.79	Sockets		0.98	1	
١			0.55		Chassis mount 4 fixing hole type	0.98	Sockets	
١			0.55		Single hole long thread type Single hole short thread type	0.90		1.58
١	BU08 Sockets		0.99		Inline socket for 0.2" cable (UR43)	0.90	BN12S Chassis mount 2 fixing hole type	1.58
١			0.42	00143	minie socket for 0.5 capie (OPAS)	0.33	BN13S Single hole fixing type	1.25
ı			0.42	1			BN14S Inline socket for UR67 cable	2.05
١			0.55	L			BN15S Inline socket for UR43 cable	1.86
1			0.42	Coupler				
ı			0.65		Back to back female	1.24	II.	
ı		Chassis mount elbow socket for UR43			Back to back male	1.90	1	
١	Coupler		0,00		Elbow male to female	2.17	Couplers	
1		S0259 back to back female	0.85		Double female single male 'T' coupl	er 2.61	BN21S Back to back female	1.85
١		SO259 back to back male	1,32		Triple female 'T' coupler	2.34	BN22S Back to back male	2.73
ı		SO259 elbow male to female	0.98	BB26	Back to back female chassis mount	1.36	BN23S Elbow male to female	2.54
ı		Double female single male T' coupler					BN24S Double female single male T' coupler	
١			1.55	1			BN25S Three female T coupler	3.05
ı	BU26	Female to female lightning arrestor	1.12	Adapto	re		The same of the sa	
ı	BU27	Female to male lightning arrestor	1.30	BB31	BNC male to UHF male	1.63		
ı			2.05	BB32	BNC male to UHF female	1.29		
ı		Chassis mount back to back female	0.98		BNC female to UHF male		Adaptors	
ı	Adapto			BB34	BNC female to UHF female			N/A
ı			N/A		BNC male to phono female	0.95		2.05
1			2.93	BB36	BNC female to phono male	0.95	BN33S N female to BNC male	1.95
ı		UHF female to N male	2.93		BNC female to 3-5mm jack plug	1.15		1.63
ı			2.65 0.65	2000		70,030		
١		UHF male to phono female	0.65	1 9	★★ Also see 'N' type adaptors ★★		★★ Also see UHF adaptors ★★	
ı		UHF female to 3-5mm jack plug	0.68	BL01	30 Watt dummy load PL259 connect	or 6 80	BC01 Solderless inline splicer for UR43	0.45
ı		SO259 to push on PL259 adaptor	0.85		5 Watt lighted dummy load (PL259)			0.52
ı		** Also see BNC adaptors **			2 Watt dummy load PL259 connecti			0.52
Ļ								

#### **BNOS 'A' SERIES POWER SUPPLIES**







# 12/6A \* 13-8V, 6A continuous output

- 7A maximum output current 10A current meter
- 10A output terminals LED shut down indicator
- Fully protected

#### £125.45

- \* 13.8V, 25A continous output

  \* 30A maximum output current

  \* Large 30A current meter

  \* 30A output terminals

  \* LED shut down indicator

# 12/40A ★ 13·8V, 40A continuous output

\* 13.8V, 12A continous output \* 15A maximum output current \* Large 20A current meter \* 15A output terminals

- Large output voltmeter LED shut down indicator LED out of regulation indicator
- ★ Output sensing terminals
   ★ Fully protected

#### LED shut down indicator \* Fully protected

#### £225.40

£86 40

- ★ 50A maximum output current ★ Large 50A current meter

#### **UK AGENTS**

Amateur Radio Exchange 373 Uxbridge Road Acton London

**Bredhurst Electronics** High Street Handcross, West Sussex 0444-400786

**Dewsbury Electronics** 176 Lower High Street Stourbridge, West Midlands 0384-390063

Radio & Electronic Services Le Grenier Rohais, St Peter Port Guernsey, C.I. 0481-28837

Scotcomms 23 Morton Street Edinburgh 031-657 2430

# ★ ★ THE BNOS RANGE OF 2 METRE LINEAR/PRE-AMPLIFIERS ★

This new range of 144MHz solid state Linear Amplifiers has been introduced to use with the increasingly popular low and high power transceivers currently available. Utmost care has been taken to produce a reliable unit with performance characteris tics and extra features previously not available in the UK.

The pre-amplifier\* uses the highly regarded BF981 ultra low noise MOSFET transistor at 12dB gain level to give significant improvement in system performance. The LED bargraph power meter\* facility gives clear bright indication of peak power available during transmission. Modern push button switches are used for all function controls\* and high brightness square LED's for function indication on LPM models only.

Model available to suit the following transceivers:-FT290, C58, IC2, TR9000, IC290, FT480, etc.



LINEAR PART NUMBERING SYSTEM 44-3-100

RF METER INPUT POWER FREQUENCY

- Continuous rated RF output power (RMS) Linear all mode operation Straight through mode when switched off RF and HARD switched change over with
- selectable delay

  Excellent input match to drivers
- Unique over drive protection circuit
- ★ Unique over drive prote ★ All connectors supplied
- Mobile mount
- Extra low noise receive preamp Designed and built to commercial standards in the UK by B.N.O.S. Electronics.

#### PRICES

PRICES	
L144-1-100 1 Watt input linear	138.00
L144-3-100 3 Watt input linear	138.00
L144-10-100 10 Watt input linear	115.00
LPM144-1-100 1 Watt input linear/preamp	172.50
LPM144-3-100 3 Watt input linear/preamp	172.50
LPM144-10-100 10 Watt input linear/preamp	149.50
L144-25-160 25 Watt input linear	155.00
LPM144-25-160 25 Watt input linear/preamp	189.50
L144-10-180 10 Watt input linear	178.00
LPM144-10-180 10 Watt input linear/preamp	212.50

ALL GOODS ARE NORMALLY EXSTOCK AND ARE DESPATCHED BY RETURN POST. TELEPHONE CREDIT CARD ORDERS WELCOMED.



BNOS Electronics, Dept PW, Greenarbour, Duton Hill Gt Dunmow, Essex CM6 3PT. Tel: (0371 84) 767

All prices inclusive of VAT: SAE for further details POSTAGE FREE ON ALL MAINLAND UK ORDERS OVER £5, for orders under £5 please add 60p for P&P



BUSINESS HOURS MONDAY TO SATURDAY 9.00 am to 6.00 pm.

# THE AMATEURS PROFESSIONAL SUPPLIER TRIO / ICOM / LAR PRODUCTS / AERIALS



TRIO R2000

General Coverage

All Mode Receiver



TRIO TR7930

2 Meter FM Transceiver

Memory - Auto Scanning

PRICE £398 INC VAT CARR £5 PRICE £305 INC VAT CARR £5 PRICE £456 INC VAT CARR £5



TRIO 130V

Mobile HF Transceiver

SSB-CW All Amateur Bands

27, Cookridge Street, Leeds, LS2 3AG.



TRIO **TS430S** 

Base HF Transceiver General Coverage Receiver All Mode FM Optional

PRICE £736 INC VAT CARR £5

LEEDS AMATEUR RADIO

Please send for our Catalogue and/or Antenna Catalogue

60p EACH or £ 1.00 FOR BOTH PLUS PRICE LIST

Goods By Return Subject To Availability

BARCLAYCARD .


Buy it with Access

Tel. 452657

SALES/SERVICE/MAIL ORDER Depts. 60, Green Road, Meanwood, Leeds. LS6 4JP. Tel.78222

When the globe of this digital clock is revolved, a red lamp indicating a major city in the world will blink, and the current time of that city will be displayed. At a glance know the current times of 24 different time zones. This mini-globe clock stands 195mm. high and also has an alarm fitted. This useful device should stop you getting your Amateur friends, on the other side of the world, out of bed in the middle of the night.

hanet Electronics 14.3 Reculver Road, Herne Bay, Kent Tel: (02273) 63859/63850



# £15.40 inc. VAT

**DRAE 3 WAY** VHF ANTENNA SWITCH

> A 3 way antenna switch for VHF and UHF frequencies. Insertion loss at 2m. <0.3dB VSWR at 2m. <1:1.2

VSWR at 70 cms <1:1.6

Power Rating 250 watts

SSTV Receiver - Available Autumn. Price - UNDER £200.

Plug-in Transmitter Module available 1984.

## PRICES OF THE COMPLETE RANGE

VHF Wavemeter £27.50 4 Amp 13.8V PSU £30.75 + £1.50 carr. 6 Amp 13.8V PSU £49.00 + £2.50 carr. 12 Amp 13.8V PSU £74.00 + £2.50 carr. 24 Amp 13.8V PSU £105.00 + £3.50 carr. Morse Tutor 3-way VHF Switch £49.00 + £1.00 carr. £15.40 + £0.50 carr. 24 Amp 16.5V Transformer

£25.00 + £2.50 carr.

#### COMMERCIAL UNITS -Please enquire for details

★ DC-DC Converters

Switched Mode PSU's Regulated Battery Chargers

Uninteruptable Power Supplies

Custom Built PSU's

ALL PRICES INCLUDE VAT



The Sanderson Centre, Lees Lane, Gosport PO 123UL Gosport 20141



# on the air




Fig. 2: Test card from China

Major Rana Roy



Fig. 5: East German caption

David Hackwell




Fig. 8: Belgian TV ..... Martin Messias



Fig. 11: SSTV picture . . . . Peter Lincoln



Fig. 3: Russian newscaster

Major Rana Roy



Fig. 6: Television advertisement



Fig. 9: TVDX picture . . . . Martin Messias



Fig. 12: QSL received by Simon Hamer



Fig. 4: Arabic announcer Major Rana Roy



Fig. 7: ATV picture from F6AGY

Roger Bunney



Fig. 10: TVDX picture . . Martin Messias



Fig. 13: Russian football results

Steve Green

years has received pictures from virtually every European and near Russian station on the air.

Can anyone help Ray in finding a source of supply of BF272 transistors which he has used in the past to build low-noise pre-amplifiers for DXTV and found them exceptionally good for the job.

# on the air

After moving to a new QTH some 170m a.s.l. in Malvern, Steve Green was delighted with his television reception especially as he can only use his 67-element u.h.f. array, 13-element Band III Yagi and coaxial dipole for Band I, indoors. At 1800 on July 1 a Russian clock appeared on the screen of his Sharp colour set showing 2100 which was followed by their news, sport (Fig. 13) and weather on Chs. R1 and R2 59-25MHz and since he

has seen most of the stations listed in Fig. 4.

In reply to his report, Simon Hamer has received a QSL card from the German station ZDF (Fig. 12), confirming his reception of their pictures on Ch. 37 during the tropo opening on 26 September, 1982.

David Burke, London, uses a Sony TV122UK and Hitachi K2400 receivers for DXTV and with the aid of an antenna amplifier/splitter, he can view the DX on the Sony and tune in the sound on the Hitachi. While in Ramsgate for a few days around August 15, he watched some interesting programmes, including a documentary on computers, from Belgium BRT TV1 on Ch. 43 and Holland, Nederlands 1 and 2 on Chs. 29 and 32 respectively. David also has an Antiference XG8 antenna and Labgear 7065 amplifier ready for use.

# Swap Spot

Have Sentinel Auto 432MHz pre-amplifier. Would exchange for similar for 144MHz. G3ARU, QTHR or Tel: 01-989 3196. 7327

Have Ford Corsair 1600cc, V4 and m.o.t. until July 1984, good condition. Also Star SR200 receiver 1.8MHz–28MHz in good working order. Would exchange for h.f./v.h.f. transceiver, anything considered. Tel: Fleetwood 70743.

Have Hammarlund HQ100A-RX, 540kHz-30MHz, a.m., s.s.b., signal meter, a.f. and r.f. gain, a.v.c., b.f.o. and frequency multiplier in excellent condition (1960s). Would exchange for very good a.t.u. 500kHz-30MHz for RCA88 and long wire or trap dipole for 14MHz-3·5MHz. 117 Avon Way, Colchester, Essex. 7361

Have Minolta SR7 f1-4 plus 80–210 zoom, extension tubes, 3X converter, capacitor electronic flash, remote cable release. Would exchange for h.f. band transceiver FT-101E or equivalent. W. D. Hughes, 8 Coape Road, Stockwood, Bristol BS14 8TN. Tel: 833296.

Have Daiwa Search 9 144MHz receiver with Microwave Modules pre-amp and home-brew power pack. Would exchange for Vega 206 or similar receiver in working order. Ellis, 41 Brooke Road, Princes Risborough, Bucks. Tel: 7243.

Have Nems Clarke RX and separate extension unit 60–450MHz, Candian 58 set and p.s.u., Ultrasono 'scope monitor 'scope, Collins monitor head. Would exchange for mobile h.f. gear or solid-state RTTY equipment w.h.y. Tel: 231639 (Peterborough). 7375

Have Datong Doppler r.f. direction finding equipment with four 27MHz magmounts. Would exchange for transistorised h.f. general coverage receiver, MMT 432/144R transverter, Reftec 934MHz transceiver or w.h.y. Fincher, 11 Chapel Street, Tring, Herts. Tel: 5087.

Have DX200 h.f. communications receiver, FC5M digital frequency counter, Tamiya Superchamp, Acoms 2-channel radio, NiCad rapid charger. Would exchange for 144MHz transceiver or v.h.f./u.h.f. scanner. A. Southby, 25 Parkhill, Church Crookham, Hants. Tel: Fleet 3965.

Have Yaesu digital receiver FR-101DD plus 50MHz and 144MHz plus f.m. Also Teac U9 cassette deck, DBX222 plus 30 tapes and National Panasonic TRS65G 5in TV. Would exchange all or part for w.h.y. D. Fenney, 98 Hanover Gardens, Hainault, Essex. Tel: 01-500 5395.

Have HRO, coils, p.s.u., BC348, medals and metal military models. Would exchange for c.w./RTTY to TV convertor, Digital readout frequency converter, 144/28MHz converter, Datong FL2, a good a.t.u. etc. Tel: Milton Keynes 314095 (after 3pm).

Have Realistic DX200 RX (150kHz–30MHz) also Zenith 35mm Photo Sniper outfit complete in case (mint) plus tripod. Would exchange for Realistic DX302. D. P. Harris. Tel: Pontypridd 400616.

Have Telequipment oscilloscope, model S22, portable with home-made probes. Also working, but battered, 19 Set and power supplies. Would exchange for working, clean KW2000A or B or similar h.f. transceiver. E. Naylor, 33 Attlee Road, Cheadle, Staffs. Tel: 756396.

Have Sinclair ZX81 computer plus accessories. Would exchange for short-wave receiver. Kendall, 4 Howlets Terrace, Chelmondiston, Ipswich, Suffolk.

Have Sony KV1400 UB colour portable and Casio 7000 stereo keyboard, both as new. Would exchange one or both for the following: 2 or 3-element Triband beam or 5-band vertical and Yaesu FL-2100Z linear amplifier. Steve. Tel: Cumbernauld 20038. *T417* 

Have CB rig—York JCB f.m., brand new and boxed with mobile antenna, cost £75. Would exchange for clarinet with cash if necessary. Also 80 radio amateur magazines for anything radio. Tel: 0274 728219 (Bradford). 7419

Have Alta-1 indoor u.h.f. TV antenna amplifier, KU700 a.c. mains operated, also Tandy 9V pocket l.c.d. calculator EC202, both as new, no longer required. Would exchange for general coverage preselector (assembled) as described in PW Jan '83. Ekisler. 01-959 7715.

Have S27 Hallicrafters RX 27–145MHz, overhauled and in good condition. Collectors item and value £70. Would exchange for good a.t.u. or Datong FL2 filter. Also require digital add-on frequency readout. Tel: Milton Keynes 314095.

# PW "SWAP SPOT"

Got a camera, want a receiver? Got a v.h.f. rig, want some h.f. gear to go with your new G4? In fact, have you got anything to trade radio-wise?

If so, why not advertise it FREE in our new feature SWAP SPOT. Send details, including what equipment you're looking for, to "SWAP SPOT", *Practical Wireless*, Westover House, West Quay Road, Poole, Dorset BH15 1JG, for inclusion in the first available issue of the magazine.

A FEW SIMPLE RULES: Your ad. should follow the format of those appearing above; it must be typed or written in block letters; it must be not more than 40 words long including name and address/telephone number. Swaps only—no items for sale—and one of the items MUST be radio related. Adverts for ILLEGAL CB equipment will not be accepted.

# BI-PAK BARGAINS

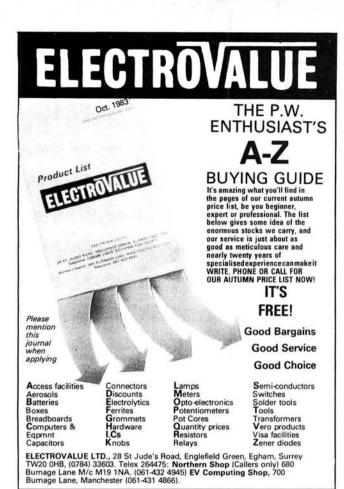
DEE CONNECTORS GO	LD	AEG-TELEFUNKEN 7		LED	BULGIN PLUGS &	SOCKETS Order No.	Price Ea		RECTIFI N4000 SERII	
Order No. P	Price Ea £0.80	10mm .4 inch 10 pin D.I.L.	3		P780 3 pole outlet skt mates with P770. 6A 250V.AC	1630	£0.64	1A Plasti	c Encapsula	
15 way 1748	£1.10	R/H decimal point	Order No.	Price Ea	P770 3 pole connector mates with P780. 6A 250V.AC		W. N. S. C. C.	VRRM 50V	IN4001	.045
25 way 1749 Sockets 9 way 1750	£1.60 £1.10	Com Anode RED	1585	£1.00	P782 2 pole outlet skt mates with	1631	£1.68	100V 200V	IN4002 IN4003	.05
15 way 1751 25 way 1752	£1.60 £2.10	Com Anode GREEN Com Anode YELLOW	1586 1587	£1.10 £1.10	P772 & P672. 6A 250V.AC P772 2 pole connector mates with	1632	£0.54	400V	IN4004	.06
Covers 9 way 1753	£1.40	Com Cathode RED	1588	£1.00	P782. 6A 250V.AC	1633	£1.42	600V 800V	IN4005 IN4006	.06
15 way 1754 25 way 1755	£1.40 £1.40	Com Cathode GREEN Com Cathode YELLOW	1589 1590	£1.10 £1.10	P597 connector mates with P590, 10A 250V.AC	1635	£1.10	1000V	IN4007	.07
EDGE CONNECTORS GO		13mm .51 inch 10 pin D.I.L.		100000000	P587 connector mates with P580 & P579, 6A 250V.AC	1636	£1.06			
Suitable for Order No. P	Price Ea	R/H decimal point			P580 inlet skt mates with	1638	£0.64			
ZX81 23 way 1756 Spectrum 28 way 1757	£1.85 £2.10	Com Anode RED	Order No. 1591	Price Ea £1.00	P587 & P589, 6A 250V.AC SA2097 3 pole connector mates	1030	10.04		5400 SER c Encapsula	
RIBBON CABLE		Com Anode GREEN	1592	£1.10	with SA2096, 5A 6V,AC/DC 5A 110V,AC 5A 250V,AC 1A			VRRM		Price Ea
25 way multi-coloured Order No. P	Price Ea	Com Anode YELLOW Com Cathode RED	1593 1594	£1.10 £1.00	500V.AC	1639	£1.96	50V 100V	IN5400 IN5401	.11
1758	£1.50 er metre)	Com Cathode GREEN	1595	£1.10	P636 6 pole connector mates with P635. 3A up to50V	1641	£1.06	200V	IN5402	.14
D.I.L PIN HEADERS		Com Cathode YELLOW	1596	£1.10	P635 6 pole inlet skt mates with P636. 3A up to 50V	1642	£1.00	300V 400V	IN5403 IN5404	.15
Gold pin for high contact reliat	bility.	20mm .8 inch 18 pin D.I.L. L/H decimal point			P552 8 pole outlet skt mates with			500V	IN5405	.17
	Price Ea	e a spile	Order No.		P551. 6Å 250V.AC P551 8 pole connector mates with P552. 6A 250V.AC	1644	£0.86	600V 800V	IN5406 IN5407	.17
14 2227 16 2228 .	60	Com Anode RED Com Cathode RED	1597 1598	£1.85 £1.85		1645	£2.78	1000V	IN5408	.18
D.I.L SOCKETS TEXAS LOW PROFILE	S	LINEAR DISPLAY	40000		VIDEO LEA	Order No.	Price Ea			
D.I.L. PCB Order No. P	Price Ea	Ten LED elements housed i	in 20 pin pa	ackage to	BNC plug to BNC plug 2 metres 75 ohms Coax. Betamax to Betamax	121	£2.70			
8 pin 1601 14 pin 1602	.08	form a compact linear bar stacked to create bargraphs of	display. Can	be end	BNC plug to UHF plug 2 metres 75		£2.50		Y550 SER ic Encapsula	
16 pin 1603 18 pin 1604	.11		Order No.	Price Ea	ohms Coax. Betamax to VHS UHF plug to UHF plug 2 metres 75	122		VRRM	Order No.	Price Ea
20 pin 1605	10	RED GREEN	1558 1559	£2.50 £2.50	ohms Coax. VHS to VHS	124	£2.30	50V 100V	BY550-50 BY550-100	.14
22 pin 1606 24 pin 1607	.22	YELLOW	1560	£2.50	UHF Coaxial plug to UHF Coaxial socket. 2 metres 75 ohms low loss	131	£2.20	200V	BY550-200	.16
28 pin 1608 40 pin 1609	.22 .24 .27 .30	AEG - TELEFUNKEN	SHAPED L	EDS	Cable. UHF Coaxial plug to UHF Coaxial	131	12.20	400V 600V	BY550-400 BY550-600	.17
VOLTAGE REGULATOR	RS	IF = 20mA RED 1.6V GREEN 2.7V			plug. 2 metres 75 ohms low loss cable	134	£2.40	800V	BY550-800	.19
100 MA TO-92 Case POS + Order No. P	Price Ea	YELLOW 2.4V			UHF PLUGS SOCKETS	& ADAPT	ORS			
5V 78L05	.28	3mm RANGE CYLINDRICAL RED	Order No. 1561	Price Ea	Description PL259 standard plug	Order No. 1715	Price Ea			
15V 78L15	.28	GREEN	1568	.23	SO239 socket 4 hole fixing	1716 1717	.38		IDGE REC	
18V 78L18 24V 78L24	.28	YELLOW SQUARE	1575	.23	S0239 socket single hole fixing PL258 double end female coupler	1718	.40		<b>WO SERIE</b> Plastic Enca	psulated
NEG - Order No. P 5V 79L05	Price Ea .55	RED	1562	.20	NC555 reducer for PL259 (small) NC556 reducer for PL259 (large)	1719 1720	.16	VRRM 50V	Order No. BR1/50	Price Ea
12V 79L12	.55	GREEN YELLOW	1569 1576	.23	M359 right angle coupler PL259 to S0239	1721	.80	100V	BR1/100	.21
15V 79L15 18V 79L18	.55 .55	TRIANGULAR		1150	M358 T Connector Female-Male-			200V 400V	BR1/200 BR1/400	.23
18V 79L18 24V 79L24	.55	RED GREEN	1563 1570	.20	Female NC563 Inline coupler PL259 × 2	1722 1723	.98	4000	DN17400	.23
1 AMP TO-220 Case POS + Order No. P	Price Ea	YELLOW	1577	.23	BNC PLUGS, SOCKETS	& ADAP	TORS			anne de marcido
5V MVR7805 12V MVR7812	.40	5mm RANGE RECTANGULAR RED	1564	.20	Description (50 ohms	Order No.	Price Ea	VRRM	Plastic Enca Order No.	Price Ea
15V MVR7815	.40 .40	GREEN	1571	.23	BNC15 50 ohm standard plug BNC1502 chassis mounting skt	1724 1725	.75 .75	50V	BR2/50	.35
18V MVR7818 24V MVR7824	.40	YELLOW CYLINDRICAL	1578	.23	BNC1503 chassis mounting skt			100V 200V	BR2/100 BR2/200	.38
NEG – Order No. P 5V MVR7905	Price Ea .50	RED	1565	.20 .23	single hole fixing BNC1520 BNC male to SO239 female	e 1727	.75 .85	400V	BR2/400	.46
12V MVR7912	.50 .50	GREEN YELLOW	1572 1579	.23	BNC1521 BNC female to PL259 male BNC line socket	1728 1732	.95 .95	800V	BR2/800	.65
18V MVR7918	.50	SQUARE RED	1566	.20	SWITCHCRAFT QD PLU	GS & SOC	KETS		2509 2	19881 00
ANTEX SOLDERING IRO	.50	GREEN	1573	.23	A3F Cord Plug (female)	Order No. 1734	Price Ea £1.50	6 AMP	Plastic Enci	Price Ea
AND ACCESSORIES		YELLOW TRIANGULAR	1580	.23	A3M Cord Plug (male) D3M Chassis Skt (male)	1735 1736	£1.30 £1.15	50V	BR6/50	.75
Soldering Irons Model Order No. P		RED	1567	.20	D3F Chassis Skt (female)	1737	£1.90	100V 200V	BR6/100 BR6/200	.80
XS 25 Watt 1931 C230 17 Watt 1972	£5.20 £5.30	GREEN YELLOW	1574 1581	.23	OUR GREAT NEW C Presented with a Professional Appr	ATALOGU	JE neal to All	400V	BR6/400	.95
C250 15 Watt 1948	£4.60	LIGHT EMITTING		.23	who require Quality Electronic Co	imponents, Si	emiconduc-			
SK1 Kit 15 Watt 1938	£5.46 £6.95	Miniature LED body dia .125"	Management of the state of the		tors and other Accessories ALL at r no wasted pages of useless informa	ation so often	included in		Isolated M	
REPLACEMENT BITS	&	TIL209 RED	Order No. 1501	Price Ea .09	Catalogues published nowadays. J description and individual features	ust solid fact	s i.e. price	50V	Order No. BR10/50	Price Ea
FOR MODEL SX & X25		TIL211 GREEN	1502	.12	able. But remember, BI-PAK's policy	y has always t	peen to sell	100V	BR10/100	1.50
Size Order No. P 1" (3mm) 1932	Price Ea £0.65	TIL213 YELLOW	1503	.12	quality components at competitive STILL DO.	e prices and	THAT WE	200V . 400V	BR10/200 BR10/400	1.60 1.90
3/16" (4.7mm) 1933 3/32" (2.3mm) 1934	£0.65 £0.65	Standard LED body dia. 2"	Order No	Dries Fo	We hold vast s	stocks "in sto	ck" for fast	. 1007	511107700	1.50
Element 1935	£2.10	FLV117 RED	Order No. 1504	.09	immediate del Catalogue are	available ex	stock. The	25 AB40	Isolated M	etal Casa
FOR MODEL C230 Size Order No. P	Price Ea	FLV310 GREEN FLV410 YELLOW	1505 1506	.12	Catalogue is de 24 hours "ansa	esigned for us	se with our	VRRM	Order No.	Price Ea
3/32" (2.3mm) 1944 k" (3mm) 1945	£0.65 £0.65		1300	.12	Visa/Access of accept over the	credit cards	which we	50V 100V	BR25/50 BR25/100	1.85 1.95
3/16" (4.7mm) 1946	£0.65	OTHER LED'S	Order No.	Price Ea	To receive v	our NEW 19	83 BI-PAK	200V	BR25/200	2.05
Element 1969	£0.65 £2.10	RL209 clear .125"		2000	Catalogue, se	end /5p PLUS	25p p&p	400V	BR25/400	2.90
FOR MODEL C250 3/32" (2.3mm) 1949	£0.65	illuminating RED FLV111 clear .2	1522	.12	BI-PAK COMPON	"BCS	BB"	0.04004	u nov	
5/32" (4mm) 1950	£0.65	illuminating RED	1523	.12	This collection of Components & 3	Semiconducto	irs for the h	obbyist is p	probably the	most value
3/16" (4.7mm) 1951 3/64" (1mm) 1970	£0.65 £0.65	CQX21 flashing LED RED CQX95 dual LED RED/GREEN	1524 1525	.45 .60	nacked colection over offered it o	onciete of Ro	cictore: carb	nn & mirous	tound of your	nue valuae
Element 1952	£1.80	CQY98 Infra Red LED .2/	1527	.30	preset, Switches, Fuses. Heatsinks	Wire, P.C.	Board, Plugs	Sockets e	tc. PLUS a s	selection of
FOR MODEL MLX Order as Model FOR MODEL SK1 Order as Model	CX230	OPTO ISOLATORS	Out of	Out of	Capacitors; All types sorts & sizes preset, Switches, Fuses. Heatsinks Semiconductors for everyday use Rectifiers, Tracs & Bridges as well In all we estimate the value of this	as a first cla	ss mix of Tra	insistors &	include: SCH IC's	s, Diddes,
For all ANTEX SOLDERING IRC	ND ONS	IL74 Single	Order No. 1515	Price Ea £0.55	In all we estimate the value of this	BCSBB - in	Box today for	catalogues	to be over i	BI-PAK
For all ANTEX SOLDERING IRO Order No. P 1939	Price Ea £1.60	ILD74 Double ILQ74 Quad	1516 1517	£1.16	So help yourself to a great surprise You can call us on 0920-3182/3442	and order it	with your	Barclaycard	or Access C	ard - 24hr
1333	L1.00	16474 4080	1317	£2.10	Answerphone Service NOW, Order	NO: V.P.85.				3



Send your orders to Dept. PW11 BI-PAK PO BOX 6, WARE, HERTS SHOP AT 3 BALDOCK ST., WARE, HERTS.
TERMS: CASH WITH ORDER. SAME DAY DESPATCH. ACCESS,



Use your credit card. King us on Ware 3182 NOW and get your order even faster. Goods normall sent 2nd Class Mail. Remember you must add VAT at 15% to you order.



ARMY AERIAL KITS comprising 10 × 3ft screw sections 1" dia. plus adaptor to take a 16ft whip aerial this gives a 46ft vertical with insulator at the base, supplied with ground spike, base insulator, 3 x sets of 4 guys with chain link insulators, ground pegs & spares, two 16ft whips 4 sections are supplied in 4ft steel transist tube, this also serves as a mast with adaptor supplied to take 16ft whip, the mast etc. are supplied in canvas carrying case in new condition £46. CAR AERIALS for use on 27/ 27.5mc/s these use a flex rubber aerial with a base loading coil approx. height 15", supplied with 11ft of RG58 50 ohm coax, PL259 plug, universal fixing, adjustment for s.w.r. also the base loading coil can be adapted to suit a wide range of VHF freqs, new good quality unit in makers packing £4.50, also Aerial & Base coil only new £1.50 also similar but VHF 30/200Mc/s 75 ohm Gutter Mt. £3.50, Side Mt. £3.50, Wing Mt. £4.50. H.F. TRANS UNIT part of Navy 619 equip tunes 1.5 to 16Mc/s in 3 bands VFO or Crystal, O/P 40 watts CW or AM as internal aerial tuning unit direct calibration regs ext power 300/600v in neat case size 13×14×14" supplied with circ & notes full spec on list £115, ARMY C.12 SET low pwr HF T/Rx tunes 1.6 to 10Mc/s in two bands AM & CW can be set up on two freg, uses 13 min valves plus two in intercom amp. pwr O/P 3/5wx these units req ext HT supplies valves wired for 12v, RF O/P 75 ohm regs ATU for whip or long wire, good cond. £75. R.F. TUNING ASS tunes 1.2 to 19.2Mc/s in 4 bands supplied with swt & 2 gang 350pf tune conds okay for Rx ATU, £7.50, F.M. TUNERHEAD 88 to 108Mc/s IF o/p 10.7Mc/s reqs 12v makes a good conv with s.w. Rx that tunes 10.7Mc/s new. £4.75. POWER UNIT 240v I/P provides 4 HT O/Ps of 220v DC at 75Ma each & 6.3v at 6 amps on 19" panel fitted fuses, swt. etc. £18. CONTROL PANELS ground control for IFF equip contains 8 Decade swts 5 digit, 2 Decade swts 3 digit, 12 misc illuminated push buttons (5v) 2 banks of 5 push butt, 3 & 4 digit displays 5v, approx 100 diodes etc in case 22×6×5". £25. ARMY 62 Set T/Rx 1.6 to 10Mc/s in two bands tunable Rx with VFO control for Tx as int ATU regs 12v DC only AM/CW lowpower, with handset, batt lead and book few only £65.

Above prices include carr/postage & VAT Allow 14 days for delivery good ex equip unless stated new, SAE with enquiry or 2 × 16p stamps for List. 32

# A. H. SUPPLIES

122 Handsworth Road, Sheffield S9 4AE. Phone 444278 (0742).

# QUARTZ CRYSTALS CRYSTALS FOR 2 METRES £1.96 FOR ONE CRYSTAL RX CRYSTALS STOCK CRYSTALS £1.74WHEN 2OR MORE PURCHASED CHANNELS IN STOCK 44 MHz SERIES RES 44 MHz SERIES RES 14/15 MHz 20 & 30 PF HC6 U 4 & 8 MHz 30PF HC25 U 12 MHz 30 & 40PF HC25 U 18 MHz 25 & 20PF 4 METRE CRYSTALS FOR 70.26 in HC6/U AT £2.25 each TX 8.78250 RX 29.7800 6.74666 1X 8,78250 HX 29,7800 6,78666 70CM CRYSTALS £5.00/pr or £2.50 each For Pye PF1 PF2 & PF70 series Wood & Douglas and FDX Multi U11 SUB (433.2) RB0 RB2 RB3 RB6 RB10 RB11 RB13 RB14 RB15. ALSO for multi U11, SU12, SU16, SU16 & SU20 CONVERTER CRYSTALS IN HC 18/U AT 12.85 each 72,000, 38,666, 70,000, 96,000, 101,500, 116,000 FREQUENCY STANDARDS £2.75 each IN HC13 100kHz TONEBURST, I.F. & MPU CRYSTALS IN HC18 £2.25 EACH 7, 168 MHz (for 1750 kHz Tone) 10,245 MHz (for 10,71,F 3,2768 4,000 5,06888 YAESU CRYSTALS for FT101's FT901, etc. £4.00 each Many available ex stock. (A list is available on request of A stamped addressed envelope with ALL enquines please

FUNDAMENTALS
FREQUENCY RANGE
6 10 30-Hz
30 10 80-Hz
80 10 159-Hz
160 10 999-Hz
15 10 15-MHz
15 10 2 5-MHz
2 5 10 4 00-Hz
4 10 21-MHz
2 10 25-MHz
2 10 25-MHz
3 10 25-MHz
5 10 30-MHz
5 otherwise requested fu OVERTONES
FREQUENCY RANGE
21 00 10 65 00MHz
60 00 10 110 0MHz
110 00 TO 125 0MHz 3rd OVT 5th OVT 5th OVT 5th, 7th & 9th OVT £ 7.00 £ 10.75 £ 5.00 £ 4.75 £ 4.55 £ 6.50 £ 8.50 DELIVERY

MADE TO ORDER CRYSTALS

resonant operation.

HOLDERS: PLEASE SPECIFY WHEN ORDERING = else HC25U supplied for XTLS above 3MHz
HC13U 6 200-Hz HC6U 5 HC33U 170-Hz-170MHz HC18 U 8 HC25U 2 250MHz.

DISCOUNTS: Price on application for 10+ units to same frequency-spec, or bulk purchases of mixed frequencies.

We supply xfals for use in U X, repeaters.

We supply stals for use in U.K. repeaters.

COMMERCIAL CRYSTALS: Available on fast delivery and at competitive prices. Please send for list statung interests.

EMERGENCY SERVICE: for XTALS 1 to 125MHz. Add the surcharge for each XTAL. Days refer to working days.

4 days + £12. 6 days + £7. 8 days + £8. 13 days + £3.

CRYSTAL SOCKETS HG66 HC25 £0.20 each. MINIMUM ORDER CHARGE £1.50.

TERMS: Cash with order post Inc. to U.K. & Ireland. Cheques & P.O.'s to QSL LTD.

QuartSLab MARKETING LTD

ALL PRICES ARE EX. VAT. PLEASE ADD 15%

P.O. Box 19 Kent DA8 1LH Telephone: 01-690 4889 24Hr Ansafone: Erith (03224) 30630 Telex: 8813271 GECOMS - G (Attention QUARTSLAB)

# BECOME A-RADIO AMATEUR Train now for the Radio Amateur Licence examination. No previous knowledge needed, only a few hours per week of home

study for 3 to 6 months. Post coupon now for details or tel. 0734 51515 (24 hr service)



British National Radio & Electronics School Reading, Berks. RG1 1BR

CACC	138	В	r	i	ti						F	la	ıċ	li	٥	8	c]	Û	l	×	rt	r	0	n	i	C	S	S	c	0	
Name																	٠												٠		
Address																															

BLOCK CAPS PLEASE



PW/11/846



#### SPECTRUM COMMUNICATIONS

SPEECH PROCESSOR, Amplifier, compressor, clipper and filter with level meter. Adjustable clip and output level, type SP100.

Kit inc. box £14.66, Built £20.65. NOISE SQUELCH, Noise activated pulse blanking system suitable for F.M. rigs, type NS1000.

TRANSMIT AMPLIFIER, 2 metre linear, 1-5W 1/P, 10-25W 0/P, unswitched, type TA2.

Kit £7.3.54, Built £19.54 TRANSMIT AMPLIFIER O/P, unswitched, type TA2.

RECEIVE PREAMPLIFIER, 2 metre, low noise, variable gain 0-20dB, Kit inc. box £11.78, Built £19.50.

Kit inc. box £11.78, Built £19.50.

RECEIVE PREAMPLIFIEN, 2 Index, Kit inc. box £11.78, Built £19.50. carrier switched, RP2S/1. Kit inc. box £11.78, Built £19.50. RECEIVE CONVERTERS, 2 metre, 4 metre or 6 metre, low noise <1.5dB, gain 26dB 10 metre IF, LO output, types RC2-10, RC4-10, Kit £14.30, Built £27.30. Kit £14.30, Built £27.30.

RCB-10.

TR-NOSMIT CONVERTER, 2 metre, 4 metre or 6 metre, 0.5W output, 0.1-1W 10 metre 1/P and low level LO 1/P, types TC10-2, TC10-4. Kit £15.00, Built £23.50.

Delivery within 7 days subject to availability Vat inc. prices, add 35p for P&P. Send SAE for product price list.



UNIT B6, MARABOUT INDUSTRIAL ESTATE, DORCHESTER, DORSET. TEL 0305 62250

J. BIRKETT LINCOLN. LN2 1 JD. Phone. 20767
MICROWAVE NPN TRANSISTOR FT 4GHz, 18 Volt, 50MW at 2GHz @ £1.95
MOTOROLA G.P. SWITCHING MOS F.E.T.S. 2N4351 @ 4 for 60p
U.H.F. RUBBER DUCK AERIALS around 450MHz @ 50p
20 ASSORTED TANTALUM CAPACITORS for 85p
30 SILVER MICA CAPACITORS for 50p
25 NATIONAL BSY 39 (BSX20) TRANSISTORS @ 60p
25 FERRANTI ZTX108 (BC108) TRANSISTORS @ 60p
25 FERRANTI ZTX108 (BC108) TRANSITORS @ 60p
36 TRANSMIT-RECEIVE VHF AERIAL SWITCHING PIN DIODES @ 60p
JACKSON SOLID DILECTRIC .0001U.F. Variable Capacitor @ £1.15
CERAMIC TRIMMERS 2.5 to 6PF, 3 to 10PF, 7 to 35PF, 10 to 40PF, 10 to 60PF all at 15p.each CERAMIC TRIMMERS 2.5 to 6PF, 3 to 10PF, 7 to 35PF, 10 to 40PF, 10 to 60PF all at 15p each 90 WATT PLASTIC NPN POWER TRANSISTORS BD207 @ 3 for £1.15 THUMBWHEEL SWITCHES 1 pole, 10 way @ 50p CERAMIC SWITCHES 2 pole, 4 way, 2 bank@ £1.2 pole, 5 way, 4 bank@ £1.50 WHF R.F. CHOKES 10H, 4,7UH, 10UH, 47UH all at 10p, 100MH @ 20p FERRITE BEDS FX 1115 @ 15p doz, 2 Hole type @ 10p each EDDYSTONE TRANSMITTING VARIABLE 30+30PF (60PF) @ £2.30 AIR SPACED VARIABLES 5PF @ 85p, 10+10+20PF @ £1.15, 125+125PF @ £1.40, 250+250PF @ £1.50 UHF POWER TRANSISTORS PT4577, 2 watt, 12 volt @ £1.95, BFR64, 4 watt, 12-24 volt @ £4, BLYS3 @ £7.50 HF.VHF POWER TRANSISTORS BLW60R @ £7.50, BLW77, 130 watt @ £12.60, BLW95, 150 watt @ £15.50, BLW31 @ £4.75, 587BLY @ £3, BLY83 @ £4.75, BLY85 @ £2.50 Please add 30p for post and packing, order over £3 post free. Goods normally by return. Please add 30p for post and packing, order over £3 post free. Goods normally by return.



# FREE CAREE **BOOKLE**

Train for success in Electronics Engineering, T.V. Servicing, Electrical Engineering—or running vour own business!

ICS have helped thousands of ambitious people to move up into higher paid, more secure jobs in the fields of electronics, T.V., electrical engineering-now it can be your turn. Whether you are a newcomer to the field or already working in these industries, ICS can provide you with the specialised training so essential to success.

#### Personal Tuition and 80 Years of Success

ELECTRONICS

The expert and personal guidance by fully gualified tutors, backed by the long ICS record of success, is the key to our outstanding performance in the technical field. You study at the time and pace that suits you best and in your own home.

You study the subjects you enjoy, receive a formal Diploma, and you're ready for that better job, better

# TICK THE FREE BOOKLET YOU WANT AND POST TODAY

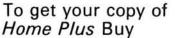
T.V. & AUDIO

A Diploma Course, recognised by the Institute of Engineers & Technicians as meeting all academic standards for application as an Associate.	A Diploma Course, training you in all aspects of installing, maintaining and repairing T.V. and Audio equipment, domestic and industrial.
ELECTRICAL ENGINEERING A further Diploma Course recognised by the Institute of Engineers & Technicians, also covering business aspects of electrical contracting.	RUNNING YOUR OWN BUSINESS If running your own electronics, T.V. servicing or electrical business appeals, then this Diploma Course trains you in the vital business knowledge and techniques you'll need.
Name	
ICS Dept N268 160 Stewarts Road, London SW8 4U.J.	01-622-9911 (all hours)

# \*\*\*\*EXTRA \*\*\* EXTRA \*\*\*\* IOUGE DUS

for all home lovers, keen gardeners and motoring enthusiasts.

There's an extra bonus for householders this month . . . Home Plus. The new 32 page colour quarterly supplement will be carried in your favourite practical magazines.



Practical Practi

FOR DIY&HOME IMPROVEMENT November issue.

Whatever your interest you'll get added value, with these bumper issues.



November issue.



The first *Home Plus* supplement features Preparing for Winter — hints and advice on keeping warm, a Guide to Stereos, How to cope with accidental fires and Home Security.

# EREQUENCY COUNTER

HIGH PERFORMANCE HIGH RELIABILITY LOW COST

**EX-STOCK** DELIVERY

The brand new Meteor series of 8-digit Frequency Counters offer the lowest cost professional performance available anywhere.

- Measuring typically 2Hz 1.2GHz
- Sensitivity < 50mV at 1GHz
- Setability 0.5ppm
- High Accuracy
- 3 Gate Times

- Low Pass Filter
- Battery or Mains
- Factory Calibrated
- 1-Year Guarantee
- 0.5" easy to read L.E.D. Display

#### PRICES (Inc. adaptor/charger, P & P and VAT)

(1GHz)

METEOR 100 METEOR 600

METEOR 1000

(100MHz) (600MHz)

£104.07 £133.97 £184.57

Illustrated colour brochure with technical specification

and prices available on request.



BLACK STAR LTD, 9A Crown Street, St.Ives, Huntingdon, Cambs, PE17 4EB, England. Tel: (0480) 62440 Telex: 32339

Designed and in Britain.

Black∗Star

YOUR NUMBER ONE CHOICE FOR ANTENNES TONNA (F9FT) 50MHz 5 element† 144MHz 1250MHz OR 1296MHz £34.30(a) 4 × 23 ele antennas – power 4 × 23 ele antennas – power splitter – stacking frame £140.00(a) Telescopic Portable Masts 4 × 1m £18.68(a) 3 × 2m £21.85(a) 4 × 2m £33.20(a) ANDREW HELIAX LDF4-50 COAXIAL CABLE £14.95(a) 4 element £140.00(a) 9 element fixed 9 element portable 9 element crossed† £17.71(a) £20.00(a) £32.43(a) 13 element portable†
NEW 17 element fixed
435MHz £31.05(a) £37.66(a) Attenuation per 100ft. 144MHz-0.8dB 435MHz-1.6dB. 1296MHz-2.9dB. £3.20 per metre (a). 'N' Type connectors for LDF4-50 male or female 19 element £20.70(a) 19 element crossed† 21 element 432MHz 21 element ATV £34.27(a) £29.67(a) £29.67(a) £10 35 E 10.35.
MICROWAVE MODULES – ROTATORS –
COAXIAL CABLES ETC.
POWER SPLITTERS AVAILABLE FOR 2 OR 4 144/435MHz Oscar Special 9 & 19 element? £34.27(a) ANTENNAS

†Denotes 50 $\Omega$  ONLY – all others 50 $\Omega$  OR 75 $\Omega$  impedance

PLEASE ADD CARRIAGE AS SHOWN (a) £4.00. (b) £1.80. ALL PRICES INCLUDE VAT AT 15% Terms: Cash with order, ACCESS - VISA - telephone your card number. FOR FULL SPECIFICATION OF OUR RANGE SEND 30p FOR CATALOGUE Callers welcome, but by telephone appointment only please. Goods by return.

RANDAM ELECTRONICS (P)
12 Conduit Road, Abingdon, Oxon 0X14 10B. Tel: (0235) 23080 (24 hours)

# ELECOM

**6 NEW ST, BARNSLEY** TEL 0226 5031

ICOM IC720A IC740 IC290 IC290H IC25E IC2E IC4E R70	YAESU/ SOKA FT102 FT101ZD FT480R FT290R FT707 FRG7700	MICROWAVE MODULES MML30LS MML50S MML100S MML100LS MM2001 MMC144/28 MMC144/28	ALSO L.A.R. MODULES J BEAM CUSHCRAFT REVCO DATONG SUN TONO
--	--	--	--

#### **RING US FOR PRICES**

BARCLAYCARD/ACCESS/HP FACILITIES

# C. M. HOWES COMMUNICATIONS

139 Highview, Vigo Village Meopham, Kent DA13 0UT Fairseat (0732) 823129



DAVE G4KQH Technical Manager

Add more punch to your signal with the AP3 Automatic Speech Processor, as featured in September's Ham Radio Today, Kit £14.80, assembled PCB £19.80.

XM1 CRYSTAL CALIBRATOR - meet those licence requirements at reasonable cost, O/Ps: 1MHz, 100KHz, 25KHz & 10KHz, usable up to 70cm. Features include on-board voltage regulator (I/P 8 to 24V DC), and a pulsed ident facility to identify markers on crowded bands. Kit £15.60, assembled PCB £19.60.

DcRx DIRECT CONVERSION COMMUNICATIONS RECEIVER, single band versions for 20, 30 or 80 meters, modes: SSB and CW. We have sold many of these to both beginners and owners of expensive Japannese rigs. They really are amazing! Kit £13.95, assembled £18.45.

NEW! ST2 CW PRACTICE OSCILLATOR or SIDE-TONE for your TX. This is not a nasty sounding 555 design! This unit gives a good sounding note and will work from your key or the output of your TX by RF sensing. Kit £6.20, assembled PCB £8.90.

All the above are PCB modules and include all board mounted components, drilled and screened fibre-glass PCB, and full, detailed,

We can supply cases etc. if you require - POA. Please add 60p P&P to your total order value. SAE for more details on any item. If goods in stock delivery within 7 days.

We also do QSL CARDS, prices from £6.70 for 200 inc. post. Send an SAE for samples and more information.

# Accurate Digital Multimeters at Exceptional Prices

#### SPECIFICATION MODELS 6010 & 7030

- 10 amp AC/DC Battery: Single 9V drycell. Life: 200 hrs. Dimensions: 170 × 89 × 38mm. Weight: 400g inc. battery. Mode Select: Push Button.

- Weight: 400g inc. battery.

  Mode Select: Push Button.

  AC DC Current: 200µA to 10A

  AC Voltage: 200mV to 756W

  DC Voltage: 200mV to 1000V

  Push Button 200m to 200m

  Input Imped Impedance: 10AA

  Display: 91 Digit 12 mm LCD

  Offod Protection: All ranges

  To RANGES, EACH WATH FULL OVERLOAD

  PROTECTION

# 6010 5% Accuracy £29.95 7030 Ma NEW HM102 BZ Z £13.00 MMM

**NEW ANALOGUE** HM 102 BZ SPECIFICATION

With continuity buzzer and battery scale

\* DC Voltage: 0-25, 1, 2.5, 10, 25, 100, 250, 1000 volts 20,000 ohms/volt.

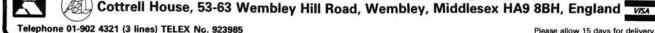
\* AC Voltage: 0-10, 25, 100, 250, 1000 volts, 10,000 ohms/volt.

Decibels: -20 to +22dB

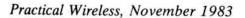
DC Current: 0-50, 500 µA, 0-5, 50, 500 mA

Ohmmeter: 0-6 Megohms in 4 ranges. 30 ohms Centre Scale.
Power Supply: One 1.5 V size 'A' battery (incl)

Size & Weight: 135 × 91 × 39mm, 280gr. *a*rmon electronics Ltd



Please allow 15 days for delivery.



# SMALL ADS

The prepaid rate for classified advertisements is 34 pence per word (minimum 12 words), box number 60p extra. Semi-display setting £11.20 per single column centimetre (minimum 2.5 cms). All cheques, postal orders etc., to be made payable to Practical Wireless and crossed "Lloyds Bank Ltd". Treasury notes should always be sent registered post. Advertisements, together with remittance should be sent to the Classified Advertisement Dept., Practical Wireless, Room 2612, IPC Magazines Limited, King's Reach Tower, Stamford St., London, SE1 9LS. (Telephone 01-261

# NOTICE TO READERS

Whilst prices of goods shown in advertisements are correct at the time of closing for press, readers are advised to check with the advertiser both prices and availability of goods before ordering from non-current issues of the magazine.

# SELLING OR BUYING

A Classified Advertisement could solve your problem at very little cost.

> Ring Laraine on 01-261 5785

#### Personal

PENFRIENDS, all ages, U.K./Worldwide. SAE, (PW), 33 Elcombe, Uley, Dursley, Glos.

## Receivers and Components

TELEVISION VALVES Ecc82-EF85/183/184-DY86/802-PCF80/802-PCL82/84/85/86, PC86/88/92/97-PY88/800-PL36/504, All 35p Each, P&P 50p, ELECTRONIC MAILORDER, Ramsbottom, Lancashire, BL0 9AG.

YAESU FRG7 RECEIVER, little used £125. Tel. 040-381-

MICRO-TRANSMITTERS VHF/FM, complete kit, and microphone £5.00. Assembled £10.00. Electro-Kit (Mr T. Owens), 62 Candlish Street, Westoe, South Shields. NF33 31P

BOURNEMOUTH/BOSCOMBE. Electronic components specialists for 33 years. FORRESTERS (National Radio Supplies) late Holdenhurst Rd. now at 36, Ashley Rd., Boscombe. Tel. 302204. Closed Weds.

MOST TYPES OF L.O.P.T. SUPPLIED. Colour £8.00, Mono £7.00, inc. P&P. Rewind service available. PAP-WORTH TRANSFORMERS, 80 Merton High Street, London SW19, 01-540 3955.

VHF CONVERTER, 45-220MHz (Varicap) 28-30MHz tunable if O/P. £8.50. Satellite TV receiving equipment available at reasonable prices. SAE data, lists. H. COCKS, Cripps Corner, Robertsbridge, Sussex. Tel: 058083 317.

# RTTY - COMPUTER INTERFACE

Interface your receiver to the serial I/O port of your

PL1 - PLL RTTY Terminal unit 170Hz Shift - transmit and receive. Also handles ASCII, TTL in/out. Kit £13.50 Built £17.50

FP1 - Two channel active filter & PSU for PL1.
Requires 15/0/15v AC.
Kit £7.25
Built £10.75

Kit £7.25 Built £10.75 Suitable transformer for above £2.65 + 25p extra Postage.
RTTY program for the DRAGON 32. Split screen

Type ahead etc. Cassette £12.00. ROM Cartridge £21.00

Special package price for DRAGON RTTY — Please enquire. Please add 50p p&p to all U.K. orders or £1,50 overseas. For further details large S.A.S.E. please to:

PNP COMMUNICATIONS

62 Lawes Avenue, Newhaven, East Sussex, BN9 9SB. P. Simmons G3XUS. Tel. (0273) 514465.

CRYSTALS Brand new high-precision. You benefit from very large stocks held for industrial supplies. All normal freg standards, baud rates. MPU, and all magazine projects inc: HC33/U: 1-0, £3-75, 2-5625 MHz, £3-50, HC18/U; 4-0, 5-0, 6-0, 7-0, 8-0, 9-0, 10-0, 10-7, 12-0, 15-0, 16-0, 18-0, 20-0, 38-6667 MHz, £3-35, Selected fregs stocked in Gilder, Marien and 27 MHz bands. Any freg made to order in 8 weeks from £4.50, 2-3 week service available. CB Beat "Bleed-Over" with our special 10.695 MHz, 7 kHz BW, HC 18/U Filters £4.00 each. Quantity discounts. Many crystals stocked for £6 conversions.

P. R. GOLLEDGE ELECTRONICS G3EDW, Merriott, Somerset, TA16 5NS. Tel: 0460 73718

NOW OPEN IN NEWCASTLE

For the best in Electronic Components, Test Equipment and Accessories. MARLBOROUGH

ELECTRONIC COMPONENTS
15 Waterloo Street, Newcastle NE1 4DE
Tel. 618377 Open 9am-6pm Mon-Sat - Easy Parking

Stockists of:
Transistors, Resistors, Capacitors, I.C. Diodes, Electronic Books, Etc.

RADIO CANADA, Peking, Australia, Voice of America. A Vega 206 (6×SW/MW/LW) pulls these and dozens more. £23.45. Year's guarantee. Return despatch. CORRIGAN RADIOWATCH, Building 109, Prestwick Airport, KA9

#### BRAND NEW COMPONENTS **BY RETURN**

HIGH STABILITY MINIATURE FILM RESISTORS 5% | W E24 Series 0.51R-10M0. | Except 7M5|—1p. |
0.125W E12 Series 10R to 1M8—2p. 0.5W E12 Series 10R to 10M0—1p. 1.0W E12 Series 10R to 10M0—5p. |
W Metal Film E12 Series 10R to 1M0 5%—2p. 1%—3p.

IW Metal Film E12 Series 10R to 1M0 5%—2p. 1%—3p. CAPACITORS.
SUBMINIATURE Ceramic E12 100V 2% 1.8pf. to 47pf.—3p. 2% 55pf. to 330pf.—4p. 10% 390pf. to 470pf.—4p. Plate Ceramic 50V Mkg. Vertical Mounting. E12 22pf. to 1000pf. & E6 1K5pf. to 47Kpf.—2p. Miniature Polyester 250V Wkg. Vertical Mounting. 01. 015. 022, 033, 047 & 068 mfds.—4p. 0.1—5p. 0.15 & 0.22—6p. 0.33 & 0.47—8p. 0.68—11p. 1.0—15p. 1.5—20p. 22—22p.

470/25 470/40 1000/15 1000/25

TANTALUM BEAD SUBMINIATURE ELECTROLYTICS.

0.1. 0.22, 0.47, 1.0, 2.2 @ 35V & 4.7 @ 6.3V-14p,

4.7/16V & 25V-15p, 10/16 & 22/6-20p, 10/25-29p,

10/35V, 22/16V, 47/6.3V, 68/3V & 10/3V-30p,

15/25, 22/25, 47/10-35p, 47/16-80p, 220/16-£1.20.

Polystyrene 63V Wkg. E12 Series Long Axial Wires.

10 pf. to 820 pf-3p, 1000 pf. to 10,000 pf.-4p.

TRANSISTORS.
BC107/8/9 12p
BC147/8/9 10p
BC157/8/9 10p
BC547C/8C/9C 7p
BC557C/8C/9C 7p BC182L BC184L BC212L BCY70 BF195 BF197 BFY50/51/52 BFX88 2N2926 2N3055

8 Pin D.I.L. i.c's 741 Op/amp.—18p. 555 Timer-Holders 8 Pin—9p. 14 Pin—12p. 16 Pin—14p. 18 Pin-24 Pin—22p. 28 Pin—25p. 40 Pin—30p.

24 Pin—22p. 28 Pin—25p. 30 DIODES (p.i.v./amps). 75/25mA 1N4108 2p 100/1A 1N4002 4p 800/1A 1N4006 6p 1000/1A 1N4007 7p 1250/1A S1M1 AAY32

ZENER DIODES.

E24 Series 3V3 to 33V 400mW-8p. 1W-14p.

LE.D.'s 3 mm. & 5 mm. Red-10p. Green. Yellow-14p.

Grommets for 3 mm.—1\(\frac{1}{2}\)p. Holders for 5 mm.—2p. FUSES. 20mm. Glass. 100mA to 5A, Q.B.-5p. A/S-8p. VOLTAGE REGULATORS +.5V, 8V, 12V, 15V 100mA.—35p. 5V, 8V, 12V, 15V, 18V & 24V, 1A—55p.

PRESET POTENTIOMETERS. 50mW & JW 100R to 1M0-7p.

PAIRS BATTERY SNAPS PP3-6p. PP9-12p.

#### THE C.R. SUPPLY CO.

127, Chesterfield Road, Sheffield S8 ORN. V.A.T. Inclusive Prices, Postage 15p (FREE over £5.00)

# **ELECTRONIC BARGAIN** SUPPLIES

MINIATURE TRANSISTORISED BFO UNIT. Enables you to receive C.W. and S.S.B. transmission. Full ansistorised (tunable). Very compact. Fits anywhere. Single hole Fixing. Brand new with fitting instructions. **£6.95**. PP 50p. **LIGHTWEIGHT HEADSETS** (Govt. release). Brand new 600 ohms impedance. A bargain at £3.50, PP £1.50, 2 pairs for

#### THE GOVERNMENT SURPLUS WIRELESS EQUIPMENT HANDBOOK

Gives detailed information and circuit diagrams for British an American Government Surplus Receivers, Transmitters and Test Equipment etc. Also suggested modification details and improvements for surplus equipment. Incorporated is a Sur-plus/Commercial cross referenced valve and transistors quide The standard reference work in this field. Only £7.50 p.o. £1.50. No VAT on books.

HALF-PRICE TRANSFORMER SALE. TYPE 1. Midget clamper type. Input 200/250v. 50 c/s. Output 250-0-250V. 60ma. 6.3v at 2 amps. Price £2.50. P&P £1.50. 2 for £7.00 post free. TYPE 2. Upright mounting, fully shrouded. 425-0-425v. 200ma. 6.3v. at 4a. C.T. plus 6.3v at 4a. Plus 5v at 3a. Should be £25.00 each. OUR PRICE £7.50. P&P £2.50. Ideal for valve implifiers incl. RSC and Linear. TYPE 3. 450-0-450v. 200ma 6.3v at 4a. C.T. 5v at 3a. Should be £25.00. OUR PRICE £8.00. P&P £2.50. Ideal for group valve amplifiers and also for transmitters. ALL ABOVE TRANSFORMERS HAVE MAINS IN-PUT, ARE BRAND NEW AND FULLY GUARANTEED. Trade

GENUINE AFY TANK HEADSETS AND MIKE £3.50 per pair p.p. £1.50. 2 pairs £7.50 post free. All headphones fitted with x-ministry plug. Standard jack plugs available 25p each. 2 for 40p. Headphone extension sockets available at 25p each. 2 for 40p. Impedance 600 ohms. All headphones in good condition. SCOOP PURCHASE. PYE POCKET PHONE RECEIVERS. Type PF1 normal freq. 450mHz. Supplied in used condition less battery. £4.50 each. Carr. £1. 2 for £9 post free. 4 for £16 pos

PYE POCKET PHONE PFI DATA AND INSTRUCTIONS. Contains circuits, layouts, operating and modification details for amateur use etc. £1.50 post free. CAPACITOR BARGAIN PACKS. Bulk purchase enables us to

offer a pack containing 500 new standard polyester capacitors. 0.01 (MFD-0.47MFD), 100 to 600v working. PRICE £8 per 500 lot. PP. £1. 1000 lot £16.50 post free. Trade enquiries invited. RIDICULOUS RESISTOR SALE. Brand new 1 watt carbon film resistors, 5% tolerance. High quality resistors made to exacting specifications. E12 range. 1RO to 10M. In lots of 1000 (25 per value). ONLY £8, per 1000. Post free. Lots of 5000 for £35. STEEL SOUND TO LIGHT UNIT CASE. Drilled for controls etc Smart appearance with blue hammer finish. 178mm × 158mm × 62mm. Useful for housing many other projects. Price £2.25. P&P 75p. MINIATURE MAINS TRANSFORMER. Mains input. Output

6-0-6V. 250MA. 90p. P&P 35p. 2 for £2. Post free. 10 for £8.75. Post free.

FERRITE RODS. 4" long. 5/16ths diameter. Packs of £1.35. P.P. 50p. 10 packs (100 rods) £10. Carr. £2.50.

BULK BARGAIN TRANSISTOR RADIO/CASSETTE SERVICE PACK. Contains at least £25 worth of new transistor radio and cassette spares. Loads of those hard to obtain components and spares including hardware. Ideal for the radio service enginee ONLY £6.50. P.P. £1.50. Double Pack £12.75 carr. free.

GENLIINE EX-GOVT COLLAPSIBLE AERIALS. A fully adjustab highly efficient whip aerial in 5 sections. Length 11 metres Closed 300 mm. Copper plated sections. As used on Ex Gov. Manpacks. Brand new in makers boxes. £2.50 each, p.p. 75p. 2 for £5 post free. Aerial bases for same, £2.75, P&P £1.25.

HAVE YOU SEEN THE GREEN CAT? 1000's of new components, radio, electronic, audio at unbelievably low prices Send 60p for catalogue.

GOVT SURPLUS LIST 60p.

VALVE LIST. Valves from 1925 to 1980. Many obsolete types.

Modern TV, radio and transmitting valves. Send 60p. Or £1 Refundable on purchase) for all three.

WE SELL VALVES OF ALL TYPES. Please send SAE for you

Try a JUMBO PACK. Contains transistors, resistors, caps oots, switches, radio and electronic devices. OVER £50 WORTH FOR £11.00. Carriage and packing £2.50.

> Please add 15% VAT to all orders including carriage and PP.

# Myers Electronic Devices

Dept. PW7, 12/14 Harper Street, Leeds LS2 7EA, Tel: (0532) 452045. Retail premises at above address (opposite Corals) 9 to 5 Mon to Sat. Sunday 10 to 1 by appointment. GOVT. SURPLUS ITEMS ALWAYS IN STOCK.

#### Veteran and Vintage

OVER 200 RADIO'S 1920s-1950s. SAE for list. Valve Radio's etc. repaired - restored. RADIO VINTAGE, 250 Seabrook Road, Seabrook, Hythe, Kent CT21 5RQ. Phone (0303) 30693 anytime.

VINTAGE VALVE WIRELESS RECEIVERS plus repairs, service information, spares, valves. S.a.e. information MR M. SMALL, 8 Cherrytree Road, Chinnor, Oxfordshire, OX9 40Y.

#### Aerials

50M (165ft) AERIAL WIRE. Strong PVC covered copper -£4.40 inc. Post. W. H. WESTLAKE, Clawton, Holsworthy,

AERIAL WIRE. Hard drawn Copper 140ft 14swg £6.90, 50 metres 16swg £5.90 including postage, S.M. TATHAM, 1 Orchard Way, Fontwell, Arundel, W. Sussex.

COPPER AERIAL WIRE 14swg hard drawn 70' £5.50, 140' £8.90 inc. VAT. Postage £1.75. T.M.P. ELECTRONIC SUPPLIES, Unit 27, Pinfold Workshops, Pinfold Lane, Buckley, Clwyd, North Wales.

# G2DYM AERIALS KILL THAT INTERFERENCE ANTI-TVI ANTI-QRN

Data sheets, Large 23p SAE. Aerial Guide **75p**.

Callers By Appointment Tel. 03986-215 G2DYM, Uplowman, Tiverton, Devon.

TV-DX
FM-DX and all domestic reception requirements – Fringe or 'Local'. Aerials, Amplifiers, Boosters, Filters, Hardware – and the knowledge. Our 1983 Catalogue costs 54p. SAE all enquiries please.

all enquiries please, ROGER BUNNEY'S TVDX BOOK (2ND EDITION) £2.40 Labgear CM7065 high gain (26dB) low noise (less than 2dB) 40-860MHz Masthead Amplifier £16.95, inc. post & packing.

IB) 40-860MHz Mastneau Ampinier Florida inc. post & packing. SOUTH WEST AERIAL SYSTEMS (PW) 11 Kent Road, Parkstone, Poole, Dorset. Tel: 0202 738232.

# AERIAL BOOSTERS Next to the set fitting

Next to the set fitting

B45H/G-UHF TV, gain about 20dbs, Tunable over the complete

UHF TV band. PRICE £8.70.

BII-VHF/FM RADID, gain about 14dbs, when on the off
position connects the eariel direct to the radio. £7.70.

All Boosters we make work off a PP3/0056/6F22 type battery
or 8v to 18v DC. P&P 309 PER ORDER.

ELECTRONIC MAILORDER LTD, 62 Bridge St, Ramsbottom,
Lanca BLO 9AG. Tel (070682) 3036

Access/Visa Cards Welcome

SAE Leaflets

#### Software

MORSE CODE TUTOR. For 16K Spectrum £4.50 inc. post. W. CARTWRIGHT, 51 Oak Road, Oldbury, Warley, West Midlands B68 0BH

#### RTTY - SPECTRUM - C.W.

A COMPLETE receive package including program + boxed terminal unit & interface. Example price £40 inc. p&p. Just plug in and switch on to receive RTTY at 45, 50, 56 & 75 baud & MORSE at 5 to 100 w.p.m. on your SPECTRUM. RTTY Rx & transceive packages also for all GENIES & TRS80 L2, plus QRA & SATELLITE programs.

Send for details of Radio Amateur progs. RADSOFT, 8 Leighton Road, Sunderland.

#### **Books and Publications**

AIRCRAFT COMMUNICATIONS HANDBOOK (UK) EUROPE) including spot MF, HF, VHF, UHF, Frequencies, Military & Civil Airports, Air Traffic Control Centres, Long Range Stations, Meteorological Broadcasts, Broadcast Times, Navigation Beacons, Co-Ordinates, Callsigns, Maps, etc. £7.50, P/P £1, PLH ELECTRONICS, 70 Vallis Road, Frome, Somerset, BA11 3EJ.

DIAL-SEARCH 1984. Much enlarged, our November. Details here next month. - Wilcox, 9 Thurrock Close, Eastbourne BN20 9NF.

WORLD RADIO TV HANDBOOK 1983, delivery expected late February. Introductory price includes first class letter post upon publication. Send £12.10 or Access/Visa number to: POINTSEA, 25 Westgate, North Berwick, East Lothian.

#### Wanted

ELECTRONIC COMPONENTS PURCHASED. All types considered - Must be new. Send detailed list - Offer by return - WALTONS, 55A Worcester Street, Wolverhampton.

# Educational

COURSE FOR CITY & GUILDS, Radio Amateurs Examination. Pass this important examination and obtain your licence, with an RRC Home Study Course. For details of this and other courses (GCE, Career and professional examinations, etc.,) write or phone: THE RAPID RESULTS COL-LEGE, Dept JX7, Tuition House, London, SW19 4DS, Tel. 01-947 7272 (9am-5pm) or use our 24hr Recordacall Ser-

#### Courses

CONQUER THE CHIP . . . Master modern electronics the PRACTICAL way by SEEING and DOING in your own home. Write for your free colour brochure now to BRITISH NATIONAL RADIO & ELECTRONICS SCHOOL, Dept. C1, Reading, Berks RG1 1BR.

NEW!! Scientifically prepared courses to get you through the R.A.E. examinations. 01-346 8597 for free booklets.

#### IMPORTANT NOTICE

Institute of Electronic Learning Systems (International) IELS Bradford. Announce a new concept of effective study for the RAE in your own home wherever in the world that

may be.
Our correspondence course on CASSETTE to begin
January 1984.

Please send £1.50 (£1.75 outside UK) for further details and trial cassette to:

THE PRINCIPAL, IELS (Bradford), 18 Fagley Terrace, Bradford BD2 3LU, West Yorkshire, England. Tel. (0274) 63211. Cheques/POs/International Money Orders to:

IELS BRADFORD

#### For Sale

AMATEUR EQUIPMENT bought and sold. Cash waiting. Contact: G3RCQ, Hornchurch 55733 evenings

AR88, HRO, TCS Receivers complete, for sale, Tel: Chelms-

CREED 75 TELEPRINTER (cased) with Modem. V.G.C. £25. Buyer collects. 0789-69571.

SONY SHORTWAVE RADIO FM/AM. P.L.L. synthesized receiver, ICF-2001 150-29.999 S.W. Hardly used. Enquiries to 0702 584190.

EDDYSTONE 888 five band receiver with circuit and manual, £50. Wood, Deganwy 82829.

CORNWALL AMATEUR G3EKX. Receivers, Transceivers, Scanners, bought/sold. Good stock. Truro 862575.

CALL SIGN BADGES professionally engraved, by return of post. £1.50 cash with order. (State name and callsign). AYLMER-KELLY (P), 2 Pickwick Road, Corsham, Wilts. SN12 9BJ.

OLD QST BACK NUMBERS, nearly complete 1938-1950 (three issues missing). Also others, offers? Quatt 780268.

ADVERTISING USED EQUIPMENT is fast and easy with List-A-Rig. Send £1 for every 40 words or less for immediate

	the advertiseme	ent below in the next	t available issue of Practical Wi	eless for	
insertions I e	nclose Cheque/F	P.O. for £	 loyds Bank Ltd. and made paya		
,			oyaa barik Eta, aha made paya	ble to Fractical Wileless).	
				- 1	
AME				Send to: Classified Advertisement De	pt.,
DDRESS				PRACTICAL WIRELESS Classified Advertisement Dept., Ri King's Reach Tower, Stamford Str	m 261 reet
				London SE1 9LS Telephone 01 Rate	1-261
				34p per word, minimum 12 words.	

#### 76 CHURCH ST., LARKHALL, LANARKS ML9 1HE TIS UNIQUE COLLECTION OF SERVICE SHEETS & MANUALS

Manuals from early '30s to latest issues. Copies of out-of-print manuals obtainable nowhere else. We even produce our own service sheets and manuals as well as stocking all other published service sheets. £5,000 video manuals alone in stock. G8, A823, early Autovox or Tyne @ £7.50 each (CTVs).

Complete full size sets any published s/sheet £2 + l.s.a.e. except CTVs and Music Centres from £3 + l.s.a.e.

Sole stockists of all TV and VCR Repair Manuals. Complete inexpensive diagram collections TVs, VCRs, etc. Repair data and circuits almost any named TV or VCR

Large s.a.e. brings full details our unique technical publications, plus any requested quotations, plus free 50p magazine.

FOR FAST QUOTES - PHONE 0698 883334

BELL'S TELEVISION SERVICES for service sheets on Radio, TV, etc., £1.25 plus SAE. Service Manuals on Colour TV and Video Recorders, prices on request. SAE with enquiries to B.T.S., 190 Kings Road, Harrogate, N. Yorkshire. Tel. (0423) 55885.

30,000 SERVICE SHEETS IN STOCK
COLOUR MANUALS ALSO AVAILABLE
TV Monos, Radios. £3.00. Tuners £3.00. Tape Recorders,
Record Players £3.00. Transistors £3.00. Car Radio £3.00 +
SAE. Stereograms & Music Centres £3.00. Radiograms £3.00 talso Colour Available. State it circuit will do if sheets are not in
stock. Circuits £3.00 colour. All TV Sheets are full length 24 ×
12 not in Bits & Pieces. All other Data full length. All sheets
£3.00 except colour. SAE please. Old Valve Radios £3.00 + SAE

C. CARANNA, 71 Beaufort Park, London NW11 6BX. (Mail Order).

#### Miscellaneous

#### MORSE CODE PREPARATION

RECEIVING

Cassette A: 1-12 wpm for amateur radio examination. Cassette B: 12-25 wpm for professional examination prepara-tion. Each cassette is type C90. Price each cassette (including booklets) £4.75.

Morse key with separate battery (PP3) – driven solid-state oscillator and sound transducer produces clear tone for sending practice; optional light (solid state) signal included. Price of key with electronic unit £9.75.

Price includes postage etc. Europe only

MH ELECTRONICS (Dept PW)
12 Longshore Way, Milton,
Portsmouth P04 8LS.

QSL CARDS, printed to your own design on white or coloured gloss card. Send for samples. The Nutley Press, 21 Holmethorpe Avenue, Redhill, Surrey RH1 2NB.

AVIATION FREQUENCY LISTS (Europe) 384 pages £5.75 per copy. AOS (PW), West London Building, White Waltham Aerodrome, Maidenhead, St.6 3MJ, Tel. (0628 82) 5362

BURGLAR ALARM EQUIPMENT. Ring Bradford (0274) 308920 for our catalogue or call at our large showrooms opposite Odsal Stadium.

WAVEGUIDE, FLANGES & DISHES. All standard sizes & alloys (new material only) from stock. Special sizes to order. Call EARTH STATIONS. 01-228 7876. 22 Howie Street,

#### PRACTICAL WIRELESS PCB's 1.5mm G.F. June 83 PW7. WR165 £1.90, RTTY with ZX81 WR167 July 83 PW7. WR168 £1.72, WR166 £3.33 £3.98 WR169 £1.97 Marchwood WR161 Digital calibrator WR173 £2.06 Postage for the UK Add 35p postage and packing to complete order. Europe 70p. SEND SAE FOR LIST. Cash with order please

PROTO DESIGN 14 Downham Road, Ramedon Heath, Billericay, Essex CM11 1PU. Tel. 0288-710722

SUPERB INSTRUMENT CASES by Bazelli, manufactured from PVC. Faced steel. Vast range. Competitive prices start at a low £1.50. Punching facilities at very competitive prices. Suppliers only to Industry and the Trade. BAZELLI, (Dept. No. 25), St. Wilfrid's Foundary Lane, Halton, Lancaster LA2 6LT.

#### THE SCIENTIFIC WIRE COMPANY 811 Forest Road, London E17. Telephone 01-531 1568 **ENAMELLED COPPER WIRE**

SWG	1 lb	8 oz	4 oz	2 oz
8 to 34	3.63	2.09	1.10	0.88
35 to 39	3.82	2.31	1.27	0.93
40 to 43	6.00	3.20	2.25	1.61
44 to 47	8.67	5.80	3.49	2.75
48	15.96	9.58	6.38	3.69
S	ILVER PL	ATED CO	PPER WIR	
14 to 30	9.09	5.20	2.93	1.97
	TINNE	D COPPE	R WIRE	100000
14 to 30	3.97	2.41	1.39	0.94
Fluxcore		112000	1100000	(2000)
Solder	5.90	3.25	1.82	0.94
Prices in	clude P&P	VAT. Order	s under £2	add 20p.

SAE for list of copper and resistance wire.

Dealer enquiries welcome.

# D FREE CATALOGUE!

OUR GREAT NEW ILLUSTRATED CATALOGUE IS PACKED WITH INFORMATION ON SUPERB QUALITY, PROFESSIONAL BURGLAR ALARM EQUIPMENT



# AT UNBEATABLE PRICES!

SEND SAE OR PHONE **NOW** FOR YOUR COPY



A.D. ELECTRONICS 217 WARBECK MOOR AINTREE LIVERPOOL L9 0HU/051-523 8440

When replying to Classi-fied Advertisements please ensure:

- (A) That That you have clearly stated your requirements.
- (B) That you have en-closed the right remittance.
- (C) That your name and address in written in block capitals, and
- (D) That your letter is correctly addressed to the advertiser.

This will assist advertisers in processing and des-patching orders with the minimum of delay.



£7.50 post 50p MINI-MULTI TESTER Deluxe pocket size precision moving of Deluxe pocket size precision moving coli instrument. Impedence + Capacity 4000 o.p.v. Battery included. 11 instant ranges measure: DC volts 5, 25, 250, 500, AC volts 10, 50, 500, 1000. DC amps 0-250µa; 0-250ma. Resistance 0 to 800K ohms.

0-250ma. Resistance u to ocon omino De-Luxe Range Doubler Meter, 50,000 c.p.v. 7 × 5 × 2in. Resistance 0/20 meg in 5 ranges. Current 50µA to 10A Volts 0.25/1000v DC, 10v/1000v AC £19.50 post £1

**NEW PANEL METERS £4.50** cia  $21 \times 2 \times 11$ in. ereo VU  $31 \times 11 \times 1$ in. Post 50p.

Disco 100



8/16

8/16

£35,00

#### **BAKER LOUDSPEAKERS** Post £2 each Make Baker Hi-Fi Baker Hi-Fi Baker P.A. Baker Hi-Fi Model Major Superb Ohms 4/8/16 8/16 £26.00 £16.00 Group 45 Auditorium 4/8/16 45 45 12in 8/16 £24.00 60 75 100 100 £37.00 £20.00 £26.00 £26.00 Baker Hi-Fi Auditorium 15in 8/16 Baker P.A. Baker P.A. Baker P.A. Baker P.A. Baker P.A. 12in 12in 12in 4/8/16 8/16 8/16 DG75 Group 100 Disco 100 Group 100

15in Baker Disco, 150 Watts, twin turntables, twin speakers £300 carr. £30 nes. Slide Cont Headphones Micropho BATTERY ELIMINATOR 240v MAINS to 9 VOLT DC 

15in

100

100

R.C.S. LOUDSPEAKER BARGAINS

A.C.S. LOUDSPEAREH BARGAINS
4 ohm, Sin, 7×4in, £2.50; 8×5in, 6in, 623; 8in, £4.50; 10in, £5;
12in, £6. 8 ohm, 2in, 2in, £2.00; 3in, 5in, 5×3in, 7×4in, £2.50,
6iin, 8×5in, £2; 8in, £4.50; 10in, £5; 15 ohm, 3in, 5×3in, 6×4in,
7×4in, 5in, £2.50; 6j, 8×5in, £3.8in, £4.50
25 ohm, 3in, 5×3in, 7×4in, £2.50; 120 ohm, 3jin dia £1.50.
Many other Special Speakers in stock

LOW VOLTAGE ELECTROLYTICS

1. 2. 4. 5. 8. 16, 25, 30, 50, 100, 200ml 15V 10p.
500mf 12V, 15p; 25V 30p; 50V 40p; 1000mf 12V, 20p;
52V, 35p; 50V, 50p; 100V £1.20; 1200mf 76V, 80p.
2000mf 63V 25p; 25V, 42p; 40V, 60p; 2000mf 76V, 80p.
2200mf 63V, 25p; 25V, 42p; 40V, 60p; 2000mf 50V, 65p.
3200mf 63V, £1.50; 1500mf 100V, £1.20.
4700mf 30V, 85p; 40V £1.20; 63V £1.80

HIGH VOLTAGE ELECTROLYTICS

8/450V	45p	8+8/500V	£1.00	50+50/300V	50p
16/350V	45p	8+16/450V	75p	32+32+32/325V	50p
32/350V	75p	16+16/450V	85p	100 + 100/275V	50p
50/350V	80p	32+32/350V	85p	150 + 200/275V	50p
50/450V	95p	32+32/500V	£2.00	16+16+16/275V	50p

#### MAINS TRANSFORMERS

			Price Pos
250-0-250V 80mA	4, 6.3V 3.5A, 6.3	3V 1A 220V 45mA 6V 2Am	£6.00 £2
350-0-350V 250m	A, 6.3V 6A CT		£12.00 E2
220V 25mA 6V la	amp £3.00	220V 45mA 6V 2Am	p £4.00 £1
250V 60mA, 6V 2	A		£4.75 £1
Tapped outputs a	available		
2 amp 3, 4, 5, 6,	8, 9, 10, 12, 15,	18, 25 and 30V	£6.00 £2
		4, 30, 36, 40, 48, 60	
		4, 30, 36, 40, 48, 60	
		4, 30, 36, 40, 48, 60	
5 amp 6, 8, 10, 1	2, 16, 18, 20, 2	4, 30, 36, 40, 48, 60	£16.00 £2
5-8-10-16V, JA	£2.50 £1	4, 30, 36, 40, 48, 60 15-0-15V 1A 15-0-15V 2A 20V 1A 20-0-20V 1A 20-0-20V 1A 25-0-25V 2A 28V 1A Twice 30V 13A 30V 5A and 17-0-17V 2A 35V 2A TOROIDAL 30-0-30	£4.00 £1
6V, }A	£2.00 £1	15-0-15V 2A	£4.50 £1
6-0-6V, 1}A	£3.50 £1	20V 1A	£4.00 £1
9V 250ma	£1.50 £1	20-0-20V 1A	£4.50 £1
9V 3A	£4.50 £1	20-40-60V 1A	£4.50 £2
9-0-9V 50ma	£1.50 £1	25-0-25V 2A	£4.50 £2
9-0-9V 1A	£3.50 £1	28V 1A Twice	£5.00 £2
10-0-10V 2A	£4.00 £1	30V 13A	£4.50 £1
10-30-40V 2A	£4.50 £1	30V 5A and	
12V 100ma	£1.50 £1	17-0-17V 2A	£5.50 £2
12V 750ma	£2.50 £1	35V 2A	£4.50 £1
12-0-12V 2A	£4.50 £1	and 20-0-20V JA	£10.00 £2
HARGER TRANS	Post	RECTIFIERS	Pos
12 volt 3A	£4.50 +£2	6-12 volt 2A	
12 volt 4A	£6.50 +£2	6-12 volt 4A	£2.00 +80p

# RADIO COMPONENT SPECIALISTS Dept 2, 337 WHITEHORSE ROAD, CROYDON, SURREY, U.K. TEL: 01-684 1665

Post 65p Minin Callers Welcome. Lists 32p.



# From Newnes Technical Books

The only book specifically on . . .

# Servicing UK CB Radio Michael Tooley

This new book describes the basic principles and practice of CB radio servicing. It is a handy reference manual which also contains a wealth of general background information. It contains chapters on equipment, circuitry, performance testing, fault diagnosis and alignment along with advice on setting up a workshop. A large number of representative circuits and block diagrams have been included as has a comprehensive fault-finding 'flow chart' and details of 25 of the most common 'stock faults'. An invaluable book for anyone concerned with the interior workings of CB equipment.

Softcover

272 pages

0 408 01335 4

£14.95

Order from your local bookseller

# Newnes Technical Books

Borough Green, Sevenoaks, Kent TN158PH

# LOSING DX?

RARE DX UNDER QRM? DIG it OUT with a Tunable Audio Notch Filter, between your receiver and speaker, BOOST your DX/QRM ratio, 40dB notch, hear WEAK DX,

ANTENNA FAULT? Check FAST with an Antenna Noise Bridge, MEASURE resonance 1—160MHz and radiation resistance 2–1000 ohms, GET answers – MORE DX, £19.60

TIME WRONG? MSF CLOCK is ALWAYS CORRECT – never gains or loses, SELF SETTING at switch-on, 8 digits show Date, Hours, Minutes and Seconds, also parallel BCD (including Weekday) output, receives Rugby 60KHz atomic time signals, built in antenna 1000Km range, get the TIME RIGHT, £72.7

Each fun-to-build kit includes all parts, printed circuit, case, instructions, by-return postage etc, money back assurance, GET yours NOW.

#### CAMBRIDGE KITS

45 (PY) Old School Lane, Milton, Cambridge.

## AMATEUR RADIO EQUIPMENT IN THE SOUTHWEST

(D) ICOM **APPOINTED AGENTS FOR** FT 780R

FT ONE FT 980 FT 102 FT 757 GX FT 77 FT 726 IC 2E IC 4E IC 25E IC 45E IC 720 IC 730 IC 740 IC 751 IC 290E\* FT 790R All models normally always in stock PLUS FULL RANGE OF ACCESSORIES FT 208

Ancillary equipment by: Microwave Modules, Mutek, Datong, Drae, Hansen, Hamptron, Tokyo, Hypower, Himound, Shure, Tono, Toyo, Welz and SEM.

Arials by: Jaybeam, T.E.T. Hygain, G. Whip
TONO & TASCO – RTTY/CW SEND/READERS

ALSO Connectors, Dummy Loads, Rotators, Cables, Valves, etc. RSGB Publications – SAMS, ARRL. ACCESS – INSTANT CREDIT – BARCLAYCARD

Contact or visit - Mail Order on all items. Please allow 7 days delivery.

# **REG. WARD & CO. LTD**

**GEORGE STREET, AXMINSTER, DEVON EX13 5DP** Telephone (0297) 33163

Rodney G6LUJ

# **WOOD & DOUGLAS**

Our new manufacturing facility in Berkshire will provide an even better service for our extensive range. Credit card orders can also now be taken, ring for details.

#### PRICE LIST - JUNE 1983-NOVEMBER 1983

New Package Offers		Kit
1. 500mW TV Transmit	(70FM05T4 + TVM1 + BPF433)	30.00
2. 500mW Transceive	(As 1 above plus TVUP2 + PSI 433)	50.00
3. 10W TV Transmit	(As 1 above plus 70FM10 + BDX35)	50.00
4. 10W TV Transceive	(As 2 above plus 70FM10 + BDX35)	70.00
5. 70cms 500mW FM Transceive	(70'T4 + 70'R5 + SSR1)	70.00
<ol><li>70cms 10W FM Transceive</li></ol>	(As 5 above plus 70FM10)	90.00
7. Linear/Pre-amp 10W	(144PA4/S + 144LIN10B)	36.00
8. Linear/Pre-amp 25W	(144PA4/S + 144LIN25B)	40.00
<ol><li>70cms Synthesised 10W Trans.</li></ol>	(R5+SY+AX+MOD+SSR+70FM10)	120.00
<ol><li>2M Synthesised 10W Trans.</li></ol>	(R5+SY+SY2T+SSR+144FM10)	100.00

#### **70cms EQUIPMENT**

7001115	LOCAL INITIAL		
Transceiver Kits and Accessories	Code	Assembled	Kit
FM Transmitter (0.5W)	70FM05T4	38.10	24.95
FM Receiver	70FM05R5	68.25	48.25
Transmitter 6 Channel Adaptor	70MC06T	19.85	11.95
Receiver 6 Channel Adaptor	70MC06R	27.15	19.95
Synthesiser (2 PCB's)	70SY25B	84.95	60.25
Synthesiser Transmit Amp	A-X3U-06F	27.60	17.40
Synthesiser Modulator	MOD 1	8.10	4.75
Bandpass Filter	BPF 433	6.10	3.25
PIN RF Switch	PSI 433	7.10	5.95
Converter (2M or 10M i.f.)	70RX2/2	27.10	20.10
TV Products			
Receiver Converter (Ch 36)	TVUP2	26.95	19.60
Pattern Generator	TVM1	39.93	32.53
TV Modulator	TVM1	8.10	5.30
Ch 36 Modulator	TV:MOD1	10.15	6.95
3W Transmitter (Boxed)	ATV-1	87.00	_
3W Transceiver (Boxed)	ATV-2	119.00	_
Power Amplifiers (FM/CW Use)		12.22	0.00000
50mW to 500mW	70FM1	14.65	8.85
500mW to 3W	70FM3	19.65	13.25
500mW to 10W	70FM10	30.70	22.10
3W to 10W	70FM3/10	19.75	14.20
10W to 40W	70FM40	58.75	45.20
Combined Power Amp/Pre-Amp	70PA/FM10	48.70	34.65
Linears 500mW to 3W	70LIN3/LT	25.75	18.60
3W to 10W (Compatible ATV1/2)	70LIN3/10E	39.10	28.95
Pre-Amplifiers	/ULIN3/10E	39.10	28.95
Bipolar Miniature (13dB)	70PA2	7.90	5.95
MOSFET Miniature (14dB)	70PA3	8.25	6.80
RF Switched (30W)	70PA2/S	21.10	14.75
GaAs FET (16dB)	70PA5	19.40	12.65
2M EC	DUIPMENT		
Transceiver Kits and Accessories			
FM Transmitter (1.5W)	144FM2T	36.40	22.25
FM Receiver	144FM2R	64.35	45.76
Synthesiser (2 PCB's)	144SY25B	78.25	59.95
Synthesiser Multi/Amp (1.5W O/P)	SY2T	26.85	19.40
Bandpass Filter	BPF 144	6.10	3.25

ZIVI EC	UIPMENT		
Transceiver Kits and Accessories			
FM Transmitter (1.5W)	144FM2T	36.40	22.25
FM Receiver	144FM2R	64.35	45.76
Synthesiser (2 PCB's)	144SY25B	78.25	59.95
Synthesiser Multi/Amp (1.5W O/P)	SY2T	26.85	19.40
Bandpass Filter	BPF 144	6.10	3.25
PIN RF Switch	PSI 144	9.10	7.75
Power Amplifiers/Linears			
1.5W to 10W (FM) (No Changeover)	144FM10A	18.95	13.95
1.5W to 10W (FM) (Auto-Changeover)	144FM10B	33.35	25.95
1.5W to 10W (SSB/FM)		155000000	
(Auto-Changeover)	144LIN10B	35.60	26.95
2.5W to 25W (SSB/FM)			
(Auto-Changeover)	144LIN25B	40.25	29.95
1.0W to 25W (SSB/FM)			
(Auto-Changeover)	144LIN25C	44.25	32.95
Pre-Amplifiers			
Low Noise, Miniature	144PA3	8.10	6.95
Low Noise, Improved Performance	144PA4	10.95	7.95
Low Noise, RF Switched	144PA4/S	18.95	14.40
GENERAL	ACCESSORIES	3	

Low Noise, RF Switched	144PA4/5	18.95	14.40
GENEF	RAL ACCESSORIES	6	
Toneburst	TB2	6.20	3.85
Piptone	PT3	6.90	3.95
Kaytone	PTK3	8.20	5.95
Relayed Kaytone	PTK4R	9.95	7.75
Regulator	REG1	6.80	4.25
Solid State Supply Switch	SSR1	5.80	3.60
Microphone Pre-Amplifier	MPA2	5.95	3.45
Reflectometer	SWR1	6.35	5.35
CW Filter	CWF1	6.40	4.72
TVI Filter (Boxed)	HPF1	5.95	4.75

# **6M EQUIPMENT**

Converter (2M i.f.) 6RX2 27.60 19.95
Prices include VAT at the current rate. Please add 75 pence for postage and handling to the total order, ATV-1 and ATV-2 orders should include £3.00 for postage and insurance. Goods in stock – allow 7 days.

#### MAIN AGENTS

#### J. BIRKETT (0522) 20767 DARWEN ELECTRONICS (0254) 771497

When you purchase one of our products you are guaranteed success because we offer full back up and servicing on any item no matter how small. The confidence we have in the products is reflected in the range available and the low service return

Why not try a kit today? We accept credit cards or written orders direct to our industrial premises or at rallies and exhibitions throughout the season. Enjoy your hobby more by building your next rig or accessory.

Unit 13, Yours Development Aldermaston, Reading RG7 4PQ Tel 07356 5324. Telex 848702





There's no doubt that more and more operators enjoy the benefits of transmitting on location. .

The Mitsubishi Portable Generators are compact, easy to move, have an auto voltage regulator, 110/240 volt AC or 12 volt DČ (8.3 amps) output, speed control, frequency meter, circuit breaker and recoil starter.

Mr. Reeves of Waterlooville, Hampshire (Call Sign G8VOI) is one of our many satisfied users. His order to us included the following comment:

66Thank you very much for the information supplied today on Mitsubishi Generators by your representative at the Sussex Mobile Radio Rally at Brighton.

Having considered the specifications of these compared to both Honda and Yamaha types, this is by far the best for my needs in operating portable radio equipment.

Please supply: 1 × off Mitsubishi Portable Generator 1.5kVA.99

. So if you want reliable mobile transmitting take a close look at the 1.5 and 2.0kVA Mitsubishi Portable Generators and fill in the coupon now.



Ray-Lift Limited, 114 Kingston Avenue, Bilford Road, Worcester. WR3 8PP. Tel: (0905) 56671

Name:	
Address:	
Tel No:	

## **MAIL ORDER** ADVERTISING

#### **British Code of Advertising Practice**

Advertisements in this publication are required to conform to the British Code of Advertising Practice. In respect of mail order advertisments where money is paid in advance, the code requires advertisers to fulfil orders within 28 days, unless a longer delivery period is stated. Where goods are returned undamaged within seven days, the purchaser's money must be refunded. Please retain proof of postage/despatch, as this may be

#### **Mail Order Protection Scheme**

If you order goods from Mail Order advertisements in this magazine and pay by post in advance of delivery. PRACTICAL WIRELESS vance of delivery, PRACTICAL WIRELESS will consider you for compensation if the Advershould become insolvent or bankrupt, provided:

- (1) You have not received the goods or had your money returned; and
- You write to the Publisher of PRACTICAL WIRELESS summarising the situation not earlier than 28 days from the day you sent your order and not later than two months from that day.

Please do not wait until the last moment to inform us. When you write, we will tell you how to make your claim and what evidence of payment is required.

We guarantee to meet claims from readers made in accordance with the above procedure as soon as possible after the Advertiser has been declared bankrupt or insolvent.

This guarantee covers only advance payment sent in direct response to an advertisement in this magazine not, for example, payment made in response to catalogues etc, received as a result of answering such advertisements. Classified advertisements are excluded.

H.A.C SHORT-WAVE

**WORLD-WIDE RECEPTION** 

# YOU DON'T HAVE TO BE A **GENIUS!**

YOU CAN CONSTRUCT ONE OF OUR SHORTWAVE RECEIVERS

IN EASY-TO-BUILD KIT FORM

PRICES RANGE FROM: £15 - £26.50

Headphones £6 extra

All orders despatched within 7 days. Send stamped and addressed envelope now for free descriptive catalogue of kits and accessories.

SORRY, NO CATALOGUES WITHOUT S.A.E.

#### "H.A.C." SHORT-WAVE PRODUCTS

P.O. Box No. 16, 10 Windmill Lane Lewes Road, East Grinstead, West Sussex RH19 3S7

FREE COMPREHENSIVE CATALOGUE!

- LOWEST DISCOUNT PRICES
- HIGHEST QUALITY EQUIPMENT
- FREE DIY DESIGN GUIDE
- FULLY ILLUSTRATED
- MICROCHIP CIRCUITRY
- QUICK DESPATCH SERVICE
- FULL INSTRUCTIONS

SEND SAE OR PHONE

C-TEC SECURITY, Dept PW, 60 Market St, Wigan WN1 1HX. Telephone (0942) 42444



### DOWELL ECD DW

I. I OVVELL I	OR F.W. KIIS
Active Antenna (ZW 10)£9	ATV up convertor (ZW 22) £14.50
AF speech processor	P.W. SevernP.O.A
ZW 14)£18.50	
These are just a few of the many i	P.W. kits that we stock - 'phone for

further details.

#### SPECIAL OFFERS

Negative Ion Generator Kit -

This kit will allow you to saturate your home or office with millions of refreshing ions. Without fans or any moving parts it puts out a pleasant breeze. A flow of pure ions pours out like water from a fountain. The result is that the air feels pure, crisp and wonderfully refreshing. As a special offer we are selling the kit complete with case for ONLY

£18. (Also available without case for just £12.50)

- 0.2 in. L.E.Ds Red, Green or Yellow ......1

ALL PRICES INCLUDE POSTAGE AND VAT ..100 for only £6

We have millions of components in stock – personal callers are very welcome at our new shop.

311 Edgware Road, London, W.2 (Tel. 01-723-9246) (Please allow up to 14 days for delivery)

# INDEX TO **ADVERTISERS**

02	Lee Electronics	29
	Leeds Amateur Radio	82
	Leicester Amateur Radio Show	16
	Lewis & Betts	10
	Lexton, H.	79
	Lowe Electronics	2,3
	Marlborough Electronics	90
	Metal Fayre	
89	M.H. Electronics	92
85	Microwave Modules	
87	Mitsubishi Power	94
89	MuTek	87
81	Myers Electronics	90
	Northampton Communications	96
	P.M. Components	24
93	P.N.P. Communications	
94	Photo Acoustics	43
	Powell, T.	94
	P.R. Golledge	90
	Quartzlab	86
	725 (3) (727 5) 3	Control of the Contro
95		
82		
30	100 CT	0.000
91	Radsoft	91
86	Scarab Systems	74
24		
	Selectronic Services	
	S.E.M	74
89	otephens-dames Ltd	
94	Thacker, A.H.	62
s89	Thanet electronics	6,7,82
44	Wallen, Les. Mfg	
87	Ward, Reg	
10.10	Waters & Stanton	61
12,13		
12,13	Western Electronics	
		Secarab Systems   Secarab Sy



## **AUDIO FILTERS** MODELS FL2, FL3, FL2/A

Model FL3 represents the ultimate in audio filters for SSB and CW. Connected in series with the loudspeaker, it gives variable extra selectivity better in a whole bank of expensive crystal ers. In addition it contains an automatic

miters. In addition it contains an automatic motch filter which can remove a "tuner-upper" all by itself.

Model FL2 is exactly the same but without the auto-notch. Any existing or new FL2 can be up-graded to an FL3 by adding Model FL2/A conversion kit, which is a standalone auto-notch unit. Datong filters frequently allow continued copy when otherwise a QSO would have to be abandoned.

Prices: FL2 £89.70, FL3 £129.37, FL2/A £39.67

#### ACTIVE RECEIVING ANTENNAS

Datong active antennas are ideal for modern broadband communications

-especially where space is limited. highly sensitive (comparable to full-size dipoles)

Inignly sensitive (comparable to full-size dipoles).
 Broadi-and coverage (below 200 kHz to over 30 MHz).
 needs no tuning, matching or other adjustments.
 two versions AD270 for indoor mounting or AD370 (illustrated) for outdoor use very compact, only 3 metres overall length. ● professional performance standards.

Prices: Model AD270 (indoor use only) £51.75 Both prices include mains power unit. Model AD370 (for outdoor use) £69.00

# MORSE TUTOR

The uniquely effective method of improving and maintaining Morse Code proficiency. Effectiveness proven by thousands of users world-wide

Practise anywhere, anytime at your convenience

Practise anywhere, anytime at your convenience.
Generates a random stream of perfect Morse in five character groups.
D70's unique "DELAY" control allows you to learn each character with its correct high speed sound. Start with a long delay between each character and as you improve reduce the delay. The speed within each character always remains as set on the independent "SPEED" control.
Features: long life battery operation, compact size, built in loudengater hits personal earniere.
Price: £56.35

built-in loudspeaker plus personal earpiece.

see us at

Doncaster Oct. 6, 7, 8

Our full catalogue plus further details of any product are available like on legislating.

All prices include VAT and postage and packing.

Goods normally despatched within 3 days subject

Tel: (0532) 552461 Our full catalogue plus further details of any product are available free on request.



write to dept. P.W. Spence Mills, Mill Lane Bramley, Leeds LS13 3HE England Tel (0532) 552461

EBIOF 9.90 E280 1.50 QQV03-10 6.50 68S7 68S7 68S9 1.50 QQV03-10 6.50 68S7 68S9 1.50 GZ32 2.50 QQV03-10 6.50 68S7 68S9 68S9 68S9 68S9 68S9 68S9 68S9 68S9	RST	MAIL ORDER CO. Langrex Supplies Ltd., Climax House, 159 Fallsbrook Road, Streatham, SW16 6ED. SPECIAL EXPRESS MAIL ORDER SERVICE
E184 7:75 PL504 2.50 6AB7 3.00 6KB 3.00 6082 6EB6 2.75 PL508 2.50 6AH6 5.00 6KD6 7.00	CU3 4.00 DY86/7 1.50 E180F 9.90 E1.50 E180F 9.90 E1.25	7.05 PY82 1.50, 6ACS 2.33 6SA7 3. 2.75 PY88 2.00 6AS 6.66 6S 5.00 6SC7 2. 1.75 PY88 2.00 6AS 6.66 6S 6SC7 3. 1.75 PY880 1.50 6AS 6.66 6ST 5.00 6SC7 3. 1.75 PY800 1.50 6AS 6.66 6.50 6SC7 3. 1.50 QQV02-6.16.50 6AUSGT 5.00 6SN7GT 3. 1.50 QQV02-6.16.50 6AUSGT 5.00 6SN7GT 3. 1.50 QQV02-8.10 6AUSGT 5.00 6SN7GT 3. 1.50 QQV03-10 6BB 3.25 6U8A 2.25 6U8A 2.25 6U8A 2.25 60BG 1.50 6SN 6EBG 1.50 6XGT 1. 1.50 QQV03-12 6.80 6BH 2.50 6XG 2. 1.50 QV03-12 6.80 6BH 2.25 90C1 6. 1.50 QV03-12 6.80 6BW 2.00 150B2 6. 1.50 QV03-12 6BB 3.25 6UBS 7. 1.50 QV03-12 6BB 3.25 90C1 6. 1.50 QV03-12 6BB 3.00 150C2 3. 3.25 SP61 4.00 6BB 7. 6.00 150E2 6. 1.50 QV3 6BB 3.00 150C2 3. 1.75 QV142 2.50 6BW 6.00 12BE6 2. 2.50 UABCB0 1.25 6BC 6.6BA 3.00 150C2 3. 1.75 QV142 2.50 6CBA 5.00 30P113 1. 1.75 QV142 2.50 6CBA 5.00 30P113 1. 1.50 QV141 1.75 6CBA 5.00 30P113 1. 2.50 UFB9 2.00 6CBA 5.00 30P113 1. 2.50 UFB9 3.00 6KAG 2.75 30P114 1. 2.50 UFB9 3.00 6KAG 2.75 30P113 1. 2.50 UFB9 3.00 6KAG 3.00 6BB 8.30 3.00 6BB 8.30 6BB 8.30 6BB 8.30 6BB 8.30 6BB

# ELECTRONIC COMPONENTS

★ ELECTRONICS ★COMMUNICATIONS ★ COMPUTING ★ VIDEO ★ AUDIO

★ 3x£1 DISCOUNT Vouchers as usual

Adaptors Aerosols Ammeters Amplifiers Auto Modulation Meter Beads - Ferrite Books — Technical Bridge — Rectifiers Bulbs Cable Accessories Cabinet Feet Cage Jacks Cassette Mechanisms Caps — Keytops Ceramic Cermet Preset Chassis Punches Chargers — Battery Chokes — Min Fixed Cleaning Blocks Clocks — LCD CMOS ICs Computer Leads

Connectors

Co-ax Relay

Contact Cleaner Aerosol

Copper Clad PCB Cores Coils Crystals Data Books Die Cast Boxes Displays Dot Matrix LCD Module Double Balanced Mixer Drafting Aids Drawing Pen Drills Drive Cord Earpieces Enamelled Copper Wire Encoder Rotary EPROM Eraser Equipment Cases Etching Kit Etch Resist Pen Ferric Chloride FET Dip Oscillator Filters

Generators Helical Filter High Pass Filter IF Transformers Keyboard Switches Keypad Keyswitch Caps LCD Displays LCD Modules Lever Switches Linear ICs Linear Phase Filters Low Pass Filters Mechanical Filters Meters Miniature Loudspeakers Miniature Relays Mixer Diodes Ni-Cad Batteries Noise Measuring Equipment Oscilloscopes Oscilloscope Probes PCB Aids PCB Potentiometers Presets Quartz Crystals Resonators Rotary Switches

SCRs Silicon Compound Silicon Diodes Silver Plated Wire Sleeving Stereo Decoders Switches Tape Mechanism Terminal Blocks Thermometer Transformers Transformers Mains Trim Tools Trimmers TVI Filters TV Modulators Variable Inductors Varicap Diodes Video Adaptors Video Leads Voltmeters Voltage Regulators VU Meters Zener Diodes Zero Insert Force Socket Z-8 Development Systems

**★ PRICE-ON-THE PAGE** 

INTERNATIONAL



# INTERNATIONAL







200 North Service Road, Brentwood, Essex CM14 4SG Telephone (Consumer Sales/Enquiries) 0277-230909 — Telephone (Industrial Sales/ Enquiries) 0277-231616 — Telex 995194 AMBIT G — Data 24 hrs (RS232/300 baud) 0277-232628; REWTEL

The Great NEW Sports All-Rounder

Fixed Inductors

Fluorescent Displays

Frequency Counter

**Function Generators** 

MAGAZINE The first and only magazine to feature the complete world of sport.

Soccer, cricket, golf or cycling, ALL SPORT MAGAZINE will be required reading for you and your family. Major events and star

names from the sporting world.

In issue No. 1

**BOXING** Frank Bruno — a profile on Britain's heavyweight prospect RACING Lester Piggott - the Champion of Champions

SOCCER Brian Clough — the biggest mouth in soccer - at his very best

CRICKET Ian Botham - an exclusive interview

Get ALL SPORT MAGAZINE today All the sports . . . all the stars . . for all the family with 16 pages in colour

Northampton Communications

# PHONELINK

A separate unit that enables any radio system to have a direct link to the telephone network.

Phone for further details:

Northampton Communications Limited **Communications House** 76 Earl Street, Northampton. NN1 3AX. Telephone: (0604) 33936 or 38202

# BARGAIN CORNER (SE

YAESU FT-290R Only

£239

(This month only!)

Don't delay! Get your order in today. Access/Barclaycard by phone is acceptable.

All prices include carriage and VAT.

# Western Electronics

Fairfield Estate, Louth, Lincs. LN11 OJH Tel. Louth (0507) 604955 Telex 56121 WEST G Northern Ireland Agents: Tom & Norma Greer GHTGR - GHTBP Drumbo (023 126) 645

Published on approximately the 7th of each month by IPC Magazines Limited, Westover House, West Quay Road, Poole, Dorset BH15 IJG, Printed in England by Chapel River Press, Andover, Hants. Sole Agents for Australia and New Zealand – Gordon and Gotch (Asia) Ltd.; South Africa – Central News Agency Ltd. Subscriptions INLAND£13 and OVERSEAS£14 payable to IPC Magazines Ltd., "Practical Wireless" Subscription Department, Room 2816, King's Reach Tower, Stamford Street, London SE1 9LS, PRACTICAL WIRELESS is sold subject to the following conditions, namely that it shall not, without the written consent of the Publishers first having been given, be lent, resold, hired out or otherwise disposed of by way of Trade at more than the recommended selling price shown on the cover, and that it shall not be lent, resold, hired out or otherwise disposed of in a mutilated condition or in any unauthorised cover by way of Trade or affixed to or as part of any publication or advertising, literary or pictorial matter whatsoever.

www.americanradiohistory.com

# THE NEW ANTEX TCSU-D

At last-a digital soldering unit for £67.50

THE NEW ANTEX TCSU-D gives you total control over production soldering temperatures

Again Antex research and development pays off — with this new high-value highperformance unit. It's simple design incorporates an LED display and a unique ULA integrated circuit, specially designed and produced for Antex by Ferranti. Tight temperature control can be maintained by setting the station — then removing the knob, preventing any further alteration.

For laboratory, for workshop, for production-line — TCSU-D is the station.

Let it figure in your soldering specifications.

Temperature range — ambient to 495°C.

Working temperature reached in under 1 minute.

Detachable sponge-tray — no drips or spillage.

Includes the world-famous Antex iron.
Bit temperature maintained to ±5°C.

Conforms to BS 3456 and CEE 11.

Zero crossing switching.

Look into the future of soldering technology - send for the TCSU-D fact-pack now.



ANTEX (Electronics) Ltd., Mayflower House, Plymouth, Devon. Telephone: 0752 667377 Telex: 45296

# THE NEW MAPLIN CATALOGUE FOR 84!

# NOW WITH PRICES ON THE PAGE

More data, more circuits, more pictures, in the brand new 480 page Maplin catalogue. Take a look at the completely revised Semiconductor section or the new Heathkit section with descriptions and pictures of dozens of kits and educational products from digital clocks to 16-bit business computers. The much expanded computer section itself, gives details of hundreds of pieces of software for Atari, BBC, Commodore 64, Dragon, Spectrum and VIC20. In addition to all this you'll find hundreds of fascinating new items spread through the rest of the catalogue.

As always, the Maplin catalogue is tremendous value for money and now has prices on the page!


Pick up a copy at any branch of W.H.Smith or in one of our shops for just £1.35 or send £1.65 including postage to our Rayleigh address. On sale from 1st Nov 1983.

# PROJECTS FOR THE HOME CONSTRUCTOR

Choose from our huge range of value-formoney projects. Projects like our Modem, Mosfet Stereo Amplifier, Home Security System, Frequency Counter and Home Computer add-



on kits. Full construction details in our Project Books and brief specifications in our new catalogue. Dozens of fascinating new projects coming soon including a Keyboard for the ZX Spectrum with electronics to make all shifts, single-key operations. Full details in Project Book 9 on sale 11th November 1983. Order As XA09K. Price 70p.



# **NEW MAPLIN STORE IN SOUTHAMPTON**

Opening on 1st November 1983, our new south coast store is at 46–48 Bevois Valley Road, Southampton (Tel: 0703 25831). You will find our full range of components, projects and computers on sale. We are within easy reach of the city centre with good parking close by. Call in and see us soon.



Post this coupon now for your copy of the 1984 catalogue.
Price £1.35 + 30p post and packing. If you live outside the
U.K. send £2.20 or 11 International Reply Coupons.
Lenclose £1.65.

Vame		 	
Address	*******	 	
***************************************			

# MIRPLIN

ELECTRONIC SUPPLIES LTD

Mail Order: P.O. Box 3, Rayleigh, Essex SS6 8LR. Tel: Southend (0702) 552911 ● Shops at: 159−161 King Street, Hammersmith, London W6. Tel: 01−748−0926 ● 8 Oxford Road, Manchester. Tel: 061−236−0281 ● Lynton Square, Perry Barr, Birmingham. Tel: 021−356−7292 ● 282−284 London Road, Westcliff−on−Sea Essex. Tel: 0702 554000 ● \*46−48 Bevois Valley Road, Southampton. Tel: 0703 25831.

\*Opens 1st November 1983. All shops closed Mondays.
All prices include VAT and carriage. Please add 50p handling charge to orders under £5 total value (except catalogue).

Despatch by return of post where goods available