

THE RADIO MAGADINE

#### **Amateur Radio Repeaters**

The Story Behind Your QSO -Featuring Emley Moor TV Tower -Home of Amateur TV Repeater GB3ET

#### Build

A NiCad Cell Tester

A Universal Repeater Tone Burst

#### Antenna Constructional

A Magnetic Loop For 50MHz

An Easy-Build 144MHz 'Home-Base'
Antenna

#### Reviews

RN Electronics 28 to 50MHz Transverter

Spectrum Communications 50MHz Power Amplifier Kit



**Sky-High ATV** -GB3ET At Home In The IBA Emley Moor Tower

#### ÆBRUARY 1991 Æ1.60

ISSN 0141-0857



#### Plus

Newsdesk '91 - 'Spot The Difference' Competition 'Packet Panorama' - 'Reflections' - 'Satellite Scene 'Backscatter' - Book Reviews

- & Much More!

## OUR COMPLETE LINE OF PORTABLE POWER TOOLS

When you're talking Yaesu handhelds, power takes on many meanings.

Like maximum RF output. Sophisticated microprocessor control. Deceptively simple operation. Even cost savings—as most accessories are interchangeable throughout the line.

Added up, it's no wonder amateurs choose Yaesu HTs more than any others.

#### FT-470. DUAL-BAND OPERATION PERFECTED.

2 metre and 430-440 MHz 42 memories. Simultaneous receive of both bands. Dual VFOs each band. Paging feature. DTMF autodialer (10 memories, 15 digits each). Auto repeater shift. Scanning features. Auto power-off. Battery saver. Audible command verification. Keypad and rotary-dial frequency entry. Battery packs available from 2.3 to 5 watts. More.

FT-411 SERIES. MAXIMUM SINGLEBAND PERFORMANCE.

2 metre FT-411 and 430 MHz FT-811

49 memories. Dual VFOs DTMF autodialer (10 memories, 15 digits each). Auto

repeater shift. Scanning features. Auto power-off. Battery saver. Audible command verification. Key-pad and rotary-dial frequency entry. Many battery packs available, from 2.3 to 5 watts. More.

FT-23R SERIES. SMALL, SMART, RUGGED.

2 metre FT-23R, and 430 MHz FT-73R. 10 memories (7 store odd splits). Memory scan at 2 frequencies per second. High/low power switch. LCD power output and "S"-meter display. Auto-battery saver. Alluminium-alloy case. Water-resistant seals. Many battery packs available, from 2 to 5 watts. More.

Want more information? Call (0703) 255111 Or call into your local authorised Yaesu dealer and ask about the FT-470, FT-411 and FT-23R Series handhelds. The power in handheld performance.

South Midlands Communications Ltd, S M House, School Close, Chandlers Ford Industrial Estate, Eastleigh, Hampshire, SO5 3BY. Telephone (0703) 255111, Fax (0703) 263507, Telex 477351 SMCOMMG.

YAESU

Prices and specifications subject to change without notice.



**FEBRUARY 1991** (ON SALE JANUARY 10) **VOL. 67** NO. 2 **ISSUE 1007** 

**Rob Mannion G3XFD** Art Editor Steve Hunt **Technical Projects Sub-Editor** NG ("Tex") Swann G1TEX **Technical Artist** Rob Mackie Production Sharon George **Editorial Assistant** Donna Vincent **Administration Manager** Kathy Moore Accounts Manager Alan Burgess Accounts Assistant **Darren Howe** Clerical Assistant **Rachel Parkes** 

**Advertisement Manager** Roger Hall G4TNT PO Box 948 London SW6 2DS ₩ 071-731 6222 Cellphone 0860 511382 FAX 071-384 1031

Advert Copy and Make-up (Poole Office) Marcia Brogan ▼ Poole (0202) 676033 FAX Poole (0202) 666244


**Editorial and Advertisement** Offices: Practical Wireless Enefco House

Poole Dorset BH15 1PP ♥ Poole (0202) 678558 (Out-of-hours service by

The Quay

answering machine) FAX Poole (0202) 666244 Prestel 202671191

# Contents February 1991



26



30

Front Cover photograph of Emley Moor courtesy of the IBA (ITC from January 1991).

#### Regular Features

- 71 Advert Index
- 58 **Binders**
- **Book Service** 68
- 13 Competition Corner
- Errors & Updates 35
- 11 Keylines
- 14 Newsdesk '91
- 29 **PCB Service**
- 59 Radio Diary
- 12 Receiving You
- 13 Services
- 58 Subscriptions
- 67 Wireless-Line

- **PW Review** R.N. Electronics 28 to 50MHz Transverter Richard Ayley G6AKG
- **Amateur Radio Repeaters-**The Story Behind Your QSO Rob Mannion G3XFD
- **Low Cost NiCad Tester** Alistair Downes
- **PW Review 50MHz Power Amplifier** 'Tex' Swann G1TEX
- A 'Magnetic' Loop For 50MHz Kevin James G6VNT
- **PW Book Reviews**
- **Dayton Hamvention Holiday-Final Call** Roger Hall G4TNT
- What A Good Idea! J. D. Bolton G4XPP Niel Starkie
- Reflections Ron Ham
- **PW SPECIAL OFFER** 45 Quiller QI9003 Multimeter
- **Universal Repeater Toneburst** Generator Mike Rowe G8JVE
- 50 **PW Subscriptions Club**
- **PW Book Reviews** 51
- Satellite Scene 52 Pat Gowen G3IOR
- What On Earth Is This? 55
- **Packet Panorama** Roger Cooke G3LDI
- 61 **Backscatter**

Due to circumstances beyond our control, CB Corner has been held-over.

COPPRIGHT® PW PUBLISHING LTD. 1991. Copyright in all drawings, photographs and articles published in Practical Wirelessis fully protected and reproduction or imitation in whole or part is expressly forbidden. All reasonable precautions are taken by Practical Wirelessis fully protected and reproduction or imitation in whole or part is expressly forbidden. All reasonable precautions are taken by Practical Wireless to ensure that the advice and data given to our readers are reliable. We cannot however guarantee it and we cannot accept legal reaponability for it. Prices are those current as we go to preas.

PUBLISHED on the second Thursday of each month by PW Publishing Ltd., Enerote House, 1270 London Road, Norbury, London SW16 tDN. Tel. 691-679 1899, Fact 851-679 8907, Telez: 801296. Sole Agents for Australia and New Zealand - Gordon and Ootch IAsia) Ltd., South Africa - Cantral News Agency Ltd. Subscriptions INLAND £13.00, EUROPE £21, OVERSEAS by ASPI £22, payable to PRACTICAL WIRELESS, Subscription Department, PW Publishing Ltd., Enerot House, The Guay, Poole, Dorset BH15 1PP. PRACTICAL WIRELESS is sold subject to the following conditions, namely that it shall not winten consent of the publishers! first having been given, be larn, re-sold, hired out or orthorwise disposed of the publishers! first having been given, be larn, re-sold, hired out or orthorwise disposed of the mutilated condition or in any unauthorised cover by way of Trade, or affixed to or as part of any publication or advertising, literary or pictorial matter whatsoever.

# OICOM

# NEW MULTIBAND IC-970E Base Station



Designed for the serious operator on the 144, 430 and 1200MHz bands, Icom's new IC-970E has up-to-date technology for DX, digital and satellite communications.

The IC-970E is supplied as an all mode dual-bander for 144 and 430MHz bands. Optional units expand its capabilities to 1200MHz or wideband receiving from 50-905MHz.

Communications via satellites has never been easier. The IC-970E automatically tracks uplink and downlink frequencies as the tuning control is rotated also, ten specific memory channels for satellite frequencies.

The dual-band watch allows you to receive both MAIN and SUB band audio simultaneously, multiple scanning systems on the MAIN and SUB bands plus 99 memories, an easy to read central display and Icom's DDS sytem make this one of the most comprehensive multi-band transceivers available.

For more detailed information on the IC-970E Base Station or any other Icom radio equipment contact your local authorised dealer or call Icom (UK) Ltd.

Datapost: Despatch on same day whenever possible.

Visa & Mastercards: Telephone orders taken by our mail order dept. instant credit & interest free H.P.

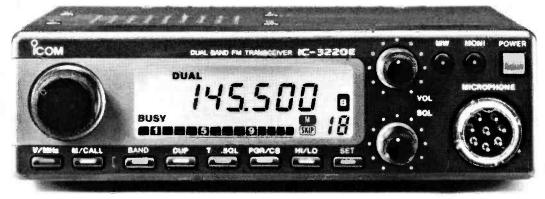


## Count on us!

## **NEW MOBILES**



IC-229E/449E 2M, FM Mobiles



IC-3220E Dual-Band Mobile

Icom have built a range of ultra compact FM mobile transceivers. Similar in style, easy to operate and perfect for driving safety. Advanced features include a variety of tuning steps, memories, scan functions, adjustable R.F. power, optional pager and tone squelch units for selective calling. All these models include the HM-59 hand microphone with up/down and 1750Hz tone call for repeater operation. The unique simple operation enables each function to be operated with one switch. Illuminated switches and controls give complete night time operation.

**IC-229E VHF Mobile.** This VHF 25 watt transceiver measure just  $140(w) \times 40(h) \times 105(d)$  mm. No need to worry about installation, its small enough to fit most vehicles. Also available the IC-229H 50 watt version where extra high power is required.

**IC-449E UHF Mobile.** High sensitivity with GaAs FETs and 35w output power provide optimum performance with this UHF transceiver. 20 Memory channels and a programmable call channel can be used to store most used frequencies.

IC-3220E Dual Band Mobile. Enjoy complete dual-band operation. In addition to cross band duplex operation this transceiver can receive both MAIN and SUB bands simultaneously. One of the smallest dual-band mobile transceivers available, the IC-3220E has a 25 Watt output on both bands. Where higher power is required the IC-3220H offers 45 watts on the 144MHz band and 35 watts on the 430MHz band.

## South Midlands C

SOUTHAMPTON (0703) 255111

LEEDS (0532) 350606

CHESTERFIELD

## The Best of the Best at the Best Price





IF YOU BUY AN **FT-1000** DURING JANUARY WE WILL GIVE YOU FREE, **YES FREE**, A BPF1 SUB VFO FILTER UNIT AND A DVS2 DIGITAL VOICE STORAGE UNIT, A TOTAL SAVING OF MORE THAN £200 OFF THE RRP. CAN YOU AFFORD TO MISS THIS RARE OPPORTUNITY TO OWN THE BEST OF THE BEST? WHY NOT CONTACT US TODAY AND GET YOUR OWN FT1000

FOR ONLY £2995 c/w FREE BPF1 & DVS2

IF YOUR BUDGET WON'T STRETCH QUITE AS FAR AS THE FT-1000, WHY NOT CONTACT US NOW FOR THE PRICE OF ITS SMALLER BROTHER?

# THE NEW **FT-990**



THE FT-990 IS A DEDICATED HF ALL BAND TRANSCEIVER WHICH HAS BEEN DEVELOPED AS A NATURAL PROGRESSION IN A LONG LINE OF HIGHLY SUCCESSFUL HF TRANSCEIVERS FROM YAESU.



AND FOR DEDICATED 6M OPERATORS WE RECOMMEND THE **FT-650**, 12, 10 & 6M TRANSCEIVER. NOW AVAILABLE FROM STOCK. WHY NOT RING US TODAY FOR MORE DETAILS?

SOUTHAMPTON SMC HO School Close Chandlers Ford Ind. Est. Eastbigh, Hents SO5 3BY 9.00-5.00, Mon.-Fri. 9.00-1.00, Sat. LEEDS SMC (Northern) Nowell Lane Industrial Estate Leeds LS9 6.JE Leeds (0532) 350606 9-5.30 Mon-Sat Closed Sat afternoon

CHESTERFIELD SMC (Midtands) 102 High Street New Whittington Chesterfield Chest. (0246) 453340 9.30-5.30 Tues-Sat BIRMINGHAM SMC (Birmingham) 504 Alum Rock Road Atum Rock Birmingham B8 3HX (021-327) 1497/6313 9.00-5.00 Tues-Fri 9.00-4.00 Sat

AXMINSTER Reg Ward & Co Ltd 1 Westem Parade West Street Axminster Devon EX13 5NY Axminster (0297) 34918 9-5.20 Tues-Sat

HQ SERVICE DEPARTMENT OPEN MON.-FRI., 9.00-5.00

## ommunications Ltd.

(0246) 453340

**BIRMINGHAM 021 327 1497** 

**AXMINSTER (0297) 34918** 

## **FOKYO HY-POWER**

#### HF LINEARS



**HL1KGX** 160-10m 2X4CX250B 1KW PEP RF INPUT 2KW PEP RF INPUT 70-120W DRIVE £945.00



HL2K 160-10m 2 × 3-5007 60-120W DRIVE £1425.00

#### HL66V **HL166V** HL37V HL62V **HL110V HL180V** HL36U HL60U **HL130U**

#### VHF LINEARS 6m 10W in 50-60W out RX Preamp 6m 3/10W in 80-160W out RX Preamp

2m 3W in 32W out RX Preamp 2m 10W in 60W out RX Preamp 2m 2/10W in 100W out RX Preamp 2m 3/25W in 170W out RX Preamp 70cm 6/10W in 25/30W out RX Preamp 70cm 10/25W in 50W out RX Preamp 70cm 3-25W in 120W out RX Preamp



#### SAGRA-600

- ★ 2m Linear Amplifier
- ★ 600W Output 25W Drive (Nominal)
- ★ 2×4CX250B VALVES

NOW ONLY £799.00

#### A SELECTION FROM OUR CATALOGUE

#### **SWR/PWR METERS**





**FS710V** 

**YS60** 

FS710V	50-150MHz 15/150W	PEP/Auto SWR £107.80
FS301MH	2-30MHz 200/20000W	£42.25
FS711H	2-30MHz 20/200W	Head/Display £43.65
F\$711V		Head/Display £34.99
FS711C	26-30MHz 10/100W	SWR/PWR £24.55
FS711U	430-440MHz 5/20W	Head/Display £43.65
FS20DL	3-150MHz 1/10W	
FS20D	3-150MHz 5/20W	Dummy/SWR/PWR £43.65
SWR3E	3.5-150MHz 20/200/1000	W
JD110	1.5-150MHz 10/100W	£12.50
OSCAR171-B		wer/SWR Twin Meter £26.85
SP425	140-525MHz 5/15/150W.	PWR/SWR £119.95
W570	1.8-1300MHz 5/20/200W	PWR/SWR £119.00
YS60	1.6-60MHz 20/200/200W	PWR/SWR £93.15
YS500	140-525MHz 4/20/200W.	PWR/SWR £81.65
CM420	140-150/430-450MHz 15/	150WMni PWR/SWR £36.00
CD120	1.8-200MHz 15//60/200W	
CD160H	1.6-60MHz 20/200/2000V	VPWR/SWR £89.00
CD270D	140-525MHz 15/60/200M	PWR/SWR £78.00
NIMMY LOADS		

#### DUMMY LOADS

£11.35
€49.00
265.00
£5.75
£11.95
259.00

CARRIAGE ON ALL METERS £4.00 CARRIAGE ON DUMMY LOADS LIP TO 50W 61.75. ABOVE £4.00

#### STRUMECH VERSATOWER

MIDI SERIES 13M10P	30FT POST MOUNT	£489.90
13M10BP	30FT BASE PLATE MOUNT	£517.50
13M10FB	30FT RXED BASE MOUNT	£481.62
13M10W	30FT WALL MOUNTING (Luffing Gear extra)	£420.67
STANDARD	13M20 SERIES	
13M20P25	25FT POST MOUNT	£458.85
13M20P40		£646.30
13M20P60	60FT POST MOUNT	£761.30
13M20FB25		£317.40
13M20FB40	40FT FIXED BASE MOUNT	£481.85
13M20FB60	60FT FIXED BASE MOUNT	£596.85
13M20BP25	25FT BASE PLATE MOUNT	£541.65
13M20BP40	40FT BASE PLATE MOUNT	£750.95
13M20BP60		£845.25
13M20M25	25FT MOBILE TOWER	£2179.25
13M20M40		£2387.40
13M20M60	60FT MOBILE TOWER	£2557.60
	Y 16M20 SERIES	
16M20P40		
16M20P60		
16M20P80	80FT POST MOUNT	£1426.00
16M20FB40		£644.00
16M20FB60		£763.60
16M20FB80	80FT FIXED BASE MOUNT	£1219.00
16M20BP40	40FT BASE PLATE MOUNT	£851.00
16M20BP60		£952.20
16M20BP80		
16M20M40		£2847.40
16M20M60		£2967.00
16M20M80		
	RS EXCEPT MOBILES ARE AVAILABLE FI	
	ES SUPPLIED WITH STANDARD WINCH	
	IES ALL SUPPLIED WITH AUTO BRAK	
ALL ARE S	upplied with H2R Head Unit drilli	ed to take

GS-065 BEARING. HOLDING DOWN BOLTS FOR BP AND F8 TOWERS ARE AVAILABLE AT 128.75 PER SET EXTRA.

ALTERNATIVE WINCHES AND HEAD UNITS ARE AVAILABLE AT DELIVERY IS BY QUOTATION DEPENDENT UPON DISTANCE

\*FREE FINANCE ON SELECTED ITEMS
On many regular items SMC offers Free Finance (on invoice balances over £150) 20% down and the balance over 6 months or 50% down and the balance over a year. You pey no more than the R.R.P. price!
Details of eligible items available on request "Subject to status."

#### **ROTATORS**





£129.00

£249.00

£135.00

£215.00

£295.00

£135.00

£215.00

£389.00

setting

€89.00

AR200XL	OFFSET TYPE 3 WIRE	£49.50
G-250	BELL TYPE TWIST/SWITCH CONTROL	£78.00
G-400	BELL TYPE METER CONTROLLER	£139.00
G-400RC	BELL TYPE ROUND CONTROLLER	£179.00
G-600RC	BELL TYPE ROUND CONTROLLER	£235.00
G-800SDX	BELL TYPE 450 DEG VAR SPD	£325.00
G-1000SDX	BELL TYPE 450 DEG VAR. SPEED	£368.00
G-2000RC	BELL TYPE ROUND CONTROLLER	£445.00
G-500	ELEVATION METER CONTROLLER	£199.00
G-5400B	AZIMUTH/ELEV DUAL CONTROL	£375.00
G-5600B	AZIMUTH/ELEV DUAL CONTROL	£435.00
RC5-3	BELL TYPE PRESET	£275.00
RC5-1	BELL TYPE ROUND CONTROLLER	£219.00
RC5A-3	BELL TYPE VAR. SPEED AND PRESET	£425.00
RC5B-3	BELL TYPE VAR. SPEED AND PRESET	£675.00
RC5A-3	BELL TYPE VAR. SPEED AND PRESET	£425.00

ROTATOR	HARDWARE	
AR200AB	ALIGNMENT BEARING AR200XL	£17.50
KS505	ROTARY BEARING 11/2 " MAST	£19.95
GS-065	ROTARY BEARING 2" MAST	£29.95
GC-038	LOWER MAST CLAMP G-400, 600 etc	£16.95
9523	CHANNEL MASTER BEARING	£19.95
CK46	ROTARY BEARING 1.5-2.5 MAST	£34.95
1404	LOWED MACT OF AMD DOE OFDICE	000 00

ROTATOR	CONTROL CABLE
RC5W	5 WAY G-400RC, 800, 1000SDX PER MTR
RC6W	6 WAY G-250, 400, 600, RC KR500 PER MTR _£0.66
RC8W	8 WAY HAMIV, T2X 2000RC RC SERIES
	DED LITE

CARRIAGE: ROTATORS £7.50, ROTATOR HARDWARE £3.50, ROTATOR CABLE £3.50 UP TO OVER 20 MTS, OVER 20 MTS £5.00.

CARRIAGE CHARGES
Carriage is charged on all items. Small items, Plugs, Sockets etc by post £1.75. Antennas, Cables and larger items by LYNX from £6.00. Transceivers etc, next day delivery from £10.00. Overnight delivery can be specified at extra cost for other items. Same day

# 

ON THESE LEADING PRODUCTS:

IC-735



£196 deposit 9 payments £87 00



TH77E NEW MODEL £78 dep. 9 x £34.56



**TS440S** SUPER HF TRANSCEIVER £228 dep. 9 x £101.11



MVT5000 JUPITER II HANDSCANNER £50 dep. 9 x £22.11



IC-R7000 Surveillance Receiver £198 dep. 9 x

£87.88

TM241E NEW MODEL 2M MOBILE £58 dep. 9 x £25.67



C528 DUAL BAND HANDY Incl. Nicad & Charger and Expanded receive software

£87 dep. 9 × £38.22

NEW!

C5608D 2M/70cms

True twin band, simultaneous TX/RX

£649

£130 dep. 9 × £56.67



IC-R100 ICOM Miniature HF receiver/V-UHF scanner

£100 dep. 9 x £44.33

AR3000

Unique general coverage to SHF mini receiver

£153 dep. 9 x £68.00



**AR1000 SERIES TWO** UK's most popular handscanner

£50 dep. 9 x £22.11

**NEW C112E** 

£229

World's smallest 2M FM handy!



IC-R72 Super New General coverage receiver

£130 dep. 9 x £57.22

**NEW ICOM IC-W2 DUAL BAND HANDY** 

PHONE FOR PRICE Delivery February 91

#### 1991 MOBILE PACKAGE SPECIAL

ICOM IC-725 + MIC 5 Band Aerial & Gutter mount (for 20-17-15-12-10M) AMU400 400 watt Aerial matcher.

£759 the lot!! (Save £88.85) (Finance available - 0% finance not applicable)

#### BARGAIN **OFFER**

AMU400 400 Watt Antenna Matching Units by TAL. Ideal for Mobile and Marine Mobile. Handle 400 W PEP.

£49.95!!

#### IC-R1 ICOM **Pocket Receiver/** Scanner

**£80** dep. 9 × £35.44

Swedish Keys Back at last £79

#### STUNNING CASH OFFERS

Finance available subject to status. Typical APR 34.28%. Mail Order Finance also available — Please telephone any branch.

% finance available on selected items from our wide range. List of qualifying items on request or please 'phone.

CARRIAGE and INSURANCE ADD 26 UNLESS COLLECTING

#### **New "BONITO**

Reads colour Fax, etc. in 4096 colours.

RADIDCOM/PC for IBM Comp	2189
RADIOCOM/AM for Amiga	£189
RADIOCOM/AT for Atari	
SUPERSET for Commodore 64/128	£119
C64/128 Expansion Disk	£18.50
VLF VLF Converter	£39.95
OEMOOISKS	£7.99
VLF Active Antenna available s	soon!

**FULL DATA FREE ON REQUEST** SAE PLEASE

#### COMET ANTENNA

'The *effective* aerial' NOTE REDUCED PRICES

#### NEW

GPX2010 Highest Gain Dual Band Base antenna in the WORL D

7.9 Metres long 9.5dB/2M 13.2 dB/70cms £142.95
CDS150 DISCONE in S/Steel 25/1300 Mhz ONLY £59.95
CHL72S NEW 2/Band BNC whip for Dual Band Handhelds £11.85

NON RADIAL: Mobile antennas Independent of vehicle ground plans CHL21J 144/432 Mhz, Unity/2.15dB, 100W Only 29cms s long £14.49 CHL23J 144/432 Mhz 2.15dB/3.8dB 100W 0nly .44 metres \$15.95 CHL24J 144/432 Mhz 2.15dB/5dB 100W 0.8 metres long \$25.30 CHL250H 144/432 Mhz 3.0dB/5.5dB 200 Watts 0.95 metres long \$23.80

2x4 Series + Triband mobiles and less station automose 2x4M 144/432 Mhz 4.5/7.2dB 150 watt 1.53 metres ....... 2x4 SERIES & DUAL BANGERS featuring the selique super linear converter

2x4MAX 144/432 Mhz 8.5dB/11.9dB 200 Watt 5.4 metres "N" G. Fibre 2x4WX 144/432 Mhz 6.5/9.0dB 200W 3.18 metres Glassfibre

2x4FX Compact 144/432 Mhz 4.5/7.2dB 200W 1.79 metres \$55.80 BUPLEX & TRIPLEX Zinc alloy diseast CFX5140 50/144/432 Mhz 800/800/500 Watt PEP 55dB isolation

CF413N 432/1296 Mhz 500/200W PEP 55dB isolation "N" ... CF416 144/432 Mhz 800/500W PEP 60dB isolation \$26.80

R Series to evider poly. MONO BANDER MOBILE ANTENNAS CA285 5/8 wave 3 5.68 300Watt 1.32 Metres Base loaded ...£15.00 CA287C 7/8 wave 52.68 200W 1.89 metres double co-phase £22.50 CA430TM 3 x 5/8 wave 432 Mhz 6.8dB 150W 1.47 metres ...£29.95 MONOBAND BASE ANTENNAS

ABC21 5/8wave Ground Plane 144 Mhz 3.4dB 200W 1.4 metres ABC22A 2 x 5/8 wave 144 Mhz 6.5dB 2.87 metres ... \$36.00
ABC23 3 x 5/8 wave 144 Mhz 7.8dB 200 W 4.5 metres ... \$59.50
ABC71 5/8 wave ground plane 432 Mhz 3.4dB 54 metres ... \$21.56
ABC72 2 x 5/8 wave G 432 Mhz 200W 5.8dB 1.07 metres ... \$21.56
CA712EF 432 Mhz Twelve x Half wave! 9.5dB 3.10 metres ... \$55.00

NF 8.50 MHZ NR 6 30 MMZ CHA-5 Vertical with Loaded Radials for 80/40/20/15/10 M 200W SSB 5.29 Metres. Features triflilier wound toroidal core SPECIAL BFFER £199.00 52HB4 4 EI.HB9CV Beam 10.4dB for 50 MMz 400W SSB 3.2M

CBL30 HF 1.7 - 30 Mhz Balun 1:1 1kw ...

CRZ/DISCONE & MANOHELD ANTENNAS CRZ12DB A Unique wide band Active antenna 500Hz to 1500 Mhz 1.24

Metres with controller

CDS180 Discone 28-1300Mhz + TX 6/2/70/23

269.50 CRZ-07 Mobile Wide-band Active

New "Prestige" range of ultra-high quality antennas now in stock.

Send SAE for new catalogue and full price list

**HEAD OFFICE:** 

5 The Street, Hatfield Peverel, Chelmstord, Essex CM3 2EJ

Tel: 0245 381626/381673 Fax: 0245 381436

Hours: 9-5 (Closed Thursdays)

**GLASGOW:** Unit 17 Six Harmony Row Goven Glasgow Scotland 651 38A Tel: 041 445 3060 Hours: 8.30-5.30 Mon-Fri (closed Saturday)

WIGAN: Greensway Arcade Gerrard Street Ashton-in-Makerfield Wigan, Lancs Tel: 0942 713405

LEICESTER: DAVE FOSTER (Agent) Telephone: 0533 608189 Latest calls 8.30pm please!








For a good deal - a fair deal - the best deal

YOUR DROER CAN BE TELEPHONED WITH CREDIT CARD DETAILS & DESPATCHED IMMEDIATELY! FREE FINANCE ON MANY MAJOR ITEMS AT RRP. (Ask for details of qualifying items see examples above).

REALISTIC



Covers: 25 - 520 MHz Realistic And 760 - 1300 MHz 40-chann

400-Channel With Hyper Scan

£340 95

Realistic PRO-2006. Features ten 40-channel memory bands, a 10-channel monitor bank for temporary storage, plus search and favourite channel priority functions. Hyper scan doubles the scanning speed - 13 or 26 channels per second. Backlit LCD display with dimmer. AM, FM-narrow and FM-wide modes. Jacks: tape out, 3.5mm headphone, external speaker, external DC power and BNC aerial input. Memory backup requires 9v battery. Measures: 76 x 222 x 209mm. Mains operation (or 12 VDC cord, extra).

## **I6-Channel Mobile Scanner**

1000

Covers: 66-88, 136-174 MHz And 406-512 MHz Realistic PRO-2025. This scanner gives you direct access to different frequencies. You can select up to 16 channels to scan and you can change your selection at any time. Features automatic two-second scan delay, memory backup, priority channel and lockout function that lets your scanner skip over specified channels. Squelch and volume controls. Jacks: power, external speaker and aerial. 12 VDC neg. gnd. only. Measures: 45 x 140 x 175mm.





All The Action As It Happens Over 500 Tandy Stores And Dealerships Nationwide. See Yellow Pages For Address Of Store Nearest You.

InterTAN U.K. Ltd., Tandy Centre, Leamore Lane, Walsall, West Midlands. WS2 7PS Tel: 0922 710000

## laters & Stanton

FAST MAIL ORDER

25W 2M

 $0702\ 206835$ or 204965

**Price** 

Crash!

## .INCO

#### The Serious Alternative!

Join the hundreds of happy ALINCO users with one of these 1991 models.



#### **DJ-160E**

3 Watts 2m FM 140-170MHz
Rx •Key pad Entry •Rotary
tuning •Scanning
•12.5/75kHz steps •21
memories •DTMF •Battery
Saver •12v DC-DC •700mAh
Pack •Rapid charger •Tone
Burst •600kHz shift •Auto
Power Off •142 x 57 x 32mm
•Rubber Duck etc.



#### **DJ-120E**

2.5 Watts 2m •140-170MHz Rx •LCD Readout •10 memories •125kHz steps •1750Hz tone Repeater shift •12v DC-DC •Battery Saver •S-meter •700mAh Pack •AC Charger •Rubber Duck •165 x 60 x 30mm •Full UK Spec.



#### **DJ-560E**

SQUELCH 2m & 70cm 2W •130-174 & 400520MHz Rx •Key pad entry •Rotary tuning • 2 x Vol/Squ controls
•5/12.5/25kHz etc steps •DTMF
•Dual Watch •Scanning •Bell
alarm •40 memories •124 DC-DC
•Auto dial •AC charger
•700mAh pack •169 x 57 x 32mm
•Rubber Duck •Plus many other
features. •Phone for details.

**DR-112EM** 

2m FM ● 25 Watts ● 5 Watts Low Power ● 14 memories ● 6 channel steps ● 4 Scan modes ● 1750Hz tone ● Reverse repeater ● Memory skip ● Priority ● Call channel ● fist mic ● Mounting kit ● Built in speaker

ERA Mk II MICROREADER VERSION III SOFTWARE RTTY-CW



£154 **POST FREE** 

+ FREE DEMO TAPE!

#### SSB-CW-AM SONY SW7600

A serious protable receiver that will pull in AM broadcast and SSB DX stations from all over the world. Its pocket size makes it ideal for the traveller. Price includes universal AC PSU, Frequency manual and



£149 AC PSU CASE FREQUENCY

MANUAL

DIAMOND

DJ-460E For 70cms also in stock £229



The new DR 590E transceiver should be available by about the time you read this! Compare its features and you will see why ALINCO is growing from strength to strength in the UK. Send for details.

2m & 70cms • 45 Watts • 10 or 5 Watts low power • Dual watch • Full Duplex • Automatic Repeater Memory • 38 Memories • Auto Band Change • Reverse Repeater • 6 channel steps 5-25kHz • Brightness control • Priority • Bell Function • Detachable front panel option • Built-in speaker • Fist mic and full mounting kit • 150 x 50 x 178mm.

#### KENWOOD SPECIALIST DEALER



TS 950 Available from stock! NEW TS850

Best Deals! 12v Rigs + PSU Phone! Wide range in stock

		Normal	Special
H75	2m/70cms handheld	£398	£349
H25	2m handheld		£189
H45	70cm handheld		£219
H26	2m compact handheld		£219
M431E	70cm mobile	£318	£279
M231F	2m mobile SOW	£280	£240

Retail and Mail Order:

22 Main Road, Hockley, Essex SS5 4QS. Tel: (0702) 206835/204965

12 North Street, Hornchurch, Essex. Tel: (04024) 44765

T T T

VISA & ACCESS MAIL ORDER. 24 Hour Answerphone. Open 6 Days a Week 9am-5.30pm. Rail: Liverpool St./Hockley or District Line/Hornchurch

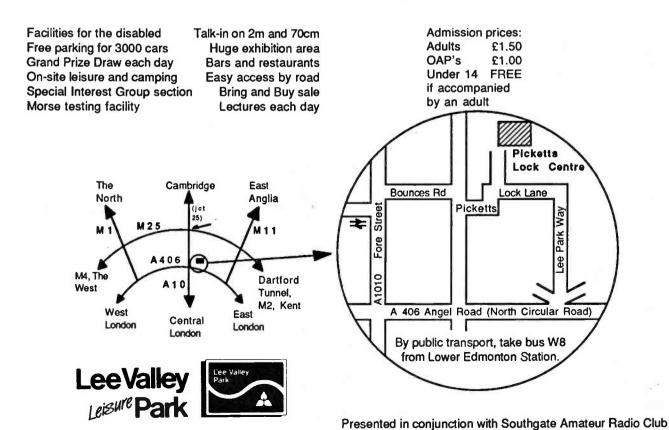
ALL MAJOR BRANDS STOCKED

Retail Only:

LARGEST IN SOUTH EAST



## Picketts Lock Centre, Picketts Lock Lane, Edmonton, London, N9 0AS.



Further details from The Secretary, 126 Mount Pleasant Lane, Bricket Wood, Herts, AL2 3XD. Tel 0923 678770

# COMMUNICATIONS COMMITTEE SMILE LOND

#### FOR MAIL ORDER PHONE 081-997 4476



Brenda G4VXL
Have you made a New
Year resolution Bernie?



Bernie G4AOG
Just to keep smiling

## AUTHORISED DEALER FOR YAESU, ICOM AND OTHERS

#### Bernie's New Year Message:

Ealing has for many years been the Amateur Radio Centre of London.

Ever since Brenda and I first opened our corner shop 14 years ago, overflowing with second hand junk and fresh coffee, this area has been famous with the amateur radio fraternity.

Other shops have come and gone, but the image that Brenda and I set up on how to run a friendly emporium, that flourished with goodwill and coffee, have never yet been equalled by our competitors.

Our shop at Hanger Lane, Ealing retains the same friendly atmosphere that has been our hall mark. I am still on call most days but if you phone and I'm out, leave your number and I'll call you back.

Best wishes for 1991 from B&B and all at A.R.E.

CALL US
NOW
FOR OUR
BEST EVER
PRICES

CALL: 081-997 4476

Opening Hours Monday-Friday 9am-6pm NOW OPEN SATURDAY 9.00-3.00pm LICENCED CREDIT BROKERS ARE Communications Limited, 6 Royal Parade, Hanger Lane, Ealing, London W5A 1ET. England Tel: 081-997 4476 Fax: 081-991 2565



## C.M.HOWES COMMUNICATIONS

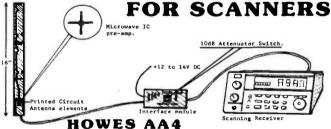
Mail order to:





EYDON, DAVENTRY NORTHANTS NN11 6PT Tel: 0327 60178

## ACTIVE ANTENNA FOR SCANNERS



The **HOWES AA4** Active Antenna gives full coverage from 25 to 1300MHz. It is designed to be the ideal solution for those requiring a compact, broadband antenna for use with scanning receivers. The AA4 features advanced technology with a low noise microwave IC amplifier.

- ★ Fully broad-band covering 25 to 1300MHz.
- ★ Low noise microwave IC (NF <3dB). Over 15dB gain, IP3 +15dBm.
- ★ Coax powering 12 to 14V DC at less than 20mA.
- ★ 10dB switched attenuator on the receiver interface board.
- 16 inches long, 1.2 inches wide. Easy to build kit or ready built modules.

If your scanner reception could benefit from the addition of a remotely located antenna, or you would like a much neater, more compact alternative to the ugly discone types, then the **HOWES AA4** could be just the job! You can read the review in the November '90 Short Wave Magazine. Excellent performance in a small space!

AA4 Kit: £18.80

Assembled PCB modules: £24.90

#### AA2 ACTIVE ANTENNA for 150kHz to 30MHz

The **HOWES AA2** is the active antenna to use for general coverage HF reception. Broad-band performance that does not tail off at the higher frequencies. The neat, compact answer for those with limited space, holiday use, mobile operation etc. Two selectable gain settings, local or coax powering (12 to 14V). IP3 +38dBm. Easy to build and much liked by customers!

AA2 Kit: £7.50 Assembled PCB: £11.50

#### CV100 - ADD SHORTWAVE TO YOUR SCANNER!

The **HOWES CV100** is a frequency converter that adds 100MHz to incoming medium and shortwave signals so that they can be tuned on a VHF scanning receiver. No mods are needed to the receiver. The CV100 simply connects between the HF antenna (AA2 etc.) and the receivers antenna input. It requires a 12 to 14V DC supply. Controls are provided for RF filter selection and three way (0-15-30dB) attenuator. A Plessey SL6440 double balanced mixer is employed for excellent strong signal handling. If you already own a VHF scanner, then this must be about the most cost effective way of adding medium and shortwave coverage with a decent standard of performance.

CV100 Kit: £25.90

Assembled PCBs: £35.90

#### RECEIVERS and TRANSMITTERS

Our range of amateur radio kits is an integrated, modular range. You can build one of our receivers and use this as an SWL. Later if you get your Novice or full transmitting licence, the relevant transmitting kits can be added to the receiver to form a transceiver. So if you build one of our amateur receivers now, you are already on your way to a fully operation amateur station of your own. Our kits include both simple CW (Morse) and more sophisticated SSB (speech) equipment. Accessory kits to provide extra filters, digital readout, plus ancillaries such as ATUs, SWR indicators, etc. are all available in our range. Why not send an SAE for a copy of our free catalogue?

**HOWES KITS** are produced by a professional RF design and manufacturing company. They contain a good quality printer circuit board with screen printed parts locations, full clear instructions and all board mounted components. Our kits offer the challenge and satisfaction of home construction with the reassurance of help if you need it.

PLEASE A00 £1.20 P&P to your total order value.

73 from Dave G4KQH, Technical Manager.

# Keylines

The editorial staff at PW Publishing are mostly experienced radio amateurs. We've all been licenced for some time and when we added our years as transmitting amateurs together - we were surprised to see that the total reached over 60 years!


In a way that figure is rather appropriate, as PW is approaching its 'diamond jubilee'. So, you'll realise that we (and our readers) regard that PW - we've been referred to as the 'traditional radio press' - reflects the proven way forward in our hobby in a very positive way.

As many of you will know, PW can trace its DIRECT and true ancestry back to 1922. Since appearing under its present name from 1932, the magazine has 'spawned' well known journals such as Practical Television (now Television), Practical Electronics and Everyday Electronics. What greater compliment could have been paid to Practical Wireless?

Back in 'the old days' - and I'm talking about 25 years ago! - we usually met on 1.8MHz 'top band' nets on a.m. transmitters built from PW designs. Although I'm not going to become complacent - I've always considered that this magazine rewarded loyal readers by providing good reading, interesting projects and ideas.

Finally, as the PW office is manned by a permanent staff - readers can 'phone us (and many of you take that opportunity!) and even come into the office. We also enjoying meeting readers at the many rallies and events during the year. So, don't forget that you count for a great deal as far as we are concerned.

This magazine is run by radio amateurs for radio amateurs, and the many aspects of amateur radio. We're not a one-man band! As the full-time editor, I'm only one member of the (full-time) team. Teamwork is the only way to produce a



good, well-balanced magazine. Readers are an essential part of that team, and we never lose sight of the fact that many readers also become part of our widespread band of authors too!

#### Join The Club

Many readers show what they think of PW by becoming postal subscribers. Our subscription list is steadily growing and we're particularly pleased to see how many subscribers are based abroad.

Our new 'PW Subscription Club' reflects (there's that word again!) how much we appreciate the support of readers in this way. There'll be special offers and many other advantages coming the way of readers who decide to 'join the club'. Not only are they assured of being able to get their magazine, they'll also receive it earlier. So, don't delay - take a look at our special offer NOW, and join the PW Subscription Club today!

#### Young Designers Competion

The Young Electronic Designers Award scheme has been supported - since it started a few years back - with the full backing of Texas Instruments Ltd. Now, I'm very pleased to report they have been joined by Mercury Communications to take the initiative boldly forward with a massive annual £100 000 funding package.

Many of our readers are involved in education in some way, whether it be schools, colleges or universities. The YEDA scheme aims to encourage electronic design innovation from young people in full-time education. The initiative has the full support from PW and I can only say to anyone interested - student or tutor that they should be fully aware of the potential provided by the scheme.

All schools, colleges and universities will be receiving an information pack on YEDA and - hopefully - many more entrants will be accepting the challenge for 1991.

Along with our sister publication Short Wave Magazine, PW was invited as long established members of the 'traditional radio press' - to their recent 'media' conference in London. It was at this conference that YEDA launched its newly refunded search for innovation by young electronic designers from anywhere in the

UK and full details can be found in this month's 'Newsdesk '91'.

I'm pleased to say that bearing in mind that some schools either can't or won't support such initiatives for various reasons - that YEDA will also consider applications from un-supported entrants on an individual basis. So, don't despair if you have an idea that could win an award - enter for the YEDA scheme, you never know, your school or college could relent. Entering the competition could be your way forward to a new career!

#### On Course For Success

Early autumn can prove a harrowing time for prospective RAE candidates. In years past, literally every large town either had an RAE course running in a local school or college or had one nearby.

Nowadays, with the financial constraints placed on local authorities and the emphasis placed on 'stand alone' non-subsidised subjects, the potential radio amateur often has problems. In the last few months I've received several requests for help from candidates who've found their courses cancelled. However, I'm pleased to say that suitable courses were found for most of them.

Bearing in mind the considerable contraction of the 'public service' element of further education, it's good to see a remarkable initiative from a large company (and a foreign one at that!) which plans to start an RAE course in January (details in 'Newsdesk '91', January issue).

Sony Broadcast Ltd., an associated division of the well-known Japanese company, are planning to run a course, the tutors being drawn from their Hampshire headquarters in Basingstoke. This initiative will hopefully encourage other manufacturers in the electronic and associated industries to follow suit

Texas Instruments, Mercury Communications and Sony Broadcast have ulterior motives of course! They know, that there is a good chance that people drawn into electronics - whether it be via amateur radio or by trying to win an award as an electronic designer - could either end up as their customers or even first-class employees of the future!

All efforts to this end from industry must be congratulated, along with the continuing efforts of others in further education. Our classified advertisement section carries information on various commercial and privately run correspondence courses. While on the subject, I must mention the unique video RAE course currently on offer by Peter Thornhill G3AKQ.

Peter's course - he's had many years of RAE tutoring experience - is a marvellous idea. Although he's not a professional 'video' man, Peter wrote, filmed, produced and edited the course himself. I've watched the result myself, and with 'oneman' efforts like G3AKQ's - amateur radio will survive and thrive!

73 DE Rob Mannion G3XFD

# Receiving You...

#### Dear Sir

Please have you any information and advice on Custom & Excise duty of the import of radio parts to the UK?

A friend in the USA sent me an Eimac 8873 tube for my SB230 linear amplifier. He marked it as a gift of no commercial value but the customs charged £54 duty. I don't know how they arrived at that amount.

I am writing to tell you this, and warn other PW readers to be very careful when radio parts are listed on custom labels.

#### Francis Rose G2DRT High Wycombe Buckinghamshire

Editor's reply: 'Personal Imports' from abroad have long been a problem. I've even suffered myself when special, long bodylength, 'T-shirt' type vests (not available in the UK) have been sent by a relative from the USA as gifts. I wear the vests to alleviate discomfort caused by my artificial arm 'harness'. However, this didn't stop the Post Office opening the parcel (which they charge the addressee for) and the Customs & Excise charging me more duty than the parcel was worth! And, to make matters worse, the Post Office give you a 'take or leave it service' when they seemingly insist on 'Cash On Delivery'. There appears to be no appeal

We'll look into this problem and hopefully will be able to publish some guidelines after we've consulted the 'experts', Fortunately where EEC countries are involved - it should become easier from 1992. We'd be very interested to hear from other readers who've suffered in this way.

Send your letters to the Editorial Offices in Poole, the address is on our contents page. Writer of the Star Letter each month will receive a voucher worth £10 to spend on items from our PCB or Book Services, or on PW back numbers, binders, reprints or computer program cassettes. And there's a £5 voucher for every other letter published.

Letters must be original, and not duplicated to any other magazines. We reserve the right to edit or shorten any letter. Brief letters may be filed via our Prestel Mailbox number 202671191. The views expressed in letters are not necessarily those of Practical Wireless.

#### Dear Sir

Recently I built the 'Marland' s.s.b. transmitter designed by G3RJV and published in PW between July, August and September, I have had a vast amount of fun operating it at about 10/ 15W into my 'doublet' antenna and getting very complimentary reports.

Among the stations worked are: EA6/G4VPG, LY2ZO, Y52WB, 9H1ARC, LAPXG, HG4P, N2RM and W9RE; all the QSOs were very good copy for relaxed and casual operation.

I have written to George Dobbs in appreciation of his design, and I'd like to thank PW for publishing it and making available the printed circuit boards. Now we need the

companion receiver (please don't be frightened of integrated circuits, most of us use them these days!)

#### Stewart Sims G3WQW **Burton Joyce** Nottingham

Editor's reply: It's very gratifying to receive letters like Stewart's. We were very pleased when readers told us they enjoyed building and operating the 'Marland'. It's been a popular project, and like the 'mini' QRP PW'Peanut' transceiver it has become a project for many clubs.

George Dobbs has started work on the receiver side of the 'Marland' and we hope to publish it in the autumn or winter of 1991 Incidentally, when I

suggested the original project - which eventually became the 'Marland' - to George, I specified that it should be based on 'discrete' devices rather than integrated circuits. I thought this was the best approach, because in the past I've had to abandon projects (on several occasions - to my disgust!) as the manufacturer had discontinued or modified a particular 'chip'! However, PW'listens' to its readers and I would be pleased to hear from anyone waiting for the companion receiver Come on now - you don't have to be 'discrete' unless you want to be! Sorry for the dreadful 'pun' - but the choice is yours and we await your comments!

#### Dear Sir

Well at last it has happened and it took a lady to tell them! The manners of some people at Radio Rallies are questionable - and I hasten to add - that not all the blame lies with the vounger ones.

With quite a serious leg condition, I've been kicked, suffered scraped shins, been prodded with articles and rods, and have rarely, if, ever received a 'pardon or excuse me' from the person involved.

Worst of all perhaps is when we get the people when the gangway is full - who have just met a long lost 'brother' and stand 'nattering' regardless of others who wish to pass by.

I've been told that I shouldn't go to rallies but you know, age is a great leveller, and it used to be said that 'manners maketh man'

Thank you Mrs Littlewood! R Williams Grantham Lincolnshire

#### \*\*\*\*\*\*\*\*

#### Dear Sir

I'm a s.w.l. and in my shack I have several short wave receivers, all 'home-brewed'. • I've also recently put up an antenna for 3.5MHz in my small garden. So, it was with • • interest that I read Paul Essery GW3KFE's article - 'Lower Frequencies in Smaller • Gardens' in the November issue of PW.

However, the article left me with a question after I read the following (and I quote directly): "Secondly it was noted that my house was wired up in accordance with the questionable PME (Protective Multiple Earthing) technique, and whatever I did would

Having read the article, I am now somewhat worried about the earthing system in my house. Should I, as the writer suggests, unplug my receivers from the mains, when • they are not in use? Or, does this only apply to transmitters? My home is wired in accordance with PME, along with the other houses in this area which are all less than nineteen years old.

What is "questionable" about the Protective Multiple Earthing system? I thought • it was the latest, and the best!

#### W. E. Naylor Parbold

#### Lancashire

Editor's comment: Mr Naylor has raised a very interesting question. Over the years I've heard many comments about PME, both 'for' and 'against' the system. Bearing in mind that it's the area 'board' which acts as a 'distributor' for the 'wholesaler' so to speak - we've approached the 'Southern Electric' Company (the successors to the Southern Electricity Board) for their comments in an article. We hope to have a • definitive answer for you very soon. I've no doubt that the article will raise a number of other questions, comments and opinions!

#### Dear Sir

There is a bewildering assortment of equipment on the amateur radio market. Many advertisements seem to assume that the reader is familiar with the type numbers and give very little detail.

I am sure that many readers of PW would appreciate a listing of the more popular models together with a potted specification. Will you consider this?

#### K. S. Seddon Stockport Cheshire

Editor's reply: Mr Seddon has come up with an excellent idea. I can remember the edition of Guide To Amateur Radio, written by Pat Hawker G3VA and published by the RSGB, carrying a section devoted to this very • • • subject. We'll work on it,

but in the meantime you may like to know that we have a list of equipment and ancillaries published in reviews in *PW* (since 1979) and *Short Wave Magazine* since 1987. From this list - if we've reviewed the equipment you're interested in - we can produce and send you a photocopy for 85p.

#### Dear Sir

Can you please ensure that subsequent *PW* offers, where a corner 'flash' has to be enclosed, that it is so positioned that it does not deface the technical literature you publish. I do not wish to have

paragraphs missing from any article overleaf, and not all your subscribers have photocopiers.

I realise that to have corner 'flashes' over your advertisers' pages would cause some adverse comments from them, but surely a small space could be allotted to, say, the top left corner space of a 'Book Service' page?

I should be pleased to receive your comments as I'm sure you must have received many other complaints from readers

Eric Lambert G3FKI Harrow Middlesex

#### Dear Sir

Please find a way for me to enter your competitions without having to deface my beloved *PW*!

Geoff Lamb GOLAM Staines Middlesex

#### Dear Sir

You are discriminating against your foreign subscribers. My *PW* arrived here on the 7th August and you want the competition entries by 9th August!

John Clarke G8LA Cauro France

Editor's reply: G3FKI, G0LAM and G8LA all have valid points. Steve Hunt, our Art Editor and designer, agrees with the suggestion regarding the corner flash on a 'Book Service' page. We'll aim to place 'flashes' there in future! By now, we hope that G8LA will have noticed that we have lengthened the 'closing date' for our competitions to allow for postal delays abroad. I wonder if the service will improve with the Channel Tunnel - or will mail travelling that way have to pay a surcharge? G3XFD

#### PLEASE NOTE THAT FROM NOW ON WE WILL ACCEPT PHOTOCOPIES FOR COMPETITION ENTRIES.

#### PRIZES...PRIZES...PRIZES

First prize winner can choose either a one year PW subscription or

£20 in vouchers for the book service.

The **two runners-up** can choose from either a six month *PW* subscription or £10 in book youchers.

Circle the 13 differences, fill in the form below and send your entry to PW Publishing Ltd., February 1991 Spot The Difference Competition, Enefco House, The Quay, Poole, Dorset BH15 1PP.

Closing Date 27 February 1991. The Editor's decision on the winner is final, no correspondence will be entered into.

Name
Address
Postcode
Subscription

## Competition Corner





#### **Services**

#### Queries

We will always try to help readers having difficulties with a *Practical Wireless* project, but please note the following simple rules:

the following simple rules:

1: We cannot give advice on modifications to our designs, nor on commercial rout of your designs, nor on equipment.

2: We cannot deal with technical queries over the telephone.

 All letters asking for advice must be accompanied by a stamped, self-addressed envelope-(or envelope plus IRCs for overseas readers).

4: Make sure you describe the query adequately.

5: Only one query per letter please.

#### Back Numbers & Binders

Limited stocks of many issues of PW for the past years are available at £1.65 each including post and packing.

Binders, each holding one volume of *PW*, are available price £4.50 each (£1 P&P for one, £2 for two or more).

Send all orders to the Post Sales Department.

#### Subscriptions

Subscriptions are available both for the UK and overseas. Please see current issues for the latest prices.

#### **Constructional Projects**

Each constructional project is given a rating to guide readers as to its complexity.

Beginner: A project that can be tackled by a beginner who is able to identify components and handle a soldering iron fairly competently.

Intermediate: A fair degree of experience in building electronic or radio projects is assumed, but only basic test equipment is needed to complete any tests and adjustments.

Advanced: A project likely to appeal to an experienced constructor and often requiring access to workshop facilities and test equipment for construction, testing and alignment. Definitely not recommended for a beginner to tackle on their own.

Components for our projects are usually available from advertisers. For more difficult items a source will be suggested in the article. Kits for many of our recent projects are available from CPL Electronics and FJP KITS, both of who advertise in the magazine. The printed circuit boards are

The printed circuit boards are available, mail order, from the Post Sales Department.

#### Mail Order

All PWservices are available Mail Drder, either by post or using the 24hr Mail Order Hotline (0202) 665524. Payment should be by cheque (overseas orders must be drawn on a London Clearing Bank), Access, Mastercard or Visa please.

#### Wireless Line

This is an information service for the radio enthusiast, updated each Friday. Calls cost 44p per minute peak. The number to ring is: (0898) 654632.

Vouchers (please specify)

## Newsdesk '91

#### **Club News**

Coventry ARS meet Fridays, 8pm at Baden Powell House, 121 St. Nicholas Street, Radford, Coventry. January 11 and February 1 are Nights on the Air and Morse tuition, January 18 is a Members' Slide/Video show, the 25th is their Annual Dinner and February 8 is a Quiz Night versus Tamworth ARS. Further details from Neil on Coventry (0203) 523629.

**Bristol ARC** meet Thursdays, 7.30pm at St. Aidans Scout HQ, Firtree Lane, St. George, Bristol. More details from **Steve Alder G0HTS on (0272)** 583441.

Thornbury & District ARC meet at the United Reformed Church, Chapel Street, Thornbury, 7.30pm. January 16 is an HF activity/natter night and February 6 sees a Visit from the Radio Investigation Service. Details from Tom Cromack G0FGI at Rose Cottage, The Naite, Oldbury-on-Severn, Bristol, Avon BS12 1RU.

Wimbledon & District ARS meet 2nd & last Fridays, 7.30pm in St. Andrews Church Hall, Herbert Rd, London SW19. January 11 is New Year Resolutions and the 25th is R(F) Burns Night (Working GM). Chris Frost G0KEB, 61 Selbourne Avenue, Tolworth, Surrey KT6 7NR. Tel: 081-397 0427.

Sutton & Cheam RS have a 3.5MHz AFS Team Contest on January 13, 'Linears' by John Stockley G8MNY on the 17th and a Natter Night in the Downs Bar on February 4. They meet 3rd Thursdays, 7.30pm at Downs Lawn Tennis Club, Holland Avenue, Cheam, Surrey, with Natter Nights on 1st Mondays in the Downs Bar. More details from John-Puttock G0BWV at 53 Alexandra Avenue, Sutton.

Stourbridge & DARS meet 1st & 3rd Mondays at the Robin Wood's Community Centre, Scotts Road, Stourbridge. Details from Dennis Body G0HTJ, QTHR.

**Norfolk ARC**: Wednesdays, 7.30pm. The Norfolk Dumpling, The Livestock Market, Harford, Norfolk. More information from **Mike Cooke on (0362) 850591.** 

Bromsgrove & District ARC meet 2nd Fridays at Avoncroft Museum of Buildings & Arts Centre, Bromsgrove. More details from Trevor Harper on Bromsgrove 33173.

Acton, Brentford & Chiswick RC meet 3rd Tuesdays, 7.30pm. Details from Paul Truitt G4WQO on 071-938 2561.

Torbay ARS meet Fridays at the ECC Club, Newton Abbott. RAE and CW Classes on January 11, 25 and February 1, 8. January 18 is Construction Cup Competition and February 15 is their AGM. Walter G3HTX on (0803) 526762.

Plymouth RC meet Tuesdays, 7.30pm at the Fredrick Centre, Plymouth. RAE classes with Peter G6ZKQ and CW classes with Jack G3GZQ. Also C & G Examination centre. Peter G6ZKQ would like to wish all those who took the RAE in December the best of luck in their new hobby. Details about the club from Peter G6ZKQ at 21 Elmbank, Buckfastliegh, Devon TQ11 0DN. Tel: (0364) 43433.

#### **Highest Amateur Station**

On Tuesday 20 November 1990, Alan Ingram G10YM believes he was the first station to operate on 2m from the top of the Canary Wharf Tower in London's Docklands.

Rising some 51 storeys (244m high), being the tallest building in Britain, he had the opportunity of going to the top. Operating a Yaesu FT-23 hand-held with a quarter-wave whip, he put a call out on 145.500 with the QTH details.

Many stations called in, and during the short spell, he was only able to work six stations, the furthest being G6YWT at Fleet in Hampshire. Unfortunately, the combination of construction noise and the extreme cold (it was 6° colder at the top of the Tower, than at ground level), he had to cut short the operation.

QSL cards were sent to each of the stations, as a memento of the first amateur radio operation from the Tower.

#### Terrabyte Electronics

Computer memory chips are increasingly traded as a 'commodity'. The price advantage this brings only filters down gradually to end users. Now Terrabyte will buy memory at international commodity prices and sell it directly to those users. Memory bought this way will cost as little as half the price currently prevailing at retail. This will be especially good news for computer owners upgrading to take advantage of memory hungry software such as Windows 3.

Further information from:

Peter Lioncourt 31 Laundry Lane Wytham Oxon OX2 8QQ Tel: (0865) 794848

#### **Calling All Radio Enthusiasts**

Would-be radio Hams searching for a way to gain their Radio Amateur Licence 'A', can study with leading distance learning college RRC to sharpen their skills before taking the Radio Amateurs' Examination.

Enthusiasts will be aware that the Home Office requires all Radio Amateur Licence applicants to have passed the Radio Amateur's Examination. The RRC City & Guilds programme covers both Parts 1 and 2 of the course and prepares students for the examinations which are held in May and December of each year.

The RRC programme covers the following subjects: Licensing conditions; transmitter interference; operating practices and procedures; electrical theory; solid state devices; radio receivers; transmitters; propagation and aerials and measurement.

Michael Sole, an RRC student, recently completed both stages of the examination gaining a credit in each. Enabling him to obtain the 'B' Licence. Michael, a retired Dental Surgeon from Epsom, Surrey, decided to take up amateur transmitting as a hobby. The course brought back many memories for Michael who joined the Army's Royal Corps of Signals in 1946 as part of his National Service.

Michael is now looking forward to completing the Morse code examination before applying for his 'A' Licence

For further details, contact:

RRC, Tuition House 27/37 St. George's Road, London, SW19 4DS Tel: 081-947 2211

#### **Auction**

Alton Communication Engineers Ltd. and Communication Development Specialists Ltd., will be moving premises. Thousands of items are for sale at auction or by prior arrangement.

The auction takes place on Tuesday 12 February, from 1pm onwards, viewing 9.30am to 1pm.

To be held at Herriard Village Hall, Herriard, Nr Basingstoke, Hampshire (off A339). Bar and refreshments available. Stock to include: two-way radio equipment (new and used), masts, towers, power supplies, tone signalling equipment, test equipment, tools, furniture and office equipment.

For a list of products, telephone (0256) 83528 or (0256) 82377. Or send an s.a.e. to: Unit 4, Summerlea Court
Southrope, Herriard, Basingstoke, Hampshire RG25 2PL

## Newsdesk On Marian Nunica-

#### **Young Electronic Designer Awards**

The Trustees of the Young Electronic Designer Awards (YEDA) recently announced that Mercury Communications Ltd. would become joint sponsors of YEDA. Texas Instruments Ltd. have sponsored the scheme for the past five years and had guaranteed YEDA's survival in 1991. The new joint sponsorship arrangements provide long-term security for YEDA.

Details of the revised time schedule for YEDA 1991 were also announced, as was the decision to hold the finals at a new venue. Following the regional judging during the first term of 1991, the finals will be on Wednesday 3 April at the Science Museum in South Kensington, London. There will then be a public exhibition at the Museum on April 4 and 5.

As part of its commitment to the project, Mercury Communications will provide a new Mercury 'Planet' Award for environmentally aware technology, open to all catagories. This will compliment the existing Texas Instruments award for the project with the greatest commercial viability, a category also open to all YEDA entrants and carrying a cash value of £2500 for the educational establishment sponsoring the winner.

The two-day exhibition of all the finalists' projects will be held adjacent to the 'Exploration of Space' area by the museum's entrance, where an estimated 25 000 visitors will view the display.

The exhibition will publicise the high standard of design and innovation regularly achieved by YEDA entrants. The opportunity to view the projects should encourage even more young people to turn their minds to developing useful and creative devices to improve further the quality of life.

Public recognition by members of the Royal Family, by Government and by the CBI, has been given to YEDA for its role in making young people more aware of the commercial requirements of the electronics industry and of the opportunities available to innovative designers. The sponsorship support of Texas Instruments and now of Mercury Communications will secure that role into the next century.

For further information, contact:

The YEDA Trust 24 London Road, Horsham, West Sussex RH12 1AY Tel: (0403) 211248

#### **Congratulations!**

All of us here at *Practical Wireless* offer a great big Congratulations to Mr T. H. J Baddeley G1YQF, who took the RAE on his 80th birthday, 11 May 1987. On the 9 October last year he took the Morse test and passed. He now awaits his G0 callsign. Quite an achievement for someone at 83 years of age! He is now looking forward to going on the h.f. bands with his KW-2000.



#### **AREN National Disaster Exercise In Ireland**

AREN (Amateur Radio Emergency Network) recently demonstrated the potential of amateur radio in a disaster situation to various state agencies in the Republic of Ireland. The Department of Communications, Environment, Fire Services and Civil Defence had senior representatives present at the AREN operational headquarters in Dublin City.



The main call-in station ElORTS was active on 3.650MHz. To give the exercise an added dimension and also to involve 'B' licencees, regional nets were set up all over the country with 144MHz stations reporting to their local h.f. controller, who in turn, relayed all station callsigns to ABEN HQ.

There was also a local 28MHz net, a FSTV demonstration (located and transmitting to HQ) from the Wicklow mountains, and also a packet station which downloaded hard copy and other data from regional digipeaters.

The whole exercise lasted approximately two hours and Con Hunter EI9V, President of the Irish Radio Transmitters Society, reported that visitors to the exercise were extremely impressed at the smooth and disciplined way the demonstration had proceeded.

It is expected that talks on setting up a co-ordinating committee consisting of the interested State agencies and AREN representatives will now progres as a result of the exercise.

#### 'Gulf Link' -Extended Again

BBC World Service recently extended its 'Gulf Link' programme on the air for an extra quarter of an hour every day. The special programme, launched after Iraq's invasion of Kuwait, now runs for 45 minutes daily, including weekend editions.

Freed British captives have described the programme as a lifeline and some have reported how men huddle around their radio sets in the hope of hearing a message from their families.

"Since we launched 'Gulf Link' as a personal link back home for English-speaking people trapped in Iraq and Kuwait, we've broadcast thousands of messages" said Elizabeth Smith, BBC Controller

English Services. "Calls from friends and relatives are still coming in at the rate of hundreds a week, and this extra broadcast time will enable us to put their messages on the air as quickly as we can," she added.

'Gulf Link' can be heard in Iraq and Kuwait on special frequencies as an alternative to mainstream World Service English Language output. The programme is broadcast daily at 1645GMT with a repeat the following morning at 0415GMT.

The telephone number for anyone wanting to send a message is **071-257 2373**. It will either be recorded for broadcast or, if preferred, read by a BBC presenter. Messages can also be sent to the programme on a special FAX number **071-836 5195**.

#### Five Star Connectors

Two versions of retrofit latch header shields which convert AMP unshielded connector leaders, are available from Five Star Connectors.

Designed for use with AMP latched headers to convert unshielded headers for use with earlier shielded sockets, styles are available for free or board mounting direct soldering to p.c.b. ground planes. Both cover the range of AMP connectors with between 20 and 60 pins.

For further details, con-

Five Star Connectors Edinburgh Way Harlow Essex CM20 2DF Tel: (0279) 442851

## Newsdesk 191

#### **G4NKH Buyers & Sellers Wanted**

Somewhere, someone is after the item you intend to sell. Through the G4NKH Buyers & Sellers Register you can list as many items as you wish for the annual registration fee. You may wish to turn those surplus items into hard cash, or maybe you are looking for an exchange.

All radio amateurs, short wave listeners and computer buffs have, at sometime, equipment to sell. Regular daily updates, specific, itemised equipment, either by make or compatibility are freely available to enquirers.

For the price of a first class stamp, you will receive the latest updated selling list on the equipment you are looking for.

Simply send a large self-addressed 9in by 4in envelope with a first class stamp a list either the general type of equipment you seek, or specifically state the manufacturer and type number.

Annual registration fee is £8.00

G4NKH Brian Smith 42 Arnott Road Blackpool, Lancashire FY4 4ED Tel: (0253) 62925

#### The Matelect PCI-3 Picoammeter

To compliment their range of current calibrators, Matelect Ltd. recently announced the launch of the PCI-3 picoammeter. The PCI-3 offers impressive specifications at a very competitive price. The use of state of the art analogue circuitry gives this Britishbuilt instrument a resolution of 0.1pA on its lowest range with an accuracy better than 0.3%. The accuracy rises to 0.05% on

the higher ranges. Eight ranges allows the PCI-3 to measure up to 20mA. Full manual or digital auto-ranging is incorporated. A four and a half digit l.c.d. is used to display the current or its logarithmic value. Analogue outputs of the log and linear values are also provided, the log feature being ideal for chart recorders.

The PCI-3 is available in a rugged instrument case with optional handle or as a rack mounting unit. A unique 4-20mA loop option is available for industrial users

#### A Safe Oscilloscope

Using conventional oscilloscopes to monitor high voltages and currents can prove hazardous for both the user and the equipment under test. Anyone servicing mains-operated equipment, designing power supplies or working with digital or analogue control systems will have experienced difficulties.

The new BWD POWERSCOPE II™ available from Tandem Technology Ltd., has been designed specifically for these applications and can be used safely up to 15kV. All controls are insulated and the input terminals are recessed. Four 30MHz Differential Input Channels are provided with a CMRR in excess of 86dB and input

sensitivities as high as 20mV/div. Trigger signals can be displayed using a convential single-ended channel

Sophisticated triggering and referencing allow the direct readout of phase relationships between channels or with respect to the line supply. The voltage or current signals applied to Channel 1 and 2 can be multiplied to allow dynamic power measurements.

This rugged product is compact and can be powered from a.c. sources between 90V and 264V/45 to 440Hz, d.c. 100V to 350V or its own self-contained battery pack.

For further details, contact:

David Sawyer on (0243) 532766



#### **New Range**

A new range of UK designed and manufactured ROM emulators are now available from Hertfordshire-based SMART Communications. These products provide a low-cost alternative to blowing and erasing EPROMS during the development of PROMbased and embedded microprocessor boards. The range consists of three basic variants with 256kbit, 512kbit and 1Mbit capacity and prices, commencing at £99.00.

The PROMulator contains many innovative features which include flexible configuration and architecture with high-speed download - speeds of 100kbits per second being readily-achieved. Special safety features to prevent damage to the board and utility software with a full screen editor are also provided.

The flexible configuration permits emulation of a
single 2716 EPROM on an
8-bit bus through to four
27010 devices on a 32-bit
bus and any combination
in between. The flexible
architecture allows SMART
communications to offer
configurations for registered PROMS, 16 bit devices and access times
down to 45 nanoseconds.

These rugged products have many applications in the Electronic, Education, Communications, Computer and Manufacturing Industries.

Further details from: Bill Upsdale on 081-441 3890

#### **Personal Computers**

STC Electronic Services has introduced a range of high performance AST Personal Computers to suit various users. The AST Premium 386 SX/16 is designed as a platform for standard 8/16-bit applications. It incorporates AST's 32-bit Cupid CPU architecture and the Intel 80386SX processor (with memory cache). The machines are easily upgradeable with a range of 80386/80486-based AST FASTboard CPU cards available for processor-intensive applications. Three models are available - a 3.5in. floppy 3V version, the 5.25in. 5V and the 45V which offers a combination of 5.25in. floppy and 40Mb hard disk. All models have VGA graphics as standard and a disk access time of 28ms.

The top of the AST Premium 386/33 range is an 80386-based micro computer system running at 33MHz. The 386/33 uses a modular design and includes a processor card with a 33MHz Intel 80386 processor, 2MB 32-bit 80ns SIMM memory, 32KB of very high-speed zero-wait state cache RAM, support for the 33MHz 80387 maths co-processor or the 33MHz Weitek 3167 floating point processor.

The AST Premium 486/25 makes available mini-computer and workstation power in a PC environment. It is based on a 25MHz i486 microprocessor which features 8kB cache memory and an 80387 maths co-processor integrated on the chip. The 486/25 is an ideal machine for applications such as Lotus 1-2-3 and AutoCAD. It also supports the Weitek 4167 co-processor for specialised application such as CADKEY 3 and ANVIL-5000pc.

In addition, the versatile AST Premium models also meet the requirements of operating in MS-DOS, MS-OS/2, UNIX and XENIX.

For further details, contact:

The Computer Products Group STC Electronic Services, Edinburgh Way, Harlow, Essex CM20 2DF. Tel: (0279) 626777

#### The Alba Radio Group

Alba Radio Group's list of events for 1991 will be available early in February 1991. Included will be amended details regarding their On-Going Awards, a list of the single event awards, details regarding a brand-new award (in colour) and an information pack on some of their locations.

Can you please enclose a couple of 2nd class stamps when replying to:

Paddy GM3MTH 9 Ramsay Place Coatbridge Lanarkshire, Scotland.

#### Stolen Equipment

Due to a 'Break-in' during the period of 28/29th November 1990, a quantity of amateur radio equipment was stolen from David Kiellor G0CJL, which included:

Yaesu FT-902 DM, minus the mains plug and lead and connecting plug, serial number 1H200025

Yaesu FC-902 Antenna tuning unit s.n. 1H220210 Yaesu FTV-901 Transverter, 430MHz and 50MHz modules + 144MHz s.n. 9K050644

Yaesu FV-901DM Scanning v.f.o. s.n. 1C060241

Yaesu Power supply unit s.n. 0L060489

Yaesu FT-290R and Binos 30W amp s.n. 4F360950 Yaesu World-time clock

President Madison CB converted to 10m s.n. 03001562 F50 frequency counter, to 30MHz

Luton Police Station would be interested if anyone has any information, tel: (0582) 401212, and a reward of £100 is payable on the return of the equipment.



#### **Levell Electronics**

Levell Electronics Ltd. has recently joined the Advanced Electronic Technologies Ltd (AET) Group, Levell has been an established manufacturer of test and measurement equipment for nearly 30 years. Its core products are RC oscillators, insulation testers and a.c./ d.c. voltmeters which are sold into a wide range of markets. Other Levell products include capacitance meters, multimeters and thermometers.

Levell will continue to manufacture these products and the substantial investment being injected by AET, promises improvements to existing products with more new products being launched in the future. Sister companies in the AET Group include Digitron Instrumentation Ltd.

Since joining, Levell has moved to the AET Headquarters based at Technology House, Mead Lane, Hertford, Herts. The new Sales Manager is Nick Bebbington and he can be contacted on (0992) 501231.

#### **New Power**

ewsdes

A new high-frequency module for Bruel & Kjaer's Type 2123 and 2133 signal analysers broadens applications areas in underwater acoustics, transient analysis and fast analysis of stationary signals.

With the ZT 0318 high-frequency module the analysis range of Bruel & Kjaer's realtime frequency analysers is extended by a factor of eight.

The module can be installed in either analyser to enable single-channel spectra to be measured in realtime at higher frequencies. Of particular value in underwater acoustics measurements, are the increases in octave and 1/3-octave analysis maximum centre frequencies to 63kHz and 80kHz respectively. Excellent for QC applications are the available 1/12-octave analysis up to 21.8kHz for either one of two channels, and 1/24-octave analysis up to 11.1kHz single-channel.

Installation of two modules in the dual-channel analyser similarly extends the realtime frequency range of dual-channel measurements.

The high-frequency digital filters of the ZT 0318 are in accordance with ANSI S1.11-1986, IEC 225-1966 and DIN 45652.

Measurements via the ZT 0318 are simply added to the screen display. All analyser post-processing capabilities can be applied to the high-frequency data. Although the new module significantly advances the analysis power of the instruments, there are no changes in operation.

The new module broadens the scope of Bruel & Kjaer's highly-successful 2123 and 2133 analysers, which

offer wide-ranging facilities for noise and vibration measurement in realtime, and incorporate post-processing and storage capacity to make the computer redundant in most applications.

For further information, contact:

Les Minikin **Bruel & Kiaer** (UK) Ltd 92 Uxbridge Road Harrow HA3 6BZ Tel: 081-954 2366



Global Specialties' comprehensive range of Breadboards carries a lifetime guarantee. If they fail to meet your requirements they are replaced without question. All of the solderless interconnecting systems make designing, developing and testing of electronic circuits faster, easier, less expensive and consequently more enjoyable by reducing the work involved in transferring circuits from drawings to final designs. Further help is provided by 'Scratchboard', a workpad that allows designs to be quickly sketched for permanent record, while 'Matchboard' is a pre-drilled p.c.b. for producing a finished circuit. While stocks last, Global are supplying FREE 'Scratchboards and Matchboards' with all orders for their Experimenter 300 Breadboard.

A Lifetime Guarantee

A full range of breadboards are readily available and offers: no solder spill, dry joints or burns; quick cost effective development and test; component lead sizes from 20 to 26s.w.g. and standard 22s.w.g. solid hook up wire; plug-in 8 to 40 pin d.i.p. packages, including microprocessors; common and, 'bussed' tie-points for components leads and power connections. Applications include Professional Design and Development, Education and Hobbies.

For further information, please contact:

Justin Stanyard, Global Specialties, Rackery Lane, Llay, Wrexham, Clwyd LL12 0PB. Tel: (0978) 853920 Practical Wireless, February 1991

#### **FOC Jubilee 1991**

To commemorate the 200th anniversary of the birth of Samuel F. B. Morse. the First Class CW Operators' Club will hold a special Jubilee activity period for members and non-members alike, using c.w. throughout the world. It is not intended to be a pure contest, but more of a celebration of Morse code and its use in world-wide communication

It will commence on Saturday 27 April 1991, the actual anniversary date. Morse was 80 years old at the time of his death so the requirement (task) for FOC members is to work 40 FU and 40 DX members in 40 days. Non-members should attempt to work as many FOC members as possible within the 40-day period.

During the weekend of 27/28 April 1991, station G4FOC will be especially active, contacting Jubilee participants and other special event stations celebrating the birth of Samuel F. B. Morse

Full details are as follows:

Date/Time: 0000GMT Saturday 27 April 1991 to 2400GMT Wednesday 5 June 1991.

Frequencies and Mode: 1.8MHz - 28MHz (except WARC bands), c.w. only.

Eligible Entrants: All IIcensed operators.

Exchange: Send RST plus club initials if appropriate, e.g., 599 FOC, 599 GORP, 599 HSC.

Scoring: Total number of **QSOs** 

Logs: Use any convenient log sheets/log books, giving details of callsign. date, time, frequency and reports exchanged, together with club member details if appropriate.

Address for entries and closing date: Entries should reach Peter Miles G3KDB, PO Box 73, Lichfield, Staffs, England by 5 July 1991.

Awards: (a) For nonmembers of FOC, an engraved paddle to the station contacting the greatest number of FOC members within the 40-day period, (b) For members of FOC, a plaque to the station contacting the greatest number of non-members active in the Jubilee, and to the station completing the members' task first.

## Practical Wireless, February 1991

#### SPECIALISTS IN DRESSLER **ACTIVE RECEIVE ANTENNAS**



50-1500MHz Now UPGRADED Sept 90

'N' Type Connection

Gain 11.5dB Noise 3.0dB Intercept point 3rd Ord +21dbm



£159.00

Now with fully tuneable interface.

#### **EXCITING NEW SHORTWAVE ACTIVE ANTENNA ARA 60**

30 Kc/s to 60MHz up to 100MHz.

Size: 940mm high 64mm diameter

Gain: 11dh

Intercept point 3rd order + 44dbm

**AVAILABLE BY DECEMBER** 

£159.00

Also a wide range of masthead pre-amps available for most V.H.F. and U.H.F. frequencies. including scanner pre-amps from £89.



#### 191 FRANCIS ROAD LEYTON - E10 6NQ - LONDON

TELEX 8953609 LEXTON G PHONE 081-558 0854 081-556 1415 FAX 081-558 1298

24hr Hotline ansaphone No: 081-558 0854

OPEN MON - FRI 9AM - 5.30PM OPEN SAT - 9.30AM - 4.30PM INTEREST FREE HP FACILITIES AVAILABLE PROMPT MAIL ORDER ON MANY ITEMS



刀

M

M

O

П

M

刀

O

Ž

0





U

M

D

П

O

Prices correct at time of going to press. Please phone for latest

Or contact your local agent anytime on the following numbers: Stuart (Bromley, Kent) 0860 634526. Terry (Biggleswade, Beds.)

#### SPECIAL OFFERS



INCLUDING ARA 60 + ARA 1500(N) £3,995

#### IC-R7000



INCLUDING ARA 1500(N) 9999





INCLUDING ARA 60 £855

#### **KENWOOD R5000**



INCLUDING ARA 60 6883

#### **KENWOOD**



NEW TS950 TRANSCEIVER SP.O.A.

S

U

т

П

П

П

刀

AESU

ALSO PANORAMIC DISPLAY SM 230 STATION MONITOR AVAILABLE P.O.A.

Kenwood R5000 + ARA 60	2899
Kenwood R5000	£799
VC20 Converter	£160
TS680 HF + 6 Mtr inc. Microphone	
TS440 inc Auto ATU inc. Microphone	
TS940 inco Auto ATU	£2,000
TS790 2/70 + SAT	P.O.A.
TM241 2mtr FM NEW	
TH77 Dual Band Handie	
TR751E 2mtr Multimode	
LOWE HF 225 receiver, 30KHz-30MHz	

#### **ICOM**



H.F. TRANSCEIVER CP.O.A.

£385.00

HH46 Speaker Mic

All ICOM stocked including accessories IC 229E/H IC 970E/H COMPLETE IC 2SE IC 3220E/H

IC 2SET VHF/UHF IC 4SE/SET IC 2400 BASE STATION IC 2500 NEW MODEL IC 765 IC 1275 ALPHA 6 23cms Base IC 735 IC 725 50 MHz 6 CHANNEL IC 272 IC 21 IC 726 IC 751A HANDIE IC 100 + SSB

SPECIAL OFFER - ICOM R1 RECEIVER £399

including the following accessories: HP4 Headphones, CP12 Car Lead, BP90 Battery Box & 2 Carry

#### STANDARD

1	WE ARE STANDARD AUTHORISED DEALER	
	C500 DUAL BAND	£335
	C150 2 MTR	£230
Ŋ	C528 DUAL BAND	£379
1	AX700 SPECTRUM RECEIVER	£575
	New Model	
ı	C56080 Dual Band Mobile	£650

#### YAESU



FRG 8800

HE RECEIVER £585.00

VHF CONVERTER..... FRG9600M 60-950MHz......£500

#### LARGEST LONDON YAESU STOCKIST

FT747GX COMPLETE WITH FILTERS & FM ...... £549 UK SUPPLIED

FT736R + X500 DIAMOND ANTENNA. FT470R (inc. Nicad & Charger).. FT767GX inc. 2 mtr Module. £1599 FT23 + Nicad + Charger... £239 FT411 Nicad + Charger .... £249 FT470 inc. Nicad/Charger .. £375

#### JRC-NRD

NRD 525 HF RECEIVER Special Price Inc. ARA 30 £950 without

#### **SCANNERS**

AON	
AOR 1000 Mk III 500Kc-1300MHz no AOR 3000 FM/AM/SSB AOR 1000 Mk II AOR 2515 5MHz-1500MHz	£695 £239
	STANDARD AX700 PANADAPTOR DELUXE £575.00 INC. PSU
	FRG 9600 50 - 950 MHz £500.00 INC. PSU



#### R.N. Electronics 28 to 50MHz Transverter

Since building the PW 'Meon' Richard Ayley G6AKG has been 'hooked' on 50MHz, so we thought he was the ideal candidate to review the R. N. Electronics transverter.



"Six metres isn't worth the effort," I heard one fellow say above the din of my last rally. How wrong could he be, 50MHz DX doesn't stop with the passing of the summer Sporadic-E!

After successfully building and using no less than three 'home-grown' transverters since the band was released, I feel well qualified to comment. So when I was asked by PW to review one of those nice, shiny 50MHz transverters from R. N. Electronics, I leapt at the chance, as any red-blooded six metre devotee would.

#### Long Nets

I use 50MHz for everything that I would do on 144MHz. The only difference is you can always find a quiet frequency for one of those five-hour long local nets, generally without comment from other band users! It's also quite good for going around, or over obstructions, showing many of the characteristics of h.f. groundwave communications.

Best of all, there are those winter jewels of DX from across the 'pond'. So with all this, and with the six metre-induced adrenalin pulsing through my Class B veins, I feverishly unpacked the transverter. It was supplied in a very substantial double cardboard box of the type that will make two nice junk boxes - I've no doubt that you know the ones I mean.

#### First Impressions

My first impressions were that the man who designed this transverter means business. A really professional paint job, in black gloss with a simple, but 'classy-looking', anodised front plate. Protruding through the front plate is a single l.e.d. which glows red when power is applied to the transverter, changing to green when the unit goes to transmit.

I thought that if the inside looks as good as the outside, then I'm in for a treat! After removing six countersunk machine screws, I wasn't disappointed. It was a delight to the eye, a very professional layout. It also used standard discrete components, and that's something you don't find in many of the latest amateur 'black boxes'.

Why do I consider this to be important? You would soon find out if you had to repair the unit after a 'near miss' lightning strike or the more likely 'static build-up' associated with 'thundery weather'. It's generally cheaper and easier to repair 'discrete' component-equipped gear.

#### Construction

The internal construction of the transverter is worth a mention. The main transverter p.c.b. is placed in the bottom of the 190 x 120 x 55mm diecast alloy box with the p.a. stage mounted on the lid. The idea of using the bottom half of a smaller diecast box, bolted over the p.a. to enclose the assembly, is one that I shall remember for my own projects.

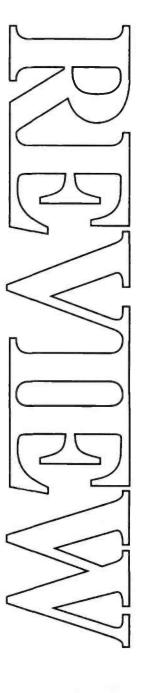
While looking around inside I decided to remove this cover to reveal the p.a. stage. I was a little surprised at first glance, as the quality of construction for this stage certainly did not match that of the unit's main p.c.b. I'm sorry to say it reminded me of some of my prototypes, but having said that, it was mechanically OK, and I was soon to find out that it worked well.

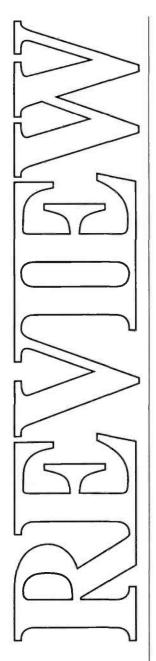
#### Instructions

My attention was then drawn to the operating instructions - comprising a neatly folded A4 sheet. To my amazement, there before my very eyes was a circuit diagram - minus the p.a. stage. Perhaps my comments about the prototype were not so far off the mark. Anyway, the circuit diagram made my job a whole lot easier as I wouldn't have to guess how the transverter operated.

One feature of the transverter impressed me immediately. It was the ease of which the transverter could be configured to operate with just about every type of p.t.t. system likely to be encountered. This includes the more usual type of r.f. control with a hang-time of 0.8s.

This, combined with the wide range of drive levels that it can handle (0.5W to 20W), must make it one of the most versatile transverters I've come across. The operating instructions seemed simple but are comprehensive and well-written.





#### **Legendary Performance**

The heart of the transverter is a single SBL-I double-balanced mixer. The SBL-I is used both for receive and transmit, meaning that the internal switching is a little more complex. However, this is the approach I've taken myself on 'home-grown' transverters, as the price of the SBL-I type mixers make them a bit of a luxury to include two.

There is no doubt to the legendary performance of the chosen mixer, particularly in receiver technology. They are also by far the easiest and most effective method of providing clean transmitter mixing.

Their other advantage is that they don't need a really 'super clean' local oscillator source. This means that little or no effort has to be put in, other than providing the right level of local oscillator drive. With this transverter, the local oscillator is provided by a very simple, two-transistor Butler type oscillator.

The receiver stage line-up consists of a more than adequate BF981 dual-gate m.o.s.f.e.t. preamplifier. This feeds the SBL-1 mixer, via a multistage filter fitted with two traps. This filter is obviously to provide spot attenuation for 'close in' mixer products and is used on receive and transmit.

#### **More Complex**

The transmitter line-up is a little more complex. The design consists of a power attenuator network, which is switched out during receive. This feeds the SBL-1 via an adjustable *pin* diode attenuator, giving a variable drive control.

After the mixer and the traps, which are also used on receive as previously mentioned, the transmit signal is fed to the p.a. driver circuitry via a bandpass filter.

All the filtering is necessary believe me, particularly if you intend to boast about spurious emissions that are better than -60dB! The transmitter driver circuitry itself is a little unusual, in that it consists of quite a complex push-pull amplifier arrangement.

This amplifier then feeds two stages of quite conventional power amplification using two Motorola 'plastic-power' type transistors. This is the

first time I'd seen these used above 27MHz, and they certainly make for easier mechanical mounting than the more usual 'capstan' style.

#### **Check Out**

The next thing to do was button up the case and try the unit 'on-air' and through some test equipment. The only quick test I could try, using my company's measuring equipment, was to check the unit's output for spurious emission.

This is quite a useful test for any 50MHz transverter, as failures in this area will make you very unpopular with the local Band II f.m. listeners! I'm pleased to report that all spurious emissions were well below the manufacturer's specifications.

Next, I tested the output power on a Bird Throughline meter. The measured output resulted in a very respectable 22W on f.m., for a supply voltage of 13.8V.

#### **Woolly Prime Mover**

Unfortunately, the prime mover transceiver I borrowed from a friend had a rather 'woolly' transmitter and a 'deaf' front end. On f.m. transmit it had poor levels of modulation and on s.s.b. high levels of carrier.

The transceiver was also incapable of operating below 28.410MHz. However, I persevered, thinking if this transverter provides me with some contacts with a 'dodgy;' transceiver as 'driver' then it must be good!

#### On Air

Having spent some time with an h.f. receiver and a dummy load trying to make up my mind what state the driving rig was in, I decided to connect up the transverter. It was then that I noticed the plug on the input lead of the transverter was terminated in a rather inferior 'twist-on' type PL259 plug, which seemed to be loose.

On closer inspection, removing the outer shell revealed a rather poorly made-off plug. It was poor, even for this type. Too much insulation had been stripped off the inner conductor, leaving a bare wire less than a millimetre or so from where it could have 'shorted out' to the plug shell.

#### On Schedule

Once I'd made sure that the plug was safe, I arranged a 'sked' through our local u.h.f. repeater with a friend some twenty miles away. I first established contact using my Yaesu FT-690, and it was at this point I found that the path was only just workable due to local QRM at both ends.

So, I tried the transverter - with little success I'm afraid. However, I did establish that the other station was using the 'sister' unit to the one I was testing! He was using the R. N. Electronics 144MHz i.f. version of the transverter.

I must admit it was a very nice signal, and he was obviously hearing me better than I was hearing him on my Yaesu 'box'. I think that proves that a transverter is only as good as the 'prime mover'.

#### A Good Move

Appearing on the local repeater seemed a good move, because as soon as I'd finished one 'sked', two other stations came up on the frequency to give me a contact. These, I'm pleased to report, were

#### **Manufacturers Specification**

R.N. Electronics 50MHz Transverter Model RN 6M/10/25

#### **Transmit**

Output Power 25W p.e.p.

13.5V Supply 20W f.m./c.w.

Frequency 50-52MHz

Supply Voltage 12-14V d.c.

Harmonics -70dB or better

Spurious Emissions -60dB or better

Intermodulation 32dB typical. 25W p.e.p. o/p (3rd order

Current consumption

Receive
Frequency
Intermediate freq.
Conversion gain
Noise figure
Interception point at output
Frequency Accuracy

50-52MHz 28-30MHz +6dB typical. <2.5dB -6dBm ±500Hz 270mA typical.

relative. to p.e.p.)

3.5A typical, 4A at full output.

Current

successful and each station said that the transverter had a 'tight' and 'clean' output despite the poor modulation from the originating transceiver.

**Last Word** 

Overall, I enjoyed using the transverter and would have liked the chance to have tried the 144MHz to 50MHz version, so I could guarantee the quality of the 'driving rig'. The transverter is a well-produced unit with a smart appearance and a high degree of versatility.

The two negative points, mentioned earlier, didn't dampen my enthusiasm for the product. Changing the plug type to a slightly 'up-market' version of the PL259 and a little tidying up of the p.a. will turn this good transverter into an excellent product.

#### **Pounds For Watts**

I think that when you consider '£s for watts' the transverter at £209, compares favourably with the small mono-band transceivers currently available for 50MHz. For those people who own a 'top-of-therange' h.f. transceiver, this unit will provide a neat approach to gaining access to this new band.

My thanks to R. N. Electronics for the loan of the review equipment, to AQL EMC Ltd., for the use of their test equipment and to all those who helped with the on-air tests.





Most advertisements are perfectly proper.

A few are not

The Advertising Standards Authority not only monitors over 850 advertisements every month, it ensures compliance with the rules in the strict Code of Advertising Practice.

So when you question an advertiser, they have to answer to us

To find out more about the role of the ASA, please write to the address below.

Advertising Standards Authority, Department X. Brook House, Torrington Place, London WC1E 7HN.



This space is donated in the interests of high standards in advertisements

#### R.N. **Electronics**



**Equipment for Amateurs** 

#### **TRANSVERTERS** FOR 6m & 4m

All transverters individually tested to meet this high specification SECOND HARMONIC: < - 70dB INTERMOD: < - 32dB

SPURII: < -60dB

NOISE FIGURE: < 2.5dB

Drive levels: 2m I.F. 0.5-3W or 10W using 7dB switched Attenuator 10m l.F. 10mW-100mW or 100mW-1W or 1W-10W

● 144/50MHz	25W p.e.p	£199	+	£4 p&p
● 145/70MHz	25W p.e.p	£249	+	£4 p&p
● 145/70MHz	10W p.e.p	£199	+	£4 p&p
● 28/50MHz	25W p.e.p	£209	+	£4 p&p
● 28/70MHz	10W p.e.p	£209	+	£4 p&p

#### **NEW 6M-4M TRANSVERTER**

#### MASTHEAD PRE-AMPLIFIERS

Low noise GaAs FET design. SPECIFICATION: Gain 12dB. Noise figure: TYP .8dB 200W POWER HANDLING for 50MHz, 70MHz, 144MHz, 432MHz, 934MHz. £109 + £4 p&p.

100W POWER HANDLING for 2m, 4m, 6m. £75 + £4 p&p.

#### INDOOR PRE AMPLIFIERS

100W power handling (50W) RF sensing for 2m, 4m, 6m. £38 + £2 p&p POWER AMPLIFIERS

50-52MHz 25W p.e.p. output 0.5W-3W drive including low pass filter ideal for FT690 £75 + £4 p&p

#### MET ANTENNAS

50MHz 3 el. £49.40, 5 el. £74.00, 70MHz 3 el. £42.90 p&p £4.50

PROFESSIONAL SERVICES IN RF DESIGN AND EMC TESTING



1 Arnolds Court, Arnolds Farm Lane, Mountnessing, Essex CM13 1UT Tel: 0277 352219 Fax: 0277 352968

All prices include VAT

VISA

Many Radio Amateurs and SWLs are puzzled.
JUST WHAT ARE ALL THOSE STRANGE SIGNALS YOU CAN HEAR BUT NOT IDENTIFY ON THE L.F. AND H.F. FREQUENCIES?

A few of them, such as CW, RTTY, and Packet you'll know - but what about the

Feiko Clockstraat 31, NL-9665 BB Oude Pekela, The Netherlands Tel: 010-31-5978-12327 Fax: 010-31-5978-12645

Hoka Electronics have the answer! There are some well known CW/RTTY decoders with limited facilities and high prices, complete with expensive PROMS for upgrading, etc., but then there is CODE 3 from Hoka Electronics! It's up to you to make your choice - but it will be easy once you know more about CODE 3 CODE 3 works on any IBM-compatible computer with MS-DOS having at least 640Kb of RAM. CODE 3 hardware includes a complete digital FSK Converter with built-in 230V a.c. power supply and RS232 cable, ready to use. You'll also get the best software ever made to decode all kinds of data transmissions. CODE 3 is the most sophisticated decoder available, the best news of all is that it only costs £249 plus VATI The following modes are included in the base-program (with the exact protocols).

- Packet Radio AX25, 50 to 1200 Baud Hell: Synchronous/asynchronous, all speeds Fax: Weather charts, photograhps with up to 16 grey scales at 60, 90, 120, 180, 240 rpm Morse: Automatic and Manual with speed
- ◆ Press DPA: F7b spec. 300Baud ASCII

- Winshaltdienst: F7b spec., 300 Baud ASCII
   Sport Information: F7b spec.,
  300 Baud ASCII
   FEC. FEC 100(A) ITA 2-P FEC Broadcast
   Autospec Bauer: ITA 2 including 3 modes

- Pol-ARO Duplex ARQ Artrac ITA 2 TWINPLEX F7b-1 upto F7b-8 Duplex ARQ ASCII
- Baudot: ITA 2 plus all types of Bit inversion, at any speed
- ARO: CCIR 476, CC1R 625 mode A
  FEC: Sel-FEC CCIR 625 476-4 mode
  B Sitor Amtor
  ARO-S: ARO 1000S
  ARO-Swe: CCIR 518 variant

- ARQ-E: ARQ 1000, IRA 2-p Duplex

**HOKA Electronics**,

- ARO-N: ITA 2 Duptex ARO-E3: CCIR 519 ITA 3 ARO-6: 5/6 character 90 and 98 TDM 242: CCIR 242 2/4 channels TDM 342: CCIR 342 2/4 channels FEC-S: FEC 1000S ITA 3

All modes in preset and variable user-defined speedrates and shifts. Three options are available to use with the CODE 3 and consist of:

- 1: OSCILLOSCOPE, this facility displays the measured frequency versus time, including split-screen, storage and 2: PICCOLO MK VI (Everybody wants this facility, but it's only on offer from Hokal), the well-known multitone-mode
- at £50.

  3: LONG-TIME AUTO-STORAGE in ASCII (up to several days) £25.

Plus many other special codes. Send for details, price on application.

ALL PRICES IN BRITISH POUNDS.

Along with the many facilities listed, the analysis section of the CODE 3 offers you a wide choice of unique facilities such as: a built-in flow frequency spectrum-anelyser for shift measurement and furning, plus precision speed measurement up to 0.001 Baud resolution. Other tool-facilities include Speed Bit analysis. Speed Measurement, Character Analysis, Auto-correlation of MOD and RAW signal, bit Analysis. All these state-of-the-art features are included in CODE 3 to assist the experienced user. All options are available from the main menu, saving or loading to or from hard or floppy disk in bit form (no loss of unknown signals), hard copy with printer, on-screen funing indicator and very easy to use Help-files.

📕 HOKA UK, 84 Church Street, Langford, Biggleswade, Beds SG18 9QA. Tel: (0462) 700644 📕

#### Feature

Love them or hate them, the various forms of amateur radio repeaters are yet another facet of our hobby.
Rob Mannion G3XFD looks at the multiple effort hidden behind each repeater callsign.

Co-operation at the highest level. Moel-y-Parc TV transmitter in North Wales provides a base for the 144MHz repeater GB3MP with the support of the IBA (ITC).

## **Amateur Radio Repeaters - The Story Behind Your QSO**

Personally, I've never really understood why so many people become 'hot under the collar' when the subject of repeaters is discussed. But, on the other hand I can understand that some radio amateurs don't enjoy working via automatic 'relaying' stations, and they will usually avoid doing so.

However, some (rather odd in my mind) people then go as far as trying to dictate whether or not other amateurs should use the facility provided. I am, of course, referring to the strange 'noises' and other categories of 'nuisance' operating.

I don't intend to dwell on this unfortunate problem as the purpose of this article is to show how much hard work and dedication lies behind each repeater. Still, before I move on to look behind the scenes, so to speak, I think it's worth pointing out that the problem of the anonymous noises, 'squeaks', verbal abuse and other effects is not confined to amateur radio!

In any situation - or so it seems from my own observations - where anonymity is assured, the most unlikely of people will drop that (often very thin) veneer laid by society, and act in most uncharacteristic ways.

The very best example that springs to mind is the 'loo artist'! It seems that a freshly-painted toilet cubicle wall brings out the 'closet' artist in many people. A closer analogy, for our comparison - are my memories of the many 'party' telephone lines operated by British Rail a few years back.

Most of the signal-boxes, stations and other locations were staffed by normally reticent, hardworking and un-adventurous railwaymen. The change came over them when they 'eavesdropped' on the 'selective ringing' party-line.

At first you would hear a 'heavy breather', he'd be followed by a 'giggler' or by someone offering 'unhelpful' advice. But, by far the worst time came if you had to call the personnel office and speak to one of the ladies in the office! All inhibitions promptly disappeared and the very worst of 'Blue' public house humour could be heard!

So, there it is - it seems that we've got this unpleasant 'something' that's just 'itching' to rear its ugly head. It's not just amateur radio, it's us and our attitudes. I haven't got an answer, but I know we can control it within ourselves!

#### **Behind The Scenes**

Many radio amateurs using v.h.f. and u.h.f. voice repeaters scarcely give a thought to the organisation behind the running of each station. I think that our cartoonist - John Worthington GW3COI - has summed it up very well in his cartoon for this month's 'Spot The Difference' competition!

However, in retrospect I think we could have made another modification to the picture by illustrating £20 going into the repeater, and £35 leaving it to pay bills, etc! This would serve as a reminder to all of us (including me) that repeaters and the facilities they provide - don't come free.

In fact, the repeater facilities provided by the various groups from the Isle of Lewis to Devon and Cornwall and from the Channel Isles and Sussex to the Orkneys cost an enormous amount of individual effort and money. Unfortunately, in this 'moneyminded' world of ours the emphasis is often put on the amount of money expended - rather than the hours sacrificed by repeater groups and their families.

It's all too easy to just regard that a repeater is 'there' and to be used by anyone who wants to use it. Since I've been involved in the research for this long-needed article, I've come to realise the dedication that has to be provided by each repeater group.


#### **Landlords & Eviction**

It's rather obvious when you look at the news every month, listen to the GB2RS bulletin or the PW 'Wireless-Line' telephone information service - that suitable repeater sites are a problem. The battle is not over when the group has found a site, for they've got to keep it and that usually requires constant negotiations. I haven't had the chance to 'sit in' on a landlord and tenant site liaison meeting, but I've no doubt that it would be an interesting experience.

For example, there's GB3ET the Amateur Television repeater which, appropriately enough, is located in the observation platform level of the IBA television tower at Emley Moor. It's a wonderful site, set high above Huddersfield in Yorkshire and is ideal for the purpose - but the tenure of the location is not guaranteed.

One of the first to reply to our request for help to prepare this feature was Trevor Brown G8CJS, Chairman of The British Amateur Television Club. He knows that his site is provided by the goodwill of the IBA.

Of course, there are many radio amateurs who Practical Wireless, February 1991



work in broadcasting and their influence can often 'smooth the way'. Trevor told me that he is hoping that the nominal rent charged by the IBA won't change when the ITC take over in 1991.

In this situation, where a repeater shares a location with commercial users - who often pay far higher rentals for the site - amateur radio users rely greatly on goodwill and the reputation that the hobby has developed over the years.

Trevor Brown reminds us that, unlike voice repeaters, GB3ET runs its transmitter all the time. When not in use by a particular television amateur, a test-card and identity can be seen. The repeater's output is on 1316MHz and it's an f.m. transmission that can help you 'have a look' for yourself.

Trevor says that you can try receiving GB3ET by using a satellite TV receiver (there should be some real bargains about now HI!) with the low-noise-block and replacing it with a Yagi antenna with a pre-amplifier. It's as well to remember to block the d.c. feed that is fed up the coaxial to power the l.n.b., you never know, this could be your introduction to ATV!

The Swansea Repeater Group - GB3SA - aren't quite so fortunate, they lost their site in May 1989 and are busily looking for another. Peter Alexander GW4RXO, is the Secretary of this group ("Only because no-one else will do it" he told me!) and he says that since they became operational in September 1986 they've had to move site twice.

Peter says that, "This time we're trying to obtain a dedicated radio site as, although the two previous sites were rent-free, they were subject to change of ownership".

#### **Slow Progress**

The Swansea Repeater Group has found a preferred site, but have run into a common problem - slow negotiations with authorities. "The BBC landlord site at Kilvey Hill just outside Swansea rates as favourite, but progress through the official channels is painfully slow and although the RSGB have obtained a good site rental, the cost of installation and building of accommodation could well exceed £1000. As we are only a very small group it is still a lot of money to find - although to be fair most regular users and a few others are generous come rally time!

"We were in the process of building a complete stand-by unit, but this has had to be postponed because of the expected future expense. Mobile and portable operation is particularly difficult in this area due to the many hills and valleys and the repeater has been sadly missed. However, when 'SA was operational we did, thankfully, suffer very little repeater abuse".

Peter went on to say that they are very grateful to the RSGB for their support at the headquarters end of the repeater network. He states firmly that without their backing - things would be even more difficult. He went on to point out that despite the impression some amateurs have of the network and the RSGB support - that each repeater group is self-supporting.

In other words, the actual equipment, running and management costs are financed by the actual

group and not by central RSGB funds. "I hope," he said, "that this statement will clear up any misunderstanding regarding repeater funding, which came about because of a vaguely-worded illustrated leaflet issued by the RSGB. The leaflet misled some people into thinking that by joining the society they'd already paid for repeaters".

#### Weather Hazards

'Britain is ruled by its weather' so the saying goes. I don't know who it was that originally said it - but I think that they were right - especially as I'm writing this article during a snowbound winter Sunday afternoon! Various repeater groups have harrowing tales to tell regarding their experiences and GB3TR in Devon had a narrow escape in the winter of 1989-90.

Mike Mangan G1FON is the co-ordinator for GB3TR, the Torbay repeater and he had such an adventurous time - Mike says he "nearly lost his best friend" - that he put the story into writing for the Torbay Amateur Radio Society. I thought that the tale sums up the responsibilities of repeater management so well, that we'd have an extract or two from the story.

Mike tells us that it all started on Thursday 25 January 1990. "It began simply with a telephone call. It was from my friend Ben, to tell me that GB3TR, although still on the air, was running at very much reduced power due to the mast having been blown down in the storm.

A quick set of excuses enabled me to get the afternoon off, so I could go and check the damage. I hoped to be able to salvage what gear I could -

In situations where a repeater shares a location with commercial users, who often pay far higher rentals for the site - amateur radio users rely greatly on goodwill and the reputation that the hobby has developed over the years.



The equipment 'behind the picture'.
The ATV repeater GB3ET, located high up on the Emley Moor TV tower, radiates a test card and identity that can be received on a modified 'Satellite' TV receiver.



especially the T100. There was a little hope as I was told the GB3TR still had users but for how long could the T100 stand the punishment?

The journey from my work-place to the repeater should have been simplicity itself, but it turned out to be 'one of those days'! The Torbay ring road was closed due to heavy lorries being blown over, and the back-lanes and byways were choked with other worried-looking motorists trying to find their way home".

#### **Problems At Home**

"After a hair-raising drive I eventually arrived home, only to find I had problems there too! Where my antennas were usually to be seen - all that was left was a broken stub-mast on the roof.

The back garden was a real mess with broken fence panels lying about and I could see my neighbours brand-new shed lying on its side - as if it were dead!

I had to make a quick decision. My problems at home had to wait, I had to get up to GB3TR to attend to its problems before someone damaged the p.a. stage. I grabbed the keys and jumped into the car. It was only a five-minute drive to the site and I'd be able to switch the repeater off very quickly.

But, it wasn't as easy as that! In two minutes I was greeted by a fallen tree, successfully blocking my pathway to the site. A quick reverse, and I was on my way, via another route, to find another tree down across the road!

So, I tried yet another way but this time I met up with a variation on a theme with a tree down, but this time it had a car alongside, - well and truly stuck in the ditch. I was getting desperate and prayed inwardly 'Oh God - let me have the strength to give up, go home and relax with a drop of the 'hard stuff'!

But, the challenge was there, I just could not give up! I would make it to the site. I was thankful that Devon has more roads than any other county in Britain - I'm sure I tried most of them before I got through to the repeater".

#### **Down In One Piece**

"Finally I made it! Although the mast was down, our antennas had not fared too badly although they were partly buried in a vegetable plot next-door to the site. We'd got away lightly when I considered the 'other users' on the mast.

A quick call on the output of the repeater soon brought assistance from my friends Brian and Richard who brought a toolbox with them. Once we'd done that, the usual spate of 'phone calls followed to arrange help to get GB3TR back 'on air' as soon as possible.

On the following Saturday - it was raining of course - I arranged to climb the mast at the original site of the repeater to salvage a seven metre long extension pole. The owner of the site managed to provide a welder and his gear, to straighten and remount the tower on the stump of the original base which had fallen in the storm.

They did a fantastic job, after they'd finished and we were on our 'new' site, the mast was only one metre shorter than before. By that time I was looking like a bloated, drowned and frozen rat and as it was getting dark quickly we all decided to call it a day and make a fresh start in the morning".

#### **Back On Air**

"Shortly after 9am on the Sunday morning, along with friends John, Bill and Roger, I returned to the site to install all the antennas that we could manage in the time available.

While the other three were carrying out the boring and tedious - but vital - task of sorting out cable runs, which antenna and cable belonged to which user, etc., I was doing my best imitation of a monkey - up and down the mast, spanners and cable ties in pockets, nuts and bolts held in my teeth and safety-belt around my middle.

I'd just reached the point where I thought my legs were going to give way when I heard a cry of delight from within the users' hut that we were back on air, and a station in the depths of Kingsbridge was already using GB3TR.

Well dear user, that was an account of a mere four days (albeit hectic ones) in the life of a repeater. The custodians of GB3TR know what running a repeater entails. So, when you see John G4VUD or myself and you feel that your subscription to 'TR have lapsed - feel free to dig deep into your pockets, because the next time something goes wrong it may not just cost man-hours and replacement parts may be needed.

Surely, you wouldn't want to wait too long before 'TR was on air again because YOU didn't do YOUR bit to support GB3TR!"

#### Organisation & Management

After reading Mike Mangan's story involving GB3TR, there's no doubt in my mind that we should all lend the skills we have. In other words - if you're an accountant you should help in that way. If you read 'Keylines' in the January issue of PW you'll see that I freely admitted that money management is not my forte!

When it comes to efficient management I get the impression that the Central Scotland FM Group have solved the problem. They must be successful their expertise is in demand and the influence of the CSFMG can be seen (and heard) throughout Scotland

Alaisdair Fraser GM3AXX, the group's secretary, reports that the group is responsible for GB3AY, GB3CS, GB3FF and GB3PA. Another station - GB3DG - is almost ready to come on the air. They've also provided technical help for GB3SS, GB3IG and have completed a new repeater and antenna system for the Black Isle repeater at the old 405-line Mounteagle TV station near Inverness.

The group consists of 11 committee members who meet monthly, and some 250 members. All the members pay an annual subscription of £7.50.

In return for the subscription they have the use of the repeaters plus a quarterly 28-page magazine. Their annual general meeting in February consists of a three-hour 'trade' show followed by a three-hour business meeting. Around 100 to 150 members attend the show and - apparently - appreciate the committee's work as they re-elect them 'en-bloc' year after year!

Alaisdair it seems is a fortunate man when it comes to the expertise on the committee. He says that, "We are fortunate that members include GM4COX who was involved professionally with v.h.f. and repeaters for many years, GM0HYY who is an antenna rigger with the IBA, and GM8MRW our treasurer - who insists on receipts for everything - even postage stamps. How can we lose?"

#### **Confiscated Equipment**

The CSFMG have suffered very little 'repeater abuse'. They did have one 'misguided' person who

was located, reported, prosecuted and fined heavily. He then had his equipment confiscated. At the moment the group have one 'jammer' who occasionally creates a nuisance on one repeater. However GM3AXX says that "We know his identity, and no doubt some of the committee will be co-opted as 'witnesses for the prosecution' in the near future"!

By far the biggest problem that affects the Scottish group - and others throughout the UK - are the radio amateurs who frequently use the repeaters but don't contribute to their upkeep. Alaisdair comments wryly that "We continually let it be known that what with the cost of high-grade coaxial cable, filters, hardware, professional antennas, site rentals, electricity, etc., that repeaters don't come cheap. We are often baffled by the opinion held by many newly-licensed amateurs belief that repeaters are provided free by the RSGB, the DTI or other benevolent institutions".

#### **Last Word**

I think that surely must be (almost) the last word on the subject in our 'behind the scenes look' at repeater operation and management, Surely, we'll all think twice when we use a repeater next time. It's up to us to support all the groups and their hard work - you never know when you'll next need a repeater!

#### **LOWE LANDS AT HEATHROW**

We have now opened our latest retail outlet just off the M4 motorway near Heathrow. As well as the full range of Kenwood amateur equipment, we are also stocking all the other well known brands so that you can compare them side by side. Add to this the AOR scanner range, marine, commercial and air band radios plus an extensive and ever changing selection of fully tested and guaranteed second hand equipment and you have the best one-stop shop for all your communications needs in the most accessible location in the South East. The shop is being set up and initially run by Barrie G3MTD, but we are looking for a permanent full time manager. So if you want to turn your hobby into your job in the first of our new Lowe Global Communications Centres, contact us at Matlock on 0629 580800.



M40

M25

Eastoote
Metropolitan
Use

MATORIAN

MATORIAN

M25

M25

HEATHROW

M3

#### **HOW TO FIND US**

The new Lowe shop at Heathrow is located just 50 feet from the main A4, 200 yards from the M4 access roundabout at junction 5.


Leave the M4 at junction 5 and take the A4 from the roundabout towards Heathrow Airport and London. After about 200 yards you will see a gap in the brick wall on the left hand side. We are directly through the gap-next door to a fish and chip shop if you are feeling hungry! You can either pull up on the grass verge and walk through the gap, or alternatively carry on another 300 yards and turn first left at the lights into Sutton Lane then first left again into Trent Road. This will bring you out right in front of the shop, where you can park for free without a yellow line in sight.

#### LOWE ELECTRONICS LTD

6 CHERWELL CLOSE, LANGLEY, SLOUGH, BERKS SL3 8XB. Tel: 0753 45255

#### Construction

Having recycled his NiCads, Alastair Downs set about checking the capacities of his re-juvenated cells, and came up with the idea of a dedicated tester.



#### Low Cost NiCad Tester

There comes a time in the life of every NiCad cell, when questions are asked about its capacity and efficiency. This can prove very difficult to verify. With a disposable (primary) cell, a simple measurement of cell voltage is adequate. In the case of a rechargeable cell, such as NiCads, this may not be sufficient. They can maintain their voltage when placed on load. To verify that they can hold the charge, the individual cell must be monitored over the complete discharge period.

There has been a previous article in PW (§ 1) about how to re-juvenate a suspect cell. But how do you tell a suspect cell? The purpose of this project is to answer that question. The easy answer is that the (preferably fixed) discharge current is measured, and the total time noted. By multiplying these two together we arrive at a figure for the capacity in mA-hours. Look now at Fig. 1. Shown here are the cell voltage profiles for NiCad cells under load. They are C/1, the one hour

discharge rate, C5 the five hour discharge rate and 5C, the 12 minute discharge rate. They all show differing cell load lines, but all end with a very sharp downturn at the end of their respective periods.

#### **Maths Once More**

There is a mathematical method that takes the graphs as shown, and calculates the total ampere hours (Ah) by measuring the total area of the active section of any one of the graphs. This is called 'integration' in mathematics, and it would be expressed as:

(1) Capacity(ampere - hours) = 
$$\int_0^t \frac{V_{cell}}{R_{load}} \partial t$$

Can we measure this figure easily without standing over meters, noting down voltages and timings with a stop-watch ourselves? Quite simply, the answer is yes. We use an integrator to do this for us. Look now at Fig. 2. The following explanation is simplified of course, as there is no need to go into a great deal of maths in this article. The circuit consists of two 'operation amplifiers' (op-amps). These may be considered as almost perfect amplifiers. The left hand op-amp will measure the cell voltage, and turn off the integrator after a cell potential of one volt is reached. The right hand op-amp acts as our integrator. This gives an output voltage of:

(2) 
$$V_{out} = -\frac{1}{RC} \int V_{in} dt + C$$

If we generalise slightly, and say that the input voltage will be a constant 1.1V (i.e. the mean of 1.2V, charged, to 1.0V, discharged) then the equation simplifies to  $V_{out} = -(V_{in} \, T)/RC$ . Where R is in ohms, C in farads and T is the total time in seconds to discharge from 1.2 to 1.0V.

#### **Practicalities**

If we use a load resistor of  $1\Omega$ , then a 500mAh cell will be able to hold a 1A discharge for a maximum of 30 minutes (1800 seconds). Substituting 1800 for time (T) into equation 2 along with a  $V_{in}$  of 1.1V, it may be seen that unless the product of C and R are very large, then  $V_{out}$  will be very large. So large in fact, that is it will more than exceed the supply voltage. One solution would be to make CR very large. Problems of insulation occur if R is large, or of leakage if C is large. However if we divide  $V_{in}$  by 100 then those figures become more manageable. Using the values of  $V_{in}$  of 11mV,  $R=10\text{M}\Omega$  and  $C=1\mu\text{F}$ , gives a much more manageable 1.98V(2V) for a 100% capacity battery. By using a  $100\mu\text{A}$  meter and suitable limiting resistor,

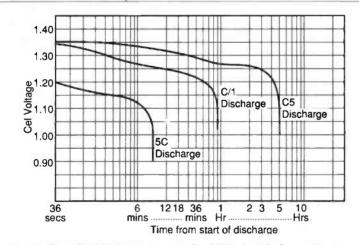
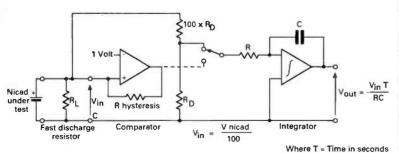
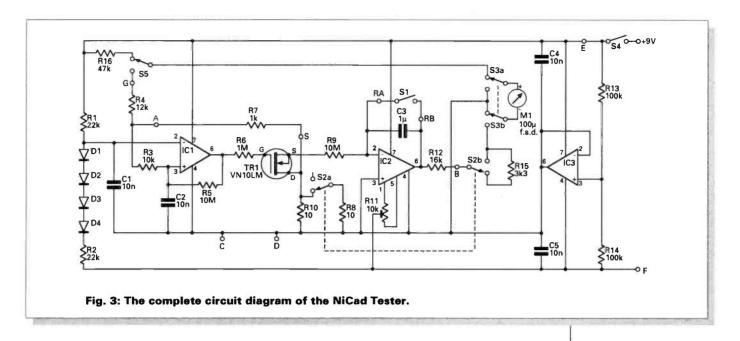


Fig. 1: Terminal Voltage curves for NiCad cells for various discharge periods.



that  $V_{in}$  is greater than 1 Volt when being discharged

Fig. 2: An operation outline for the cell tester. See text for further explanation.



the output can be scaled to a reading of 1µA/percent.

The use of this large value of resistor  $(10M\Omega)$  places some constraints on the type of op-amp we can use. The input voltage  $V_{in}$  is going to create an input current in the order of  $0.001\mu A$   $(11mV/10M\Omega)$ . The input bias current of the op-amp must be, at most, one tenth of this figure to have any pretence of accuracy at all. For this task I chose an CA3140 f.e.t. input op-amp. This has an input current requirement of 30pA  $(3.0 \times 10^{-11} A)$ . This very low current, coupled with a trimmable input voltage offset of 0.5mV, make the CA3140 more than adequate for the job.

#### **Final Circuit**

A complete circuit for the measurement electronics is shown in Fig. 3. As you can see, the circuit comprises three op-amps, of which only IC1 and 2 are directly concerned with the metering action. The integrated circuit, IC3, provides an accurate voltage-centre rail. This is so arranged to provide a 'fixed' rail for the other ICs, with a  $\pm 4.5 \text{V}$  (nominal) positive and negative rails from a single 9V battery. A simple resistive divider would cause a change in this centre rail value, with respect to say the negative rail, as the meter current reading varied. One way around this would be to use a resistive divider taking a very large standing current. Using this method would cause the 9Y batteries to have a very short life span.

#### **Component Descriptions**

The op-amp IC1 is a comparator. Diodes D1-4 provide a reference input to the inverting input of about 1V positive. Resistor R5 ( $10M\Omega$ ) acts to sharpen up the switching action of this comparator. During the period that the cell voltage exceeds a figure of one volt the output pin of IC1 is held close to the positive supply rail. This has the effect of putting TR1 into a low resistance mode, allowing the cell voltage, or at least one 100th of it, to be applied to the input of the integrator IC2.

If S1 is open, and while  $V_{in}$  is applied, the inverting integrating action of IC2 causes a steadily falling voltage at the output (pin 6). This steadily falling voltage is displayed on the meter as an increasing reading.

When the terminal voltage, on load, of the cell under test falls below this reference level the output of

the op-amp falls from +4V to a value of -4V. At this point TR I is turned off. This causes IC2 now to act as a sample-and-hold circuit. The sampling was made while the battery terminal voltage was greater than one volt. Now this reading of output voltage, which equates to the capacity of the cell, is held. The peak capacity may be read on the meter for some considerable time after the sample was made.





Fig. 6: The completed unit just before final assembly.



#### Modifications

At first I had only 500mAh cells to verify, but I later found some 1.2Ah cells. A modification was needed to enable these higher capacity cells to be measured. Instead of taking some half-hour to discharge, they would have taken about 75 minutes. I could have merely added another limiting resistor to the meter circuit. The output would then have needed to rise to about 5V equating to 100%. This of course with a maximum rail voltage of ±4.5V would have been impossible.

I solved the problem by two additions. I added R8, a second  $10\Omega$  resistor across R10. This has the effect of reducing the input voltage to the integrator to

How Much £15+ How Difficult Intermediate

#### **Shopping List**

Resistor :	5% U.4W	
10Ω	2	R8,10
1kΩ	1	R7
3.3kΩ	1	R15
12kΩ	1	R4
16kΩ	11 11 2 2	R12
22kΩ	2	R1,2
47kΩ	1	R16
100kΩ	2	R13,14
1ΜΩ	1	R6
10ΜΩ	2	R5,9

**Resistors wire-wound** 

1Ω(3W) 1 Cell discharge resistor (see below)
Variable Resistor horizontal mount
10k 1 R11

Optional Resistors

 $0.33\Omega(4W)$  1 in parallel with  $1\Omega$  (500mAh setting) resistor  $0.15\Omega(10W)$  1 in parallel with  $1\Omega$  (500mAh setting) resistor

Capacitors

Disc Ceramic low voltage 10nF 4 C1,2,4,5

Low Leakage non-polarised (polyester or polycarbonate)

Semiconductors

CA3140 2 IC1,2 LM741 1 IC3 VN10LM 1 TR1 1N4001 4 D1-4

Miscellaneous

A suitable box and battery holder(s), a small heatsink for the load resistor(s), Veroboard, Veropins, 8-pin d.i.l. sockets, 0-100µA meter, 2 off dual-pole double-throw switches, 3 off single-pole dual-throw switches, connecting wire.

5.5mV. This is equivalent to 1000mAh. I also added R15 to reduce the reading of the meter by some 20%. A good cell should hold its terminal potential above one volt for some 2.4 times longer than a similar 500mAh cell. These changes should result in a 100% reading at the end of this time.

It would be a simple matter to change the meter to one capable of reading either 2 or 4Ah cells (C or D type cells). Though, in both these cases it would be preferable to decrease the discharge time, by reducing the value of the discharge resistor to  $0.25\Omega$  (total) for C cells, or  $0.12\Omega$  (total) for D cells.

#### Construction

The unit is built on a piece of Veroboard, 37 holes by 17 strips in size. The overlay diagram of Fig. 4, and the switch connections shown in Fig. 5 have more details.

Start by making the breaks at the strip locations, with either a 3mm drill or the correct spot-face cutter. Use sockets for the integrated circuits. Because of the very high input impedance of the op-amps they are easily damaged by static electricity (§2). Add all other components, and then the pins for off-board connections. You should encounter few problems with the circuit, even if you don't follow my layout. The circuit operates at almost d.c., and so has no problems with extraneous coupling.

Mark and drill the holes in the box for the switches and meter. The drawing of Fig. 5 is just a suggestion, and again the layout is not critical. You can see in the photograph of Fig. 6 that, the wires used to couple the various switches to points on the board have been left long enough to allow board re-location if neccessary. When all other components are fitted, gently push the three ICs into their respective sockets. Make sure that their orientation is correct.

The battery holder and loading resistors, with its heat-sink, should be mounted on the top of the box and as close together as possible. If you wish to test D cells then perhaps you might like to fit a further switch, putting a second discharge resistor in parallel with the present one, as outlined above.

#### Setting Up

There is little to be done in the way of setting up, but the following step is crucial to the accuracy of the instrument. Temporarily connect the junction of TR1 source and R9 to the centre rail point. Set S1 to the closed position and S3 to the 500mAh position. Connect a 9V battery to the circuit and switch S5 to battery test. An almost full-scale reading should be the result. If this is not the case, switch off and investigate. Otherwise measure the centre rail voltage with respect to the negative line. It should give a reading within a few milli-volts of half of the battery voltage.

Connect the meter between the centre rail and the output pin of IC2. Set offset adjuster R11 to give 0V offset. A digital multi-meter, or a very sensitive moving coil meter should be used to measure this offset voltage. Remove the short from TR1/R9 juntion to the centre rail. After completing this, the unit is ready for use.

#### **Further Reading**

§1 NiCad Recycler by Peter Lovelock, PW May/June '90. §2 Electrostatic Precations For The Amateur Maintainer by Stan Crabtree, PW January '91.

## PCB SERVICE

Printed circuit boards for *Practical Wireless* constructional projects are available from the PW PCB SERVICE. The boards are made in 1,5mm glass-fibre, and are fully tinned and drilled. All prices include postage, packing and VAT for UK orders.

Orders and remittances should be sent to: PW Publishing Limited, FREEPOST, Enefco House, The Quay, Poole, Dorset BH15 1PP, marking your envelope PCB SERVICE. Cheques should be crossed and made payable to PW Publishing Ltd.

When ordering, please state the Article Tiple and Issue Date as well as the Board Number. Please print your name and address clearly in block letters, and do not send any other correspondence with your order. You may telephone your order using Access or Visa. A telephone answering machine will accept your order outside office hours.

Please allow 28 days for delivery. Always check the latest issue of PW for the current details of price and availability. Please enquire for p.c.b.s not listed here.

Board	Title of Article	Issue	Price £
WR281	HIGH VOLT REG PSU	JAN 91	4.60
WR276-80	MARLAND SET (7 BOARDS)	SEPT 90	21.50
+263/4	TRANSMITTER		
WR272	NICAD RECYCLER	JUNE 90	6.92
WR275	LOW VOLTAGE ALARM	JUNE 90	6.36
WR273	VALVE PSU	MAY 90	6.86
WR274	RX ATTENUATOR	MAY 90	5.72
WR271	PRODUCT DETECTOR	APRIL 90	4.95
WR270	BADGER CUB	APRIL 90	4.94
WR269	GLYME	FEB 90	6.70
WR268	IRWELL (r.f. p.a.)	FEB 90	6.00
WR264	IRWELL (relay)	FEB 90	5.00
WR263	(RWELL (vfo)	<b>JAN 90</b>	6.00
WR267	FORTYNINER	JAN 90	6.00
WR266	TUNED ACTIVE ANTENNA	JAN 90	5.60
WR265	TUNED ACTIVE ANTENNA (psu)	JAN 90	5.60
WR262	REPEATER TIME-OUT	DEC 89	4.82
WR261	AM TX FOR 1.8MHz	NOV 89	6.50
WR260	10MHz RECEIVER	OCT 89	5.00
WR259	10MHz RECEIVER	OCT 89	5.00
WR258	10MHz RECEIVER	OCT 89	5.00
WR257	LOW BATTERY WARNING	SEPT 89	5.88
WR256	ACTIVE FILTER	AUG 89	6.96
WR254	TX CONTROL FOR MOBILE USE	JULY 89	5.08
WR253	TS940S MODIFICATION	JUNE 89	5.54
WR252	TWO TONE OSCILLATOR	MAY 89	6.52
WR251	RF OPERATED RELAY	FEB 89	3.80
WR250	DC/AC POWER CONVERTER	JAN 89	3.22
WR249	"MARLBOROUGH" MF CONVERTER	DEC 88	4.60
WR248	"BADGER" 144MHz RECEIVER	OCT 88	9,10
WR247	ZENER DIODE TESTER	AUG 88	3.56
WR246	"PORTLAND" RF VOLTMETER	JULY 88	3.59
WR244	PRACTICE MORSE KEY	JULY 88	2.96
WR245	STOPBAND FILTER FOR PW BLENHIEM	JUNE 88	2.90
WR243	VHF MONITOR RECEIVER (AUDIO)	APRIL 88	2.30
WR242	"ORWELL" VARICAP TUNE OPTION	MAR 88	6.00
WR241	"ORWELL" MED. WAVE RECEIVER SET	MAR 88	3.00
WR240	OHITEE MED. WATE HESELVEN SET		9.10
WR239			
WR238	"OTTER" 50MHz RECEIVER	JAN 88	7,10
WR237	RTTY TUNING INDICATOR	NOV 87	5.20
KANGA	HIGH STABILITY VFO (see issue)	OCT 87	-
WR236	*BLENHIEM" VHF CONVERTER	SEPT 87	7.00

	Board	Title of Article	Issue	Price £	
	WR234	SIDE-TONE OSCILLATOR	JUNE 87	2.70	
-	WR233	"DOWNTON" F-V CONVERTER	JUNE 87	3.90	
	WR232	*AXE* SIGNAL TRACER	MAY 87		
	WR231			9.20	
	WR230		**		
1	WR228	"BLANDFORD" RECEIVE CONVERTER	APRIL 87		
1.0	WR227	n	**	9.70	
1	WR226	WITCHEAM LOD DRIDGE	A DDU OT	5.05	
	WR298 WR225	"ITCHEN" LCR BRIDGE "WOODSTOCK" SW CONVERTER	APRIL 87 MAR 87	5.85 4.10	
×	WR219	MASTHEAD PRE-AMP PSU	FEB 87	2.50	
9	WR218	MASTHEAD PRE-AMP FOR 144MHz	FEB 87	4.20	
	WR224	"WESTBURY"BASIC WOBBULATOR	JAN 87	3.50	
-	WR214	MOD SRX-30D (AUDIO)	DEC 86	3.00	
3	WR223	HIGH-IMP MOSFET VOLTMETER	DEC 86	2.90	6
3	WR222	"TAW" VLF CONVERTER	NOV 86	5.80	100
	WR216	LF BANDS ACTIVE ANTENNA	NOV 86	2.40	5.5
9	WR220	GET STARTED LOW-COST CONVERTER	OCT 86	2.40	2
C)	WR215	SIMPLE 50MHz CONVERTER	SEP 86	3.60	
2	WR213	MOD FRG-7 (CARRIER Osc)	JUN 86	2.70	i.
	WR210	*ARUN" PARAMETRIC FILTER	MAY 86 APR 86	8.10	1000
2	WR211 WR209	*MEON* FILTER (SMALL) SIMPLE AUDIO OSCILATOR	MAR 86	3.10 4.30	
	WR208	RF SPEECH PROCESSOR	MAR 86	4.10	Ą
100	WR207	CRYSTAL CALIBRATOR	JAN 86	2.10	000
1	WR206	RTTY/MORSE MODEM (Plug-in)	JAN 86	2.80	
1	WR205	RTTY/MORSE MODEM	<b>JAN 86</b>	5.40	1
h	WR203	SIMPLE CAPACITANCE METER	OCT 85	2.80	
1	WR199	"MEON" 50MHz TRANSVERTER	OCT 85	6.70	
3	WR202	ECONOMY UHF PRE-SCALER	SEP 85	3.70	Ü
	WR201	ADD-ON BFO	AUG 85	2.50	1
	WR200	LOW-COST CRYSTAL TESTER	JUL 85	2.50 3.00	
	WAD302 WR197	BATTERY CHARGER CONTROLLER "COLNE" (Osc/Converter)	JUN 85 JUN 85	3.90	
	WR198	"COLNE" (Product Det/Audio)	MAY 85	3.90	
-	A005	*COLNE (VFO)	APR 85	3.10	
	A004	*COLNE* 3.5/114MHz RX (RF Amp)	APR 85	3.10	
	WAD249	MOD FRG-7 (BFO)	FEB 85	3.00	
	WAD280**	TRIAMBIC KEYER	FEB 85	7.10	
100	WA002	"TEME" (RECEIVER)	JAN 85	6.55	
70	WA001	"TEME" (VFO/DOUBLER)	DEC 84	5.19	
1	WR178	DART (Audio / change)	DEC 83	3.00	1
	WR177	DART (p.a.)	NOV 83	3.00	
	WR176	DART (v.f.o.)	NOV 83	3.00	ı
	WAD246	*DART* FOLLOW-UP	DEC 84 NOV 84	4.00 3.70	1
-	WR196 WR195	*TEME* 7/14MHz WRP (TX) STABLE TONEBURST	NOV 84	2.60	H
	WR194	MOD FRG-7 (FM/SQUELCH)	NOV 84	4.50	i
1	WR189/92 Pair	BUG KEY WITH 528-BIT MEMORY	OCT 84	8.50	
- 17	WR190	MOD FRG-7 (SWITCHING)	OCT 84	4.50	ż
ij	WR185	AUTO-NOTCH FILTER	JUN 84	6.50	N.
H	WR183	TOP-BAND DF RECEIVER	APR 84	6.50	
	WR179	TRANSCEIVER VOX UNIT	MAR 84	7.50	a
	WR161	"MARCHWOOD" 12V 30A PSU	JUL 83	4.20	H
þ	WR165 ect set	"SEVERN" 7MHz QRP TX/RX	-	14.90	
	WR169	"SEVERN" (TRANSMITTER)	JUL 83	6.50	100
	WR168	"SEVERN" (CH.OVER/SIDETONE) "SEVERN" (RECEIVER/AUDIO)	JUL 83	6.50	
	WR168	"SEVERN" (VFO)	JUN 83 JUN 83	6.50 5.20	
1	WR165 WR167	RTTY TERMINAL UNIT FOR ZX81	JUN 83	7.80	19
1	WR160	LMS REGENERATIVE RECEIVER	FEB 83	5.20	Sec. in
	WR156	REPEATER TIME-OUT ALARM	NOV 82	5.20	1
	WR143	ATV CONVERTER	APR 82	7.10	6
	WR144	IAMBIC KEYER	MAR 82	6.50	
	WR126	"EXE" 10GHz TRANSCEIVER	AUG 81	7.70	
	WR095	TRANSCEIVER POWER SUPPLY	SEP 80	3.85	1.0
-	WR068	AF SPEECH PROCESSOR	JAN 80	5.20	1
100	1	1			1

## HAVING DIFFICULTY GETTING YOUR COPY OF PRACTICAL WIRELESS?

Be sure of getting your copy of PW each month. Place this regular order form with your newsagent... today

Dear Newsagent, please reserve / deliver my copy of PRACTICAL WIRELE	Distributed by Seymour monthly
NAME	

Fig. 1: The general circuit of the power amplifier, by permission of Spectrum Communications.

#### **50MHz Power Amplifier**

Need a lift? Boost the output of your 50MHz gear with a power amplifier. 'Tex' Swann G1TEX looks at a Spectrum Communications p.a. kit.

In the 'lift' conditions, occurring early last August, I managed to convince my battery-powered 50MHz rigto put sufficient energy into the antenna, to talk to several stations outside of the UK.

Notice that I said talk to. Due to a combination of low-power and poor antenna location, I didn't have sufficient 'belt' to call the stations myself. I had to rely on the generosity of a fellow amateur to act as my 'announcer'. Ian had a better signal than I, and so was able to attract the attentions of the LA9 and the OE5/OE6 stations. I fared slightly better with those closer to hand, like the DL stations. Here I had adequate output with my own QRP signal to allow calls to be effective.

#### **Natural Break!**

After Ian had deserted the band I continued monitoring 50MHz for some time, and was surprised to hear two ex-patriots in conversation. They were on islands in the Mediterranean (Malta and Gozo). The two stations were clear, but quite weak so I resisted the urge to shout myself hoarse. However the following morning they were much clearer and very much louder. Ah well nothing ventured - nothing gained, "Break please, QRP station G1TEX standing by". Nothing! At the approach of the next break in their conversation, and, by gathering both lungs full of air, I launched a wall-shattering call into the ether, "Break please, QRP station G1TEX standing by". To be rewarded with the final faint tinkle of the shards of next-door's favourite vase falling to the ground, mingled with the sound of their baby crying in fright. Not even the G7 who was talking to the Malta station could hear me.

That's it! More power is needed. But with little money to play with, which amplifier do I choose? I finally settled on the Spectrum Communications TA6U2, which is a 50MHz unswitched power amplifier. I found sufficient money to pay for it, then phoned and placed the order. Within a few days a padded envelope dropped onto my desk. It had arrived. Included in the kit were the preformed coils, all



The new TA6S2 50MHz amplifier kit.

capacitors and resistors, a heat-sink and two small clear plastics containers with a 'capstan' power transistor in each case.

#### **Pre-Tested Transistors**

Each transistor was clearly marked with the input and output power levels on the base and collector leads. They had been tested before dispatch. So if it doesn't work I'm the one who's to blame. The circuit diagram is as shown in Fig. 1, reproduced by kind permission of Spectrum Communications.

The actual component values have been left out and the component numbering system is my own. The amplifier is a fairly standard layout, with each stage having its own bias setting circuit. The diodes, D1 and 2, shown in the circuit are in close thermal contact with the amplifier stage that they control the bias point for. This creates a very stable bias arrangement which drifts little with temperature, and yet is simple.

The amplifier, which has been recently updated, was based on a 144MHz amplifier. To give stability and to reduce the gain a little, 'slugging' capacitances had to be added to each stage. This created a slight problem, which I will describe later. This amplifier was designed to accompany the PW 'Meon' transverter kit. The design and layout of the amplifier have been improved since then. This may be seen in the photograph showing the kit laid out. The heading photograph is of the new TA6S2 and not the kit that I made up.

#### Add-On Stage

Basically, each stage has a design gain of about 8-10dB. The amplifier may require an attenuator before the input stage, to restrict the input power from some rigs. This is shown as the three unmarked resistors in the p.a. input circuitry of Fig. 2. An input power of no more than 500mW, is required to give the maximum output of 20W(nominal). In fact the sample I had required only around 50mW input for full output power. It could be driven from the signal generator to almost full power.

If anyone is planning to build a simple c.w. or single channel f.m. rig, this amplifier and a good strong crystal oscillator would be more than adequate for the job. The kit could successfully be built by anyone with an ability to follow instructions and a good soldering iron. The two power transistors have large gold-flashed 'wings' on them, and require soldering to large circuit board areas. This must be

#### THE COMPANY THAT BRINGS YOU THE LATEST TECHNOLOGY - FIRST !

SALES HOTLINE 021 552 0073 and HELPLINE 021 552 0051 (Office Hours)

#### **ANOTHER RAYCOM PACKAGE**

The TOKYO HX-240 HF Transverter when coupled to an all-mode 2m rig will give you 50W on 80 to 10m. RAYCOM have put together this unique unit with the new YAESU FT290RII.

#### IT WORKS GREAT!



FT-290R II	£429.00
TOKYO HX-240	
1/2 Size G5RV	£ 14.95
12 Amp PSU	€ 59.95
Nicads & Wall Charge	r£ 31.30
Total regular price	£784.20

RAYCOM PACKAGE .. £699.00 YOU SAVE £85.20!

Includes ALL D.C. and Co-ax leads

EXCELLENT HF AND VHF STARTER PACK
COME IN AND TRY IT FOR YOURSELF - YOU
WILL NOT BE DISAPPOINTED

FULL RANGE OF YAESU AND ICOM ALSO STOCKED

#### HP100E/AR1000

#### Exclusive to RAYCOM Short wave converter Module

Made in the UK by AKD Coverage 200kHz to 30MHz

HP100E with converter £299.00 HP100E no converter £249.00 Converter only ....... £ 59.00

OTE

HP100/AR1000 not purchased from RAYCOM requires modification to work with the converter Cost £15.00

#### THE UK SCANNER EXPERTS

WE HAVE SECURED LIMITED QUANTITIES OF THE NEW ICOM SCANNERS
DIRECT FROM JAPAN - HURRY TO RESERVE YOUR ONE NOW!

#### The FANTASTIC ICOM IC-R1 and IC-R100

 IC-R1
 500kHz to 1300MHz
 £399.00

 IC-R100
 500kHz to 1800MHz
 £499.00

#### MANY OTHER TYPES AND MODELS STOCKED - NEW AND USED.

SEND AN SAE FOR OUR LATEST USED LIST

URGENTLY WANTED - USED SCANNERS AND HAM GEAR, WORKING OR NOT.

#### ICOM IC-R7000



Listen to weather, fire, coastguard, TV, airband and many, many more. Wide frequency coverage provides you with all the channels you need to become a VHF and UHF listener. Frequency coverage is guaranteed from 25 to 1300MHz, but may extend on individual units to 2GHz! Features include:

- O USB, LSB, FM, FM-N, AM
- O 99 memory channels, keypad entry
- O optional infra-red remote control
- O variable speed scan and delay
- O optional voice synthesizer
- O six tuning steps
- O sensitivity < 0.3µV for 10dB SINAD

Save £108! Raycom price £925

including FREE Royal 1300/AH7000 25 - 1300MHz discone complete with co-ax and plugs.

#### CHARGE IT!

Why not take advantage of the RAYCOM Credit Card and spread the payment for that scanner you've always wanted. Example: Yaesu FRG9600 MKV package £70 deposit and £28 per month (APR 36%). Call for a quote and written details! Licensed credit broker.

#### YAESU FRG9600



MHz £469.00
£499.00
OMHz £545.00
z£625.00
50MHz £699.00
pgrade £ 40.00
lpgrade £149.00
lograde £129.00
nd ROYAL 1300!
֡

RAYCOM COMMUNICATIONS SYSTEMS LIMITED, INTERNATIONAL HOUSE, 963 WOLVERHAMPTON RD, OLDBURY, WEST MIDLANDS B69 4RJ. TEL 021-544-6767, Fax 021-544-7124, Telex 336483 IDENTI G.

## RAYCOM

COMMUNICATIONS SYSTEMS LIMITED

Telephone

021 - 544 6767



#### RAYCOM gives you more BUYING POWER

ALL MAJOR CREDIT CARDS ACCEPTED. BC, ACCESS, DINERS. INSTANT CREDIT UP TO E1000 (SUBJECT TO STATUS) WITH RAYCOM CREDIT CARD (APR 30%). INTER-EST FREE CREDIT ON CERTAIN ITEMS AT MRP. CALL FOR MORE DETAILS.

#### ORDERING INFORMATION

WE STOCK ICOM, YAESU, BEARCAT, MFJ, BUTTERNUT, CUSHCRAFT, AEA, NAVICO, STANDARD, TEN-TEC AND WELZ AMONG MANY OTHERS. SEND SAE FOR FULL UST.

#### TEL: 021-552-0073

PHONE BEFORE 4PM FOR NEXT DAY DELIVERY BY COURIER (\$15.00) - OR 2PM FOR DELIVERY BY POST (\$15.00). PLEASE ALLOW TIME FOR CHEOUSS TO CLEAR, MANY OTHER ITEMS IN STOCK. PLEASE CALL FOR MORE INFO AND FOR EXTRA SPECIAL DEALS!

#### INFOLINE 0836-771500 5-9pm (weekdays)

OPENING HOURS 9-5.30 MON TO SAT, 73 DE RAY GAICZH, PETER GAEWD COLIN and JOHN on the 'phone.

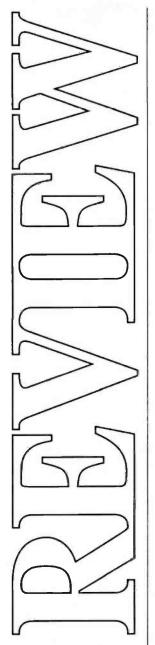


Fig. 2: This is the circuit I chose for my change-over switching.

done quickly, with a high heat capacity soldering iron, to prevent heat damage to these expensive devices. In testing I managed to destroy the most expensive transistor costing over £12+ to replace.

There's one very important point to remember, a contributory factor in the above mentioned destruction, is that both transistors sit on one heat-sink in close proximity to each other. This has two side effects. One, is as the system takes around 4A on full load, it can become quite hot in use. I had it upside down with no convection cooling during testing. Secondly, to make the heat-sinking efficient, the securing nuts on each transistor must be screwed tightly, but gently, home. The transistors must be accurately aligned with each other. The transistor/heat-sink mating surfaces must be at the same height from the board. If this is not the case, both transistors might not be adequately 'heat-sinked', which may cause premature failure of either transistor.

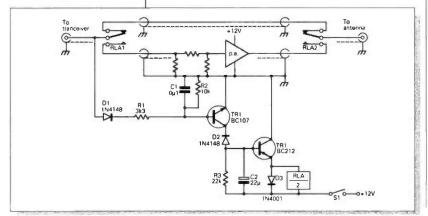
#### **Testing Time**

If all is well, set the bias setting resistors to minimum and connect the p.s.u., preferably one with current limiting set to about 500mA. Measure the current taken by the first stage, and set it to the recommended level of 25mA. Now do the same for the second p.a. stage, and set its bias also to 25 mA quiescent.

The amplifier is now ready for 'tweaking'. Disconnect the p.s.u. and solder the links in the collector circuits of each transistor. Attach a suitable power meter with a load of  $50\Omega$  to the output. This load must be capable of withstanding 25-30W continuous power. Again connect the p.s.u., and monitor the overall standing current. This should be in the order of 150mA. If all is well set the current limit to maximum, or at least 4A. Set the rig on 51MHz (mid-band) f.m., and apply lowest power to the attenuated input.

Working backwards from the output filter, you should adjust each variable capacitor for a 'peak' on the power meter. Then you should 'peak' the capacitors around the first stage. At this point, depending on the drive level, there should be about 15 or 20W of r.f. at the output. Should you have a wide range of peak settings, or if you are unable to obtain a definite 'peaking', it may mean that the input power is too great. The input power should be reduced to a more manageable level. One possibility is that the amplifier has 'taken-off', (burst into oscillation). My amplifier, under hard drive levels, did just that . If removing the drive does not cause a fall of output power this is most likely what has happened. I was advised by Spectrum, on phoning to query the problem, to stretch the base loading coil of the second stage. Then I had to readjust all the capacitors again.

This time the set-up was easier, and no instability was noted. A slight amount of under-driving gives the amplifier a margin of overhead on speech peaks. This






Fig. 4: Photographs of the power transistors. The two transistors are as they were received, but the single (inset) one shows what can happen if one of them overheats.

reduces the 'splatter' caused when shouting, or using a compressor microphone to achieve a good modulation level on s.s.b.

#### Change-Over

The new TA6S2 model now supplied by Spectrum Communications, is a redesign with on-board changeover switching, and the circuit is on a larger board.

On my kit I had to arrange a change-over relay to put the p.a. stage into circuit when transmitting. The circuit is not very exotic, but was chosen for simplicity and sensitivity. This is because only 3V, or so, of r.f. is available when the power is limited to 250mW. The 'hold-on' time has to be arranged as long enough to hold on during pauses in speech, but to drop-out soon after transmission ends. Certain transceivers have a steady potential available at the centre contact of the antenna connector when in transmit, so no coupling capacitor was used in the design. If this is the case with your rig, then the 'hold-on' time may be reduced to about 0.25 or 0.5s.

So now I have my equivalent of a 50MHz 'ghettoblaster', with at very minimum another two S-points available on transmit. All I need now is the opportunity to try it.

PS. What a pity 9H5ET and 9H4CM couldn't hear me. They'll never know how close they were to a direct link into the editorial offices.

PW

#### Specifications

**Output Power** 

30W peak, 20W continuous output.

supply.

Minimum of 20W with 500mW input at 13.5V

Spurious emissions

better than 40dB below maximum output.

**Maximum input** 

500mW without attenuator.

**Power requirements** 

12-13.5V at 4A maximum current. no more that 20°C

above ambient.

Temperature rise

Price £58.50 for the boxed kit, from: Spectrum Communications,

Unit 4, Grove Trading Estate, Dorchester, Dorset DT1 1ST . Tel: (0305) 262250 My thanks go to Spectrum Communications for all their help given, and for permission to

reproduce the circuit diagram.

## YAESU O ICOM Authorised Dealer

## MARTIN LYNCH G4HKS

**AMSTRAD** 

\* STANDARD.

ALINCO

#### THE AMATEUR RADIO EXCHANGE CENTRE

Authorised Dealer

286 Northfield Avenue, Ealing, London W5 4UB. Tel: 081 566 1120 Fax: 081 566 1207

Following the Christmas rush, (remember Christmas - still paying for it?), the shelves are stacked with a wealth of preowned equipment, (that's a flashy word for second-hand!). Many customers comment that the used equipment is so clean and well presented, it is often difficult to distinguish it from new - apart from the massive savings over retail prices! Further more, I am now able to offer **TRICITY FINANCE** on all new and second-hand equipment. The terms are easy, you say what you can afford each week and (subject to status & approval), I'll tell you what you can walk off with - that day!

For example, for around £10 a week, almost a £1000 of buying power is yours. Call now for your requirements.. dial 081 566 1120

Remember, in addition to the finest selection of used equipment in the country, I am now able to offer ALL the leading makes, underone roof. This includes **Yaesu, Icom, Amstrad, Kenwood, Standard and Alinco.** Watch the last one. Their product range is the best value in VHF/UHF FM. The DJ-560, (featured in last months ad), temporarily sold out, but is now back in stock. £339 buys you the most

powerful dual band handie available. Nicads, Charger, CTCSS, DTMF, DUAL RECEIVE, EXTENDED COVERAGE - all included - the list goes on. ORDER ONE TODAY!

The showroom is easy to get to. I'm surrounded by Motorways, including the M1, M40, M25 and M4. Even more surprising, MY local fish and chip shop sells kebabs and cold soup, (he's that good), and there's a scooter shop, a night club, a chemist and Polly-Print the Printers ....... the store is the closest to Heathrow by Tube, just jump on the Piccadilly line and I am across the road from NORTHFIELDS UNDERGROUND.

#### 73 Martin G4HKS

Martin Lynch is a Licensed Credit Broker. Full written details upon request. Typical APR 36.8%.

PHONE 081 566 1120







For fast mail order Tel: 081 566 1120 Please add £10 for 48 hour delivery. Shop opening hours:

Tuesday - Saturday 10 - 6pm. 24 hour Sales HOT LINE 0860 339 339 (After hours only). Fax order line open 24 hours.



BREDHURST ELECTRONICS LTD. High St, Handcross, W. Sx. RH17 6BW (0444) 400786

#### SITUATED AT SOUTHERN END OF M23 — EASY ACCESS TO M25 AND SOUTH LONDON

Lowe HF225	£425
Icom ICR71	€855
Icom ICR72	£645
Kenwood R2000	£595
Kenwood VC10 V.H.F. Converter	£161
Yaesu FRG8800	€649
Yaesu FRV8800 V.H.F. Converter	£100
Kenwood R5000	£875

HF TRANSCEIVERS	
Kenwood TS950s	£3199
Kenwood TS940s	£1995
Kenwood TS440s	£1138
Kenwood TS140s	€862
Kenwood TS680s	€985
Yaesu FT767GX	£1599
Yaesu FT757GX2	£969
Yaesu FT747GX	€549
Icom IC765	£2499
Icom IC751A	£1500
Icom IC735	€979
Icom IC725	£759
Icom IC726	2989

2M TRANSCEIVERS	
Kenwood TH27E	€249
Kenwood TH25E	£238
Kenwood TH205E	£199
Kenwood TH215E	£228
Kenwood TR751E	£599
Kenwood TM231	£289
Yaesu FT411 + FNB10	£259
Yaesu FT290R11	£429
Yaesu FT211RH	£309
Yaesu FT212RH	£349
Icom IC2GE	£265
Icom IC228H	£385
Icom IC275E Inc PSU	£1069
Icom IC2SE	£275
Icom IC2SET	£295

<b>70CMS TRANSCEIVER</b>	RS
Kenwood TM431E	£318
Kenwood TH405E	£245
Kenwood TH415E	€268
Yaesu FT790RII	€499
Yaesu FT711RH	£349
Yaesu FT712RH	£375
Icom IC4GE	£299
Icom IC4SE	£310
Icom IC448E	£429

DUAL BAND TRANSEIVERS	
Kenwood TM731E	€665
Yaesu FT470R + FNB10	£383
Yaesu FT736R	£1359
Icom IC32E	£399
Icom IC321OE	€499
Icom IC2400E	€635
Icom IC2500E	€675
Icom IC24E	£385
Standard C528	£379

SCANNING RECEIVERS

OUNTAINING III COLING	
Icom ICR7000	2989
Yaesu FRG9600M	€509
Kenwood RZ1	£465
AOR AR2002	€487
AOR AR3000	£765
Signal R535 Airband	£249
Icom IC R100	€499
ANTENNA TUNER UNIT	rs
FRT7700	£59
FC757AT	£349
AT230	£208
AT250	£366
ICAT100	£379

£116

MFJ941D MFJ949C

COAXIAL SWITCHES		P&F
SA450 2way SO239	£19.49	1.50
SA45ON 2way N	£26.99	1.50
Drae 3way SO239	£20.18	1.50
Drae 3way N	£26.11	1.50
C54 4way BNC	£30.39	1.50
MFJ-1701 6way SO239	£38.35	1.50

HAND HELD RECEIVERS		P&P
ICOM1CR1	2399.00	2.00
R537S Airband	269.00	2.00
Win 108 Airband	£175.00	2.00
AOR AR1000	£249.00	2.00
Yupiteru MVT-5000	£299.00	2.00

### MICROCRAFT'S NEW CODE SCANNER Copies Morse, Baudot and ASC II code 32 Character Display £179.00



#### AR-1000 Handheld Scanner

★ 1000 Channels
★ 8 - 600MHz continuous
805 - 1300MHz continuous
★ AM, FM (narrow & wide)
★ Complete with NiCads

AM, FM (narrow & wide)
Complete with NiCads
and mains charger
£249

GOODS NORMALLY DESPATCHED WITHIN 24HRS - PRICES CORRECT AT TIME OF GOING TO PRESS - E&OE

MAIL ORDER & RETAIL

ANTE	ENNA BITS		P&P
PB1	1:1 Balun 2kW P.E.P	£17.95	£2.00
LC160	160 Mtr Wire Antenna Shortener (Pair	s)£22.95	£2.00
LC80	80 Mtr Wire Antenna Shortener (Pairs	£21.95	£2.00
T15	21MHz Traps 1kW (Pairs)	£34.95	£2.00
T20	14MHz Traps 1kW (Pairs)	£34.95	€2.00
T40	7MHz Traps 1kW (Pairs)	£30.95	£2.00
T80	3.5MHz Traps 1kW (Pairs)	£34.95	£2.00
165W	3 Hard Drawn Copper Wire (50 Mtrs)	£12.95	£2.50
Small	Ceramic Egg Insulators (each)	€0.65	£0.30
Large	Ceramic Egg Insulators (each)	€0.85	€0.40
300Ω	Slotted Ribbon Cable (per mtr)	€0.40	£0.10
450Ω	Slotted Ribbon Cable (per mtr)	€0.50	£0.10

PALOMAR PRODUCTS	
R-X Noise Bridge for antenna checks	
up to 100MHz	£59.95
Receiver Preamp • 1.8 to 54MHz.	
Up to 20dB gain	£119.95
Transceiver Preamp - R.F. Switched	
- up to 20dB gain	£149.95
Super Snooper · vertical indoor	
antenna for SWL	£39.95
Loop antenna - Directional indoor	
antenna 6 loop ranges phone for details	
Tuner Tuner - ATU adjustment without	
transmitting	£99.95
SWR & Power meter - LED display	
SWR without adjustment	
20W 200W 2000W PEP	£129.95
2W 20W 200W 2000W PEP expanded	
display	£189.95
VLF converter - 10 - 500kHz	
converter	E79.95
Baluns 350W PEP 1.7 - 30MHz	23.95 each
1:1, 1:5, 2:1, 3:1, 4:1, 5:1, 6:1,	
7.5;1, 9:1, 12:1, 16:1	
Baluns - up to 6kW PEP phone for details	

BREDHURST ELECTRONICS LTD HIGH ST, HANDCROSS, W. SUSSEX. RH17 6BW (0444) 400786

Open Mon-Fri 9am-5pm except Wed 9am-12.30pm. Sat 10am-4pm

#### Construction

Going Portable? Would you like a shopping bag sized antenna for 50MHz? Kevin James G6VNT can deliver the goods.

#### Fig. 1: Full drawing of the 50MHz loop, note the centre mounting hole for horizontal polarisation.

#### A 'Magnetic' Loop for 50MHz

Have you ever wished for a small antenna that would fit behind the driver's seat of a small car for portable operation? Or one that would fit through the loft trap-door? With this novel design, you no longer have to wish. This loop antenna is just over 470mm in diameter and is not only tunable over the whole of the 50MHz band, but is also simple to build.

#### **Loops In General**

The 'magnetic' loop antenna has been described in greater detail by Fred Judd G2BCX, in his articles in recent issues of PW, (Dec '90/Jan '91). So no mathematics or other description will be given in this article. Sufficient to say that as a high 'Q' antenna, it has a narrow bandwidth. This bandwidth is typically 200kHz, but may vary about this figure from antenna to antenna. As explained by Fred Judd, the polarisation is in the plane of the loop and so the loop must, to comply with your licence, be operated (at present at least) horizontally. Also the capabilities are not equal to a  $\lambda/2$  dipole, but subjectively, it's not very much less. It does however, more than make up for this deficiency by its very small size. It is only a seventh of the width! The open ends of the loop are very high impedance points. Consequently, tuning will be affected by hand capacity effects. For this reason an insulated extension is fitted between reduction drive and the tuning capacitor.

# TUNING CAPACTOR MTD. ON ALLY 'L' BRKT. BOLTED TO BATTEN SPINDLE COUPLER 10:1 REDUCTION DRIVE 355X10X500LG HARDWOOD BATTEN 86 HOLE IN BATTEN FOR COAX BRAID UNDER ALLY CLAMP 18 SWG ALLY CLAMP 18 SWG ALLY CLAMP 180 180 180 10:10 COPPER CROCODILE CLIP CROCODILE CLIP CROCODILE CLIP CROCODILE CLIP CROCODILE CLIP CLAMP 180

#### Construction

The main mounting member, a piece of hardwood 35x10mm in size, is a little over 500mm long, **Fig. 1** has more details of the overall construction.

Micro-bore central heating pipe of 10mm diameter is extremely easy to bend to the required shape. Hammer the ends flat in the plane of the loop, and drill holes to take an M3 screw in each end. The tuning capacitor and associated pieces were all obtained from my local Maplin store.

High levels of r.f. voltage are present at the vanes of the tuning capacitor, so this must be of good quality. To further improve the flash-over protection and reduce the capacitance, remove two fixed vanes from the tuning capacitor, to leave just two fixed vanes. This may be done by gently bending, each vane to be removed back and forth, with fine pointed pliers. Solder one short wire from the fixed vanes terminal, to one end of the loop. Then a second wire from the moving vanes terminal, to the other loop end. Make up a couple of aluminium 'L' shaped brackets, as shown in Fig. 2. These support the reduction drive and the tuning capacitor. The drawings Fig. 3 show more details of the mast adapter bracket.

The RG58 coaxial cable (from the rig and s.w.r. meter) goes through a hole, close to the loop clamp on the batten. The braiding is held under, and connects electrically to this clamp. The centre of the cable is extended with a short length of pvc covered wire, with a large 'crocodile' clip on the end.

#### **Points To Watch**

Matching of the antenna system is by a gamma match 'rod'. Although somewhat crude the clip used does make it extremely easy to adjust. Keep the loop, and especially the tuning capacitor, as dry as possible. Water will cause serious detuning or even the possibility of shorting out altogether. Only an airspaced tuning capacitor should be used due to high r.f. voltages generated at this point. Other types may be likely to break down.

When making v.s.w.r. adjustments, key up on low power, adjust the tuning knob backwards or forwards for lowest s.w.r., then repeat this at the working power level. In order to achieve the lowest v.s.w.r. you may find it necessary to adjust the clip either side of the dimension shown in the diagrams. Tuning is critical, but easy.

#### **Mast Details**

I use a home-made telescopic mast from three lengths of aluminium tubing, each about 1.5m long. These had diameters of 22, 19 and 16mm. Each one fits, without slackness, inside the tube of larger diameter. Holes were drilled about 50mm in from the end of each tube. Spring clips, purchased from the local camping and caravan shop, were inserted (one in each of the two smaller tubes). These clips are designed for the 'click' ends of awning frame tubes. When each tube is 'inserted into the next largest tube it will click into position, stopping the tubing mast from collapsing. A metal ground spike (with tight-fitting polypropylene bush around it) is fitted to the end of the bottom (largest) tube. These

Fig. 2: Three views of the capacitor or reduction drive brackets. Two of these are needed for the antenna.

Fig. 2.

50

20

12

66

BATTEN
FIXING
HOLE

3/4\*X18SWG
ALLY TUBE
FLATIENED &
BENT AS SHOWN

Fig. 3.

Fig. 3: This 'L' shaped bracket attaches in the middle of the support member to allow the loop to be held horizontally.

spikes are also available from the local camping shop, being used on the end of awning support stays.

#### **Loop On Location**

The mast has the loop pushed firmly onto the top tube, and the bottom tube (with the spike in it) is pushed firmly into the ground. The extended mast is tied to the car, with an old piece of rag, so as not to scratch the car and so upset the XYL!

PW

#### HOW MUCH? £12 approx. HOW DIFFICULT? Beginner

#### Shopping list

1.5m of 10mm copper (micro-bore) central heating piping 5pF air-spaced tuning capacitor (ceramic Jackson, 10pF with two vanes removed, is best). A reduction drive (10:1) for 6mm shafts, plus a suitable length of 6mm diameter plastics shaft. One large 'crocodile' clip, several pieces of 18s.w.g. aluminium flat sheet and short lengths of tubing (see drawings for more detail). A suitable length of 35x10mm hardwood

## **Errors And Updates**

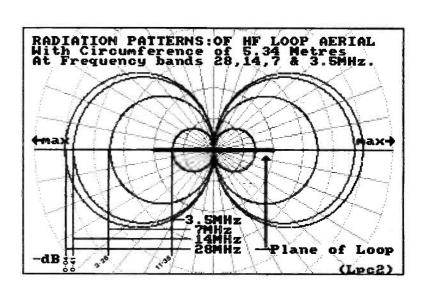
#### Circular and Square Loop Antennas Part 2 January 1991 Pages 24-26

A case of 'crossed-polarisation' occurred with Fig. 2.7, on page 26 of this article. The diagram of Fig. 2.6 was inadvertently repeated into the space. The correct Fig. 2.7 is reproduced here. The caption, printed below the figure, was correct. Only the diagram it was placed under was wrong.

A further slip of the editorial pen (mouse?) also cut out some words from the last paragraph of the article. The last sentence that begins, "But the magnitude of the pattern.....", should have appeared after the following text:

"The angle of this lobe shown depends on the distance, measured in wavelengths at the working frequency, that the  $\lambda/2$  antenna is above ground, and is for comparison only."

We apologise to the the author, Fred Judd G2BCX, and to our readers.



## W COMMUNICATIONS LTD—

CHATHAM ROAD, SANDLING, MAIDSTONE ME14 3AY Tel: 0622-692773, 762274 Fax: 0622-764614 Tlx: 965834

	SCANNERS & RECEIVERS	S			WIDE BAND ANTENNA		
Item	Description	Price incl.VAT	PIP	Item	Description	Price incl.VAT	P/P
AR900K	6 band hand held scanning RX Scanning RX 8 1300MHz Scanner RX 25 1300MHz hand held Scanner RX 25 133MHz Base/Mobile Wideband RX Wideband RX RX 950MHz	€235.00		AH 7000	Discone 25-1300MHz. Discone 14-1300MHz. Discone TX/RX 70-680MHz. Discone 300-512MHz.	€82.50	€4.00
AR1000 MVT500	Scanner RX 25-1300MHz hand held	£249.00 £275.00		YADC 2 DSC 8	Discone 14-1300MHz. Discone TX/RX 70-680MHz	£79.00 £29.95	£4.00 £4.00
MVT6000	Scanner RX 25-13-MHz Base/Mobile.	£345.00		SC3000	Discone 300-512MHz.	€63.99	£4.00
R100 R700	Wideband RX	£989.00					
FRG9600(M) R535	Wideband RX 60-950MHz & UHF Airband VHF & UHF Handheld Airband 108-136MHz General Coverage HF Receiver General Coverage HF Receiver General Coverage HF Receiver Hand portable Receiver General Coverage HF Receiver General Coverage HF Receiver General Coverage HF Receiver General Coverage HF Receiver	£499.00			ICOM		
WIN 106	Handheld Airband 108-136MHz	£175.00					
R2000 R5000	General Coverage HF Receiver	£595.00 £875.00		ltem.	Description	Price incl. VAT	P/P
HF225	General Coverage HF Receiver	£425.00		IC-751A IC-735	HF All Band, General Coverage Rx 12V	£1500.00	1
R 1 R 71	General Coverage HF Receiver	£855.00		IC-726	HF All Band, General Coverage Rx + 6m.	00.6863	
FRG 8800	General Coverage HF Receiver	€649.00		IC-725 IC-505	HF All Band, General Coverage Rx 12V	£759.00	1
	<b>BUTTERNUTT (U.S.A.)</b>			IC-2SE	2M FM Hanoportable with Nicad/charger	£275.00	-
item	Description	Price	P/P	IC-2SET IC-2GE	2M FM Handportable with Nicad/charger	£295.00	_
	6 Band Vertical	incl VAT		IC-228E IC-228H	HF All Band, General Coverage Rx 12V MF All Band, General Coverage Rx 12V MF Transceiver, SSBICW 12V MF M Handpontable with Nicadicharger MFM Handpontable with Nicadicharger MFM Hobile 45W 20 Memo 12V MFM Hobile 45W 20 Memo 12V MFM Mobile 45W 20 Memo 12V MFM SBIFMCW 25W 5W Memo 12V MFM HANDPONTABLE INC NICADICHARGE 70CM FM Handpontable inc Nicadicharger 70CM FM Handpontable Keypad entry DTMF 70CM FM Handpontable Neypad entry DTMF 70CM FM Handpontable inc Nicadicharger Wideband Receiver Automatic Antenna Tuner 100W Automatic Antenna Tuner 500W	£365.00	
HF6VX HF2V	80/40m Vertical	£179.09 £142.00	£4.00	IC-290D	2M SSB/FM/CW 25W 5 Memo 12V	\$559.00	-
A1824 STR 11	80/40m Vertical. 18 & 24MHz Add on Kit. HE6V Radial Kit	£36.85	£2.00 £3.00	IC-275H IC-4SE	70CM FM Handportable inc Nicad/charger	£1,039.00 00.00	-
MPS	HF6V Radial Kit. HF6 & HF2 Mounting Post HF6 & HF2 HF2V 30m Add on Kit. HF2V 30m Add on Kit. H60m Add on Kit lot HF6 & HF2.	26.00	€2.00	IC-4SET IC 4GE	70CM FM Handportable Keypad entry DTMF	£310.00	5
20MRK 30MRK	HF2V 20m Add on Kit	£33.50	£2.00 £2.00	IC-R100	Wideband Receiver	£499.00	
TBR160S 2MCV	160m Add on Kit Ior HF6 & HF2.	€64.48	£3.00 £3.00	IC-AT150 IC-AT500	Automatic Antenna Tuner 100W	£329.00 £529.00	-
2MCVS	3dB 2m Colinear 5dB 2m Colinear	263.99	£3.00				
HF5B	5 Band Mini Beam	£234.15	-		KENWOOD		
	CUSHCRAFT (U.S.A.)			Ann	KENWOOD	0	0.0
/tem	The Control of the Co	Price	P/P	Item	Description	Price incl.VAT	P/P
124WB	Cuehciati 124WB VHE Boam Aston	incl.VAT	£4.00	TS950SD TS940S	NEW Transceiver.  9 Band TX General Cover Rx	£3,199.00 £1,995.00	
153CD	Cushcraft 15-3CD 3E1 25m Beam	£140.06	00.82	AT940	Auto/ATU	£244.88	
154CD 203CD	Description  Cushcraft 124WB VHF Beam Anten. Cushcraft 15-3CD 3E1 25m Beam Cushcraft 15-4CD 4E1 15m Beam Cushcraft 15-4CD 4E1 15m Beam Cushcraft 20-3CD 3E1 20m Beam Cushcraft 20-3CD 4E1 20m Beam Cushcraft 15E1 2m Yag Antenna 18 Element 2m Booner. Cushcraft 3 Ele Tibander SS Cushcraft 4 Ele Beam Antenna Cushcraft WHF Vertical Antenna Cushcraft VHF Vertical Antenna Cushcraft VHF Wertical Antenna Cushcraft VHF Wertical Antenna Cushcraft 10, 15 & 20m Dipole Cushcraft 10, 15 & 20m Dipole Cushcraft 10, 15 & 17m Dipole Cushcraft Lightning Arrestor Cushcraft 12 Wave Vert 10-20m 3 Element Monobander	£148.29 £238.91	28.00	TS140 TS6805	NEW Transceiver 9 Band TX General Cover Rx AutolATU HF 9 Band Gen Cov TX/Rx HF/6m TX Gen Cov Rx 9 Band TX General Cov Rx H/Duty PSU All Band ATU/Power Meter NEW 2m H/Heid NEW 70cm H/Heid NEW 70cm H/Heid NEW 2m/70cm/H/Heid 2m H/H 2m H/H Keyboard 2m 25W M/M Mobile NEW 2m/70cm FM Mobile 2m/70cm FM Mobile 2m/70cm FM Mobile 2m/70cm FM Mobile NEW 2m FM Mobile	£985.00	_
204CD	Cushcraft 20-4CD 4E1 20m Beam	€328.70		TS440 PS50	9 Band TX General Cov Rx.	£1,138.81	-
215WB 4218XL	18 Element 2m Boomer	£121.90	£8.00 £8.00	AT230	All Band ATU/Power Meter	£208.67	-
A3SS A4S	Cushcraft 3 Ele Tribander SS	£324.02 £391.95	-	TH25 TH45	NEW 70cm H/Held	£238.00 £269.00	
A50-6	Cushcraft 6m 6 Ele Beam Antenna	£182.51	£8.00 £8.00	TH75 TH205	NEW 2m/70cm/H/Held	£398.00	
AP8 ARX2B	Cushcraft VHF Vertical Antenna	£164.76	£3.00	TH215	2m H/H Keyboard	£252.13	-
ARX450B AV3	Cushcraft AV3 Tranged Vert Art	£42.84	£3.00 £8.00	TR751 TM701	NEW 2m/70cm FM Mobile	£599.00 £469.00	-
AV5	Cushcraft AV5 Trapped Vert Ant	£151.80	00.83	TM721 TM231E	2m/70cm FM Mobile	2675.00	- 3
DW3 D3W	Cushcraft 10, 15 & 20m Dipole Cushcraft 10, 12 & 17m Dipole	£138.67	£4.00 £4.00	TM431E	NEW 70cm FM Mobile 35/10/5W	£318.00	-
LAC1 LAC2	Cushcraft Lightning Arrestor	€8.58	£1.00 £1.00				- 9
LAC4H R45K	Cushcraft Lightning Arrestor	€22.78	£1.00		TEN TEC (U.S.A.)		
R5 TEN3	Cushcraft 1/2 Wave Vert 10-20m	£259.01	£4.00	Item	Description	Price	P/P
	3 Element Monobander						
12.10		2113.03	€4.00	TT 562	Omni V HE Transceiver CW/SSB/FM 200 9 bands	incl.VAT	
12.10		2113.03	14.00	TT 562 TT 585	Omni V HF Transceiver CW/SSB/FM 200 9 bands Paragon General Coverage HF Transceiver 200W.	incl.VAT £1,900.18 £1,839.00	-
Item	MFJ (U.S.A.)	Price	P/P	TT 585 TT 961 TT 282	Omni V HF Transceiver CW/SS8/FM 200 9 bands Paragon General Coverage HF Transceiver 200W Power Supply for Omni, Paragon 6 3MHz 250Hz Filter	£1,900.18 £1,839.00 £215.00 £60.00	£2.00
<i>Item</i> MFJ1274	MFJ (U.S.A.)	Price	P/P £3.00	TT 585 TT 961 TT 282 TT 285 TT 288	Omni V HF Transceiver CW/SSB/FM 200 9 bands Paragon General Coverage HF Transceiver 200W Power Supply for Omni, Paragon. 63MHz 250Hz Filter 63MHz 500Hz Filter 63MHz 500Hz Filter	£1,900.18 £1,839.00 £215.00 £60.00	단.00 단.00 단.00
ftem MFJ1274 MFJ1278	MFJ (U.S.A.)	Price	P/P £3.00 £3.00	TT 585 TT 961 TT 282 TT 285 TT 288 TT 1140	Omni V HF Transceiver CW/SSB/FM 200 9 bands Partagon General Coverage HF Transceiver 200W Power Supply to Omn, Paragon 6.3MHz 250Hz Filter 6.3MHz 1600Hz Filter 6.3MHz 1600Hz Filter Orout Breaker	£1,900.18 £1,839.00 £215.00 £60.00	£2.00
ttem MFJ1274 MFJ1278 MFJ1701 MFJ1704	MFJ (U.S.A.)	Price	P/P \$3.00 \$3.00 \$2.00 \$2.50	TT 585 FT 961 FT 282 FT 285 FT 288 FT 1140 FT 217 FT 218	Omni V HF Transceiver CW/SSB/FM 200 9 bands Paragon General Coverage HF Transceiver 200W Power Supply for Omni, Paragon 6.3MHz 250Hz Fitter 6.3MHz 1800Hz Fitter 6.3MHz 1800Hz Fitter Circuit Breaker 9.0MHz 500Hz Fitter 9.0MHz 500Hz Fitter	£1,900.18 £1,839.00 £215.00 £60.00	22.00 22.00 22.00 22.00
Item MFJ1274 MFJ1278 MFJ1701 MFJ1704 MFJ202B	MFJ (U.S.A.)  Description  Packet Radio Terminal. Multi Mode Data Controller 8-way Antenna Switch. 4- Position Art Switch 18- Noise Bridge.	Price incl.VAT £204.25 £228.49 £39.30 £66.41 £63.20	P/P \$3.00 \$3.00 \$2.00 \$2.50	TT 585 TT 961 TT 282 TT 285 TT 288 TT 1140 TT 217 TT 218 TT 219 TT 256	Omni V HF Transceiver CW/SSB/FM 200 9 bands Paragon General Coverage HF Transceiver 200W Power Supply for Omni, Paragon 6.3MHz 250Hz Filter 6.3MHz 1800Hz Filter 6.3MHz 1800Hz Filter 9.0MHz Filter 9.0MHz 500Hz Filter	£1,900.18 £1,839.00 £215.00 £60.00	22.00 22.00 22.00 22.00
#em MFJ1274 MFJ1278 MFJ1701 MFJ1704 MFJ202B MFJ204B MFJ260	MFJ (U.S.A.)  Description  Packet Radio Terminal. Multi Mode Data Controller 8-way Antenna Switch. 4- Position Art Switch 18- Noise Bridge.	Price incl.VAT £204.25 £228.49 £39.30 £66.41 £63.20	P/P \$3.00 \$3.00 \$2.00 \$2.50 \$2.00 \$2.00	TT 585 TT 961 TT 282 TT 285 TT 288 TT 1140 TT 217 TT 218 TT 219 TT 256 TT 220	Omni V HF Transceiver CW/SSB/FM 200 9 bands Paragon General Coverage HF Transceiver 200W Power Supply to Omni, Paragon 6.3MHz 250Hz Filter 6.3MHz 1800Hz Filter 6.3MHz 1800Hz Filter Circuil Breaker 9.0MHz 1800Hz Filter 9.0MHz 1800Hz Filter 9.0MHz 1800Hz Filter 9.0MHz 1800Hz Filter 9.0MHz 250Hz Filter	£1,900.18 £1,839.00 £215.00 £60.00	£2.00 £2.00 £2.00
#8m MFJ1274 MFJ1278 MFJ1701 MFJ1704 MFJ2028 MFJ204B MFJ200 MFJ4018	MFJ (U.S.A.)  Description  Packet Radio Terminal. Multi Mode Data Controller 8-way Antenna Switch. 4- Position Art Switch 18- Noise Bridge.	Price incl.VAT £204.25 £228.49 £39.30 £66.41 £63.20	P/P 83.00 83.00 82.00 82.00 82.00 83.00 83.00 83.00	TT 585 TT 961 TT 282 TT 285 TT 288 TT 1140 TT 217 TT 218 TT 219 TT 256 TT 220 TT 425E TT 420	Omni V HF Transceiver CW/SSB/FM 200 9 bands Paragon General Coverage HF Transceiver 200W. Power Supply to Omni, Paragon 6.3MHz 250Hz Filter 6.3MHz 1800Hz Filter 6.3MHz 1800Hz Filter Circuil Bransker 9.0MHz 500Hz Filter 9.0MHz 1800Hz Filter 9.0MHz 250Hz Filter 7.0MHz 250Hz Filter 7.0MHz 250Hz Filter 7.0MHz 1800Hz Filter 7.0MHz 1800Hz Filter 1.0MHz 1800Hz Filter 9.0MHz 1800Hz Filter 1.0MHz 1800Hz Filter 1.0	£1,900.18 £1,839.00 £215.00 £60.00	£2.00 £2.00 £2.00 £2.00 £2.00 £2.50
MEJ1274 MFJ1278 MFJ1701 MFJ1704 MFJ202B MFJ2004B MFJ2004B MFJ401B MFJ407B MFJ422B	MFJ (U.S.A.)  Description  Packet Radio Terminal. Multi Mode Data Controller 8-way Antenna Switch. 4- Position Art Switch 18- Noise Bridge.	Price incl.VAT £204.25 £228.49 £39.30 £66.41 £63.20	P/P E3.00 E3.00 E3.00 E3.00 E3.00 E3.00 E3.00 E3.00 E3.00	TT 585 TT 961 TT 282 TT 285 TT 288 TT 1140 TT 217 TT 218 TT 219 TT 256 TT 220 TT 420 TT 420 TT 420	Omni V HF Transceiver CW/SSB/FM 200 9 bands Paragon General Coverage HF Transceiver 200W Power Supply for Omni, Paragon 6 3MHz 250Hz Filter 6 3MHz 250Hz Filter 6 3MHz 1500Hz Filter 7 Circui Breaker 9 0MHz 500Hz Filter 9 0MHz 500Hz Filter 10 MHz 5	£1,900.18 £1,839.00 £215.00 £60.00	22.00 22.00 22.00 22.00 22.00 22.50 22.00
MFJ1274 MFJ1278 MFJ1701 MFJ1704 MFJ202B MFJ2004B MFJ2001B MFJ407B MFJ422B MFJ422B MFJ4422B MFJ4424B	MFJ (U.S.A.)  Description  Packet Radio Terminal. Multi Mode Data Controller 8-way Antenna Switch. 4- Position Art Switch 18- Noise Bridge.	Price incl.VAT £204.25 £228.49 £39.30 £66.41 £63.20	P/P E. 00 E. 00 E. 50 E. 00 E. 0	TT 585 TT 961 TT 282 TT 282 TT 288 TT 1140 TT 217 TT 218 TT 219 TT 256 TT 220 TT 420 TT 420 TT 700C	Omni V HF Transceiver CW/SSB/FM 200 9 bands Paragon General Coverage HF Transceiver 200W Power Supply for Omni, Paragon 6 3MHz 250Hz Filter 6 3MHz 250Hz Filter 6 3MHz 1500Hz Filter Circui Brasker 9 0MHz 1800Hz Filter 9 0MHz 1800Hz Filter 9 0MHz 1800Hz Filter 9 0MHz 1800Hz Filter 9 0MHz 250Hz Filter 9 0MHz 250Hz Filter 9 0MHz 250Hz Filter 1 0MHz 250Hz Filter 1 0MHz 250Hz Filter 1 Transceiver Module for Omni & Paragon 9 0MHz 2 4KHz Filter 1 Tran Linear 1 5kW 180 10m Hercules II 90wS Solid State 160 10m Hercules II Power Supply 100A 13 8V 1er 1ec Electret Desk Microphone 1 Text Electret Desk Microphone	£1,900.18 £1,839.00 £215.00 £60.00	£2.00 £2.00 £2.00 £2.00 £2.00 £2.50
Item  MFJ1274 MFJ1278 MFJ1704 MFJ1704 MFJ202B MFJ2004B MFJ2004B MFJ269 MFJ401B MFJ407B MFJ422B MFJ422B MFJ422B MFJ422B MFJ422B MFJ422B MFJ422B MFJ422B MFJ422B	MFJ (U.S.A.)  Description  Packet Radio Terminal. Multi Mode Data Controller 8-way Antenna Switch. 4- Position Art Switch 18- Noise Bridge.	Price incl.VAT £204.25 £228.49 £39.30 £66.41 £63.20	P/P  23.00  23.00  22.50  22.00  22.00  23.00  23.00  23.00  23.00  23.00  23.00  23.00  23.00  23.00  23.00  23.00  23.00  23.00  23.00  23.00  23.00  23.00	TI 585 TI 961 TI 282 TI 285 TI 288 TI 1140 TI 217 TI 218 TI 219 TI 256 TI 220 TI 425E TI 420 TI 9420 TI 700C	Omni V HF Transceiver CW/SSB/FM 200 9 bands Paragon General Coverage HF Transceiver 200W Power Supply for Omni, Paragon 6 3MHz 250Hz Filter 6 3MHz 200Hz Filter 6 3MHz 1800Hz Filter Circuit Breaker 9 0MHz 1800Hz Filter 1 1 1 1 1 1 1 1 1 1 1 1 1 1 1 1 1 1 1	£1,900.18 £1,839.00 £215.00 £60.00	22.00 22.00 22.00 22.00 22.50 22.50 22.50
Mem MF.11274 MF.11278 MF.11701 MF.11704 MF.12008 MF.12008 MF.12008 MF.12018 MF.14078 MF.14078 MF.1422B MF.1422B MF.1422B MF.14722 MF.1722 MF.1755C	MFJ (U.S.A.)  Description  Packet Radio Terminal. Multi Mode Data Controller 8-way Antenna Switch. 4- Position Art Switch 18- Noise Bridge.	Price incl.VAT £204.25 £228.49 £39.30 £66.41 £63.20	8/P E 00 E 100 E 250 E 200 E 200 E 200 E 300 E 300	TI 585 TI 961 TI 282 TI 285 TI 285 TI 288 TI 1140 TI 217 TI 218 TI 219 TI 250 TI 425 TI 420 TI 9420 TI 9420 TI 705 TI 705 TI 705 TI 238	Omni V HF Transceiver CW/SSB/FM 200 9 bands Paragon General Coverage HF Transceiver 200W Power Supply for Omni, Paragon 6.3MHz 250Hz Filter 6.3MHz 150Hz Filter 6.3MHz 1600Hz Filter 6.3MHz 1600Hz Filter 9.0MHz 1800Hz Filter 9.0MHz 1800Hz Filter 9.0MHz 1800Hz Filter 9.0MHz 1800Hz Filter 9.0MHz 250Hz Filter 9.0MHz 250Hz Filter 9.0MHz 250Hz Filter 9.0MHz 1800Hz Filter 1 MTransceive Module for Omni & Paragon 9.0MHz 2.4KHz Filter Tran Linear 1.5kW 160 10m Hercules II 500W Solid State 160 10m Hercules II Power Supply 100A 13.8V Ten Tec Electret Desk Microphone Ten Tec Electret Desk Microphone Ten Tec Electret Desk Microphone Ten Tec ATU 20kW 'L' match 160m-10m Ten Tec ATU 20kW 'L' match 160m-10m	£1,900.18 £1,839.00 £215.00 £60.00	22.00 22.00 22.00 22.00 22.50 22.00 22.00 22.00
Mem MF.11274 MF.11278 MF.11701 MF.11704 MF.12028 MF.12048 MF.12069 MF.14018 MF.14078 MF.14228 MF.14228 MF.14228 MF.14272 MF.1722 MF.1722 MF.1755C MF.1815	MFJ (U.S.A.)  Description  Packet Radio Terminal Multi Mode Data Controller 8-way Antenna Switch 4-Position Ant Switch RF Noise Bridge Antenna Noise Bridge 300W Durmy Load Econo Keyer Kil Electronic Keyer Electronic Morse Keye W/O Bencher Electronic Morse Keyer W/O Bencher Grandmaster Memory Keyer CW/SSB Filter CW/Filter Tunable Filter SWR Meter 2kw 2m Wattmeter	Price incl VAT 2204.25 5228.49 539.30 266.41 263.20 578.431 525.57 659.21 678.45 6162.32 676.46 548.54 6104.42 678.74 621.02	8/P = 80 = 100 = 250 = 250 = 200 = 200	TI 585 TI 961 TI 282 TI 285 TI 285 TI 288 TI 1140 TI 217 TI 218 TI 219 TI 250 TI 425 TI 420 TI 9420 TI 9420 TI 705 TI 705 TI 705 TI 238	Circuit Brasker  9 OMHz 1800Hz Filter 9 OMHz 1800Hz Filter 9 OMHz 250Hz Filter 10 MHz 250Hz Filter FM Transcove Module for Omni & Paragon 9 OMHz 2 AKHz Filter 10 MHz 150HW 500 10m Hercules II 500W 500H 501 AHz 10 MHz 150HW 500 13 AHZ 10 MHz 150HZ 10 AHZ 10 MHz 10 AHZ 10 AHZ 10 MHz 10 AHZ	£1,900.18 £1,839.00 £215.00 £60.00	22.00 22.00 22.00 22.00 22.50 22.00 22.00 22.00
Mem MF.11274 MF.11274 MF.11701 MF.11704 MF.11704 MF.12028 MF.12028 MF.1208 MF.14078 MF.14078 MF.14028 MF.14228 MF.14228 MF.14228 MF.14526 MF.1722 MF.1722 MF.1752C MF.1815 MF.1840 MF.1841	MFJ (U.S.A.)  Description  Packet Radio Terminal Multi Mode Data Controller 8-way Antenna Switch 4-Position Ant Switch RF Noise Bridge Antenna Noise Bridge 300W Durmy Load Econo Keyer Kil Electronic Keyer Electronic Morse Keye W/O Bencher Electronic Morse Keyer W/O Bencher Grandmaster Memory Keyer CW/SSB Filter CW/Filter Tunable Filter SWR Meter 2kw 2m Wattmeter	Price incl VAT 2204.25 5228.49 539.30 266.41 263.20 578.431 525.57 659.21 678.45 6162.32 676.46 548.54 6104.42 678.74 621.02	8/P 8 00 8 100 8 250 8 250 8 200 8 2000 8 2000 8 2000 8 2000 8 2000 8 2000 8 2000 8 2000 8 20	TT 585 TT 961 TT 282 TT 285 TT 285 TT 285 TT 286 TT 218 TT 218 TT 218 TT 218 TT 226 TT 226 TT 426 TT	Circuit Breaker 9 0MHz 1800Hz Filter 9 0MHz 1800Hz Filter 9 0MHz 1800Hz Filter 9 0MHz 150Hz Filter FM Transceive Module for Omni & Paragon 9 0MHz 2 AkHz Filter 18an Linear 1 5kW 160-10m Hercules II 500W 5010 State 160-10m Hercules II 500W 5010 State 160-10m Hercules II Power Supply 100A 13.8V 17en Tec Electret Hand Microphone 1en 1ec ATU 2 0kW L' match 160m-10m 1en 1ec ATU 2 0kW L' match 160m-10m  YAESU	\$1,890.18   \$1,839.00   \$215.00   \$60.00   \$60.00   \$60.00   \$60.00   \$60.00   \$60.00   \$60.00   \$60.00   \$60.00   \$60.00   \$60.00   \$60.00   \$60.00   \$60.00   \$60.3	2.00 2.00 2.00 2.00 2.50 2.50 2.00 2.50 2.00 2.50
Mem  MF-11274 MF-11274 MF-11270 MF-11704 MF-11704 MF-12028 MF-12028 MF-1208 MF-14078 MF-14078 MF-14028 MF-14028 MF-14228 MF-14228 MF-1428 MF-1	MFJ (U.S.A.)  Description  Packet Radio Terminal Multi Mode Data Controller 8-way Antenna Switch 4-Position Ant Switch RF Noise Bridge Antenna Noise Bridge 300W Durmy Load Econo Keyer Kil Electronic Keyer Electronic Morse Keye W/O Bencher Electronic Morse Keyer W/O Bencher Grandmaster Memory Keyer CW/SSB Filter CW/Filter Tunable Filter SWR Meter 2kw 2m Wattmeter	Price incl VAT 2204.25 5228.49 539.30 266.41 263.20 578.431 525.57 659.21 678.45 6162.32 676.46 548.54 6104.42 678.74 621.02	8/P  E 8 8 8 8 8 8 8 8 8 8 8 8 8 8 8 8 8 8	TT 585 TT 961 TT 282 TT 285 TT 285 TT 285 TT 286 TT 217 TT 1140 TT 217 TT 218 TT 218 TT 218 TT 226 TT 226 TT 226 TT 426 TT 427 TT 427 TT 705 TT 234 TT 254	Cicuit Breaker 9.0MHz 500Hz Filter 9.0MHz 500Hz Filter 9.0MHz 250Hz Filter 9.0MHz 250Hz Filter 9.0MHz 250Hz Filter 9.0MHz 250Hz Filter 1 Transcover Module for Omni & Paragon 9.0MHz 2-4KHz Filter 1 Tran Linear 1.5kW 150-10m Hercules II 500W Solid State 160-10m Hercules II Power Supply 100A 13.8V 1en 1ec Electret Hand Microphone 1en 1ec Electret Desk Microphone 1en 1ec ATU 20kW L match 160m-10m Ten 1ec ATU 20kW L match 160m-10m  YAESU  Description	\$1,900.18   \$1,839.00   \$215.00   \$60.00   \$60.00   \$60.00   \$16.0	22.00 22.00 22.00 22.00 22.50 22.00 22.00 22.00
Mem  MF.11274 MF.11274 MF.11270 MF.11701 MF.11701 MF.12028 MF.12028 MF.12028 MF.1208 MF.140178 MF.14228 MF.14228 MF.14228 MF.1722 MF.1722 MF.1722 MF.1722 MF.1723 MF.1841 MF.1941D MF.1941D MF.1941D MF.1941D MF.1945C	MFJ (U.S.A.)  Description  Packet Radio Terminal Multi Mode Data Controller 8-way Antenna Switch 4-Position Ant Switch RF Noise Bridge Antenna Noise Bridge 300W Durmy Load Econo Keyer Kil Electronic Keyer Electronic Morse Keye W/O Bencher Electronic Morse Keyer W/O Bencher Grandmaster Memory Keyer CW/SSB Filter CW/Filter Tunable Filter SWR Meter 2kw 2m Wattmeter	Price incl VAT 2204.25 5228.49 539.30 266.41 263.20 578.431 525.57 659.21 678.45 6162.32 676.46 548.54 6104.42 678.74 621.02	P/P  3.00  3.00  2.50	TT 585 TT 981 TT 282 TT 285 TT 285 TT 285 TT 285 TT 218 TT 219 TT 218 TT 219 TT 256 TT 226 TT 420 TT 425 TT 420 TT 7005 TT 238 TT 238 TT 254	Circuit Breaker 9 OMHz 1800Hz Filter 9 OMHz 1800Hz Filter 9 OMHz 1800Hz Filter 9 OMHz 250Hz Filter 9 OMHz 250Hz Filter FM Transceive Module for Omni & Paragon 9 OMHz 2 4KHz Filter Titan Linear 1,5kW 160 10m Hercules II 500W 5016 State 160-10m Hercules II 500W 5016 State 160-10m Hercules II Power Supply 100A 13.8V Ten Tec Electret Hand Microphone Ten Tec Electret Desk Microphone Ten Tec ATU 2 0kW L' match 160m-10m Ten Tec ATU 200W T match 160m-10m  YAESU  Description  HP Transceiver	\$1,900.18 \$1,839.00 \$215.00 \$60.00 \$60.00 \$60.00 \$16.00 \$60.00 \$60.00 \$60.00 \$60.00 \$60.00 \$60.00 \$60.00 \$60.00 \$60.00 \$65.00 \$1,771.00 \$65.00 \$2,171.00 \$65.00 \$1,550.00 \$1,550.00 \$1,550.00 \$1,550.00 \$1,550.00 \$1,550.00 \$1,550.00 \$1,550.00 \$1,550.00 \$1,550.00 \$1,500	2.00 2.00 2.00 2.00 2.50 2.50 2.00 2.50 2.00 2.0
Mem  MF.11274 MF.11278 MF.11270 MF.11701 MF.12028 MF.12028 MF.12020 MF.14018 MF.14028 MF.14228 MF.14228 MF.14228 MF.1752C MF.1752C MF.1815 MF.1811 MF.1811 MF.1811 MF.1811 MF.1811 MF.1811 MF.1811 MF.1841	MFJ (U.S.A.)  Description  Packet Radio Terminal Multi Mote Data Controller Multi Mote Data Controller —Pestition Ant Switch RF Noise Bridge 300W Dummy Load Econo Keyer Kil Electronic Keyer Electronic Morse Key Bencher Electronic Morse Keyer W/O Bencher Grandmaster Memory Keyer CW/SSB Filter CW/SFilter Turable Filter SWR Meter 2kw 2m Wattmeter 200 Wart ATU ADO Watt Basic Tuner Versa Tuner 11 Mobble De Liver 300W ATU	Price Inc. VAT 1 2204.25 2204.25 2204.25 266.41 523.20 259.25 276.45 276	8/P  E 8 8 8 8 8 8 8 8 8 8 8 8 8 8 8 8 8 8	TT 585 TT 981 TT 282 TT 285 TT 285 TT 285 TT 285 TT 218 TT 219 TT 218 TT 219 TT 226 TT 226 TT 420 TT 425 TT 420 TT 700C TT 700C TT 238 TT 254	Circuit Breaker 9 OMHz 1800Hz Filter 9 OMHz 1800Hz Filter 9 OMHz 1800Hz Filter 9 OMHz 150Hz Filter 9 OMHz 250Hz Filter FM Transceive Module for Omni & Paragon 9 OMHz 2 KHZ Filter Tian Linear 1,5kW 160 10m Hercules II 500W 5016 State 160-10m Hercules II Flower Supply 100A 13.8V Ten Tec Electret Hand Microphone Ten Tec Electret Desk Microphone Ten Tec ATU 2 0kW L' match 160m-10m Ten Tec ATU 2 0kW L' match 160m-10m  YAESU  Description  HP Transceiver HF Transceiver HF Transceiver	\$1,900.18   \$1,839.00   \$215.00   \$60.00   \$60.00   \$60.00   \$16.00   \$60.00   \$60.00   \$60.00   \$60.00   \$60.00   \$60.00   \$60.00   \$60.49   \$60.00   \$65.3	2.00 2.00 2.00 2.00 2.50 2.50 2.00 2.50 2.00 2.0
Mem  MF-11274 MF-11274 MF-11270 MF-11701 MF-11704 MF-12028 MF-12028 MF-1208 MF-14078 MF-14078 MF-14028 MF-14028 MF-14228 MF-14228 MF-1428 MF-1	MFJ (U.S.A.)  Description  Packet Radio Terminal Multi Mode Data Controller 8-way Antenna Switch 4-Position Ant Switch RF Noise Bridge Antenna Noise Bridge 300W Durmy Load Econo Keyer Kil Electronic Keyer Electronic Morse Keye W/O Bencher Electronic Morse Keyer W/O Bencher Grandmaster Memory Keyer CW/SSB Filter CW/Filter Tunable Filter SWR Meter 2kw 2m Wattmeter	Price Inc. VAT 1 2204.25 2204.25 2204.25 266.41 523.20 259.25 276.45 276	P/P  3.00  3.00  2.50	TT 585 TT 981 TT 981 TT 282 TT 285 TT 285 TT 285 TT 285 TT 219 TT 219 TT 228 TT 226 TT 420 TT 425 TT 420 TT 700C TT 425 TT 420 TT 700C TT 238 TT 254	Circuit Breaker 9 OMHz 1800Hz Filter 9 OMHz 1800Hz Filter 9 OMHz 1800Hz Filter 9 OMHz 150Hz Filter 9 OMHz 250Hz Filter FM Transceive Module for Omni & Paragon 9 OMHz 2 KHZ Filter Tian Linear 1,5kW 160 10m Hercules II 500W 5016 State 160-10m Hercules II Flower Supply 100A 13.8V Ten Tec Electret Hand Microphone Ten Tec Electret Desk Microphone Ten Tec ATU 2 0kW L' match 160m-10m Ten Tec ATU 2 0kW L' match 160m-10m  YAESU  Description  HP Transceiver HF Transceiver HF Transceiver	\$1,900.18   \$1,839.00   \$215.00   \$60.00   \$60.00   \$60.00   \$16.00   \$60.00   \$60.00   \$60.00   \$60.00   \$60.00   \$60.00   \$60.00   \$60.49   \$60.00   \$65.3	22.00 22.00 22.00 22.00 22.50 22.50 22.50 22.50 22.50 23.50
Mem  MF.11274 MF.11278 MF.11270 MF.11701 MF.12028 MF.12028 MF.12020 MF.14018 MF.14028 MF.14228 MF.14228 MF.14228 MF.1752C MF.1752C MF.1815 MF.1811 MF.1811 MF.1811 MF.1811 MF.1811 MF.1811 MF.1811 MF.1841	MFJ (U.S.A.)  Description  Packet Radio Terminal	Price Inc. VAT 1 2204.25 2204.25 2204.25 266.41 523.20 259.25 276.45 276	P/P  3.00  3.00  2.50	TT 585 TT 961 TT 282 TT 285 TT 285 TT 285 TT 285 TT 285 TT 217 TT 217 TT 218 TT 218 TT 226 TT 226 TT 226 TT 425 TT 425 TT 425 TT 425 TT 705 TT 238 TT 238 TT 254	Circuit Breaker 9 OMHz 1800Hz Filter 9 OMHz 1800Hz Filter 9 OMHz 1800Hz Filter 9 OMHz 150Hz Filter 9 OMHz 250Hz Filter FM Transceive Module for Omni & Paragon 9 OMHz 2 KHZ Filter Tian Linear 1,5kW 160 10m Hercules II 500W 5016 State 160-10m Hercules II Flower Supply 100A 13.8V Ten Tec Electret Hand Microphone Ten Tec Electret Desk Microphone Ten Tec ATU 2 0kW L' match 160m-10m Ten Tec ATU 2 0kW L' match 160m-10m  YAESU  Description  HP Transceiver HF Transceiver HF Transceiver	\$1,900.18   \$1,839.00   \$215.00   \$60.00   \$60.00   \$60.00   \$16.00   \$60.00   \$60.00   \$60.00   \$60.00   \$60.00   \$60.00   \$60.00   \$60.49   \$60.00   \$65.3	22.00 22.00 22.00 22.00 25.50 22.00 25.00 20.00 20.00 20.00 20.00 20.00 20.00 20.00
MEJ1274 MEJ1278 MEJ1701 MEJ1700 MEJ1700B MEJ204B MEJ204B MEJ204B MEJ204B MEJ401B MEJ407B MEJ407B MEJ422B MEJ422B MEJ422B MEJ422B MEJ422B MEJ428B MEJ484C MEJ723 MEJ723 MEJ735 MEJ845 MEJ845 MEJ845 MEJ845 MEJ845 MEJ845 MEJ845	MFJ (U.S.A.)  Description  Packet Radio Terminal	Price Incl V4   1204	P/P  3.00 23.00 25	TT 585 TT 961 TT 282 TT 285 TT 285 TT 285 TT 285 TT 285 TT 217 TT 217 TT 218 TT 218 TT 226 TT 226 TT 226 TT 425 TT 425 TT 425 TT 425 TT 425 TT 705 TT 238 TT 254 TT 705 TT 238 TT 254	Circuit Breaker 9 OMHz 1800Hz Filter 9 OMHz 1800Hz Filter 9 OMHz 1800Hz Filter 9 OMHz 150Hz Filter 9 OMHz 250Hz Filter FM Transceive Module for Omni & Paragon 9 OMHz 2 KHZ Filter Tian Linear 1,5kW 160 10m Hercules II 500W 5016 State 160-10m Hercules II Flower Supply 100A 13.8V Ten Tec Electret Hand Microphone Ten Tec Electret Desk Microphone Ten Tec ATU 2 0kW L' match 160m-10m Ten Tec ATU 2 0kW L' match 160m-10m  YAESU  Description  HP Transceiver HF Transceiver HF Transceiver	\$1,900.18   \$1,839.00   \$215.00   \$60.00   \$60.00   \$60.00   \$16.00   \$60.00   \$60.00   \$60.00   \$60.00   \$60.00   \$60.00   \$60.00   \$60.49   \$60.00   \$65.3	22.00 22.00 22.00 22.00 22.50 22.50 22.50 22.50 22.50 23.50
Mem  MF.11274 MF.11274 MF.11274 MF.11270 MF.11701 MF.11704 MF.12028 MF.12028 MF.12028 MF.1208 MF.14018 MF.14028 MF.14228 MF.14228 MF.14228 MF.1423 MF.	MFJ (U.S.A.)  Description  Packet Radio Terminal	Price Incl VAT 2204.25 5 2228.49 25.20 4.25 5 228.49 65.40 65.20 65.40 65.20 6	P/P  2.00 2.50 2.50 2.50 2.50 2.50 2.50 2.5	TT 585 TT 585 TT 581 TT 581 TT 581 TT 582 TT 285 TT 288 TT 288 TT 218 TT 218 TT 218 TT 218 TT 218 TT 228 TT 425 TT 425 TT 425 TT 425 TT 425 TT 425 TT 705 TT 238 TT 254 TT 705 TT 238 TT 254 TT 705 TT 275 TT 705 TT	Circuit Breaker 9 OMHz 1800Hz Filter 9 OMHz 1800Hz Filter 9 OMHz 1800Hz Filter 9 OMHz 150Hz Filter 9 OMHz 250Hz Filter FM Transceive Module for Omni & Paragon 9 OMHz 2 KHZ Filter Tian Linear 1,5kW 160 10m Hercules II 500W 5016 State 160-10m Hercules II Flower Supply 100A 13.8V Ten Tec Electret Hand Microphone Ten Tec Electret Desk Microphone Ten Tec ATU 2 0kW L' match 160m-10m Ten Tec ATU 2 0kW L' match 160m-10m  YAESU  Description  HP Transceiver HF Transceiver HF Transceiver	\$1,900.18   \$1,839.00   \$215.00   \$60.00   \$60.00   \$60.00   \$16.00   \$60.00   \$60.00   \$60.00   \$60.00   \$60.00   \$60.00   \$60.00   \$60.49   \$60.00   \$65.3	£2.00 £2.00 £2.00 £2.00 £2.00 £2.50 £2.50 £2.00 £3.50
Mem  MF.11274 MF.11274 MF.11274 MF.11270 MF.11701 MF.11701 MF.12028 MF.12028 MF.12028 MF.1208 MF.1208 MF.14018 MF.14028 MF.14228 MF.14228 MF.14228 MF.14228 MF.14228 MF.14228 MF.14231 MF.14311 MF.14410	MFJ (U.S.A.)  Description  Packet Radio Terminal Multi Mode Data Controller Servey Antenna Switch 4-Position Art Switch 14-Position Art Switch 14-Position Art Switch 15-Position Art S	Price Incl VAT 2204.25 2228.49 259.27 265.21 265.21 265.21 265.21 276.25 276.46 2162.22 276.46 210.42 278.74 221.05 266.81 2105.40 279.75 266.81 2105.40 279.75 266.81 2105.40 279.75 266.81 2105.40 279.75 266.81 2105.40 279.87 279.75 266.82 279.82 279.82	### ### ##############################	TT 585 TT 585 TT 581 TT 581 TT 581 TT 582 TT 288 TT 288 TT 218 TT 218 TT 218 TT 228 TT 228 TT 220 TT 200 TT	Circuit Breaker 9 OMHz 1800Hz Filter 9 OMHz 1800Hz Filter 9 OMHz 1800Hz Filter 9 OMHz 150Hz Filter 9 OMHz 250Hz Filter FM Transceive Module for Omni & Paragon 9 OMHz 2 KHZ Filter Tian Linear 1,5kW 160 10m Hercules II 500W 5016 State 160-10m Hercules II Flower Supply 100A 13.8V Ten Tec Electret Hand Microphone Ten Tec Electret Desk Microphone Ten Tec ATU 2 0kW L' match 160m-10m Ten Tec ATU 2 0kW L' match 160m-10m  YAESU  Description  HP Transceiver HF Transceiver HF Transceiver	\$1,900.18   \$1,839.00   \$215.00   \$60.00   \$60.00   \$60.00   \$16.00   \$60.00   \$60.00   \$60.00   \$60.00   \$60.00   \$60.00   \$60.00   \$60.49   \$60.00   \$65.3	22.00 22.00 22.00 22.00 22.50 22.50 22.00 23.50
Mem  MF-11274 MF-11274 MF-11270 MF-11701 MF-11701 MF-12028 MF-12028 MF-12028 MF-1200 MF-1200 MF-1200 MF-14018 MF-14078 MF-1422B MF-1422B MF-1422B MF-1422B MF-1422B MF-1722 MF-1752C MF-1752C MF-1815 MF-1840 MF-1841 MF-1901B MF-1941D MF-1941D MF-1945C MF-1949D MF-1945C MF-19	MFJ (U.S.A.)  Description  Packet Radio Terminal Multi Mode Data Controller 8 way Antenna Switch 4 Position Art Switch 7 Position Ar	Price Incl V4 T T S T T T T T T T T T T T T T T T T	8/P  E	TI 585 TI 7861 TI 7821 TI 7821 TI 7821 TI 7825 TI 7826 TI 79420 TI 79420 TI 79420 TI 795 TI 7826 TI 78	Circuit Breaker 9 OMHz 1800Hz Filter 9 OMHz 1800Hz Filter 9 OMHz 1800Hz Filter 9 OMHz 150Hz Filter 9 OMHz 250Hz Filter FM Transceive Module for Omni & Paragon 9 OMHz 2 KHZ Filter Tian Linear 1,5kW 160 10m Hercules II 500W 5016 State 160-10m Hercules II Flower Supply 100A 13.8V Ten Tec Electret Hand Microphone Ten Tec Electret Desk Microphone Ten Tec ATU 2 0kW L' match 160m-10m Ten Tec ATU 2 0kW L' match 160m-10m  YAESU  Description  HP Transceiver HF Transceiver HF Transceiver	\$1,900.18   \$1,839.00   \$215.00   \$60.00   \$60.00   \$60.00   \$16.00   \$60.00   \$60.00   \$60.00   \$60.00   \$60.00   \$60.00   \$60.00   \$60.49   \$60.00   \$65.3	£2.00 £2.00 £2.00 £2.00 £2.00 £2.50 £2.50 £2.00 £3.50
Mem  MF-11274 MF-11274 MF-11270 MF-11701 MF-11701 MF-11701 MF-12028 MF-12028 MF-12008 MF-12008 MF-12008 MF-14018 MF-14078 MF-14228 MF-14228 MF-14228 MF-14228 MF-14722 MF-1752 MF-1752 MF-1752 MF-1915 MF-19410 MF	MFJ (U.S.A.)  Description  Packet Radio Terminal Multi Mode Data Controller 8 way Antenna Switch 4 Position Art Switch 7 Position Ar	Price Incl V4 T T S T T T T T T T T T T T T T T T T	### ### ### ### #### #### ############	TI 585 TI 7861 TI 7825 TI 7826 TI 7826 TI 7826 TI 7826 TI 7828	Circuit Breaker 9 OMHz 1800Hz Filter 9 OMHz 1800Hz Filter 9 OMHz 1800Hz Filter 9 OMHz 150Hz Filter 9 OMHz 250Hz Filter FM Transceive Module for Omni & Paragon 9 OMHz 2 KHZ Filter Tian Linear 1,5kW 160 10m Hercules II 500W 5016 State 160-10m Hercules II Flower Supply 100A 13.8V Ten Tec Electret Hand Microphone Ten Tec Electret Desk Microphone Ten Tec ATU 2 0kW L' match 160m-10m Ten Tec ATU 2 0kW L' match 160m-10m  YAESU  Description  HP Transceiver HF Transceiver HF Transceiver	\$1,900.18   \$1,839.00   \$215.00   \$60.00   \$60.00   \$60.00   \$16.00   \$60.00   \$60.00   \$60.00   \$60.00   \$60.00   \$60.00   \$60.00   \$60.49   \$60.00   \$65.3	22.88 22.88 22.88 22.88 22.88 23.88 24.88 26.88 26.88 26.88 26.88 26.88 26.88 26.88 26.88 26.88 26.88 26.88
Mem  MF-11274 MF-11274 MF-11270 MF-11701 MF-11701 MF-11701 MF-12028 MF-12028 MF-12028 MF-1200 MF-1200 MF-14018 MF-14078 MF-1422B MF-1422B MF-1422B MF-1422B MF-14722 MF-1722 MF-1752C MF-19155 MF-1840 MF-1841 MF-1901B MF-	MFJ (U.S.A.)  Description  Packet Radio Terminal Multi Mode Data Controller 8 way Antenna Switch 4 Position Art Switch 7 Position Ar	Price Incl V4 T T S T T T T T T T T T T T T T T T T	### ### ### ### ### ### #### #### #### ####	TT 585 TT 585 TT 581 TT 581 TT 582 TT 282 TT 285 TT 288 TT 218 TT 254 TT 257 TT	Circuit Breaker 9 OMHz 1800Hz Filter 9 OMHz 1800Hz Filter 9 OMHz 1800Hz Filter 9 OMHz 150Hz Filter 9 OMHz 250Hz Filter FM Transceive Module for Omni & Paragon 9 OMHz 2 KHZ Filter Tian Linear 1,5kW 160 10m Hercules II 500W 5016 State 160-10m Hercules II Flower Supply 100A 13.8V Ten Tec Electret Hand Microphone Ten Tec Electret Desk Microphone Ten Tec ATU 2 0kW L' match 160m-10m Ten Tec ATU 2 0kW L' match 160m-10m  YAESU  Description  HP Transceiver HF Transceiver HF Transceiver	\$1,900.18   \$1,839.00   \$215.00   \$60.00   \$60.00   \$60.00   \$16.00   \$60.00   \$60.00   \$60.00   \$60.00   \$60.00   \$60.00   \$60.00   \$60.49   \$60.00   \$65.3	22.00 22.00 22.00 22.00 22.50 22.50 22.00 23.50
Mem  MF-11274 MF-11274 MF-11270 MF-11701 MF-11701 MF-11701 MF-12028 MF-12028 MF-12028 MF-1206 MF-1208 MF-14078 MF-14218 MF-14228 MF-14228 MF-14228 MF-14228 MF-14722 MF-1722 MF-1752C MF-1815 MF-1841 MF-19018 MF-	MFJ (U.S.A.)  Description  Packet Radio Terminal Multi Mode Data Controller Sway Antenna Switch.  FF Notice Bridge.  300W Dummy Load Econo Keyer Kit Electronic Morse Keye Mro.  Electronic Morse Keye Bencher Electronic Morse Keyer W/O Bencher Grandmaster Memory Keyer CW/SSB Filter CW/Filter Tunable Filter SwR Meter 2kw  2m Wattmeter Wattmeter 200 Wat ATU Antical Ground 300 Wat Basic Tuner Versa Tuner 11 Mobile De Luxe 300W ATU 1.5kW ATU 1.5kW Aboler Inductor Tuner  LOADS & SWITCHES  Description  Toyo 30W 1-500MHz Dummy Load.  Toyo 100W 1-500MHz Dummy Load.  Toyo 200W 1-500MHz Dummy Load.  Toyo Coasial Switch 2 way 1.6kW 1-1000MHz N.  Toyo Coasial Switch 2 way 2.5kW 1-1500MHz N.  Till 11 1-1500MHz 20239.	Price   Price	### 80	TT 585 TT 585 TT 581 TT 581 TT 581 TT 582 TT 285 TT 285 TT 288 TT 218 TT 218 TT 218 TT 218 TT 226 TT 220 TT 705 TT 238 TT 705 TT 238 TT 254 TT 705 TT 238 TT 705 TT	Circuit Breaker 9 OMHz 1800Hz Filter 9 OMHz 1800Hz Filter 9 OMHz 1800Hz Filter 9 OMHz 150Hz Filter 9 OMHz 250Hz Filter FM Transceive Module for Omni & Paragon 9 OMHz 2 KHZ Filter Tian Linear 1,5kW 160 10m Hercules II 500W 5016 State 160-10m Hercules II Flower Supply 100A 13.8V Ten Tec Electret Hand Microphone Ten Tec Electret Desk Microphone Ten Tec ATU 2 0kW L' match 160m-10m Ten Tec ATU 2 0kW L' match 160m-10m  YAESU  Description  HP Transceiver HF Transceiver HF Transceiver	\$1,900.18   \$1,839.00   \$215.00   \$60.00   \$60.00   \$60.00   \$16.00   \$60.00   \$60.00   \$60.00   \$60.00   \$60.00   \$60.00   \$60.00   \$60.49   \$60.00   \$65.3	22.00 22.00 22.00 22.00 22.50 22.50 22.00 23.50
Mem  MF.11274 MF.11274 MF.11274 MF.11270 MF.11701 MF.11701 MF.1204B MF.1204B MF.1202B MF.12060 MF.1401B MF.1422B MF.1422B MF.1422B MF.1422B MF.1422B MF.1722 MF.1722 MF.1732 MF.1732 MF.1732 MF.1732 MF.1732 MF.1734 MF.1841 M	MFJ (U.S.A.)  Description  Packet Radio Terminal Multi Mode Data Controller Servey Antenna Switch 4-Position Art Switch 14-Position Art Switch 14-Position Art Switch 15-Position Art S	Price   Price	##P	TT 585 TT 585 TT 581 TT 581 TT 582 TT 282 TT 285 TT 288 TT 218 TT 254 TT 257 TT	Circuit Brasker  9 OMHz 1800Hz Filter 9 OMHz 500Hz Filter 9 OMHz 500Hz Filter 10 MHz 250Hz Filter FM Transcove Module for Omni & Paragon 9 OMHz 2 KHz Filter 10 MHz 150HZ 50Hz 50Hz 10 MHz 150HZ 10 MHz 10	\$1,900.18   \$1,839.00   \$215.00   \$60.00   \$60.00   \$60.00   \$16.00   \$60.00   \$60.00   \$60.00   \$60.00   \$60.00   \$60.00   \$60.00   \$60.49   \$60.00   \$65.3	22.00 22.00 22.00 22.00 22.50 22.50 22.00 23.50
Mem  MF-11274 MF-11274 MF-11270 MF-11701 MF-11701 MF-11701 MF-12028 MF-12028 MF-12028 MF-1206 MF-1208 MF-14078 MF-14218 MF-14228 MF-14228 MF-14228 MF-14228 MF-14722 MF-1722 MF-1752C MF-1815 MF-1841 MF-19018 MF-	MFJ (U.S.A.)  Description  Packet Radio Terminal Multi Mode Data Controller Sway Antenna Switch.  FF Notice Bridge.  300W Dummy Load Econo Keyer Kit Electronic Morse Keye Mro.  Electronic Morse Keye Bencher Electronic Morse Keyer W/O Bencher Grandmaster Memory Keyer CW/SSB Filter CW/Filter Tunable Filter SwR Meter 2kw  2m Wattmeter Wattmeter 200 Wat ATU Antical Ground 300 Wat Basic Tuner Versa Tuner 11 Mobile De Luxe 300W ATU 1.5kW ATU 1.5kW Aboler Inductor Tuner  LOADS & SWITCHES  Description  Toyo 30W 1-500MHz Dummy Load.  Toyo 100W 1-500MHz Dummy Load.  Toyo 200W 1-500MHz Dummy Load.  Toyo Coasial Switch 2 way 1.6kW 1-1000MHz N.  Toyo Coasial Switch 2 way 2.5kW 1-1500MHz N.  Till 11 1-1500MHz 20239.	Price Inc. VAT 2204.25 25.85 276.45 210.42 25.87 259.21 278.73 2146.25 276.45 210.42 2	##P	TT 585 TT 585 TT 981 TT 582 TT 981 TT 282 TT 285 TT 288 TT 288 TT 218 TT 219 TT 219 TT 219 TT 219 TT 226 TT 427 TT 705 TT 238 TT 254 TT 257 TT 276 TT 277 TT	Circuit Brasker  9 OMHz 1800Hz Filter 9 OMHz 500Hz Filter 9 OMHz 500Hz Filter 9 OMHz 500Hz Filter FM Transceive Module for Omni & Paragon 9 OMHz 2 KHN Effer FM Transceive Module for Omni & Paragon 9 OMHz 2 KHN Effer Filan Linear 1 5kW 160 10m Hercules II 500W 500f State 160 10m Hercules II 500W 500f State 160 10m Hercules II Power Supply 100A 13 8V FM F	\$1,900.18   \$1,839.00   \$215.00   \$60.00   \$60.00   \$60.00   \$16.00   \$60.0	22.00 22.00 22.00 22.00 22.50 22.50 22.00 23.50
Mem  MF-11274 MF-11274 MF-11270 MF-11701 MF-11701 MF-11701 MF-12028 MF-12028 MF-12028 MF-1206 MF-1208 MF-14078 MF-14218 MF-14228 MF-14228 MF-14228 MF-14228 MF-14722 MF-1722 MF-1752C MF-1815 MF-1841 MF-19018 MF-	MFJ (U.S.A.)  Description  Packet Radio Terminal Multi Mode Data Controller Guy Antenna Switch - Position Ans Switch - Position Answer - Position And Switch - Position And Switch - Position And Switch - Position And Switch - Position - Positi	Price 1204.25 2224.25 222.89 20 222.89 20 225.80 20 225.89 20 225.80 20 225.	##P	TT 585 TT 585 TT 581 TT 581 TT 581 TT 582 TT 288 TT 288 TT 218 TT 218 TT 218 TT 218 TT 218 TT 228 TT 226 TT 220 TT 705 TT 238 TT 705 TT 238 TT 254 TT 705 TT	Occuri Brasker 9 OMHz 1800Hz Filter 9 OMHz 1800Hz Filter 9 OMHz 1800Hz Filter 9 OMHz 250Hz Filter FM Transceive Module for Omni & Paragon 9,0MHz 24 KHz Filter Tian Linear 1,5kW 160 10m Hercules II 500W 5016 State 160-10m Hercules II 500W 5016 State 160-10m Hercules II Power Supply 100A 13.8V Ten Tec Electret Hand Microphone Ten Tec ATU 2 0kW L. match 160m-10m Ten Tec ATU 2 0kW L. match 160m-10m  YAESU  Description  HP Transceiver HF Transceiver HF Transceiver Mk II Supple 290 2m Multimode 2.5W Mk II 6m M/Mode 2 SW Mew 2m 70cm Dual Band HM Mobile Mk W 20m 70cm Dual Band HM Mew 2m/70cm	\$1,900.18 \$1,839.00 \$215.00 \$60.00 \$60.00 \$60.00 \$16.00 \$60.00 \$6	22.00 22.00 22.00 22.00 22.00 22.00 22.00 22.00 22.00 22.00 22.00 22.00 22.00 22.00
Mem  MF.11274 MF.11274 MF.11274 MF.11274 MF.11270 MF.11701 MF.11701 MF.12028 MF.12048 MF.12028 MF.12048 MF.12200 MF.14018 MF.14228 MF.1222 MF.1752C MF.1752C MF.1752C MF.1815 MF.1811 MF.18018 MF.18018 MF.19018 M	MFJ (U.S.A.)  Description  Packet Radio Terminal	Price Incl VAT 2204.25 5228.49 5204.25 5228.49 5205.25 5228.49 5205.25 5228.49 5205.25 5228.49 5205.25	### 200	TT 585 TT 585 TT 581 TT 282 TT 285 TT 285 TT 288 TT 218 TT 218 TT 218 TT 218 TT 228 TT 254	Occuri Brasker 9 OMHz 1800Hz Filter 9 OMHz 1800Hz Filter 9 OMHz 1800Hz Filter 9 OMHz 250Hz Filter FM Transceive Module for Omni & Paragon 9,0MHz 24 KHz Filter Tian Linear 1,5kW 160 10m Hercules II 500W 5016 State 160-10m Hercules II 500W 5016 State 160-10m Hercules II Power Supply 100A 13.8V Ten Tec Electret Hand Microphone Ten Tec ATU 2 0kW L. match 160m-10m Ten Tec ATU 2 0kW L. match 160m-10m  YAESU  Description  HP Transceiver HF Transceiver HF Transceiver Mk II Supple 290 2m Multimode 2.5W Mk II 6m M/Mode 2 SW Mew 2m 70cm Dual Band HM Mobile Mk W 20m 70cm Dual Band HM Mew 2m/70cm	\$1,900.18 \$1,839.00 \$215.00 \$60.00 \$60.00 \$60.00 \$16.00 \$60.00 \$6	22.00 22.00 22.00 22.00 22.00 22.00 23.50
######################################	MFJ (U.S.A.)  Description  Packet Radio Terminal	Price Incl VAT 2204.25 5228.49 5204.25 5228.49 5205.25 5228.49 5205.25 5228.49 5205.25 5228.49 5205.25	### ### ### ### ### ### #### #### #### ####	TT 585 TT 581 TT 582 TT 282 TT 285 TT 285 TT 288 TT 218 TT 219 TT 219 TT 219 TT 219 TT 226 TT 228 TT 254 TT 257 TT	Circuit Brasker 9 OMHz 1800Hz Filter 9 OMHz 1800Hz Filter 9 OMHz 1800Hz Filter 9 OMHz 1800Hz Filter 9 OMHz 150Hz Filter FM Transceive Module for Omni & Paragon 9,0MHz 2 KHz Filter Tian Linear 1,5kW 160 10m Hercules II 500W 5016 State 160-10m Hercules II 500W 5016 State 160-10m Hercules II 1500W 5016 State 160-10m Ten Tec Electret Hand Microphone Ten Tec ATU 20kW 11m and 160m-10m Ten Tec ATU 20kW 11m and 160m-10m  YAESU  Description HP Transceiver HF Transceiver Mk II	\$1,900.18   \$1,839.00   \$215.00   \$60.0	22.00 22.00 22.00 22.00 22.00 22.00 23.50 23.50
######################################	MFJ (U.S.A.)  Description  Packet Radio Terminal	Price Incl VAT 2204.25 5228.49 5204.25 5228.49 5205.25 5228.49 5205.25 5228.49 5205.25 5228.49 5205.25	### ### ### ### ### ### #### #### #### ####	TT 585 TT 7861 TT 7827 TT 7827 TT 7825 TT 2825 TT 2825 TT 2825 TT 2826 TT 2827 TT 219 TT 226 TT 227	Circuit Brasker 9 OMHz 1800Hz Filter 9 OMHz 1800Hz Filter 9 OMHz 1800Hz Filter 9 OMHz 1800Hz Filter 9 OMHz 150Hz Filter FM Transceive Module for Omni & Paragon 9,0MHz 2 KHz Filter Tian Linear 1,5kW 160 10m Hercules II 500W 5016 State 160-10m Hercules II 500W 5016 State 160-10m Hercules II 1500W 5016 State 160-10m Ten Tec Electret Hand Microphone Ten Tec ATU 20kW 11m and 160m-10m Ten Tec ATU 20kW 11m and 160m-10m  YAESU  Description HP Transceiver HF Transceiver Mk II	\$1,900.18   \$1,839.00   \$215.00   \$60.0	22.00 £2.00 £2.00 £2.00 £2.00 £2.00 £2.00 £2.00 £2.00 £2.00 £2.00 £2.00 £2.00 £2.00 £2.00 £2.00 £2.00 £2.00 £2.00
######################################	MFJ (U.S.A.)  Description  Packet Radio Terminal Multi Mode Data Controller  8 way Antenna Switch  4 rosalion Switch  4 rosalion Bridge  300W Dummy Load  Econo Keyer Kit Electronic Keyer Electronic Morse Keye Bencher Electronic Morse Keyer W/O Bencher Grandmaster Memory Keyer  CW/SSB Filter  CW/Filter  Tunable Filter  SwR Meter 2kw  2m Wattmeter  200 Wart ATU  Artificial Ground  300 Watt Basic Tuner  Versa Tuner 11 Mobile  De Luxe 300W ATU  1.5kW ATU  1.5kW ADIe Inductor Tuner  LOADS & SWITCHES  Description  Toyo 30W 1-500MHz Dummy Load  Toyo 100W 1-500MHz Dummy Load  Toyo 200W 1-500MHz Dummy Load  Koyo Coaxial Switch 2 way 1.0kW 1-100MHz N'  Toyo Coanal Switch 2 way 1.0kW 1-100MHz N'  Toyo Coanal Switch 2 way 1.0kW 1-100MHz N'  Toyo Coanal Switch 2 way 2.0kW 1-150MHz N'  Toyo Coanal Switch 2 way 2.5kW 1-150MHz N'  WHF 3 position Antenna Switch N'  VSWR/POWER METERS  Description  Koyo 15/60W 2m In-Line VSWR  Koyo 7/40/400W 140-460MHz  Koyo 5/20/200 1.8-130MHz	Price 204.25 £ 222.8 3.0 £ 259.30 £ 259.30 £ 259.30 £ 259.30 £ 259.30 £ 259.30 £ 259.30 £ 259.20 £ 259	##P	TT 585 TT 585 TT 981 TT 581 TT 981 TT 981 TT 282 TT 285 TT 288 TT 218 TT 218 TT 218 TT 218 TT 218 TT 218 TT 228 TT 250 TT	Circuit Brasker 9 OMHz 1800Hz Filter 9 OMHz 1800Hz Filter 9 OMHz 1800Hz Filter 9 OMHz 1800Hz Filter 9 OMHz 150Hz Filter FM Transceive Module for Omni & Paragon 9,0MHz 2 KHz Filter Tian Linear 1,5kW 160 10m Hercules II 500W 5016 State 160-10m Hercules II 500W 5016 State 160-10m Hercules II 1500W 5016 State 160-10m Ten Tec Electret Hand Microphone Ten Tec ATU 20kW 11m and 160m-10m Ten Tec ATU 20kW 11m and 160m-10m  YAESU  Description HP Transceiver HF Transceiver Mk II	\$1,900.18   \$1,839.00   \$215.00   \$60.0	22.00 £2.00 £2.00 £2.00 £2.00 £2.00 £2.00 £2.00 £2.00 £2.00 £2.00 £2.00 £2.00 £2.00 £2.00
ME/1274 MF.11274 MF.11274 MF.11274 MF.11274 MF.11270 MF.11701 MF.11701 MF.1204B MF.1204B MF.1204B MF.1206B MF.1206B MF.1401B MF.1228 MF.1228 MF.1222 MF.1722 MF.1722 MF.1722 MF.1732 MF.1732 MF.1734 MF.1841 M	MFJ (U.S.A.)  Description  Packet Radio Terminal Multi Mode Data Controller  8 way Antenna Switch  4 rosalion Switch  4 rosalion Bridge  300W Dummy Load  Econo Keyer Kit Electronic Keyer Electronic Morse Keye Bencher Electronic Morse Keyer W/O Bencher Grandmaster Memory Keyer  CW/SSB Filter  CW/Filter  Tunable Filter  SwR Meter 2kw  2m Wattmeter  200 Wart ATU  Artificial Ground  300 Watt Basic Tuner  Versa Tuner 11 Mobile  De Luxe 300W ATU  1.5kW ATU  1.5kW ADIe Inductor Tuner  LOADS & SWITCHES  Description  Toyo 30W 1-500MHz Dummy Load  Toyo 100W 1-500MHz Dummy Load  Toyo 200W 1-500MHz Dummy Load  Koyo Coaxial Switch 2 way 1.0kW 1-100MHz N'  Toyo Coanal Switch 2 way 1.0kW 1-100MHz N'  Toyo Coanal Switch 2 way 1.0kW 1-100MHz N'  Toyo Coanal Switch 2 way 2.0kW 1-150MHz N'  Toyo Coanal Switch 2 way 2.5kW 1-150MHz N'  WHF 3 position Antenna Switch N'  VSWR/POWER METERS  Description  Koyo 15/60W 2m In-Line VSWR  Koyo 7/40/400W 140-460MHz  Koyo 5/20/200 1.8-130MHz	Price 204.25 £ 222.8 3.0 £ 259.30 £ 259.30 £ 259.30 £ 259.30 £ 259.30 £ 259.30 £ 259.30 £ 259.20 £ 259	## 88888888888888888888888888888888888	TT 585 TT 585 TT 581 TT 581 TT 581 TT 581 TT 282 TT 285 TT 288 TT 1140 TT 217 TT 1218 TT 218 TT 218 TT 218 TT 218 TT 228 TT 220 TT 7005 TT 238 TT 254 TT 705 TT 238 TT 705	Circuit Brasker 9 OMHz 1800Hz Filter 9 OMHz 1800Hz Filter 9 OMHz 1800Hz Filter 9 OMHz 1800Hz Filter 9 OMHz 150Hz Filter FM Transceive Module for Omni & Paragon 9,0MHz 2 KHz Filter Tian Linear 1,5kW 160 10m Hercules II 500W 5016 State 160-10m Hercules II 500W 5016 State 160-10m Hercules II 1500W 5016 State 160-10m Ten Tec Electret Hand Microphone Ten Tec ATU 20kW 11m and 160m-10m Ten Tec ATU 20kW 11m and 160m-10m  YAESU  Description HP Transceiver HF Transceiver Mk II	\$1,900.18   \$1,839.00   \$215.00   \$60.0	22.00 22.00 22.00 22.00 22.00 22.00 22.00 23.00 24.00 24.00 24.00 24.00 24.00 24.00 24.00 25.00
ME/1274 ME/1274 ME/1274 ME/1274 ME/1274 ME/1274 ME/1270 ME/1201 ME/1204B ME/1204B ME/1204B ME/1206 ME/1206 ME/1206 ME/1206 ME/1206 ME/1206 ME/1206 ME/1207 ME/122 ME/1722 ME/1722 ME/1722 ME/1722 ME/1722 ME/1722 ME/1722 ME/1720 ME/1840 ME/1841 ME/1	MFJ (U.S.A.)  Description  Packet Radio Terminal Multi Mode Data Controller  8 way Antenna Switch  4 rosalion Switch  4 rosalion Bridge  300W Dummy Load  Econo Keyer Kit Electronic Keyer Electronic Morse Keye Bencher Electronic Morse Keyer W/O Bencher Grandmaster Memory Keyer  CW/SSB Filter  CW/Filter  Tunable Filter  SwR Meter 2kw  2m Wattmeter  200 Wart ATU  Artificial Ground  300 Watt Basic Tuner  Versa Tuner 11 Mobile  De Luxe 300W ATU  1.5kW ATU  1.5kW ADIe Inductor Tuner  LOADS & SWITCHES  Description  Toyo 30W 1-500MHz Dummy Load  Toyo 100W 1-500MHz Dummy Load  Toyo 200W 1-500MHz Dummy Load  Koyo Coaxial Switch 2 way 1.0kW 1-100MHz N'  Toyo Coanal Switch 2 way 1.0kW 1-100MHz N'  Toyo Coanal Switch 2 way 1.0kW 1-100MHz N'  Toyo Coanal Switch 2 way 2.0kW 1-150MHz N'  Toyo Coanal Switch 2 way 2.5kW 1-150MHz N'  WHF 3 position Antenna Switch N'  VSWR/POWER METERS  Description  Koyo 15/60W 2m In-Line VSWR  Koyo 7/40/400W 140-460MHz  Koyo 5/20/200 1.8-130MHz	Price 204.25 £ 222.8 3.0 £ 259.30 £ 259.30 £ 259.30 £ 259.30 £ 259.30 £ 259.30 £ 259.30 £ 259.20 £ 259	## 00 00 00 00 00 00 00 00 00 00 00 00 0	TT 585 TT 981 TT 981 TT 282 TT 282 TT 285 TT 288 TT 288 TT 218 TT 218 TT 218 TT 218 TT 218 TT 218 TT 228 TT 254 TT 254 TT 254 TT 255 TT 254 TT 256 TT 257 TT	Circuit Brasker 9 OMHz 1800Hz Filter 9 OMHz 1800Hz Filter 9 OMHz 1800Hz Filter 9 OMHz 1800Hz Filter 9 OMHz 150Hz Filter FM Transceive Module for Omni & Paragon 9,0MHz 2 KHz Filter Tian Linear 1,5kW 160 10m Hercules II 500W 5016 State 160-10m Hercules II 500W 5016 State 160-10m Hercules II 1500W 5016 State 160-10m Ten Tec Electret Hand Microphone Ten Tec ATU 20kW 11m and 160m-10m Ten Tec ATU 20kW 11m and 160m-10m  YAESU  Description HP Transceiver HF Transceiver Mk II	\$1,900.18   \$1,839.00   \$215.00   \$60.0	22.00 20 20 20 20 20 20 20 20 20 20 20 20 2
######################################	MFJ (U.S.A.)  Description  Packet Radio Terminal	Price 204.25 £ 222.8 3.0 £ 259.30 £ 259.30 £ 259.30 £ 259.30 £ 259.30 £ 259.30 £ 259.30 £ 259.20 £ 259	## 88888888888888888888888888888888888	TT 585 TT 981 TT 981 TT 282 TT 285 TT 285 TT 285 TT 285 TT 288 TT 218 TT 219 TT 219 TT 219 TT 250 TT 228 TT 228 TT 228 TT 228 TT 250 TT	Occuri Brasker 9 OMHz 1800Hz Filter 9 OMHz 1800Hz Filter 9 OMHz 1800Hz Filter 9 OMHz 250Hz Filter FM Transceive Module for Omni & Paragon 9,0MHz 24 KHz Filter Tian Linear 1,5kW 160 10m Hercules II 500W 5016 State 160-10m Hercules II 500W 5016 State 160-10m Hercules II Power Supply 100A 13.8V Ten Tec Electret Hand Microphone Ten Tec ATU 2 0kW L. match 160m-10m Ten Tec ATU 2 0kW L. match 160m-10m  YAESU  Description  HP Transceiver HF Transceiver HF Transceiver Mk II Supple 290 2m Multimode 2.5W Mk II 6m M/Mode 2 SW Mew 2m 70cm Dual Band HM Mobile Mk W 20m 70cm Dual Band HM Mew 2m/70cm	\$1,900.18   \$1,839.00   \$215.00   \$60.0	22.00 £2.00 £2.00 £2.00 £2.50 £2.50 £3.50

— we have over 1000 items in stock. We are located just off the East Junction 3, M2 and Junction 6, M20. Follow the signs to SANDLING.



Instant credit available
Mail/Telephone order by cheque or Credit Card
(E&OE)



OPEN TUES.-SAT., 9.30-5.30 (CLOSED MONDAYS)


STOCK ITEMS USUALLY DESPATCHED WITHIN 24 HRS.

DELIVERY/INSURANCE PRICES MAINLAND ONLY

## **Book Reviews**

Hints And Kinks For The Radio Amateur Editors Charles Hutchinson K8CH and David Newkirk ÁK7M American Radio Relay League Inc. (publishers) 152 pages, £4.95 Available from PW Book Service, 85p post and packing

If you're a keen 'snippets' collector and enjoy the 'What A Good Idea' page in PW, this book is for you. All the items in the book are drawn from the 'Hints & Kinks' column in the ARRL's QST magazine. It's an indication of how popular the book is, as this edition is the 12th of a series that began in 1933. You can find out how to use a hair-drier as a 'heat gun' for surface-mounting components and also how to make a de-soldering jig for integrated circuits. The book contains a wealth of practical advice and ideas, gathered from many years practical experience.



Solid State Design For The Radio Amateur
Wes Hayward W7ZOI and Doug DeMaw W1FB
American Radio Relay League Inc. (publishers)
256 pages £10.95
Available from PW Book Service, 85p post and packing.

This book can be said to be a designers compendium. If you need advice on an amateur radio project, from the designer's point of view, you'll find it here. This book is well worth having in the shack, just to have access for the various proven circuits it contains. It's also a very useful source of design tips and aids that could save you many hours of fruitless labour trying to trace faults. You could avoid design errors with the help of this book, and enjoy yourself while learning and building any of the host of projects.



The Radio Amateur's Question & Answers Reference Manual Fourth Edition.

R. E. G. Petri G8CCJ

W. P. Publications ISBN 0-9509335-3-8

235 pages £7.95

Available from PW Book Service, 85p post and packing.

Ray Petri's reference manual has - since its first appearance in 1984 - become deservedly popular as an RAE class handbook. The book does not claim to be a 'stand-alone study source'. However, it does the job intended, as the title clearly indicates, in a simple, unpretentious and practical way. The manual provides sample RAE questions in book form - with the answers nearby for the student to check, after they have absorbed material from it, and other sources.

Best used in a classroom environment, the book lends itself to examples and answers in just the way the Ray Petri intended. The manual also serves a useful purpose as a 'quick reference' reminder to 'older hands' who might find their mathematics growing stiff through lack of use. A useful book for any radio amateur and teacher, let alone the beginner.


High Power Wireless Equipment - Articles From Practical Electricity 1910 - 11.

Edited by Henry Walter Young
Lindsay Publications Inc.

99 pages £6.85 ISBN 0-917914-95-3

Available from PW Book Service, 85p post and packing.

This is an unusual book as it provides an interesting look at the 'good old days of wireless' through the reprinted pages of a contemporary American magazine. If you're fascinated by the pioneering days of radio and would like to see just how they had to build literally everything for themselves, you'll enjoy this well-illustrated reproduction.



**Essential Circuits Reference Guide** 

Edited by John Markus and Charles Weston

McGraw-Hill Publishing Company ISBN 0-07-040462-3 (HC) & ISBN 0-07-040463-1 (SC) 530 pages £32 00

Available from McGraw-Hill Books, Shoppenhanger Lane, Maidenhead, Berkshire, Tel. 0628-23431.

Many more radio enthusiasts should be aware of this book. In format it's a large and heavyweight-style paperback publication - but that's only because there are so many 'building brick' circuits and projects packed into the 530 pages. If you're an enthusiast who delights in looking for circuit ideas - with only the basic essential information provided - this is the book for you. The material in the book - it could be called a circuit encyclopaedia - has been gathered from various other publications edited by the late John Markus and his co-Editor Charles Weston.

Some of the circuits have been gathered from the invaluable McGraw-Hill Guidebook of Electronic Circuits - this one had over 1000 pages! - and if you're not fortunate enough to own one of these - this smaller publication covers many areas of interest to amateur and professional alike. It is extremely wide-ranging, and within 62 logically-planned sections includes everything from antenna circuits to zero-voltage measuring ideas. This book is an essential guide for any designer and builder - amateur or professional - and is highly recommended for any strong bookshelf.

## Dayton Hamvention Holiday -Final Call!

Fly PW on April 25 to the biggest and best amateur radio show in the world. Don't miss the chance of a lifetime, come and join us as we fly from the UK to Dayton USA - with the minimum of fuss. So much to see, so much to do - but hurry - this is the LAST CALL for the PW Dayton '91 Hamvention Holiday.

The PW party leaves the UK on Thursday April 25 and returns on Monday 29 April. We shall be staying in the luxury 'up market' Radisson Inn during our stay in Dayton, Ohio. For confirmation of the price of the fare, deposit required, and further exciting details of what's on offer for you and your family - contact Roger Hall G4TNT on 071-731-6222 - but hurry - this is the LAST **CALL FOR DAYTON '91 - BOARDING** ON APRIL 25 1990.

Many amateurs have dreamed of visiting Dayton Hamvention but have been put off by the cost and the normally awkward journey. Now readers can take advantage of the very special deal we have put together. The Dayton trip leaves the UK on the Thursday before the show and returns on the following Monday.

Included in the price is the air fare, four nights accommodation, transport to and from the airport

and a three-day pass to the show.

Courtesy buses will be provided to take us to and from the show, the shopping malls and local places of interest. Food is not included in the price, but anyone who has eaten out in America will know that this is a minor expense,


Please do try to book early as the number of places is very limited and bookings will be dealt with on a first come first served basis. Just fill in the coupon and return it to: DAYTON OFFER, PW PUBLISHING LTD, ENEFCO HOUSE, THE QUAY, POOLE, DORSET BH15 1PP

#### PW READER'S PRICE JUST: £549

This price is based on two people sharing a twin-bedded room. The number of places is strictly limited to the first 200 people who make a firm

Not included in the price, but highly recommended, is an optional medical insurance cover at a cost of £30.

Prices quoted are based on air fares and Hotel prices as we go to press in December 1990. Readers should be aware that due to the present International situation, prices, booking conditions and arrival times in April 1991 may be subject to changes.



#### **DAYTON '91 - A PW SPECIAL OFFER** Fly To The World's Best Amateur Radio Show With PW! 26-28 April

	I AM INTERESTED IN THE PW TRIP TO DAYTON '91.						
	□ PLEASE SEND ME FURTHER DETAILS.						
	☐ I ENCLOSE £125 DEPOSIT.						
ū	☐ I ENCLOSE £549 IN FULL PAYMENT.						
NA	ME						
AD	RESS						
	POSTCODE						
AC	CESS OR VISA CARD NUMBER						
	PIRY DATESIGNATUREu do not want to deface your <i>PW</i> , a photocopy of this coupon will be acceptable.						



#### SPECTRUM COMMUNICATIONS

KITS AND READY BUILT PRODUCTS

New prices and new factory address effective from 1 January 1991

TRANSVERTERS	Boxed Kit	Boxed built
2B/50MHz 500mW out, TRC6-10	£72.00	£110.50
2B/70MHz 500mW out, TRC4-10	£72.00	£110.50
2B/144MHz 500mW out, TRC2-10	£72.00	£110.50
2B/144MHz 500mW out rep shift TRC2-10		
144/50MHz 500mW out, TRC6-2i	£80.75	
144/70MHz 500mW out, TRC4-2i	£80.75	£127.00
LINEAR AMPLIFIERS		
50MHz 500mW in 25W out switched, TA6	S2 £66.00	£81,50
70MHz 500mW in 25W out switched, TA4	S2 £66.00	£81.50
144MHz 500mW in 25W out switched, TA2	2S2 £66.00	£81.50
50MHz 25W switched for FT690, TA6S1	£48.50	£62.00
144MHz 25W switched for FT290, TA2S1	£48.50	£62.00
SPEECH PROCESSOR		
Popular new product SP444E	£22.00	£40.00
RECEIVE PREAMPS		
2BMHz 20dB gain, 100W handling RP10S	£27.50	£39.00
50MHz 20dB gain, 100W handling RP6S	£27.50	£39.00
70MHz 20dB gain, 100W handling RP4S	£27.50	£39.00
144MHz 20dB gain, 100W handling RP2S	£27.50	£39.00
50MHz as above, masthead RP6S	£46.50	£59.00
144MHz as above, masthead RP2S	£46.50	£59.00
RECEIVE CONVERTERS		
28/50MHz, low noise, 26dB gain, RC6-10	£33.75	£46.50
28/70MHz, low noise, 26dB gain, RC4-10	£33.75	£46.50
2B/144MHz, low noise, 26dB gain, RC2-10	£33.75	£46.50
144/50MHz, low noise, 15dB gain, RC6-2	£33.75	£46.50
144/70MHz, low noise, 15dB gain, RC4-2	£33.75	£46.50
TRANSMIT TONES	PCB KIT	PCB BUILT
1750Hz repeater toneburst, AT1750	£5.00	£7.00
Piptone, like APOLLO beep, PT1000S	£7.00	£9.00
Kaytone, morse dah-di-dah, KT1000	£9.00	£13.25
PLUS MANY OTHER KITS AND 10 M	ETRE CONVER	SIONS

R KITS AND 10 MET AND COMPONENTS

Send SAE for Full Catalogue of all our products.

Kits include pots and heatsinks. VAT & P&P inclusive prices.

Unit 4, Grove Trading Estate,

Tel 0305 262250 Dorchester, Dorset.

Shop times: 9-1 2-5 Mon-Fri, 9-1 Sat. Closed Sun & Mon.





## SUREDATA AMSTRAD REPAIR AND SECOND USER SALES

Thank you to all those who phoned us last month and mentioned seeing us in PW. We hope you enjoyed Christmas and had fun with all those new computer bits and pieces. We look forward to meeting you at Picketts Lock.

I an John Serlin G3TLU and SUREDATA is my Company. We repair AMSTRAD PCW, PCs, Monitors and Printers. We also buy and sell second user AMSTRAD systems, part systems and bits and pieces. All reconditioned units carry a 3 month warranty. We take cash, cheques, Access, Visa and RSGB cards.

So pick up the phone and tell us your requirements.

SUREDATA

DEPT PW, UNIT 5, STANLEY HOUSE, STANLEY AVENUE, WEMBLEY, MIDDX HA0 4JB (opposite Dorothy Avenue)

DON'T MUTILATE YOUR P W . PLEASE USE PHOTOCOPIES

BUYERS • SELLERS WANTED E G S

**UPDATED DAILY!** 

Somewhere, someone, is after the equipment you intend to sell

NO COMMISSION — NO LISTING FEE £8 ANNUAL SUBSCRIPTION (£5 with voucher) 52 WEEKS ADVERTISING FOR LESS THAN 10p A WEEK!

Simply send a 9" x 4" S.A.E. FOR YOUR APPLICATION FORM AND USE THIS

£3.00 PW Voucher against your first subscription

Post this voucher and S.A.E. today to: G4NKH Buyers • Sellers • Wanted Register 42 Arnott Road, Blackpool Lancs FY4 4ED

#### TOTAL COMMUNICATION Pye Cambridge power supply, 240V Input 12V output, 10 amp. Pye Westminster AM high band, boot mount with control gear but no speakers and microphones, choice of 15. Pye Olympic M203 Iow-band AM, 89/89/Hz boot mount, with no control gear Pye Olympic M203 Iow-band AM, 89/89/Hz boot mount, with no control gear Pye Motorihore high band AM. Pye P500 bates bettery chargers, as-Metropolitan Police. Pye Olympic high band AM iom microphones or speakers. Pye F30 base station, low band AM, choice of 25. Pye F30 base station, low band AM, choice of 36. PF2 batesy chargers. Pye Wastminister W15 AM low-band multi-channel, very clean ser comp, with mic & speakers. Pye Wastminister W15 AM low-band multi-channel, very clean ser comp, with mic & speakers. Pye Wastminister W15 AM low-band multi-channel, very clean ser comp, with mic & speakers. Pye Wastminister W15 AM low-band MA, (hoce of 36. Pye Wastminister W15 AM low-band multi-channel, very clean ser comp, with mic & speakers). Pye Wastminister W15 AM low-band AM, choice of 5. Pye Wastminister W15 AM low-band AM, choice of 5. Pye Varguard iow band AM after choice of sumit with control gear (nomics or speakers). GEC high band AM & channel, choice of sumit with control gear (nomics or speakers). Pye P5 Annester 24V input, 12V output, (deal for 70cm. Pye P5 I Battery Charger. Pye P6 I Battery Charger. Pye Cambridge Boot Mount low-band FM, ideal for 4m. Pye A200 linear amplifier, 99-88/Hz, ideal for 4m. Pye Wastminister W16 E40-470/Hz, ideal for 4m. Pye W300 linear amplifier, 99-88/Hz, ideal for 4m. Pye W300 li TOTAL COMMUNICATIONS WANTED £25.00 Poet Paid £12.50 Poet Paid £10.00 each, Poet Paid £15 each £27.00 Poet Paid £19.95 Poet Paid 골 SS UNITS 3 AND 4 THORNHAM HALL THORNHAM MAGNA,EYE, SUFFOLK, IP23 8HA. TEL: 0379 838 333



•

.

#### HOME DIGITAL **WEATHER STATION**

The WeatherPro provides full digital weather monitoring. It includes a microprocessor data display; a remote precision wind vane/anemometer assembly; an external temperature probe and 12 metres of cable.

Features: • Wind Speed and Direction • Wind Gust Record and Chill Factor • Temperature with Minimum/Maximum Record • Rainfall (with optional rain collector) . Operates from Batteries, 12 volts or Mains (optional)

#### WEATHERPRO WEATHER STATION £169.95 inc VAT

Add £5.00 for shipping (UK), £18.00 (Europe)

SKILLTOTAL LTD., ATMYRES FARM, NUTBOURNE, NR PULBOROUGH, W. SUSSEX RH20 2HE TEL: 0798 812603 FAX: 0243 65575

••••••••





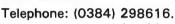


#### REPAIRS AND SERVICING OF AMATEUR PMR. RADIO COMMUNICATION EQUIPMENT

- ★ Experienced Technical Staff.
- \* All Major Manufacturers. e.g. Yaesu. Kenwood, Icom, etc.
- ★ Suppliers of PMR and Amateur Radio Equipment (to your requirements).
- ★ Guaranteed 7 day turnround. (Subject to availability of Spares).
- ★ Trade Service Enquiries Welcome.
- ★ Very Competitive rates for both Private and Trade.
- \* Carriage arranged.

#### Castle Electronics

Unit 3. Baird House **Dudley Innovation Centre** Pensnett Trading Centre Kingswinford West Midlands



8.50 PY81

270224.



#### DATONG West Park Leeds LS16 6QE ELECTRONICS LIMITED Tel: 0532 744822

Clayton Wood Close Fax: 0532 742872

## For products you can rely upon to give amazing results

For information on Active Antennas. RF Amplifiers. Converters, Audio Filters, the Morse Tutor and Speech **Processors** send or telephone for a free catalogue and selective data sheets as required.

All our products are designed and made in Britain. Orders can be despatched within 48 hours subject to





RST MAIL ORDER CO. LANGREX SUPPLIES LTD, 1 MAYO ROAD, CROYDON, SURREY CRO 20P. SPECIAL EXPRESS

## MAIL ORDER SERVICE

	Υp	EM34	8.50	PY81	1.50	6AS6	4.00	6SA7	3.00
AZ31	4.00	EM81	2.50	PY82	1.50	6AS7G	8.75	6SC7	2.75
CL33	5.50	EM87	2.50	PY83	1.25			6SG7M	2.50
DY86/7	1.50	EN91	7.50	PY88	2.00	6AT6	1.25	6SJ7	3.25
DY802	1.50	EY51	2.75	PY500A	4.00	6AU5GT	5.00	6SK7	3.50
EBBCC	6.95	EY86	1.76	PY800		6AU6	2.50	6SL7GT	3.00
E180F	4.50	EY88	1.76		1.50	6AW8A	3.75	6SN7GT	3.00
E810F	25.00	EY500A		PY801	1.50	687	3.25	6SS7	2.76
EABC80	1.25		3.00	QQV02-6	19.50	688	3.25	000/	
		E280	1.60	QQV03-10	5.00	6BA6	1.50	GUBA	2.25
EB91	1.50	EZ81	1.50	OQV03-10 Mi	d 15.00	6BA7	5.00	6V8GT	4.25
EBF80	1.50	GY501	3.00	OOV03-20A	25.00	6BE6	1.50	6X4	3.00
EBF89	1.50	GZ32	4,00	QQV06-40A	27.50	6BH6		6X5GT	1.75
EC91	6.50	GZ33	4.76	- QQV06-40A N			2.50	12AT7	2.25
ECC33	7.50	GZ34 GE	7.80	QV03-12	10.00	68./6	2.25	12AU7	2.25
ECC35	7.50	GZ37	4.75	R18	3.00	68N6	2.00	12AX7	2.25
ECC81	2.25	K761	7.50	R19		6BQ7A	3.50	12AX7A GE	7,00
ECC82	2.25	KT66	15.00		7.50	6BR7	6.00	129F6	2.50
		KT66 GEC	30.00	SP41	6.00	6BR6A	3.50		
ECC83 Seme		KT77 Gold Lio		SP61	4.00	8BS7	6.00	12BH7A GE	6.50
ECC85	3.50			U19	9.50	6BW6	6.00	12BY7A GE	7.00
ECC88	3.50	KT88	15.00	U25	2.50	6BW7	1.50	12E1	17.00
ECC91	4.50	N78	10.00	U26	2.50	6BZ6	2.75	12HG7 12GN7	7.00
ECF80	1.50	OA2	3.25	U37	9.00	6C4	1.25	30FL1/2	1.38
ECH35	3.00	062	4.36	UABC80	1.25	606	3.50	30P4	2.50
ECH42	3,50	OC3	2.50	UBF89	1.50	6CB6A	2.50	30P19	2.50
ECH81	3.00	OD3	2.50	UCH42	4.00	OCDOOA		30PL13	1.80
ECL80	1.50	PC86	2.50	UCH81	2.50	6CD6GA	5.00	30PL14	1.80
ECL82	1.50	PC88	2.50	UCL82		6CL6	3.75	5728	70.00
ECL83	3.00	PC92	1.75		1.75	6CG7 GE	5.25	805	45.00
ECL86	1.78	PC97	1.75	UCL83	2.75	6CH6	6.95	807	3.75
EF37A	5.00	PC900	1.78	UF89	2.00	6CW4	0.00	811A	16.50
		PCF80	2.00	UL41	10.00	6D6	3.50		
EF39	2.76	PCF82		UL84	1.75	6DO5 GE	12.00	812A	52.50
EF40	6.00		1.50	UY41	4.00	6DQ6B	4.75	813	27.50
EF41	3.50	PCF86	2.50	UY85	2.25	6EA8	3.00	868A	35.00
EF42	4.50	PCF801	2.50	VR105/30	2.50	6EH5	1.85	872A	20.00
EF50	2.50	PCF802	2.50	VR150/30	2.50	6F6	3.00	931A	18.50
EF54	5.00	PCF805	1.70	Z759	25.00	6GK6	3.50	2050A GE	9.95
EF55	3.50	PCF808	1.70	ZBCGU	25.00			5763	10.00
EF80	1.75	PCH200	3.00	2D21	3.25	6H6	3.00	5814A	4.00
EF88	5.00	PCLB2	2.00	3B28	15.00	6HS6	4.95	5842	10.00
EFB1	2.95	PCL83	3.00	4CX250B	15.00	6J5	4.50	6080	5.00
EF92	3.96	PCL84	2.00		~ ~~ ~~	6J6	2.00	6146B GE	15.00
EF183	2.00	PCL85	2.50		C 65.00	6J7	4.75	6550A GE	15.00
EF184	2.00	PCL86	2.50	5R4GY	5.50	6JB6A GE	9.50	68638 GE	
		PCLB05	2.50	5U4G	4.50	6JE6C	6.50		15.95
EH90	1.75			5V4G	2.50	6JS6C GE	11.25	6973	11.00
EL32	2.50	PD500	6.00	5Y3GT	3.50	6K8GT	2.75	7025 GE	7.00
EL33	7.50	PFL200	2.50	5Z3	4.00	6K7	3.00	7027A GE	12.50
EL34 Mullard	10.00	PL36	2.50	5Z4GT	2.50	6KB	3.00	7581A GE	11.95
EL34 Siemens		PL81	1,75	6/3OL2	1.75	6KD6 GE	11.95	7586	15.00
EL36	2.50	PL82	1.50	6AB7	3.00			7587	23.00
ELL80	25.00	PL83	2.50	6AH6	5.00	6L6G	7.80	7868	6.50
EL81	5.25	PL84	2.00	6AK5	1.50	6L6GCSYL	9.00	8068 GE	16.50
ELB4	2.25	PL504	2.50	6AL5	1.50	6L6GC Siemens		8417 GE	11.50
EL86	2.75	Pt.508	5.50			6L6GC GE	9.50	Gair GC	11.30
EL91	4.00	PL509	6.00	6AM6	2.95	8L7	2.50	I	
EL95	2.00	PL519	6.00	6AN5	4.75	6LQ6	8.50	I	- 1
		PL802	8.00	6AN8A	4.50	6Q7	3.75	D	ban
EL360	19.50			6AQ5	3.25	6RHH8/6KN8	12.00	Prices correct	
		PY33	2.50	6AR5	25.00	Or III I AND CALLED	. 2.00	going to p	ress

Tel. 01-684 1166 VISA

Prices excluding VAT add 15%

Open daily to callers Mon-Fn 9am-4pm — Closed Saturday Valves, Tubes and Transators, Over 6000 types available from stock.

Terms C.W.O. and Visa Cards accepted. Orders despatched by return.

Quotations for any types not listed S.A.E.
Post and packing £1.00 per order + VAT

Telex 946708

#### MAKE YOUR INTERESTS PAY!

Over the past 100 years more than 9 million students throughout the world have found it worth their while! An ICS home-study course can help you get a better job, make more money and have more fun out of life! ICS has over 30 years experience in home-study courses and is the largest correspondence school in the world. You learn at your own pace, when and where you want under the guidance of expert 'personal' tutors. Find out how we can help YOU. Post or phone today for your FREE INFORMATION PACK on the course of your choice. (Tick one box only!)

Electronics		TV, Video & HI-FI Servicing	
Basic Electronic Engineering (City & Guilds)		Refrigeration & Air Conditioning	
Electrial Engineering		Car Mechanics	
Electrical Contracting/ Installation		Computer Programming	
GCSE/GCE/SCE over 40 examina	tion subje	cts to choose from	
wame		Address	
ICC			
International Correspon Telephone 061-643 95	idence Schools 568 or 041-22	, Dept. EES21 312/314 High Street, Sur 1 2926 (24 hours)	tton, Surrey SM1 1

#### 40M ORP TX/RX KIT

COMPLETE TO THE LAST NUT!

- 2W CW OUTPUT
  - 7.0-7.1MHz
- STABLE VFO
- SIDETONE
- \* RIT
- \* AUDIO FILTER

★ CASE AND ALL HARDWARE INCLUDED ★

DTR7 - KIT £84.50 READY BUILT £135.00 Send SAE for Brochure or call Alan, G4DVW on 0602 382509



#### LAKE ELECTRONICS

7 MIDDLETON CLDSE, NUTHALL, NOTTINGHAM NG16 1BX (callers by appointment only)



## Five Up, One Down On 144MHz

Many new licensees, on the air for the first time, start out with 144MHz and spend as much as they can on the new rig. This leaves little over for a good antenna and often leads to disappointment with the band due to a poor signal both ways. What is needed is an antenna, both cheap and yet good.

I read an article in the mid- $^{1}80s$  about feeding an h.f. dipole  $\lambda/4$  from one end, with odd multiples of  $\lambda/4$  in the other direction. I guessed that such an antenna might work as well on either the 144MHz or 430MHz band. As I had no suitable u.h.f. rig, I decided to try the idea out on 144MHz. The majority of the bits came from an old  $\lambda/2$  CB antenna some 5.3m in length. These pieces consisted of two 1.5m lengths of 12mm diameter and two 1.5m lengths of 9.5mm diameter. The feed point was a hard plastics, weather-proof dipole centre.

#### Difficulties First

The fun part came with the mathematics, a subject that I hate passionately. With the aid of my trusty, but battered calculator, I began to play with the numbers. The first item to be worked out is the value of  $\lambda/4$  at 145MHz. That works out as (75/145 x 1000)mm, the answer being 517mm. Part of this distance is taken up by the connections within the centre connector box, leading to a revised measurement of 495mm. I used a length of the 12mm diameter tubing for this piece. The upper piece, 2.55m in length, I could just make from the old antenna bits. It matched reasonably well, but required shortening a little to provide an efficient match.

#### Design Review

The first attempt worked, but was rather 'endheavy'. After I reviewed the notes, I realised lighter tubing was needed. So I bought some 6.3mm diameter rod during my visit to the 'G-MEX' show. I rebuilt the antenna using this rod as a sliding tuner. Drawing, Fig. 1, shows all the details of the antenna, which is the equivalent of a  $5\lambda/4$  vertical with a feed impedance close to  $50\Omega$ .

#### Adjustments

Set the overall length to 2.55m before beginning the tune/matching adjustment. This is done by sliding the 6.3mm rod into the 9.5mm tube. Tighten the Jubilee clamp before checking the v.s.w.r. again. It should be possible to achieve almost a 1:1 s.w.r. As the antenna is both slim and light, it may be fixed almost anywhere. Clamped to the top of a short 38mm diameter pole, it could be mounted on the wall just under the eaves, or on a bracket on the chimney. You should remember that to maintain the advantages of a good match, low-loss coaxial cable should be used if the run is more than a few metres in length.

#### Results

I loaned this antenna to a friend who's just received his licence. He has it clamped to the edge of his loft hatch indoors. Using a hand-held rig, he has obtained a 5 S-point better signal using it, compared to a smaller antenna. Though he is only a few miles away and S-meters are not all that accurate, this should serve as an indication of the sort of improvement which might be expected.

J. D. Bolton G4XPP, Timperly, Cheshire.



#### Innovation Into Investment

We've always been proud of our authors and their work. Now you can join in - and win £25 - by sending circuits and projects to 'What A Good Idea'. It's the ideal solution to the advice often offered by friends who suggest that 'You should publish that!'

Circuits - accompanied by the minimum of text - must be neatly and clearly drawn in ink. Wherever possible the idea must be original, although your suggestion might be a significant improvement based on another idea. In which case you should always quote the original source. All entries will be acknowledged. Send your entry, with your name and address, to:

What A Good Idea', Practical Wireless, Enefco House, The Quay, Poole, Dorset BH15 1PP.

PLEASE NOTE: that we at PW may not have built and tested the circuit, but present it on an 'as-is' basis. We do take the greatest care in preparation of the article, but cannot be held responsible for the suitability of the original suggestion, or for any damage that may occur to property or equipment in implementing this idea.

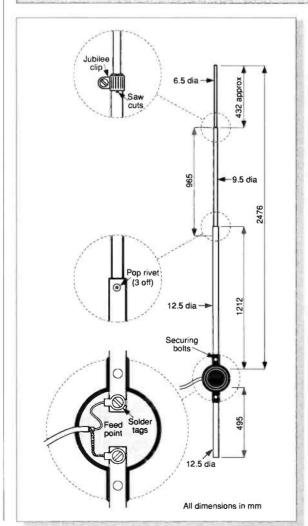


Fig. 1: G4XPP's simple antenna design



## Regulated discharge, the key to improved health?

The only disadvantage of the otherwise excellent 'NiCad Recycler' that appeared in PW in May/June '90, was a rather poor discharge method for the cell(s) under test. The use of a fixed resistor is fine, if the number of cells being recycled is fixed. However, most of us use a variety of battery packs whose terminal voltage may vary from 4.8 to 12V.

#### Design Ideas

To achieve a constant(?) current discharge, would require many differing high-power, high-cost, resistors. I calculated that I would have to spend at least £20 on these resistors to satisfy the many types of battery that I wished to check. There had to be a cheaper, and better, way to make a voltage independent, constant current discharge path. This unit had also to be built into the 'NiCad Recycler'.

It's easy to create a constant current unit which works at a voltage of some 2V upwards. A circuit to work at a potential of 1V was more difficult to design. A bipolar transistor circuit was tried and discarded, as too complex to be effective. A power f.e.t. (v.f.e.t.) seemed to offer a suitable compromise, but needed a higher voltage on the gate to bring it into a high current conduction.

With most of these devices, a forward bias of about 2-4V is required to bring about a drain-source current of about 1A. I decided that a maximum of about 5V should be necessary to bring the v.f.e.t. into adequate conduction. Just to make sure I used the 21V rail provided in the original unit. This was limited to 5.1V by a Zener diode, shown in Fig. 1 as

D1. Transistor TR1 acts as the current regulating device, regulating the bias to TR2, to maintain a relatively constant voltage of 0.6V across R2 and any other resistor in parallel with it.

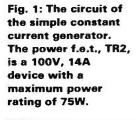
#### Construction

Transistor TR2 was mounted, using an insulating mounting kit, onto the rear wall of the unit, in place of the resistors. The Zener diode D1, transistor TR1 and resistors R1 and 2 were mounted on a small piece of Veroboard, mounted strip-side up and stuck with epoxy resin adhesive close to TR2. The leads from TR2 were soldered directly to this board.

Remove the wire that connects the circuit board to the wiper of S4. Replace this wire with one from the same point on the circuit board, connecting it to the drain of TR2. The original resistors on S4 are replaced with a selection from those in the table of Fig. 2. The wiper of S4 is now connected to the source of TR2. The 21V supply is picked-up from the output of IC1 on the original circuit board.

Carefully check that you have correctly wired the unit and that there are no solder bridges anywhere. The unit is now ready for use.

Niel Starkie Allerdale, Cumbria



+21V O	To original circuit o junction of R29
R1 TR2 IRF530	and relay contact
TR1 BC109	Original Original
D1 BC109	R2 R3 R4 R5 R6 R7 R8 OTO SK2-

Current limit	Resistor value	Power
mA	120Ω	0.25W
0mA	62Ω	0.25W
OmA	33Ω	0.25W
0mA:	12Ω	0.25W
00mA	6.2Ω	0.25W
50mA	3.9Ω	0.25W
50mA	2.2Ω	0.25W
00mA	1.2Ω	0.4W
A	0.62Ω	1 <b>W</b>
A	0.33Ω	1.5W
A	0.15Ω	2.5W

Fig. 2: The new resistor selection dissipates much less heat. Even at 4A constant current only a 2.5W resistor is required and this is the maximum dissipation whatever the battery voltage.

# LOOK OUT FOR THE NEW STYLE SHORT WAVE MAGAZINE For the Radio Listener

JANUARY ISSUE ON SALE AT YOUR NEWSAGENTS 21 DEC



ALL THE
REGULAR
ARTICLES,
PLUS NEW
FEATURES
PRESENTED
IN A BRIGHT
READABLE
STYLE

TO AVOID DISAPOINTMENT, TAKE OUT A SUBSCRIPTION TODAY. £19 UK, £21 EUROPE, £22 OVERSEAS. CALL (0202) 665524 FOR CREDIT CARD ORDERS. OR WRITE TO PW PUBLISHING LTD., ENEFCO HOUSE, THE QUAY, POOLE, DORSET BH15 1PP.

## Reflections

Ron Ham draws your attention to auroras in his regular propagation and personalities column.

This month I must give pride of place to Patrick Moore's fantastic drawing of the massive sunspot group, Fig. 1, which he observed at 1040 on November 21. As usual he used the solar projection apparatus attached to his telescope at his observatory in Selsey, Sussex, to produce this hard copy for us all to see.

At this point lads and lasses, I know that Patrick would be the first to join me in saying, please, never look at the sun directly, or through any optical instrument because of the risk of serious injury to your eyesight and brain. I suggest that you get proper advice about the right instruments to use from your local astronomical society, before any of you consider studying the sun. Astronomy, like amateur radio, is a wonderful hobby, but it also has its dangers and the equipment must be taken seriously.

Such a group of sunspots must have been full of activity and, although I have no details yet, I bet it was ejecting streams of charged particles, like 'S' in Fig. 2, towards the earth's orbital path. When such complex streams actually collide with our atmosphere then the natural state of the ionosphere will be disturbed and/or an aurora may appear around the earth's polar regions. I remember so well, from 16 years of running a solar radio telescope, just how exciting the life cycle of a large sunspot group can be, especially when its output resulted in an aurora or a general 'foul-up' of radio communications. On such occasions we are seeing the great powers of nature at work.

#### Aurora

Readers who have seen an aurora, with its colourful light dancing across the night sky, will no doubt agree that it's just fantastic to watch its beauty, randomly changing as intensity ebbs and flows. Most astronomers among you will know that Ron Livesey (Edinburgh) is the auroral co-ordinator for the British Astronomical Association and, for his journal reports, he has asked observers to list their auroral sightings under the following headings: 1. 'Glow or unspecified form', 2.

'Homogenious arc or band', 3. 'Rayed arc or band'; 4. 'Ray bundles'; 5. 'Active, flaming or flickering'; 6. 'Corona' and 7. 'All-sky activity'. During October he received reports from observers, ranging from Worcester, the Isle of Man and through Scotland to the Ocean Weather Ship Cumulus at station 'Lima' in the mid-Atlantic. They were of category 1, 4 and 5 overnight on the 9th; 2 on the 10th; I on the 11th, 12th, 14th, 16th and 19th; 4 and 5 on the 20th; 3 on the 23rd; 2 and 5 on the 29th and 5 on the 31st. In addition the auroral effect on v.h.f. radio signals was heard by Tony Hopwood (Worcester) and Doug Smillie (Wishaw) on days 9, 10, 11, 15, 20 and 23. Doug mainly monitored the signals from the 144MHz beacon in Lerwick, GB3LER. There are so many ways in which radio and astronomical enthusiasts can co-operate for the benefit of science in general.

#### Radio Observation Of Aurora

The chances to study an aurora in detail are limited to its appearance during the hours of darkness and that's reliant on the sky being clear and free from moonlight at that time. However, since the advent of radio, the presence of an aurora under adverse conditions, can be discovered and its position located with

a v.h.f. communications receiver and a rotatable Yagi antenna.

Briefly, an aurora is a temporary area of random ionisation, from which terrestrial radio signals can be reflected, and it is these reflected signals that prove its existence. For instance, the normal direct-path reception of the letter 'C', from a c.w. transmitter, would be the familiar sharp 'dah-di-dah-dit'. However, after that signal has bounced off an auroral display it sounds like 'ror-riror-rit' and is then logged simply as 'tone-A'. Although the crisp note of the original signal has been changed by the aurora to a low-pitched 'rasp', the important thing is, that it can still be read and therefore its source identified. Incidentally, reflected television pictures are surrounded by distorted images and the speech and music from many broadcast stations become a continual 'burble'.

Various groups of amateurs alert their fellow enthusiasts by telephone as soon as auroral conditions prevail and such immediate action means that many more operators have a chance to work or hear some amazing DX via this strange mode of propagation. The first priority is to point a 144MHz beam toward the north and 'peak-up' on any 'tone-A' signal heard. Make a note of this beam-heading and if the position of the reflecting area moves then the signals will fade and the antenna di-

rection will require further adjustment. This may happen several times during the lifetime of an event, and by noting each new beam-heading, the position of the aurora can be plotted. Such information is of great help to the auroral co-ordinators of the BAA and the RSGB, who accumulate reports from as many sources as possible.

#### **Right Place - Right Time**

A massive and very active sunspot group was present on the sun's disc throughout the first week in August 1972. The accompanying radio-noise, at 136MHz, increased in strength each day and peaked on the 4th while the group was around its central meridian passage. At midday on the 4th, the solar noise was so strong that the pen of my chart recorder spent most of the three hour observational period against the upper stop. This convinced me that the earth was getting full blast from this solar storm.

It had been raining heavily for most of the day, but, fortunately, by 2100 the rain and cloud had passed revealing a dark sky, so clear that the millions of stars in the Milky Way were seen shining like crystals. Later, while looking for satellites, my attention was drawn to an arc of white light in the north and, very soon, a pair of beams, each about 5° wide and some 15° apart reached high above my zenith, Fig. 3a, and I suddenly realised that this was the start of an aurora, an event which I had never seen before and, what's more, seldom seen from Southern-England.

As it proceeded the beams faded and a great blotch of light appeared in the north-east, Fig. 3b, which soon moved to north-west. However, the climax came very early on the 5th when several fingers of light appeared, Fig. 3c, but this time they were delicately tinted on one side with red, or green, or light blue. This was spectacular enough, but the grand finale came when the bright stars of Ursa Major (the Plough), top Fig. 3c, were seen shining through a pink glow which illuminated the sky and became the backdrop for the many beams of coloured light.



Fig. 1: Sunspot Group Nov 21

METEOR SHOWER PEAKS 1991
1-Quadrantids, Jan. 4; 2-Lyrids, Apr.22; 3-Scorpiids, Apr.28 and May.13; 4-Cygnids, July.21 and Aug.21; 5-Perseids, Aug.13; 6-Orionids, Oct.22; 7-Taurids, Mov. 4; 0-Leonids, Mov.10; 9-Seminids, Dec.14 and 10-Ursids, Dec.23.

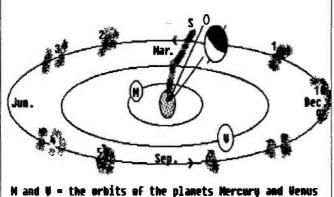


Fig. 2: Orbital Paths & Meteor Showers

S = stream of solar particles

Although I was privileged to see this display I missed out on the radio observations, however, I learnt from colleagues next day that this aurora had an umbrella effect, Fig. 3d, and that 'tone-A' signals were being reflected from many directions.

The press reported that these 'northern-lights' were also seen from Northern-France and as far south as Bilbao in Spain. Another aurora manifested around 1400 on the 5th, but this time it was broad daylight and could not be seen. Fortunately it was still 'observed' by a good number of v.h.f. radio-operators who recognised the 'tone-A' signals and were able to tell the astronomical world that another 'unseen' aurora had taken place.

#### **Meteor Trail Reflection**

In addition to an exaggerated drawing showing the orbital paths of the three inner planets of the sun's family, Fig. 2, I have listed most of the meteor showers which the earth will encounter on its annual journey around the sun. Random meteor particles are burning up in the earth's atmosphere all of the time and are often called 'shooting-stars' because they appear as a streak of bright light darting across the nightsky. At certain times of the year the earth passes through great swarms, called showers, of these particles and, in Fig. 2, I have added the date to each of the names which is the predicted peak and best time for observation. For example, the earth is within the Quadrantids between January 1 and 6 and the expected peak is around 0300 on the 4th. There are two lines at the centre of Fig. 2 which indicate that the light from the sun illuminates the moon and approximately half the earth and at times, the reflected sunlight from the lunar surface is so bright that the colourful displays from aurora or burning meteors cannot be seen. This can be likened to heavy QRM in the radio world, hi!

#### **Autumn Disturbances**

Observers using magnetometers in Bristol, Carlisle, Edinburgh, Saltash and Worcester between them found that the earth's magnetic field was mostly disturbed on October 9, 10, 11, 14, 20, 23, 29 and 31. Neil Clarke G0CAS (Ferrybridge) reports that the "most active period" was the 10th, 11th and 12th when the 'Ap' index was 44, 38 and 33 respectively. Neil also told me that the solar flux reached 232 units on the 15th and was down to 143 units by the 31st. Ern Warwick (Plymouth) found the 28MHz band almost dead on the 10th, very noisy at midday on the 15th and 18th. He also heard echos on the signals from the United States beacon WA4DJS and a New Zealand station ZL3GO around 1600 on the 18th and 0830 on the 22nd respectively. Ern heard echos again on WA4DJS on November 13, 21 and 24 and on the beacon signals from Italy (IY4M) on the 15th and 21st and Australia (VK2RSY) on the 23rd.

Levesley John (Bransgore) reports that 28MHz propagation was good on the 10th and several beacon observers showed by their logs that in many cases, between October 26 and November 24, signals from the 28MHz beacons in Australia were frequently copied and those in Germany, North and South America and South-Africa were generally heard each day. Fred Pallant. G3RNM (Storrington) said that, "during the period the 4 South-Americans beacons were very often amongst the first audible from 0800 to 0930". John Woodcock (Basingstoke) said, "Ten Metres has been very good the last few weeks" and added, 'seems to be quite a peak again this autumn"

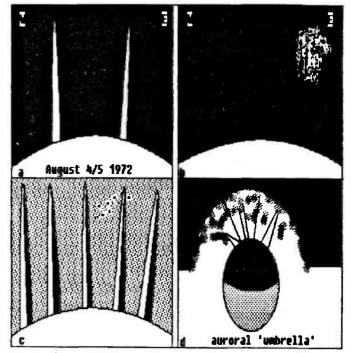


Fig. 3: Ron's 1972 auroral observation represented in diagramatic form

Fig. 4: Dubai TV

David Glenday (Arbroath) received pictures from Spain on Chs. E3 (55.25MHz) and E4 (62.25MHz) during a flurry of Sporadic-E activity at midday on November 19 and earlier in the month, while the high atmospheric pressure was falling from 30.4in (1029mb) at noon on the 6th to 30.1in (1019mb) at 1200 on the 9th, he logged pictures in Band III (175-230MHz) from Denmark and Norway and from Belgium, Denmark, France, Germany and Holland in the u.h.f. band.

Among the Sporadic-E conditions identified by Lt. Col. Rana Roy (Meerut, India) during September and October was an opening on September 17, when, at 1345, he received a test-card from the USSR on Ch. R1 (49.75MHz) and at 1926, an Arabic play from Dubai TV, Fig. 4, on Ch. E2 (48.25MHz). Rana also identified television signals sometimes from the USSR and Thailand while 'F2' disturbances were in progress on October 9, 11, 13 and 16

#### Computers

For the benefit of the computer buffs among you, I used the Microsoft Windows 'Paint' programme to draw the illustrations, Figs 2 and 3.

#### **Don't Forget To Write!**

Don't forget to write to me at: 'Faraday', Greyfriars, Storrington, West Sussex RH20 4HE.

#### Reflections

## **DEWSBURY**



## **ELECTRONICS**



## JPA - TUTA **PLUS**



The complete solution to learning to send and receive The Morse Code £82.50 inc VAT Post & Packing £2.50

## SEND S.A.E. FOR DETAILS OR **ORDER NOW BY** PHONE.

Also available in the range: Supa - Tuta, Supa - Keyer, and Supa - Tuna

FULL RANGE OF KENWOOD PRODUCTS STOCKED

We are also stockists of DAIWA — ICOM — JRC — TAR — WAVECOM — YAESU — JRC — BNOS

Dewsbury Electronics, 176 Lower High Street, Stourbridge, West Midlands DY8 1TG

VISA

Telephone: Stourbridge (0384) 390063/371228 Fax: (0384) 371228

Instant finance available subject to status. Written details on request





Unit 5 Parsons Green Estate **Boulton Road** Stevenage Herts SG1 4QG







MAIL ORDER DEPT. Stock Items Normally Despetched within 48 hours, 21 days latest.

TEL. 0438 351710

#### TV INTERFERENCE PROBLEMS??!!

Are you having trouble receiving a watchable picture on your TV? If so, the cause may be aerialborne interference. For many years AKD has manufactured a low cost range of in-line interference suppression filters that are easily inserted into the aerial system to help reduce the effects of interference from local taxi radio, CB, amateur radio, airport redar, etc.

Each filter is terminated in standard aerial co-ax plug and socket and requires no external power. Friting could not be more simple. No technical knowledge is needed. There are 13 standard stocked filters in our range, but individual filters can be tuned to reject interference at specific frequencies if required. If you are not sure which filter type to order or have any questions regarding interference phone our helpline on 0438 351710 and ask for John who will be pleased to assist you in making the best choice of filter.

#### THE FILTER RANGE IS AS FOLLOWS:

FILTER TYPE RBF1

A range of filters designed to eliminate Radar Blip, especially noticeable on video recorders. Stocked on channel 36 and B46MHz (RAF Boulmer interference) can be tuned at our factory from 420MHz to 890MHz.

FILTER TYPE TNF2 (Suitable for UHF TV only)

A range of Tuned Notch filters stocked on generally useful frequencies used by Amateur Radio operators, CB users, Private Taxi companies. Can also be factory tuned to reject any spot frequency up to 300MHz. Now stocked at 50 & 70 MHz.

#### FILTER TYPE HPF1

Used in weaker reception areas for general interference problems. Use with UHF TV, Video & Pre-Amps: £7.65

#### FILTER TYPE HPFS

Used in strong signal area for severe interference on UHF only

£8.25

#### FILTER TYPE BB1

A general purpose filter that can be used on its own or together with other filters in our range for severe interference problems. Ideal at the input of VCR and Pre-Amps. £7.65 £7.65

WA1

WAVEMETER

£27.25

CONVERTER

£49.00 For the FRG 9600/965 our new HF Converter, connects to the aerial socket, and powered direct from the 8 Volt o/p of the FRG 9600.

Tune from 100, 1 Mhz to 160Mhz, gives tuning range of 100Khz to 60Mhz, uses double balanced mixer, with low pass filter on input. 
Can be supplied with BNC termination for other scanners.

WA2 WAVEMETER c27 25

0 2 4 6 8 10

Our Waveabsorption meter for 2 Mitre transmitters meets licensing requirements range 120Mhz to 450Mhz, very sensitive, can also be used as field strength meter within its range. Requires PP3 type battery (not supplied). Our Waveabsorption meter



AKD WA 2 ( o )18121133

Our Wave absorption meter for the 50 & 70 MHz Bands. Meets licensing requirements. Can also be used as field strength meter within its range. Requires PP3 battery (not supplied).



#### Unifilter 'CLAMP-ON' RADIO-FREQUENCY CHOKE

PHONE OR SAE FOR PRODUCT SPECIFICATION & APPLICATION NOTES





Allows leads to be torroidially protected without the need to cut of remove plugs or connectors. Ideally suited for moulded plugs, leads, ribbon, and large diameter cables. Can easily be fitted and stacked in multiples to increase rejection. 'UNIFILITER' works by suppressing the interference currents that flow along the outside of cables without affecting the signals or power flowing inside. This means that you don't need to worry about upsetting normal operation or invalidating guarantees. Suitable for both reducing the emission of, or rejecting the effect of, 'common mode' interference as experienced on computer, hi-fi & speaker leads, as well as the normal mains & aerial cables.

UF 4 KIT (SUITABLE FOR SMALLER INSTALLATIONS) £10.85

UF 8 KIT (FOR MULTI INSTALLATIONS) £21.50



ALL PRODUCTS ARE AVAILABLE FROM US DIRECT MAIL ORDER OR WHY NOT MAKE USE OF OUR ACCESS & VISA FACILITIES TO ENSURE MINIMUM DELAY


ALL AKD PRODUCTS CARRY THE USUAL AKD 2 YEAR GUARANTEE. PRICES QUOTED ARE CORRECT AT TIME OF GOING TO PRESS AND INCLUDE VAT, POSTAGE & PACKING

TRADE ENQUIRIES WELCOME TRADE ORDERS CAN NOW BE PLACED BY FAX ON 0438 357591

Props: RT & VEL Wagstaffe. Technical Adviser: John Armstrong

## PW Special Offer

Every radio enthusiast should have a good, accurate and robust multimeter. In fact, there's a very strong case to own two, because there are many applications where this could be most useful! The Quiller QI 9003 multimeter is a robust, accurate and goodvalue-for-money meter which PW readers can buy at a very special price. If you already have a multimeter - why don't you take advantage of the special offer and buy a second meter? Once you have two, you'll wonder how you managed with just the one when monitoring circuit voltage and measuring the current at the same time.



Facilities and Specifications:

 $20k\Omega$  per volt on d.c. ranges,  $8k\Omega$  per volt on a.c. ranges, mirror scale, 100mV to 1kV on d.c., and 10V to 1000V on a.c. ranges. The d.c. current measuring facilities range from  $50\mu A$  to 10A (separate socket for 10A range), resistance measurement up to  $20M\Omega$ .

In addition, this versatile, low-cost meter tests transistors and tells you whether they're p.n.p., n.p.n. or 'dud'. All this, and many other facilities are provided in a compact, robust form that will prove useful in any shack.

#### HOW TO ORDER

Complete both coupons in ink, giving your name and address clearly in block capitals. Coupon (2) will be used as the address label to despatch your Meter to you. Send the coupons with your cheque to: Practical Wireless. Multimeter Offer (February), FREEPOST, Enefoo House, The Quay, Poole, Dorset BH15 IPP. If you wish to pay by credit card (Access, Mastercard, Eurocard or Visa only), please fill in your card details and sign the coupon where indicated. Available to readers of PW in England, Scotland, Wales, N. Ireland, the Channel Islands, the isle of Man and BFPO addresses. Orders are normally despatched within 28 days, but please allow time for carriage.

The closing date for this offer is 14 February 1991.

(1) To: PRACTICAL WIRELESS, Multimeter Offer (February), FREEPOST, Enefco House, The Quay, Poole, Dorset BH15 1PP
Please send meQuiller Multimeters @ £16.50 inc. P&P each.
Name
Address
Post code  □ I enclose cheque/PO (Payable to PW Publishing Ltd) £
☐ Charge to my Access/Visa Card the amount of £
Card No.
Valid from to
SignatureTel:

(2)	
Name	
Address	
***************************************	
	PostCode

If you do not wish to cut your copy of *PW* you must still send this flash with full details and remittance.

PW Publishing Ltd., Poole, Dorset (Reg., No., 1980539, England)

PW FEBRUARY 1991 MULTIMETER OFFER

#### TX-3 RTTY CW ASCII TRANSCEIVE

High performance, low cost. Unbeatable features. BBC, CBM64 tape £20, disc £22. SPECTRUM tape £35, +3 disc £37 inc adapter board. VIC20 RTTY CW program tape £20. All need our TIFI interface or a terminal unit.

#### **GX-2 FAX SSTV TRANSCEIVE**

All modes of FAX and colour/mono SSTV. Review in March 90 Amateur Radio. BBC only. Complete system only £99 or £119 with FAX direct printing option.

#### RX-8 MULTIMODE RECEIVE SYSTEM

Fax to screen and printer, colour SSTV, HF and VHF PACKET, RTTY. AMTOR, CW, ASCII, UoSAT. Every feature. Full disc, printer support. Reviews Oct 89 Ham Radio Today & March 90 Amateur Radio. BBC only. Complete system only £259. DISCOUNT for RX-4 users.

#### **RX-4 RTTY CW SSTV AMTOR RECEIVE**

Still a best-seller. BBC, CBM64 tape £25, disc £27. VIC20 tape £25. SPECTRUM tape £40, +3 disc £42 inc adapter board. All need our TIFI interface. SPECTRUM software-only version £25. TIFI INTERFACE for best HF & VHF performance with our software. Kit £25, readymade & boxed £40. Only with TX-3 or RX-4 software.

#### APT-1 WEATHER SATELLITE MODULE

Converts satellite signal for display on any FAX system. £59. For use with RX-8, all connections included and price only £39 if ordered at same time as RX-8.

#### FAX AND WEATHER SATELLITES

Full resolution charts and greyscale pictures from any SPECTRUM computer to a dot matrix printer. FAX £80 or WX SATS £99, both £139.

Also MORSE TUTOR £6, LOGBOOK £8, RAE MATHS £9 for BBC, CBM64, VIC20, SPECTRUM, BBC LOCATOR with UK, Europe, World maps £10. All available on disc £2 extra

Full info available on everything. Please ask. PRICES INCLUDE VAT AND P&P BY RETURN

#### technical software (P.W.)

VISA

Fron, Upper Llandwrog, Caernarfon LL54 7RF Tel: (0286) 881886.



## PLEASE MENTION PRACTICAL WIRELESS WHEN REPLYING TO ANY ADVERTISEMENTS THANK YOU





5 Clarendon Court, Winwick Quay, Warrington WA2 8QP Tel: (0925) 573118 All products British made & Guaranteed for 2 ve

#### MKII MICROREADER £154.95

A small self-contained unit that decodes Morse & RTTY without using a computer. Displays text from amateurs, Press Agencies, Shipping, etc. Selectable shifts & auto baud & polarity.

#### **BP34 AUDIO FILTER £99.50**

Simply the most powerful active filter you can buy. 34 Orders of filtering removes noise & interfering signals allowing you to hear the weak DX. A must for keen CW OPS, contest groups, etc. Exceptionally flat passband is ideal for data & cleaning up



#### SRW KILOWATT LOUDENBOOMER

400 Watts output on all 9 H.F. bands. Internal mains P.S.U. Total Weight 6Kg. Only 14" wide, 10"deep and 5"high. Fits on MFI desk! Matches FT747 etc. Drive with any 50 to 100 watt output rig. RF or hardwire switching. The power gain of a beam, on all the bands. At least 2 's' points! Only £561 + VAT. For more details contact Steve Webb, G3TPW at:

#### S.R.W. COMMUNICATIONS Ltd.,

Astrid House, The Green, Swinton, MALTON, North Yorkshire YO17 0SY Tel: (0653) 697513.

## **EVERY ISSUE OF** SHORT WAVE MAGAZINE

IS FOR BROADCAST. AIRBAND. SCANNING AND WEATHER SATELLITE ENTHUSIASTS.

JANUARY ISSUE ON SALE NOW.

## MARTIN LYNCH G4HKS

#### THE AMATEUR RADIO EXCHANGE CENTRE

286 Northfield Avenue, Ealing, London W5 4UB.

#### IMPORTANT NOTICE

#### **MARTIN LYNCH**

is consistently paying high prices for good clean amateur radio equipment. I now have a large amount of customers who urgently require complete equipment and accessories.

If you have any YAESU, KENWOOD, ICOM, STANDARD or any other main line equipment, please ring or fax your details through immediately. The items can either be sold on your behalf or bought outright for cash.

CALL: 081 566 1120 or Fax: 081 566 1207

## Universal Repeater Tone Burst Generator

As a result of changes in the Private Mobile Radio (p.m.r.) regulations in January 1990, the channel spacing for equipment in the u.h.f. band was changed from 25kHz to 12.5kHz. Quantities of redundant equipment found its way onto the surplus market soon after. I was able to purchase one of these sets, a Pye M296, that was suitable for conversion to the amateur 430MHz band.

The conversion of the transceiver was straightforward and was carried out with no major problems. As operation via the local repeater was required, I found it was necessary to install a tone burst generator.

#### **Space A Premium**

Several designs were looked at and dismissed, as they required operation of a separate switch. As most commercial equipment is built very compactly there tends to be insufficient space on the front panel for other switches. That's assuming matching switches can be found. With this in mind I decided to design my own tone-burst generator to the following criteria:

It must be small enough to fit inside the host transceiver; it must be automatic in operation and it must be suitable for use in a variety of equipment. The design described and shown in Fig. 1 meets all of these needs. It is also suitable for other amateur equipment that doesn't possess a tone burst generator, or one that does not have an automatic tone burst, which is an important factor for safe mobile operation.

#### **Circuit Description**

From the timing diagram of Fig. 2 it can be seen that there are actually two actions required. A tone to access the repeater itself, seen on the lower line of the diagram, and a timing period of between a half and one second during which the tone is active. This is represented by the middle line of the drawing. The upper line shows the method by which the whole system is activated. This is by double-keying the transmitter, but I'll explain that action later.

Integrated circuit gates IC1a and IC1b form a monostable, whose time constant is determined by C2 and R3. When the transmitter is de-keyed (and then almost immediately re-keyed) the point TX+ goes low taking pin 1 low for a short time. This triggers the start of the timing period controlled by C2/R3. The capacitor C2, charges via R3 until the trigger point of gate IC1b is reached. At this point the monostable then changes state, pin 3 going low again. On the prototype this time was about 700ms. The pulse occurs each time after de-keying and is normally inaudible. If however, the point TX+ goes high again (as in immediate re-keying) the monostable is still in the enabled state and the oscillations of IC1c are present in the transmission. During this time-period the buffer gate, IC1d, is enabled and the tone is therefore passed to the output.

#### Construction

There should be few problems in building the generator board, as you can see in Fig. 3, it's a very simple construction job. First, with the exception of C1, fit all the components to the p.c.b. observing static precautions (§1) when fitting IC1. Attention should be paid to the correct polarisation of the two tantalum capacitors C1 (when it's fitted) and C2. Then you should check the board for dry joints and short circuits.

#### Alignment

Before fitting the unit inside the host transceiver, temporarily connect the transmitter positive supply (TX+) and the permanent positive supply (12V Nom.) pins together. Connect these two pins to a power supply equal to the regulated supply lines in the host transceiver and the return to the negative rail. Connect pin 1 of IC1 to zero volts and then, preferably using a digital counter, set R4 for an output frequency of 1750Hz (±10Hz) on the tone output pin.

Disconnect from the test equipment and insert C1. taking care with its orientation, when fitting it to the board.

#### Construction

Pep-up your exp.m.r. set with this repeater tone-burst generator by Mike Rowe G8JVE.

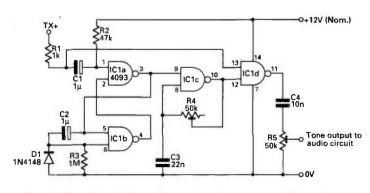


Fig. 1: The circuit, based on a single c.m.o.s chip and a few other components.

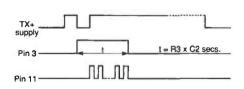


Fig. 2: Pulse and timing diagram, see the text for more details.

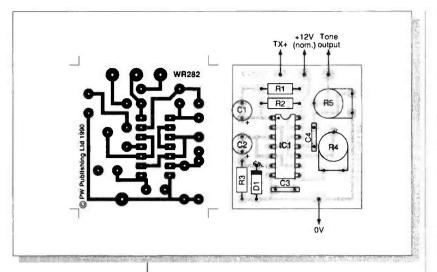


Fig. 3: The board and component overlay. Small enough to fit into almost any rig without a repeater access oscillator.

#### Installation

As the Pye unit's frequency accuracy is voltage dependent, the positive supply rails of the unit are regulated. The prototype tone burst was fitted in the Pye M296 by connecting the supply pin (+12V nom.) to the transceiver's 10V regulator. Connect the transmitter positive pin (TX+) to the transmit multiplier rail of the transceiver.

The gated tone output may be connected directly to the microphone input. Then adjust variable resistor, R5, for optimum deviation. As with most commercial p.m.r. equipment, there are limiting amplifiers to shape the waveform and prevent over deviation. Should the tone period not be long enough for a particular repeater, increase the value of fixed resistor R3 to approximately  $1.5 \mathrm{M}\Omega$ 

#### Operation

If the repeater is inactive and a tone burst is required, you should operate the p.t.t. switch twice. You can be see from the waveforms around IC1 (shown in Fig. 2) that the tone generator section is

HOW DIFFICULT? INTERMEDIATE **HOW MUCH?** £5 **Shopping List** Resistors 0.4W 5% Carbon Film 47k R2 Miniature rotary horizontal mount. Capacitors Miniature Monolithic Ceramic 2.2nF 1 C3 0.1µF 1 Tantalum Bead 16V working 1μF 2 C1,2 Semiconductors 1N4148 D1 4093 1 **Further Reading** §1 Electrostatic Precautions For The Amateur Maintainer PW January '91 pages 19-20.

enabled immediately the p.t.t. is released after the first operation. However, no transmission takes place until the transmitter is re-keyed. The ideal method of operation is the 'dab-dab-and-hold' method. Remember not to speak for about one second afterwards! Your speech will be almost certainly be overpowered by the access tone during this period. If the repeater is already open, or simplex working is used, and therefore no tone is required, only single operation of the p.t.t. is needed.

## PRACTICAL WIRELESS SUBSCRIPTIONS CLUB

Join the Practical Wireless Subscriptions Club for all kinds of special offers and competitions. Each month, posted free with your magazine, will be a news-sheet with details of the special offer for the month - last month it was a multimeter, this month it's binders. You can also enter the free competitions for prizes such as a set of screwdrivers, headphones, test kits and all kinds of other goodies. BUT, these offers and competitions are only for subscribers to Practical Wireless.

#### BOOK REVIEWS...BOOK REVIEWS...BOOK REVIEWS...BOOK REVIEWS...BOOK REVIEWS...

The ARRL Antenna Compendium Volume 1.
Edited by Jerry Hall, Paul Rinaldo & Maureen Thompson.
American Amateur Radio Relay League (publishers) ISBN 0-87259-019-4

176 pages £7.50

Available from PW Book Service, 85p post and packing.


Most of the practical ideas, projects and articles in this compendium have not been published before. Most of the book is taken up with a host of practical antenna designs in work-shop detailed form. In other words, you will find many ideas to help you on the practical side of antenna work. The book also has a friendly, but informative method of explaining how to use the Smith Chart. Unusually, the book also has a very interesting 'up-to-date' chapter on the G5RV antenna - by Louis Varney himself. There's also an essential, and most informative, chapter on antenna polarisation which



should take some of the mysteries out of circular polarisation for many people.

QRP Notebook
Doug DeMaw W1FB
American Radio Relay
League (publishers) ISBN
0-87259-034-8
76 pages, £4.95
Available from PW Book
Service, 85p post and
packing.


If you are a keen QRP enthusiast, this book will provide you with many ideas. It is essentially a gathering together of many differing projects and circuit ideas based around the common theme of QRP work. Although the book provides many interesting topics, the ideas and projects are all in circuit form. Essentially a book for the keen constructor,



this book could provide the cheapest efficient way for anyone to get 'on air'. An ideal introduction to the world of QRP construction and operation.

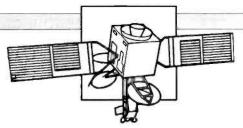
The ARRL Antenna Book Editor Jerry Hall K1TD American Radio Relay League (publishers) ISBN 0-87259-206-5 734 pages £12.95 Available from PW Book Service, 85p post and packing

The ARRL Antenna Book has deservedly grown in stature and reputation since it was first introduced. It has progressed from a relatively thick paper-backed volume - to its present *very* thick form. As a reference source it's second to none, there really isn't any other work in the same category to equal it. The book is so respected that it is even found in the technical libraries of the UK broadcasting authorities. A truly excellent book. If you have the original edition, this version will certainly complement and up-date your reference library. Covering every antenna and propagation topic, in theory, practice and with very many proven constructional projects, this book is highly recommended.



Even overseas subscribers can enter the competitions as there is a separate closing date for overseas entries giving them about five months to send in their entry.

All this makes your subscription to Practical Wireless even better value for money. See page 58 for details of the latest subscription prices.



#### SATELLITE SCENE by Pat Gowen G3IOR

Welcome to 'Satellite Scene'. This month I shall concentrate both on the newest satellite and the oldest satellite of all, leaving lots of the new information on the ongoing existing spacecraft for next month's column. We'll start off with the newest, and look at what you need to know about the new OSCAR.

#### Radio-M1/Rudak-2

The joint work of AMSAT-U and AMSAT-DL in creating the set of new equipment for the RADIO-M1/RUDAK-2 satellite and its command system was finally completed in early November. The RM-1, RUDAK-2,RS-14 (or AMSAT-OSCAR-21 as it is to be termed when in orbit) was fitted into the main satellite in the rocket launcher, ready to be placed into orbit on November 29.

The launch had already been postponed several times but has now been further postponed to January 7. This is not because of technical problems, but because a 'VIP' wishes to be present at the launch!

The idea of co-operation between the two groups in the USSR and (the then) West Germany, first evolved in the spring of 1989. The detailed discussions continued until their representatives met in Surrey in July 1989, when the preliminary agreement on mutual co-operation was formally signed.

The final version of the agreement of joint co-operation on the new satellite was signed in Autumn 1989, by this time work on the project had already commenced. The ORBITA AMSAT-U group are

satellites old and new, and launches his column off with all you need to know about OSCAR.

This month Pat Gowen G310R looks at

developing and making the linear transponder, command radio link, telemetry system and power supply system. The group are also handling all the other arrangements with the official organisations regarding placing of the equipment and launching. The final agreement was signed by Victor Chepyzhenko RC2CA, the technical director of the project RADIO-M1 of AMSAT-U-ORBITA, and by Dr. Karl Meinzer DJ4ZC, the president of AMSAT-DL. The co-ordination of the project is being undertaken by Peter Guelzow DB2OS and Leonid Labutin UA3CR.

The RUDAK group of AMSAT-DL, developed and made the digital transponder known as RUDAK-2, a clone of the earlier RUDAK that was on-board, but sadly inoperative in OSCAR-13.

The RUDAK-2 includes a digipeater and a mailbox, using protocol AX-25, and also provides all the other possibilities and experiments for transmitting information using sophisticated modern digital methods. The unit also contains input and output r.f. circuits.

The complete assembly for the ground command station was

developed by the AMSAT-U-ORBITA and AMSAT-U-SPUTNIK groups. Many of the highly specialised and difficult-to-come-by digital parts have been provided by the AMSAT-DL RUDAK group.

Ground command station facilities were installed both at UCICWA at Molodechno, and at RK3KP in Moscow, ready for the launch and the initial orbital test periods. The ground command station for RUDAK-2 only, will be situated at DK1YQ near Munich and at DB2OS near Hanover.

#### **Orbital Details**

Planning for the mission involves the spacecraft to be placed into orbit 'piggy-back' style. Hopefully, this will be on-board the USSR geological scientific research satellite, GEOS, to be launched from the North Cosmodrome at Plesetsk.

The planned orbit is a slightly elliptical polar orbit, with apogee 1000km, inclination 83° and a 104.82 minute period. The first pass audible for the UK will appear some 94-96 minutes after lift-off.

#### **Satellite Specifications**

The basic satellite is a cylinder 4m high and 1.8m in diameter. The cargo will be thermally-controlled professional geological research equipment, a telemetry system, command link equipment, transponders, associated power supplies, amateur linear and digital transponders, a telemetry system, command link equipment and their power supply.

In flight, the spacecraft's attitude will be maintained by the earth's gravity field. This will be achieved by using a 9m long rod pointing away from the earth, which will act as a 'gravity gradient boom'. The planned service life of the system is three years.

#### **Telemetry**

When operating, RADIO-M1 transmits both Morse code (c.w.) and digital telemetry. The c.w. telemetry commences when the satellite separates from the the launch vehicle, the RADIO-M1 equipment being powered by the main satellite power system.

Full photocopied details on the telemetry decode parameters are available from PW if you send a large (A4) s.a.e.

#### OSCAR-0

The October and November ARRL e.m.e. moonbounce contest weekends produced a lot of activity, with many new stations now in evidence. The Swedish station SM4IVE won the event, with DL9KR a close second, both





Fig. 1 Fig. 2

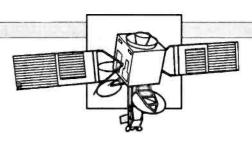




Fig. 3

5. 11.198

working over 100 different stations. The Norfolk entry, G3HUL was operated by G3s HUL and IOR. Despite being dogged by Doug's XYL breaking her ankle, a jammed azimuth rotator and a burned-out h.t. p.a. transformer, we worked 18 stations in the few hours of operation possible on 432MHz. We achieved some excellent QSOs with LA8LF and HG5W as new all-time countries.

204

cw

1256,04

Ray Soifer W2RS, running 100W on 144MHz c.w. to a single Yagi, was delighted to make QSOs with VE7BQW, K13W, W5UN and G8MBI. The latter station was his 17th moonbounce QSO and moonbounce work. G8MBI uses a 224-element collinear array! Ray W2RS was equally delighted to hear, for the first time, his own echoes off the moon when all conditions were perfect, i.e. lunar perigee, maximum ground gain, and an absence of local noise at 6am.

The first European 1296MHz WAC, the ARRL Worked All Continents award shown in Fig. 1, has been accomplished by Stuart Jones GW3XYW, of Pontardulais near Swansea, South Wales. Stuart's 7m home-brew extended dish (with 70cm feed attached) is shown in Fig. 2. The QSL cards from the contacts that made the award possible are depicted by Fig. 3.

A further mammoth feat was accomplished by W5UN who, in November, completed his final QSO to give him the very first moonbounce DXCC! Would anyone have thought this possible even twenty years ago?

Modern circuitry and understanding is bringing e.m.e. the possibilities now to many, with stations active in the mode increasing monthly. In the UK alone we now have G3ZIG, G4s BCH, GCM, NPH, VIX, WQE, G6CMS and G0s BPS, EMJ and FRE active on 144MHz. Whilst on 432MHz, G3s HUL, LQR, LTF, RSS, SEK, WDG, XGS, G4s ALH, CEW, CCH, GOM, DGU, EZN, FUF, NOC, PJO, RGK, RNL, GM4TXX, GW3XYW and GW4LXO known to have been active.

#### **Space Pollution**

NASA report that they are now tracking over 70 000 objects in earth orbit. Of these, 6645 are recorded as being of over one third of a metre in diameter.

The objects consist of launchvehicle third stages, nose cones, fairings, live and long 'dead' satellites, camera lens protectors and other assorted 'junk'. These objects now pose a major hazard to manned space flight and to many existing satellites.

Just pause for a moment, and imagine the impact of two contrarotating satellites meeting each other head-on at 29 000km.p.h. plus velocity!

If such impacts occur, the resulting fragmentation can add to the debris in scattered orbits. The resultant fractions threaten further collisions and so on. It's this factor that might have led to the loss of UoSAT-OSCAR-15, as it was very noticeable that it's orbital




Fig. 4

parameters were very different to the other common-launched microsats.

Hopes for the recovery of this satellite are now fading. **Professor Martin Sweeting**, head of the UoSAT team at the University of Surrey Spacecraft Laboratory, says, "We have not completely given up hope and will still attempt recovery efforts as time permits, but, it has to be said that, we are not very optimistic now".

#### A-0-16

This OSCAR became fully functional in early November, but, whilst being ASCII loaded by N5BF and WD0E on November 26, the computer crashed, though fortunately, it left the transmitter on.

It would certainly appear that the high-tech and complexity of the microsats in general are very demanding and exhaustive, even their very terminology defeats the average radio amateur.

It's hoped that A-O-16 will soon be put into operational status again, when it will be giving a downlink of AX.25 p.s.k. audible to a sideband receiver on 437.025MHz. Uplinks of AX.25 f.m. are on 145.900, 0.920, 0.940 and 0.960MHz.

#### Satellites & DX

OSCAR-13 has provided quite a DX 'band' this past month, with some of the rarer countries such as WD3Q/HI3, VE2JLP/HR, CE0ZZZ, 6Y5/WD3Q all very busy, with activity from KH0 on the way.

The RS-10 spacecraft has been fully audible long before and after its horizon crossing, with good signals heard when it was twenty minutes (time-wise) sub-horizon from JA and UAO stations. Sadly, the 145MHz uplink returns were only re-angulated a few degrees, with access only possible up to 2-3

## MARCO TRADING

**ELECTRONIC COMPONENTS** & EQUIPMENT

MAIL ORDER ● WHOLESALE ● RETAIL

LATEST 1991 CATALOGUE AVAILABLE NOW

- Vele Ham Kit Catalogue
- Free-paid envelope
- Many new lines
- Pages of special offers
- ★ Pages of s ★ Free gifts

SEND £1.50 to address below



February Special Offer BENCH TOP DIGITAL MULTIMETER only £32.50 -Normally £55 10MΩ MULTIMETER



- 0-2-20-200-700V ± 1%
  0-200m-2-20-200 1000V dc ± 0.8%
  0-200m-2-10Adc ± 1.5%
  0-20m-2-10Adc ± 1.2%
  0-20x-200k, 20M-20MΩ ± 1%
  0-1000
  0-1000
  0-1000
  0-1000
  0-1000
  0-1000 Resistance... Transistor hFE... Dims...

Supplied complete with full shrouded test leads, bat-tery and instruction manual.

MARCO TRADING, DEPT PW12, THE MALTINGS HIGH STREET, WEM, SHREWSBURY SY4 5EN. Tel:0939 32763

## WEATHER MONITORING

Check out our **NEW LOW PRICE MODELS!** 



- WIND DIRECTION
- OUTSIDE TEMPERATURE
- WIND SPEED
- MIN-MAX TEMPERATURE
- GUST ALARM
- RELATIVE HUMIDITY
- GUST SPEED
- TIME
- RAINFALL
- WOODEN CABINET
- SUNSHINE.
- MAINS & 12-24V DC

- BAROMETRIC PRESSURE 10 x 5 x 2½in (38 x 25.5 x 6cm)

Models to suit all requirements







Available direct from manufacturers R&D ELECTRONICS, UNIT 19, THE ST JOHN WORKSHOPS, ST PETER'S ROAD, MARGATE, KENT CT9 1TE. TEL: (0843) 221622

VALVES ** Very High Quelity				Prices correct as when going to press but may fluctuate. 15% VAT incl.							
V /-	<b>,</b> – ,	V L									
A1085		EBF89		EF39		ELL80SE		PL81		UCC84	0.85
A2293	7.00			EF80		EM80		PL82		UCC85	0.70
A2900	12.75	EC91		EF83		EM87		PL83		UCH42	4.60
AR8		EC92	5.55	EF85		EY51		PL84		UCH81	0.78
ARP3		ECC81	1.25	EF86		EY81		PL504		UCLB2	1.60
ARP35		ECC82	0.95	EF89		EY86/87		PL508		UF41	1.85
ATP4	0.90	ECC83		EF91		EY88		PL509	5.36	UF80	1.60
B12H		ECC84	0.80	EF92		EZBO		PL519	5.85	UF85	1.48
CY31	2.40	ECC85		EF95		EZ81		PL802	5.60	UL84	1.50
DAF70	1.75	ECC88	1.25	EF96		GM4	11.05	PY80		UM80*	2.30
DAF96		ECC189	1.20	EF183	0.75		6.30	PY81		UM84	1,30
DET 22		ECC804		EF184		GY501	1.50	PY81/800		UY82	1.10
DF92		ECF80	1.25	EF812		GZ32	2.80	PY82	0.75	UY85	0.85
DF96		ECF82		EFL200		GZ33		PY88	0.60	VR105/30	2.75
DH76		ECF802		EH90	0.85	GZ34		PY500A	2.10	VR150/30	2.75
DL92	1.70	ECF804	4.50	EL32		G237		QQV03/10	5.95	X66	4.96
DY86/87		ECH35		EL34	3.25	KT77**	16.10	QQV03/10*	7.50	Z749	0.75
DY802		ECH42		EL34°	9.50	MX120/01	29.50	QQV03/20A	27.50	Z759	17.90
E92CC		ECH81	1.25	EL82	0.70		9.90	QQV06/40A	28.50	Z800U	3.48
E180CC		ECH84		EL84		OB2	1.70	QQV06/40A	46.00	Z801U	3.79
E1148		ECL80		EL66	1.45	PCLB2	0.95	QV03/12	7.40	Z803Ú	21,18
EA 76		ECL82	0.95	EL.90	1.75	PCL84	0.85	QY4/900	101.60	Z900T	9.60
EB34	1.15	ECL85	0.95		6.50	PCL86	0.80	SP61	3.20	1A3	1.90
EB91		ECL86		EL95		PCL805/85		TT21	47.50	1L4	0.96
EBC33		ECLL800	17.25	EL504		PD500/510	5.60	TT22	45.00	1R5	1.20
EBC90		EF9	3.80	EL519	7,70	PFL200	1.10	UABC60	0.75	154	1.20
EBC91		EF22		EL821	7.50	PFL200*	2.80	UBFBO	0.95	155	0.86
EBF80	0.75	EF37A	2.45	EL822	11.50	PL36		UBF89	0.95		0.75
VALVES A	ND TRAI	I SROTEIS				ransvisions, etc					3114
POSTAGE	61_63 E1	100 62 65	CH 20 CS	C10 C1 40	P10 C15	P1 70: C16 (	20 02	0: Ouer 620.00	C2 CE		

COLOMOR (ELECTRONICS) LTD 170 Goldhawk Rd, London W12 8HJ Tel: 081-743 0899 Fax 081-749 3934. Open Monday to Friday 9 a.m. 5.30 p.m. ARC-44 Compact sirborne T/Rx for use in Helicopters covers freq range 24/51.9Mc/s in 280 100Kc steps, FM nom 0/9 8 writts into 50 often comprises TRx, Dynamotor, Control Freq Sel box, for use on 289 DC nom 5 emps, uses min & sub min valves, supplied with circs £38 also evaluable with 8ff fibre glass whip with base & matching unit £53. ARCRAFT RADNOS STC type STR3.7 VHF TRx covers 116/135-95Mc/s in 50Kc steps for use on 240 DC compact unit size 6x4 x10" checked for Rx with connec details. £65.MARCONI S46 GENS type TF 2016A 10Kc to 120Mc/s AMFM small compact unit of thocked with book. £185 TF144M folder bench unit 10Kc to 70Mc/AM checked with book. £195. TF995/A2 1.5 to 220Mc/s AM/FM L115 & 995/82 200Kc to 220Mc/s £135. T00. MT customised tool kit for DOM. £65. TF995N2 1.5 to 220Mcts AMFM £115 & 99582 200Mc to 220Mcts £135. T00. MT customised tool kin for servicing CreadTP/initiats in polished wood case with handle contains special tools, tan forks, oils, greases etc about 90% complete size 15×10×5° £19.50. ROLLER CDASTERS nom 218Mcts 20 Uh. 36 Trs on 2° dia ceramic former silver pleted carbon brush size 63×3×3° new board £23. FREC CONV Fleat RA.70 sold for parts etc contains HTAT P.U. 240v et 40 Ma≥2×6.50 v.crystal ovents valves set in case size 19×12×3° with circ. £23. GEIGER COUNTERS as follows Cont Meter No. 1 two part unit with meter indication 0.1 to 10 MB/Rongt with circ. £3. GEIGER COUNTERS as follows Cont Meter No. 1 two part unit with meter indication 0.1 to 300 U/Rongt very sensitive unit with circ. & PU details tested £28 both units supplied with circ for Transis P.U. mod. VALVES new boxed types CV4009. BCBASW 8 CV4009 €CCB3 both 4 for £8 MONITOR RF part of Army D.11 Tx tunes 22/200kck in 5 bands as £3°. CRT provides checks on SSB drivers & Amp as int AF 0sc negs act peur with circ etc £34.50 Trans for meins mod £7.50. MARCONI TPO418 VTM general purpose unit for 240v ex ACRC valts 300 MB/V on 1 kV DC FSD Ohms to 500 Megs RF proble to 500 Megs Residence of the State of t Above prices include Carr/VAT. Goods ex equipment unless stated new.

SAE with anguiry or 2×22p stamps for List 45/4

#### A.H. SUPPLIES

Unit 12, Bankside Works, Darnall Rd, SHEFFIELD S9 5HA. Phone. 444278 (0742)

			HE VHF/UHF ANTENIA	
5000Hz		144/435MHz	POWER SPLITTERS	
5 element	£50.71(a)	9 & 19 element Oscar	2 way 144MHz	£48.36(b
144MB/z			4 way 144MHz	
144mm2		1250MHz	2 way 435MHz	£45.69(c
4 element	129.39(8)	23 element	4 way 435MHz	£55.76(c
4 element crossed	£37.26(a)	4 × 23ele - stacking frame - power	Z way 1250MHz	£38.35(c
9 element fixed	£33.12(a)	splitter	4 way 1250MHz	
9 element portable	£35.19(a)		2 way 1296MHz	
9 element crossed	£62.10(a)	1295NMz	4 way 1296MHz	143.36(6
13 element	£49.06(a)	23 element	2 way 2300MHz	
17 element	£86.24(a)	4 x 23 ete - stacking frame - power	4 way 2300MHz	£43.30(E
		solitter £175.00(a)	AMDOEW HELIAY	
435MHz				CS 10/m
9 element	£30.43(a)	4 × 55 ete - stacking frame - power	'N' Connectors	£20.00(c
19 element	£36.64(a)	4 × 55 ete - stacking frame - power splitter	TT COMPONIES.	
			TELESCOPIC MASTS	<ul> <li>STACKING</li> </ul>
21 element 432MHz	£47.61(a)	2300MHz	FRAMES - COAXIAL CA	BLE - ROTA
21 element ATV	£47.61(a)	25 element	TORS ETC.	
All ranges unclude VAT	Please add a	carnage (a) £5.50 (b) £2.20 (c) £1.20. U	IK MAINLAND ONLY	ACCESS or
		der for immediate dispatch. Callers welc		
				ppontanent
only, please, Send 50	no norourcas	alogue which contains the full specifical	tions.	

Tel: (0235) 523080 (24hrs)

#### J. BIRKETT RADIO COMPONENT SUPPLIERS



25 The Strai Lincoln, Tel. 520787 (LB2 1JF)

R.F. TRANSISTORS GAAS FETS. Black Spot: 18GHz @ £1.85, Red
Spot: 24GHz @ £2.50, Out of Spec. Devices 18GHz @ 3 For £1.99,
Power FETS MRF 136 × 2 To 400MHz 28 Volt 15 Watt with Data
and Circuits @ £9.95 each, £18.00 Matched Pair, BLF244 2 To
400MHz 15 Watt 28 Volt With Data and Circuits @ £9.95, VM1L80
1 To 175MHz 80 Watt with Data @ £13.95, BF7-35 (MRF 134) 5 Watt 2 To 400MHz @ £7.95, Bi Poler BLY 97 @
£25.95, BLY91A @ £7.95, RF Power Modules BGY32 66 To 88MHz 12 Volt 18 Watt @ £18.95, Mitsubishi M57710A
Centre Freq. 156MHz 25 Watt 12 Volt With Data @ £17.95.

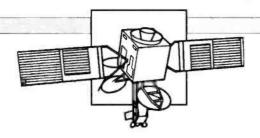
STORNO BOOT MOUNTING SYNTHESISED FM TRANSCEIVER with Control Box and Loudspeaker, Less Mike. Mid

Band @ £10.95 (P.&P. £4).
STORNO BOOT MOUNTING FM TRANSCEIVER With Control Box and Loudspeaker. Mid-Band 2 Channel £9.00 (P.&P

800T MOUNTING REDIFON FM 2 CHANNEL TRANSCEIVER Mid Band With Control Box and Loudspeaker @ 17.95 UF.OFF. 144. Various Pye am base transmitter receivers mio bano available for Callers. X bano gunn olooes @ 11.65, x bano diodes like 1n23 @ 45p, SIM 2 @ 45p, 1501e @ 11.60, 24GHz gunn

0100ES @ £2.30. AIR SPACED VARIABLE CAPACITORS 200 + 350pf @ £2.50, 125 + 125pf @ £1.95, 250 + 250 + 20+ 20 + 20pf @ f2.50, C804 Types 25pf @ f2.50, 50pf @ f2.50, 150pf @ f2.95.

ACCESS and BARCLAY CARDS ACCEPTED. P&P 80p under £5. Over Free, Unless Otherwise Stated C.M. HOWES AND WOOD & DOUGLAS KITS Available By Post and For Callers.



minutes sub-horizon.

John Branegan GM4IHJ, heard a remarkable event at 1234UTC on November 12, when getting ready for a pass of UoSAT-3. He received a block of good packets from its 9600 bauds transmission when the satellite was not due to come over his horizon until six minutes later!

Even the e.m.e. enthusiasts discovered an unusual phenomena. This occurred when they were 'moon pointing'. Although they didn't hear any echoes in this position, when they increased the elevation by up to ten degrees, good echoes came back.

If anybody still believes that signals at v.h.f. and u.h.f. are not propagationally effected by high m.u.f.s resulting from elevated solar activity, then I think that their text books need re-writing!

#### **CATastrophe!**

John G6SVJ, built the antenna controller recently featured in Oscar News No. 71, and after a struggle got the program to work with his Kempro-400 rotator. He found that when the tracking antennas should have gone up in elevation, they duly went up, and when they should have gone down, they did so. However,

when the satellite went from east to west, the antenna turned from west to east, and vice versa. The answer to the problem lay 'Down Under' in Australia! The program was written by the VK lads, from where the great circle is south pole based!

Now, the antenna problem is nothing (?) to do with the photograph depicted in Fig. 4 this month. The photograph features 'Oscar' (honestly!), John's cat, seen obviously assisting in the orientation of the satellite antennas.

Whilst the 'homing' instinct of the feline species, plus their skill in tracking flying objects is well renowned, John insists that 'Oscar' is merely usefully employed in keeping the birds off his antenna. I would have thought that the 'moggie' would have detuned the antenna more than birds, as the 'catpacity' must be greater. Personally, I think 'Oscar' acts as a 'Catronics' interphase for auto-antenna tracking!

More news next month. Keep things 'purring' (sorry - I meant 'ticking') over till then, and don't forget to write or call me at: 17 Heath Crescent, Hellesdon, Norwich, Norfolk NR6 6DX.

To save valuable space in 'Satellite Scene' and to make room for more 'extra-terrestrial' amateur radio activity in his monthly column, Pat Gowen will in future supply listings and telemetry decoding information separately. Anyone requiring the data, in photocopy form, can obtain it free in exchange for an A4 s.a.e.

## WHAT ON EARTH IS THIS?



Although aeronautical mobile amateur radio is frowned upon in the United Kingdom - do you think that this pilot is bending the rules slightly? Is this aircraft (seen at an air-show open to the public in 1990) fitted with a new h.f. log-periodic? Or does he like catching butterflies? We know what it is - but do you?

There's a prize voucher waiting for the reader who comes up with the purpose of the aircraft equipment - and there will be another voucher for the reader who suggests the most unusual possible (printable!) use for the device. The only clue that we offer is that the equipment is of interest to some radio amateurs!

Answers, including the corner flash, please to Practical Wireless (Puzzle Picture), Enefco House, The Quay, Poole, Dorset BH15 1PP by 15 February 1991.

If you have a photograph showing unusual amateur radio equipment, antennas, vintage or just plain 'odd' equipment that you would like to challenge readers' knowledge with - send it to us, and we'll get 'em guessing!

WHAT ON EARTH COMPETITION FEB '91

## PACKET PANORAMA

This month Roger Cook G3LDI, describes a proposed re-organisation of the h.f. packet networking to improve forwarding of mail.

#### Network-HF Re-Organisation

The following text is an introduction, as suggested, for a series of papers by Dr. Tom Clark, W3IWI. He has some thought-provoking ideas for the h.f. network and they will be presented in 'Packet Panorama' over the next couple of months. All the major software writers have been informed, including our own, so perhaps they will be off to their towers to lock themselves away for a re-write!

#### **Message Follows**

From: W3IWI, August 19, 1990 "The four messages that follow are the text of the papers I have submitted for this year's networking conference. I thought I would share them with you in advance so that you can 'load your muskets'. I apologise that it is not possible to send the formatted version by EMail, since the Greek letters, equations, and the one illustration don't reproduce well in flat-ASCII text. Especially as you look at my second h.f. paper, you will see that I am proposing radical surgery on the way we move mail. It seems to me that our present scheme of having stations involved in mail forwarding, operating as if they were local users (albeit with some special privileges) is the WRONG way to do business.

"NK6K and G0/K8KA (in the context of PACSAT operations) have proposed some similar ideas. If you haven't seen the text of their rather detailed proposals, I'll be happy to ship them to you. Lest these ideas seem too far out in left field, let me cite a few places where basic ideas have already been tried:

"The UoSAT spacecraft data transfers (as cited in paper 2) have used the basic idea for several years.

"Several years ago, WA7MXZ and myself instituted the scheme using DECNET and later Internet to provide mail service for the isolated hinterlands of Utah.

"Later SM0RGV and 4X6OJ also worked with me using Internet/BITNET as a 'by-pass' to move mail to/from Europe and Africa. RGV found it necessary to

discontinue his operation. Earlier this year when the main US h.f. gateway to Europe went QRT, the Israeli end was transferred to 4X1RU and now over 90% of the Europe/North American packet mail is handled by 4X1RU/W31WI using 'bulk mailing'. - N2GTE has written a 'daemon' which handles bulk mail shipment to/from MBL BBSes with data compression and binary file transfers.

"All these were made possible by having transparent mail import/ export functions in normal BBS code. Most of the above applications used WA7MBL's BBS code because the transparent import/export functions are implemented very clean and neat - thanks to Jeff for providing the necessary 'hooks'! I had a recent note from WA7MBL in response to my query on his future plans; specifically I asked him if MBL 5.14c was the end-of-the-line.

"Jeff sent the following reply (Fig. 1)before he saw the papers I had prepared".

#### **Widely Scattered**

"It's discussion that I am trying to get started. Since the developers are scattered all over the world, it will be very difficult to get everyone together for a face-to-face meeting. Therefore if there is interest in exploring new schemes, let me suggest that I could easily provide a conduit for you. My Internet host, 'tomcat.gsfc.nasa.gov' is on-line 24 hours a day connected to both internet and with a 2400 BPS SLIP port. I could provide a mail 'exploder' so that a message, addressed to an address something like

'BBSDEV@tomcat.gsfc.nasa.gov' would be forwarded to all who are reachable by internet (that includes BITNET, UUCP, GTE TeleMail, SPAN, HEPNET etc.) could have the message delivered to them. I could set up accounts on 'tomcat' so the others could call in through 'tomcat's' SLIP port and send/get mail (this uses the 'mbox' mini-BBS that SM0RGV added to the KA9Q NOS code). NOTE: I haven't set up BBSDEV yet and won't until I hear that there is some interest

"So - is there any interest in

such ideas? Is it time to consider perestroika in the amateur messaging world?"

#### **Data Protocol Issues**

"1. Introduction: We have discussed (elsewhere) some of the link-level issues in terms of the effects imposed by the ionosphere on h.f. signals and possible Digital Signal Processing (DSP) approaches to those issues. In part 2 we assume that bits can be reliably delivered at reasonable speed and turn to questions like:

"How can more information be crammed into each bit sent?

"How can the overhead associated with each transmission be minimised?

"How can the number of transmissions (and hence the number of times the overhead must be paid) be minimised?

"2. Connected mode: AX.25 is the WRONG solution to the h.f. problem. Having watched literally thousands of attempts to move packet mail, I have become convinced that connected-mode AX.25 is a bad choice for use on h.f. Most of the h.f. nets operated under the ARRL 'SKIPNET' STA (which permits unattended operation) operate 'closed' with each station allowing connections only from other net members".

#### **Net Problems**

"Despite the 'closed' nets and well-equipped stations, about half the attempts to forward mail result in time outs due to poor propagation and QRM. One of the most serious sources of QRM is from other net members. An h.f. net like that on 14109kHz appears to have its channel capacity reduced to the 'ALOHA limit' of about 18%, shared among all the net members. Messages longer than about 2kB in size carried on the busier h.f. nets have a significant probability that they will result in a time-out and hence must be re-sent. The number of times they will need to be re-tried is proportional to the message size. The time required for each attempt is also proportional to the message size. Therefore when a message exceeds a critical size, the channel time required to send that message

will increase as the SQUARE of the message size.

"Because of the difficulties associated with the ionosphere plus ORM and ORN and the current modem technology used on h.f., a typical h.f. 2-3 link has a bit error rate (BER) in the range of 10:1 to 1:10. Thus any packet frame longer than around 500-1000 bits will probably not work; this has led to stations using PACLEN parameters in the range 40 to 80. Thus AX.25's overhead is about one-third of all bits sent. In AX.25, if 4 frames are transmitted and the receiving station gets good copy on frames number 1, 3 and 4, then the inability of the protocol to re-assemble frames requires frames 2, 3 and 4 to be resent. Because of this deficiency in the protocol, the typical h.f. SKIPNET station operates with MAXframe set to 1 or 2".

#### **AX.25 Improvements**

"Eric Gustavson N7CL has developed an improved 'PRIACK' modification to AX.25 which is now available for TNC-2 (and clones) and AEA TNCs. PRIACK gives channel priority to <acks> and uses p-persistent CSMA algorithms for sending I-frames. Despite PRIACK being available for nearly 2 years, it has not found wide acceptance. Many h.f. operators say 'it slows down MY transmissions too much'. Even if it were accepted, PRIACK is only a 'get-you-by' applied to an inappropriate protocol.

"Another inefficiency (not intrinsic to AX.25) comes from the fact that all messages sent on h.f. are plain ASCII text and yet a full 8-bits are used to send the data. Only about 6.5 bits are needed for each character, corresponding to some 20% loss of channel utilisation. Even better would be to use data compression techniques (like '.ZIP' or '.ARC') with full binary data transmission, which would give a better than 50% improvement. Add to all these factors the wasted key-up time for amplifiers (if used) on each point of the path required for each frame sent, and the time for the other station to send an <ack> and it becomes apparent why total channel throughput is only a few tens of bits/second".

## PACKET PANORAMA

#### Summary

"These factors may be summarised as:

- "1. There is a need for new improved modem technology as outlined previously.
- "2. Radical protocol surgery is needed to solve the problems of time-outs, multiple re-transmission of messages and channel sharing.
- "3. An Alternative 'Connectionless Protocol': This proposal will make use of AX.25 <UI> datagrams as an alternative to the present connected mode protocols. Suppose that the W3IWI BBS has 23 messages to be sent to the European mail gateway at 4X1RU. W3IWI would collect all the messages into a single export file which might be 9132 bytes long. For efficiency W3IWI compresses the first file with PKZIP§ into a new file 3932 bytes long. W3IWI then transmits a <UI> frame that says (in appropriate computerese):

"Hello 4X1RU. W3IWI
Calling. I have a '.ZIPed' mail file
for you which is, my number
RU11367. It is 3932 bytes long
will be sent in blocks of 64 bytes/
block. Let me know when you are
ready".

#### Framed

"If 4X1RU doesn't hear W3IWI, the <UI> frame is re-sent a few minutes later. When 4X1RU finally hears W3IWI, he responds with a response <UI> frame, acknowledging the request. 4X1RU knows that the data portion of the blocks it receives will be the 64 data bytes plus a two byte frame number. Since (3932 = 61\*64 +28), 4X1RU knows to expect a total of 62 blocks and that the last block will have only 28 data bytes in it and allocates space to hold the message. He prepares a response message with enough bits to handle the incoming blocks in this case 8 bytes = 64 bits > 62looking like:

with 62 zeros and includes this in his response <UI> frame, W3IWI then sends a suitable number of the 64-byte data blocks

#### Fig. 1.

```
> My current feeling is that 5.14 should be the end of the line for the
> 'current' way of doing things, but I am certainly not opposed to being
> part of future development. I just feel like too many kludges and
> 'band-aids' have been applied to the present way of doing things and
> feel like the only hope is a MAJOR re-write which may not be downward
 compatible with the current system (other than that it could look the
> same to the BBS users or at least have an option to do so if necessary.)
> No matter what happens, at least I feel good about having contributed a
> few things (or having forced a few things on the world?), but I'm not
 at all thrilled to see how 'H' routing, 'MIDs', and some of the current
> improvements have been added. And it isn't a case of my suffering from
> NIH (Not invented here) syndrome, but I just think things could have
> been done so much cleaner with a little co-operation.
> I think it is still crazy that BBSs pretend to be users when forwarding
> to each other. They should just kick into a binary command mode and
> get the job done with file compression and the exchange of necessary
> information which would take care of the problems that MID/BIDs were
 designed to solve. Instead of 'bulletins' we need a newsgroup or
> conference type of system. Bulletins and Mail should be totally separate
> beasts. Addresses need to be extended to more than 6 characters, and
> it should be possible to mail to something like tomclark@w3iwi.
> Also, users with computers should have some intelligent terminal programs
> which could take over a lot of the functions currently performed by the
> BBS, so the BBS could ship things like the 'L' list as a quick binary
> burp and the terminal program would format and display it, etc. It
> should also look for unproto packets from the BBS and assemble lists
> of new bulletins (or grab the actually bulletins sent unproto at nights),
> etc, etc.
> I see a lot of room for major improvements, but just don't see it happening
 without major changes, and after being involved in the stupid header wars,
> MID wars, etc., I don't want to be the one to try to force a new system on
> the world, and am not sure it will be possible to reach an agreement on
> what needs to be done, so my current plans are just to sit back and watch
> for now.
> However, I would enjoy being part of some true advancements, but feel like
> it is time to move away from the present implementation. Hank deserves a
> lot of credit for putting together a great foundation that has come a long
> way, but I think it is time to take what we have learned and start again
> rather than to keep adding features to the existing stuff.
> I don't feel like I would be making a major contribution by simply trying
> to add all of the RLI, RE, MSYS, WHATEVER, bells and whistles to the MBL
 code. It seems that those systems are all fairly decent now, and current
> MBL users should have a number of choices, so I don't feel like I am
> abandoning anyone by not producing any enhancements to 5.14.
> If you have any suggestions, or think that the other coders would agree on
> some major and useful changes, I'm certainly open for discussion.
> 73, Jeff
```

in one transmission, with each block corresponding to a separate <UI> frame with length 66 (including the two-byte frame number).

"The number of <UI> frames sent in one transmission can be tailored to suit conditions, but lets assume 24 is chosen. Of the first 24 frames, suppose that 4X1RU copied frames 0, 3-10, 14-17, 19, and 22 and would send a response <UI> frame with the 8-

## PACKET PANORAMA

byte field now reading: 10011111 11100011 11010001 00000000 000000000 000000000 00000000 00000011

The next transmission would resend the missing frames and append some new ones. After a few such attempts the acknowledge frame might look like:

11011111 111111111 11111111 11111101 11111111 11101111 11111101 11111111

with only frames numbered 2, 30, 43 and 54 missing, W3IWI would concentrate all efforts at filling in the missing pieces until an 'all ones' response was received from 4X1RU, 4X1RU would then 'PKUNZIP'§ the collected file and re-post the messages to their respective destinations. This process might take a few minutes or it might take hours, but the messages would

get through and there would be no such thing as a time-out".

#### **More Next** Issue

This discussion document from Tom will be continued in the next issue. If you have ever listened on 14109kHz, you will know what problems exist, I counted 17 different BBS stations on that one channel, so getting mail from one side of the Atlantic to the other is a very real problem, without the other associated troubles of variable propagation, QRM etc. However, I have now settled on 14097.4kHz with WA3TAI, so the forwarding is a little easier. By choosing this frequency though, correct according to the 'suggested frequencies' for packet operation, the wrath of the RTTY operators is incurred.

#### **Local News**

On November 4th a meeting was held at Bury St. Edmunds to try and sort out the forwarding problems in East Anglia. It was quite a productive meeting, with 21 local sysops attending. Restricted times of forwarding were agreed, with new routes instigated. The old Eastnet was re-named EADG, the East Anglian Data Group; this will embrace most of Fast Anglia and strenuous efforts are being made at putting the 1300MHz links into place. Already there are three links 'up and running' so by February 1st, the whole area will be forwarding on 1300MHz. It was also decided to have a contact for each county and they are as follows:

Dave G8KBB @ GB7MXM PRO for Suffolk, Home Tel: (0473) 682266

Roger G3LDI@ GB7LDI PRO for Norfolk. Home Tel: (0508)

Malcolm G3XVV @ GB7ESX PRO for Essex. Home Tel: (0376) 514377

Nick G6NHK @ GB7DDX PRO for Cambs. Home Tel: (0799) 21093

News, views and comments to G3LDI QTHR, @GB7LDI, Tel: (0508) 70278.

73 and Happy Packeting de Roger G3LDI @ GB7LDI.

§ PKZIP/PKUNZIP a 'Trybefore-buy' software utility to compress and uncompress files.

#### PW BINDERS Only £4.50 each

(plus £1 p&p for one binder, £2 p&p for two or more, UK or overseas)



Are you tired of sifting through cardboard boxes and carrier bags to find that useful item in PW? Our smart binders, covered in blue plastics, are a must for your library, keeping your radio magazines in good condition and easily accessible.

#### Plus!

Tidy up those other mags too. Plain binders to take any A4 size magazines at the same price- no names, no pack drill !!!

#### HOW TO ORDER

Send a postal order, cheque or international money order with your order stating number and type required to PW Publishing Limited, FREEPOST, Enefco House, The Quay, Poole, Dorset BH15 1PP.

Payment by Access, Mastercard, Eurocard or Visa also accepted on telephone orders to Poole (0202) 665524. Normally despatched by return of post but please allow 28 days for delivery.

Prices include VAT where appropriate.

### SUBSCRIPTIONS TO PRACTICAL WIRELESS

Please indicate the type of subscription required:

PRACTICAL WIRELESS IYEAR

□ £19.00(UK)

□ £21.00 (Europe) ☐ £22.00(Rest of World)

SHORT WAVE MAGAZINE 1 YEAR

Q £19.00 (UK)

□ £21.00 (Europe)

☐ £22,00 (Rest of World)

SPECIAL JOINT SUBSCRIPTION 1 YEAR ONLY

☐ £32.00 (UK) ☐ £35.00 (Europe)

☐ £37.00 (Rest of World)

Prices current at October 1990

Subscription to commence with Issue dated...

To: PW Publishing Ltd., FREEPOST, Subscriptions Dept., Enerco House, The Quay, Poole, Dorset BH15 1PP

Address,.....

☐ 1 enclose cheque/PO (Payable to PW Publishing Ltd) \$.....

D. Charge to my Access/Visa Card the amount of £.....

Card No.

Valid from ...... to ........................

Credit Card Orders can be taken on (0202) 665524.

If you do not want to deface your PW, a photocopy of this coupon will be acceptable.

# Radio Diary

January 27: The CLARC & ULARS are holding their rally at Lancaster University. Mike Sherlock G4ZYN. Tel: (0257) 452287.

February 3: The South Essex Amateur Radio Society will be holding their 6th mobile Rally at Paddocks, Long Road, Canvey Island. This will be an all-day event featuring trade stands, Bring & Buy, RSGB Bookstall, Boot Sale, home-made refreshments. Doors open at 10am. There will be extensive free car parking and easy access to Paddocks. Dave Speechley G4UVJ. Tel: (0268) 697978.

February 23: The Rainham Radio Rally will be held at the Parkwood Community Centre, Parkwood Green, off Deanwood Drive, Gillingham, Kent. The entrance fee is £1 and the doors open at 10am. Mr R. Mullett on (0634) 362154.

\*February 24: The East Coast Amateur Radio and Computer Rally will be held at the Clacton Leisure Centre, Vista Road, Clacton-On-Sea. Doors open 10.30am. Major suppliers of Radio & Computer Equipment, large Bring & Buy stand plus Auction, Test Bench Facility and ample car parking. Only five minutes walk from Railway Station. Bring the whole family! There are sports facilities, swimming, a childrens' adventure playground as well as bar and cafe. Easy access for disabled. Talk-in on 2m. ClackPak, 18 Litchfield Close, Clacton-On-Sea, Essex CO15 3SZ.

February 24: The Bideford Bay ARC are holding their 4th Taw and Torridge Rally at Bideford, Devon in the BAAC Halls starting at 10.30am. Talk-in will be on S22. John Denford GOGFK. Tel: (0237) 476402.

\*March 9/10: The London Amateur Radio Show will be held in the Picketts Lock Centre, Picketts Lock Lane, Edmonton, London N9 0AS

\*March 17: The Norbreck Radio, Electronics & Computing Exhibition will be held at the Norbreck Castle Hotel Exhibition Centre, Queens Promenade, North Shore, Blackpool. Admission is £1, OAPs 50p and under 14s free, Free raffle ticket and exhibition plan. Peter Denton G6CGF, Tel: 051-630 5790.

March 17: The Wythall Radio Club will be holding their 6th annual Radio Rally at Wythall Park, Silver Street, Wythall, Worcs., which is on the A435 near Junction 3 on the M42 south-west of Birmingham. Doors open 11am. There will be three halls plus a marquee, trade stands, flea market, Bring & Buy, a bar and snacks will be available, talk-in on S22 and admission is 50p. Chris Pettitt G0EYO. Tel: 021-430 7267.

\* Practical Wireless & Short Wave Magazine in attendance

Reg Ward & Co. Ltd. 1 Western Parade, West Street, Axminster, Devon, EX13 5NY.
Telephone: Axminster (0297) 34918

Г	=1108	, waru a	CU.	Luu		1 elepnon	e: Axmınster	(0297) 34918	
ļ		Yaesu			<b>ICOM</b>			KENWOO	)
ш	FT1000	HF Transceiver	2985.00 (10.00)	IC766	HF Transceiver	2499.00 (10.	00) TS950S	NEW HF Transceiver	3199.00 (10.00)
ш	FY767	HF Transceiver	1899.00 (10.00)	IC751A	HF Transceiver	1500.00 (10.1 979.00 (10.1	00) T\$140 00) T\$6808	HF 9 Bend Gen. Cov. TX/RX HF/8m TX Gen. Cov. RX	862.00 (9.00) 996.00 (9.00)
ш	PEX 767(2)	2m Module (767)	179.00 (3.00) 228.00 (3.00)	IC736 IC726	New HF Transceiver HF/6m bees stn.	989.00 (10.		9 Bend TX General Cov RX	1138.01 (9,00)
ш	FEX767(70) FEX767(6)	70cm Module (767) 6m Module (767)	179.00 (3.00)	IC725	HF Base Transceiver	789.00 (10.	00) AT440	Auto/ATU	144.82 (4.00)
ш	9P767	Speaker	69.95 (3.00)	AT100	100W ATU (751/745)	368.00 (5.	00) PS50	H/Duty PSU	222.49 (4.00)
ш	FT747GX	Budget HF Transceiver	859.00 (10.00)	AT150	150W ATA (735)	316.00 (5.		All Band ATU/Power Meter	208.67 (3.00)
ш	FT787GX	Mkill HF Transceiver	989.00 (10.00)	PS56	Ext PSU (735)	186.00 (5.	00) PS430	Matching Power Supply	173.78 (4.00)
ш	FF700	20A P.S.U.	218.00 (4.00)	IC505	50MHz multi-mode portable	<b>529.00</b> (5.		Matching Speaker	40.01 (4.00)
ш	FC700	Manual ATU	148.00 (3.00)	IC229E NEW		326.00 (6.		10/160 2kW Linear	1496.00 (10.00)
ш	PP767HD	Heavy Duty 2m P.S.U.	288.75 (4.00)	IC2SE	2m New Mini Handheld	276.00 (5.		2m H/Held	238.00 (5.00)
ш	FAS14R	Remote Aeriel Switch	80.00 (3.00)	IC278E	New 2m 25W Bees Stn IC75E	1088.00 (9. 310.00 (5.		70cm H/Held 2m/70cm H/Held	259.00 (5.00) 388.00 (5.00)
	FT736 FT4700	2/70cm 46/36W Base Stn. SPECIAL PRICE 2m/70cm Duel Bend FM Mobile S. PRICE		IC4SE IC24ET	70cm H/Held 2m/70cm Duel Bend H/Held	388.00 (5.		2m H/H	215.28 (5.00)
11	FT290MkH	Mkil Super 290 2m Multimode 2.6W	429.00 (5.00)	IC490	70cm 10W M/Mode	817.00 (5.		2m H/H Keyboard	252.13 (5.00)
	FT690MkH	Mkii 6m M/Mode 2.5W	429.00 (5.00)	IC2400	2m/70cm FM Duel Band Mobile	635.00 (5.		2m 25W M/M Mobile	800.00 (6.00)
	FT2311R	23cm FM Transceiver	478.00 (5.00)	ICR71	Gen Cov RX	859.00 (9.		VHF/UHF Transcaiver	1488.00 (9.00)
	FT211RH	2m 46W FM Mobile	309.00 (6.00)	IC7000	VHF/UHF Scanner	989.00 (9.	00) R2000	Gen Coverage HF/RX	800.00 (0.00)
ш	FT212RH	New 2m 46W FM Mobile	348.00 (5.00)	AH7000	25-1300MHz Discons	B2.00 (4.	20) VC10	118-174MHz Converter (R2000)	161.84 (3.00)
и.	YHA15	2m Helical	6.50 (2.50)	SP3	Ext Speaker	61.00 (4.)	00) R5000	General Coverage HF/RX	976.00 (9.00)
	YHA44D	70cm   wave	12.50 (2.50)	CK70	DC Cable (R70/R71)	7.00 (2.		118-174MHz Converter (R5000) 2m/70cm FM Mobile	167.21 (3.00)
	NMAB16	Mobile Brecket	14.58 (2.50)	EX257	FM Board (R70/R71)	41.00 (2. 43.00 (3.		2m/70cm FM Mobile	469.00 (5.00) 665.00 (5.00)
и.	FT411 FT811	2m H/H Keyboard 70cm H/H Keyboard	228.00 (3.00) 239.00 (3.00)	GC5 AC2	World Clock Waterproof Bag all Icom H/H	14.38 (2.		2m FM Mobile 50/10/5W	289.00 (5.00)
	FT470	2m/70cm Duel Bend H/H (Body only)	349.00 (3.00)	BC36	Desk Charger	70.18 (3.		70cm FM Mobile 35/10/5W	318.00 (5.00)
	FT23R	2m Mini H/H	209.00 (3.00)	8P3	Bettery Pack 8.4V (2/4E/02/04E)	29.90 (2.		Speaker/Mic TH21/4/2500	28.31 (3.00)
и	FT73R	70cm Mini H/H	229.00 (3.00)	BP4	Empty Bettery Case (2/4E/02/04E)	0.20 (2.		4P Deak Mic	46.08 (4.00)
•	FN89	Niced Bettery Pack (23/73)	34.60 (2.50)	8P5	Bettery Pack 10.8V	60.96 (3.		8P Deek Mic	88.22 (4.00)
	FNB10	Niced Bettery Pack (23/73)	34.60 (2.50)	CP1	12V Charge Lead BP3/7/8	6.90 (2.		Electric Deak Mic	63.86 (3.00)
	FN811	Niced Bettery Pack (23/73)	87.86 (2.50)	DC1	DC/DC converter operate from 12V	18.40 (2.	50) MC85	Deek Mic Audio Level Comp	99.00 (4.00)
и.	NC18C	Charger (23/73)	17.71 (2.50)	HM46	NEW Mini speaker mic	24.15 (2.		8P Firt Mic 4P Firt Mic	22.22 (3.00) 21.72 (3.00)
11	SMC28 NC28	Charger (23/73) 13A Plug	17.71 (2.50) 17.71 (2.50)	HS81	Speaker/Mic Headest Inc PTT/Vox unit	21.86 (3. 41.26 (2.		Mobile Mc (Sp. o. Sp)	52.07 (3.00)
ш	NC29	Charger (23/73) Base Charger (23/73)	69.00 (3.00)	LC41	IC32 + BP3	8.20 (2.		HF Low Pass Filter	32.26 (3.00)
ш	PAS	Car Adapt Charger (23/73)	24.18 (2.50)	LC42	IC32 + BP6	9.20 (2.	501 HS6	Lightweight H/phones	24.36 (3.00)
и	MH12AZB	Speaker Mic	31.06 (2.50)	SMS	1.3kp/800p 8P Been Mic	82.00 (3.	00) H85	Deluxe H/phones	37.84 (3.00)
11	MH18A28	Speaker Mic Ministure (23/73/727)	31.06 (2.60)	R1	150kHz-1300MHz RX	399.00 (5.	00) fizi	500Hz-950MHz AM/FM Scanner	466.00 (6.00)
ш	FRG9800M	80-950MHz Scenning RX	609.00 (8.00)	<b>R72 NEW</b>	HF RX	845.00 (10.	00)		
н	PA4C	Power Supply for 9600	29.00 (2.60)	R100	5000KHz-1800MHz	489.00 (5.	00)		
п	NCBC	Charger	11.60 (2.50)					SWR/PWR Met	are
ш	PA3 YM24A	Cer Adeptor/Charger	21.65 (2.60) 31.05 (2.60)	-	— C W Keyers			DVINII VIN IVIE	E/3 —
ш	FRGBBOO	Speaker Mike	849.00 (9.00)		0 11 110,015		HANSEN		
ш	FRVB800	Converter 118-175 for above	100.00 (3.00)	HI-MOUND			JD110	1.5-150MHz	16.50 (3.00)
	FRT7700	RX ATU	89.00 (3.00)	HK702 Straig	ht key (edjustable tension)	42.78 (3. 49.00 (3.		3.5-150MHz	26.85 (4.00)
	MH198	Hand 800 8pin mic	21.00 (3.00)	HK703 Straig	ht key (adjustable tension) ht key (adjustable tension)	26.35 (3.		1.8-60MHz	93.15 (3.00)
	MD188	Desk 500 Spin mic	79.00 (3.00)	MK 705 Straig	ht key (adjustable tension)	26.25 (3.		140-525MHz ) 140-150/430-450	81.65 (3.00) 36.00 (4.00)
ш	MF1A3B	Boom mobile mic	26.00 (3.00)		ht key (adjustable tension)	28.96 (3.		1.8-200MHz	36.00 (4.00) 78.00 (4.00)
ш	YH77	Lightweight phones	19.99 (3.00)	HK707 Straig	ht key (adjustable tension)	25.49 (3.	00) Cornet CD180		89.00 (4.00)
ш	YH65 YH1	Pedded phones L/weight Mobile H/set-Boom mig	18.99 (3.00) 28.76 (3.00)	HK802 Straig	ht key (Deluxe-Bress)	89.95 (3.	80) Comes CD270	D140-525MHz	78.00 (4.00)
ш	882	PTT Switch Box 290/790	22.00 (3.00)	HK803 Straig	ht key (Brees)	89.95 (3.	50)		10.00
ш	\$810	PTT Switch Box 270/2700	22.00 (2:50)	MK703 Sque		37.00 {3. 24.99 {3.			
	FL2025	25W Linear	115.00 (3.00)	MK704 Squar		32.76 (3.		<ul> <li>Miscellaneous</li> </ul>	
	FL6020	6m 10W Linear	109.00 (3.00)	MK706 Squer MK708 Squer	RZO KOY	35.00 (3.		— Miscenaneous	
						30.00 (3,	SMCS 2U	2 Way SQ239 Switch	18,96 (3,00)
ш				STARMAST			SMCS 2N	2 way 'n' Skta Switch	23.50 (3.00)
и		— Antennas —		Dewebury	Electronic Keyer Unit (No Peddie)	B4.70 14.	(00) Kenpro KP21N	2 way Switch 'n' Socket Deluxe	27.00 13.00
п				Dewabury	Electronic Memory Keyer (No Peddle)	96.00 (4.		30W Dummy Load	11.28 (3.00)
ш	DSC770	70-700MHz RX Discone	24.86 (4.00)		D - 4 - 4 -		T100	100W Dummy load	49.00 (3.00)
ш	D130	28-1300MHz Discone	78.00 (4.00)		Rotators -		T200	200W Dummy load	66.00 (3.00)
п	Jeybeam	TB3 MkRI 3e HF Tribender	348.45 (8.00)	AR200XL		49.50 14.	WAI 001 PK232	Wavemeter 120-450MHz Psckst/RTTY Terminal	24.86 (2.50) 299.96 (3.00)
П	Creative Creative	CD318 JR 4e HF Tribander CD318 4e HF Tribander	299.00 (8.00) 349.00 (8.00)	G250	Light Duty Light Duty	78.00 (4.		Packet/RTTY Terminal Morse Tutor	299.95 (3.00) 83.40 (3.00)
П	CA2X4KC	2/70cm Mobile	39.95 (3.00)	G400	Medium Duty	149.00 (6.	00) Detong FL2	Audio Filter	100.91 (3.00)
п	WX1	2m/70cm Bass Fibre Glass	54.99 (5.00)	G400RC	Medium Duty (Round Face)	179.00 (8.		Audio Filter/Autonotch	146.61 (3.00)
П	WX2	2/70om Base Fibre Glass	78.50 (8.00)	GBOORC	Medium/Heavy Duty	236.00 (6.	00) Detong ASP	Processor 4pin	83.15 (3.00)
П	CF416Mex	2/70cm Duplexer	26.60 (3.60)	G2000RC	Heavy Outy	448.00 (6.	00) Detong ASP	Processor Spin	83.18 (3.00)
ш	CA2X4Mex	2m/70cm Base Fibre Glass	99.96 (B.QO).	G800A	Elevating Rotator	199.00 (6.	00) Detong AD370	Active Antenna	77.62 (3.00)
П	TDHP	10/80m trapped dipole	49.00 (6.60)	GR54008	Azimuth/Elevating	345.00 (6.	001 Detong PCI	General Coverage Converter	154.90 (3.00)
П		Instent credit available.							
п	BARCLAYCARD	Mail/Telephone order by cheque or		OP	EN TUESSAT. 9.00-5.30	STOCK	ITEMS USUALLY	DELIVERY/INSURAN	CE PRICES
41	VISA	credit card. Cheques cleared before			(CLOSED MONDAYS)		HED WITHIN 48 HRS	IN BRACKET	
ш		goods despatched.			LUNCH 1-2pm			(EBOE)	

## **WIRELESS:** the crucial decade 1924-34 Gordon Bussey

This book describes the broadcasting trends and receiver developments in Europe and America, and includes a detailed account of wireless development in Britain. The vital changes in radio valves are described, and the book concludes with a fascinating account of the rise and fall of home



construction of wireless receivers from kits of parts. In the early years it was a nationwide activity. By the end of the decade it had virtually died out. Sets had become too complex for the amateur and commercially produced sets were almost as cheap as construction kits.

The scene to 1924 • Technical background Broadcasting trends in Britain and Continental Europe • British radio valves • Receiver developments in America, Germany and France • British domestic wireless-historical background; the trend in receivers; transition; transformation; turning point Home construction and kit sets.

121 pp., 229 x 148mm, casebound ISBN 0 86341 188 6, 1990, £29

I wish to order a copy of Wireless: the crucial decade 1924-34.

Order No.	Please invoice me
Name	
Address	

Return to: Publication Sales Department, IEE, PO Box %, Stevenage, Herts., SG1 2SD, UK Tel: (0438) 313311 Fax: (0438) 313465



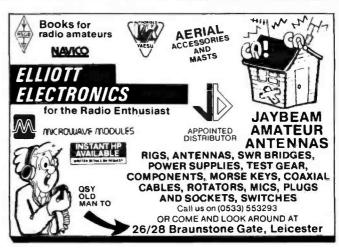
Tel. No. -

Prices include postage within the U.K. Outside the U.K., customers should add 10% of the total price to cover postage by Bulk Air Mail to Europe. Outside Europe, 15% should be added to the price to cover postage by Accelerated Surface Post. Airmail rates are available on request. Credit card orders (Access and Visa) are considered prepaid and will be accepted by telephone on (0438) 313311. Invoices for orders that are not prepaid will include a handling and package charge of \$1.50 per book (maximum \$6).

#### **G6XBH GIRAS G8UUS** Visit your Local Emporium Large selection of New/Used Equipment on Show AGENTS FOR: YAESU ● AZDEN ● ICOM ● KENWOOD ● ALINCO ACCESSORIES Welz Range, Adonis, Mics, Mutek Pre-Amps Banrenco Mast Supports, DRAE Products, BNOS Linears & PSU's \*\* ERA Microreader & BPS4 Filter, SEM Products \*\* ★ Full range of Scanning Receivers ★ AERIALS, Tonna, Full Range of Mobile Ants, Jaybeam BRING YOUR S/H EQUIPMENT IN FOR SALE JUST GIVE US A RING Radio Amateur Supplies 3 Farndon Green, Wollaton Park, Nottingham NG8 1DU Off Ring Rd., between A52 (Derby Road) & A609 (Ilkeston Road) Monday: CLOSED Tuesday-Saturday: 10.00 a.m. to 5.00 p.m.

Tel: 0602 280267







Est. over 20 years

Est. over 20 years

TEKTRONIX D465 OSCILLOSCOPES double beam 100MHz b/w, with delay facility, all solid state all in excellent condition. £400.00. Carriage £15.00

AVO 8 Mh5 MULTIMETERS in case with leads, v/good cond. & tested. ONLY £65 p/p £10.00.

AVO MINOR MULTIMETERS as new and tested, in case with leads £15.00 p/p £2.00.

MARCONI TF2015 AM/FM SIGNAL GENERATORS, 10-500MHz, all solid state small size 11" × 12" × 5" good cond with manual. £175.00 carriage pad.

MARCONI TF2016 AM/FM SIGNAL GENERATORS, 10KHz-120MHz all solid state 11" × 12" × 5" wigood cond. with manual £150.00 carriage pad.

RACAL RA17, RA117, RECEIVERS AVAILABLE from time to time ring for stock & price all sold in perfect working order with 3 months' warranty.

periect working order with 3 months' warranty.

MURPHY B40D RECEIVERS ring for price & availability

SEND S.A.E. for lists

WW2 RADIO'S WANTED FOR MY OWN COLLECTION - top prices paid for mint units.

CALL 0788 576473 or eve. 0788 571066 151A BILTON ROAO, RUGBY, WARWICKSHIRE CV22 7AS Shop open Monday-Saturday 9.30-5 30. Closed Wednesdays

#### **HF Bands**

Reports to Paul Essery GW3KFE 287 Heol-y-Coleg, Vaynor, Newtown, Powys SY16 1RA

As I sit down to write, November is past; heavy, misty weather and not much warmth about outside, as one of the locals remarked, "Not fit for trees to be out in!"

Last time out I forgot to mention deadlines, making things a mite difficult for contributors as well as yours truly, so this time I'll mention them now before I foraet!

So - here they are - February 1 and March 1 to arrive please, addressed as always to me at the address at the top.

#### **Events**

These darned ZA rumours persist, the latest one is that three Albanian officials have visited Budapest and discussions are proceeding about the establishment of a ZA club station. The earlier one about the HA group mounting a ZA operation, seem to have died. Just as this was going down, I heard that YU5AD 'Had a guarantee from the ZA authorities for either ZA5AD or ZA/ YU5AD for December 16-23'. By the time you read this, that date will have been and gone - but I doubt if any readers will have worked ZA. Don't give up hope, keep a few ioss-sticks - but don't expect anything!

Also in the rumours category is the one that suggests VK9NS will operate from S2, and indeed that K5VT may return there in February

Afghanistan; I hear that three expeditions are on the stocks for 1991. UI8ZAA, a French station, and a group of East Coast Ws. No more details at the time of writing.

Piracy now. I hear of a phoney VK6HD, Mike is not currently active on Top Band, and has had his call pirated. He was QRT from August to October while moving and it seems the new place is for he-men - it took three and a half days with a jackhammer to make the holes in the rock for the tower and the guy points! Mike is, at the time of writing, back on 7-28MHz. Other pirates known to have been about include 5R8QL on s.s.b., XQ0X on c.w., XZ2MR asking for cards via F6FNU and a dud A71BJ - G4HOU who had the call has been back in UK for two years or more! Later news mentioned the TN6PG and TN6PG/D2 giving G30CA as the QSL Manager, Ken G30CA has never heard of the guy!

#### Contests

One for the s.w.l. UBA are sponsoring an all-year s.w.l. contest, January 1-December 31. Five categories: Phone, c.w., RTTY (inc AMTOR, ASCII, Packet), SSTV (inc FAX). Log Forms and details for 3 IRCs from Marc Domen ONL 6945, PO Box 38, Borgerhout, B-2200, Belgium.

UBA have their s.s.b. Contest 1300Z Saturday January 26 to 1300Z Sunday 27th. The c.w. leg is at the same times February 23-24. Categories are single op single or all-band, Multi-op single transmitter, QRP ten watts and s.w.l. It's a world-wide contest, and you exchange RST plus serial number, with Belgians adding the province abbreviation. QSO points are 10 each for contacts in ON DA1 of DA2 Other Europeans earn three points, and all others one point. The multiplier is the sum of all Belgian Provinces worked, plus prefixes ON4-9, DA1-2, plus EU countries. Logs to be mailed within 30 days to UBAHF Committee, Galicia Jan ON6JG, Oude Gendarmeriestraat 62, B3100, Heist Op den Berg, Belgium.

#### Habits

Operating habits, I mean of course, not canonical ones. My first pet peeve is the guy who insists on partial calls and then complains if his log is full of 'insurance' contacts. It's his own 'tomfool' fault for being a sloppy operator. It slows things down invariably and I can't see how it can he seenas in accordance with the licence conditions. My second pet peeve is the DX station who fails to indicate his OWN callsign. It's bad enough scratching around trying to fathom his operating method before calling. However, to waste twenty minutes or more trying to establish who he is before you can start looking for the way to call him (or whether he's worth a call!) is plain silly! My third pet peeve is the operator who gabbles and/or lacks a receiver. There is a glorious example on my local repeater. This character regularly calls his pal at 30-second intervals for up to an hour at a time. So far, I have managed to decipher one of the calls but not the other, and since he gives the calls in no order I don't even know whether he owns the readable or the unreadable call. Come to think of it, I don't even know whether he's using our repeater or just accidentally QRMing it while using another one!

My fourth pet peeve is the people who refuse to QSL via the Bureau system!

#### **Bands**

As always, winter is a time when. however good conditions are, on the low bands you have to battle through the 'clonks and clanks' of umpteen 'neighbourly' heating thermostats. On the higher bands, the 'open' times are shortened too. All that having been said, I can't really complain as there is usually something of interest on one band or another.

To those few kind souls who looked up the deadline dates from the previous issue and sent in copy - my grateful thanks!

#### The 1.8MHz Band

G2HKU (Minster) seems to have given the band a bit of a bashing this time; DJ2TI, CN5N, UZ1TWW, SM6CPY, GU3HFN, DLOKF, 4N4AE, OM5W, SN3A, CT1AOZ, EI7M, OY9JD, W4QM/MM, K1ZM, UC2LEG, SM3BCS, HA8KX, T77C, SM5ADI and LY1BYK, all on c.w. Transmission was on the vertical HF6V, while the receiving side was handled by way of the G5RV.

Your scribe and a group of the locals are on 1,932MHz at 1900 clock on Tuesday evenings and welcome breakers. So far, we have been joined by GU2FRO, which has been of great interest to GW3JPT in Welshpool who had persuaded his homebrew loop down onto the band. Interestingly enough, while the loop puts out quite a decent signal on the band, it really shines forth as a receiving antenna with marked low-noise properties.

I mustn't forget the logical successor to the late W1BB's much missed 160 Newsletters, and the VE3INQ offering is now being run from UK by G3XTT and G3RBP. They need all the support you can give them, so don't fail to drop them a line with your news, and at the same time organise a subscription for yourself.

#### The 28MHz Band

G3NOF (Yeovil) found band openings between 0700 and 1800Z. North America was noted from noon on, with USSR stations active during daylight hours. Although JAs were active on the short path around 0900, VKs from then to 1100, nothing was noted from the Pacific. A22AA, HKOTU (Malpelo), JAs, Ws, PJ2/0H3VV, and TI2CC were all worked on s.s.b.

G3JMO (Redcar) mentions that Helen UB4UHP, on 28.7MHz, was his first YL Russian QSO. Although he tried to extend the QSO by reference to details of rig, Wx, etc., UB4UHP would have none of it. As Allan commented, the QSO was like the ones we used to have with Bussians in the days of the Cold War, except that at the end she intoned an 88 as a pure formality, like a catalogue request!

GM3JDR (Auckengill) tried a spot of s.s.b. on 28MHz, with PJ1B, VS6WV, TM0E, CE3DNP, P40T, FS/KC1F and JAs all booked in. Those down south tend to bewail the short hours of opening on 28MHz, but it must be far more difficult so far north.

G2HKU stuck to c.w. on this band and raised N4DW, EA9IE and K1AR - he who writes the Contest Calendar from which I can thankfully quote whenever necessary.

Over to ON7PQ (Kortrijk). Pat is allc.w., and this was the way he raised 9H8C, P4/K4PI, CY9CF, PJ4/NL7GP, PJ2/OH1LD, CN2JO, 8J5ILY/5, HKOTU, CO6DD, FROP ZD8LII, FH5EJ, ZS9/W6KG and J8/K3IPX.

GOHGA (Stevenage) had rig trouble again, but before it happened she managed, with ten watts, to hook NA8G, VE3FKD and RA3DFV.

Now to GWOHWK (Wrexham) who offers 5N30ETP, TA5KA, SV5A, WB1ASV, KC6GFY/2, UM8MDX and LU3PDS.

#### The 3.5MHz Band

G3NOF made one of his rare forays on the band when he worked J6LRX

As for G2HKU. Ted stuck to c.w. and was rewarded by EA8/DJ9RB and 4U11TU

GOHGA reports that her old long-wire is now transformed into a W3EDP. On the other hand, a rig problem reduced her to 2W for a time. The QRP signal managed a couple of DJs and ON4IM, while the 20W level gave OK1FPS abd DF2YK, plus of course a shoal of G stations and GW3COI the PW cartoonist - for a change!

GW0HWK simply mentions 'plenty of G and Europeans'

GM3JDR notes that the JA opening on 3.5MHz is due soon at the time of writing. as he finds it occurs December 21 +/seven days.

#### The 21MHz Band

G3NOF found the band open from 0800-2000Z. Around 0900, long-path JA and VK, short path 1000-1200Z. Noon-1900 for the N. Americans and the few S. Americans from then to close. QSOs using s.s.b. were with C56/OH7XM, CE2CC, CN15AMV, J5CVF, JAs, OA4QV, RAOAD, SV2RE/A on Mount Athos, SV2UA/A likewise, TQ0LER for IOTA EU 58, UI8FM, V21AS, V29OA, V44KAZ, V44KI, VE7DGI, ZL1UFJ and 4K3RR

Using c.w. was the way for GM3JDR too, Don found HKOTU, 4K4/UA6WCG, SV9BAI and JAs.

For G2HKU, after his exertions on Top band, there was just the one QSO, a c.w. one with N3RS.

ON7PQ again is c.w., and for Pat there were HI8DMX, CY9CF, P40R, HK0TU, ZWOORF (IOTA SA24), V850M, J8/K3IPK and 6F3CS

For GOHGA we find WB3GOG on 1W, NA8G and CT2A on 2W, and for an anticlimax, CT3BH and UB5KEI with 20W!

For GW0HWK there hasn't been too much activity as his time has been taken up with work; such jobs as setting exampapers and so on. Nonetheless time was made to hook up with CR1BI, CU2DX and NE3F on this band.

#### The 7MHz Band

Most of the real 'dab-hands' on this band seem to keep quiet about their doings; but GM3JDR notes his s.s.b. contacts with ZD8Z, K4SXT/DU3, ZL2SQ, CE3OZC, CE4MAO, CN2LB, FS/KC1F, P40V, XM2ZP, EA6FB, PJ1B, HI8A, RWOWR, JA2BAY, BY1PK, KL7RA and UZ9QWA; while a spot of 'paddle-wagging' dealt with ZL4BK, LUGEF, YB2UDH, YC2ZEG, CY9CF, 4K4QO, 9H1BM, UA0SEW, KV4AM, HK0TU, PJ2/ OH2WR, XE2MX, CO2SO, VP2VI, XE3LPV, YV4AU, YV3DYW, RAOAU, OA4AWE, 8P6AU, ZF2PR, VP2KCW, N5TV/KH6, 6W/ JA8RWV, lots of JA, W6 and W7.

Another rarity; G3NOF on this band, working OU5PE.

On the other hand G2HKU managed K4CG, WW2Y, K1AR, N3EA, 9H3OA/4, SV9ADH (Crete), PJ2/OH1WR and N4UB. On the other hand, there might have been a contact with HK0TU - when Ted should have been receiving his report the HK was drowned under TWO S-9++ 'policemen'

#### COMMUNICATION CENTRE OF THE NORTH

The largest range of communications equipment available in the North. Full range of receivers, transceivers, antennas, power supplies, meters. Ali tubing - wall brackets - rotators - insulators.

#### FILL KENWOOD RANGE IN STOCK

BUTTERNUT		SCANNING RECEIVER RANGE	
HFZV 40-80M vertical		AR300 Base Station	
20MRK 20M add on kit		AR2002 Base Station	
HF6VX 6 band vertical	£167.00	AR950 Base Station	
TBR160S 160M add on kit	£53.99	AR900 Hand-Held	
HF5B Triband Mini Beam		AR800 Hand-Held	
NEW R5 5 Band Vertical	£259.00	RS37S Airband Hand Held	
CUSHCRAFT		ICOM R7000 Base Station	
A3 3 element Triband	6329.00	R535 Airband Base Station	
A4 4 alement Triband		WIN 108 Hand-Held Airband	
10-3CD 3 element 10m		AR1000 Hand-Held	£249.0
15-3CD 3 element 15m		SWR/POWER METERS	
20-3C2 3 element 20m		MFJ815 HF 2kW SWR/PWR	
AP8 8 band 25ft vertical		SX200 1.8-200MHz	
AV5 5 band 25ft vertical		SX400 140-525MHz	
R5 5 Band vertical Antenna		W510 1.6-30MHz	
15 element 2 Boomer		DIAWA CN410M 35-150MHz	
ANTENNA TUNERS		DIAWA CN460M 140-450MHz	
Kenwood AT230	6200.00	NS660P 1.8-150MHz + PEP	
MFJ 962B 1.5kW Tuner		KDYD-100 1.8-60MHz	
MFJ 949C 300W Versatuner		KDYD-200 1.8-200MHz	
MFJ 9410 watt Basic		KDYD-400 140-525MHz	£62.0
		DUMMY LOADS	
MFJ 1601 Random Wire Tuner		MFT300 Wett D. load	
Kenwood AT250 Automatic Tuner		TenTec 300 Watt Dummy Load	
TEN TEC "254" 200 Watt Antenna Tuner		L20 20 Watt Dummy Load	
ET-1 300 Watt Antenna Tuner	£99.00	HF225 GENERAL COVERAGE RECEIVER	£425.0

G5RV full size £18.50 half size £16.00. Full range of Antenna - NEW HIGH POWER GSRV ANTENNA £32.00 Accessories plus full range or VHF - UHF - HF mobile antennas

Full range of RSGB and ARRL pulications in stock. Part Exchanges welcome, Sencond hand lists daily. Send S.A.E. for details of any equipment.
HP terms. Access/Barclaycard facilities.
Open 6 days a week, 24 Hour Mail Order Service. Goods normally despatched by return of post. POSTAGE-CARRIAGE EXTRA AT COST.

#### **FULL TEN-TEC RANGE NOW AVAILABLE**

"Paragon", "Corsair", plus all accessories

Phone 0942-676790.

#### STEPHENS JAMES LTD.

47 WARRINGTON ROAD **LEIGH, LANCS. WN7 3EA** 



SG-230

## SMARTUNER

HF ANTENNA COUPLER SSB, AM, CW & DATA **FAST - INTELLIGENT - ACCURATE** OPERATES WITH ANY HF TRANSCEIVER

The Smartuner high technology coupler intelligently tunes any length antenna (8 to 80ft) in the HF band. The unit will operate with any HF transceiver within its specifications. The Smartuner switches 64 input and 32 output capacitance combinations plus 256 inductance combinations in a "pi" network resulting in over a half-million different ways to ensure a perfect match for the transceiver; and, it remembers the frequency and the tuning values and will re-select these values in less than 10 ms next time you transmit



- Includes shipping to U.K.

  - NON-VOLATILE MEMORY
  - WATERPROOF
  - B.I.T.E. INDICATOR
- 10 TO 150W INPUT POWER
- 10ms RETUNING TIME
- 8 TO 80 FT ANTENNA (ALL Types)

• FOR MARINE, AVIATION, HAM AND PARA-MILITARY APPLICATIONS

Visa and Mastercard/Access Accepted DEALER ENQUIRIES ARE WELCOME

DELIVERY FROM STOCK

SGC Inc. SGC Building, 13737 S.E. 26th St. Bellevue, WA. 98005 USA P.O.Box 3526, 98009. Telex: 328834. Fax: (206) 746-6384 Tel: (206) 746-6310



#### PC HF FAX enables you to receive weather charts, rebroadcast satellite pictures, amateur and press transmissions on your PC Computer.

This new version contains many improvements and enhancements over the earlier popular version.

Displays up to 16 intensity levels with 640 x 800 resolution. IOC Rates 288, 576, 864 and 1152. Line Rates 60, 90, 120, 180 and 240. Start and Stop Tone recognition with automatic unattended capture. Storage/ Retrieval and Print from Disk. Image Zoom, Reversal, False Colour. Comprehensive File Management.

PRICE ONLY £99.00 inc. VAT. P&P £3.25 Update from Version 4 to 5 £32.50 P&P £3.25

#### The PC SWL is a complete package allowing reception of MORSE CODE, RTTY, and FEC.

- \* RTTY Baudot 45,50,57,75 and 100 Baud.
- RTTY ASCII 75,110,150 and 300 Baud
- CIR 476 Codes FEC, SELCAL and NAVTEX.
- MORSE CODE 1 to 40 WPM.
- Automatic Calibration and Code Recognition.
- Unattended Capture and Printing.

PRICE ONLY £99.00 inc. VAT. P&P 3.25

Order PC HF FAX and PC SWL together for ONLY £178.00 INC VAT, P & P £3.25

#### (6(0)=\$

#### The PC GOES is a complete Weather Satellite Program and demodulator system for the **IBM PC™** family of computers.

- \* Processing of METEOSAT, GOES, NOAA and METEOR images.
- Supports Hercules, CGA, EGA, VGA with up to 256 colours or grey levels.
- Orbital Prediction and Realtime Plotting of tracks for up to 10 satellites.
- Image Zoom, Pan, Reversal and False Colourisation.
- Slide Show Animation and Export to PCX files.
- Greyscale Printer output to all popular printers.

#### PRICE ONLY £199.00 inc. VAT. P&P £3.25

NOAA Orbiting137MHz Package comprising 16 Channel Scanning Receiver, Crossed Dipole, 20mtrs cable, PC G0ES. £343.07 inc. VAT.

Meteosat Package comprising 1.6GHz 2 Channel Receiver, Yagi Aerial, Pre-amp, 10mtrs Cable, PC GOES. £693.60 inc. VAT Receivers, aerials, etc., available separately.

#### COMAR ELECTRONICS



1A Birmingham Road, Cowes, Isle of Wight PO31 7BH Tel: 0983 200308



calling someone else a 'lid.' This event occurred after Ted had spent eleven minutes listening to the DX station without hearing him give his call once. So, G2HKU went QRT in disgust. Such is life!

From ON7PO; CY9CF, PJ2/OH6MW, ZF2MZ, VP5/WU8A, PJ2/OH1XX, K4SXT/DU3, 4X/YU400, FR0P, HK0TU, CE0ZZZ and 3A0AA

GOHGA just made it with 1.5W to N2ME, UB4FWW and UB4JFJ; while with 25W, it was K0II, W1HMD, K1SS, W1CW, KC3MR, AA4IO, K8CW, WF3M, K1JO, XM1NS (a VE special), 4U1UN, TA2AO, RHBAA, ULBLXQ, PJ2/OH5PT and the usual Europeans.

#### **WARC Bands**

9H1IP first. Vince mentions, on 18MHz, UD7KWB, 4U1ITU, J73WA, TI5GLF and HP1XSO, plus 24MHz contacts with UD7KWB, D44BS, 9J2WS, FT4XG, VP5VWB, CN2TU and 707JA, prompting him to comment that 24MHz seems to be opening up fairly well.

On 18MHz, GM3JDR's c.w. made it across to KH6CC, VU2TS, VK4NL, 4Z4CX, FK8FS, RM3M/UA90F, D68VT, FH5EJ,

UA9TX and JAs; 18MHz s.s.b. yielded ZL2AAG and JAs. For 10MHz the tally was PJ2/0H1XX, WP4IXO, VK4SS and JAs. That leaves us 24MHz, and here Don put his c.w. out to ZM2AGY, ZM1HV, PY4UG, ZS5BK, CN2VT, V2/KD6WW, 9H8C, VK5MV, VK6AKG, ZL2ANT, VK1FT, SV9ADH, FK8FS, 3B8CF, 8P9GN, FS/KC1F, UW0SQ, 0H0PA, J37A, U0AG, FH5EJ, J37V, VP5/KA8IIC, FY5YE, WN4KKN/ZP5, YN/SM00IG and a gaggle of JAs.

G3N0F notes that 24MHz is still prone to deep fading, but he managed to hook BV2FA, C53GH, EA9UA, ES5D (Don still has the QSL from this chap confirming his 1937 s.w.l. report!), FP/VE1KM, HV3SJ, KC7BL (Nevada), KI6DL (Idaho), KP2A, N7HGH (Nevada), NW7K (Idaho), PT7BZ, RW9FW, T77J, TU2QQ, W5SAL (N. Mexico), WQGAQ (Idaho), WQTB (Montana), VU2GHS, 4U1UN and 9H1MF. G3N0F didn't spend much time on 18MHz, but he did net GM4TYU, T77J, TU2QQ and VQ9CQ.

Now we turn to G2HKU. On 10MHz Ted found ZM1HV, VE3CAA, HB9LO, UA2FV, N5VV and 0K2LF. 18MHz saw W3QBK and 24MHz KC1RG.

Over to ON7PQ, who notes on 10MHz

4U1ITU, GP6UW, ZB2/WA6CDR, FS/KC1F, WP4IXO, CN2TT, 3B8CF, 4U45UN, PJ2/OH1XX, SV9ADH, AH3C, KH6AK and T77C. On 18MHz the tally was FK8FS, A35XK, 4U1ITU, D68VT, KH6CD, PJ7/OH3VV, J37A, 9HBC, SV9ADH, FROP, J37V, FS/KC1F, AH3C, LX/PA3DK/P and FH5EJ. As for 24MHz, the scalps mentioned here included FS/KC1F, 4U1ITU, 8P9GN, J37A, KL7CYL, 9HBC, SV9ADH, CN8VV, P40T, TA2AO and FROP.

GWOHWK mentions D44BC, YL2AG, WA2DPK, W3YY, K2ANR and CU1AC, with 24MHz signals booked in from ZL3ADJ, JA2KSI, CU1AC, W0GBR, EA9TP, JL6FLL, 9H1GP, JJ3LLT, 9H1XX, W1KFY, ZS1ACY, ZS1VX plus Europeans.

#### Finally The 14MHz Band

GOHGA raised quite a few EUs and Gs in the EUCW contest, with a gaggle of USA and VF stations in the CO WW c.w. leg.

GM3JDR didn't have much time on this band, but he did make it T33T, RM2M/ UA90J and the inevitable JAs.

Another one to devote more energy elsewhere was G3NOF. Don looked for Asia and Africa in the evenings and managed s.s.b. with A43ND/20, BY10H, KH0/JG10UT, T33R (Banaba), TZ6PS, UH6E/RC2AR, VKs, VQ9CQ, VU2CVP, VU2GPD, W6ALQ (Montana), YB8RB, YK1AA, ZSBMI, ZS9/W6KG, 3B8CF, 4X6DW, 5H3DC and 8J5ILY.

For G2HKU it was s.s.b. out to ZL3FV and 5B4YF, plus c.w. to JA7AS, ZL1AW, N3RS, EA8AGD, K5MA/1 and K1AR.

ON7PQ's c.w. connected with 3C1EA, VU2GTT, 8A6INA, 9H8C, WM1D/KH0, HK0TU, C9QL, T33T, 9M8ZR, HH2JR and J8/K3IPK

Finally, GW0HWK who raised NL7J (Soldotna, Alaska) using QRP both ways then a demonstration station, IQ1A on SSTV

Don't for the up-to-date news on DXpeditions and special callsigns. Ring 0898 654632, news is up-dated every Friday.

Calls cost 33p a minute cheap rate, 44p per minute at all other times

#### Solar Data for November 1990

The quiet side of the sun was looking our way during the first few days of November, and by consequence there was very little solar activity. By November 4, the more active side of the sun was starting to come into view and a flare of 330 flux units, measured at 3GHz, was reported on the 4th but it only lasted 4 minutes. On November 6, a flare of 120 flux units was recorded and on November 7, a major flare alert was issued but nothing came of either event.

The geomagnetic A index during this period was very quiet, being down to only 1 on November 5 & 6. In theory, it is at times like this that propagation over the pole is more favourable. Although this was the case during the period in question, the 50MHz band was also open to Australia and Japan at other times when the geomagnetic activity was high.

Throughout the week, auroral activity was virtually non-existent, but some activity was detected in northern latitudes on November 10. F2 propayation, reaching up to the 50MHz band, was particularly good over the UK-US circuit during the period November 9-11. Despite the fact that the more active side of the sun was facing our way, there was only a very small increase in solar activity in the period up to November 18. The sunspot count peaked at 253 on the 12th, but declined thereafter.

From November 19, the quiet side of the sun rotated into view and by consequence very little solar activity occurred. However, a flare was reported on the 19th but it only lasted for 8 minutes. By the middle of the month, the solar flux

## Back-Scatter

#### VHF Up

Reports to
David Butler G4ASR
Yew Tree Cottage
Lower Maescoed, Herefordshire HR2 0HP

1990	TIME	CALL SIGN
Oct 19	0850	VK4BRG
Oct 27	0925	VK6JQ
Oct 28	0915	VK6JQ
Oct 31	0955	VK6HK VK6RO VK6YU
Nov 4	0940	VK6JQ JH4IUO
Nov 5	0930	JA4MBM
Nov 6	0855	VK6JQ
Nov 8	0945	KG6UH/DU1
Nov 13	0900	JA6WXY JA4MBM
Nov 20	0915	VK6JQ VK8ZLX
50MHz DX	heard/	worked from the UK

Fig. 1.

had risen to the 255 level, due in part to the appearance of an enormous sunspot region. This magnetically complex region consisted of 78 spots covering an area of 9000 million square kilometres. This region was the cause of a number of short wave fade-outs (s.w.f.), two being reported at 0120 and 2315UTC on November 25.

These fade-outs generally give the v.h.f. operator something like 36 hours warning of an impending aurora. It therefore came as no surprise to a number of operators that an aurora would occur on November 27. During this period the geomagnetic levels were unsettled to active, with an A index of 29 being recorded on the 27th.

#### The 50MHz Band

The band was open to all continents of the globe during November. It was, however, a similar case to that of October insofar that openings were fairly brief, but at least some of the openings were predictable.

In the previous issue of PW, I recorded many of the openings that occurred during the month of October were to the Far East and Australia. A number of readers have written in to give further details. Chris Gare G3WOS (HPH) was one of the fortunates, working VK4BRG (OG48) on the 19th and VK6HK, VK6RO and VK6YU on the 31st. This latter opening occurred between 0956-1006UTC, the signals from VK6YU peaking 10dB over S-9. John Heys G3BDQ (SXE) found VK6JQ (PH12) at 1045UTC on October 28 and went on to have a QSO lasting 10 minutes, signals varying between S-4-9. Johan Van de Valde ONICAK

also worked VK6JQ, catching him on October 31. The openings to the Far East continued into November, the first occurring on the 4th when G3BDQ heard JH4IUO at 0940UTC, peaking 549. A little later, at 1110UTC, GOKOI contacted VK6JQ, Geoff Brown GJ4ICD (JER) heard a number of Japanese stations around 0930UTC on November 5, but was unable to work any although conditions were better in other parts of Europe. In the Netherlands, PAOHIP worked JR6WPT (PL36) at 0936UTC and heard JR6WXY. Between 0900-1000UTC, DJ9KG, ON4PS, OZ1ELF and OZ1BVW were heard in the Tokyo area (PM95) of Japan. PA3ECU managed to work into the Philippines, catching KG6UH/DU1 (PK04) at 1005UTC and hearing VK6JQ at 1115UTC. At 1105UTC both G3HBR and G3IBI copied VK6JQ peaking 59. This latter station was worked by GJ4ICD at 0855UTC on November 6. At the same time, SMs had propagation into JR6 Okinawa and a number of stations in OZ, PA and LX were working into DU. On November 8, KG6UH/ DU1 reported hearing some OZ stations around 0845UTC. By 0945UTC, propagation had extended into the UK, allowing contacts to be made with GD3AHV and GI8YD7

On the following successive mornings no path existed from the UK to the Far East, but OH stations heard JAs on November 9, DH2BK heard KG6UH/DU1 at 0950UTC on the 10th and Italian stations heard JAs and worked KG6DX on November 11. On this day, from 0830-1000UTC, PA0HIP copied Chinese TV on Channel R1 and heard JH4IUO for 20 minutes from 0845UTC. French stations were heard working into Japan, around 1015UTC on the 12th, but signals didn't make it across the English Channel!

It was not until November 13 that the UK got a slice of the action. At 0900UTC. Ted Collins G4UPS (DVN) heard JA4MBM at 559 and several other JAs including JA6WXY. Chris G3WOS was fortunate to work both these stations at 0907 and 0913UTC respectively. GJ4ICD, on the Island of Jersey, also managed to get a few in the log. To show how selective these openings are, G3BDQ, located on the south coast, could hear PA stations calling and working the JAs but couldn't copy a peep himself. He mentions that it is very similar to working JA on 1.8MHz. The UK is too far west, so we get the path over the north pole region with the attendant loss of signals. The more east you are located the better it is. John thought that in this opening the propagation was better in Holland. This is certainly true, as PAOHIP reports working, between 0910-1000UTC, JR6BZK (PM52), JR6UDM (PL36), JR6VSP (PL36) and hearing JR6WPT, JR6WXY and JS6CDB, all in locator PL36.

Nothing was worked from the UK on November 16, but 0H2HK worked VK3OT at 0946UTC and VK3AMK & VK3AMZ at 1009UTC. It was a similar situation on the 17th, with PA0HIP working KG6UH/DU1 at 0945UTC. The next recorded opening into the UK occurred on November 20, with **Mike Walters G3JVL** (HPH)

working VK6JQ at 0933UTC and G30IL, in Salisbury, contacting a number of VK8 stations. At 0943UTC, PA0HIP worked VK8ZLX(PG66) and heard VK6JQ. He heard the Channel 0 video carrier on 46.171MHz from 0745-1115UTC, fairly weakly for most of the time, but it peaked to S-6 around the optimum time 0900-1015UTC. To many 50MHz operators, propagation to DU, JA and VK would have seemed non-existent but surprisingly, as Fig. 1 shows, the band was open on 10 mornings during the months of October and November. I wonder what 1991 will bring?

The band was also open to other continents apart from Asia and Oceania. G3WOS worked ZS9AXT, TR8CA (JJ40). HC2FG (FI07), HC5K (FI07) and 9L1US, in that order, between 1140-1555UTC on October 19 and on October 24, Between 1315-1445UTC, G3BDQ worked V51E and 7S9A. He also worked YO2IS, at 1028UTC on the 28th, 7Q7JA, at 1850UTC on the 30th and a string of 9H stations between 1355-1840UTC on October 31, Johan ON1CAK was another station to work the Maltese stations but in addition he also had QSOs with 7Q7JA, 7Q7RM and Z23JO. Jacky F2CW, operated from Morocco at the end of October as CN2CW. He had one opening into the UK, on the 28th between 1130-1146UTC, working G3UKV, G4AHN, G4DDA, G4IGO, G4UPS, GJ4ICD, GW3MFY, GW4EAI and GW4LXO. All contacts, by the way, being made on c.w.

The openings continued into November unabated. On the 1st, **Ela Martyr G6HKM** (ESX) worked TU2EW(IJ75) as did ON1CAK, who also worked 3X1SG (IK51) and ZS9A. Johan also worked 3X1SG on the 2nd, GJ4ICD worked TU2EW and G4UPS heard 7Q7JA, at 579, calling CQ USA. The first UK opening of the season to the USA occurred on November 3, between 1400-1425UTC, with Ted G4UPS hearing K1JRW, K2QIE, K3MLD, WA1OUB, VE1YX and VE2DFO.

Jim Smith GOOFE (DOR), previously known as G1DWQ, reports that he passed his Morse test in October. Congratulations Jim! On November 4, between 1315-1415UTC, he heard the 9L1US, V51E & V51VHF beacons and G4UPS reports V51KC, ZB0T, ZS6XJ & ZS9A all working into the UK. Openings occurred on every day between November 5-9. Some of the callsigns that worked into the UK included K1IKN, K1TOL, WA1AYS, K3MLD, W3WFM, N5JHV, VE1HD, VE1YX, V51E, ZBOT, ZS4S, ZS6WB and 9L1US. Propagation into North America was excellent during the weekend of November 10-11. At my QTH, I managed to make 16 contacts with stations located in FN32, 41, 42, 43, 53, 65, 74 and GN27. The competition on s.s.b. was very intense, and I found it much easier to work stations on c.w. with most of them coming back on the first call. Gerry Schoof G1SWH (MCH) worked KM1E, N1ETT, W2CAP/1, VE1MR, VE1ZZ, VO1NE & VO1WA whilst Jim G00FE worked/heard HC2FG, HC5K, VE1YX, WA10UB, W4DR, TR8CA (JJ40) & 9L1US. G4UPS worked ZC4MK at 0850UTC on the 11th and then heard the 5B4CY beacon peaking 559 prior to the USA opening in which he worked 15 stations. At 1516UTC, ZS6WB was worked 559 bothways. There was propagation to the south-east during the morning of the 12th with G6HKM working YO2IS and others working ZC4MK. Around mid-day the band opened up to South America with HC2FG & HC5K putting a good signal into southern England. At 1230UTC, Ken Taylor G4GAI (LNH) heard the HC8SIX (EI59) beacon on the Galapagos Islands but no other amateur activity. Brief, geographically selective openings continued to be heard throughout the UK. Although not definitive, the following list will give you some idea of the coverage. 6W1QC (IK14) and 9L1US on the 14th, HC2FG, HC5K, HC8SIX and KP2A on the 16th, TR8CA, VE1 & W1 on the 17th, HC8 and VE1 on the 18th, HC1BI (FI09), VO1MUN, 3X1SG, 6W/JA8RWU(IK14) and 9L on the 19th and 3X, 6W and 9L on the 21st. And you thought the band was closed!

#### The 70MHz Band

Conditions during November were predictable - ghastly! In addition, the unfortunate trend of a reduction in activity, especially in the narrow band modes section, didn't help at all. The aurora on November 27, which covered the UK, went unnoticed by virtually all operators.

Dave Lewis GW4HBK (GWT) reports hearing the GB3BUX (70.050) and GB3ANG (70.060) beacons fully auroral on November 27 but despite calling and listening from 1705-1820UTC, he was unable to raise anyone. Dave mentions that he could also copy some eastern European broadcast stations on a beamheading of 50°.

In the January issue of PWI mentioned the promotional special event callsign GB4MTR. Roger Banks G4WND (SFD) has provided further details. To qualify for the GB4MTR award certificate you must work a specific number of stations on 70MHz, either direct or cross-band. There are three levels that may be attained, 100 stations for the Bronze award, 125 stations for the Silver and 150 for the Gold, Each level must include at least one contact with an operator using GB4MTR. This callsign will be operated by 13 stations each for a 28 day period, conveniently fitting into the whole of 1991. The first stations to use the callsign GB4MTR will be G4WND from January 1-28 and myself from January 29 to February 25, 1 will certainly be airing it during the 70MHz cumulative contests on February 10 & 24 but don't forget that GB4MTR can be used on any band that the operator is licensed for - and you may well hear it on any band from 1.8MHz upwards.

#### The 144MHz Band

Tropo conditions during November were generally poor, although there was a flurry of activity during the period November 5-8. The Marconi Memorial c.w. contest and the ARRL e.m.e. contest, both held on November 3-4, generated a reasonable amount of activity as did an aurora on November 27. The Taurid and Leonid

meteor showers which peaked during the monthalso aided to increase activity, albeit from the specialists.

Ralph Sachs G2CZS (ESX) sent in a resume of DX worked in Dctober and November. Using an FT-290R and 80W from a BNOS amplifier into an 8-element J-Beam Yagi, contacts, on October 1, were made with DC6CY, DJ0PY, DL1EAP, DL1EFJ, all in J031, and with Y25JI/P in J051. On November 5, he heard FC1ADT/P(JN15) but couldn't make a QS0 of it but on the 16th, Ralph worked FC1FAW/P in the same locator square.

**Bob lbbotson GODVY** (LCN) found the tropo conditions on November 6-7 to be quite good, working DK90Y (J052), DL7AKA (J062) and OK1VEI/P (J070) with his 100W to a 14-element Parabeam Yagi.

Two reports in one envelope gives details of activity from the Isle of Man Dave Brown GD4XTT and Joice Brown GDOELY both have to share the radio equipment and what little time there is to work the DX. Let's see who got the upper hand! Joice started the month off by working about 40 stations in the Marconi c.w. contest on November 3-4. Conditions were good between November 6-8. allowing Dave to work OK1KLU/P (JO456) on the 6th and SM6DWF(J057) & SM7JUQ (JO65), around 1030UTC on the 7th. Dave then went out and Joice got on the rig, working many DL and Y stations in JD42, 43, 54 and 62. From 2000UTC, Dave was in the operating position, contacting plenty of DL, Y and OK stations in a line from JO32 to 62, 41 to 61 and JO70. On the 8th, conditions were poorer but even so. Joice worked many DL & PA stations in JO20 to 31 and DL7MAT (JN58). Dave worked a similar number of continental operators but also found stations located in JN39, 49, 58 and 59. No other DX was worked in November but Joice found time to operate in the final c.w. cumulative on the 11th making 15 contacts. For the sake of harmony and continued reports from the Isle of Man, I can make no judgement as to who got the better of the DX, but I must say that I am impressed with the amount of effort put into the c.w. activity!

On October 25, **Derrick Dance GM4CXP** (BDS), worked SM5BUZ (JO78) on c.w. at a distance of 1114km, but suspected that he was on the fringe of a tropo opening as nothing else was heard. He missed most of the good conditions in early November but managed to get DB8KJ in the log on the 8th. During the final c.w. cumulative period, on November 11, Derrick worked his best DX of the contest by contacting G4YRY (DDR) at 540km. On November 1B, between 1615-1640UTC, the GB3LER beacon was heard to go auroral, but no other signals were copied at this time.

Jim G00FE first detected the aurora, on November 27, on 50MHz around 1705UTC, but switched quickly to 144MHz to work GM3NHQ (GRN) 52A 56A. He heard a number of DL stations at 41A but very little else. The event faded out with him around 1945UTC. Jim reports that the activity from the UK was quite low.

Conditions, at my QTH, during the 6-

hour section of the c.w. contest held on November 4 could certainly have been better. Signals were generally weak and suffered from QSB. A total of 88 QSOs in 7 countries were made, the best contact being with DL1YAP/P (JO42) at a distance of 762km. As luck would have it, conditions improved in the days after the contest, allowing a number of c.w. contacts to be made with stations located in central Germany, Murphy however, was keeping an eye on the proceedings to ensure that conditions were rock bottom for the final session of the c.w. cumulatives on November 11. In the two and a half hour contest. I made 42 QSOs, the best, but not the furthest, contact being with GOJLL/ MM in J013.

In my opinion, the event of the month was the aurora which occurred on November 27. I discovered it at 1730UTC and then went on to make 30 c.w. QSOs, mainly with stations located in Germany. Contactwas also made with HG8CE (KN06) at 1802UTC, HG0HO (KN07) at 1819UTC and HG0LI (KN07) at 1838UTC, all 3 QSOs being just over 1800km. Beam heading during the event was between 50-60°, with the Hungarian stations peaking at 60°. At my QTH, most of the DX stations had disappeared by 1930UTC, although a number of GM stations were still heard at good strengths for the next hour or so.

Mark Holloway G4YRY (DOR) was prompted by the moon rise/set times, that 1 supplied recently, to have a listen for e.m.e. signals during the ARRL contest on November 3. Using a TR751E and 80W into two 14-element Yagis, he was thrilled to make a QSO, at 0715UTC, with W5UN. At 0730UTC, Mark called N5BLZ, who managed to get part of his callsign. On November 4, between 0710-0910UTC, signals were copied from KB8RQ, W4ZD and W5UN.

**David Law GOLBK** (YSS) was planning to listen during the 2nd leg of the e.m.e. contest, but unfortunately his low noise amplifier went QRT. He did manage to get things sorted out for the tropo opening, from November 5, working stations in DL, F, OK, OZ, PA and SM.

#### The 430MHz Band

What can I say about a band whose predominant mode of communication is via the troposphere? Even when the band is open there is very little in the way of activity. Has everyone gone onto 50MHz or 70MHz, are they operating on packet radio, or have the sun spots driven the operators onto the h.f. bands?

GD4XTT mentions that tropo conditions were good between November 6-8. During this period he worked DL4OL (J052), OZ1KLU (J046) and OK1VEI/P (J070). However, the Czechoslovakian station was rather frustrated saying, "this is ridiculous, the bands are really good and there is no one out there. I think I'll pack up and go home!"

Pavel OK1VEI was using only 35W and a single 14-element Yagi, to produce S-9+ signals bothways. Additionally it is worth beaming towards the Isle of Man, Annual v.h.f./u.h.f. table January to December 1990

Station		MHz Countries	-	AHz Countries		MHz Countries	4301 Counties	VIHz Countries		MHz Countries	Points
- Julian	Obditios	Obditities	ocunties	Obditino	a continue	COUNTRIES	dounties	00010100	GGGMICS	COGITTIES	
G1SWH	49	33	54	7	85	20	51	10.	16	5	330
G6HKM	53	41			65	23	34	13	28	11	268
GOIMG	52	33	44	4	52	13	32	4	_	_	234
G4ASR	27	36	59	8	55	31			1		216
GO4XTT	36	20			75	20	18	9	1	1	180
G6MXL	14	22	26	5	41	9	24	8	13	4	166
GONFH	40	20	21	5	48	9	11	2	2	2	158
G0FYD	20	24	1	1	75	20	11	4			156
G8PYP	27	31	2	1	49	18	21	6			155
G8ESB	9	5	18	3	48	7	36	5	15	4	150
GW4H8K	2	12	52	3 7			29	4			106
GOEVT	21	23			36	14	5	1			100
GM4CXP	9	6	7	3	54	13			-	_	92
G4ZTR	-	_	_	_	59	19	_	_	_	-	78
GW1MVL	2	2			43	10	11	2	_	_	70
G7CLY	_	_	_	_	60	9	-	_	_	_	69
G4SEU			62	6	_	_ !		_	_		68
GW7EVG			-	_	37	6	_		_	_	43
G7CFK	18	12									30
GM1ZVJ	1	9			2	1					13

especially on Wednesday nights around 8pm, a time when XYL GD0ELY puts out calls on 432.200MHz.

John Arnold G4NPH (CBE) reports on the good tropo conditions which existed on November 8. He heard GM0HBK (WIL) for over two hours but was unable to make a QSO despite persistent effort. However, contact was made with GM1SZF, GM8AFF and GM8GCY, all located in northern Scotland.

Another operator to work GM1SZF on the 8th, was G0DVY. His contact, with 100W and two 23-element Yagis, was most unusual, insofar that he was calling CQ on a beam heading of 95°, into central Europe, when GM1SZF replied at S2. On turning the antennas towards Scotland the signals disappeared. Moving the beams back to 95° brought the signal back up and the QSO was completed. Conditions were also good on the previous evening, with OK1VEI/P(J070)being worked at 0028UTC following a QSY from the 144MHz band.

G1SWH contacted OZ9ZZ on November 6, for a new country but reports very little else. The contact with OZ was in his worst direction, over the Pennines.

Ela G6HKM, considered that the activity during the cumulative contests was very poor but on November 18, she worked into GD, GI, GW and DL.

#### The Microwave Bands

GD4XTT has recently obtained a Microwave Modules MM1296 transverter but has no antenna yet. He managed to work G4MTR (CBA) with his 430MHz Yagi, but wonders if it is worth the effort to get a proper system in the air?

The Microwave Newsletter, edited by G3PHO and G8AGN, reports on the activities by the South Birmingham Radio

#### Annual c.w. ladder

Band (MHz)					
Station	50	70	144	430	Points
.G4ASR	69	31	257	_	357
<b>GD0ELY</b>	13	4	237	_	250
G40UT		48	138	_	186
G4NZU	18	5	159		182
GM4CXP	11	7	89	_	107
GOFYO	31		.62	1	94
GODJA	17	1	10		27
GW4VVX	3		9	_	12
Number of 1 January	differe	nt statio		— ed since	

Society during the IARU contest on October 6-7. Using the callsign G30HM/P, the group were active on both 3.4 and 5.7GHz. The gear on 3.4GHz consisted of an FT-726 and transverter, driving a travelling wave tube amplifier to 20W output into a 1.2m dish antenna. An ATF10135 low-noise amplifier was used on receive. Contacts were made with G4LRT/P (42km), G8KPB/P (47km), G8IFT (52km), G8NTD/P (122km), G6DER (164km), G4EQD (174km) and G4PMK (192km). Contacts on 5.7GHz, with 10W to a 600mm dish, were made with G4LRT, G8KPB, G4ZFP/P (69km) and G6PHJ/P (122km).

Paul Gaskin G8AYY reports on his 10GHz operation during the cumulative contest in October. Operating from the Lickey Hills, contacts were made with GW3ATM/P and GW4ZVQ/P, both on the Black Mountains (PWS) at a distance of 89km. Paul finds he can obtain a big improvementin S/N ratio, by using a Howes audio filter to process the audio from his 10GHz wideband receiver.

Another operator out for the October contest, was **Barry Chembers G8AGN**. He had a really good time on 10GHz narrow band, working 11 stations. These included three contacts over 200km, G3FYX/P and G3KEU/P at 171km and G3JVL at 270km. The contacts were made on c.w. using the send/receive switch on the IC-202. Barry 'learnt' the Morse during the contacts, as he had never done the numbers before!

The Southern Microwave Group are holding a microwave round table at the Rutherford Laboratories, Harwell, on Sunday February 24. To obtain details on entry you must contact Ted Jewell G4ELM, 12 Patricks Copse Road, Liss, Hampshire G1133 701

#### **Beacon and Repeater News**

A proposal has been submitted for a 10GHz beacon to be installed near Port Talbot (GNW). The callsign suggested is GB3RPE, in memory of Dain Evans G3RPE, the previous RSGB Microwave Manager.

At the request of the Radio Interference Service section of the Radio-communications Agency, the service area of the south London repeater GB3SL has been drastically reduced. This modification is expected to remain in force until mid-

January. If you have any comments or observations regarding the coverage of the repeater you should contact Douglas Davis G3PAQ.

To speed up the handling of packet mail in the East Anglia region, Eastnet have just commissioned its first 9600 baud links operating on the 1.3GHz band. These are between GB7HXA, GB7PX and GB7DDX. This link is not only for BBS forwarding, as GB7PX-1 is also a network trunk node available to all users, via GB3PX on 144MHz. Several more 1.3GHz links are planned for the East Anglia region. You can get further details from Nick Martin G6NHK, sysop of GB3PX & GB7PX.

#### **Meteor Showers**

The following data, concerning meteor showers occurring in January, will help you determine in which direction to beam at specific times and when the shower is below the horizon.

The Alpha Aurigidsmeteor shower will be encountered between January 15 and February 20, with a broad peak of activity from February 5-10. Between 0100-0300UTC beam south-west or north-east, 1600 to 1900UTC beam north or south, 1900 to 2100UTC beam east or west, 2200 to 2400UTC beam north-west or south-east. The shower radiant is below the horizon between the hours of 0300-1300UTC and is therefore not usable at these times.

#### **QRZ Contest!**

A number of 70MHz cumulative contests have been arranged to run between January-March. The first two, running between 0900-1100UTC, will be held on January 27 and February 10.

A 144MHz c.w. contest is being held on SundayJanuary 20 from 1000-1700UTC. It has two sections, single operator fixed station and all others. Why don't you give me a call!

The u.h.f. enthusiast will have to wait until Sunday February 3 for the 430MHz fixed station contest. It is scheduled to run from 1600-2300UTC.

If you fancy putting your feet up and watching the telly, why don't you tune in to the last of the BATC fast or slow scan ATV cumulatives on January 19 & 27. Each session lasts from 1900-2400UTC and is held on any band for which these modes are allowed.

The RSGB Microwave committee have decided to run a series of cumulative contests, for all bands from 3.4GHz upwards. The contests will be held on January 27, February 24 and March 31, between 0900-2100UTC. The aim is to encourage home station operation, especially on 10GHz narrow band, but if you do not have that capability then feel free to take out the wideband gear portable.

The Scandinavian activity contests, as detailed in the January issue of PW will be held on the following dates. Microwaves on January 15 and February 19, 430 MHz on February 12, 144 MHz on February 5,50 MHz activity on January 22 and February 26.

The Derby and District Amateur Radio Society will be holding their annual 144MHz contest on Sunday March 10 from 1300-1700UTC. Using any mode, contestants must exchange callsigns, RST, serial number and county. All contacts score 2 points, except with G3ERD which counts as 10 points.

The final score is the total number of contact points, multiplied by the number of

cuts might force the station to close. The

parent organisation of RCI, the Canadian

the world. At the end of November, RCI

was urging listeners to send letters of

protest to the Canadian Prime Minister,

the Right Honourable Brian Mulroney at

the House of Commons, Ottawa, Canada.

Alternatively, anyone in possession of a

FAX machine can transmit their letter directly on 0101 (from the United Kingdom)

613 957 5636. This plan seems to have

worked as they have a stay of execution

would be the termination of some relay

agreements with the BBC World Service

which uses RCI's Sackville station for

transmissions to North America. RCI has

facilities at the BBC's Daventry site in the

Midlands, Will World Service have to pay

for the Canadian relays, and what will happen to the spare capacity at Daventry ...?

also be in some doubt, with a review likely

The future of Radio Budapest could

A knock-on effect of the closure of RCI

until the end of March 1991

counties worked. Each country outside of the UK is scored as a county. There are two sections, full legal power and low power -30W maximum, with both single or multioperator groupings. Logs, showing Time, Callsign, RST, Serial number and county, must be sent to the DADARS to arrive by March 27

You can obtain a full set of rules from myself on receipt of an s.a.e.

#### **Deadlines**

Please send your letters to reach me by the end of the month. I normally write up the column in the first few days of the following month. Don't forget that I can also receive messages via packet radio at my mailbox GB7TCM.

Photographs of your shack, antennas or any v.h.f. activity are especially welcome. Other pictorial items such as QSL cards, awards, certificates etc.; are also required.

#### Beck-Scatter It has been a strange couple of weeks in the world of international broadcasting, with an announcement in a news bulletin broadcast by Radio Canada International [RCI] on 23 November 1990 that budget **Broadcast Round-up**

Reports to Peter Shore via the PW Editorial Office

Broadcasting Corporation, has had budget cuts forced on to it by the Canadian Federal Government, and the axe should have fallen in early December. Cuts to the order of Can during December or January. Reports from the Foreign Ministry in Budapest suggest \$350 million are being called for, and with RCI costing around Can \$20 million to run that there is unlikely to be a complete shut down, but cuts are likely. Reader J. M. each year, it is a convenient way to find a Dunnett G4RGA, wrote from Wellington proportion of that sum without inconveniencing the domestic audience too in Somerset and seems to have taken exception to the column which appeared in much. RCI has been broadcasting since 1945, and now offers its world-wide December's edition. audience one of the few ways of keeping in 'Your review, under 'Unification' was touch with one of the largest countries in

unusually one-sided, prompting this letter.

'The head of RBI was perfectly correct - not just his facilities but the whole of the GDR has been taken over by West Germany, giving 'reunification' a meaning I was not aware it had until now!

"I should also point out that the BBC; Deutsche Welle, VoA and so on all serve exactly the same purpose as Radio Moscow, Radio Peking, are propaganda stations, a description which sits particularly comfortably on the shoulders of VoA and RFE.

"American short wave magazines also tend to make the same false assumptions, you are not alone."

I certainly would not dispute that a good many of the world's international broadcasters serve as propaganda stations - Radio Free Europe and Radio Liberty have certainly been as guilty as the Eastern Bloc equivalents over the years - indeed what international broadcasting is not some sort of propaganda, whether it is religion from TWR or A Jolly Good Show from BBC World Service. But surely, it's all a question of degree, and I don't think that I would tar all international stations with the same brush - I certainly would not spend as much time listening to the programmes if I thought I was being indoctrinated the whole time.

However, up until a year or two ago, indoctrination was certainly the name of the game of the editors of stations behind the Iron Curtain.

Speaking of indoctrination. I think my postman was as surprised as I was when a magazine was delivered with the latest schedule from VoIRI, the Voice of the Islamic Republic of Iran. It extolled the virtues of the Muslim way of life for women, and I must admit it wasn't as interesting as the latest issue of PW!

A Soviet-Chinese protocol has been signed which provides for relays of Radio Moscow and Radio Beijing programmes on each other's transmitters. Moscow plans to transmit programmes to Australia, many parts of Asia and the Philippines over Radio Beijing's facilities, whilst China will use Moscow's stations for programmes to the Middle East and western Europe.

Reports in the US press in recent weeks suggest that Radio Free Europe and Radio Liberty could be merged with the Voice of America in coming months. This would clearly be advantageous in terms of budgetary considerations, and now that the Cold War has ended, it makes sense that the US needs only one international broadcasting organisation. More news if and when this happens.

#### **European Stations** All times UTC (=GMT)

The Italian Radio Relay Service carries programmes from the United Nations in English on Sundays at 0830 on 9.86MHz.

Radio Netherlands has been testing its new transmitters in Bonaire which are capable of sending single side band (s.s.b.) transmissions, with 21.515MHz used at 1730 on two days in late November, and



etc. They



#### Western Europe Section



#### African Section



For the very latest Broadcast News you can ring RadioLine (compiled by Short Wave Magazine) on 0898 654676.

more tests likely during the rest of the winter period.

A recent edition of the DX programme on Radio Vilnius provided details of the Latvian domestic radio network which may be of interest to readers for some DX work during the winter nights. On medium wave, these transmitters carry the first programme between 0400 and 2300:

Riga on 576kHz with 500kW Kuldiga on 1.350MHz with 50kW Rezekne on 1.422MHz with 50kW

On short wave, Riga on 5.935MHz with 100kW is on during this period, as well as the Mayak Second programme.

The Latvian Second programme is broadcast on medium wave:

Riga on 1.071MHz with 75kW Liepaja on 1.539MHz with 7kW

#### Middle East & African Stations

Events in the continuing civil war in

Chad made the news in early December, and it might be interesting to tune in to Chadian National Radio which uses 4.904MHz, 'variable', from sign-on in the morning at 0430 until a frequency change at 0730, and again in the evening from 1600 until close at 2200. Radio Moundou might be another worthwhile catch, and uses 5.287MHzvariable during the morning from 0500 until 0800 and in the afternoon between 1400 and 1800.

Radio Bardai, a clandestine believed to be based in Libya (a country which was heavily involved in the Chad conflict), used to be heard on 6.009MHz but has been unheard for a year or so.

The VoIRI continues to be heard at 1130 to the Middle East and Asia on 11.79, 11.745, 9.705, 9.685 and 9.525MHz, with a transmission to Europe at 1930 on 9.022 and 6.03MHz. Both of these are in English.

From Liberia, a station has been heard calling itself, "ELBC broadcasting from Monrovia", noted on 7.275MHz between 0800 and 1000.

Radio Rwanda has introduced a new

half-hour English programme which is transmitted at 1430 on 3.33 and 6.055MHz. The programme, which started on November 16, covers news, commentary and music.

#### **Asian and Pacific Stations**

The latest schedule to arrive from Radio Australia offers some suggestions for listening to the station here in Europe with the morning period:

0700-1500 on 21.775MHz 0800-1030 on 15.24MHz 0830-1400 on 17.715**M**Hz

1100-1330 on 15.16MHz 1300-1800 on 17.63MHz 1530-1900 on 13.745MHz

All India Radio's General Overseas Service has English programmes at:

1000-1100 on 21.735, 17.865, 17.387, 15.335 and 15.05MHz

1800-1845 on 11.935MHz

1845-1945 on 11.935, 11.86, 11.62, 9.95, 9.73, 9.665 and 7.412MHz

2045-2230 on 15.265, 11.715, 11.62, 9.91, 9.665 and 7.412MHz

#### The Americas

Radio Havana Cuba is one of the few world-wide broadcasters still to have programmes in the international language of Esperanto. They are broadcast to Europe on Sundays at 1840 on 15.425, 15.22 and 11.95MHz. At 2200 there is another Esperanto broadcast on Sundays on 15.22 and 11.95MHz.

Meanwhile English from the station to Europe is heard daily with two separate programmes which run concurrently for an hour! At 1900 until 2100 the station uses 15.435 whilst at 2000 until 2100, a new programme starts on 11.85MHz. At 2200 there is another broadcast for an hour, this time on 7.215MHz

Heard something interesting? Write to Peter via the PW office.

You can also leave a message on the answering machine after working hours.

## For the latest news of special event stations, rallies, what's on the bands - ring

## Wireless-Line on 0898 654632

#### Up-dated every Friday

Do you want to hear the latest amateur radio news? What DX is about? The latest Satellite information? Mobile Rallies & Events, Times & Cancellations? All amateur radio news finds its way to the PW 'Newsdesk '91' every month - but did you know that by calling 0898-654632, you can get a weekly up-date on the international amateur radio scene?

Running an amateur radio car boot sale this weekend? Spare places at your RAE class? Going on a DXpedition to a remote Island? Operating a special event station this weekend? Call 0202-678558 (answering machine after working hours) or write to Sharon George at the PW 'Newsdesk '91', give her the details and we'll include it in the magazine and Wireless-Line as soon as we can.

Wireless-Line - Your connection to Amateur Radio and news of your hobby. Call 0898-654632 Now - for your latest up-date on the

Calls charged at 33p off-peak. 44p at all other times, News & Information prepared by the staff of PW Publishing Ltd, Enefco House, The Quay, Poole, Dorset BH15 1PP.



THE UP-TO-DATE NEWS & INFORMATION SERVICE FOR THE LISTENING ENTHUSIAST



RADIO LINE



0898 654676

UPDATED EVERY SATURDAY



For the listening enthusiast Radio Line - prepared by the staff of Short Wave Magazine - provides up-to-date information on all aspects of the listening hobby. By calling 0898-654676 you'll hear the latest news on scanning, broadcast bands, airband topics, propagation, rallies, utility listening, satellites, TV DXing, it's all there.

What's the latest on the bands? Call Radio Line to find out. Up-dated every Saturday - it's the number for every listening enthusiast to tune into!

If you have information for Radio Line, call Dick Ganderton or Elaine Richards on 0202-678558. (answering machine after working hours).

Calls charged at 33p per minute off-peak, 44p per minute at all other times. Information prepared by the staff of PW Publishing, Enefco House, The Quay, Poole, Dorset BH15 1PP.



## NO BOOK SERVICE



The books listed have been selected as being of special interest to our readers. They are supplied from our editorial address direct to your door. Some titles are overseas in origin.

#### **HOW TO ORDER**

POST AND PACKING; add 85p for one book, £1.20 for two or more books, orders over £30 post and packing free, (overseas readers add £1.50 for one book, £3.00 for two or more for surface mail postage) and send a postal order, cheque or international money with your order (quoting book titles and quantities) to PW Publishing Limited, FREEPOST, Enerco House, The Query, Poole, Dorset BH151PP, Please make your cheques payable to Practical Wireless, payment by Access, Mastercard, Eurocard or Visa also accepted on telephone orders to Poole (0202) 665524. Books are normally despatched by return of post but please allow 28 days for delivery. Prices correct at time of going to press. Please note: all payments must be made in Sterling.

#### \* A recent addition to our Book Service.

#### O/P = Out of print, O/S = Out of stock.

#### **RADIO**

AIR & METEO CODE MANUAL

10th Edition. Jeers (Kingwarksta

Obstailed descriptions of the World Meteorological Organisation Global
Telecommunication System operating FAX and RTTY meteo stations, and its
message format with decoding examples. Also detailed description of the
Acronautical Fixed Telecommunication Network amongst others. 289 pages 215.88

BETTER RADIO/TV RECEPTION
A. Nailawalla, A. T. Cushen and B. D. Clark
An Australian book giving guidance and advice to listeners seeking reliable reception of distant radio stations, and to DX listening hobbyists. 134 pages. 29.35

#### PASSPORT TO WORLD BAND RADIO 1981

This book gives you the information to explore and enjoy the world of broadcast band istaning. Includes features on different international radio stations, receiver reviews and advice as well as the hours and languages of broadcast stations by frequency. 398 pages. £13.95

#### SCANNERS (Third Edition)

A guide for users of scanning receivers, covering hardware, antennas, accessories, frequency allocations and operating prodedures. 245 pages. £2.55

The companion to Scanners, this provides even more information on the use of the v.h.f. and u.h.f. communications band and gives constructional details for accessories to improve the performance of scanning equipment.

216 pages. £3.55

#### SHORT WAVE RADIO LISTENERS' HANDBOOK

Arthur Miller In easy-to-read and non-technical language, the author guides the reader through the mysteries of amateur, broadcast and CB transmissions. 207 pages. \$7.88

#### RADIOTELETYPE CODE MANUAL

RADIOTELETYPE CODE MANUAL

16th Edition. Joeng Kingerinas

This book gives detailed descriptions of the characteristics of telegraph
transmission on short waves, with all commercial modulation types including
voice frequency telegraphy and commercial modulation on all RTTY systems
and c.w. alphabets. 36 pages. 20.00

THE SATELLITE EXPERIMENTER'S HANDBOOK (USA)
A guide to understanding and using amateur radio, weather and TV broadcast satellites. 207 pages. £7.50

#### 1834 OFFICIAL SHORT WAVE RADIO MANUAL

Edited by Hugo Gernsback
A fascinating reprint from a bygone ege with a directory of all 1934 s.w. receivers,
servicing information, constructional projects, circuits and ideas on building
vintage sets with modern parts. 260 pages. £16.15

HIGH POWER WIRELESS COUPPIEDT
Articles from Practical Electricity 1916-11
Edited by Heary Warter Young
A reprint of interesting practical articles from the early days of radio.
99 pages: £5.85

#### **BEGINNERS**

#### AN INTRODUCTION TO RADIO DIZING (BPS1)

R. A. Peefeld

How to find a particular station, country or type of broadcast and to receive it as

BEGINNER'S GUIDE TO RADIO 9th Edition. Gerdon J. King Radio signals, transmitters, receivers, antennas, components, valves and semiconductors, CB and amateur radio are all dealt with here. 266 pages. £7.95

#### ELECTRONICS SIMPLIFIED - CRYSTAL SET CONSTRUCTION (BP92). F.

A. Wilsoe Especially written for those who wish to take part in basic radio building. All the sets in the book are old designs updated with modern components. 72 pages. £1.75

## THE SIMPLE ELECTRONICS CIRCUIT AND COMPONENT'S Book One (BP62) The aim of this book is to provide an in-expensive but comprehensive introduction to modern electronics. 209 pages: £3.50

#### **TELEVISION**

THE ATV COMPENDIUM

Milks Weeding G610M

This book is for those interested in amateur television, particularly the home construction aspect. There is not a 70cm section as the author felt this is covered in other books. Other fields, such as 3cm TV, are covered in depth. A must for the practical ATV enthusiast. 104 pages. £3.00

#### AN INTRODUCTION TO SATELLITE TELEVISION (BP195) F. A. Wilson

F. A. Wilsoa
Answers all kinds of questions about satellite television. For the beginner thinking about hiring or purchasing a satellite TV system there are details to help you along. For the engineer there are technical details including calculations, formulae and tables. 104 pages. 55.96

#### A TV-OXERS HANDBOOK (BP176)

R. Bunney
Information on transmission standards, propagation, receivers including multi-standard, colour, satellites, antennas, photography, station identification, interference etc. Revised and updated 1986. 87 pages. £5.36

GUIDE TO WORLD-WIDE TELEVISION TEST CARDS
Edition 1. Keith Hamer & Garry Smith
Completely revised and expanded, this is a handy reference book for the DXTV
enthusiast. Over 200 photographs of Test Cards, logos, etc., world wide. 60pages.
24 sec.

SATELLITE TELEVISION INSTALLATION GUIDE
2nd Edition. John Breads
A practical guide to satellite television. Detailed guidlines on installing and
aligning dishes based on practical experience. 56pages. £11.95

#### THEORY

COMMUNICATION (BPS)
Elements of Electronics Book 5
F. A. Wilson
Fundamentals of line, microwave, submarine, satellite, digital multiplex, radio and telegraphy systems are covered, without the more complicated theory or mathematics. 266 pages E256

#### FILTER HANDBOOK A practicel design guide

A practical book, describing the design process as applied to filters of all types. Includes practical examples and BASIC programs, 195 pages. \$25.00

#### FROM ATOMS TO AMPERES

F.A.Wilson Explains in simple terms the absolute fundamentals behind electricity and electronics. 244pages. E3.50

AUDIO (Elements of electronics - book 6)
F. A. Wilson
This book studies sound and hearing, and examines the operation of microphones, loudspeakers, amplifiers, oscillators, and both disk and magnetic recording, Intended to give the reader a good understanding of the subject without getting involved in the more complicated theory and mathmatics. 320 pages. 53.56

#### PRACTICAL ELECTRONICS CALCULATIONS AND FORMULAE (BP53)

PRACTICAL ELECTRUPING WASHINGTON, The electronics enthusiast. There is a strong practical bias and higher mathematics have been avoided where possible. 249 pages. £3.95

SOLIO STATE DESIGN FOR THE RADIO AMATEUR
Wes Hayward W7ZOI and Doeg DeMaw W1FB
Back in pinit by popular demand! A revised and corrected edition of this useful
reférence book covering all aspects of solid-state design. 256 pages. £18.95

#### The ARRL ELECTRONICS DATA BOOK

Oceg DeMaw WIFB
Back by popular demand, completely revised and expanded this is a handy
reference book for the r.f. designer, technician, amateur and experimenter.
260 pages 28.95

#### A BEGINNERS GUIDE TO MODERN ELECTRONIC COMPONENTS

(BP285)
R.A. Peefold
This book covers a wide range of modern components. The basic functions of the components are described, but this is not a book on electronic theory and does not assume the reader has an in-depth knowledge of electronics. It is concerned with practical aspects such as colour codes, deciphering code numbers and the suitability. 164 pages. E3.95

#### **EVERYDAY ELECTRONICS DATA BOOK**

Mike Tooley in Baluable source of information of everyday relevance in the world of electronics. It contains not only sections which deal with the essential theory of electronic circuits, but it also deal with a wide range of practical electronic applications. 250 pages: 218.55

#### **LISTENING GUIDES**

## AIR BAND RADIO HANDBOOK (3rd Edition) David J. Smith

Listen to conversations between aircraft and ground control. The author, an air traffic controller, explains more about this listening hobby. 174 pages. £6.39

David Adair
Aguide to air traffic control with maps, drawings and photographs explaining how aircraft are guided through crowded airspace. 176 pages. Q/P

DIAL SEARCH

8th Edition (With Updates), George Wilcox
The listener's check list and guide to European broadcasting. Covers m.w., l.w.,
v.h.f. and s.w., including two special maps. 54 pages. £3.65

#### FLIGHT ROUTINGS 1890

T.T.Williams
(klentifies the flights of airlines, schedule, charter, carge and mail, to and from the UK and Eire and overflights between Europe and America. 104 pages. £4.95 **GUIDE TO BROADCASTING STATIONS** 

29th Edition 1989/99. Phillip Derrington
Frequency and station data, receivers, antennas, Latin American Oxing, reporting, computers in radio, etc. 240 pages £3.55

#### GUIDE TO FACSIMILE STATIONS 10th Edition

Joen Klingendess

This manual is the basic reference book for everyone interested in FAX. Frequency, callsign, name of the station, ITU country/geographical symbol, technical parameters of the emission are all listed. All frequencies have been measured to the nearest 100Hz. 318 pages £14.00

#### **GUIDE TO FORMER UTILITY TRANSMISSIONS**

3rd Edition. Joerg Klingentusa
Built on continuous monitoring of the radio spectrum from the sixties until the
recent past. A useful summary of former activities of utility stations providing
information in the classification and identification of radio signals. 126 pages. £8.06

#### GUIDE TO UTILITY STATIONS

Sth Edition. Joeng Kliegenfess
This book covers the complete short-wave range from 3 to 30MHz plus the adjacent frequency bands from 0 to 150kHz and from 1.6 to 3MHz. It includes dateils on all

types of utility stations including FAX and RTTY. There are 15802 entries in the frequency list and 3123 in the alphabetical callsign list plus press services and meteorological stations. 502 pages. £19.00

#### HE OCEANIC AIRBAND COMMINICATIONS

AF CELANIC AND AND LOWING THE REPORT OF THE

Revised and updated in 1988, this book shows the site, country, frequency/ wavelength and power of stations in Europe, the Near East and N. Africa, North and Latin America and the Caribbean, plus short wave stations worldwide. 128 pages. O/P

#### MARINE UK RADIO FREQUENCY GUIDÉ

A complete guide to the UK s.w. and v.h.f. marine radio networks Useful information, frequency listings and the World Marine Coastal Phone Stations. 62 pages. £4.35

#### NEWNES SHORT WAVE LISTENING HAND BOOK Joe Pritchard GIUQW

Joe Pritchard 61UQW
A technical guide for all short wave listeners. Covers construction and use of sets for the s.w.l. who wants to explore the bands up to 30MHz. 288pages. £12.95

THE COMPLETE VHF/UHF FREQUENCY GUIDE
Updated 1996
This book gives details of frequencies from 26-2250MHz with no gaps and who
uses what. Rocently updated, there are chapters on equipment requirements as
well as antennas, etc. 68 pages. £3.95

THE INTERNATIONAL VHF FM GUIDE
7th Edition. Julian Baldwin GSUHK and Kris Pertridge GSAUU
The latest edition of this useful book gives concise details of repeaters and beacons worldwide plus coverage maps and further information on UK repeaters.
70 pages. £2.85

#### THE POCKET GINDS TO RTTY AND SAX STATIONS.

Bill Lawer

A handy reference book listing RTTY and FAX stations, together with modes and other essential information. The listing is in ascending frequency order, from 1.6 to 27.1MHz. 46 pages £2.55

#### SHORT WAYE LISTENERS CONFIDENTIAL FREQUENCY LIST

Covering the services and transmission modes that can be heard on the bands between 1.635 and 29.7MHz. 20195

YHF/UHF AIRBAND FREQUENCY BUIDE (Updated)
A complete guide to the airband frequencies including how to receive the signals, the frequencies and services, VOLMET and much more about the interesting subject of airband radio. 34 pages. 63.55

WORLD RADIO TV HANOBOOK 1990
Country-by-country listings of long, medium and short wave broadcast and TV stations. Receiver test reports. English language broadcasts. The s.w.l.'s 'bible' 576 pages. Q/P

#### **INTERFERENCE**

#### INTERFERENCE HANDBOOK (USA) William R. Nelson WASFQG

How to locate and cure r.f.i. for radio amateurs, CBers and TV and stereo owners. 253 pages. £8.75

RADIO FREQUENCY INTERFERENCE (USA)
What causes (f.i)? Are all (f.i. problems difficult, expensive and time-consuming to cure? These questions and many more are answered in this book.

84 pages: 24.39

#### **AMATEUR RADIO**

The ARRL UHF/Microwave Experimenter's Menuel Various Authors
A truly excellent manual for the keen microwave enthusiast and for the budding 'microwaver'. With commounts from over 20 specialist authors. Chapters covering techniques, theory, projects, methods and methematics. A must for your bookshelf!
446 pages: £13.58

#### AMATEUR RADIO CALL BOOK (RSG8)

Spring Edition
Now incorporates a 48-page section of useful information for amateur radio enthusiasts. 310 pages. £7.70

#### AMATEUR RADIO SATELLITES the first 25 years r C. Gee GZUK

Arther C, Gee GZUK
This souvenir publication mainly a pictorial account of the pattern of developments which have occurred over the last 25 years 34 pages, £2.25 AN INTRODUCTION TO AMATEUR RADIO (BP257)

I. D. Poole This book gives the newcomer a comprehensive and easy to understand guide through amateur radio. Topics include operating procedures, jargon, propagation and setting up a station. 150 pages. £1.50

HINTS AND KINKS FOR THE RADIO AMATEUR Edited by Charles L. Hutchieson and David Newkirk A collection of practical ideas gleaned from the pages of QST magazine. 152 pages. 24.95

HOW TO PASS THE RADIO AMATEURS' EXAMINATION (RSG8)
Clive Smith G4FZH and George Benbow G3HB
The background to multiple choice exams and how to study for them with sample
RAE papers for practice plus maths revision. 88 pages. 23.20 PASSPORT TO AMATEUR RADIO

#### Peprinted from PW 1981-1982 The famous series by GW3JGA, used by thousands of successful RAE candidates

in their studies. Plus other useful articles for RAE students 96 pages £1.58

PRACTICAL IDEAS FOR RADIO AMATEURS lan Poole G3YWX
Offers a wealth of hints, tips and general practical advice for all transmitting amateurs and short wave listeners. 128 pages £5.95

PRACTICAL GUIDE TO PACKET OPERATION IN THE UK Mike Mansfield GEAWD

Aimed at all user of packet mode being an excellent introduction and reference manual. Spiral bound to lay flat 70 pages A4 sized. £6.00

RADIO AMATEUR'S GUIDE TO RADIO WAVE PROPAGATION (MF Bends). F. C. Judd GZBCX
The how and why of the mechanism and varietions of propagation in the h.f. hands. 144 pages. £8.95

THE 1990 ARRL HANDBOOK FOR THE RADIO AMATEUR
This is the 66th edition of this very useful hardback reference book. Updated throughout it has several new sections covering oscilloscopes, spectrum analysers, digital frequency synthesis, phase-noise measurement and new constructional projects. 1200 pages. 0/\$

\*THE ARRL OPERATING MANUAL Another very useful book from the ARRL. Although writen for the American radio amateur, this book will elso be of use and interest to the UK amateur. 684 pages \$12.95

THE ARRL SATELLITE ANTHOLOGY
The best from the Amateur Satellite News column and articles out of 31 issues of DST have been gestmend together in this book. The latest information on DSCARs of through 13-as well asd the RS satellites is included. Operation on Phase 3 satellites (DSCAR 10 and 13) is covered in datail. 97 pages. £4.95

THE COMPLETE DX'ER Bob Locher W9KNI

Now back in print, this book covers equipment and operating techniques for the DX chaser, from beginner to advanced. 187 pages £7.85

THE RAE MANUAL (RSGB)
G.L.Benbow G3HB
The latest edition of the standard eid to studying for the Radio Amateurs'
Examination. Updated to cover the latest revisions to the syllabus.
132 pages E6.29

THE RADIO AMATEUR'S DX GUIDE (USA)
15th Edition
The guide contains information not easily obtained elsewhere and is intended as an aid and quick reference for all radio amateurs interested in DX.
38 pages: £2.85

THE RADIO AMATEUR'S QUESTIONS & ANSWER REFERENCE MANUAL 4th Edition. R. E. G. Petri GBCC.
This book has been compiled especially for students of the City and Guilds of London Institute RAE. It is structured with carefully selected multiple choice questions. to progress with any recognised course of instruction, although is is not intended as a text book. 280 pages. £7.95

ALL ABOUT VHF AMATEUR RAOIO (USA)
W. I. OIT WISSAI
VHF/UHF propagation, including moonbounce and satellites, equipment and antennas. 172 pages. £7.95.

YOUR GATEWAY TO PACKET RADID

YOUR GATEWAY TO PACKET RADID
Stan Horzeps WAILOU
What is packet radio good for and what uses does it have for the 'average' amateur?
What are protocols? whre, why, when? Lots of the most asked questions are answered in this useful book. It included details of networking and space comunications using packet. 278 pages. £7.85

#### **MAPS**

RAGIO AMATEUR'S MAP OF NORTH AMERICA(USA)
Shows radio amateur prefix boundaries, continental and zonal bound
760 x 636mm #2.95

IARU LOCATOR MAP OF EUROPE DARC
This multi-coloured, plastics laminated, map of Europe shows the AIRU
('Medidenhead') Locator System. Indispensible for the v.h.f. and u.h.f. OXer.
652 x 872mm. E5\_25

RAGID AMATEUR'S PREFIX MAP OF THE WORLD (USA)
Showing prefixes and countries, plus listings by order of country and of prefix
1014 x 711mm. £2.95

RADIO AMATEUR'S WORLD ATLAS (USA)
Seventeen pages of maps, including the world-polar projection. Also includes the table of allocation of international callsign series. £3.50

#### **DATA REFERENCE**

DIGITAL IC EQUIVALENTS AND PIN CONNECTIONS (BP146)

A. Michaels
Equivalents and pin connactions of a populer selection of European, American and Japanese digital i.c.s. 256 pages. O/P

INTERNATIONAL DIODE EQUIVALENTS QUIDE (BP100)

A. Michaels
Possible substitutes for a large selection of many different types of semiconductions. 144 pages. 0/P.

INTERNATIONAL TRANSISTOR EQUIVALENTS GUIDE (BP85)

A Michaels
Possible substitutes for a popular selection of European, American and Japanese transistors. 320 pages. 23.50

LINEAR IC EQUIVALENTS AND PIN CONNECTIONS (BP141)

Equivalents and pin connections of a popular selection of European, American and Jepenese lineer i.c.s. 320 pages. **0/P** 

**NEWNES AUDIO & HI-FI ENGINEER'S POCKET BOOK** 

Vivian Cape!
This is a concise collection of practical and relevant data for anyone working on sound systems. The topics covered include microphones, gramaphones, CUs to name a few. 190 pages. Hardback. 23.65

NEWNES COMPUTER ENGINEER'S POCKET 800K
This is an invaluable compendium of facts, figures, circuits and data and is indispensable to the designer, student, service engineer and all those interested in computer and microprocessor systems. 203 pages Hardback 29.95

NEWNES ELECTRONICS POCKET BOOK 5th Edition

Presenting all aspects of electronics in a readable and largely non-mathemetical form for both the enthusiast and the professional engineer.

315 pages. Hardback £8.55

NEWNES RADID AND ELECTRONICS ENGINEER'S PDCKET BODK 18th Edition. Keith Brindley

Useful data covering math, abbreviations, codes, symbols, frequency bands/ allocations, UK broadcasting stations, semi-conductors, components, etc. 325 pages. Hardback £3.95

**NEWNES TELEVISION AND VIDEO ENGINEER'S POCKET BOOK** 

Eugene Trusney
This is a valuable reference source for practitioners in "entertainment" electronic equipment. It covers TV reception from v.h.f. to s.h.f. display tubes, colour camera technology, video recorder and video disc equipment, video text and hi-fi sound. 323 pages. Hardback O/P

POWER SELECTOR GUIDE (BP235)
J. C. J. Ven de Ven
This guide has the information on all kinds of power devices in useful categories
(other than the usual alpha numeric sort) such as voltage and power properties
making selection of replacements easier. 160 pages. £4.95

TRANSISTOR SELECTOR GUIDE (BP234)

J. C. J. Van de Ven
This gwide has the information on all kinds of transistors in useful categories (other
than the usual alpha numeric sort) such as voltage and power properties making
seletion of replacements easier. 192 pages. O/P

#### **FAULT FINDING**

ARE THE VOLTAGES CORRECT?
Reprinted from PW 1982-1993
How to use a multimeter to fault-find on electronic and radio equipment, from simple resistive dividers through circuits using diodes, transistors, i.e. s and valves.
Advance: #14 Agrees #

GETTING THE MOST FROM YOUR MULTIMETER (BP239)

R. A. Peanfold
This book is primarily aimed at beginners. It covers both analogue and digital
multimeters and their respective limitations. All kinds of testing is explained too.

No previous knowledge is required or assumed 102 pages. £2.95

MORE ADVANCED USES OF THE MULTIMETER BP265

RLA. Peafold
This book is primarily intended as a follow-up to BP239. Getting the most from your Multimeter. By using the techniques described in this book you can test and analyse the performance of a range of components with just a multimeter (plus a very few inexpensive components in some cases). The simple add ons described extend the capabilities of a multimeter to make it even more useful.

85 pages. £2.95.

OSCILLOSCOPES, HOW TO USE THEM, HOW THEY WORK 3rd Edition

lan Nickman
This book describes oscilloscopes ranging from basic to advanced models and the accessories to go with them. £12.55

PRACTICAL HANDBOOK OF VALVE RADIO REPAIR
Chas E. Miller
The definite work on repairing and restoring valved broadcast receivers dating from the 1930s to the 60s. Appendices giving intermediate frequencies, valve characteristic data and base connections. 230 pages. Hardback E20.00

TRANSISTOR RADIO FAULT FINDING CHART (BP70) C. E. Miller

Used properly, should enable most common faults to be traced reasonably quickly. Selecting the appropriate fault description at the head of the chart, the reader is led through a sequence of suggested checks until the fault is cleared. 635 x 455mm (approx). 00.55

#### CONSTRUCTION

COIL DESIGN ANO CONSTRUCTION MANUAL (BP 160) B.B. Benbani

Covering h.f. coils to power transformers this 100 page pocket sized book is crammed full of information and tables for the constructor, \$10 x 175mm 100 pages \$2.50

FURTHER PRACTICAL ELECTRONICS CALCULATIONS AND FORMULAE

(BP144)
F. A. Wilson
Covering Maths, digital maths, electrostatics, electromagnetics and all forms of electronic calculations, with many worked examples, of amplifiers, noise, feedback stc. 450 pages, 110 x 175mm £4.95

HOW TO DESIGN AND MAKE YOUR OWN P.C.B. (BP121)

Designing or copying printed circuit board designs from magazines, including photographic methods. 80 pages. £2.50

INTRODUCING ORP

INTRODUCING CUP

Collected articles from PW 1983-1995

An introduction to low-power transmission, including constructional details of designs by Rev, George Dobbs GRIAV for transmitters and transceivers from Top Band to 14MHz, and test equipment by Tony Smith G4FAI. 64 pages. £1.50

MORE ADVANCED POWER SUPPLY PROJECTS (BP15

R. A. Penfold

The practical and theoretical aspects of the circuits are covered in some detail. Topics include switched mode power supplies, precision regulators, dual tracking regulators and computer controlled power supplies, etc. 92 pages 22.95

POWER SUPPLY PROJECTS (8P76)

R. A. Penfold

This book gives a number of power supply designs including simple unstabilistypes, fixed voltage regulated types and variable voltage stabilised designs, 91 pages. £2.58

PRACTICAL POWER SUPPLIES
Collected articles from PW 1978-1985
Characteristics of batteries, transformers, rectifiers, fuses and heatsinks, plus designs for exemptoy finainsforiven power supplies, including the PW\* Marchwood\* giving a fully stabilised and protected 12V 30A d.c. 48 pages. £1.25

CRP MOTEBOOK
Doug DeMaw W1FB
This book deals with the building and operating of a successful DRP station. Lots of advice is given by the author who has spent years as an ardent DRPer. All the text is easy-to-reed and the drawings large and clear. 77 pages. £4.95

TEST EQUIPMENT CONSTRUCTION

R.A.Padfold

Describes, in detail, how to construct some simple and inexpensive, but extrer useful, pieces of test equipment. 104 peges. 22.55

50 (FET) FIELD EFFECT TRANSISTOR PROJECTS
F.G.Rayer
50 circuits for the s.w.l., radio amateur, experimenter or audio enthusiast using f.e.t.s. 104 pages. 22.55

#### **ANTENNAS (AERIALS)**

AERIAL PROJECTS (BP165)
Practical designs including active, loop and ferrite antennas plus accessory units.
96 pages. 22.50

ALL ABOUT CUBICAL QUAD ANTENNAS (USA) W. I. Orr W6SAI & S. D. Cowen W2LX

Theory, design, construction, adjustment and operation of quads. Duads vs. Yagis. Gain figures. 109 pages. £5.50

ALL ABOUT VERTICAL ANTENNAS (USA)
W.I. OT W6SAI 8 S. D. Cowen W2LX
Theory, design, construction, operation, the secrets of making vertical w
191 pages. £7.50

AN INTRODUCTION TO ANTENNA THEORY (BP196)

A. C. Wright

This book deals with the basic concepts relevant to receiving and transmitting antennas. Lots of diagrams reduce the amount of methematics involved.

ANTENNA IMPEDANCE MATCHING Wilfred N. Caron

Proper impedance matching of an antenna to a transmission line is of concern to antenna engineers and to every radio amateur. a properly matched antenna as the termination for a line minimises feed-line losses. Power can be fed to such a line vernment to a mine immunistation to the state of the stat

BEAM ANTENNA HANDBOOK (USA)
W.I. Orr WESAL& S. D. Coven WZLX
Design, construction, adjustment and installation of h.f. beam antennas.
130 pages. EE.75

\*NOVICE ANTENNA NOTEBOOK

Ooug DeMaw WITB

Another book from the pen of WITB, this time offering "new ideas for beginning hars". All the drawings are large and clear and each chapter ends with a glossary of terms. 130 pages. £5.95

DUT OF THIN AIR
Collected Antenna Articles from PW 1977-1980
Including such favourites as the ZL Special and "2BCX 16-element beams for 2m, and the famous "Sim Jim", designed by fred Judd G2BCX. Also features systems for Top Band, medium wave/long wave loop designs and a v.h.f. direction finding loop. Plus terms on propagation, accessories and antenna design.
80 pages. £1.80

SIMPLE, LOW-COST WIRE ANTENNAS FOR RADIO AMATEURS (USA) W. I. Orr WESAI & S. D. Cowan WZIX Efficient antennas for Top Bard to Zm, including "invisible" antennas for difficult station locations. 191 pages. £8.75

THE ARRL ANTENNA 800K (USA) 15th Edition
A station is only as effective as its antenne system. This book covers propagation, practical constructional details of almost every type of antenna, test equipment and formulas and programs for beam heading calculations. £12.35

THE ARRL ANTENNA COMPENDIUM (USA)
Volume One
Fascinating and hitherto unpublished material. Among the topics discussed are
quads and loops, log periodic arrays, beam and multi-band antennas, verticals and
reduced size antennas. 175 pages. £7.50

WIRES & WAVES
Collected Anteana Articles from PW 1988-1984
Antenna and propagation theory, including NBS Yagi design data. Practical designs for antennas from madeium waves to microwaves, plus accessories such as a.t.u.s., s.w.r. and power meters and a noise bridge. Dealing with TVI.

WIFB'S ANTENNA NOTEBOOK
Doug DeMaw WIFB
This book provides lots of designs, in simple and easy to read terms, for simple wire and tubing antennas. All drawings are large and clear making construction much easier. 124 pages. 25,95

25 SIMPLE AMATEUR BAND AERIALS (BP125)
E. M. Noll
How to build 25 simple and inexpensive aerials, from a simple dipole through beam and triangle designs to a mini-rhombic. Dimensions for specific spot frequencies including the WARC bends. 80 pages. £1.95

25 SIMPLE INCOOR AND WINDOW AERIALS (BP136)

Designs for people who live in flats or have no gardens, etc., giving surprisingly good results considering their limited dimensions. 64 pages. £1.75

25 SIMPLE SHORT WAVE BROADCAST BAND AERIALS (BP132)

Designs for 25 different aerials, from a simple dipole through helical designs to a multi-band umbrella. 80 pages. £1.95

25 SIMPLE TROPICAL AND MW BANO AERIALS (BP145)

Simple and inexpensive aerials for the broadcast bands from medium wave to 49m. 64 pages. £1.75

THE RADIO AMATEUR ANTENNA HANDBOOK
William 1. Drr WSSAI & Stuart. D. Cowae WZLX
Yagi, quadi, I-p, vertical, horizontal and "sloper" antennas are all covered.
Also towers, grounds and rotators. 190 pages. £8.75

COMPUTING

AN INTRODUCTION TO COMPUTER COMMUNICATIONS (BP177)
R. A. Penfold
Details of various types of modem and their applications, plus how to interconnect
computers, modems and the telephone system. Also networking systems and
RTTY. 96 pages. £2.95

AN INTRODUCTION TO COMPUTER PERIPHERALS (BP170)

Covers a wide range of computer peripherals such as monitors, printers, disk drives, cassette recorders, modems, etc., explaining what they are, how to use them and the various types of standards. 80 pages. **D/P** 

NEWNES AMATEUR RADIO COMPUTING HANOBOOK
Joe Pritchard GIUOW
Shows how radio amateurs and short wave listeners can "listen" to signals by reading text on a computer screen. This book also covers the aplication of computers to radio housekeeping jobs such as log-keeping, IDSL cards, satellite predictions and antenna design as well as showing how to control a radio with the computer. 368pages. £14,95

#### MORSE

INTRODUCING MORSE
Collected Articles from PW 1982-1995
Ways of learning the Morse Code, followed by constructional details of a variety of keys including lambic, Triambic, and an Electronic Bug with a 528-bit memory.
48 pages E.19.

THE SECRET OF LEARNING MORSE CODE

Mark Francis
Designed to make you proficient in Morse code in the shortest possible time, this book points out many of the pitfalls that beset the student.

87 pages: £4.95

The prepaid rate for classified advertisements is 42 pence per word (minimum 12 words), box number 60p extra. Semi-display setting £13.90 per single column centimetre (minimum 2.5cm). Please add 15% VAT to the total. All cheques, postal orders, etc., to be made payable to Practical Wireless. Treasury notes should always be sent by registered post. Advertisements, together with remittance should be sent to the Classified Advertisement Dept., Practical Wireless, Enefco House, The Quay, Poole, Dorset BH15 1PP. Telephone (0202) 676033.

# Classifie

Whilst prices of goods shown in advertisements are correct at the time of going to press, readers are advised to check both prices and availability of goods with the advertiser before ordering from noncurrent issues of the magazine

#### Receivers

B.F.O. KITS, resolves single-side band on almost any radio, £14.95. Also Steepletone FM/AIR/MW £9.95. CORRIGAN RADIOWATCH, 7 York Street, Ayr KA8 8AR.

G3LLL for ICOM & YAESU - BUT Holidays? Phone first! Also CW Filters FT101ZD, 902, 707 & 102 £40 P.P. - Valves & Mod kits 101E, etc. - P.X. Commission sales. HOLDINGS AMATEUR ELECTRONICS, 45 Johnson Street, Blackburn BB2 1EF. Tel: (0254) 59595.

EDDYSTONE 40A Noise Measuring Test Sets. in strument grade HF receive 130kHz-32MHz AM/SSB/CW solid state, batt/mains, internal loop, whip or external antenna. Superb calibrated front end attenuator, built-in noise calibrator, usable for DF. Ideal for EMC tests, also general purpose HF Rx, Good condition, with full manuals: £150. GAREXELECTRONICS, STATION YARD, SOUTH BRENT, SOUTH DEVON, TQ10 9AL Tel: (0364) 72770 Fax: (0364) 72007.

OSCILLOSCOPE EX-MOD Double Beam with lead and manual £60.00, new Larkspur morse keys £12.00. A range of Amstrad and Spectrum Computers. New ex-MOD whip antennas will tune to 2M £5.50, large selection of war and post war manuals. All prices include P&P. Tel: Wolverhampton 20315.

#### **SERVICE MANUALS** from £1.50

Akai VS-9300eg/ek Video	£2.00
BRC 200 seriesColour TV	£3.00
Fidelity VTR1000Video	£1.50
GEC V4000H Video	£2.50
GEC McMichael V4002H Video	£1.50
Hitachi VT-7000EVideo	£1.50
Hitachi VT-TU70EVideo	£1.50
Hitachi A-V70EVideo	£1.50
Mitsubishi HS200B Video	£1.50
Mitsubishi HS300B Video	£2.00
Technics SL-P2CD player	£2.00
Technics SL-D310/(K) Turntable	£2.00
Technics SL-BD21 Turntable	£2.00
Others available from 50p, send larg	0 5.0.0.

Cheques payable to PWP Ltd. Box No. 21. PW Publishing Ltd., Enefco Ho The Quay, Poole, Dorset BH15 1PP.

Name .....

Address .....

#### Service Sheets and Servicing

**ACCESS** MASTERCARD

#### **TECHNICAL INFORMATION SERVICES (PW)**

VISA **EUROCARD** 

TERCARD 76 Church St., Larkhall, Lanarkshire ML9 1HE Immediate quotes - Phone 0698 884585 Mon-Fri 9-5, 0698 883334 any other time IMMEDIATE DESPATCH OF ALL Phone Orders by ACCESS, VISA, etc. or to Listed Custom

WORLD'S LARGEST COLLECTION OF SERVICE MANUALS ... from £3.50 to £50 ... Most unobtainable elsewhere Every issued FULL SIZE SERVICE SHEET in stock; CTVs or Combinations £3.50/Singles £2.50 Plus :SAE LSAE for any Quotation, plus huge FREE Catalogue, STREE Review, Pricelists, etc. For £3 ... Comprehensive Service Manuals & Sheets Catalogues PLUS 1989 Chassis Guide & £4 Vouchers pectrum Repair & Service Guide £5.00. Video Recorders Service Guide 3rd Ed £20.00 Giant Collection of 10 Huge 8inders covering all main CTVs to end 1989, (FREE Updating) £265

Available for most Video Recorders, Colour & Mono Televissions, Cameras, Test Equipment, Ameteur Radio, Vintage Valve Wireless, Any Audio, Music Systems, Computers, Kitchen Appliances, etc.

Equipment from the 1930s to the present and beyond. Over 100 000 models stocked, orignals and photostats. FREE catalogue Repair and Data Guides with all orders.

MAURITRON TECHNICAL SERVICES (PW), 8 CHERRY TREE ROAD, CHINNOR, OXON, OX9 4QY

MAURITRON TECHNICAL SERVICES (PW), 8 CHERRY TREE ROAD, CHINNOR, OXON, OX9 4QY Tel: (0844) 51694 Fex: (0844) 52554

TECHNICAL MANUALS, AR88, CR100, R210, HR0, £4 each. Circuits only 150 pence, plus SAE, lists thousands. BENTLEY, 27 De Vere Gardens, Ilford, Essex IG1 3EB. Phone 081-554 6631.

#### NOTICE TO **ADVERTISERS**

Would intending existing advertisers please note that Practical Wireless has an editorial policy not to accept advertising for surveillance and 'bugging' transmitting and receiving equipment.

#### **TEST EQUIPMENT MAINTENANCE**

Spare Parts, Service Manuals and a comprehensive repair service now available for all makes of Test Equipment (Scopes, Generators, PSUs, AVOs, Counters, DMMs, etc. etc.),

We support equipment manufactured by over 100 different companies.

New secondhand Test Equipment also supplied. Valves & Misc Components also supplied.

Trade Enquiries welcome. No minimum order charge

#### **HESING TECHNOLOGY**

41 Bushmead Road, Eaton Socon, St Neots, Cambs PE19 3BT Tel: (0480) 214488 (anytime) 216870 (eves).

#### RACK CHASSIS

#### FOR THE CONSTRUCTOR UNITS ARE CONSTRUCTED OF

ALL ALUMINUM PARTS
FRONT & REAR PANELS ARE
CLEAR BRUSHED ANODIZED
THE BALANCE OF PARTS ARE
BLACK BRUSHED ANODIZED
UNITS SHAPPED PLAT
UNITS SHAPPED PLAT
UNITS SHAPPED PLAT UNABSEMBLED
SEND FOR FREE CATALOG OF
SHEET METAL BOXES, RACK CHASSIX
RACK PANELS, SHEET METAL
PUNCHES, PRESS-ON LETTERING, HAND PUNCH TOOL AND PUNCH KITS 

#### **ORDER FORM** PLEASE WRITE IN BLOCK CAPITALS

Please insert this advertisement in the next available issue of Practical Wireless for.....insertion/s. I enclose Cheque/P.O. for £......(42p per word, please add 15% VAT to total). Rates and Postal Address at top of page. (Cheques and Postal Orders should be made payable to Practical Wireless).

CATEGORY	HEADING

#### For Sale

## RCS VARIABLE VOLTAGE D.C. BENCH POWER SUPPLY 1 to 24 volts up to 0.5 amp. 1 to 20 volts up to 1 amp. 1 to 16 volts up to 1.5 amps D.C. Fully stabilised. Twin panel meters for instant voltage and current reedings Overload protection. Fully variable. Operates from 240V A.C. Compact Unit: size 9 x 5.5 x 3ns.

£42 Incl. VAT + Pon £2

NEW MODEL Up to 38 volts DC at 6amp. 10 amp peak. Fully variable. Twin Pane Meters. Size 14.5 x 11 x 4.5in, £96 inc VAT. Carr £6

RADIO COMPONENT SPECIALISTS

37 Whitehorse Road, Croydon SURREY, U.K. Tal: 081-684 1665
List, Lange SAE Delivery 7 days. Callest Wilcome. Cleased Wednesday

COMPUTER - Sharp 4502 Lap-top 640k -2 Floppy partsideal for packet - or Business use. Unwanted gift. Bargain £495. Phone (0923) 678770,

HAMEG 203.6 Oscilloscope 20MHz dual trace. 40MHz triggering. Component tester. As new £238. (0425) 274274.

#### 144MHz to 2500MHz Cavity Wavemeter.

One Wavemeter to cover the VHF/UHF Bands & 144MHz to over 2500MHz. Don't get caught



Write to: P. Sergent G4ONF, 6 Gurney Close, Costessey, Norwich. Tel: (0603) 747782

IOGHZ WAVEMETER KIT

#### Educational

FULL-TIME COURSES FOR RAE & NOVICE LICENCE at Radio School Ltd, Hayling Island. Tel: (0705) 466450, 24 hrs.

R.A.E. PAY AS YOU LEARN Correspondence. £2 per lesson includes tuition. See also Electronics Workshop. Green, C. Eng., M.I.E.E. Chylean, Tintagel, Cornwall. Tel: (0840) 212262

ELECTRONICS WORKSHOP Repairs, rebuilds, modifications, advice. Specialists in valve equipment. See also PAYL School Green, G1NAK Chylean, Tintagel, Cornwall. Tel: (0840) 212262.

COURSE FOR CITY & GUILDS, Radio Amateurs Examination. Pass this important examination and obtain your licence, with an RRC Home Study Course. For details of this and other courses (GCSE, Career and professional examinations, etc) write or phone - THE RAPID RESULTS COLLEGE, DEPT JX101, Tutition House, London SW19 4DS. Tel: 081-947 7272 (9am-5pm) or use our 24hr Recordaçall service 081-946 1102 Quoting JX101.

#### Veteran & Vintage

THE VINTAGE WIRELESS BOOK LISTING. Published regularly containing 100s of out of print, old and collectable wireless and T.V. books, magazines, etc. Send three first class stams for next copy or £1.75 for next 4 issues. WANTED, Pre-1960 wireless books, magazines, catalogues, any printed material or Ephemra relating to wireless. CHEVET BOOKS, 157 Dickson Road, Blackpool, Lancashire FY1 2EU. Tel: (0253) 751858

VINTAGE RADIO & AUDIO ENTHUSIASTS:-Contact us for components, valves, service sheets, radios & amplifiers. Mail order to anywhere - over the counter retails Saturday only. Send 46p stamp for FREE catalogues & newsheet. THE VINTAGE WIRELESS COMPANY, Tudor House, Cossham Street, Mangotsfield, Bristol BS17 3EN. Tel:- (0272) 565472 or Fax: (0272) 575442. All major credit cards accepted by letter, PHONE OR FAX.

#### Components



#### BLUE ROSE ELECTRONICS

#### SURFACE MOUNT SUPPLIES

40

NEW 1991 CATALOGUE OUT NOW! Send £1.5 (inc P&P) for cataloge & Kit List.

Mail Order Address: 538 Liverpool Rd, Great
Sankey, Warrington, WA5 3LU

Telephone: (0925) 727848 (Callers by Appointment)

#### QUARTZ CRYSTALS and FILTERS

arge numbers of standard frequencies in stock for amateur, CB, professional and industrial applications. Stock crystals £5.50 each (inc. VAT and UK post). Any frequency or type made-to-order from £6.50. Phone or SAE for lists.

GOLLEDGE ELECTRONICS Merriott, Somerset, TA16 5NS Tel: (0460) 73718

J. A. B. The new name in Mail Order. Electronic and R. F. Components, with an evening telephone service. Catalogue 50p (Refunded on first order) from: JAB 76 Wensleydale Road, Great Barr, Birmingham B42 1PL.

TOROIDAL CORES, FERRITE BEADS, send 50p for catalogue to: FERROMAGNETICS, PO Box 577, Mold, Clwyd, N. Wales CH7 1AH.

Lake Electronics.

#### **INDEX TO ADVERTISERS**

AH Supplies
Birkett, J54 Bredhurst Electronics33
Castle Electronics         40           Characteristics         60           Colomor         54           Comar         62
Datong         40           Dewsbury         46           Dressler Communications         18
ERA
G4NKH Radio & Electrical Register39
Henrys Audio
ICS Intertext
KW Communications36

Langrex Supplies
Maplin Electronics
Nabishi21
RAS Nottingham       60         RN Electronics       21         RST Valve       40         Radio Shack       72         Randam Electronics       54         Raycom       31
SGC         62           SRW Communications         48           Short Wave Magazine         48           Skilltotal         39           South Midlands Communications Cover ii, 4, 5,         39           Stephens James         62           Suredata         39
Tandy         7           Technical Software         48           Total Communications         39
Ward Reg & Co

#### Miscellaneous

GZVF LOOP ANTENNAS COMPLETE WITH ATU FOR H.F. HAM RADIO BAND TRANSMISSION (SWR One to One 40, 15 and 10 and One Point Five to One 80 and 20) AND SWLs, ANDLONG AND MEDIUM WAVE BANDS FOR BCLs. Loops 21 inches square or triangle. No special skills required. Circust, Parts Lists with sources of supply assembly/date. HIGH FRQUENCY LOOP 80 to 10 Metres 5. LONG AND MEDIUM WAVE LOOP for BCLS £1. LONG AWAVE MEDIUM WAVE AND SHORT WAVE ATU FOR LOOP OR LONG WIRE £7. Pre-amp LW. MW and SWave £2. WIND LOOP OR LONG WIRE £7. Pre-amp LW. MW and SWave £2. WIND LOOP OR LONG WIRE £7. Pre-amp LW. MW and SWave £2. WIND LOOP OR LONG WIRE £7. Pre-amp LW. MY and SMave £2. WIND LOOP OR LONG WIRE £7. Pre-amp LW. MY and SWave £2. WIND LOOP OR LONG WIRE £7. Pre-amp LW. MY and SWave £2. WIND LOOP OR LONG WIRE £7. Pre-amp LW. MY and SWave £2. WIND LOOP OR LONG WIRE £7. Pre-amp LW. MY and SWave £2. WIND LOOP OR LONG WIRE £7. Pre-amp LW. MY and SWave £7. WIND LOOP OR LONG WIRE £7. Pre-amp LW. MY and SWave £7. WIND LOOP OR LONG WIRE £7. Pre-amp LW. MY and SWave £7. WIND LOOP OR LONG WIRE £7. Pre-amp LW. MY and SWave £7. WIND LOOP OR LONG WIRE £7. Pre-amp LW. MY and SWave £7. WIND LOOP OR LONG WIRE £7. Pre-amp LW. MY and SWave £7. WIND LOOP OR LONG WIRE £7. Pre-amp LW. MY and SWave £7. WIND LOOP OR LONG WIRE £7. Pre-amp LW. MY and SWave £7. WIND LOOP OR LONG WIRE £7. Pre-amp LW. MY and SWave £7. WIND LOOP OR LONG WIRE £7. Pre-amp LW. MY and SWave £7. WIND LOOP OR LONG WIRE £7. Pre-amp LW. MY and SWAVE LOOP OR LONG WIRE £7. Pre-amp LW. MY AND LOOP OR LONG WIRE £7. Pre-amp LW. MY AND LOOP OR LONG WIRE £7. PRE-AMP LOOP OR LONG WIRE £7.

HEATHKIT U.K. Spares and Service Centre. Cedar Electronics. 12 Isbourne Way, Broadway Road, Winchcombe, Cheltenham. Glos. GL54 5NS. Tel: 0242 602402.

		LLED COP	PER WIRE	
8WG	1 lb	8oz	4oz	2oz
8 to 34	3.63	2.09	1.10	0.88
35 to 39	3.82	2.31	1.27	0.93
40 to 43	6.00	3.20	2.25	1.61
44 to 47	8.67	5.80	3.49	2.75
48	15.96	9.58	6.38	3.69
	SILVER P	LATED CO	PPER WIR	E
14 to 30	10.10	5.20	2.93	1.97
	TINN	ED COPPE	R WIRE	
14 to 30	3.97	2.41	1.39	0.94
Fluxcore				
Solder	5.90	3.25	1.82	0.94
Post free, o	lease add VA	T @ 15%, Or	ders under £3	.00 add 50

#### Computer Soft/w & Hard/w

THE ULTIMATE MORSE TUTORIAL Curriculum coveted "A" Licence. Atari 520/1040/ste. Colour monitor/ tv. Unique phases learning practice testing. Two disks fully documented. £14.95 inclusive cable for morsekey. wallet. p/p. SAE. info. LUCID PUBLICATIONS 18 Hobard Road, Ramsgate, Kent.

COMMODORE COMPUTERS (+4, C16, 64, 128). "MICROCOM" CW/RTTY TX/RX with superb Morse tutor. "TURBO LOG" ultimate high speed station log. "MICROCOM INTERFACE" ready built. S.A.E. to:- Moray Micro Computing, Enzie Slackhead, Buckie, Moray AB5 2BR. (Tel: 0542 7384).

IBM/COMPATIBLE SHAREWARE 10,000 + FILES. Send £1.50 for comprehensive catalogue on disk. Cheapest prices! AK SHAREWARE, 54 Sheldrake Road, Mudeford, Dorset BH23 4BP.

ATARI 520/1040/STE MORSE MASTER Complete CW tutor for novices and professionals. Send/receive under realistic on air conditions. complete with cable. £29.99 from BOSCAD LTD, 16 Aytoun Grove, Baldridgeburn, Dunfermline, FIFE KY12 9TA. For info Tel: (0383) 729584, evenings.

#### PC SOFTWARE BY G4BMK

RTTY, AMTOR, CW (Tx and Rx) SSTV, FAX, Audio Analyzer (Rx only). See review PW June 1990 Page 66. A high performance multimode program for IBM PC compatibles. £99 complete.

Any mix of modes to your choice - send SAE for details and prices. Use with ST5 Versaterm etc, or our matching T.U., built, boxed: £69. State callsign, if any, with order.

GROSVENOR SOFTWARE (PW) 2 Beacon Close, SEAFORD, East Sussex BN25 2JZ Tel: (0323) 893378

#### Wanted

TEST GEAR, Computers, Computer Surplus, Amateur. Bought for cash. (0425) 274274

MOST VALVES WANTED: for cash. Large or small quantites must be unused and boxed. CBS, 157 Dickson Road, Blackpool FY1 2EU (0253) 751858.

## YOUR LOCAL DEALERS

**SOUTH WALES** 

#### **ELECTRO MART**

Receivers, Scanners, Howes, ERA, CB, Marine radio etc. part exchange welcome.

96 High St, Clydach, Swansea Tel: 0792 842135 WEST MIDLANDS

#### BADGER BOARDS

QUALITY PCB's MULTIPLE or SINGLES & KITS

Please send S.A.E. for information or write for quotation to:

BADGER BOARDS 87 Blackberry Lane Four Oaks, Sutton Coldfield B74 4J or 021 353 9326 OXFORDSHIRE

#### PROCOMM (UK)

Cash paid for used Amateur Equipment.

Part exchange welcome SAE for stocklist.

9 a.m.-9 p.m. Mon-Sat Callers by appointment please. 102 Larkhill Road, Abingdon 0X14 1BJ 0235 532653 &

0235 532653 8 0860 593052

VISA

#### DERBYSHIRE

#### RILEY'S T.V. SERVICES LTD.

SCANNERS — C.B. 27-934 MHZ — AERIALS — TEST METERS — TOOLS -TELEPHONES KITS AND CABLES

> 125 LANGWITH ROAD HILLSTOWN CHESTERFIELD S44 9SP PHONE 0246 826578

> > CLOSED WEDNESDAY

HERNE BAY

## СОМ

#### ICOM (UK) LIMITED

The Official Icom Importer Unit 8, Sea Street Herne Bay, Kent CT6 8LD Tel: 0227 369464

Fax: 0227 380 155 Open Mon-Fri 9 am-5.30 pm (Lunch 1-2.00 pm) SOUTHAMPTON

#### South Midlands Communications

Official Yaesu Importer

S.M. House, School Close, Chandlers Ford Industrial Estate, Eastleigh Hants SO5 3BY. Tel: 0703 255111 PORTSMOUTH

#### Nevada Communications

Importers of the Nevada range of 934MHz equipment

189, London Road, North End, Portsmouth, Hants, PO2 9AE Tel: 0705 662145 DEVON

#### Reg. Ward & Co. Ltd.

The South-West's largest amateur radio stockist. Approved dealer for Kenwood, Yaesu and Icom

1 Western Parade, West Street, Axminster, Devon, EX13 5NY Tel: 0297 34918

(Closed 1:00-2:00 and all day Monday)

#### **BUCKINGHAMSHIRE**

#### **Photo-Acoustics Ltd.**

Approved Kenwood, Yaesu and Icom dealer (part exchange always welcome)

58 High Street, Newport Pagnell, Buckinghamshire MK16 8AQ Tel: 0908 610625

(Mon-Fri 9:30-5:30, Sat 9:30-4:30)

EAST YORKSHIRE

#### "Characteristics"

FOR YOUR AMATEUR RADIO AND CB REQUIREMENTS GOOD PRICES GIVEN FOR YOUR SURPLUS EQUIPMENT OPEN SUNDAY

44, Hilderthorpe Road Bridlington VO15 3RG



Telephone 0262 673635



WEST SUSSEX

## BREDHURST ELECTRONICS LTD.

MAIL ORDER

High St., Handcross, West Sussex Tel: (0444) 400786



YORKSHIRE

YAESU O ICOM Kenwood

## Alan Hooker Radio Communications

42, Netherhall Road, Doncaster. Tel: 0302 325690

Open Mon-Sat 10-5pm Closed Thursdays

CORNWALL

24hrs, 7 Days a Week

#### SKYWAVE

RADIO AMATEUR & MARINE COMMUNICATIONS SERVICES ICOM, YAESU, NAVICO JAYBEAM, Etc.

47 Trevarthian Road, St. Austell, Cornwall PL25 4BT Tel: 0726 65418 Voice Bank: 0426 961909 PLEASE MENTION

## PRACTICAL WIRELESS

WHEN REPLYING TO ADVERTISEMENTS

SOUTH YORKSHIRE

P.A. Electronic Supplies

NEW COMPONENTS KITS TRANSISTORS I/C AND SURPLUS EQUIPMENT MAIL ORDER CATALOGUE SEND CO/PO FOR £1.50

98 Rewmarsh Hill Parkgate Rotherham South Yorks

S62 BEX

Open Six Oays Mon to Sat Phone (0709) 527109

## RADIO SHACK

#### KENWOOD TS-850S

The latest transceiver from this famous stable

#### TS-850S SUPERB SPECIFICATIONS

Making a new era in Amateur Radio!

Call us for the latest details and stock position, also for any other model from

ICOM YAESU

Scanners by AOR, Fairmate, Jupiter, Icom, Realistic, Bearcat To name but a few.

Competitive service and prices

We will be pleased to quote you for anything you require in the communications or computer field. In order to avoid a great deal of timewasting on both our parts we now deal with callers by appointment. We are pleased to hear from you and see you, and it is our desire to give you the attention you deserve so please call us first.

73s Terry Edwards G3STS



#### RADIO SHACK LTD

188 BROADHURST GARDENS, LONDON NW6 3AY

(Just around the corner from West Hampstead Station on the Jubilee Line)
Giro Account No. 588 7151 Fax: 071-328 5066 Telephone: 071-624 7174

VISA

# ICOM

## Count on us!

## IC-735 Compact HF.



As predicted the Icom IC-735 has rapidly gained the reputation it deserves. This compact transceiver is ideal for mobile, portable or base station operation. It has a general coverage receiver from 0.1Mhz to 30Mhz with superb sensitivity in all modes, SSB, CW, AM and FM. Spectacular specifications are also achieved on RF Intercept, Dynamic Range, Reciprocal Mixing and I.F. Blocking. As HF conditions improve over the next few years it is equipment like the IC-735 that will provide clear reception even under the worst pile-ups.

The IC-735 has a built-in receiver attenuator, preamp, noise blanker and RIT passband tuning and a sharp IF notch filter ensures clear reception. The twin VFO's and 12 memories can store mode and frequency.

Scanning functions include program scan, memory scan and frequency scan. The HM12 scanning microphone is supplied.

RF output is approximately 100 watts and can be continuously adjusted down to 10 watts. The IC-735 is one of the first HF transceivers to use a liquid crystal display, which is easily visible under difficult conditions. Controls that require rare adjustment are situated behind the front cover but are immediately accessible.

Options include the PS-55 AC Power Supply, AT150 Automatic Antenna Tuner, AH2a Automatic Antenna Tuner, SM6 and SM8 Desk Mics, SP7 External Loudspeaker. Why not find out more about the IC-735 contact your local ICOM dealer or contact ICOM (ÚK) LIMITED.

#### Icom (UK) Ltd.

Dept PW, Sea Street, Herne Bay, Kent CT6 8LD. Tel: 0227 363859. 24 Hour.

**Helpline:** Telephone us free-of-charge on Mon-Fri 09.00-13.00 and 14.00-17.30. This service is strictly for obtaining information about or ordering Icom equipment. We regret this cannot be used by dealers or for repair enquiries and parts orders, thank you. **Datapost:** Despatch on same day whenever possible.

Access & Barclaycard: Telephone orders taken by our mail order dept, instant credit & interest-free H.P.



