



**Special Themed Issue** 

**QRP - Communicating With Low Power** 



South Midlands Communications Ltd, S.M. House, School Close, Chandlers Ford Ind. Est., Eastleigh, Hants SO5 3BY

### BACK BY POPULAR DEMAND

SMC'S TWO YEAR WARRANTY on all YAESU, ICOM and KENWOOD transceivers.

Also

**0% INTEREST FINANCE**ON YAESU EQUIPMENT.

Once again SMC aim to offer the best in sales and service.

'BEST COMMUNICATIONS RECEIVER 1992'



**FRG-100** 

As awarded by the *World Radio TV Handbook* in their '1993 Radio Industry Awards'. What do we need to say!

SEE REVIEW IN JULY RADCOM AND SHORT WAVE APRIL EDITIONS

### TRY ONE TODAY!

- Prices and availability subject to change without prior notice. Carriage charged on all items as indicated or by quotation.
- Free Finance on selected items, subject to status. Details available on request. Yaesu Distributor Warranty, 12 months parts and labour.
- Up to £1000 instant credit, a quotation in writing is available on request, subject to status. Same day despatch wherever possible.

HQ & Mail Order Southampton (0703) 255111 Leeds (0532) 350606

Birmingham 021-327 1497 Axminster (0297) 34918 Chesterfield (0246) 453340


# practical

JULY 1993 (ON SALE JUNE 10) VOL. 69 NO. 7 **ISSUE 1036** 

> NEXT ISSUE (AUGUST) ON SALE JULY 8

### 13 Dayton HamVention 1993 Show Report

Rob Mannion G3XFD brings the news from the world's biggest amateur radio show



Review -Jim MX-14S 14MHZ Transceiver

Clive Hardy G4SLU tries out an h f bands hand-held QRP transcelver

### The Tiny Tim 3.5MHz SSB Transceiver Part 1

Tim Walford G3PCJ describes his delightfully simple QRP s.s.b. transcelver

### 25 My QRP DXpedition to Monaco

Peter Barville G3XIS tells the story of a successful holiday in France, with a very special day trip to Monaco thrown in for good measure

### The World of ORP

Leighton Smart GWOLBI invites you to join in and explore the world of QRP

### The Oueensbury 7MHz CW Transceiver

Steve Ortmaver G4RAW & Clive Hardy G4SLU invite you to build a simple c.w. transceiver, and have fun on the air

### **33** Basic QSOs in Spanish

Gareth Roberts GW4JXN & Ildefonso Sevilla EA7BWX help you with your Spanish, useful for holidays and amateur radio alike

### **36** The Challenge of QRP

Frank Lee G3YCC says that there's an exciting challenge walting for you, when you work with QRP amateur radio

### 40 The Bourbon ORP 3.5MHz Transmitter Part 1

Bill Mooney G3VZU Introduces his 3.5MHz double sideband suppressed carrier and c.w. transmitter, which uses surface mount techniques

### 44 Making Traditional Morse Keys Part 2

Dr Jim Lycett GOMSZ shows you how to complete your home made traditional style Morse key

### Antenna Workshop

Peter Dodd G3LDO explains how you can maximise your QRP transmissions, by paying proper attention to your antenna

### **Valve & Vintage**

Ron Ham onens the doors of the PW wireless shop, and chats about vintage military radio equipment and servicing older receivers

### Bits & Bytes - The Computer in Your Shack

Peter Hunter GOGSZ Invites all computing in radio enthusiasts to help complie a special database

Front cover acknowledgements. Our Thanks go to Mike Richards G4WNC for the rugged background shot from Minorca. Thank you also to Brigitte Charles of the Monaco Tourist Office, No. 3-18 Chelsea Garden Market, Chelsea Harbour, London SW10 0XE, tel. 071-352-9962, for the inset photograph showing the famous Casino and Hotel in Monte Carlo.

### Paul Essery GW3KFE with his monthly report on what's happening on the h.f. bands

amateur radio in orbit

52 HF Bands

55 Satellite Scene Pat Gowen G3IOR looks up at the world of

### **VHF Report**

David Butler G4ASR explores the fascinating events taking place above 30MHz

### **Packet Panorama**

Roger Cooke G3LDI with his news on the world of datacomms

### **Broadcast Round Up**

Peter Shore listens in on the world's short wave broadcasting stations

### Other Regular Features

- Advert Index
- Arcade, All PW services under one roof 60
- 61 Bargain Basement
- 16 Club News
- Competition 9
- Keylines
- 12 Newsdesk '93 Radio Diary 39
- Receiving You

### Staff

### EDITORIAL & ADVERTISEMENT OFFICES

Practical Wireless Arrowsmith Court Station Approach Broadstone Dorset BH18 8PW (0202) 659910 (Out-of-hours service by answering machine)

### CREDIT CARD ORDERS

(0202) 659930 (Out-of-hours service by answering machine) FAX (0202) 659950

### Editor Rob Mannion G3XFD Art Editor Steve Hunt Technical Projects Sub-Editor NG ("Tex") Swann G1TEX Production/News Donna Vincent **Editorial Assistant**

Zoë Shortland

### Advertisement Manager

Roger Hall G4TNT PO Box 948 London SW6 2DS 071-731 6222 Cellphone (0850) 382666 FAX 071-384 1031

Advert Copy and Sales (Broadstone Office)
Lynn Smith (Sales), Ailsa Turbett (Production) (0202) 659920 FAX (0202) 659950

### COMING **NEXT MONTH** Our Antenna Special

Summer's Coming And it's Time To Think About Antenna Projects, Ideas & Modifications. So Be Prepared, Read All About It In The August Issue.

### Also

Another useful pull-out catalogue full of products and information.

### **GREENWELD ELECTRONICS** SUPER SENSATIONAL SUMMER SALE

48 PAGES CRAMMED FULL OF STAGGERING OFFERS

### Don't Miss It!

Copyright © PW PUBLISHING LTD. 1933. Copyright in all drawings, photographs and articles published in Practical Wireless is fully protected and reproduction in whole or part is expressly forbidden. All reasonable precautions are taken by Practical Wireless to ensure that the advice and data given to our readers are reliable. We cannot however guarantee it and we cannot accept legal responsibility for it. Prices are those current as we go to press.
Published on the second Thursday of each month by PW publishing Ltd, Arrowsmith Court, Station Approach, Broadstone, Dorset BH18 BPW. Tel. (2022) 859310. Printed in England by Southernprint Web Diffset Ltd. Distributed by Seymour, Windsor House, 1220 London Road, Norbury, London SW15 40H, Tel: (2022) 859310. Printed in England by Southernprint Web Diffset Ltd. Distributed by Seymour, Windsor House, 1220 London Road, Norbury, London SW15 40H, Tel: (2022) 859310. Printed in England by Southernprint Web Diffset Ltd. Distributed by Seymour, Windsor House, 1220 London Road, Norbury, London SW15 40H, Tel: (2022) 859310. Practical Wireless is sold sold new Zealand - Gordon and Gotch (Asia) Ltd.; South Africa - Central News Agency, Subscriptions INLAND 221, EURDPE 223, OVERSEAS (by ASP) 1225, payable to PRACTICAL WIRELESS, Subscription Department. PW Publishing Ltd., Arrowsmith Court Station Approach, Broadstone, Dorset BH18 BPW. Tel: (2022) 859330. PRACTICAL WIRELESS is sold subject to the following conditions, namely that it is shall not, without written consent of the publishers first having been given, be lent, resold, hired out or otherwise disposed of by way of trade at more than the recommended selling price shown on the cover, and that it shall not be lent, resold, hired out or otherwise disposed of by way of trade cover by way of Trade, or affixed to or as part of any publication or advertising, literary or pictorial matter whatsoever. Preatical Wireless's is Published monthly for 455 per year by PW. Publishing Ltd. PWP Publishing Ltd. Arrowsmith Court. Station Appro

DRAKE

KENWOOD

\ F.\ /

ALINCO

STANDARD YAESU

### 400 Edgware Road, London W2

Telephone: 071-723 5521 Telex: 298765

Opening times: 9.30am-5.30pm Tuesday-Friday. 10am-4.30pm Saturday Closed Monday but open 'till 7pm on Wednesday

24hr despatch but please allow 7 days for



MFJ KENWOOD DRAKE WELTZ

**ANTENNAS ACCESSORIES** 

**STANDARD** C558



**Dual band** with AM. 20 channels £449 inc nicads and charger

£459 cell case only



**YAESU** FT530

**Dual band** VHF/UHF AM capability 2m 70cms CSS+DTMF £529



**ALINCO DJ580** 

> **Dual band** 2mk 70cms. **Built in CTCSS** and DTMF £449.95

ICOM **C-W21E** 

Dual band VHF 144 MHz whisper function, auto repeater £449





£59.95

£31.95

£31.95



SWR meters - Diamond

SX100 1.6-60MHz 30/300/3kW PL259	£124.95
SX200 1.8-200MHz 5/20/200 Watts PL259	£89.95
SX400 140-525MHz 5/20/200 Watts PL259	£104.95
SX600 1.8-525MHz 5/20/200 Watts PL259	£164.95
SX1000 1.8-1300MHz 5/20/200 Watts PL+*N*	£229.95
SX200 automatic 1.8-200MHz 5/20/200 Watts PL259	£129.95
SX900 1.8-160+430-1300MHz 5/20/200 Watts	£259.00

PL+"N"	
Aerials - Diamond Base	
CP5 10-15-20-40-80 mtr vert. rigid radials	£265.00
CP6 as above with 6 mtrs	£275.00
X30 9m/70cms fibre glass 3dB/5.5dB gain 1.3m long	£64.95
X50 2m/70cms fibre glass 4.5/7.2dB gain 1.7m long	79.95
CP22 2 mtr colinear 2x5/8 6.5dB gain	£49.95

Complete packet radio kit. Powered from computer. Software inc Ramsey FR-146

2m FM and marine radio. Dual conversion Complete except for case..... Ramsey AR-1 AM airband radio kit. All you need to monitor 118-136MHz.

£99 95 Ramsey FR-1 FM broadcast receiver, Ideal project for novice. Drives small speaker. £99 95

with varicap tuning... Ramsey QRP-Transmitters Single band models for 80, 40 or 20m. All you need Including xtal.

Ramsey HR-receivers Single band 80, 40 or 20m models complete

£31.95

We also stock products from:-


Datong G. Whip - AKD **Jaybeam** Toyo - Siskin Tonno Plus Marine Radio

P.M.R. Systems

etc.

DUE TO THE FLUCTUATING EXCHANGE RATE, PRICES MAY VARY PLEASE PHONE BEFORE ORDERING

# Electroni



KENWOOD PROUDLY ANNOUNCES THE TS-50S.

AN H.F. TRANSCEIVER
THAT DOESN'T MEASURE
UP TO ITS RIVALS.



If Kenwood's TS-50S wasn't the world's smallest H.F. transceiver, it would still be a mighty impressive piece of equipment.

Its maximum output of 100W, combined with 100 memory channels, gives its operators a versatility that other, bulkier H.F. transceivers struggle to match.

The multi-function microphone,

menu system and user-friendly
"fuzzy logic" Direct Digital
Synthesiser makes it simple to
operate on the move. And a host of
features, from Advanced Intercept
Point to switchable AGC circuit,
means that although the TS-50S is
small, its performance is a big
talking point.

Your local Kenwood specialist

dealer has the full technical story. So all that remains to add is the price: around £1000.

After all, the Kenwood TS-50S may be the world's smallest H.F. transceiver. But you don't need the world's biggest bank account to own one.

**KENWOOD** 

### ATERS & STANTON ELECTRON

ALINCO KENWOOD YAESU ICOM DIAMOND MFJ MICROSET TONNA REVEX

### **Diamond Power Meters**

Very Accurate & Reliable



### **Specifications:**

SX-100 1.8 – 60MHz 30W-300W-3kW Connectors SO-239 RMS or PEP £124.95 + £6 p&p

SX-200 1.8 - 200MHz 5W-20W-200W Connectors SO-239 RMS or PEP \$89.95 + \$6 p&p

SX-600 1.8 - 525MHz 5W-20W-200W Connectors SO-239 RMS or PEP \$164.95 + \$6 p&p

**ALINCO** EAR-TALK £29.95



- \* Matches DJ-580E/DJ-180E
- \* MATCHES DJ-F1E/DJ-S1E
- \* PTT Micro Switch
- **\*** Gain Control

Amazing value. Plugs into ear and works as earphone and also as a microphone picking up voice vibrations. The audio quality is superb. Comes complete with ALINCO plugs and is ready to go. You won't find a lower price

### **JUST ARRIVED!** MF.J-1278B £319



### Now with PACTOR!

The world's best selling data controller now gives you PACTOR plus 9 other modes. You get AMTOR, RTTY, ASCII, CW, FAX, SSTV, Navtex, Contest Keyer, Now with free PSU.

> Multicom 1289M 3.5" Software now in stock at £69.95

Back in Stock **MFJ-249** Aerial



The latest model. It let's you quickly adjust your aerial on site. Instant digital frequency readout of resonance and VSWR. Saves hours of work. Battery powered, you can watch the changes as you adjust your aerial system. Ideal for beams, dipoles, whips and all 50 Ohm coax designs. Get your system tuned in minutes not hours!



### **DJ-180E**

2m Handheld Receive 130 - 170 MHz

### Unbeatable Value!

- \* 5 Watts (12v)
- \* 2 Watts (nicads)
- \* 10 Memories
- \* Battery Saver
- \* Auto power Off
- \* 5kHz 25kHz Steps
- \* LCD Display
- **\*** Memory Expansion
- \* 700mAh Nicad
- \* AC Charger
- \* Helical Antenna
- \* 12 Month Warranty

### Here's What you Get . . .

It's the lowest priced quality handheld ever to be produced. The competition can't match it for price or reliability. It's just the job for holidays, travel or even mobile. Run it from the car's 13.8V line and you have a punchy 5 Watts. It's tough case will take the knocks and you'll love the audio quality. The 1750Hz tone gets you into all the UK repeaters and with the HB-500 mobile grill mount you are mobile in seconds. No wonder it's the world's fastest selling 2 metre handheld.

### Accessories

- \* ESC-18 Case \$14.95
- \* FI-141/50 Memories \$19.95
- \* EJ-15U 100 Memories \$25.95 \* HB-500 Grill Mount \$13.95
- \* EDH-11 Dry cell case \$13.95 \* EBP-24N 12V nicad \$54.95

### 2M FM 45W Mobile

Offered at this special price while stocks last, you won't

find a better bargain than this. Compact size (140 x 40 x

170mm) and sleek lines makes the DR-112E a natural

display and controls make night operation easy you'll

appreciate the excellent audio and the 45 Watts will

choice for today's modern car. The clear back lit

LIMITED STOCKS £329

**DR-112E** 



### **Features**

- \* 144 146 MHz Tx \* 130 - 170 MHz Rx
- \* Wideband Tx (Export)
- \* 14 Memories
- \* 5kHz 25kHz steps
- \* Mounting Hardware
- \* Up/Down Mic
- \* Reverse Repeater
- \* Memory Skip
- \* Priority
- \* Band Search
- \* Odd Offset
- \* 1750Hz Tone
- \* DC Cable

give you long distance, solid contacts.

Now you can get our quality service whilst spreading your payments over a manageable period. And all at zero interest!

Kenwood – Icom – Yaesu

### RIGS PHONE FOR A DEAL



TS-50 Fantastic Mobile **£66.25** per month with \$200 deposit



450 Budget Base £90 per month with \$269 deposit



**TS-850 Top Performance** £110 per month with \$329 deposit

### Trade-in or Part Exchange . . . We Save You Money

Model	Deposit	Monthly	Model	Deposit	Monthly
IC-765	£595	£200	FT-990AC	£479	£160
IC-737	£295	£100	FT-990DC	£430	£143.25
IC-729	£257	\$86.50	FT-890	\$277	£91.50
IC-R7100	£279		FT-890TU	£315	£105
TS-950SDX	£741	£246.50	FT-747GX	£176	£58.25
TS-790E	£359	£120	FRG-100	£116	\$40.25
R-5000	\$198	\$66.75	AL-80BX	\$299	\$100

All figures based on 12 monthly payments and subject to acceptance



UPDATED

2M & 70cms Dual Bander DJ-580SP

£449.95

### NOW WITH FULL CT CSS

The DJ-580SP handheld is the most advanced design ever offered to the radio amateur. Building on the winning formula of the DJ-560E, ALINCO have now reduced the size dramatically and introduced a combination of innovative features that will make your operating even more fun and certainly more versatile.

It goes without saying that ALINCO offer you all the standard features you expect from a hand-held including dual watch, dual controls, scanning, searching, priority, etc. Of course ALINCO's standard of engineering and reliability is now becoming the envy of its competitors. (They're also pretty envious of ALINCO's prices!) Naturally you get a full 12 month warranty including parts and labour. It's the extra features that really make this a winner.

For example you now have ALINCO's patented circuit that retains full operation with dry cells even when battery voltage falls by 50%. Great for emergency applications. You get a programmable auto power off feature, battery saver, digital telephone dialler and three output power levels. And we've only just started! Key in a special code on the keypad and your rig will turn into a fully operational automatic crossband repeater. Key in another code and you will open up the reciever for a.m. airband reception and frequency segments up to 950MHz! You can even use the DTMF feature to send and receive two digit code messages.

To learn more about the transceiver that has already taken the Japanese and American markets by storm, phone or write for a full colour brochure.

### "The Most Comprehensive Specification Ever Offered!"

Available direct or from your local dealer

Auto repeater mode
AM Airband Reception
Expanded Receive to 950MHz

D.1-580

ALINCO



### **Specification**

**Tx** 144-146MHz 430-440MHz

Rx AM 108-143MHz FM 130-174MHz FM 400-470MHz

FM 810-950MHz

**Steps** 5, 10, 12.5, 20, 25kHz

Memories 42

Power

Output 2.5/1.0/0.3 Watts

5 Watts with 12V DC

Scan 8 Modes

Tones 1750Hz plus DTMF

and CT CSS built in

Sensitivity 12dB SINAD -15dBu

Size 140x58x33mm

Weight 410g

### **Accessories Supplied**

Ni-Cad pack, AC charger, belt clip, carry strap, dual band antenna and CT CSS unit.

### **WATERS & STANTON ELECTRONICS**

22 Main Road, Hockley, Essex. Tel: (0702) 206835. Fax: (0702) 205843

Retail and Mail Order: 22 Main Road, HOCKLEY, Essex SS5 4QS. Tel: (0702) 206835 / 204965

Retail Only: 12 North Street, HORNCHURCH, Essex. Tel: (04024) 44765

VISA & ACCESS MAIL ORDER: 24 Hour Answerphone. Open 6 days a week 9.00am - 5.30pm

Rail: Liverpool Street/Hockley or District Line/Hornchurch



### LOWE ELECTRONICS

The Professionals in Amateur Radio

# KENWOOD'S TS50S

### NOW YOU CAN REALLY GO HF MOBILE!

Kenwood's new mobile HF rig has caused a real stir in the market place. At last, an HF rig that will fit as you can take the rig and the auto ATU as handluggage!

under your car's dash and still leave room for a passenger! Let's face it, the so-called HF mobiles that have been available of late have hardly been portable, let alone mobile, but the new TS50S will set new standards

KENWOOD HETRANSCRIVER TO-DO PLOSE SHE BOWN TO ARE SHOW ON ARE SHOW

full 100W output.

Quite how Kenwood have squeezed so much into such a tiny package, I can only marvel at. They haven't, however, skimped on performance: All modes, gen. cov. RX, 0.25µV sensitivity on ssb, a dynamic range of 105dB and a

COMING

in size and

## The KENWOOD TS450SDXTM

A DXER'S DREAM FOR THOSE ON A BUDGET!

Full details for personal callers at any of our branches

Colin G3XAS at

BOURNEMOUTH
27 Gillam Road,

Northbourne,

Bournemouth

BH10 6BW

Tel: 0202 577760

LOWE

performance. You can really do that DXpedition now

Dave G4KFN at NEWCASTLE

Newcastle Airport, Woolsington,

Newcastle Upon Tyne NE20 9DF

Tel: 0661 860418



Tony G4CYE at BRISTOL

79/81 Gloucester Rd, Patchway,

Bristol BS12 5JQ

Tel: 0272 315263



**NEW** 

Fred G4RJS at LONDON

223/225 Field End Road,

Eastcote,

Middlesex HA5 1OZ

Tel: 081 429 3256



Tony G4NBS at CAMBRIDGE

162 High Street, Chesterton,

Chesterton, Cambridge CB4 1NL

Tel: 0223 311230



Sim GM3SAN at

CUMBERNAULD
Cumbernauld Airport,
Cumbernauld,

Scotland G68 0HH

Tel: 0236 721004



Head Office Main Showroom and Mail Order



### **DERBYSHIRE**

Here to help you are: Rob G8MPT, Bill G8LXN Beryl G7LME, Julie Tom G6PZZ, Richard G3OQT John G3PCY

Chesterfield Road, Matlock, Derbyshire DE4 5LE Tel: 0629 580800 Fax: 0629 580020 Steve G6URJ KENT

Chatham Road, Sandling, Maidstone Kent ME14 3AY



Tom G4LAR at LEEDS

34 New Briggate, Leeds, LS1 6NU

Tel: 0532 452657



ÓWÉ

### Steve G1WSY at **HEATHROW**

Tel: 0622 692773

6 Cherwell Close, Langley, Slough, Berks SL3 8XB

Tel: 0753 545255



### **NEW BRANCH**

DEREK G7ESZ & Peter G6ZKO

The Basement Royal Fleet Club

Devonport, Plymouth, Devon PL1 4PQ

Tel: 0752 607284

# KANTRONICS

# WORLD LEADERS IN DIGITAL COMMUNICATIONS

Once again Kantronics assert themselves as leaders in the world of digital communications. The ever-popular KAM has been fully upgraded to meet the demands of the latest digital modes. The new KAM Plus will become the standard by which all the others are judged, and the new facilities now include:

- New User and Expert command sets
- On-line help messages for each command
- 128K RAM
- 1 Megabit EPROM
- Socketed lithium battery to back up RAM and on-board clock
- Expanded personal mailbox
- PACTOR now fitted as standard (V6.1)
- Enhanced CW operation dot/dash weighting, Farnsworth spacing, tone transmission, and programmable CW filter bandwidth and centre frequency
- Programmable mark and space tones
- Extended RTTY and AMTOR character sets

The KAM Plus should be available about now, but you don't need to throw away the old one! Simply buy the new KAM Expansion Board to upgrade to

all the new features. Both still run with Hostmaster software, now available for the PC, C64 and the Macintosh.

The KPC3 continues to be the world's most popular VHF TNC. Designed to be user friendly (even to new Packeteers!!), this amazing TNC delivers high performance in a very small package. It's less than half the size of its nearest rival but manages to pack in many more features.

The **KPC3** features an improved DualLevel™ command set that gives new users just 23 commands (all most people will ever need!) that get you up and running but with the full 130 plus commands available in Expert mode for those wishing to exploit the full potential of Packet.

The power consumption is so low it can be run from a PP3 battery, ideal for portable operation and Raynet use. Runs on 6–25V.

Additional features include Kantronics PBBS with reverse forwarding, message header editing, a mail waiting led, remote sysop access and Kantronics KA-Node. Kiss mode and Kantronics Hostmode are also included for TCP/IP compatibility and advanced operation. If that's not enough, it also decodes WEEFAX with appropriate software.

Hostmaster software expandable RAM and Real Time Clock are a few of the options.

FULL DATASHEETS AVAILABLE ON REQUEST

Some people still regard Packet as a difficult mode to operate (probably when they see their friends TNC manuals! Don't worry, it's a lot easier than you think! We'll also help you out by providing an RS232 lead, a lead to your radio and some free terminal and fax software to get you on the air with the minimum of fuss and delay. Ask for your *FREE* Packet Package when buying a TNC at any of our branches. Don't forget our Branch Managers if you need help in setting up – many of them have been doing this for years and will happily help you out.

Specialist help available at our Maidstone, Cambridge, Cumbernauld and Matlock branches.

ICOM YAES KENWOOD ALINCO R/1000 11 Watford Way Hendon London NW4 3JL Tel: 081 202 0073 Fax: 081 202 8873

G ALL RADIO A

**INCLUDING: IC-737** SPECIAL BARGAINS FRG100 • TS50 ETC **EQUIPMENT DEMOS** COFFEE • TEA • BUCKS-FIZZ • HAM SANDWICHES (SORRY) CAKE • SPECIAL GUESTS • FREE RAFFLE • & LOTS MORE!

We would like to say thanks to all of you who have supported us over the last few months. If you haven't visited the London Hamstore yet - why not? We have bargains on new, used and ex-demo equipment. We will gladly take your good, clean, working gear in part-exchange - call us now for the best prices around. As well as ICOM, we also stock KENWOOD, YAESU and all leading brand

deal with? salesmen

Paul G7MNI who has had technical features published in many radio mags + Doug GOLUH/4S7DGG/4S0UK/8Q7AB, who would you prefer to

wealth of experience and knowledge,

qualified staff with a

you know who the staff are at Hendon? Well there's

Saturday July 24 names.

transceivers and every conceivable gadget you could want. If it's cash, credit or partexchange - we do it. We are probably the world leaders in radio communications and have the best technical back-up and service facilities in the country. Call now for our daily-updated list of second-hand equipment.

How to get here... Northern Line tube to Hendon Central or... simply park your car outside. HAMSTORES stock AEA, AKD, Alinco, AOR, Barenco, Comet, Cushcraft, Davis, Dee Comm, Diamond, Icom, JRC, Kenwood, Lowe, Microset, MFJ, RSGB books, Toyo, Yaesu and Yupiteru equipment. 73 Doug & Paul.

we know, and you know it makes sense Payment by Access, Visa, Switch and RSGB cards are welcome, finance can also be arranged (subject to

status). Interest-free credit is available on selected new

person, take advantage of our MAIL ORDER SERVICE.

ICOM products. If you cannot visit a HAMSTORE in













ALSO AT...

HERNE BAY

Unit 8, Herne Bay West Ind. Estate, Sea Street, Herne Bay, Kent CT6 8LD. Tel: 0227 741555 Fax: 0227 741742

BIRMINGHAM

International House 963 Wolverhampton Rd. Oldbury, West Midlands B69 4RJ Tel: 021 552 0073 Fax: 021 552 0051

ALL STORES NOW OPEN: MON TO FRI 09:00-17:00 & 09:00-16:00 SATS. N.B. Herne Bay closed for lunch 1300-1400.

s I write this month's 'Keylines' I'm looking back at the PW trip to the Dayton HamVention. It was a memorable trip in many ways, particularly as I achieved two ambitions.

The first ambition was to visit the United States Airforce Museum, close to Dayton itself. It turned out to be a fascinating day's visit and it was free to enter the museum itself! Along with several friends on the trip, I bought a \$4 ticket and 'travelled' in the 'IMAX' 3-D cinema, experiencing a flight in a balloon (nearly colliding with a church steeple) and looping the loop in barnstorming aircraft.

The sensation of flight and movement was such I had to hold on to my seat. It was a wonderful experience, with great company from my fellow *PW* travellers.

The second ambition was to have ridden on all of the Dayton trolleybus routes. I managed it, and I'm looking forward to riding on the newly-extended, pollution free system next year. I admire the Daytonians' determination to keep and extend the trolleybus network, especially when there's no real moneysaving incentive (as there is in Europe) as petrol only costs around \$1 a gallon!

On the first day of the HamVention, I was out and about with my camera, and managed to interview a lot of people. I

# Keylines



Two gasbags seen at the 1993 Dayton HamVention!

even managed to be photographed next to the Kenwood balloon.

In fact, if you think you can beat our caption - please send your entry in as soon as possible (by the end of July please). The PW team will pick the funniest, and I'll award a special Editor's prize for the winner. Let's face it, if you can't laugh at yourself sometimes, you must be a really sad person. So, get those postcards on the way!

While we were at Dayton, we met many old friends, and made many new ones. One old friend from previous years came and asked if *PW* was available on audio cassette in the USA for the blind.

Although the service could be provided from the UK, via the excellent newspaper and magazine cassette systems, I'm appealing to our American readers for help. So, if you live in the USA, could you read PW onto cassette for a blind radio amateur?

If you can help, please write or FAX me the details, and I'll be in contact as soon as possible. I'm hoping that our friend (he's got a delightful Labrador guide dog), will be able to enjoy *PW* with your help very soon.

In the meantime, I'm looking forward to coming back to the USA again. Hopefully, I'll be 'deflated' somewhat before then!

Rob Mannion G3XFD

### **COMPETITION CORNER** Spot The Difference





### **First Prize**

A year's subscription to *Practical Wireless* or a £20 book voucher.

### **Second Prize**

Six month subscription or £10 book voucher

□ Subscription □ Voucher

Name ......Address .....

Mark the 12 changes made to the right hand version of the cartoon. Details of entry are below.

Send your entry (photocopies acceptable with corner coupon) to: Competition Corner, Spot The Difference Competition, July '93, PW Publishing Ltd., Arrowsmith Court, Station Approach, Broadstone, Dorset BH18 8PW. Editor's decision on the winner is final and no correspondence will be entered into. Entries to reach us by Friday 23 July 1993.

nd no Coll

# Receiving You



Send your letters to the editorial offices in Broadstone. They must be original, and not duplicated in any other magazine. We reserve the right to edit or shorten any letter. The views expressed in letters are not necessarily those of Practical Wireless. The Star Letter will receive a voucher worth £10 to spend on items from our Book, PCB or other services offered by Practical Wireless. All other letters will receive a £5 voucher.

### \*\*\*\* Star Letter \*\*\*\*

### **Renewal Of A Friendship**

### **Dear Sir**

You may be interested to hear how the appearance of my article 'A Table Top Project Bench' in PW December 1992 has resulted in the renewal of a friendship from 27 years ago when I moved from the Cambridge area to the North East.

My friend John Cutler, ex G3KBC, now living in New Zealand, was looking through the particular copy of PW in a shop in Wellington when he came across my article. This resulted in an immediate letter to renew our acquaintance and now the possibility of a regular 'over the air' schedule. Incidentally, a copy of PW in Wellington is the equivalent of £3.50 so I must suggest he takes advantage of the 'Subscribers Club' method of payment!

Vic Flowers G8QM Sunniside Newcastle Upon Tyne

Editor's comment: The team were pleased to hear that PW has helped renew an old friendship Vic. Did he send his copy of the magazine back for you to autograph your article?

### **No Code Licence**

### **Dear Sir**

Whilst listening to BBC Radio 4 (I think) recently while mobile in my car I was pleased to hear a program concerning the use of computers in the UK (I am presently attempting to unravel the mysteries of a secondhand Amstrad 1640 I purchased).

A point dealt with in great depth was 'Networking' whereby one person may contact another user anywhere in the world via computer to have a chat or leave a message, etc. Probably similar to our packet radio.

It occurred to me that in the near future,

will prospective radio amateurs go to the bother of obtaining a Class B licence, a Class A licence and a lot of very expensive radio equipment in order to access the h.f. bands? Or will they instead use a computer and modem at less cost, and with no licence required, no studying and no licence restrictions in order to have their chat? Perhaps groups such as the RSGB and the DTI should bear this in mind while they are considering the possibility of a 'No Code' h.f. licence.

Victor Best Portadown N. Ireland

### 'No Code' Correspondence Closed

Correspondence on the specific subject of the 'No Code HF' Licence discussion is now closed. However, as I reported in the June issue, readers have been invited to air their thoughts on the subject by the Radiocommunications Agency. Please address your comments to Mrs. Karen Scott, Room 712, Radiocommunications Agency, Waterloo Bridge House, Waterloo Road, London SE1 8UA.

### **Cordless Telephones**

### **Dear Sir**

I share the concern about the cordless 'phones expressed in the May edition of 'Keylines'.

Can I draw your attention to the new EMC regulations, which are more relevant than obvious from first glances. It could help you (see 2).

- 1: The CE approved cordless 'phones should not become a major problem with out of band transmissions and breakthrough.
- 2: As for illegal units, under section 73 of SI no: 2372 1992 it is the **DUTY** of the weights and measures authorities to enforce the EMC regulations.

Under section 79 an officer can issue a suspension notice to a **USER** where there is a suspected breach of the regulations.

Under section 76, with the approval of a Magistrate, an officer can enter a private residence and seize apparatus.

This duty applies to and can be used in respect of both approved apparatus, and relevant apparatus which is not approved. You can take 'relevant' to mean all electrical and electronic apparatus.

These powers apply to any apparatus taken into service after 28th October 1992, and the powers of confiscation apply to any apparatus. There is no appeal for six months, and not many people keep dated receipts. If they have, and it's not CE approved well, the answer is the same.

The weights and measures authorities are the Trading Standards bodies. It would now appear that 'suspected' cordless phones fall into a similar category to illegal CB sets. The practical question is how to get the officials to act. Like the user asks "Why did you let them sell it to me?".

**3:** The RA has discretionary EMC power under the Secretary of State, and prefers to confine it's role to interference to wireless telegraphy under the Wireless Telegraphy Act, as you report.

However, things do change. The RA now says it will act on justified complaints of interference to **ANY** EMC schedule III listed apparatus, according to my latest enquiries about the effect of the EMC regulations, despite what the form says and what you have been told. I reproduce the list overleaf. It could inform the Trading Standards, for example, who have appropriate powers.

4: Radio amateur apparatus is not on the list. When CE marked commercial radio amateur apparatus appears on the market, it would appear reasonable to campaign to have it added. There can be no justification for not giving an approved £1500 radio the same protection - under the EMC regulations - as a £20 toaster. Note I do not ask for greater protection for obvious reasons like the lower signal strengths and greater sensitivities. Also, one asks why should the RA not adopt, in the cases of interference to approved (radio amateur) apparatus, the same levels of immunity as for say, a burglar alarm, when determining what constitutes undue and excessive interference, as specified in EN5008-2.

It is obvious that the EMC regulations and the Wireless Telegraphy Act have different but relevant bearings on the matter.

In conclusion, there is hope. What is needed is some push and shove through reasoned publicity. Let's start with cordless phones and the Trading Standard offices, and a few solid reports of suspected breaches of the new EMC regulations.

Why not check it out?

Donald Elkington G0PAN Adel Leeds

Editor's reply: Thank you Donald for an interesting letter. I'll be contacting the local 'Weights & Measures' office to see what they say!

### **Phone Patching**

### Dear Sir

With reference to the letter from GM01JV in the May issue concerning the possibility of 'phone patch use. I am pleased to see that you feel that an approach should be made to the RA for comment and I for one would hope that this would be favourable.

I would however, object to it's use being restricted to members of certain amateur radio groups. I feel that this would only lead to a certain amount of dissension in our hobby.

There are a number of other reasons for 'phone patch use, other than connecting just service personnel with their families. There are quite a number of civilians abroad who have no access to a tele-

phone. As I well know, having spent the better part of my working life in Africa where one can be 300 miles from a 'phone as such and perhaps dependent on a h.f. radio link to the nearest main town or city. These links are never suitable for connecting into international circuits.

There have been a number of times in my experience in our hobby when handling life saving traffic, when I would have given a great deal of the use of a 'phone patch. The last time was on May 2 to May 6 last year when the MV Spirit on route from Angola to Guatemala was in the middle of the Atlantic when a number of crew were taken ill, together with the Captain's young daughter.

The s.s.b. Emergency System that operates daily on 14.332MHz (of which I have been a member these past 15 years) helped to maintain contact. This was done from the USA with help from South Africa and New Zealand and stations in Brazil. The main coordinator being Chuck PJ4CR, in the Dutch Antilles.

We stayed with this emergency from the May 2nd to the 6th May. Finally, the moment arrived (due to conditions) I was the only station in touch with the *Spirit*. This is when I would have given a lot for a 'phone patch, instead of which I had to relay to a Brazilian station who had to relay to an American station. Had I had the use of a 'phone patch the US Coastguard could have spoken direct to the Captain.

I have not done very much on my own since returning to this country. But I have a commendation or two for life-saving abroad with the rig, as does my good friend Roz Nelson ZS1JS in Cape Town. Between us I think we have about 10 lives in the book. We must have something going for us, other than TVI! Ron Greenwood G4EOO

Ron Greenwood G4EOC Thorney Peterborough

Editor's comment: I have made enquiries, and apparently there's not much chance of amateur radio in Europe being allowed to 'phone patch. It appears that radio amateurs passing third-party traffic are seen as possible competition for the telephone industry. This is unfortunate, as we could assist in situations where official administrations can't, particularly in the sort of emergencies in the news at the moment.

### Use It Or Lose It

### Dear Sir

We have all heard of the phrase 'Use it or lose it' when it comes to protecting bands for amateur use. In an attempt to increase more activity locally, we at the Harwich Amateur Radio Interest Group have designed some ingenious ways of entertaining ourselves 'on air', during our regular Sunday evening net (S-18 145.450MHz).

At first we borrowed an idea of a 'trivia quiz' heard on GB3SA. This has proved good fun, but for more concentration and the possible chance of answering clues that other operators couldn't, we also run a crossword.

The crossword is produced in our quarterly newsletter *Crosstalk*. On the evening itself, one station gives out the clues asked for, a station fills in all the answers as they are correctly answered and scoring is simple, as one point is awarded for each letter in the answering word.

The crossword and the trivia quiz are good fun and provide a good deal of activity on the band, other than just the normal chat. I would be interested if other groups have any activities they use to brighten up their evenings.

We are putting together a game of Bingo. Easy you say? But we're using c.w. to call the numbers!

Colin Kendrick GOSTW Harwich Essex

Editor's comment: Sounds as if you have a busy group up there Colin! Although I'm not quite so sure about the Bingo over the air, I think that provided that your communication is always addressed to a particular station, you will remain within the licence conditions when you're playing the other games. Any other initiatives out there readers?

### **Radio Hams In Newspapers**

### Dear Sir

I am not a radio amateur but I often notice articles about 'radio hams' in newspapers. The interesting point about all these stories is that none of the people mentioned are actually radio amateurs.

Newspaper reporters describe anyone who has enough money to buy an expensive toy such as a radio scanner as a 'Radio Ham'. I suggest that *PW* runs a regular column which reprints these stories. You could award a £5 voucher for each new example sent in by readers.

Robin Soar Doncaster Yorkshire

Editor's comment: Thank you for the newspaper cutting you sent in Robin. Although the 'tabloid press' (the worst offenders) have been told many times, I am afraid we are wasting our time. The argument I get from editorial staff is 'The public know what a radio 'ham' is, and it's a convenient term'. Unfortunately, they (the newspapers) obviously DON'T know what amateur radio is all about despite the intervention of journalists such as myself, the Radiocommunications Agency and the RSGB.

### Dear Sir

Tuning below 7MHz at approximately 1630UTC, on Thursday 4th March, this year, listening for Sydney Volmet on 6.676MHz, I was astonished to tune into a positive British network using 6.675MHz. They were all talking to each other in very technical terms, with perhaps the exception of a very Irish lady who insisted that her dog should talk into her microphone, because "he liked doing it".

Transmitter locations, from what I could learn, ranged from the North of Scotland, Northern Ireland to the South of England, some indeed claiming to be mobile. Callsigns were most odd, MA3, MA4, EDH21, RT1, TS52 to name but a few.

Later, during the week, I found them again at approximately the same time of day. This time they were using 6.655, 6.673 and 6.678MHz.

Who are these people? There is no reference to these frequencies in the Radiocommunication Agency's publication 'How to become a Radio Amateur'.

Roy Nicholls G7NUW Epsom, Surrey

Editor's comment: It sounds as if you've discovered a long established 'pirate' network Roy. Illegal activity on the frequencies mentioned, has been monitored for many years (although there are of course legitimate services in this part of the spectrum). In the past, much of the activity was centred on the use of military surplus equipment and it's unfortunate that they give the false impression they are 'radio amateurs'.

# Newsdesk '93

### **New Fluke Meters**

Fluke have introduced three new digital multimeters called the series 10 to their range. The new meters are designed to support first level electronic and electrical troubleshooting, their compact shape and push button controls aid one handed operation. The meters offer a.c. and d.c. volts, ohms, diode test, continuity bleeper and 4 000 count digital display. There's also auto ranging and 'sleep' mode to preserve battery life.




Model 10 is the cheapest of the range, Model 11 has a 'VCheck' facility to simplify the safe measurement of power sources, supplies and capacitance with auto or manual ranging from .001 to 99μF and to 9999μF. Model 12 combines the features of the other two plus min/max record with a relative time clock and continuity capture to collect intermittent opens and shorts as brief as 250μs.

All new range will run for 650 hours on alkaline batteries and 450 hours on carbon-zinc, and are quaranteed for three years.

For further details contact Alpha Electronics Plc., Units 5 & 6, Linstock Trading Estate, Wigan Road, Atherton, Greater Manchester M29 0QA, tel. (0942) 873558.

### **Special Event Station GBOAMY**

The North Ferriby United Amateur Radio Society will be operating a special event station - callsign **GBOAMY** throughout the month of July. This event is to commemorate the 90th anniversary of Amy Johnson's, the pioneer lady aviator, birth. She was the first lady to fly from England to Australia in a tiny Gypsy Moth. The special event station will be regularly operational on all bands and a special QSL card will be issued to confirm contacts and s.w.l reports.



### High Temperature PCB Switches

The Danish company MEC have announced the introduction of the new second generation UNIMEC 1500 switch series. Using Liquid Crystalline Polymer (LCP), UL94VO high performance plastics the lifetime of the switch has been increased from 1.5 million cycles to 10 million cycles for momentary switches and from 500 000 cycles to 5 million cycles for alternate action. The switches will operate in temperatures ranging from -40°C to +160°C with a protection rating of IP54, making them ideal for use in harsh environments where style and durability is required.

Each switch module is capable of performing any one of eight contact functions, depending on p.c.b. layout, at a rating of 250mA/120V.

For a free sample and more information contact British suppliers Quiller Switches Ltd., 2 Paisley Road, Bournemouth, Dorset BH6 5EU, tel. (0202) 417744 or FAX, (0202) 421255.

### **Siskin Digital Radio Products**

Siskin Electronics have produced a new catalogue covering their digital radio products.

The comprehensive catalogue gives details on their digital products, specifications and product ratings on the three major areas of, performance, quality of documentation and expandability.

There is also a useful reference guide together with a question and answer section on frequently-asked digital radio topics. To obtain your free copy of this catalogue contact Siskin Electronics, 2 South Street, Hythe, Southampton SO4 6EB, tel. (0703) 207155/207587 (quoting Digital Radio Products Catalogue No.8).

Send in your news, photographs and product information to Donna Vincent at the editorial offices in Broadstone.



### **Enterprising Engineer's Key To Success**

Peter Jones is an enterprising engineer, and almost by accident he has found himself in the Morse key business. He's the driving force behind Peter Jones Engineering in Smallfield, Surrey, not far from Gatwick airport. When he heard that an American distributor wanted 200 Morse keys, and that the manufacturer was not interested - Peter decided to design and manufac-

ture an entirely new key in his own workshops.

As he's an engineer and not a radio amateur, Peter took the advice of Phil Godbold G4UDU to find out what was required. The result was what has turned out to be a popular and solidly built

paddle key that has proved to be a winner, especially in the USA.

Following the interest shown in the Jones' key at the 1992 Dayton HamVention, Peter

has produced yet another, but this time it's a traditional 'pump' action. The latest key was launched in time

for the 1993 HamVention, attracted a great deal of interest on the Palomar Engineering stand at the show.

The newly-introduced traditional key from Jones Engineering has a very heavy metal base, with an attractive finish. It's likely to appeal to operators who prefer a traditional key that's not likely to slip around the operating desk during QSOs. Further details on this and other products are available from Peter Jones Engineering, Chapel Road, Smallfield, Surrey RH6 9NR, tel: 034-284-3555.



# SHOW REPORT

In the first of three reports on the 1993 Dayton HamVention, Rob Mannion G3XFD explores the enormous open air 'flea market'. It's said to be the largest in the world.

The PW party flew to the USA via Cincinnati this year, and were then transported direct to our Hotel in Dayton by coach. In the three years PW has been running the trip, we've tried various routes, and travelling via the attractive city of Cincinnati certainly seems the most convenient.

The HamVention, held in the large Hara Arena sports complex on the outskirts of Dayton, officially opens on the Friday at mid-day. But, what is perhaps the most attractive part of the HamVention for the European visitor, the gigantic flea market, opens from around 6am.

As the weather is far more variable than in Britain in late April, I decided it was best to try and see as many of the 2000 plus flea market stalls as I could on the Friday morning. It was a wise decision because it was a delightfully sunny and clear day and as it turned out, the only dry day of the show.

### Test Equipment And Vintage Radio

There seemed to be a tremendous variety of test equipment and vintage radios on offer this year. Each year seems to bring various items to the fore in the flea market. Several years ago it was Heathkit equipment, this year brought test equipment and vintage radios. It was truly an Aladdin's cave.

Some sellers had small pitches, and one or two had three or four car parking spaces filled with equipment for sale. Two Danish PW readers on the trip had a field day and sent home a variety of modern radio laboratory instruments, which even after air freight and customs charges, were superb value. Sending them home wasn't a problem either because Cincinnatti based delta Airlines had a 'pack and despatch' service at the show, which in conjunction with reasonable freight charges, made getting things home much less of a

On the other hand, I was tempted at some of the vintage equipment, particularly the world-famous Zenith 'Transoceanic' receivers. There were lots of these delightful old receivers available, and memories of my schooldays returned when I saw several Practical Wireless, July 1993

models I'd originally seen advertised in the National Geographic magazine in the 1950s. However, although the Zenith receiver alongside the seller, was offered to me for \$20 (£13), unfortunately I had to decline.

I met quite a few independent travellers from the UK, and had chance to ask them what they got out of the show. Several even went as far as to say that they came specifically for the flea market and were not so interested on what was going on in the main Hara arena.

### **Up And Coming**

Several 'up and coming' American and Canadian amateur radio equipment manufacturers were showing their products in the flea market. Among their products were some interesting new antenna ideas.

One, particularly fascinating stall had a selection of guided missiles (minus harmful fuel and warheads) for sale as the ultimate 'conversation pieces. The same stall had a radio-controlled artillery target aircraft for sale, an ideal toy for someone, except that its wings spanned nearly five metres.

### **Born Lucky**

Some people are born lucky, and so it seemed to be for the one of the husband and wife teams on the *PW* trip. Arthur G0NDI and Anne Izzard G0NDJ, from Birmingham, won two major prizes in the huge HamVention draw.

The couple were pleased and surprised the first time. When the second win came up they were (to quote) "Gobsmacked". And that about sums up the effect the Dayton HamVention flea market has on me. It's got to be seen to be appreciated, and even then you won't believe it!


Lucky couple Arthur GONDI and Anne Izzard GONDJ from Birmingham, won two prizes in the huge draw at the 1993 Dayton HamVention.



This vintage Zenith radio was offered to G3XFD for \$20, but he had to decline the offer because his suitcase was full!



The 1993 Dayton HamVention flea market had plenty in store for anyone needing test equipment. And to help, Delta Airlines had a (very busy) pack and dispatch facility on site throughout the three-day event.



No. 2

Right up at No. 2 is the new TS-50S from Kenwood. A real MINI-MOBILE H.F. Transceiver, no bigger than a TR751E 2M Multil 500kHz to 30MHz, 100w out, AT-50, auto ATU & Kenwood's MAS mobile antenna availale as options.

DEPOSIT £199.95 & 12 payments of £66.66 With AT-50 Auto ATU, Deposit £295.00 & 12 payments of £83.75

No. 3

My favourite for months, the Yaesu FT-890. With or without Auto ATU, a real winner for BASE or MOBILE H.F. Did you know that it is now available with SPEECH ANNOUNCEMENT, (as an option), for blind operators? Only from LYNCHI

Without Auto ATU, Deposit £375.00 & 12 payments of £85.00 With Auto ATU, Deposit £495.00 & 12 payments of £90.00

No. 4

Probably the best selling H.F. transceiver in the world, the TS850S from Kernwood. Certainly one of the most reliable. A true base station radio from a world beating company.

Without Auto ATU, Deposit £510.00 & 12 & payments of £95.00 With Auto ATU, Deposit £540.00 & 12 payments of £105.00

No. 5

It's crept up in price, but it's now only the same cost as an old TS940S listed at, 4 years ago! The radio? Yaesu's FT990. For Peter Hart to use words like "thoroughly recommended", I can't really comment anymore.

Without Int. PSU & CW filter, Deposit £595.00 & 12 payments of £129.50 With both options, Deposit £699.00 & 12 payments of £150.00

No. 6

At the budget end of the market, the Icom IC-728 offers excellent performance together with the quality feel from this famous manufacturer.

Deposit £195.00 & 12 payments of £66.66

No. 7

For those of you who want a good, no frills H.F. package but also want to dabble on 6 Metres, how about the IC-729? Identical to the IC-728 at No. 6, but with 10 watts on 50MHz as well as a full 100 watts on H.F.

Deposit £275.00 & 12 payments of £85.00

No. 8

Performance and flexibility of the "big boys", the TS-690S from Kenwood is still up in the TOP-TEN, and there's good reason. The price. Closely compare the spec of the '690 with other H.F. machines and the rig scores high up the ladder. Throw in a SIX METRE option giving a massive 50 watts output in addition to 100 on H.F., and you can see why this one is so popular.

Without Auto ATU, Deposit £480 & 12 payments of £85.00. With Auto ATU, Deposit £510 & 12 payments of £95.00

No. 9

Want the No. 8 slot, but without SIX Metres? You got it with the TS-450S. 100 watts, General Coverage, All Mode, Selectable filtering in both I.F's. Big radio features in a mid-sized package.

Without Auto ATU, Deposit £449.00 & 12 payments of £75.00. With Auto ATU, Deposit £480.00 & 12 payments of £85.00

No. 10

A Joint entry at No. 10, The Flagships from YAESU & KENWOOD, the FT1000 & TS950SDX transceivers. Both have features for the really serious amongst our H.F. operators, including 150-200W output, Dual Receive, Bullt in Power supplies & Auto Tuners as standard, the list goes on forever. If your serious, ring me for a tallored quotation to sult your needs. If your not, ring someone else!

FT1000 & TS950SDX, deposits from as little as £700.00.

# MARTIN G41

### THE AMATEUR RADIO

# THE MARTIN LYNCH H.F. TOP TEN NO.1

It's made it, the NEW ICOM IC737 has had all the IC735 owners trading in and I'm not surprised! The IC735 owners trading in and I'm not surprised! The ergonomics are superb, the receive performance is ergonomics.

DEPOSIT £475.00 & 12 payments of £85.00

### Twelve Mont ZERO IN

DID YOU KNOW, that you can turn that transceiver, receiver or accessory) into ready deposit against a new model, put the rest of pay for your NEW one over TWELVE months and it is! Better still, there's no catch. No document to me, WITHOU

It's all under written by LOMBARD T



VISA

RSGB

IF YOU DON'T WANT TO TAKE ADVANTAGE OF MY FREE FINANCE AND WOULD RATHER PAY CASH, CHEQUE, CREDIT CARD OR TRADE-IN, THEN CALL 081 566 1120 TODAY FOR YOUR TAILOR MADE QUOTATION.

A lower deposit can be accepted with higher monthly payments, phone for details.

I promise you the best overall deal in the U.K. Get ringing,
or you'll miss the bargains!

\*Please NOTE prices & monthly payments are based on 17.5% VAT & no more price increases! E&OE

286 NORTHFIELD AVENUE, EALING, LONDON V

# ILYNCH

### EXCHANGE CENTRE

### THE MARTIN LYNCH V.H.F. TOP TEN

It's got to be the LYNCH + muTek FT736RDX from Yaesu. The most flexible multiband 2/6/70/23 all mode transceiver available today. Complete FRONT END REPLACEMENT DESIGNED BY muTek, push this transceiver to the No. 1 slot. The performance is now exceptional - expect to see these being used in "VHF CONTESTS" around the world.

FT736RDX, with muTek, 2/70 operation, Deposit £495 & 12 payments of £125 FT736RDX/6 with 6m extra, Deposit £608 & 12 payments of £142.50 FT736RDX/23 with 23cm extra, Deposit £623.00 & 12 payments of £160.00

FT736RDX/6/23 with all bands fitted, 2/6/70 & 23cm, Deposit £742 & 12 payments of £175.00.

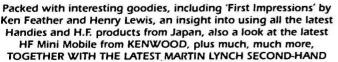
muTek FRONT END BOARDS available as "after fit kits", £199.95, plus £59.00 fitting charge if required.

# hs To Pay At

old piece of equipment (whether it be a cash? Then, use part of your wedge for the your notes in the bank earning interest and INTEREST FREE! Sounds bloody marvelous gy TEN YEAR GUARANTEE's offered here, no est possible deal to extract money out of you ANY CATCHES.

RICITY FINANCE & they're o.k., OKAY!

### CALL. WRITE OR FAX - SPRING NEWSLETTER **NOW AVAILABLE**





VISA

LIST!! WRITE OR PHONE FOR YOUR FREE COPY TODAY!!

15 4UB. Tel: 081 566 1120 FAX: 081 566 1207

Not a transceiver, but a WIDE BAND ALL MODE PORTABLE RECEIVER. the NEW MVT7100 from Yupiteru. As supplied by MARTIN LYNCH to the M.O.D. and countless other customers, this new model from Japan is truly amazing. 500kHZ to 1650mHZ, ALL MODE, in your hand? Are they serious? Yep. I'm handing them out like confetti. It's not a toy, it's the most incredible miniature receiver available.

Deposit £49.00 & 9 payments of £44.45

### No. 3

First the FT727, then the FT470 and now the FT530, YAESU get better and better at Dual Band portable design. Complete with CTCSS fitted as standard, (NONE of the others have), extended RX, AM/NBFM selectable, Auto Repeater facility, it's been the choice for hundreds

Nicads & Charger included. Deposit £100.00 & 12 payments of £35.75

### No. 4

Icom were the first company back in 1980 to bring you a fully synthesised solid state transceiver - their technology in digital design carries on - witness the NEW IC-W21ET dual band Handle. Massive dual display. Extended RX, superb "feel" to the user.

Nicads & Charger included. Deposit £74.00 & 9 payments of £45.00

### No. 5

Alinco have been knocking the "big three" for several years now and they continue to do so with the DJ-580. Ask around the Dual-Band Handie users and the odds are they'll be using one. All the bells and whistles, well built and very reliable.

. 60

Nicads & charger included.
Deposit £53.00 & 12 payments of £33.00

When Angus Mckenzie, G3OSS said this Is THE transceiver for Two metres all mode, he wasn't kidding. I've been selling them for years and there's still nothing to touch it. Full 25W out and don't forget the matching 70cm version, the TR851EI

The TR751E 2M, Deposit £149.00 & 12 payments of £50.00. For the TR851E 70cm, Deposit £199.00 & 12 payments of £50.00

### No. 7

Kenwood's TH-78E marches into the TOP TEN because of it's performance, excellent ergonomics, (if SONY ever designed a dual band Handie, this is what it would look like), beautiful build quality and endless user features. For people who like mind blowing "ADVANCED" facilities, wait no longer.

Deposit £49.00 & 12 payments of £35.00

Want a simple to use, REMOTE HEAD DISPLAY, High-Power Dual-Band Mobile, that doesn't blow your brains away whilst OUEUING ROUND THE HANGER LANE GYRATORY? (WHERE?) - Well get your cheque book out lads & ladies, the TM-732E from KENWOOD is for you! Yes, it's got all the gizmo's if you want them, but if you don't, then it's got to be the easiest mobile/base FM 2/70 transceiver available.

Deposit, £69.00 & 12 payments of £50.00


Hands up those who want a SINGLE BAND HANDIE, but quite fancy the thought of being able to listen to the "other mob" on 2 or 707 Thought so. Kenwood thought so as well. The NEW TH28E & TH48E. Single band FM Handie, but press one button, and instantly monitor the opposite band to the one your transceiving on. They're lower priced so I can offer them on my nothing to pay (but small deposit), for 3 months

TH28E Transceive on 2M, rx on 70cm, Deposit £39.00, £250 in 3 Months TH48E Transceive on 70cm, rx on 2M, Deposit £49.00, £280 in 3 Months

### No. 10

Still a firm favourite for people who want MULTI-MODE PORTABILITY on 2 Metres, the FT290R mk11, still has the market to itself. The rest have given upl Available with a "clip on" 25W linear, the FTZ90R is the perfect all rounder for 2M operation, either portable, base or mobile.

Without matching linear, Deposit £129 & 12 payments of £35.00 With Matching FL2025 Clip on Linear, Deposit £159 & 12 payments of £45



offices in Broadstone.

### Avon

North Bristol ARC. Fridays, 7pm. Self Help Enterprise, 7 Braemar Crescent, Northville, Bristol. RAE & Morse tuition available for members. June 11 - Bull's Eye Competition, 18th - Table Sale, 25th - Relax & Chat Evening. Tony G4ROX on (0272) 513573.

### **Bedfordshire**

Shefford & DARS. Thursdays, 8pm. Church Hall, Ampthill Road, Shefford, Bedfordshire. June 17 - NFD Planning, July 4 & 5th NFD, 8th -BBQ. Paul G1GSN on (0462) 700618.

### **Berkshire**

Maidenhead & DARC. The Red Cross Hall, The Crescent, Maidenhead, 7.30pm. June 15 - Sparks In The Ether by John G3TWG, July 1 -Foxhunt, 3rd & 4th - VHF NFD. Neil G8XYN on (0628) 25952.

Newbury & DARS. Wednesdays, 7.30pm. Bucklebury Memorial Hall. June 23 - Paknet by G Keans. (0635) 46241.

Reading & DARC. 2nd & 4th
Thursdays, 8pm. The Woodley
Pavilion, Woodford Park, Haddon
Drive, Woodley, Reading. June 10 VHF NFD Planning, 24th - The Battle
Of The Beams, July 3 & 4th - VHF
NFD Contest, 8th - RSGB Evening,
talk by Peter Chadwick G3RZP RSGB
President. Nick Challacombe G0LGG
on (0734) 722489.

### Cheshire

Mid-Cheshire ARS. Cotebrook Village Hall, Cotebrook, nr. Northwich, Cheshire. June 16 -Question & Answer night, 23rd -Video Night, 30th - Contest Planning. Mike Baguley G7LQD on (0606) 331210. Wirral ARS. 1st & 3rd Wednesdays, 7.45pm. Ivy Farm, Arrowe Park Road, Birkenhead, Wirral. June 15 - natter night, 16th - Members' Surplus Sale, 22nd - Natter Night, 23rd - Guest Speaker, 29th - Natter Night. Alec Seed G3F00 on 051-644 6094.

### Clwyd

Wrexham ARS. Maesgwyn Community Centre, Maesgwyn Road, Wrexham. June 15 - Field Evening, July 6 - Quiz. Ian Wright GW1MVL on (0978) 845858.

### Derbyshire

Buxton Radio Amateurs. Lee Wood Hotel, Buxton, 8pm. 25 May - SWL An Enjoyable Hobby by Brendan G10HD, June 22 - Talk by Castle Electronics. Derek Carson G4IHO on (0298) 25506.

Derby & DARS. Wednesdays, 7.30pm. 119 Green Lane, Derby. June 16 - Talk by Castle Electronics, 23rd -Radio In The St John Ambulance Service by Alan Jones, 30th - Video Show, July 7 - Junk Sale. Hayley Winfield 2E1AJI on (0773) 856904.

### Devon

Appledore & DARC (Devon). 3rd Mondays, 7.30pm. Appledore Football Clubroom. June 21 -Satellite TV by Graham Bailey G1ZTJ. Reg Lyddon G4ETJ QTHR on (0237) 477301.

Axe Vale ARC. 1st Fridays, 7.30pm. 'New Commercial', Trinity Square, Axminster, Devon. Pat Cross GOGHH on (0297) 33756.

Exeter ARS. 2nd Mondays, 8pm. The Community Centre, St Davids Hill, Exeter. June 14 - Talk by Richard G2DYM.

Plymouth RC. Tuesdays, 6.30pm RAE class, 7.30pm Morse class, 8pm club activities. (As from June for the summer, meetings will be fortnightly). The Basement, The Royal Fleet Club, Devonport. June 15 - Table Sale. G7NMA, 50 Bellington Crescent, Plympton, Devon PL7 3QP.

Torbay ARS. Fridays, 7.30pm. ECC Social Club, Highweek, Newton Abbot. June 18 - 5B4 Christmas by Andy G4VPM. W. Hipwell G3HTX on (0803) 526762.

### **Dorset**

Dorset Police ARS. The Dorset Police ARS will now be holding regular monthly meetings, at force HQ on the first Thursday of every month, at 7.30pm. Membership is open to Police Officers, serving and retired, Civilian employees, Special Constables and their immediate family. July 1 - Hampshire Police ARS visit Dorset Police ARS. Further info

from PC 915 Richard Newton at Ferndown Police Station on (0202) 229351

### Down

Bangor & DARS. 1st Fridays, 8pm. Winston Hotel, Queens Parade, Bangor, Co. Down. Des Buckley GI3HCP on (0247) 460251.

### **Essex**

Bishop's Stortford ARS. 3rd Mondays, 8pm. British Legion Club, Windhill, Bishops Stortford. June 21 - Briefing for VHF Field Day. John Dudeney on (0799) 550313.

Braintree & DARS. 1st & 3rd Mondays, 8pm. Community Centre, Victoria Street, Braintree. June 21 -Discussion on Future Venues for the Club. J. F. Button G1WQQ c/o G4JXG, 88 Coldnailhurst Avenue, Braintree, Essex CM7 5PY.

Vange ARS. Thursdays, 8pm.
Barnstaple Community Centre, Long
Riding, Basildon, Essex. June 10 First Aid by Tony G0BTS, 17th - QRP
by Ray G3IOI, Peter G4VZF & John
G4XTS, 24th - Discussion, July 1 Junk Sale. Doris on (0268) 552606.

### **Greater London**

Acton, Brentford & Chiswick ARC. 3rd Tuesdays, 7.30pm. Chiswick Town Hall, Heathfield Terrace, London W4. June 15 - Pre Low Power Field Day. Colm Mulvany GOJRY on 081-749 9972,

Crystal Palace & DRC. 3rd Saturdays, 8pm. All Saints Parish Rooms, Beulah Hill, London SE19 (opposite junc. Grange Road). Wilf Taylor G3DSC on 081-699 5732 or Bob Burns G3OOU on (0737) 552170.

Edgware & DRS. Watling Community Centre, 145 Orange Hill Road, Burnt Oak, 8pm. June 10 - Experiences In Sri Lanka by Doug Goodison GOLUH, 24th - Morse Training Evening, July 8 - Antenna Systems & Discussion by John Plested G4GYS. Howard Drury G4HMD on (0923) 822776.

### **Greater Manchester**

Tameside ARS. 2nd & 4th Tuesdays, 7.30pm. ATC Camp, Moorcroft Street, Droylsden, Tameside. A. N. Laughlan G1YCM, 8 Kempton Close, Droylsden, Tameside, Manchester M35 7LJ.

### **Hampshire**

Basingstoke ARC. 1st Mondays, 7.30pm. Forest Ring Community Centre, Sycamore Way, Winklebury, Basingstoke. June 27 - 144MHz Direction Finding Competition OS174 Fox: Dave G4WIZ, July 5 -Performance Racing Cars (real ones not models). (0256) 25517. Farnborough & DRS. 2nd & 4th Wednesdays, 8pm. Farnborough Community Centre, Meudon Avenue, Farnborough, Hants. I. F. Ireland G4BJQ on (0252) 543036

Itchen Valley RC. 2nd & 4th Fridays, 7.30pm. Scout Hut, Brickfield Lane, Chandlers Ford. June 11 - Visit from RSGB President Peter Chadwick G3RZP, 25th - Hampshire Ambulance Service, meeting open to visitors. Les Kennard G3ABA on (0703) 732997.

Southampton ARC. 1st Mondays.
Millbrook Community School, Green
Lane, Maybush, Southampton, also
3rd Mondays at the home of one of
the club members. Malc Troy
G1UWL QTHR.

The Three Counties ARC. Every other Wednesday, 8pm. Railway Hotel, Liphook Hampshire. June 19 - Family Visit to the Bluebell Railway, 23rd - Telecommunications Of The Future, July 7 - preparation for the Field Radio & BBQ Weekend. Kevin Roche G8GOS on (0420) 83091.

Winchester ARC. 3rd Fridays, 7.30pm. Red Cross Centre, Durngate House. June 18 - Ham Radio An Old Man Dying On His Feet by Steve Harding G4JGS. Peter Simpkins G3MCL on (0962) 865814,

### **Hereford & Worcester**

Bromsgrove ARS. 2nd & 4th Tuesdays, 8pm. Lickey End Social Club, Alcester Road, Burcot, Bromsgrove. June 22 - Night on the Air (h.f.). Mr D. Edwards G4ZWR on (0527) 546075.

Vale of Evesham RAC. July 1 - Visit to Wyre Mill/Night on the Air from the Mill. Alasdair on (0386) 41508.

Woodpecker RG. Mondays, 8.30pm. Richmond Place Club, Edgar Street, Hereford. Bob G1HWP on (0432) 277591.

### Hertfordshire

Dacorum AR & TS. 1st (informal) & 3rd (formal) Tuesdays, 8pm. The Heath Park, Cotterells, Hemel Hempstead. June 15 - WWII Radar Countermeasures by J. Crabbe G3WFM. Dennis Boast G1AKX on (0442) 259620.

Hoddesdon RC. Alternate Thursdays, 8pm. Conservative Club, Rye Road, Hoddesdon, Herts. June 10 - Social Night, 24th - Visit to Tolmers Campsite, July 8 - Social Evening. Roy G4UNL on 081-804 5643.

### **Humberside**

Goole R & ES. Fridays, 7.30pm. West Park Pavilion, West Park, Goole, last

Fridays at the 'Black Swann Inn', Asselby. June 11 - NFD Logfill, 18th -VHF NFD Preparation, 25th -Conload, July 2, 3 & 4 VHF NFD. Steve Price G8VHL on (0405) 769130.

### Kent

Bredhurst T&RS. Thursdays, 8.15pm. Parkwood Community Association, Parkwood Green, Rainham, Kent. Martin Pearson G7JBO on (0634) 365980.

Bromley & DARS. 3rd Tuesdays, 7.30pm. The Victory Social Club, Kechill Gardens, Hayes, Kent. June 15 - Remote Imaging. Alan Messenger G7GBH on 081-777 0420

Sevenoaks & DARS. June 21 - Kit Cars by Alistair Dunlop G7IET. The Secretary, c/o Sevenoaks District Council, Council Offices, Argyle Road, Sevenoaks, Kent TN13 1HG.

### Lancashire

Hesketh ARC. Every other Tuesday. Birkdale, Southport. June 22 -Microwaves, July 7 - Battle Of The Atlantic. Bernie G7DEM on (0704) 63344.

### Leicestershire

Charnwood ARCC. 1st & 3rd Sundays. The Albion, Loughborough. June 20 - VHF Contest, July 4 - AM Day Planning. Phil on (0509) 232927.

### Lincolnshire

Spalding & DARS. Fridays, 8pm. The Riverside Centre, The Old Fire Station, Oouble Street, Spalding, Lincolnshire. June 11 - Wire Aerials & Matching Units by G400. David Johnson on (0778) 425367 (6-7pm).

### Merseyside

Liverpool & DARS. Tuesdays, 8pm. Churchill Club, Church Road, Wavertree, Liverpool. June 15 -Construction Techniques GOIFK, 22nd - HMS Plymouth G3SGQ, 29th -Surplus Sale. Ian Mant G4WWX on 051-722 1178.

Wirral & DARC. Irby Cricket Club, Mill Hill Road, Irby, Wirral, 8pm. June 16 - O&W The Harp Ness, 23rd -Mobile Treasure Hunt, 30th - Eileen Medley OF Hunt, July 7 - D&W. The Ridger, Newton. Paul Robinson GOJZP on 051-648 5892.

### Norfolk

Dereham ARC. 2nd Thursdays, 8pm. St. Johns Ambulance Hall, Yaxham Road, Dereham. June 10 - Fast Scan TV demonstration, July 8 - Night on the Air at Joe's G7MPQ. Mark Taylor G0LGJ on (0362) 691099.

Norfolk ARC. Wednesdays, 7.30pm. The Norfolk Dumpling, The Livestock Market, Harford, Norwich. Dale Simkin on (0603) 37393.

### **Nottinghamshire**

Mansfield ARS. 2nd Mondays, 7.30pm. Polish Catholic Club, off Windmill Lane, Woodhouse Road, Mansfield. June 14 - Packet Update & Demonstration by Dennis GOKIU. Mary GONZA on (0623) 755288.

Nottingham ARC. Thursdays, 7.30pm. Sherwood Community Centre, Mansfield Road, Nottingham. June 10 - BBQ, 17th - Foxhunt No 3/Activity, 24th - Construction/Activity, July 1 - Narrow Band TV by Doug Pitt, 8th - Forum. Ian Miller G4JAE on (0602) 232604.

South Notts ARC. Highbank
Community Centre, Farnborough
Road, Clifton Estate, Nottingham, or
Fairham Community College,
Farnborough Road, Clifton Estate.
June 11 - Talk-in on S22/Design &
Construction Of High Current Power
Supplies by The Wizard, 13th - Club
Stand at Elvaston Castle Rally, 18th Construction at Fairham College,
20th - Second Fox Hunt, 25th - On Air
HF & VHF. Julie Brown GOSOC, PO
Box 4, Nottingham NG11 9DE.

### **Scotland**

Wigtownshire ARC. Thursdays, RAE & Morse, Chats, etc. Community Education Office, Stranraer Academy, 7.30pm to 10pm. Ellis Gaston GM0HPK on (0776) 7215 evenings or (0294) 217979 day.

### **Shropshire**

Salop ARS. Thursdays, 8pm. Old Buck's Head, Frankwell, Shrewsbury. June 10 - RAYNET Recruitment Evening, 17th - Crime Prevention by Sgt Bob Lloyd. Glenda G1YJB on (0939) 232090. South Yorkshire

Chapel Green ARS. Thursdays 6.30pm. The Chapel Green Project, 230 Lane End, Chapeltown, Sheffield. Roy Saunders 2E1BJD on (0742) 846720.

Devonshire Arms ARC. Mondays. Devonshire Arms Public House, Herries Road, Sheffield. June 15 -Swimming at the Ponds Forge Complex at 7.15pm, 22nd - Ten Pin Bowling at the Super Bowl, Halifax Road, Sheffield at 7.15pm. David GOJJR on (0742) 446282.

Mexborough & DARS. Fridays 7.00pm. Harrop Hall, Dolcliffe Road, Mexborough. Tom Sheppard GOSK on (0709) 586329.

### Suffolk

Felixstowe & DARS. June 19 -Walton Hobby Faire, Demonstration Station, 21st - Amateur Satellites by Pat Gowen G3IOR, July 5 - Data Made Simple by Fiona Pattinson G7ANH. Paul Whiting G4YQC on (0394) 273507.

Leiston ARC. 1st Tuesdays, 8pm. Sizewell Visitors Centre, Sizewell Power Station. June 26 - Annual Foxhunt & BBQ, July 6 - Radio Data Service by Alan Gard G4LWA. Bob Simmons G0HSI on (0986) 874800.

Sudbury & DARC. 1st Tuesdays, 8pm. Five Bells Inn, Great Cornard, Sudbury, Suffolk. July 6 - Natter & Noggin Night with Raffle. Colin Muddimer GOPAO on (0787) 77004.

### Surrey

Coulsdon ATS. 2nd Mondays, 7.45pm. St. Swithun's Church Hall, Grovelands Road, Purley, Surrey. June 14 - Secret Listeners by Brian Cannon G8DIU. Andy Briers GOKZT on (0737) 557198.

Surrey RCC. Terra Nova, The Waldrons, Waddon, Croyden, Surrey. June 21 - Natter Night, July 5 - Amateur Remote Imaging by John Tellick. Berni G8TB on 081-660 7517.

Sutton & Cheam RS. 3rd Thursdays, 7.30pm. Sutton United Football Club, The Borough Sports Ground, Gander Green Lane, Sutton, Surrey. Natter Nights - 1st Thursdays. June 17 - Computers In Amateur Radio by Jim Todd G3XLM & Peter Borrett G3XTC, July 3 & 4th - VHF NFO, Leek, Staffordshire. John Puttock G0BWV, 53 Alexandra Avenue, Sutton SM1

The Kingston & DARS. 3rd Wednesdays, 8pm. Alfriston, 3 Berrylands Road, Surrey KT5 8RB. June 17 - Radio With Computers by Jim Todd G4XLM, Peter Borrett G3XTC & Roger Brown G3LQP. Ray Fuller on 081-398 1128.

Wimbledon & DARS. 2nd & last Fridays. St. Andrews Church Hall, Herbert Road, Wimbledon SW19. June 11 - Dip Oscillators And Their Use by George Cripps G3DWW, 25th - Intruder Watch by John Cleeve G3JVC. Chris Frost G0KEB on 081-397 0427.

### Warwickshire

Mid-Warwickshire ARS. 2nd & 4th Tuesdays. June 22 - Foxhunt. Don Darkes G8HRI on (0926) 424465.

Stratford-Upon-Avon & DRS. 2nd & 4th Mondays, 7.30pm. Home Guard Club, Main Road, Tiddington, Stratford-Upon-Avon, Warwickshire. June 14 - Mobile Operation by Oerek Bedford G4ABS, 28th - Technical Topics Evening. Alan Beasley G0CXJ on (0608) 82495.

### **West Midlands**

Midland ARS. Unit 22, 60 Regent Place, off Caroline Street, Birmingham B1 3NJ. Wednesdays -RAE classes. Thursdays - natter nights. 2nd & 4th Mondays - PC Night. Last Fridays - Atari Night. John Crane GOLAI on 021-628 7632 evenings.

### **West Sussex**

Crawley ARC. Wednesdays, 8pm & Sundays 10.30am. Hut 18, Tilgate Forest Recreational Centre, Tilgate, Crawley, Sussex. June 23 - DXCC by G3LQP. P. Cheyney G0PVK, 11 Southgate Drive, Southgate, Crawley, Sussex RH106EE.

### **West Yorkshire**

Denby Dale & DARS. Pie Hall, Denby Dale, nr. Huddersfield, 8pm. June 16 - Pre-rally Meeting, July 7 - Homebrew Test Equipment by John Townend G3BBO. Ivan Lee, Clayton Lodge, Sunnyside, Edgerton, Huddersfield HD3 3AD.

Halifax & DARS. 1st & 3rd Tuesdays, 7.30pm. June 15 - Modifying PMR Equipment by Philip Morley G4FSQ. David Moss G0DLM on (0422) 202306.

Keighley ARS. The Ingrow Cricket Club, Ingrow, Keighley, 8pm. June 10 - Radio Controlled Models by R. Horrell, 17th - Natter Night, 24th -Foxhunt, July 1 - Natter Night, 8th -Questions & Answers. Kathy Conion GORLO on (0274) 496222.

White Rose ARS. Wednesdays, 8pm. & Sundays 12pm Moortown RUFC, Far Moss, Alwoodley, Leeds LS17 7NT. Murray G3AAS on (0532) 665287.

### Wiltshire

Devizes & DARC. Weekly 8pm, Hare & Hounds Inn, Hare & Hounds Streetm Devizes. June 18 - Alternative Technology & Amateur Radio, July 3 - BBQ. Noel Woolrych G4TIX.

Trowbridge & DARC. 1st & 3rd Wednesdays, 8pm. Southwick Village Hall, 8pm. June 16 - Natter Night, July 7 - Transciever Surgery with G3UUR & G8NEY. Ian GOGRI on (0225) 864698.

Donna says "send in some funny club photos or anecdotes to liven up this page...really good ones will end up in print and make your club famous!"

### EVER

### **SCANNING RECEIVERS**



### NEW - MVT-7100,

Set to be THE handheld of 1993. This radio must be heard to be believed. It provides effortless reception of SSB and CW signals using TRUE carrier injection with 50Hz resolution. It can even fwith accessories) be hooked up for FAX and DATA reception.

- 100KHz-1650MHz
- 1000 memory channels
- All mode reception (incl. SSB & CW)

Each set is supplied with all accessories including: UK Charger, NiCad Batteries, Earphone, Telescopic Antenna, Original Yupite PRICE £449



### **YUPITERU MVT 7000** HANDHELD

- Receives 8 to 1300 MHz 100kHz-1300MHz (at reduced sensitivity)
- 200 Memory channels
- · Rotary or keypad freq. control
- · AM/FM/NFM

· large display with strength meter

Each set is supplied complete with: Full set of high power NiCads, AC charger £369 DC power lead and carry strap

### **HP2000 HANDHELD**

Still our most popular handheld scanner.

- 500KHz-1300MHz
- 1000 Memory channels
- AM/FM/WFM Modes
- Sensitive Receiver
- Supplied with all accessories & UK charger



### MS1000 Base/mobile

A mobile version of the HP2000 hand-held but with added features

- \* Tape recorder voice activated switching
- ★ Audio squelch ★ 500kHz-600MHz, 805-1300MHz
- \* Supplied with mains adaptor



### MVT-8000

Mobile version of the 7000 c/w mains adaptor. Especially sensitive @ UHF. Recommended £389.00

**AR3000A** 

Our most popular base scanner, Latest updated version. (100kHz-2036MH) 2899



SCS computer software New software for IBM/clones

monitoring and control of AR3000.....£59.95

**ACE PAC-3** software

£119

### AR1500 HANDHELD

Covers 500kHz-1300MHz re ceiving NFM/WFM/AM and SSB. Supplied with a large selection of accessories including:

- Charger
- Dry Cell Battery Case
- · long Wire Antenna
- For Piece
- · Soft Case

### YAESU RADIO

### Yaesu FRG100 HF receiver

A superb new radio covering 50kHz to 30MHz - our top selling general coverage receiver .... £559



Yaesu FT747GX - Still an unbelievable 

Yaesu FT-890 - Recent reviews answe all your questions. Based on a winning combination, available with or without auto A.T.U.

Yaesu FT-530 - A Twin Band Handheld and a host of features including Dual In-Band RX, CTCSS DTMF all fitted. Wideband coverage plus optional speaker mic with ICD displa Guaranteed to be the next No. 1 .....£449.95

Yaesu FT-1000 - You will never want another H.F. Transceiver! The FT-1000 does it all. This has to be the ultimate word in H.F.

Full brochure available	£3275
Yaesu FT990 All mode HF TCVR	£1995
Yoesu FT757GX HF TCVR	£995
Yaesu FT767GX HF + VHF/UHF	£1597
Yaesu FL7000 500 Watt HF amp	£1795
Yaesu FT736R VHF/UHF multimode	£1569
Yaesu FT650 6/10/12 mtr TRCVR	£1221
Yoesu FRG8800 receiver	£599

### DRAKE



Drake RSE - Number one in the LLS since 1943. Drake is known right across the globe for its technology and above all, reliability - remember the "B" line separates (mine are still going!). Wide frequency coverage, excellent dynomic range Superb filtering In fact it's simply the best shortwave clarity you'll find. Outperforming many other receivers costing much more. Whatever your interests - Drakes' R8E can handle it!!!

- Fully filtered with AMS as standard
- 99 programmable memories with Scan
- Computer control option

E1195 • I.F. Pass-band offset facility

R8E Matching Speaker .....£49.95

(35-54 & 108-174MHz).....£225.00 P.C Computer Drive Software ... £59.95

Full Technical W/Shop

£29.95

### **KENWOOD RADIO**

### **Kenwood TS50**



Just arrived. This new "micro" 100 watt HF mobile rig is in short supply because of its papularity. We have purchased large quantities - call for info or part exchange price on you £999 

corners of the world. This receiver keeps going and going. 150kHz-30MHz.

All mode with many options - what £949 more could you want

Kenwood TS450/6905 - Two superb H.F Transceivers capable of delivering the "punch" when necessary. 100W O/P, aptional Auto A.T.U. plus general coverage receive .... TS450 - £1249: 6905 - £1399

TH28/48/78E's - The family of 3 "designer type" handhelds that feel comfartable in the hand whether Two Meters, 70 Cms (ideal novice band) or 2/70 Twin Bander is what you're after - take a serious look at the "TH" range

Kenwood TS850S - Another sure winner from Kenwood! Designed with the serious operator in mind and built to last... why n consider upgrading or port-exchanging your old TS830 £1599



Kenwood TS140S HF transceiver£8	
Kenwood TS950SDX £34	99
Kenwood TS790E £17	99
Kenwood TS711E	99
Kenwood TR751E£6	99
Kenwood TM741E	58
Kenwood Tl922	99
Kenwood TM702E £4	99
Kenwood TM732E£5	99

### **MICROPHONES**

### Adonis 508G

- ★ FM/SSB audio selector ★ Electret insert
- \* Slide switch to allow selection of 2 radios



77.75	
Adonis 308 Low noise de	sk mic £84.95
Kenwood MC50 Desk mid	£49.95
Kenwood MC60A Desk m	nic£99.95
Kenwood MC80 Desk mid	£59.95
Kenwood MC85 desk mid	£119.95
Kenwood MC43S Hand r	mic £22.95
Kenwood MC44E h/mic.	£29.95
Kenwood MC45E h/mic.	£29.95
Kenwood MC44 DME h/	mic£45.95
Kenwood MC45 DME	£49.95

Sadelta XL30 Desk microphone. Made in Spain especially for Kenwood Icom and Yaesu radios - The electret insert gives outstanding clarity.....



### **SAGANT ANTENNAS**High quality Japanese manufactured – outstanding performance.

End fed zepp antennas Using vinyl coated annealed copper wire - supplied

with matching unit for coat	х тееа.
ZA3.5F (39 mtrs long)	£79.95
<b>ZA7</b> (20 mtrs long)	£79.95
ZA14 14 MHz	
10 0 mtrs long	CRO 05

### **Antenna parts**

EL40X (3.5/7MHz) 12.9 mtrs£89.95 EL40XC Pair of 40 mtr traps ... £19.95 **BL40X** Balun 1:1 2kW S0239.....



### **EXTENDAMAST** 10 METRE RETRACTABLE MAST

Suitable for: Dipoles, Long Wires, VHF/UHF Beams, G5RV and many other antennas. A new and inexpensive aluminium 10 metre retractable most that may be

used at home or for portable use. Easy to erect in minutes - your antennas can now be independent of trees, buildings and other make shift fixing points! The steel guying rings are corrosion protected to provide years of useful life. Because individual requirements vary guy wires are not included. A base fixing plate is available as an extra.

Introductory Price £69 Plus £8 Carriage

### THIS MONTH'S BEST BUY

### NRD-525 HF GENERAL COVERAGE RECEIVER

Considered to be one of the linest receivers ever made! We've managed to locate a limited quantity at a very special price. Now's your chance to own one of the thoroughbreds amongst receivers. ★ Fully solid state ★ Receives 90kHz to 34 MHz

- ★ 200 channels at memory
- \* RTTY, CW, SSB, AM, FM, FAX
- ★ Pass band tuning
- ★ Wide dynamic range ★ Built in Clock/Timer circuits
- modular design



★ Programmable memory scan

★ Microprocessor controlled, electronic tuning LIMITED QUANTITY AT £795

THE FASTEST MAIL ORDER COMPANY



**USE YOUR CREDIT CARDS** FOR SAME DAY DESPATCH

### YTHING FOR THE RADIO ENTHUSIAS1

**HUGE STOCKS - FAST DELIVERY - PERSONAL SERVICE** 

**NEVADA COMMUNICATIONS, 189 LONDON ROAD, PORTSMOUTH P02 9AE** TELEPHONE HOTLINE: (0705) 662145 FAX: (0705) 690626

### **ICOM RADIO**

### IC-737 -

A new full coverage



with Auto ATU, Electronic Keyer, good receiver an a host of extras.... £1350

Icom IC-728 - If you like Icom, you'll like the 728 HF Transceiver. As expected, built to a high standard. Full coverage, 100W o/p, many accessories .....£Under 1000

Icom IC-735 - This is more than just another transceiver - well designed & stylish in looks with an enviable performance. All the usual features and still

Icom IC-W21E - Twin band handie with full duplex "Whisper" mode. C/W £425 NiCad and charger .....

Icom R-100 - The mobile monitoring station. 500kHz to 1.8GHz. What more is out there? 100 mems, AM, FM &

Icom R-7100 - An affordable professional grade receiver. Hosting 25-2000MHz coverage & a whole 900 memories to play with! Full colour brochure available... £1259 incl. free discone

Icom R-72 - Lets not forget all the S.W.L's - Icom haven't with this general coverage H.F receiver 100kHz-30MHz. All mode (FM optional) with 99 mems for

favourite frequencies incl. free antenna

### **SCANNING ANTENNAS**

### WB1300 Discone -

(25-1300MHz) Stainless steel top of the range "N" type connector. Complete with short mounting pole and clamps, 8 elements with vertical whip. Suitable for transmit on 6m 2m, 70cm. 32cm, and 23cm bands. Length 1.7 £49.95

Nevada Scanmaster -(500kHz - 1.500MHz)

New high quality wideband receiving antenna uses fibre glass/stainless steel with 4 small radials. "N" type connector, leng



1300MHz). New low cost budget ground plane antenna.

Skyband - (25-1300MHz). Our most popular stainless steel economy £27.95

### **SONY ACTIVE ANTENNAS**

AN1 - An external active antenna with bullt-in pre-amp, covers 150kHz-30MHz. Fully portable with easy to mount fixing brackets .. £57.95

AN3 - Active antenna for Aircraft and VHF reception, suitable for Sony Air 7 plus many others £54.00 plus many others .....



### **EARTALKER**

Eartalker - A completely new concept in microphone technology. The Eartalker is a combination of earphone and microphone which is worn within

the ear. It provides outstanding transmitted audio quality and is suitable for all leading brands of handheld [Call for details on your particular model), Separate volume, PTT switch

### READER



ERA Microreader -

Data Communications decoder - decodes RTTY. CW, AMTOR (A) & SITOR (B). 16 character CV, Whick yield since the processing only connection to receiver extension speaker socket. Shortly to become available will be the large 4-line LCD display with built-in parallel printer driver port. Variable in-built morse tutor. (Call and reserve your optional display now). £169.00

### ALINCO & STANDARD

Alinco DJ-580 - Fast becoming he top selling Twin Band handheld here In the U.K. Complete with all "mod-cons" including AM Airband RX. Comes ready to go just plug-in and charge - the perfect way to operate 2M & 70 Cms

Alinco DJ-F1E - Dan't take my word for it but my customers garee that this is the perfect companion when considering a 2M handheld. Full coverage and again offered with

**Alinco DR-599E** – Replacing the 590E · This little unit has an impressive 50VV on each band, automatic remote repeater function (ideal raynet exercises) and a host of extra facilities including ext.RX. Full colour brochure available call us now! £599.95 incl. free duplexer

Standard C528 - This Twinband handheld is the model the others were based on! Still a popular chaice with many features including remote cloning and repeater talk thru! ......£365

Alinco DJ-F4E - A popular novice band radio on 70cms. Simple to aperate handheld with 40 memories and 5 Watts output....£269

### LOW LOSS CABLE

Superb Japanese low loss cable with aluminium foil and braid double earth screening, tough weather resistant yet flexible. Fantastic low loss – suitable for



high power and frequencies up to 3GHz 5D-FB (8 1mm - 0.055dB/mtrl. £0.65/mtr 8D-FB (11.1mm ~ 0.039dB/mtr).... £1.65/mtr 10D-FB (13.1mm - 0.031dB/mtr) .... £2.42/mtr

Losses auoted at 100MHz

CONTRACTORS NOT GROVE	
"N" Types	£3.56
BNC	£3.75
PL259	£1.50



### **KENPRO RADIO**

KT-44 - 70 cms handheld. Thumb wheel frequency control. Full 10MHzI Ideal novice or repeater user. c/w NiCad, beliclip £159.00

KT-22 - Popular 2M version of the KT-44 with simple NO FUSS operation. Ideal standby handheld or for use on Packet ..... £149.00

### **NEW HAND-HELDS**

ALAN CT-145 - Fully featured 2M handheld with options for DTMF & CTCSS Paging. 5 watts output is available when powered from external 12V DC supply. Now with extended receive - 130-169MHz. Excellent reliability £199.00 performance...



### SONY SHORTWAVE

As a Sony Shortwave centre, we stock a complete range of Sony Shortwave product. Here is a selection of our best sellers:

SW77 - One of the best new editions to the Sony range. The SW77 covers 150kHz-30MHz plus an additional 76-108MHz. With a rotary tuning dial, 125 scan memories, the reception of AM/FM/USB/LSB and CW modes is a breeze. Fitted tape record facility finishes this superb all round receiver. £349.95

**SW1E** - Pocket Shortwave plus VHF Commercial rodio. Each unit is supplied with headphones, case and shortwave quide. This model will not hurt your pocket £139.95 this month only

SW55 - A new portable that gives good reception of SSB and oll modes from 150kHz to 30MHz and 76-108MHz VHF...£269.99

### **SWR/POWER METERS** Diamond 5X100

11.6-60MHz13kW £124.95 Diamond 5X200 £89.95 Diamond SW400 (140-525MHz) 200W £99.95

(1.8-200MHz) 200W Zetagi Mod 700 Professional line using 2 separate sensors 2-3MHz 120-500MHz cross needle power/SWR



£79.95

**OUR NEW SPRING EDITION** CATALOGUE IS OUT NOW

ONLY £2 (Includes discount voucher)

### **NEW VECTRONICS** AMP

Vector 500. "Canadian Punch!" A full 1000 Watts PEP on SSB enables you to beat the pile-ups. Now available here in the U.K. Top band to



10 from only 60-80 Watts input. Call now for your brochurel.

- 4x811A Low Cost Tubes . 600W C W 1000W PEP
- Compact 24lb weight

### £865

### **TRADING POST**

We buy as well as sell new and used radio equipment, please feel free to call Paul or John on our Hotline for an instant quote on either P/X or Buy-Ins.

Yaesu FT-690 óm Porta-pack	£345
Yaesu FRG-9600 25-950MHz RX	
Yaesu FT290R 2m Parta-pačk	£325
Icom R72 Short wave RX, baxed	£695
Trio JR500/S Receiver old faithfull	299
Tokyo HC200 ATU (80-10m)	299
Trio R1000 Short wave digital RX	£325
Yaesu FT-902DM HF TX, v.g.c	£625
Adonis 308 Desk mic (boxed)	£65
kom R100 Mobile scanning RX	£425
Tokyo HT-120 20m mobile TX/RX	£245
CT1600 2m H/H c/w BS25+H/Set	£165
Kenwood TR-77 Twin band H/held.	£325
Alinco DJ-560 Twin band h/held	£345
Kenwood TS-530/S HF TX, v.g.c	£549
Tokyo HX-240 HF from 2m transverto	r£185
Adonis 508 Desk Mic (compressor)	£75
Yaesu FRT-7700 S/W RX ATU	£49
Trio R2000 S/W Receiver, v.g.c.	.£549
Icom IC-R71E S/W/ Receiver, v.g.c.	£675
Yaesu FL2000B HF 1Kw PEP Amp	
Yaesu FT102 HF Transceiver	.£625
Sommerkamp FT1012D HF RX/RX	£495
Yoesu Memoriser 2m Fm mobile	£185
Trio 130V c/w VFO 120 (all filtered)	
Alinco DR590 c/w REM	
Call us now - man if un homes's	licand

Call us now - even if we haven't listed your radio, for what we know to be unbeatable P/X deals.

### **0% FINANCE**

ON SELECTED ITEMS (Subject to Status)

USE YOUR OLD GEAR FOR DEPOSIT RING THE BOYS FOR

FURTHER DETAILS

0705 662145

### **VECTRONICS**

Vectronics - Canadian based - HIGH QUALITY PRODUCTS VC300 - 150 Watt (300W P.E.P.) ATU with dual pointer metering of FWD/REV/SWR.

Two coaxial inputs plus wire or balanced line (4:1 balan included).

VC3000LP - As above but with built-in Dummy Load and peak or average pwr mtr

HFT1500 - 1500 Waft ATU (3kW P.E.P.) coax, line wire, and balanced line inputs £149.00 £169.00 [4:1 balun included]. Peak and average power reading meter. High quality roller coaster and slow motion variable capacitor drives allow you to match just about anything! £399 CB9

PM-30 - Power/swr meter reads peak/average power up to 3kW 1.8-60MHz £19.95 NEVADA ATU COMPONENTS

HIGH POWER VARIABLES -150pf, 170pf or 250pf (7,8KV). £39.00 £9.93 KENWOOD LF30A - 1, SkW low pass filter provides more than 60 dB suppression above 35MHz.
GLOBAL HP-4A - UHF TV high pass/band break litter

FU400 - RF suppressor for use with either car alternators or generators (effective 2.2-400 MHz).

€7.95

# Review The Jim MX-145 14MHz Transceiver

The Jim MX-14S is a hand-held, low power s.s.b. and c.w. transceiver manufactured by Santec in Japan. Coverage of the MX-14S is two 50kHz sections of 14MHz with the frequency controlled by a variable crystal oscillator.

The MX-14S can be powered from seven NiCad or six ordinary AA size batteries fitted internally, or from an external 9.5V d.c. supply. If NiCad batteries are fitted they can be charged in situ with 13.8V via the external power socket.

As delivered the MX-14S is supplied with a d.c. lead, six dry cell batteries, and a dummy battery.

There's also a short carry strap, but it doesn't come with an antenna.

### Small Manual

The small operation manual consists of two double-sided sheets of printed A4, and it's written in real English by the importers! It includes all the information necessary to use the MX-14S and wiring diagrams for the external attachments.

First impression of the MX-14S is that it's solid and robust. The case is metal and in two parts, the rear section of

which has to be removed to fit the batteries. All the major controls are on the top panel and clearly marked. The fitted Morse key is a small button next to the S/output meter.

There are also sockets for an external speaker/microphone on the top panel. On the bottom panel are the connections for a key and the d.c. power lead, plus the mode switch and 10dB receiver attenuation switch.

### On The Air

11 2735MHz

Variable crystal

Having read the manual the time came to try the MX-14S on the air. Only one crystal is fitted as supplied, providing coverage from 14.20 to 14.25MHz, this doesn't include the international QRP s.s.b. frequency of 14.285MHz.

I used a bench power supply and found the r.f. output into a dummy load to be a little over 2W on c.w. It was a little under 2W on s.s.b. when I whistled hard into the microphone.

Listening on the band revealed the receiver to be sensitive but prone to overloading by very strong signals. Switching in the 10dB attenuator was helpful under those circumstances.

Editorial note: Waters & Stanton, commenting on the review say the overloading occurs on a large antenna, because the receiver front end is optimised for the optional whip antenna. A simple five minute modification to the attenuator (increasing it to 20dB) removes the problem. Details on the modification, and other operating tips are available direct from W&S.

The tuning rate of the variable crystal oscillator is slow enough to allow signals to be easily resolved. On receive the audio output from the internal loudspeaker was clear and of more than adequate volume.

The output reading on the meter is useful reassurance that r.f. is going out into the ether when nobody answers your QRP calls! Despite my pessimism, with the MX-14S connected to a trap dipole via an a.t.u., my first proper contact came within the hour with Alex UZ3AZW in Moscow who gave me a 5 and 5 report.

I got a crystal to cover the QRP s.s.b. frequency and the total coverage available was 14.2 to 14.3MHz. In practice the coverage is slightly more as the variable crystal swings the crystals a few extra kHz beyond their quoted coverage.

There are a considerable number of optional accessories for the MX-14S. These include all the crystals required to cover the band from 14.00 to 14.35MHz, a carry case, and antenna. Also available is a c.w. semi break-in and sidetone circuit, a 10W linear amplifier and a 12V to 9.5V d.c. to d.c. converter.

Although there's no sidetone, keying is not completely blind as the 'send' l.e.d. lights when the key is depressed. If an external key is fitted it must be unplugged on receive.

I used the MX-14S over a bank holiday weekend, only s.s.b. was used. Contacts were made with several European countries. I received S9 reports from Juan EA6YX and Ati HA8RJ.

### Manufacturer's Specifications

Frequency coverage Modes Supply voltage

In keeping with

our QRP theme,

G4SLU has tried

powered s.s.b.

rig that could

prove useful to

'hardy' outdoor

and c.w. portable

Clive Hardy

out a low

types!

Power consumption
Antenna impedance
Dimensions
Weight
Transmit power
Modulation
Carrier suppression
Unwanted sideband suppression.
Spurious radiation
Receiver type
Sensitivity
Intermediate frequency
Local oscillator

14MHz band
J3E, A1A
8.4 - 9.5V d.c.
7 x AA NiCads or 6 x AA dry cells or 9.5V external
RX 70mA no signal TX 620mA max
50Ω
66 x 39 x 142 mm
590g inc. batteries
2W max
Balanced
40dB minimum
40dB minimum
40dB minimum
40dB maximum
Single superhet
S/n 15dB min @ 0.5μV

### Summing Up

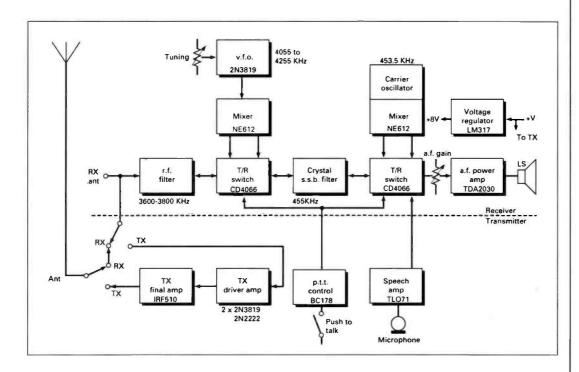
Summing up, however good the MX14S is (and it is good), the price has to be a significant consideration. At £289 at the time of writing for the basic rig, it seems to me to be a great deal of money. I think that there's absolutely nothing wrong with this rig that a substantial price reduction won't cure.

The MX-14S may be pocket size, but it is a real h.f. radio. Operating QRP is a challenge but contacts can be made, and you may be surprised how far a few Watts will go.

My thanks go to Waters & Stanton of 22 Main Road, Hockley, Essex SS5 4QS, tel. (0702) 206835/204965, FAX (0702) 205843, for the loan of the review transceiver which is available from them at £289 inc. VAT with free delivery.

### THE TINY TIM 3.5MHz SSB TRANSCEIVER

### PART I



The 'Tiny Tim' is a 3.5MHz single sideband 'phone Transceiver In Miniature (hence Tiny TIM!). My aim was to design a rig which is complete, simple yet effective, low cost, suitable for home construction and with an output of about 10 to 20W p.e.p.

The rig is a superhet using the filter method of s.s.b. reception/generation. In this way it avoids the main snag of extra QRM inherent in the simple direction conversion method which receives (and transmits) both sidebands.

The block diagram, **Fig. 1**, clearly shows how simple the transceiver is. You'll also see that the filter is used 'both' ways, another technique towards simplicity.

### **KEY TO SIMPLICITY**

The key to the mechanical simplicity in the 'Tiny Tim' is the use of varactor diodes for tuning. The tuning range is 3.6 to 3.8MHz, and is provided by potentiometers.

Using potentiometers, allows the use of p.c.b. copper clad material for the front panel. This can then be soldered directly to the main board itself.

The transceiver provides audio output for a speaker or headphones. In use, it only requires an uncritical d.c. power supply in the range of 12 to 25V at 2A.

Operating on 12V d.c. the transceiver will provide 10 to 12W p.e.p. It's possible to run it with higher voltages, and up to about 35W p.e.p. output can be achieved. The

Practical Wireless, July 1993

transmitter output uses a robust f.e.t. with a high Q tuned matching circuit.

The design is suitable for most types of microphone. The transceiver also has built-in r.f. speech limiting or processing.

Setting up is relatively simple. A frequency meter is desirable, and you'll also need a 2A d.c. meter and an output power indicator.

Although primarily designed for s.s.b. 'phone operation, the transceiver can be used on c.w. If there's enough interest, this could be the basis of a future modification.

The complete transceiver only uses six i.c.s, seven transistors and a voltage regulator. My prototype measured 160 x 100 x 80mm.

The Tiny Tim is aimed at constructors with previous experience. I suggest you photocopy the circuit from the magazine page, and you can then cross off the parts as you fit them.

### THE RECEIVER

I shall depart from the usual *PW* convention, by describing the receiver first. I'm doing it this way since the receiver can be built and used on its own, whereas the transmitter part of the project can't be used by itself.

The receiver, as can be seen in the circuit diagram, Fig. 2, is actually a simple superhet in which the incoming signals are converted to the intermediate frequency of 455kHz. They're then filtered, detected and the audio amplified for either the headphones or a loudspeaker.

The circuit appears more complicated than

### **QRP SPECIAL**

Tim Walford G3PCJ is a well known QRP enthusiast, and he's come up with a delightfully simple low powered s.s.b. transceiver for 3.5MHz using very straightforward techniques.

Fig. 1: Block diagram of the 'Tiny Tim' QRP s.s.b. transceiver for 3.5MHz.

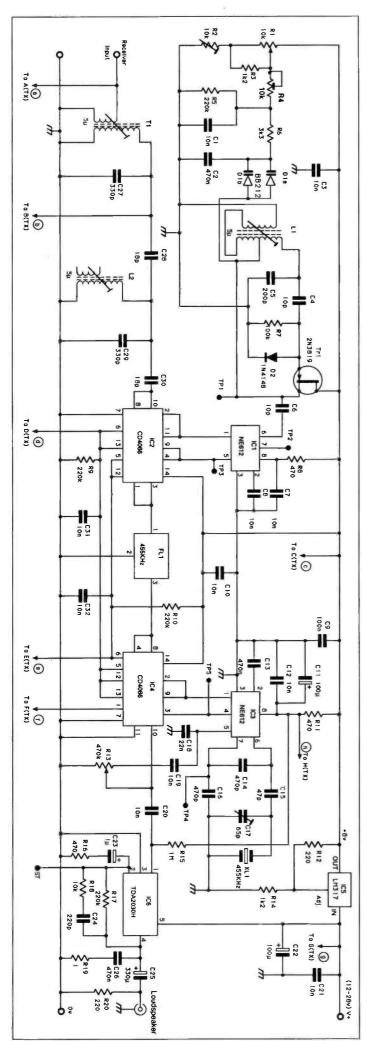


Fig. 2: Circuit diagram of the receiver section of the 3.5MHz s.s.b. transceiver.

you might expect. This is because electronic switches are included in the signal path to reverse the flow during transmission (more on this later).

Because of the two-way flow, I call the rig a 'bidirectional' superhet'. If you only want to build the receiver, this circuit works on its own, provided you connect your antenna to the receiver antenna terminal.

### **INCOMING SIGNALS**

Incoming signals are initially filtered in the double tuned r.f. filter T1 and C27 and L2/C29. These cover the 3.6 to 3.8MHz band without the need to retune.

Output from the second resonator is capacitively coupled to the NE612 first mixer i.c., IC1, at an impedance of  $1.5k\Omega$ . It's done through one section of the CD4066 quad electronic transmission gate, IC2

An LM317 voltage regulator, IC5, is used to provide a very stable +8V supply for the varactor diode and other circuits that can't withstand the intentionally wide range of main transceiver supply voltage (12 to 25V).

In this particular application the first mixer, IC1, is driven by an external v.f.o., Tr1, working in a Hartley configuration over the range of 4.055 to 4.255MHz. Special ceramic capacitors with a negative temperature coefficient compensate for temperature changes in the coil leading to a stable v.f.o.

The tuning varactor diodes, D1a and D1b, are connected across part of the coil. And to avoid slow motion drives (with all their horrible mechanical complexity) the tuning voltage is obtained from two potentiometers R1 and R4.

The potentiometers provide coarse and fine tuning control, rather like some older rigs had band-set and bandspread controls. Without this arrangement it would not be a TIM! However, in practice it's very easy to use.

### THE MIXER

The output of the mixer (again at  $1.5k\Omega$ ) is fed back through another transmission gate to the i.f. filter. The filter FL1, has excellent performance for its price, and removes unwanted signals and the other unwanted sideband.

The filter output is applied (through another transmission gate in the second 4066, IC4) to the second NE612 mixer which acts as a product detector. This NE612, IC3, uses its own oscillator section which is stabilised by the ceramic resonator XL1, which is pulled down from its nominal frequency of 455 to 435.5kHz.

Each NE612 mixer has about 15dB of gain, so this compensates for the lack of an i.f. amplifier. Audio output from the product detector is applied direct to the a.f. gain control. This is set at a higher impedance than normal to improve receiver muting on transmit.

The audio amplifier, IC6, is a TDA2030H and provides all the audio gain and low impedance output necessary for driving a loudspeaker. It's a cheap and very flexible device which is used in op-amp fashion.

In this particular application the audio amplifier i.c. remains active on transmit, so that c.w. enthusiasts can feed in a side-tone signal at ST on the IC6 negative input, while remaining unaffected by the receiver audio gain setting.

That's enough on the theory of the Tiny Tim for now. Next time, I'll describe the construction of the receiver and we'll proceed on to the p.c.b. aspect of the project.

### SHOPPING LIST (FOR THE RECEIVER)

Resistors			Capacitor		
Carbon Fi			Miniature	Disc	
1Ω	. 1	R19	10pF		C4, 6 (NPO type)
220Ω	2	R12, 20	18pF		C28, 30
470Ω	3	R8, 11, 16	47pF		C15
1.2kΩ	2	R3, 14	100pF	2	C5 (N150 types making C5,
3.3kΩ	1	R6	200pF)		
10kΩ	1	R18	220pF		C24
100kΩ	1	R7	330pF		C27, 29
220kΩ	4	R5, 9, 10, 17	470pF		C14, 16
1ΜΩ	1	R15	10nF		C1, 3, 7, 8, 10, 12, 21, 31, 32
Miniature	p.c.b.	mounted preset	Miniature	Polye	
10kΩ	1	R2	10nF		C19, 20
	ormal'	size potentiometer	22nF		C18
10kΩ	2	R1, R4 (Linear)	100nF		C9
470kΩ	1	R13 (Logarithmic)	470nF		C2, 13, 26
Capacitor	s		Miniature	Electr	olytic (16V working)
Miniature	Disc	Ceramic	1μF		C23
10pF		C4, 6 (NPO type)	100μF		C11, 22 (C22 must be 35V if
18pF		C28, 30			using a higher voltage p.s.u.)
47pF		C15	330µF		C25
100pF	2	C5 (N150 types	Rotary Tri	mmer	Type
		making C5, 200pF)	65pF		C17
220pF		C24			
330pF		C27, 29	Inductors		
470pF		C14, 16	5μH	3	L1, 2 and T1 (Toko
10nF		C1, 3, 7, 8, 10, 12, 21, 31, 32	KANK333	7 type	
Miniature	Polve		Semicond	uctors	
10nF	, .	C19, 20	1N4148		D2
22nF		C18	2N3819		Tr1
100nF		C9	BB212	1	D1 (a and b)
470nF		C2, 13, 26	CD4066	2	IC2, 4
			LM317	1	IC5
			NE612	2	IC1, 3

### Miscellaneous

The filter FL1 is a CFJ455K5 type, and the resonator XL1 is a CSB455E, suitable connecting wire and cables, plus suitable plugs and sockets. Other constructional items will be needed to finish off the project.


TDA2030H 1

IC6

An additional components list for the transmitter section of the transceiver, together with a combined miscellaneous list will appear in part two of the project.

### TINY TIM KIT

A complete kit including the p.c.b. and additional components for the Tiny Tim will be available from G3PCJ for £75 inc p&p. For further details contact Tim Walford G3PCJ, Upton Bridge Farm, Long Sutton, Langport, Somerset TA10 9NJ.



Tim Walford G3PCJ is a busy designer, and the 'Tiny Tim' prototype (Centre) is shown with his 'Yeovil' and other items at the 1993 Yeovil QRP Convention.

### NOVEL KITS for CONSTRUCTORS by G3PCJ

TINY TIM - Simple 80m SSB TCVR - complete £75 YEOVIL – 20 and 80m SSB and CW – High specification Manual £5 RX only £72 10W pep TCVR £130 FET Linears and 160m DSB TCVR from £35.

Why not join CONSTRUCTORS CLUB to spread cost as you can afford

WALFORD ELECTRONICS
Upton Bridge Farm, Long Sutton, Langport, Somerset TA10 9NJ
Tel: (0458) 241224



### SUREDATA

AMSTRAD REPAIRS AND SECOND USER SALES

Second User HOTLINE 0831 616519 (after hours)

J.L.Birkett

COMPUTING IN RADIO - The excellent booklet published with PW in May made mention of getting started in Packet Radio. I have at the moment some IBM and PC Clone systems starting from as little as £125 which are ideal for computing and Amateur Badio use. Call me and hear what I have in stock. REPAIRS AND UPGRADES - Phone for a diagnosis and estimate for repair or ask about upgrading your PCW drives to 3.5" 73s John G3TLU

UNIT 5, STANLEY HOUSE, STANLEY AVENUE, WEMBLEY, MIDDX HAO 4JB

### J. BIRKETT

### SUPPLIERS OF ELECTRONIC COMPONENTS

25 The Strait Lincoln, LN2 1JF AIR SPACED VARIABLE CAPACITORS with Double Bearing & Spindle each end 75pl @ £4.95, 100pl @ £4.95, 365+365+365pf @ £4.95. Partners J.H.Birkett

DUAL GATE MOS FET. BF981 @ 35p. 4 for £1.20, MEM616 Like 40673 @ 80p each.

SURPLUS DIE CAST BOXES Approx. sizes 92 x 38 x 26 @ £1.30, 120 x 93 x 27 @ £1.95, 120 x 94 x 52 @ £2.50.

SMALL SIGNAL HF PIN DIODES Untested 50 for 80p VHF Pin 5 for 75p, UHF type 5 for 80p.

NUT FIXING FEED THRU'S 5000.vv., 100p1, 500p1, 1000p1, 4700p1 all at 55p each.
FOIL TRIMMERS 10p1, 22p1, 40p1, @ 20p each, 60p1, 100p1 @ 25p.
EX. EQUIPMENT VALVES EF91 @ 5 for £1.50, 12AT7 @ 50p, 524G @ £1.30, 2£26 @ £1.00, 12£1 @ £1.50, 58255M @ £1.00, 58225M @ £1.00, 6233 @ £1.30, EF37 @ 50p, £F39 @ £1.00.

OSCILLOSCOPE GENERAL PURPOSE 5 to 10MHz 240 voit AC Callers only @ £25

EX-EQUIPMENT 3" ROUND METER 50uA @ £3. 240 VOLT AC FANS Ex-equipment @ £6.75 pair (P&P) £2.

240 VOLT AC INPUT BURGLAR ALARM UNIT with 12 volt 5 amp Transformer, 6.3 volt 1.5 amp Transformer, 6 volt Relay in nice metal case @ £6.50 [PSP £4].

MULLARD TRANSISTORS OC171 @ 95p. 4 for £3.40, AFZ12 @ £1, GMO378A @ 50p, AF239 @ £1.00

R.F. POWER TRANSISTORS PT9788 2 to 30MHz 20 watt SSB @ £12.95 pair. BLY197 @ £3. BFR64 @ £4

VARTA DEACS 1.2 volt stack of five (6 volt) 250DK @ 75p R.F. POWER TRANSISTORS PT31991 No details @ £2 95

ACCESS and BARCLAY CARDS accepted, P&P 60p under £5. Over Free, Unless otherwise stated, C.M. HOWES KITS. Available by post and for callers.

### Zuantek Electronics

### FAIRMATE HP2000

strap

**AOR 1500EX** 

- 500kHz 1300MHz
- # 1000 channels
- ★ NFM/VFM/AM
- \* Supplied with: Ni-cad batteries, UK charger, 2 antennas, carrycase, earphone DC cable, belt clip and

£279

### YUPITERU MVT7000 8kHz - 1300MHz

- # 200 channels ★ NFM/WFM/AM
- \* Signal strength meter \* Supplied with:

Ni-cad batteries, UK charger, antenna, DC power lead and carry strap

- ★ 500kHz 1300MHz
- ★ 1000 channels ★ NFM/WFM/AM/SSB
- Supplied with: Ni-cad batteries, UK charger, antenna, LW antenna, dry cell

battery case, soft case £319 earpiece



£319

### YUPITERU MVT7100

- ★ 530kHz ~ 1650MHz \* 1000 channels
- ★ NFM/WFM/AM/LSB/USB
- \* Supplied with Ni-cad batteries, UK charger, antenna, DC cigar lead, carrying strap, belt clip and

£379

### **OPTO ELECTRONICS 2300**



£149

Frequency counter/finder. An extremely sensitive hand-held frequency counter. It will display the frequency of a 2 watt transmitter at 100ft!

- +1MHz 2 4GHz \*Fast/slow gate times
- \*Hold switch **★**Supplied with:

Ni-cad batteries, UK charger

### **SCANNER AUTO-VOX**

Connects to and works with any receiver which has an 'ear' socket and squelch control. Simply plug the AUTO-VOX into the 'ear' socket of the receiver, then plug the output leads from the AUTO-VOX into the microphone and remote sockets of a tape recorder. The AUTO-VOX will then automatically switch the tape recorder on when a signal is received and off when there is no signal present - result a tape full of all the

Scanner AUTO-VOX



3 Houldey Road, Birmingham, B31 3HL

CREDIT CARD ORDERS

Tel: 021 411 1821 • Fax: 021 411 2355 FOR 12 MONT

### Reg Ward & Co Ltd.

1 Western Parade, West Street, Axminster, Devon, EX13 5NY. Telephone: Axminster (0297) 34918

(Largest Amateur Radio Shop in the South West) One Stop for Yaesu · Icom · Kenwood



Kenwood TS-50

The world's smallest HF transceiver

FT890

IC728 IC729

**PS55** 

AT150

Accessor

ICOM

NEW IC728/IC729

HF+6N

PSU Speake

KENWOOD TS450/690 TS450

Accessories

PS31 PS53

SP23

AT450

PS52

SP31

AT850 MC60A Auto ATLI

HF Base Station

PSU (SSB only)...... PSU (Full Duty Cycle)

IC3230F

ICOM Accessories

Cigar Lighter Cable

W2/SRE Carry Cases

(TH28 70cm)

Speaker Mic Headset Voxor PTT

DC lead

FOR

PHONE

**PRICES** 

RICES

4

FOR

PHONE

Int. Auto ATU

Ext. Speake in Auto ATU.

Desk Mic

PSU (Full Duty)

TS850



### HF TRANSCEIVERS YAESU

Compact TXCR

FT890









Yaesu FT212RH

Vagen FT2400RH

ICOM IC229E/H

ICOM IC3230H

TM732

EDC5

EDC6

MH12A2B

MH18A2B

C50/51/52

Icom ICW2

VHF/UHF MOBILES

2m/70cm, Full Cross Band



2m, 45 watt

New 2m. 50 watt

2m. 25 watt

ICOM IC2410E/H

TM241E

Coming Soon

Yaesu Accessories

DC adapt Noise filter

DC lead 26/76 415/815

(FT415/815) Carry Cases

Yaesu FT530 New 2m/70 Dualband Hands

Speaker Mic.

Mini speaker Mic.

Desk top charger

The 2/70 Dualbande

Icom IC25RE 2m + Wideband RX.

2/70cm

TM241E

2m/70cm FM, 45/35 Watt

2m, 50 Wat TM702 2/70cm, 25w

### HANDHELDS

Yaesu FT415 2m HH inc. battery pack charger CP13 FOR NE ō

HM65 HS60 OPC 288 LC71/72/73 Kenwood TH28 2m Handy Kenwood TH78, Dual band Handy AG2W SMC32

SMC33 HMC2

Kenwood Accessories DC lead Speaker min Speaker mic multijunction Headset Boom Mic

### Large Second Hand Stock Easy Parking Opposite



Instant credit available Mail/Telephone order by cheque or credit card Cheques cleared before goods despatched.



DELIVERYANSIIRANCE PRICES IN BRACKETS (E&OE)

# My QRP DXpedition to

Peter Barville G3XJS had an idea "Why not nip along to Monaco and put 3A on the QRP map?". However, at 5am when the alarm clock was ringing loudly in his ear, he thought the trip seemed less attractive. But, he went, and here's what happened.....

Parked alongside the harbour in Monaco. Peter Barville G3XJS, was grateful for the shade offered by the tree when he was operating as 3A/G3XJS/M from the Principality.

I was on holiday with my family in the south of France, just outside Frejus when the idea came. I would have an ideal opportunity to activate Monaco. It's one of the few European countries from which (as far as I know) there had never been any h.f. QRP c.w. activity.

At first, it all looked too easy. Monaco was, after all, only about 100km from our holiday site. And I would have the h.f. mobile equipment with me.

It seemed sensible to make a few enquiries to minimise possible problems. So, I wrote to Claude (3A2LF) for any tips he might have. I also spoke to the operators of 3A/G0FUN/M who had been to Monaco twice previously.

I soon realized that there would be many problems, and that they could make my proposed operation impossible. This view was supported by John (3A2LU), to whom I was lucky enough to talk at length on 144MHz f.m. whilst he was visiting Britain.

### **Small Principality**

Monaco is small (in English terms 8 square miles). It's a densely populated Principality, with no spare space whatsoever.

The Principality is dominated by high mountains to the north. These rise steeply from the shore line, enclosing the whole area.

No antennas may be put up at any location for portable operation. So, it's not possible (or indeed legal) to operate a portable amateur radio station from Monaco.

The only way to activate 3A is to operate mobile (unless you use a local station's site!). But there are some parking spaces beside the harbour, and from which mobile operation is permitted.

However, several million tourists visit the Principality each year, and parking spaces are very much in demand. As we would be going

during August, parking couldn't be guaranteed, unless we arrived at the crack of dawn!

### **Very Hot**

Monaco is very crowded in August, and very hot indeed. So much so, residents choose to spend August elsewhere. Both Claude and John would be away for that very reason.

Claude suggested I would be able to cool off in the harbour swimming pool. For this and security reasons, ideally I would need at least one other member of the family with me.

So, how could I ask the family to devote one day of our holiday to amateur radio, and get up very early? I was also hoping somebody might like to join me on the venture!

### Floating The Idea

So, I began floating the idea of 'a day trip to Monaco'. There was much discussion, particularly concerning the fact that it would involve getting up at 5am! And, to my surprise, agreement was reached that we would all go later that week.

I now had a few days to provide as much warning as I could for those operators I knew would be keen to work 3A 2-way QRP. Luckily, with some pre-arranged skeds, I was able to warn friends I was to be in Monaco on the following Friday.

I suggested the start time would be about 0500z (0700 local French time, 0600 in Britain) so we could park the car and make use of the coolest part of the day. The heat was likely to be a limiting factor to the amount of time I could operate.

Fortunately, the timing of my s.s.b. sked enabled Bren G4DYO to put some advance publicity in the *DX Newsheet*. The QRP gang also did their best to alert others. From now on it was down to me and the alarm clock!

### Into Monaco

The route into Monaco from the coastal motorway takes you via a 1.5km tunnel through the mountains. Nothing can prepare you for the experience of emerging into the wonderful spectacle and atmosphere which is Monaco.

Perhaps the fact that we arrived before 7am, and that the town was still largely asleep, contributed to the magic. It was too early for tourists, but there were men with high pressure hoses washing down the roads and pavements. We were to learn how spotlessly clean Monaco is maintained, and I was soon to learn how powerful the hoses were!

We asked one of the men the way to the harbour, and although he gave us suitable directions, he was obviously somewhat bemused at being approached by tourists at that time of day!

Sure enough, we discovered the parking spaces next to the harbour I had been told



# My QRP DXpedition to

During the G3XJS Monaco QRP
DXpedition, the cramped
operating conditions in the hot
and humid car weren't helped
by the inquisitive visitors and
high pressure hosepipes!



about. But to my dismay, there was a very large building just across the road.

Not only would the QRP r.f. have to contend with the mountain barrier, but also the large man-made barrier. And how much QRN would be generated from within the building?

Well, there was nothing for it but to screw on the 7MHz whip, set up the rig and try a call. A quick check of 7.030MHz to find a clear frequency, and then at 0507z, a brief "CQ QRP de 3A/G3XJS/M QRP".

### First Contact

To my utter delight, Bob G4JFN QRP came straight back. We exchanged RST 549, for what may well have been the first two-way QRP QSO between the UK and Monaco.

Many other QRPers were waiting on frequency. I was delighted to have a steady supply of callers from all around Europe, there were so many I missed breakfast!

My family soon went off to explore a still delightfully peaceful Monaco. Meanwhile, I was discovering how difficult it can be working a c.w. mini pile-up while sitting in a cramped car.

There were other problems too. An American gentleman stuck his head through the open window to ask (in mid pile-up) what sort of radio I was using, and to say that I looked like a "mobile radio station"!

A lorry carefully but noisily manoeuvred in front of me to the edge of the harbour wall to pick up a waiting skip. The heat and humidity was far too great to close the car windows against the noise and diesel fumes it was creating.

However, I had to hurriedly close the windows when one of the high pressure hose operators appeared from nowhere to clean the road. The water may have been refreshing in smaller quantities, and lower velocity, but it did nothing for my operating technique at that instant!

The parking spaces quickly filled, leaving barely enough room between cars to open the doors. An Italian family parked next to me, spent a considerable amount of time standing by my

open windows discussing, in a very loud and animated fashion, the contents of their picnic lunch.

### **Family Exploration**

My family returned from their exploration, and we enjoyed our picnic lunch. But by then, I had completed many QRP QSOs on 7, 10 and 14MHz. I had already remained active for longer than anticipated, thanks largely to some shade offered by the small tree next to me.

My family were enjoying their visit immensely, and were keen to offer me the chance to have a look round. While my wife and daughter stayed with the car, my son took me on a guided tour of some of the wonderful sights they had discovered.

Before leaving Monaco, the others chose to cool off in the harbour swimming pool. By now, the heat was affecting the rig, and (strange as it may seem) I couldn't wind the power down to QRP levels, but had to use slightly higher power.

By then though, I think I had satisfied most of the stations looking for two-way QRP QSOs. I felt the trip had been more successful than I could have hoped for.

### **Voted The Best**

What really pleased me, was that the Monaco trip was voted as the best day of the holiday by the whole family. It's a fabulous place to visit, and the local people are very welcoming.

My efforts in acquainting myself with local licensing conditions, and informing one or two of the locals, paid dividends. Without the help from Claude and John, my mini DXpedition would not have been successful, and my thanks go to them. For anybody contemplating a similar venture, the moral of this story is obvious.

The rig recovered once it was allowed to cool down. However, I suffered a little the following day due to dehydration. Perhaps the man with the hose was only trying to be helpful, and I should have made better use of the water coming my way!

 $\mathbf{PW}$ 



TWO-WAY RADIO ● AMATEUR RADIO ● AUDIO VISUAL ● SALES & SERVICE 58 High Street, Newport Pagnell, Bucks MK16 8AQ. Tel: (0908) 610625 FAX: (0908) 216373

# Twelve Months To Pay At ZERO INTEREST



### The new TS-505 from Kenwood DEPOSIT £199.95 & 12 payments of £66.67

NEW Icom IC-737 Superb HF all band transceiver, general coverage receiver, built in Auto ATU. 12V

Deposit £475.00 & 12 payments of £85.00

Icom IC-728 HF all band transceiver, general coverage receiver. 12V Deposit £195.00 & 12 payments of £66.66

Kenwood TS-850S HF all band trans. General coverage receiver. 12v. Without Auto ATU, Deposit £510.00 & 12 payments of £95.00 With Auto ATU, Deposit £540.00 & 12 payments of £105.00

Kenwood TS-450S HF all band trans. General coverage receiver. 12v. Without Auto ATU, Deposit £449.00 & 12 payments of £75.00 With Auto ATU, Deposit £480.00 & 12 payments of £85.00 Yaesu FT-890 HF all mode trans. General coverage receiver. 12v. Without Auto ATU, Deposit £375.00 & 12 payments of £85.00 With Auto ATU, Deposit £495.00 & 12 payments of £90.00

NEW Alinco DJ-580SP Dual-band handheld, extended receive and **including CTCSS**. Supplied with nicad pack, aerial and charger.

Deposit £50.00 & 6 payments of £66.66

Kenwood TH-78E Dual-band handheld with extended receive. Supplied with charger, nicad pack and aerial.

Deposit £69.95 & 6 payments of £66.66

Icom IC-W21E Dual-band handheld supplied with charger, nicad pack and aerial. Deposit £50.00 & 6 payments of £66.66

Kenwood TM-732E Dual-band mobile transceiver with remote head facility.

Deposit £69.95 & 12 payments of £50.00

Kenwood TM-241E 2m 50w mobile transceiver.

Deposit £50.00 & 6 payments of £53.33

Yaesu FT-690R 2.5w 6m multimode transceiver.

Deposit £72.00 & 12 payments of £39.00

Yaesu FT-290 2.5w 2m multimode

Deposit £70.00 & 12 payments of £40.00

Yupiteru MVT-7100 handheld all mode all band scanner. Supplied with aerial, charger & nicads

Deposit £49.00 & 6 payments of £66.67

The items listed above are examples but we can offer interest free credit on most of our product lines, please ring for prices.

### SECONDHAND EQUIPMENT

Conv CW-EE portable chortwave received

£199.00 (7.00)
oack,
£205.00 (5.00)
£695.00 (12.00)
£139.00 (5.00)
£199.00 (10.00)
£139.00 (5.00)
£179.00 (10.00)
£49.00 (10.00)
£530.00 (10.00)
er. <b>£790.00</b> (12.00)
er.
£750.00 (12.00)
th
£765.00 (10.00)
£763.00 [10.00]
£515.00 (10.00)
£2300.00 (Free)
£190.00 (Free)
£895.00 (15.00)
£115.00 (10.00)
icad
£189.00 (5.00)
£299.00 (10.00)

### SPECIAL BARGAINS

SGC-230 Auto Antenna Tuners works with any type of HF transceiver, will tune long wire or whip antenna, weatherproof	£399.00	10.00)
Alinco DJ-X1D handheld scanner. This unit has a slight scratch on the display		
Icom IC-R1 handheld scanner, this unit has all its accessories, but its box has been stolen	£355.00	(5.00)

The latest from **SONY**, the **MZ-1** portable recordable mini CD. You can record up to 74 minutes on one disc!

NORMALLY £499.00, we have one available with a marked case at ONLY £399.00!!!


AUTHORISED AGENTS FOR KENWOOD, ICOM, YAESU & ALINCO. FULL SERVICE FACILITIES AVAILABLE



SPEND UP TO £1,200 INSTANTLY WITH A PHOTO ACOUSTICS LTD. CREDIT CHARGE CARD PART EXCHANGE WELCOME, ASK FOR KERRY G6IZF OR ANDY G4YOW RETAIL SHOWROOM OPEN MONDAY - FRIDAY 9.30 - 5.30, Saturday 9.30 - 4.30

Goods normally despatched within 24 hours. Please allow 7 banking days for cheque clearance. Prices correct at time of going to press - E&OE

VISA



### THE WORLD OF QRP

Unfortunately, the vast majority of amateur radio stations use excessive power unneccessarily.......!

Leighton Smart GW0LBI is a keen QRP operator and regularly contributes to the PW 'HF Bands' column. Leighton's advice compliments that of Frank G3YCC's in 'The Challenge Of QRP', and he's determined to try to encourage you

to have a go

The casual listener to the amateur bands today will undoubtedly be enthralled when they hear Australia, North and South America, Japan and so on. But, most of these stations will be running powers of anything between 100 and 1500W. So, as far as the amateur operator or s.w.l. is concerned, it's not really surprising that such stations can be heard thousands of miles from their source.

It is however, more than just possible to work stations around the world using much lower power levels. Unfortunately, the vast majority of amateur stations use excessive power unnecessarily.

The high power leads to high levels of QRM on the bands. Because of this, there's more difficulty in hearing or working that elusive DX.

Many newly licensed amateurs seem to think that you need towers, beams and huge amounts of r.f. to work DX. But how wrong that assumption is!

Frank Lee G3YYC in his article shows has shown you the figures for power and the received S-reports. So, why not use the minimum power that's needed to maintain reliable radio communication? That, it seems, is the thousand dollar question. This leads us to the subject of QRP!

### Official Limit

The 'official' international QRP limit has been set at 5W and less for c.w., and 10W for s.s.b. As Frank G3YCC says in 'The Challenge Of QRP' (and surprising as it may seem) it is possible to work great distances using powers within these limits.

Long distances are not only possible, but they can also be done regularly. Contacts over thousands of miles are made every day by stealthy QRP operators, including me!

When operating on the lower h.f. bands, I

usually run 10W p.e.p. on s.s.b. I find this quite adequate to work in and around the British Isles. So, to increase my output would serve no purpose, on c.w., I can use even lower power to maximum effect.

Among the stations worked from my station using QRP power levels are: W8ELL on 21MHz using 500mW and a dipole antenna, 5H1HK on 18MHz (s.s.b.) using 5W and a dipole, and TA2AU/P on 28MHz (s.s.b.) with 1W. So why don't YOU try turning down the power now and then?

There's no need to try 5W straight away. Start with 30W or so, and gradually reduce the transmitter output until you reach the QRP level.

You never know, you may be pleasantly surprised at what you can achieve using just a handful of watts! And remember, whichever mode you use, it's your operating skill and expertise that make you a good DXer, not your power output. Power is no substitute for skill.

### **Totally Bored**

I became interested in low power after working 100 countries on high power, and then becoming totally bored with the ease of working DX in this manner. There seemed to be no challenge in working DX or new countries by using power levels of around 100W.

However, on 5W and less, the feeling of achievement is immense. It has to be experienced to be believed.

My intention in writing this article was to introduce *PW* readers to QRP operation through my experiences, and to encourage you to try QRP for yourselves. So give low power communication a try, remember that even Europe is DX if you are QRP. I think that you may be surprised by the potential of low power operating.

PW

too!

THIS MONTH ONLY - FREE DELIVERY ON KENWOOD





### Sony 2001D

0.15-30MHz USB/LSB/CW/AM+FN broadcast Limited stock left. Full Sony range vailable. @ competitive prices

Sangean ATS 803A s.w. Port (incl. SSB)





FORG

FREE DEL

SPECIAL OFFER









R-7000. ....as new £599 ..2m/7cms/6m £1,249 FT736R FRG 8800 as new £499 as new £1,399 TS-850S



£3,195

### KENWOOD BETTER BY DESIGN TS-50S

"BIG TECHNOLOGY" 'SMALL RADIO'

0.1 → 30 MHz Rx COLOUR CATALOGUE

UNDER A £1,000 EPHONE



KENWOOD TM-732 2M/70cms Mobile + Wide Band Rx.

Airband etc. **HANDY TCVRS** 

TH-78 2m/70cms TH-48 70cms Tx/2m Rx TX Ideal for novice TH-28 2m TX /70cms Rx

**ALINCO BAR DJ-580E** 





CPHONE

### SCANNER CORNER





ORDER

YOURS

ROW

£16.95

FREE

POST

AGE







MS-1000A



**OPT-2300** 

niff out anything 1-2.3Hz £159.95

\$125

DON'T FORGET THE NEW SCAN DIRECTORY 24 hour salesline 0850 586313 \* Mail Order: Same Day Despatch \* Sales/service: (Phone/Fax) - 081-951 5782

Open:-Mon-Sat 10-6pm

132 High Street, Edgware, London HA8 7EL Close to Edgware underground station (Northern Line). Close to M1, M25, A406. ★ FREE PARKING ★ 

### WHEN IT'S DOWN TO **HIGH PERFORMANCE**

### THERE IS SIMPLY NO OTHER CHOICE!

FROM 80M MONOBAND BEAMS TO 13CM LOOPS – WE OFFER THE CHOICE

### cushcraft

A4S	20-15-10m 4el Beam
A3S	20-15-10m 3el Beam
A3WS	17-12 3el Beam
R7	40-10m 1/2 Vertica
R5	20-10m 1/2w Vertica
	80-10m 1/4w Vertica
A50-5	6m 5 Element Beam
17B2	2m 17el Boome
	2m 13el Boome
124WB	2m 4el Boome
ARX2B	2m Co-linea
ARX450	70cm Co-linea
AR270	2m/70cm Vertica
A430-11	70cm 11el Beam
	Lightning Arrester

### hy-gain

_	
TH7DX	20-15-10m 7el Bean
TH5DX	20-15-10m 5el Bean
EXP14	20-15-10m 4el Bean
	20-15-10m 3el Bean
TH2mk2	20-15-10m 2el Bean
	80-10m Vertica
	40-10m Vertica
	6m 6el Bean
64DX	6m 4el Bean

### ROTATORS

T2X	Tailtwister Rotato
	The "classic" Rotato
CD45	Medium duty Rotato

### MIRAGE/KLM

KT34XA	20-15-10m 6el Beam
KT34A	20-15-10m 4el Beam
6M7	6m 7el Beam
	6m 5el Beam
	2m 16el Beam
	2m 13el Beam
	2m 11XY Oscar
	2m 7XY Oscar
	70cm 30el Beam
	70cm 20XY Oscar
	70cm 9XY Oscar
	70cm 6el Beam
JV-6	6m 5dB Vertical
	VHE/UHE

### pre-amps also available

### M<sup>2</sup> ENTERPRISES

6M7	6m 7el Beam
6M5	6m 5el Beam
2M18XXX	2m 18el Beam
2M5WL	2m 17el Beam
2M12	2m 12el Beam
EB144	2m Eggbeater
432-13WL	70cm 39el Beam
432-9WL	70cm 28el Beam
	70cm Eggbeater
23QM35	23cm 35el Beam
2M2P	2m 2w Power Divider
2M4P	2m 4w Power Divider
	70cm 2w P. Divider
	70cm 4w P. Divider
23CM4P	23cm 4w P. Divider

### **GEM QUAD**

GQ-2-3 .....20-15-10m 2el Quad GQ-3-3 .....20-15-10m 3el Quad GQ-4-3 .....20-15-10m 4el Quad

17 & 12m Add-on kits also available.

15-12-10m "MINI QUAD" available soon

### MIRAGEAMPLIFIERS

5m 10-150w g/f rx
2m 2-30w g/f rx
2m 2-150w g/f rx
2m 10-80w g/f rx
2m 10-160w q/f rx
2m 25-160w q/f rx
70cm 2-20w
70cm 2-60w
70cm 10-100w
70cm 30-100w

### **HEIL SOUND**

HM-10	Boom/Desk microphone
BM-10	Lightweight headset
	Microphone insert

"THE ULTIMATE IN SSB SPEECH ARTICULATION"

Please ask for details of the full range of Heil Products

### **DOWN EAST** MICROWAVE

LOOP YAGI AND TRANSVERTER KITS for 13 and 23cm and much more.

Please ask for full details.


THE ABOVE ARE SOME OF OUR MORE POPULAR LINES PLEASE SEND SAE FOR FULL DETAILS

TEL: 0691 670440

TREFONEN, OSWESTRY, SHROPSHIRE SY10 9DJ

FAX: 0691 670282

### THE QUEENSBURY 7MHz TRANSCEIVER



Steve Ortmayer G4RAW, has come up with a delightfully simple little transceiver for the 7MHz bands, and it's great fun to use!

The PW prototype
'Queensbury'
transceiver as built by
Clive Hardy G4SLU,
using the Howes
Communications
'Speriboard' system.

"I have a four year old daughter and a demanding job so I like simple projects that I can get going easily". These remarks struck a chord with me as I sat in St Aidan's Church, at Rochdale, Lancashire during the October 1992 G-QRP Club's Mini Convention.

The Editor Rob Mannion G3XFD, was holding a *PW* feedback discussion. The remark about simple projects came from one of the eager participants.

I have three children, and my job as a Civil Engineer demands a lot of re-study. Brunel and Telford were lucky, as they didn't have to wrestle with the Unified European Code for reinforced concrete! So, I have had lots of therapeutic fun with the simple projects.

The 'Queensbury' 7MHz transceiver is a variable crystal oscillator rig. It takes some r.f. from the crystal oscillator of a simple transmitter, and mixes it with the signal to produce audio in the well tried direct conversion manner.

### **UNIVERSAL TRANSMITTER**

The transmitter, **Fig. 1**, is our old friend the 'Universal QRP Transmitter' from *Solid State Design for the Radio Amateur*. It's similar to the *PW* 'Challenger' transmitter, with the added switching transistor.

An r.f. feed is taken from the emitter of Tr1, and is mixed in an SBL1 double balanced mixer to produce audio. The audio is amplified by Tr4 and IC1, with the output fed to the headphone jack socket. Sidetone is provided by IC2.

I constructed the prototype on plain

perforated board. I prepared the board by drilling support holes in the four corners and bolting a solder tag to them. A 22s.w.g. tinned copper wire is then soldered around the perimeter to the tags and forms the earth busbar.

My method is to build a bit, and test it even with a simple project like this. I started with Tr1 up to T1, and checked for r.f. output with a diode probe and a meter. I didn't bother with the variable crystal oscillator capacitor C2 at this stage, adding it later.

Next, the transistor Tr3, and associated parts can be added and the output checked across a  $50\Omega$  dummy load. I managed 2W with a 12V supply, and 3W with a 13.8V supply. The switching transistor Tr2 can now be added and checked for 12V on its collector when the key lead is grounded.

The variable crystal oscillator capacitor can now be fitted. I got a 7kHz swing from 7.029 to 7.036MHz using the QRP calling frequency crystal of 7.030MHz.

The receiver can be built a bit at a time. Start with the audio i.c. by testing into some headphones. The usual test of a finger on the input should give a loud buzz in the 'phones. After adding the pre-amplifier transistor, Tr4, the buzz should be louder.

The mixer and input coil, T2, can now be added to complete the board. Adding the 12dB attenuator helped with noise and BC breakthrough.

The whole board can now be tested and hopefully all will be well. The changeover and switching wiring can now be added.

### ON THE AIR

My first try on the air had me in QSO with a DL from near Düsseldorf, who gave the little rig a 579 report. I have also had some QRP-QRP QSOs with G-QRP members, and have been pleased with its performance.

I soon learned to tweak C14 for weaker signals. But the variable capacitor, C2, required a little care to know where the rig was transmitting in relation to receive frequency. The best way is to ask a friend to answer your CQ. Then you will know where to place the variable crystal oscillator (VXO) in relation to an incoming signal.

These simple VXO rigs usually shift a small amount between receive and transmit. On the prototype it was down about 150Hz. Knowing this, by tuning the receiver on the high side of the received signal, with a very low c.w. note, I could be heard by the other station.

I hope you enjoy using the *PW* 'Queensbury' (named after the town near my home) as much as I did. Have fun - QRP (Queensbury) rules!

### BUILDING THE QUEENSBURY TRANSCEIVER

Keen constructor Clive Hardy
G4SLU built the PW prototype
'Queensbury' and tried out another
construction method, using the Howes
'Speriboard' system.

The prototype 'Queensbury' transceiver was built on plain perfboard. But when I was asked to build one, 'Speriboard', a new p.c.b. type product from Howes Communications immediately came to mind.

Speriboard is a single-sided p.c.b. system etched with lands, and it's very useful for the prototype builder. A review of Speriboard by Tex Swann G1TEX, appears in the December 1992 issue of *PW*. The boards measure 160 x 100mm.

### **CONSTRUCTION TECHNIQUE**

My construction technique follows the same philosophy as that of Steve Ortmayer G4RAW. Build a bit then try a bit!

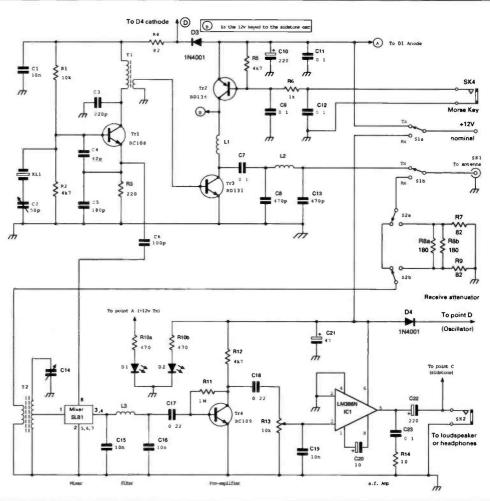
Mail order produced those components I couldn't find in the junk box. The layout of the circuit on the Speriboard was arrived at by using that high level design technique - trial and error.

The two 8 pin i.c.s are fitted back-to-back on one of the two i.c. areas of the board. I used a single 16 pin dual-in-line socket, as using a socket makes changing an i.c. a lot easier if faults occur.

The 50pF air spaced capacitor used in the crystal oscillator can be an expensive item to buy new. So I tried a miniature a.m. tuner capacitor, which has a 59pF section and costs just over £1 from the Maplin Electronics catalogue.

The crystal I used, swung from 7.029 to 7.032MHz. Different crystals cut for the same frequency may well swing more.

Practical Wireless, July 1993



Next to be fitted was the p.a. and switching transistors. I didn't get nearly as much power out with the BD131 as Steve. So I exchanged it for a BFY51 and got about 1W out.

Further down the junk box I found a 2SC495 transistor which produced 4W into a  $50\Omega$  dummy load at 13.8V, and so was left in place. A 2SC495 equivalent is the BD139. Both the BD139 and BD131

It's likely that numerous transistors are suitable for use in the p.a. Any transistor which produces a 1W or more is fine. The switching transistor used is a BD140, an equivalent to the BD136.

transistors are TO126 types.

### THE RECEIVER

When building the receiver, the pin spacing of the SBL1 makes it difficult to solder it

directly to the d.i.l. pads on the board. So, I made up a piggy-back board from a piece of scrap Veroboard and Veropins.

With an antenna connected and C2 adjusted, signals could be heard from all around Europe. My version suffered from a high pitched whistle from the loudspeaker. It was cured with the addition of a 0.1µF ceramic capacitor ( shown as C25) across the audio output between and earth. The trimmer, C14, is adjusted for best results on receive before boxing up.

Fitting the board into the box was very simple using double-sided adhesive foam pads. Wiring up the various sockets was also straight forward.

When the rig was fixed in the box and all the sockets fitted the output power went right down.

Fig. 1: The circuit diagram for the 'Queensbury' 7MHz c.w. transceiver.

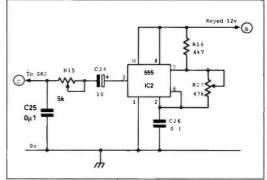


Fig. 2: The transceiver sidetone circuit.

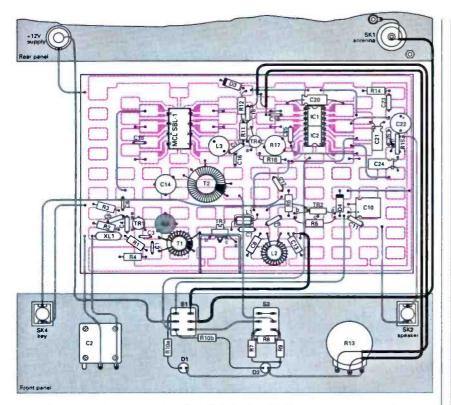


Fig. 3: Layout design using Howes Communications 'Speriboard' universal p.c.b. system.

I found that a 100pF trimmer capacitor (shown as Cx) across C2, in Fig.3 allowed the circuit to be brought into resonance, and so restore sufficient drive to Tr3. A further 22pF capacitor may have to be added as the 100pF trimmer was initially fully meshed at resonance.

Don't ask me what caused the problem! And although it might not happen to you, it's worth noting that in the original ARRL circuit a variable capacitor is used.

The whole project only took a couple of evenings to construct. There was much soldering and de-soldering whilst component positioning were decided. However, the Speriboard's lands stayed firmly attached to the board, despite the abuse to which it was subjected.


### ON THE AIR

I went on the air, and managed a quick local contact to check that the rig was performing correctly. Then I rushed it over to Rob Mannion G3XFD who was itching to have a play with it!

In one afternoon, with over 2W going into the antenna, G3XFD obtained a 589 from DJ2OD and QSOs into several other European countries. He also worked Gus G8PG, the well known QRP operator. Both Rob and I think Steve has designed a nice little rig, which works well and should give hours of fun.

The total cost for my version, buying everything new and via mail order, worked out at about £43 including post and packing. Careful selection of supplier, bargain hunting at rallies, and a good junk box will reduce costs significantly!

Fig. 4: The PW prototype built by G4SLU, awaiting application of panel transfers.



### SHOPPING LIST

٠.	_:.	4 -	rs	
		• • •		

Carbon	Film O	5W 5%
10Ω	1	R14
82Ω	3	R4, 7, 9
90Ω	1	R8 ( $2x 180\Omega$ in paralle

 $90\Omega$  1 R8 (2x 180Ω in parallel) 220Ω 1 R3 470Ω 2 R10a, 10b

Miniature Rotary (Panel mount)

### Capacitors

Miniature Disc Ceramic 10%

220pF 1 C3 470pF 2 C8, 13 10nF 4 C1, 15, 16, 19

0.1μF 7 C7, 9, 11, 12, 23, 25, 26 0.22μF 2 C17, 18

Miniature Polyester 5% 82pF 1 C4

100pF 1 C6 180pF 1 C5

Miniature Electrolytic 16V working (axial)

10μF 2 C20, 24 47μF 1 C21 220μF 2 C10, 22 Miniature Film Rotary 36pF C14

Miniature Panel mounted Rotary

50pF 1 C2 (see text by G4SLU)

Inductors (e.c.w. = enamelled copper wire)

L1 8t (0.2mm e.c.w.) on a small ferrite bead

L2 40t (0.5mm e.c.w.) wound on a T68-2 toroidal core.

L3 1mH pre-wound inductor with a ferrite core

T1 Primary 18t (0.5mm e.c.w.) wound on a T50-2 toroidal core Secondary 3t (0.5mm e.c.w.)

wound over the primary
Primary 3t 0.5mm e.c.w.) wound
over the secondary

Secondary 40t (0.5mm e.c.w.) centre tapped wound on a T68-2 toroidal core

### Semiconductors

BC108 J Tr1 BC109 1 Tr4 BD131 1 Tr3 BD136 1 Tr2 LM386 1 IC1 NE555 1 IC2

SLB1 1 Mixer (or any other similar diode mixer)

### Miscellaneous

Crystal 7.030MHz, and holder, knobs to suit the various controls, Speriboard SF04S, two l.e.d.s (colours to suit), interconnecting wire, a box for the project. Suitable socket for the various coaxial connection to suit (at this frequency and power, phono plugs/sockets are adequate).

# Basic QSOs In Spanish

This month Gareth Roberts GW4JXN, has enlisted the help of Ildefonso Sevilla EA7BWX to get you off in the right direction as he introduces Spanish in the 'Basic QSOs' series.

Part 1

Regular readers will probably now be familiar with the aim and general purpose of this short series of articles. They're written to give radio amateurs the simple linguistic tools for a basic QSO in commonly-used world languages.

Many radio amateurs will have already come into contact with Spanish during their holidays. However, our aim is not to tell you how to order coffee on the Costa del Sol! We're aiming to give you enough Spanish to catch the DX and enjoy a QSO with a the Spanish speaking operator.

Spanish is a very important world language. The language is of course spoken not only in Spain (EA) but has been taken from there into the New World. To help identify Spanish-speaking countries, we've prepared Table 1.

Many of the Spanish-speaking countries in the table, are 'catches' in terms of DX. But remember, that Spanish is not the official language of Brazil, whose language is Portuguese.

### System Of Location

A look at the excellent RSGB Amateur Radio Operating Manual, will show that many countries have a system of location within their callsign. And in fact, mainland Spain itself is divided into nine areas, EA1-9.

Let's look at EA9, as an example. This call area is Southern Spain.

Generally, the lower the number the nearer the area is to us in Great Britain. The prefix EA1 is used in the North West and Basque area of Spain

Contacts on 144MHz are possible from GW4JXN's QTH in North Wales under lift conditions. Locations in North and Central Spain are usually worked on 14MHz. Southern Spain can be worked on 21 and 28MHz - depending on propagation conditions.

### South American Systems

Most of the Southern and Central American countries have a basically similar system to that used in Spain, and have up to nine different call areas. Maps showing the different call areas can be found in the Amateur Radio Operating Manual. Most countries use numbers, although in Uruguay the first letter denotes the province.

Four of the countries - Guatemala,
Honduras, Nicaragua and Venezuela permit
third party traffic. But the licensed amateur in
the UK is reminded that our licensing
conditions permit only contact with other
licensed operators, not third parties. Your
contact in these countries would be
committing no breach of his licence conditions.
However, the UK based radio amateur speaking
to third parties might bring themselves into
conflict with the Radiocommunications
Agency.

Table 1					
CE	Chile	нк	Colombia	TI	Costa Rica
CM, CO	Cuba	HP	Panama	XE, XF	Mexico
CP	Boliva	HR	Honduras	YN	Nicaragua
CX	Uruguay	KP4	Puerto Rico	YS	El Salvador
HC	Ecuador	LÜ	Argentian	YV, 4M	Venezuela
HI	Dominican	OA	Perth	ZP	Paraguay
	Republic	TG	Guatemala		

To help you identify towns in Spain, a detailed atlas with its full index of place names is recommended.

### Spanish And English

As you'll probably now realise, Spanish is a truly international language. Because of this, the Spanish-speaking radio operator has advantages over other amateurs.

The Spanish-speaking operator, provided he has suitable equipment, is almost assured of getting good contacts. Some of them will be from rare locations, and there are about 50 000 radio amateurs in Spanish-speaking America.

Therefore, unlike amateurs from many other countries, the Spanish-speaking operator does not feel the same pressure to learn English. Because of this, it's possible to find stations in mainland Spain coming back to you, who speak no English at all or only have one or two words, especially on v.h.f.

There are many Spaniards of course, who speak good English. And of course there are many others who have enough English for a OSO

So, in fact there are many Spanish operators who will be in a similar position to the non-Spanish speaker, and they'll have practically no knowledge of the other person's language. This means that even a few words of Spanish from you will help, and perhaps that will encourage you to have a go!

### South And Central America

When working into South and Central America, a knowledge of Spanish can lead to some good DX. Although you might find you have to fight off stiff American competition for contacts!

Finally, don't forget that the Spanish of America differs from that of mainland Spain. The difference is similar to the way American English differs from British English.

With Spanish from South America, there are also differences in pronunciation. For example, the Castillian li (Li) becomes almost an English 'y'. And in the countries around the River Plate and part of Southern Spain, it becomes the 'si' as in the English word 'invasion'.

### Accurate Castillian

Although we have used the word Spanish until

now loosely, it would be more accurate to use the word Castillian instead. Castillian is the approved Spanish used for speaking to foreigners, and it's the standard Spanish forming the basis of the written language.

As in Britain, the geographical areas of Spain differ in dialects in their pronunciation. The letter c before e and i is pronounced as 'th' in thank in Castillian but as s in other dialects.

Spanish is more like French and Latin than German. This means that many of the technical words look very similar to English technical words, and are easy for us to remember - and to try out! Also, there's a great resemblance between the pronunciation of Spanish and the written form.

### **Notebook Prompter**

It's a good idea to start with your own notebook prompter. This can even be a prepared sheet with a very basic QSO, including a signal report, name, QTH and weather conditions.

Even five short phrases can be sufficient to help the Spanish-speaker in the QSO. If the QRM is bad, then you can try the bi-lingual speaking method suggested in the previous articles. This is the method where you speak Spanish, which is easier for your contact, and he uses English which is easier for you.

### **Pronunciation Of Spanish**

Pronunciation of Spanish is fairly straightforward. The five vowels - a e i o u (w) are sharp vowels with no tendency to being drawled as in English.

The diphthongs are pronounced like two vowels together. Spanish consonants that need attention are r which is rolled, 'ch' which is pronounced as 'tsh' in church, 'll' as 'li', 'y' or 'zi' according to dialect, 'c & e' as 'th' or 's' according to dialect.

There's also 'b' and 'v' which are pronounced with the lips touching, 'g & e' together with 'g & i' which are pronounced as 'ch' in the Scots 'loch' and 'j' as 'ch'.

As noted in the previous articles, individuals speaking Spanish will differ as to the number of anglicisms which they will readily use or accept in their language. They will also vary in their use of amateur radio terms and Q codes.

Enjoy speaking your basic Spanish. Good luck and good DX!

# Basic OSOs In Spanish - Part 1

	2	Ξ
	C	מ
:	4	=
	ζ	5
	2	
1	ī	ij

# Spanish

# Pronunciation

# Making a Call

CQ CQ general call. This is (own callsign) calling on 10, 15	8
20 metres and standing by.	0

O CO Llamada general. Aqui (own callsign) que llama en ), 15, 20 metros y queda atento.

Saycoo saycoo liamadha cheneral. Akee (own callsign) kay lliama en dee-ehz, keensay, vehinteh metros ee kuaydha

# Replying to a Call

American/Canadian/New Zealand/South African station. (EA7 ... ) This is (G4XYZ) replying/this is (G4XYZ) calling This is British/English/Welsh/Scottish/Irish/Australian/

The Spanish speaking station this is ...

Aqui la estacion britanica/inglesa/galesa/escocesa/irlandesa/ autraliana/americana/canadiense/neozelandesa/sudafricana. (EA7 .... ) Aqui (G4XYZ) retornando/aqui (G4XYZ) que le

La estacion de habla española aqui ...

# (EA7 ... ) Akee (G4XYZ) raytornando/akee (G4XYZ) kay lay

Akee la estathion britanika/inglaysa/galaysa/escothesa/ irlandaysa/australeeana/amerikana/canadeeaynsay/ La estathion day abla espaniola akee ... nayozaylandaysa/swdafreekana.

# After Someone has Replied to Your Call

Hay mas de una estacion que me llama. Adelante (XYZ). Por

morning/afternoon/evening old man. Thank you for returning I heard more than one station replying. Go ahead (XYX). Try again (XYZ). Please wait. This is (own callsign). Good

I think this is the first time we have worked each other. I think we have worked before.

The name is.

'il spell it for you phoentically.

The location is ... I'll spell it for you, in the county/state of in North/South/West/East England/Wales/Scotland/ Ireland/Canada/USA etc.

The location is in the centre of ... on the island of ...

In the small/big town/city of ... In the seaside town of ...

About ... kilometres from .

The longitude and the latitude is ... degrees - minutes North/South, degrees - minutes East/West.

The OTH locator is

callsign) Buenos dias/buenas tardes/buenas noches esfavor llame otra vez (XYZ). Por favor espere. Aqui (own timado Colega. Gracias por responder a mi llamada. Creo que hemos tenido contacto anteriormente. Creo que es el primer contacto que tenemos. El nombre del operador es .. Se lo voy a codificar.

Mi ubicación es ... se lo codifico, en el Condado de/Estado de ... en el Norte/Sur/Oeste/Este de Inglaterra/Pais de Gales/Escocia/Irlanda/Canada/USA etc. Se lo repito.

La longitud y la latiud es ... grados - minutos Norte/Sur, Mi ubicación es en el centro do ... de la Isla de ... En la pequeña/grande ciudad/Capital de . grados - minutos Este/Oeste. Cerca de ... kilometros de ... En la cuidadCostera de .. Mi localizador QTH es ..

booenas notshes estimadho colayga. Grathias por responder (XYZ). Por favor liamay otra veth (XYZ). Por favor ayspayray. Akee (own callsign). Booenos deeas/booenas tardays/ Hay mas day oona estathion kay mee liama. Adaylante Crayo kay es el primer contacto kay tenaymos. amee liamadha.

Crayo kay haymos tenidho contacto anteriormente. El nombray del operadhor es ... Say lo voy a kodifikar. Say lo raypieto.

Inglatayrra/Pays day Gales/Escothia/Irlanda/Canada/00ES Mee odbeecathion es ... say lo kodiefiko, en el kontadho En la pekwaynia/granday kweewdhadh/Capital day ... Mee oobicathion es en el thentro do ... de la Isla day day/estadho day ... en el Nortay/Soor/Oeste/Este day En la kweewdhadh costayra day ... AAh etc.

# Your signal is variable, very weak, weak, strong, very strong, You are five and nine in ...

here is no interference. There is a lot of local interference.

Your modulation is good/bad. Your signals are fading.

can understand you only with great difficulty. can understand you very easily.

Su señal es variable, muy floja, floja, fuerte, muy fuerte, ex-Su señal cinco-nueve en ...

No tiene interferencia. Hay mucha interferencia local. Sus señales se pierden.

Puedo comprenderle facilmente.

Su modulacion es buena/mal.

Solo puedo entenderle con gran dificultad.

No tee-enay interferenthia. Hay mootsha interferenthia lokal. Solo pooaydho entenderlay con gran difikwltadh. Pooaydho comprenderlay fathilmente. Soos modoolathion es booena/mala. Soos seniales se pee-erden. indicativo day liamahda.

Soo senial es variablay, mooee flocha, flocha, fooertay,

Soo senial thinko nway vay en

# Asking for Information and Commands

# Please state your name/your location/your callsign.

Please spell your name/location/callsign phonetically.

What is your country?

Please can you give me a report?

Please repeat.

Do you have a lot of interference? Please speak more slowly.

Have we worked each other before - on this band/on Are my signals fading?

another band.

do not understand/speak Spanish very well. "m sorry I do not understand you.

Please stand by.

Please go again. Do you copy?

Is this frequency free/occupied? How do you copy?

This frequency is in use old man, I'm sorry. have a sked.

Can we change frequency? How about 10kHz up/down, if

the frequency is free. How about \$19?

shall see you on the ... repeater. Can we go simplex?

Shall we try sidebnd? How about Morse? I"Il give a report on the next over.

Por favor digame su nombre/su ubicación/su indicativo de

Cual es su pais?

Por favor codifique su nombre/ubicación/indicativo de llamada.

Por favor digame mis señales Por favor repita.

Por favor hable mas despacio.

Tene mucha interferencia? Se pierden mis señales?

Hemos hecho contacto anteriormente - en esta banda/u otras bandas.

Lo siento, no le comprendo.

No comprendo/hablo Español muy bien.

Por favor adelante de nuevo. ¿Me copia?

Por favor esté atento.

Esta frecuencia está ocupada, lo siento. ¿Esta la frecuencia libre/ocupada? Como me copia?

Tengo cita.

¿Podemos cambiar de frecuencia? ¿Que le parcee 10kHz arriba/abajo, si está libre?

Que le parece S19.

Podemos hacerlo en simplex? Probamos en banda lateral? ¿Que le parece en Morse? ¿Le verè en el ... repetidor.

Le dare su reportaje al proximo cambio.

Por favor deegame soo nombre/soo oobikathion/soo indicativo day liamahda

Kwal es soo pies?

Por favor kodeefeekway soo nombre/oovikathion/indicativo day liamahda.

Por favor deegame mes seniales Por favor raypeata.

Por fayor ablay mas despathio.

Feanay mootsha interferenthia? Say piayrden mis seniales?

Aymos etsho contacto anteriormente - en esta banda/ oootras bandas.

Lo siento no lay comprendo.

No comprendo/ablo espaniol mooee be-en.

Por favor adaylantay day nwayvo. Por favor este atento.

Como me copia?

Me copia?

Esta frekwenthia esta okopahdo, lo see-ent. Esta la frekwenthia libre /okwpahdo?

Tengo theeta.

Pohdaymos kambiar day frekwenthia? Kay lay paraythe dee ehth kiloherts arreeva/abacho, see esta leebro? Kay lay parethay S dee ehthi nooehve? Pohdemos atherlo en simplex?

Lay veray en el ... raypetihdor. Probamos en banda lateral? Kay lay paraythe en Morse?

Lay daray soo reportache al proximo cambio.

# Basic QSOs In Spanish - Part 2 to follow

# THE CHALLENGE OF

QRP

Frank Lee G3YCC thinks that one of the saddest advertisements to be seen, is one saying all the station equipment is for sale as the licensee is going QRT. Frank believes this could be because they've missed the challenge and pleasure of QRP operating.



Author Frank G3YCC operating his QRP station. Coursesy of F. Lee G3YCC.

There are often good reasons when it may be necessary for someone to go QRT. They may be going abroad or perhaps getting married for example!

However, it's often a case that the initial interest in amateur radio has gone. Or they may say "I haven't been on the bands much recently. I don't seem to have the time nowadays for radio".

Unfortunately, what they really mean to say is that they just don't feel the inspiration to go on the air, communicate, experiment or do practical work connected with the hobby. They have nothing to inspire them.

Much effort will have been involved in obtaining the licence, passing the c.w. test, setting up the station, installing antennas and masts, etc., often at considerable expense. By then the magic, the challenge of amateur radio has probably waned. This is a great pity.

#### **BUY EVERYTHING**

Nowadays, you can go out and buy everything you need to set up an amateur station. Equipment, antennas, keyers, etc., with the only limitation being your credit limit.

Perhaps if we had to work at acquiring all we need, our attitudes would be different. That's why I believe in retaining the Morse test. It's a hurdle only hard work will surmount. If a thing is worth having, it's worth working for.

Obviously for some, to go out and buy the necessary equipment is the only way. There's nothing wrong in this, providing they really use it to the full.

Try adding up the cost of all your gear and dividing it by the number of QSOs in a year. Is the price per contact high?

Then again, one hears the more heartening news that 'old Fred has got back on the air after so many years being QRT'. More news comes that he's taken up with RTTY, or packet, satellites, home brewing and so on.

You hear that Fred never seems to be off the

air now, and he rushes home from work and dives straight into the shack. Can't wait to get on! The magic, the challenge has come back.

I'm not suggesting for one moment that the QRP challenge is for everyone. There are so many facets of amateur radio that you can enjoy whether it be data transmission, using home made gear, experimenting with antennas, or portable operation....the list is almost endless.

What I am saying, is that for myself and many others, the challenge that keep us going, is the fascination of operating at low power levels, or QRP. This fact is self evident, in the growth of the G-QRP Club.

#### THE G-QRP CLUB

Started by the Rev. George Dobbs G3RJV, Fig.1, (well known to *PW* readers as a regular contributor) over ten years ago, the G-QRP Club membership has risen to over 6000. Membership is still rising.

No-one, especially George, expected the interest to be so profound and popular! Apart from the G-QRP Club, which has members from all over the world, there are several other clubs and societies interested in low power operating.

There are QRP clubs in the USA, Russia, Australia and Eastern Europe, etc. So, just what is QRP?

The term QRP represents the use of low power operating, and is defined usually in terms of output power. The internationally agreed limits are 5W c.w. or 10W p.e.p.

However, there are those who would consider these limits as high power as they use milli or even microwatts! This very low power is sometimes referred to as QRPp. It's really surprising what can be achieved with these levels of r.f., but more of this later.

You may ask what can be worked with QRP? My reply to this question would be simple. You can work almost anything with QRP you can

Practical Wireless, July 1993



DATONG West Park Leeds LS16 6QE ELECTRONICS LIMITED Tel: 0532 744822

Clayton Wood Close Fax: 0532 742872

#### For products you can rely upon to give amazing results

For information on Active Antennas, RF Amplifiers, Converters, Audio Filters, the Morse Tutor and Speech **Processors** send or telephone for a free catalogue and selective data sheets as required.

All our products are designed and made in Britain. Orders can be despatched within 48 hours subject to availability.





— VISA AND ACCESS WELCOME —



wavecom W 4010



#### DEWSBURY ELECTRONICS

ELECTRONICS Professional-grade, high performance data communications decoder/analyser, yet easy to use and at an affordable

\* Decodes Morse code Decodes Morse code, standard baudot, bit-inversion, arq, fec, ASCII, packet radio and variable speed baudot and ASCII.

For professional users, 14 additional commercial data communications modes (on supplementary eproms)
are available.

Measures baud rates with high accuracy and makes synchronous and synchronous bit analysis.

\* LED-bar indication for tuning. NOW AVAILABLE - VERSION 5 \* Hard-and software additions and upgrade capabilities. \* Built-in f7-b (f6) decoder.

Universal microprocessor video card (24 lines x 80 characters or 18 lines x 40 characters). \* Extensive rfi-filtering on all lines

\* 5 int. language sets, including Cyrillic and Greek. \* RS-232c/v. 24 serial port, Centronics parallel port.

\* Optimal customer's support due to in home r+d and 1 year PRICES FROM & 1110.00 inc. VAT.

For details of this and other decoders please

#### DEWSBURY ELECTRONICS, 176 LOWER HIGH STREET. STOURBRIDGE.

**WEST MIDLANDS DY8 1TG** 



Tel: (0384) 390063 Fax: (0384) 371228



Instant finance available subject to status. Written details on request.

#### EWSBURY ELLECTRONIC

#### S.R.P. TRADING

#### SANGEAN ATS 803A

Direct key-in world receiver with quartz alarm clock timer





DIMENSIONS: 29.2cm×16.0cm  $(11.5in \times 6.3in \times 2.36in)$ 

OUTPUT: 1200mW (10%THD)

WEIGHT: 1.7kg (3.75lbs) without

Wide/narrow filter switch.

£119.95

+ £5 check, test and p&p. Also, suitable mains unit available, only £9.95

#### Specifications and features

\* 150-29.999 continuous tuning with no gaps. Phase locked loop-double conversion Superheterodyne \* Full shortwave/AM/SSB 150-29999kHz no gaps! + FM87.5-108 mono/stereo \* Five tuning functions: Direct press button frequency input auto scanning, manual scanning memory recall and manual tuning knob \* Built-in clock and alarm. Radio turns on automatically at preset time and frequency. \* Large digital frequency display. \* Fourteen memories — nine memory channels for your favourite station frequencies. Last setting of mode and channels' for your favourite station frequencies. Last setting of mode and waveband stored in five memories. \* Direct press-button access to all 12 shortwave broadcast bands. \* Two power sources – battery or AC mains adaptor. \* General coverage of all AM bands in LW/MW/SW (dedicated broadcast band coverage on all versions), plus of course the FM band for quality sound broadcasts in headphone stereo. \* SLEEP function turns the radio on or off after an adjustable time of 10-90 minutes. \* Separate BASS and TREBLE controls for maximum listening pleasure. \* External antenna jack for better reception. \* Adjustable RF GAIN control to prevent overloading when listening close to other strong stations or if there is interference. \* New improved wide/narrow filter (6/2.7/KH2) \* BFO control (Beat Frequency Oscillator) enables reception of SSB/USB/LSWB (single side band) and CW (Morse Code) transmissions. \* Illuminated display to facilitate night-time use. \* Designed for both portable and desk top use. \* Five dot LED signal strength indicator.

#### 100 Channel Scanner

£199.99

Netset PRO-46. Covers 66-88, 108-136.975 (AM), 137-174, 406-512 and 806-956 MHz. LCD display with backlight, search, priority, lockout, scandelay, memory backup circuit, Belt clip, Requires 4 "AA" batteries or Adaptor. 20-9305



#### 50 Channel Scanner

NEW

Netset PRO-44. Covers 66-88, 108-136.975 (AM), 137-174 and 380-512 MHz. LCD display with backlight, search, lockout, scan-delay and keyboard lock, Memory backup circuit for changing batteries. Belt clip. Requires 6 "AA" batteries or AC/DC Adaptor. 20-9304

#### 200 Channel Scanner

£219.99

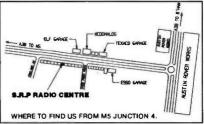
Realistic PRO-39. Covers 66-88, 108-136.975 (AM), 137-174, 380-512 and 806-960 MHz. Hyperscan search and scan, 10 channel monitor back, priority, lockout, scan-delay, LCD display with backlight. Memory backup circuit. Belt clip. Requires 6 "AA" batteries or AC/DC Adaptor.

Pro 2006 £299 **BACK IN STOCK** 

Pro 43 £249







SRP TRADING, Unit 20, Nash Works, Forge Lane, Belbroughton, Nr. Stourbridge, Worcs.


Tel: (0562) 730672 • Fax: (0562) 731002

Fig. 1: The G-QRP Club founder, Rev. George Dobbs G3RJV, presenting a QRP award to Randy AA2U at the Dayton HamVention in 1991.

Courtesy of G. Dobbs G3RJV.

Fig. 2: Chris Page G4BUE, is a keen QRP operator who has achieved tremendous results with ultra low power.

Courtesy of G. Dobbs G3RJV.





with QRO (high power). Tremendous distances can be crossed with a few Watts, and there are awards to be won for those 'thousands of miles per Watt'.

Obviously, there are times when QRP will fail. For example, it can fail when band conditions are difficult or QRM levels are particularly high.

You have to be prepared to work that bit harder. You must be patient, and most importantly be absolutely sure that the gear is working to the maximum efficiency.

An efficient antenna system must be used. Only minimum losses can be tolerated by the QRPer. Of course, this applies to all amateurs!

Many of us would benefit a lot by attending to the most important part of the station, i.e. the bit outside. You can avoid pumping more and more r.f. into an inefficient antenna system, and the received signal will also benefit from antenna system improvements.

And, there's nothing incompatible with a QRPer operating into a multi-element antenna array. After all, they're only trying to get their precious flea power r.f. to go where it's intended.

#### THE TECHNIQUE

The other important point when using QRP is technique. I have often worked DX stations by putting the call sign in just once, when the wolf-pack dies down.

Adding the suffix QRP to the callsign can attract attention. But, please note that signing G3YCC/QRP is not permitted, but G3YCC (space) QRP is permissible.

I remember a Korean station hearing my call with the QRP suffix added. I was among many other stations calling but he asked the rest of the world to stand by while we had a QSO, because he was interested in QRP. And this was in the middle of a contest!

Let's take a look at power and the effect of reducing it, with respect to received reports and illustrate what can be expected:

#### Power (Watts) Report (RST)

100W	<b>S9</b>
25W	<b>S8</b>
6W	<b>S7</b>
1.5W	<b>S6</b>

These figures bear out what was learned for the RAE. Namely, that for an increase of one S-point, we have to increase power by a factor of four. The reverse is of course, also true.

Many amateurs have achieved remarkable results with even less power than 2 or 3W. Even with

microwatts, it's possible to work thousands of miles.

I haven't gone down to really low power levels myself. It isn't always easy to measure such levels or even to reduce the transmitter low enough. But I have 'crossed the pond' a few times using an input power of 100mW and approximately 40mW out. This works out at over 90 000 miles per Watt.

One keen 'milliwatter', Chris Page G4BUE, Fig.2, has had tremendous results with ultralow power, worldwide. And DXCC has been achieved by many QRPers. For example, there's George GM30XX, who has worked over 100 countries with 1W using simple wire antennas and Randy AA2U who has worked well over 200 countries with low power.

#### **AWARDS FOR ACHIEVEMENT**

There are several awards for QRP achievements, especially organised by the G-QRP Club. The DXCC is one, as is the Worked All Continents award.

My own score stands at 120 countries worked. Once you start keeping a record of countries worked, you will find it of great interest and stimulation.

It's worthwhile noting the QRP calling frequencies. On c.w. these are 3.560, 7.030, 14.060, 21.060 and 28.060MHz. They are the most likely spots for you to hear QRP stations calling.

Although c.w. is the preferred mode for QRP, don't exclude the use of s.s.b. The 28MHz band is excellent when it's open and you can work great distances on low power.

Recently, I've contacted two VKs, JA and A92 in Bahrain using my TS-130V barefoot at 10W p.e.p. into my doublet antenna, which is used on all bands.

The 7MHz band is probably the most fruitful for inter-G QRP working, especially at the weekend. The QRP contests organised by the RSGB, G-QRP Club etc., are a good chance to QSO other low power stations, even if contests do not particularly suit you. Reports from s.w.l.s are of particular value to the QRPer, so there's plenty to interest listeners.

#### **POWER DOWN**

For a start on QRP, there's nothing wrong with just turning the power down on your QRO transceiver. This of course helps reduce the possibility of TVI and BCI. But in due course the appeal of home brewing may tempt you into making a dedicated QRP transmitter or transceiver.

There are many firms now advertising suitable kits, and constructional articles often appear in Practical Wireless and other magazines. Jandek, Howes, Malsor, Kanga and Lake Electronics are examples of firms specialising in QRP kits to suit all pockets.

Of course Sprat, the magazine of the G-QRP Club is full of such information. Anyone interested in building say a simple rig should have no trouble finding all the information needed. Home brewing a simple rig is one of the aspects that endears QRP to many amateurs.

#### COMMERCIAL RIGS

There are also commercial low power rigs obtainable. For example there are the TS-120V, TS-130V, FT-77S, Ten Tec Argonaut 515 sets. And Heathkit products such as the HW8 and HW9, are still available on the second hand market, and well tried and tested transceivers.

In conclusion, I would recommend QRP to all who fancy meeting a new challenge. Perhaps your local club could organise a competition for members to encourage QRP activity. One idea could be to see how many countries can be worked in say one month.

But please remember - ORP is addictive! PW

#### SPECIALIST ORP KIT SUPPLIERS

C. M. Howes Communications

**Evdon** Daventry **Northants NN11 6PT Northants** 

Kanga Products Seaview House Crete Road East **Folkestone** CT18 7EG

Tel: (0303) 891106

Tel: (0327) 60178

Jandek 6 Fellows Avenue Kingswinford West Midlands DY6 9ET Tel: (0384) 288900 Lake Electronics 7 Middleton Close Nuthall Nottingham NG16 1BX Tel: (0602) 382509

Malsor Kits Steve Hunt G3TXQ 21 Green Street Milton Malsor Northampton NN7 3AT Tel: (0604) 858090

#### Radio Diary

\*Practical Wireless & Short Wave Magazine in attendance.

June 13: The Royal Naval ARS have their Annual Mobile Rally on the Sports Field at HMS Collingwood, Fareham, Hants. Doors open at 10am to 5pm There will be dozens of trade stands, Bring & Buy tent, on-the-spot QSL printing, flea market, large arts & craft exhibition, radio controlled power boats, local radio clubs & repeater groups, vintage fire engine, two grand raffles, amusements for youngsters and refreshments, making this a great day out for all the family. Talk-in on 144 & 430MHz, free parking, no dogs except guide dogs. Cliff Harper G4UJR, 34 Neva Road, Bitterne Park, Southampton S02 4FJ. Tel: (0703) 557469.

June 20: Denby Dale & DARS Annual Mobile Rally will be held at Shelley High School. Doors open 11am (10.30am for disabled visitors). Ample parking, traders, Car Boot Sale, food. Talk-in on S22 & SU22. Philip G4FSQ on (0484) 644827.

June 27: The 36th Longleat Amateur Radio Rally (follow the brown signs for 'Longleat House' from Warminster, Wiltshire). Extensive trade show, RSGB bookstall, large number of local & national societies exhibiting. Display of The Journeaux Historic Wireless Collection, large craft fair, camping & caravanning facilities by the rally for the whole weekend. Licensed bar and catering on site. Shaun G8VPG, QTHR on (0225) 873098.

July 4: The King's Lynn Amateur Radio Club will be holding its fourth Radio Rally at The Cattle Market, Hardwick Narrows, King's Lynn (just off the A10/A47 Hardwick roundabout). Doors at 10am (9.45am for disabled visitors). Admission £1, children under 14 free. Bring & Buy, Car Boot, family Car Boot near by, free parking. Talk-in on S22. Derek Franklin GOMQI on (0553) 841189 or Ian Cooper GOMBS on (0553) 765614. July 4: Newport Amateur Radio Society will be holding their Junk & Boot Sale at Brynglas CEC, Brynglas Road, Newport, Gwent NP9 SQU. Doors open at 10.30am to 1pm (10am for disabled visitors). Admission 25p. Talk-in by GC1NRS on S22. Kevin GW7BSC on (0633) 262488, QTHR or via Packet at GB7IMB #41.GBR.EU (Bristol).

July 4. The York Radio Rally will be held in the Tattersall Building, York Racecourse, Knavesmire, York. Doors open at 11am. Admission £1. Amateur radio, electronics and computers, arts & crafts, Morse tests. Ample free parking, licensed bar & cafe. Talk-in on S22. Andy Suter GOGXI on (0904) 708164.

\*July 10: The Cornish Rally will be held at Penair School, Truro. Barrie Thomas GONNR on (0872) 862046.

July 11: Galway Experimenters Club will be holding its Annual Radio & Computer Rally at Newtownshire, Galway. Doors open at 12 noon, large trade show, Bring & Buy, free parking & refreshments available. Talk-in on S22. EI7DIB on 091-53592.

July 12: The Sussex Amateur Radio & Computer Fair will be held at Brighton Racecourse. Doors open at 10.30am to 4pm. Trade stands, Bring & Buy stall, picnic area, refreshments & car parking. Free Bus service to Brighton Sea Front. (0273) 501100

July 25: Colchester Radio & Computer Rally (including Car Boot Sale), will be held at St. Helena School, Sheepen Road, Colchester, Frank G3FIJ on (0206) 851189

July 25: Norfolk Amateur Radio Club & Hewett School Radio & Electronics Group will be holding their Rally at the Hewett School, Hall Road, Norwich. Doors open 10am. Admission £1 adults, OAPs/disabled/children 50p. Free parking. Trade stands, Bring & Buy, displays. Sheila GOKWP on (0603) 618810.

August 1: The 10th McMichael Rally & Car Boot Sale will be held at the Haymill Youth & Community Centre, Burnham Lane, Slough (nr. Burnham Railway Station). Doors open 10.30am, admission is £1.50. Car boot sale is £6 per pitch on the day. Free parking on site & talk-in on S22. Neil GOSVN on (0628)

ugust 8: Derby Mobile Rally will take place at the Littleover Community School, Pastures Hill, Littleover, Derby, Usual attractions, including the famous monster junk sale. It is hoped to provide improved facilities for disabled visitors in 1993. rtin Shardlow G3SZJ on (0332) 556875.

\*August 8: Flight Refuelling ARS Hamfest will take place at the Flight Refuelling Sports Ground, Merley, Wimborne, Dorset. Doors open 10am to 5pm. Usual mix of traders, Bring & Buy, craft exhibitors, Car Boot Sale & field events. Dvernight camping facilities available for Saturday 7th. Talk-in on S22. Richard Hogan G4VCQ on (0202) 691021.

August 29: Castle Hall Computer, Electronics & Radio Rally will rugust za. Castie Hall Exhibition Centre, Stalybridge, Cheshire. Doors open at 11am to 4pm (10.30 for disabled visitors). Over 200 stalls, Bring & Buy, refreshments available. Talk-in on S22. Enquiries to 061-681 0569.

August 30: Coleraine & District ARG Radio Rally & Bring & Buy. will be held in The Golf Links Hotel, Portrush. From 12 noon to 5.50pm. Traders welcome free of charge, food & refreshments available. Admission £1. Talk-in S22. Raymond GI4MFM on

August 30: Huntingdonshire Amateur Radio Society will be holding their Annual Bank Holiday Monday Rally at St Germain Street, Huntingdon (easy to find, drive around the ring road until you find us!). Doors open at 10am, admission £1, free car parking. Talk-in on S22. David Leach G7DIU on (0480) 431333.

If you're travelling long distances to rallies, it could be vorth 'phoning the contact number to check all is well, before setting off.

## THE BOURBON QRP 3.5MHz TRANSMITTER

#### PART 1



transmitter
uses surface
mount technology
to pack a lot into a
small space.

a  $50\Omega$  load. It can be a QRP transmitter, or as a driver for a small linear amplifier.

The project uses the NE602 mixer oscillator i.c. This famous chip is now available in a surface mount (SO8) package.

The NE602 is a double balanced Gilbert Cell mixer. It gives some 15dB of gain with a local oscillator and buffer on the same chip.

I've used the NE602 in several successful s.m.d. (surface mount device) receiver projects. So, I thought it was time to see what it would do in transmitter applications.

The 'Bourbon' is easy to set up, and runs on a supply of 6 to 15V. Carrier suppression is around 40dB.

#### THE CIRCUIT

The circuit is shown in Fig. 1. You can see that the NE602 has a good deal of support from other components, even though simplicity was the aim. Although the circuit is not the simplest, the extras offer a very worthwhile unit for the QRPer.

You'll also see that the NE602 has two mixer inputs, pin 1 and pin 2, and two differential outputs pins 4 and 5. To produce d.s.b., an audio in out and a carrier is needed.

The audio signal is provided by a frequency selective amplifier centred on Tr1. The gain of this stage may be optimised by R4 to match a particular microphone. The design is intended for a miniature electret type ECM10 or similar, for which bias is provided by R1

An audio signal of up to 2V peak to peak appears at pin 1 for an input of about 0.5V peak to peak. The carrier is generated in an external Colpitts oscillator Tr4.

Varicap tuning is shown and this results in adequate frequency stability. Pins 6 and 7 of the NE602 are the base and emitter of the on-chip Colpitts oscillator transistor.

Bill Mooney G3VZU describes his neat little design for a 3.5MHz c.w. or double sideband suppressed carrier transmitter, which uses surface mount techniques and components.

The oscillator is fed to the internal buffer amplifier accessible via pin 6, leaving pin 7 unconnected. The stability of the oscillator to 'pulling' is excellent.

A minimum r.f. voltage of 0.5V peak to peak is required at pin 6. The circuit shown achieves a comfortable 1V peak to peak.

You'll now have audio and carrier, and can pick off d.s.b. at pin 4 or 5. However, c.w. is also required.

A signal at pin 1 or 2 of the NE602 will produce sum and difference frequencies at pin 4 or 5. To get c.w. out, you have to apply a signal to pin 2 which will mix with he local oscillator. This signal needs to have amplitude of about 0.5V and zero frequency, in other words - a d.c. bias.

The zero frequency signal is derived from R11 and is switched in or out using Tr2. This transistor is normally switched off, and the collector appears open circuit.

If the cold end of R12 is connected to a positive stabilised supply (Vs) Tr2 is switched on. The c.w. mode is thus selected by transferring the slider voltage on R11 to pin 2, with minimal loss.

The result is a carrier of the same frequency as the v.f.o. appearing in pin 4 and 5. The amplitude of this signal is proportional to the d.c. bias from R11 within certain limits.

#### **MIXER PRODUCT**

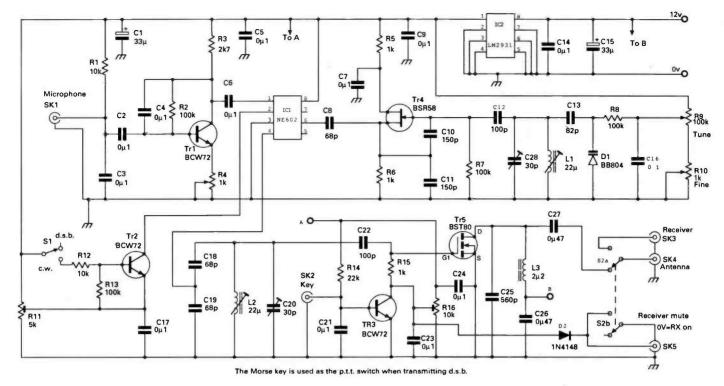
The required mixer product is selected by the parallel tuned circuit around L2. It's applied directly to the gate of the output transistor Tr5.

The transistor, Tr5 is an enhancement type power m.o.s.f.e.t. (v.f.e.t.) device in a SOT89 s.m.d. package. It operates in class AB in the Bourbon, allowing us to switch the output off by removing the bias.

The turn-on bias for Tr5 is derived from R16. It's usually about 2.6V d.c., depending on the required drain bias current selected.

The transistor Tr3, is normally held in the switched on state by R14, and the gate is clamped to OV in the key-up position. With the key down, the base of Tr3 is grounded turning the transistor off and removing the clamp from the gate.

Of course, the key-down condition should be arranged for the d.s.b. mode. The c.w. keying



characteristics are determined by the components around Tr3.

The output circuitry of Tr5 consists of a low Q parallel tuned circuit made up of L3, C25 and the stray capacity of the heatsink. The heavy damping of the  $50\Omega$  load reduces the Q to about 20, and the whole band is covered without the need to tune.

The output stage should always be connected to a lowish 50 or  $100\Omega$  non reactive load, or narrowing of the bandwidth will result. More importantly, there's no neutralisation and under certain circumstances some instability may result.

The d.c. supply for the output stage is taken direct from the unstabilised supply. This can vary widely (5.5V to 15V) because all bias and low level stages are supplied from the 5V regulator.

The i.c., IC2, provides a steady voltage of about 5V, removing the need for large decoupling capacitors. The capacitors on the inout and output of the LM2931 are essential to keep the regulator itself stable.

Next time, I'll be describing the construction and setting up stages of construction of the Bourbon along with the p.c.b. and associated overlay.

Circuit diagram of the 3.5MHz d.s.b. and c.w. transmitter.

HOW DIFFICULT? HOW MUCH? Intermediate (but good eyesight is needed) £40 (approximately including p.c.b.)

#### SHOPPING LIST

SHOPPING LIST	
Resistors       Surface mount 1206 type $1k\Omega$ 3     R5, 6, 15 $2.7k\Omega$ 1     R3 $10k\Omega$ 2     R1, 12 $22k\Omega$ 1     R14 $100k\Omega$ 4     R2, 7, 8, 13       Surface mount trimmer $1k\Omega$ 1     R4 $5k\Omega$ 1     R11 $10k\Omega$ 1     R16       Variable 'Standard' size $1k\Omega$ 1     R10 $100k\Omega$ 1     R9	Capacitors         Type 1206, COG Dielectric chip capacitor         68pF       3       C8, 18, 19         82pF       1       C13         100pF       2       C12, 22         150pF       2       C10, 11         560pF       1       C25         Type 1206, COG Dielectric chip capacitor         100nF       13       C2, 3, 4, 5, 6, 7, 9, 14, 16, 17, 21, 23, 24         470nF       2       C26, 27         Tantalum surface mount 16V working       33μF       2         33μF       2       C1, 15         Trimmer surface mount TZB04 type       6.5-30pF       2         6.5-30pF       2       C20, 28
Inductors Toko 5CD SMD variable type 22μH 2 L1, 2 Chip inductor 2.2μH 1 L3	Semiconductors           1N4148         1         D2 (Optional)           BB804         1         D1 (dual SOT23 package)           BCW72         3         Tr1, 2, 3 (SOT23 package)           BSR58T         1         Tr4 (SOT23 package)           BST80         1         Tr5 (SOT23 package)           LM2391         1         IC2 (SO8 Package)

#### MISCELLANEOUS

A small die-cast box or other enclosure, two s.p.s.t. switches (for mode change and on/off), one d.p.c.o. switch for the TX/RX changeover. A variety of small coaxial sockets, and thin coaxial cable, some interconnecting wire, and knobs to suit the tuning controls.

IC1 (SO8 Package)

NE602



#### **QUARTZ CRYSTALS**

**Q**uartSLab

MARKETING LTD

P.O. Box 19 Erith Kent DA8 1LH

Telephone: 0322 330830 Fax: 0322 334904 Telex: 8813271 GECOMS-G (Attention QUARTSLAB) An SAE with all enquiries please

Full list available on request, please send S.A.E.

#### ALL AT £4.00 EACH (except Yaesu crystals)

TX CRYSTALS (HC25) RX CRYSTALS (HC25)
12MHz 30pF
44MHz Series Res
14/15MHz 30pF
Scanner SR9 + Crystals
HC6 Crystals

RO-R7, S8-S23

BO-B7 S20-23

TX CRYSTALS (HC6) RX CRYSTALS (HC6) 4 METRE CRYSTALS FOR 70.26 IN HC6/U TX 8.78250 RX 29.7800

TX 8.78250 RX 29.7800

TOOM CRYSTALS

For Pye PF2 & PF70 series and FDK MULTI U11 SU20 RB0 RB1

RB2 RB3 RB4 RB5 RB6 RB7 RB8 RB9 RB10 RB11 RB13 RB14 RB15

RB50 for MULTI U11 ONLY SU16 SU18

CONVERTER CRYSTALS IN HC18/U

26.000, 105.666, 42.000, 116.000

FREQUENCY STANDARDS

HC301 1000/Hb2 10.00MHz

HC18/U 10.00MHz 10.70MHz 48.00MHz 100.00MHz

TONEBURST, I.F. & MPU CRYSTALS IN HC18 7,168MHz (for 1750 HZ Tone), 10,245 (for 10.7 I.F.) 4,000 5,0688 10.245MHz 15.00000

YAESU CRYSTALS FOR FT101's etc 25.00 each. List send SAE.
CRYSTALS SOCKETS HC25 £0.40 each MINIMUM OROER CHARGE FOR SOCKETS
£2.00 unless ordered with crystals.

Please allow up to 14 days delivery

#### **MADE TO ORDER CRYSTALS**

FUNDAMENTALS FREQUENCY RANGE OVERTONES PRICE £7.85 £7.35 FREDUENCY RANGE 3rd OVT 21.00 TO 60 MHz 3rd OVT 60.00 TO 75 MHz 5th OVT 60 to 110 MHz 4.0 TO 6.0 MHz 5th OVT 110.00 TO 126 MHz 59.00 22 TO 26 MHz €7.00 7th OVT 125.00 TO 175 MHz £12.50 DELIVERY: Approx. 2 weeks 9th OVT 170 00 TO 225 MHz

Unless otherwise requested fundamentals will be supplied for 30 pf. load capacities and overtones for series resonant operation,

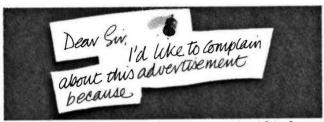
Where applicable please state the make and model number of the equipment the crystals are to be used in.

HOLOERS - Availability as follows:

HOLDERS – Availability as follows: HC65/U.8 HC33/U.1.5–225 MHz. HC18/U.8 HC25/U.2.0–225 MHz. HC46/U. HC49M, HC50M (7T) 12.0–225 MHz add £4.00 per crystal, HC18/T. HC25/T (11mm can) 10.0–225 MHz add £1.00 per crystal, HC18/T. HC25/T (11mm can) 10.0–25 MHz add £1.00 per crystal, HC17/U (filts FT243 socket) 1.5–225 MHz add £1.00 per crystal, Unless otherwise specified crystals above 2 MHz will be supplied in HC25/U (HC50/U

COMMERCIAL CRYSTALS: Available on fast delivery and at competitive prices EXPRESS SERVICE: Add 50% to the cost of made-to-order crystals for 5-day service TERMS: Cash with order post inc. to UK & Northern Ireland, Cheques & PO's to QSL LTD.

#### PRICES INCLUDE P&P and VAT



Most advertisements are legal, decent, honest and truthful. A few are not, and, like you, we want them stopped.

If you would like to know more about how to make complaints,

please send for our booklet: 'The Do's and Don'ts of Complaining'. It's free.

#### The Advertising Standards Authority. We're here to put it right.

ASA Ltd., Dept. Z, Brook House, Torrington Place, London WCIE 7HN This space is donated in the interests of high standards of advertising

#### Please mention



SOLE UK IMPORTERS

**DRESSLER ACTIVE** 

**ANTENNAS** 

50KHz-60MHz with

100MHz £169

£169 - 'N' connection

940mm high 64mm diameter complete

Now fully tuneable interface. Intercept

STUART (Bromley, Kent)

TERRY (Biggleswade, Beds)

OUR LOCAL AGENTS DAVE (Eastcote, Leics)

point + 21dBm typical.

with cable + PSU and interface £169.

ARA1500 50MHz-1500MHz

SHORTWAVE ACTIVE

**ANTENNA ARA60** 

0533 608189;

081-313 9186:

TRADE ENQUIRIES WELCOME

0767 316431

limited performance up to

Gain

11.5dB

11.0dB

**ARA60** Active Antenna

Frequency

50-1000

100-1500

when replying to advertisements

#### JTH ESSEX COMMUNICATIONS

#### **USED EQUIPMENT**

SX400	350.00
PRO80 SONY	200.00
SX200 JIL SCANNER	175.00
UBC175 BEARCAT	175.00
PS60 ICOM 30A PSU	350.00
ICR7000 SCANNER	875.00
CN620A METER	75.00
D2935 HF RECEIVER	175.00
AKDHFCONV	50.00
FTV707 2mtr TXVR	175.00
D2935 HF RECEIVER	150.00
POCOM MEMORY	150.00
IC R71+FM HF RX	750.00
IC229E 2m MOBILE	275.00
TS440SAT+FILTERS	895.00
PS50 KENWOOD	175.00
LPM50-10-100	200.00
FRG 8800 HFRX	550.00
AR 2000 SCANNER	249.00
FT209R 2m HANDIE	150.00
TS 930S HF TCVR	895.00
IC 2SRE 2m HANDIE	450.00
ICR 72 HF RECEIVE	699.00
FT 901DM HF TCVR	450.00
DIAWA PS300 PSU	125.00
MFJ962C 1.5KwATU	225.00
MFJ931 GROUND	75.00

YAESU	P1890+ATU	£1200.00
YAESU	PT767GX	£1450.00
YAESU	FT530	£399.00
YAESU	FRG100	£499.00
ICOM	ICR71	£899.00
ICOM	ICR728	
ICOM	ICR1	
ICOM	1C737	£1295.00
KENWOOD	TS450+ ATU	£1249.00
KENWOOD	TS690	£1200.00
KENWOOD	TH77	£345.00
KENWOOD	TH26	£219.00
HIST A FI	W PRICES AVAILAR	RETO YOU

PLEASE CALL FOR PRICES ON OTHER MODELS ALL GOODS SUPPLIED ARE NEW VAST RANGE OF ACCESSORIES NOW BEING STOCKED, NEW STOCKS ARE ARRIVING EVERY WEEK

£5 - £10 - £25 GIFT VOUCHERS NOW AVAILABLE FROM US TO SPEND ON WHAT YOU LIKE WHEN YOU LIKE IN **OUR STORE.** 

THESE MAKE AN IDEAL GIFT ICOM YAESU KENWOOD ALINCO STANDARD JRC AND MANY MORE STOCKED

#### JUST LOOK BELOW AT A SMALL SELECTION OF THE RANGE OF OUR MOBILE ANTENNAS AVAILABLE

NR77S	2m/70cms 2.5dB 0.39m	£29.95
NR770H	2m/70cms 3dB/5.5dB 0.99m	£38.41
NR770R	2m/70cms 3dB/5.5dB 0.99m	£39.95
NR770S	2m/70cms 2.5dB 0.43m	£30.17
NR790	2m/70cms 4.5dB/7.2dB 1.46m	£64.95
NR7700	2m/70cms 3dB/5.5dB 1m	£54.86
NR1100N	2m/70cms 23cms 2.15dB/5.5dB	£49.95
NR2000N	2/70/23cms 3.15/6.3/9.7dB	£69.95
PU77B	2m/70cms 2dB 0.22m	£47.55
SG7900	2m/70cms 5dB/7.6dB 1.58m	£89.95
SG9500N	2m/70/23cms 3.5/6.3/9.7dB1.m	£97.84
TSM1303	2m/70cms 3.5dB/6dB 1.05m	£32.95
TSM1309	2m/70cms 3dB/5.5dB 0.93m	£28.35
TSM1313	2m/70cms 3.5dB/5.6dB 0.94m	£26.51
TSM1314	2m/70cms 3.8dB/6.2dB 1m	£45.72
TSM1315	2m/70cms 4.2dB/6.8dB 1.26m	£54.86
TSM1316	2m/70cms 2.15dB/3.8dB 0.44m	£21.94
TSM1318	2m/70cms 3dB/5.5dB 0.895m	£26.51
TSM1326	2m/70cms 2.15dB/5dB 0.775m	£23.78
TSM1328	2m/70cms 3dB/5.5dB 0.95m	£27.43
D505	0.5MHz-1.5GHz 20dB Mob RX	£94.95

FROM DRESSLER

2 metre and 70cm rf-vox switched Masthead pre-amps

EVV2000 HDX Gain 3 to 21 dB (adjustable inside) Noise 0.7 - 0.8 dB 200w ssb vox

EVV700 HDX Gain 4 to 20 dB (adjustable inside)

750w ssb ptt

Noise 0.8 - 0.9 dB 100w ssb vox 500w ssb ptt Price £159.00 each

Prompt mail order service, finance facilities available, interest free credit on selected items. Prices correct at time of going to press, E&OE

FROM BONE-FIDE DEALERS CALL FOR LATEST TRADE PRICE LIST

24 hour hotline ansaphone on 081-558 0854

191 Francis Road, Leyton, London, E10 6NQ Telephone: 081-558 0854 081-556 1415 Fax: 081-558 1298 Telex: 8953609 lexton G

V21/22 22bis Mailbox and BBS After office hours on 081-556 1415



Opening hours: Mon-Fri 9:00am-5:30pm Sat 9:30am-4:30pm

RST PHONE 081 684

#### LANGREX SUPPLIES LTD

RST

FAX

081 684

DISTRIBUTORS OF ELECTRONIC VALVES TUBES AND SEMICONDUCTORS AND LC.S.

3056 1 MAYO ROAD · CROYDON · SURREY CR0 2QP 24 HOUR EXPRESS MAIL ORDER SERVICE ON STOCK ITEMS

				_					
	g 2	EL95	2.00	PY800	1.50	6BA7	5.00	6SK7	3.0
AZ31	4.00	EL360	18.50	PY801	1.50	6BE6	1.50	6SL7GT	4.5
CL33	8.00	EL509	10.00	QQV02-6	19.50	6BH6	2.50	6SN7GT	4.5
DY86/7	1.50	EM34	10.00	QQV03-10	5.00	6BJ6	2.25	6SS7	3.0
E88CC	6.95	EM81	4.00	QQV03-10 Mull		6BN6	2.00	6U8A	1.5
E180F	4.50	EM84	4.00	QQV03-20A	25.00	6BQ7A	3.50	6V6GT	4.2
E810F	25.00	EM87	4.00	QQV06-40A Mu		6BR7	6.00	6X4	3.0
EABC80	1.95	EN91 Mull	7.50	QV03-12	10.00	6BR8A	4.00	6X5GT	2.5
EB91	1.50	EY51	3.50	U19	10,00	6BS7	6.00	12AT7	2.2
EBF80	1.50	EY86	1,75	UABC80	1.50	6BW6	4.50	12AU7	2.2
EBF89	1.50	EY88	1.75	UBF89	1,50	6BW7	1.50	12AX7	3.0
EBL31	12.50	EZ80	1,50	UCH42	4.00	6BZ6	2.50	12AX7A GE.	7.0
EC91	6.50	EZ81	1.50	UCH81	2.50	6C4	1.95	12BA6	2.5
ECC33	7.50	GY501	3.00	UCL 82	2.00	6C6	5.00	12BE6	2.5
ECC35	7.50	GZ32	6.50	UCL83	3.00	6CB6A	3.00	12BH7A GE	6.5
ECC81	2.25	GZ33	4.50	UF89	2.00	6CD6GA	5.00	12BY7A GE	7.0
ECC82	2.25	GZ34 GE	7.50	UL41	10.00	6CL6	3.75	12E1	20.0
ECC83 Stemens	3.00	GZ37	4.50	UL84	2.00	6CG7 GE	5.25	12HG7 12GN7	6.5
CC85	3.50	KT61	7.50	UY41	4.00	6CH6	6.00	30FL1/2	1.5
ECC88	4.75	KT66	12.50	UY85	2.25	6CW4	8.00	30P19	2.5
ECC91	2.00	KT88	15.00	VR105/30	2.50	6D6	5.00	300B(PR)	120.0
FCF80	1.50	N78	9.00	VR150/30	2.50	6DQ5 GE	17.50	5728	70.0
	3.50	0A2	2.70	Z759	35.00	6DQ6B	12.50	805	50.0
CH35	3.50	082	2.70	2803U	25.00	6EA8	3.50	807	5.0
ECH42									
ECH81	3.00	003	2.50	2D21	3.50	6EH5	1.85	811A	18.5 52.5
ECL80	1.50	003	2.50	3B28	20.00	6F6	3.50	812A	
ECL82	2.50	PCF80	2.00	4CX250B EIMAG		6GK6	4.00	813	27.5
ECL83	3.00	PCF82	1.50	4CX250B STC	45.00	6H6	3.00	833A	85.0
ECL86 Mull	2.50	PCF86	2.50	5R4GY	6.00	6HS6	4.95	866A	25.0
ECLL800	25.00	PCF801	2.50	5U4G	5.25	6J5	3.00	872A	20.0
EF37A	3.50	PCF802	2.50	5V4G	4.00	6.16	3.00	931A	25.0
EF39	2.75	PCL82	2.00	5Y3GT	2.50	6J7	4.00	2050A GE	10.0
EF40	5.00	PCL83	3.00	523	4.00	6JB6A GE	17.50	5763	10.0
EF41	3.50	PCL84	2.00	5Z4GT	2.50	6JE6C	20.00	5814A	4.0
EF42	4.50	PCL85	2.50	6AH6	4.00	6JS6C GE	15.00	5842	12.0
EF80	1.50	PCL86	2.50	6AK5	4.50	6K6GT	3.00	6080	8.5
EF85	1.50	PCL805	2.50	6AL5	1.00	6K7	4.00	6146B GE	15.0
EF86	7.50	PD500	6.00	6AM6	1.95	6K8	4.00	6550A GE	15.0
EF91	1.95	Pl.36	2.50	6AN5	5.00	6KD6 GE	11.95	6883B GE	16.0
EF92	2.15	PL81	1.75	6AN8A	4.50	6L6G	8.50	6973	11.0
F183	2.00	PL82	1.50	6AQ5	3.25	6L6GCSYL	9.50	7025 GE	7.0
EF184	2.00	PL83	2.50	6AR5	25.00	6L6GC Siemens	4.50	7027A GE	17.5
L32	2.50	PL84	2.00	6AS6	6.00	6L6GC GE	9.50	7199	10.0
L33	7.50	PL504	2.50	6AS7G	9.50	6L7	3.50	7360	25.0
EL34 Siemens	6.00	PL508	5.50	6AT6	2.00	6LQ6	20.00	7581A	12.0
EL36	4.00	PL 509	6.00	6AU5GT	5.00	607	4.00	7586	15.0
ELL80	25.00	PL519	6.00	6AU6	2.50	6RHH8/6KN8	12.00	7587	23.0
L81	5.00	Pt.802	6.00	6AW8A	4.00	6SA7	3.00	7868	12.0
EL84	2.25	PY81	1.50	6B7	4.00	6SC7	3.00	8068	25.0
EL86	2.75	PY88	2.00	6B8	4.00	6SGM	2.50	8417GE	17.5
EL91	4.00	PY500A	4.00	6BA6	1.50	6SJ7	3.00	Prices correct wh	
:131	₹.00	FIJOOA	4.00	UDAU	1.30	0307	3.00	to press	

VISA

OPEN TO CALLERS MON-FRI 9AM - 4PM, CLOSED SATURDAY

QUOTATIONS FOR ANY TYPES NOT LISTED. OVER 6000 TYPES AVAILABLE FROM STOCK OBSOLETE ITEMS A SPECIALITY.

P&P 1-3 VALVES £1.00, 4-6 VALVES £2.00 ADD 17.5% VAT TO TOTAL INC P+P

#### PACKET/DIGITAL RADIO Thinking about Packet Radio? read on....

We recognise the fact that Packet radio can be quite a mysterious jungle to many so one of our aims over the next few months is to help more newcomers than ever. DON ask us what you think may be stupid questions, to us they make perfect sense! You don't have to be a "whizzo" to have fun with digital radio. Just in case you do need help Siskir phone lines are manned from 8am to 8pm, often including weekends

#### The ever popular Tiny 2, now the MKII!

Since we first announced the Tiny 2 MK II in RadCom a few months ago sales have gone through the roof. The Tiny almost seems a basic requirement for starting out on packet and yet offers a host of upgradeable features such as an add-on G3RUH 9600 style upgrade for satellite working, hardware DCD board and even a parallel printer port (ideal for RayNet Emergency applications). ALL TINY 2s sold retail by Siskin include a powerful 15K Personal Message System plus free ady-made transceiver and computer cables for YOUR setup and of course software for virtually any home computer (not just PCs)

#### Kantronics KPC-3...

A recent addition to the Kantronics line is the KPC-3. Whilst being similar in design and performance to the Tiny 2 the KPC-3 offers interesting options such an expandable PMS and WeFax reception on some popular home computers. KPC-3s supplied by Siskin include a ready made RS-232 lead (usually £10.95) and a choice of software for most popular home computers.

#### UPDATE- NEWS

PK-232MRX - PacTor upgrade now available (AEA version) plug in roms...... PK-232 (all models incl. non-MBX) BMK PacTor plug-in external PacTor unit....£79.95 KAM V6.00 - plug in rom upgrade for

KAM V6.1 - an internal card expansion card for the Kam offering up to 128K ram plus hardware PacTor, real time clock and more. This board should be available by the time you read this ad (now where have you heard that before?).

AEA PK-900 & KAM+ now available!

#### GOODIES.

We stock most accesories for the TNCs/ Multimodes we sell including packet related books, real time clock modules, Kantronics ram xpansion and add-on modems such as the Tiny 2 Hi-speed 9600 board. We also stock a very extensive range of cables for both computer and transceivers at prices 20% or more below those from some other amateur radio dealers. ALL TNCs and Multimodes sold by Siskin on a retail basis include software for your computer at NO EXTRA CHARGE.

If it's in stock we will despatch it the same day (usually by overnight delivery)

NOTE: Prices include VAT.

#### Siskin Electronics Ltd

2 South Street

Hythe, Southampton,

SO4 6EB. FAX: 0703-847754 Tel: 0703-207587,207155



AESU ★ ICOM ★ KENWOOD ★ ALINC



#### ONE STOP SHOPPING! **EVERYTHING THE AMATEUR NEEDS** UNDER ONE ROOF

**★** G WHIP

AOR

TONNA

**★ JAYBEAM ★ STANDARD** 

**★ SANDPIPER** 

BNOS

★ AKD ★ REVEX ★ MFJ

★ ERA ★ YAESU

\*

ICOM

**★** KENWOOD

**★ ALINCO** 

**★ REVCO** 

Remember, we aim for 100% satisfaction.....everytime



The C-73/ is now on show at ARC

**GOOD NEWS!** 

Judging by the prices

already mentioned in

other adverts we must be the cheapest people to service/repair your equipment, so any problems phone us and ask to speak to our

resident engineer.

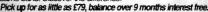
73's Elaine

The latest HF transceiver from ICOM complete with auto ATU, electronic keyer plus many more features.

The IC-737 could be yours for as low as £475 deposit. Balance zero interest. The FOR PRICE

Grab a Handful of Performance

This handheld offers everything expected from Icom plus a little hit more - unsurpassed performance as well as the inovative features amateurs will revel in. From the unique new whisper function & auto-output power selection when communicating through a repeater, simultaneous receive of 2 signals on the same hand. Discover the difference





**★ STANDARD ★ SANDPIPER** 

★ BNOS ★ AKD ★ REVEX

\* MFJ \*

ERA

**★ KENW** 

#### **GO MOBILE FOR UNDER £1,000**

THE NEW TS-50 IS HERE

This new HF mobile from Kenwood is going to be a big seller! The first one was scooped up within an hour of arriving in our shop (must be a record!!).

#### STOP PRESS... STOP PRESS...

Back for a 3rd time, due to popular demand, we are showing a selection from our extensive range of commission items As of 21/5/93 the following equipment is available.

**★ TS-850 c/w filters...£1,450 ★ IC-R71...£625 ★ IC-R70...£395 ★** ★ FT-290RD + linear...£425 ★ FT-290RD + Microset...£350 ★ FTV-707...£150 + EBA Microreader...£110 + ★ AM-808...£80 ★ PRO-2006...£250 ★ FT-901DY...£425 ★

#### **ROBERTS RADIO'S NOW IN STOCK**

PHONE FOR DETAILS

**INTEREST FREE HP** Can now be arranged Why not phone up and ask about our low

deposit interest free credit-scheme All subject to approval. Prices correct at time of going to press

#### AMATEUR RADIO COMMUNICATIONS. 38 Bridge Street, Earlestown, Newton-le-Willows,

Merseyside WA12 9BA.

1 MILE FROM J23, M6 and 41/2 MILES OFF J9, M62

#### LARGE SELECTION OF ACCESSORIES i.e. Datong Active Antennas from £59.95

Easy Reader £225 Discones from £69.95 incl. cable Phone for further details.

NOT ONLY ARE WE AN AUTHORISED KENWOOD DEALER, BUT ALSO, ONE OF THE OFFICIAL KENWOOD SERVICE CENTRES.

Please send S.A.E. for details on above or if brochures on new equipment required,

MAIL ORDERS RECEIVED **BEFORE 4 O'CLOCK** SAME DAY DESPATCH PROVIDING EX STOCK



(0925) 229881 FAX: (0925) 229882



REVCO ★ DRAE ★ STAR MASTERKEY

#### Construction

In the second and final part of his article, Dr. Jim Lycett GOMSZ shows you how to start work on the pivot block for a high quality home brew Morse key.

Fig. 5: The simplest form of tension adjustment, using studding and knurled

# Making Traditional Morse Keys Part 2

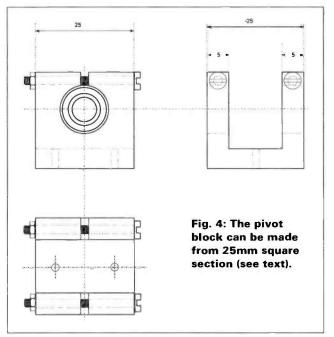
Hopefully, you've accepted the GOMSZ homebrew key challenge. Take my word for it, you'll find the effort is very worthwhile. So, let's get on with the next stage - making the pivot block.

The pivot block. Fig. 4, can be made from 25mm square section or 'U' channel brass bar and of a length to suit the type of bearing selected. Cut a slot 9/16 in wide centrally by 3/4 in deep in the square section block to accommodate the 1/2 in square section arm.

The slot should be cut parallel and square to the faces of the cube. Decide now on the type of bearing you prefer and cut the section to size (1in long for ball races 13/s in long for taper and

A sealed ball race will provide an excellent bearing. However, some of the fine early examples of hand keys used taper pins.

The taper pin enables speedy strip down and permits adjustment for wear. When fitting a taper pin you'll need to obtain the appropriate taper reamer, ensuring the taper on the reamer is the same as that on the pin, and that your minimum starting diameter is correct.



the block as shown in Fig. 4, and nip the bearing with a small screw.

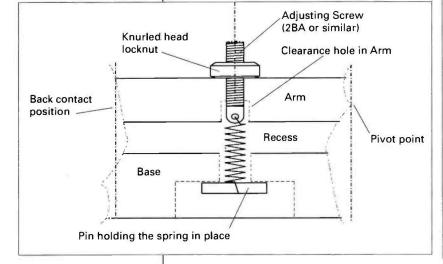
#### Spring Adjustment

Although many methods have been used for spring adjustment, I've chosen to present three. The simplest consists of a tension spring positioned between the pivot and the back contact, the adjuster being a piece of studding and a knurled nut as shown in Fig. 5.

The stud passes through a clearance hole in the arm. The spring is looped through a hole in the stud and is retained at the bottom by a pin.

The second simple method, uses a compression spring positioned between the front contact and pivot. Here, the arm is threaded for the adjusting screw, and the underside is counter bored to take the spring and compression washer,

Method three, shown in Fig. 7, consists of a tension spring, tensioning pin, and adjusting screw with a specially shaped head. The shaped head engages a groove cut in the



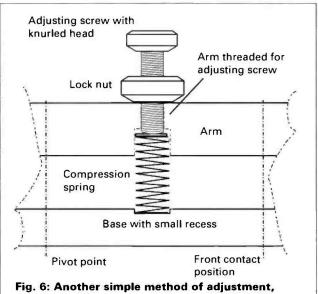
Standard taper pins are available such as 7/32 in diameter with a standard taper of 1/4 in in 12in, etc. Both the arm and block should be reamered together with shimming washers to provide the desired gap.

The taper pin is locked into the arm, and the bearing surface is in the pivot block. The parallel pin on the other hand has no adjustment for wear, and care is needed in fitting this type of pin.

Self-lubricating bushes can be inserted into the block, providing bearing surfaces. The bushes can be replaced as they wear. A good bearing is essential for any serious key working.

In the key down position the arm can be considered to pivot about the front contact. The bearing holes should be bored or at least bench drilled.

The bearing holes are the most important holes in the key. Extra care should be taken both in marking out and drilling. Sealed ball races must be held in place, unless you have been able to bore precision holes. I prefer to cut a slot in



using a compression spring.

tensioning pin, so that as the screw is rotated the pin is drawn through a clearance hole in the bar, tensioning the spring.

The adjusting screws in general are turned from brass bar. However, in my key the tensioning pin and screws are made of steel, gun 'blued' and oiled.

#### **Electrical Contacts**

Electrical contacts may be obtained from the suppliers listed, these are usually very cheap. I recommend silver contacts, of between between ½ to ¼ in diameter. These will be more than adequate for keying even the most demanding amateur valve transmitters.

Contacts are fitted into the ends of the adjusting screws and into the fixed contact bases. The back contact and its adjusting screw can be identical to the front contact.

Adjusting screw threads around <sup>1</sup>/<sub>4</sub> in diameter with a fine pitch 40 t.p.i. (turns per inch) will ensure precision adjustment. However, 2BA or metric equivalent is just acceptable. Locking nuts are absolutely essential on all adjusting screws.

The fixed contacts on the base consist of a contact holder, made from a 0BA or similar brass machine screw and a contact. The contact is mechanically fitted into the head of the screw, Fig. 8, shows typical contact and adjuster arrangements.

#### **Solid Base**

A solid base such as marble makes the key easier to use. I can vouch for this, having tried materials including wood, chipboard, steel, and brass.

It may simply be the psychological effect of having a good looking base. But one thing is certainly clear, a solid marble base to my mind feels better than wood.

However, rather than restrict constructors, I list other practical alternatives. Solid (dense) hardwood, marble, granite, ebonite, etc., are suitable for making bases.

Marble can be easily obtained (look under 'Monumental Masons' in the 'Yellow Pages') and makes an impressive base. It's fairly easy to work, but remember that it's a natural material and can split, chip or crack.

Conventional metal cutting tools can be used to cut and drill marble. A beautiful finish can then be obtained on raw edges by filing and sanding with various grades of 'wet and dry' paper.

It's best to make an accurate drilling template before drilling the holes in the base. The template should at least ensure that the key will fit.

Wood on the other hand, will need some additional weight 'setting in' on the underside. One method involves casting lead into the shape required, attaching it to the base underside. A minimum base size of 9 x 3 x <sup>3</sup>/4 in for a key arm of 8in is recommended.

#### **Choosing Terminals**

When choosing terminals, I prefer brass terminal posts. Not

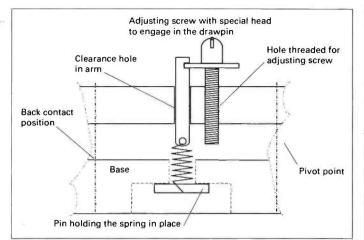
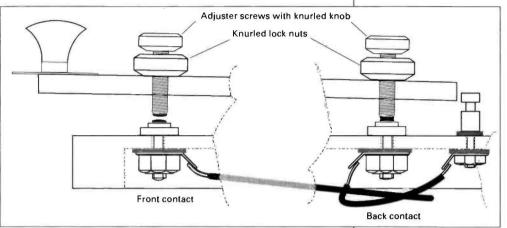


Fig. 7: The final method of tension adjustment described by G0MSZ, uses a tension spring, tensioning pin and an adjusting screw with a specially shaped head (see text).

Fig. 8: A typical contact and adjuster arrangement (front and rear contacts), with lock nuts.



only do they give a good robust connection, they also enable the key to be stored or displayed neatly.

Various sizes of terminals are available. A practical size for the key design I've provided is 2BA. The fitting of 4BA terminals (or the metric equivalent) look small, whilst 0BA give that definite chunky appearance.

An ideal position for the terminals is at the back edge of the key base, centrally positioned, Fig. 9. It's best to include a copper braid connection from the arm to the pivot block, providing a good electrical contact (avoiding relying on the bearing only).

#### **Summing Up**

In summing up, I've aimed at presenting a basic design which may be individually tailored for your use. The performance of the key will not be significantly effected when the alternative methods described are incorporated.

No doubt, you'll spend much time finishing off, burnishing the brass parts, sanding the marble edges or French polishing the wooden base. There seems little point in making a key without putting the finishing touches to it!

A useful criterion to apply is 'will it be acceptable in my living room'. Like the Fabergé Egg, the key has been designed to give pleasure both to the user and the observer.

Finally, I strongly recommend you not to compromise on the arm and bearing block assembly. Don't forget, that a thing of beauty is a joy forever.

PW

#### Material Suppliers

Unfortunately, K.R. Whiston of New Mills, Stockport in Cheshire, Jim Lycett's main source of supply for brass, bearing and contacts, etc., have ceased trading. Other suppliers may be able to help and Homle Dodsworth Ltd., of 59 to 69 Heaton Part Road, Newcastleupon-Tyne, tel: 091-265-9077 are willing to supply small quantities of brass. Jim Lycett also discovered that AALCO, with stores around the UK (look in the 'Yellow Pages' directory) can order material. Finally, Peter Jones Engineering. Chapel Road, Smallfield, Surrey RH6 9NR, tel: 034-284-3555, may be able to assist with material and specialised machining.

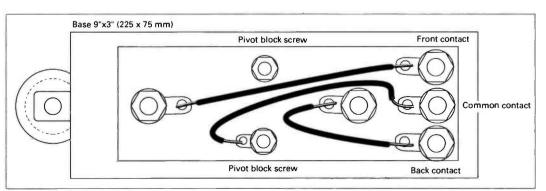


Fig. 9: An ideal position for the terminals is at the back edge of the key base, centrally positioned.

# Antenna Workshop

Peter Dodd G3LDO, looks at the importance of squeezing that little bit of extra efficiency from an antenna system for QRP. Peter also describes ways of improving the effectiveness of simple antennas.

When using low powers, every small increase in antenna efficiency is extremely useful. I've used one of the computer programs described in the May issue of *PW*, to explore the characteristics of some simple antennas at different heights above real earth.

I'll try and show how important positioning a simple antenna is, for it to become effective for any operation. The efficiency of these antennas is quite high. Most of the r.f. power fed to them is radiated as electromagnetic energy. I will not be considering antenna efficiency - only effectiveness.

#### Antenna Required

Professionals engaged in communications use a chart to determine the type of antenna required for point-to-point h.f. communications. The antenna, with a suitable 'angle of radiation', is selected from charts and tables.

Amateurs usually want to achieve the greatest distance possible. We require the lowest angle of radiation available, which produces the longest hops possible.

#### Standard Antenna

For the figures of the antenna being modelled, to have any meaning, they must be compared with those of some standard antenna. When mathematically modelling an antenna, it's convenient to use a theoretical antenna called an isotropic source.

An isotropic antenna is one which radiates equally in all directions. Its 3-D polar diagram is a perfect sphere.

Because the isotropic antenna is theoretical, we precisely define its field strength under theoretical conditions, making the it constant for all considerations. Any antenna compared with an isotropic antenna should have its gain labelled 'dBi'.

The radiation field strength pattern of any antenna is three dimensional. The computer model displays a horizontal or vertical section through this radiation field. I'm only using the vertical, or elevation, pattern because this clearly illustrates the angle of radiation of the antenna.

In later articles I'll use the isotropic reference for computer models. When I make antenna measurements using a computer I'll use a real reference antenna, under very controlled conditions.

#### Simple Antennas

First of all let's look at the simple dipole for 14MHz. One end of the antenna is fixed to the eaves of the house and the other to a post, to give a height of, say five metres.

Is a 14MHz dipole, 5m high  $(\lambda/4)$  a good antenna for DX?

The three dimensional polar diagram (in vertical cross section) of this antenna, **Fig. 1**, plot 1, is door knob shaped (at 5m high).

The maximum gain (0dB line) is 5.6dBi greater than our isotropic reference. However, most of the transmitted energy is radiated vertically.

When used for receiving, the antenna picks up more high angle signals. This antenna is fine for short range QSOs to Europe but what about the DX?

The DX signals that are propagated around 5-15° above the horizon are 8-10dBs down on the maximum. They're difficult to work in the short skip QRM from Europe.

By raising the height of our dipole, one end on top of the chimney and the other end with a suitable mast, the dipole height can now be doubled to 10m. What do we now find?

The overall gain has increased

by about 1dB. However, low angle radiation gain is quite substantial.

In Fig. 1, plot 2, you can see that the low angle gain, 10 to 15°, has increased by about 6dB. This means that the DX signal will have increased by 6dB.

Furthermore, the reduction in high angle radiation is around 10dB. More importantly, this means that short skip QRM will be reduced by around 10dB. Working DX is about 16dB easier.

Additionally, the increased height reduces electrical QRM on receive. It also reduces the possibility of BCI and TVI on transmit. Having looked at a horizontal antenna, are there other simple antennas that perform well at lower heights?

#### **Vertical Antennas**

It's generally supposed that vertical antennas provide the best low angle of radiation. How true this is?

An elevation polar diagram of a vertical antenna is shown in Fig. 2 (plot 1). This is the classic diagram of the vertical antenna. Sure enough, it has a very low angle of radiation with over 5dB gain over the isotropic reference.

Fig. 1: The polar diagram of a horizontal 14MHz antenna at two levels above ground.

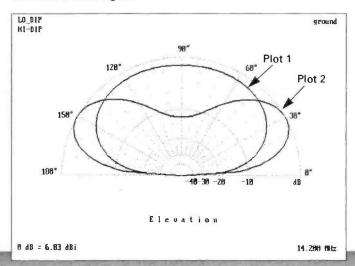
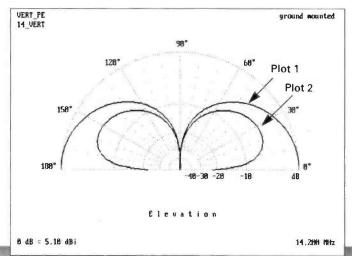


Fig.2: The polar diagram of a vertical antenna above a perfect and a more normal ground.



# Maximising Antenna Efficiency For QRP Operations

However, this model assumes that the ground for some considerable distance around the antenna is a perfect conductor.

Very few locations have earth characteristics that are anywhere near perfect. When the antenna is over an average earth, as in Fig. 2, (plot 2) shows that the picture is very different. The gain decreases by about 6dB at our 15° degree angle of radiation.

#### The Ground

The ground's contribution to the gain of an antenna is determined by its dielectric constant and resistance. The higher the dielectric constant and the lower the resistance, the greater will be the effect of ground to the antenna performance, see **Table 1**.

All the models, with the exception of Fig. 2, plot 1, were computer modelled over average ground. The subject of ground effects on antennas is quite involved, and I hope to make it the subject of an article at a later date.

#### **All Directions**

The horizontal pattern of a vertical antenna is a circle,

indicating that the antenna radiates equally (and some cynics say weakly) in all directions. This is assuming there are no obstructions to distort the pattern. The vertically polarised radiation is particularly susceptible to distortion from nearby house wiring.

Furthermore, radiation from house wiring appears to have a high vertical polarisation component making a vertical antenna susceptible to electrical noise.

The performance of the vertical antenna is affected considerably by its environment. This dependence on ground quality and environment, probably causes the disagreements, regarding the performance of vertical antennas, that exists among radio amateurs.

The horizontal pattern of a dipole is a figure-of-eight with some gain, compared with an

isotropic source. The diagram, Fig. 3 (plot 1) ( $\lambda$ /4 wave vertical antenna) is shown compared with plot 2, a 10 metre high 14MHz dipole.

The dipole has a clear lead in the low angle of radiation. Although it must be said that it was plotted against the dipole's plane of greatest gain.

Up until now I have only looked at antennas at 14MHz. An antenna 10 metres high on 7MHz would only be about quarter of a wavelength high. Will a vertical antenna outperform it?

The vertical and the quarter wave high dipole are compared in Fig. 4, with the vertical antenna is shown in plot 1 and the dipole in plot 2.

The computer model shows that the gain of the vertical is slightly greater at lower angles of radiation, and the attenuation of the higher levels of radiation is fairly good. However, there's a tendency for this modelling program to give inflated gain figures of horizontal antennas close to the ground. So the relative peformance of the vertical may be better than indicated.

#### Summing up

In summing up, on 14MHz and above, the horizontal antenna at more than  $\lambda/2$  above ground, appears to be an effective antenna for working DX. Increasing the height will increase the gain, and additional gain may be achieved by making the antenna longer than half a wavelength.

A multiband antenna, centre fed with open wire feeder, is an effective DX antenna provided it can be erected more than 13 metres high. However, if you want to work 3.5 or 7MHz DX in the approaching low sunspot years, a vertical may be the answer!

I've not discussed or considered beam antennas. A beam increases the gain in one, or more, desired directions and reduces the signal from undesired directions. I'll describe simple beams, capable of giving useful gain, in later 'Antenna Workshops'. Cheerio for now.

Table 1:
Conductivity and Dielectric Constant for Common Types of Earth
Surface Type
Diel. Resistance.
Const. Ohms/Metre

Juliace Type	O101.	mosistance.
	Const.	Ohms/Metre
Salt water	81	0.0002 (Excellent)
Pastoral, low hills, rich soil	20	0.03 (Very Good)
Pastoral, medium hills, clay soil	13	0.2 (Average)
Cities, industrial areas	5	1.0 (Very Poor)

Fig.3: A comparison of the polar radiation patterns of a horizontal dipole ( $\lambda/2$  above ground) and a vertical antenna.

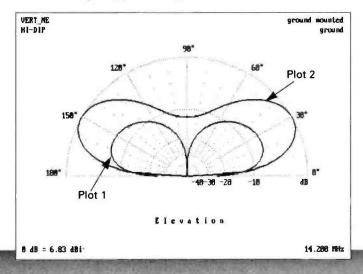
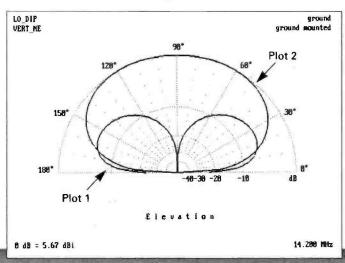


Fig.4: A comparison of the polar radiation patterns of a horizontal dipole ( $\lambda/4$  above ground) and a vertical antenna.



It's time again for Ron Ham to open the *PW* vintage wireless shop, and this month he starts with a letter mentioning a very famous name in the history of radio design.



Let's open up the 'shop' this time with a letter from Eric Rowe (Wirral, Merseyside). He writes: "My brother and I have been interested for a number of years in the sets designed by John Scott-Taggart.

Eric lists models as the ST 200% 300, 400 and 500. There's another, the 900, which, as yet they have not found

Among my own collection of early books Eric, I've the first editions of Scott-Taggart's The Manual Of Modern Radio and The Book Of Practical Radio published in 1933 and 1934 respectively, published by 'The Amalgamated Press', London. They're of great interest and worth buying.

A Scott-Taggart 300, including the cabinets for the set and loudspeaker have been reconstructed by John Tye (Dereham, Norfolk). Rather than squeeze it up, I hope to feature the photograph John sent, very soon.

George Shankie (Hawick', Scotland) has written to tell me about the American station heard on his one valve (O-V-O) receiver made by HAC ('Hear All Continents'). He followed this with an O-V-1 and a 1-V-1, Eddystone 640, Hallicrafters \$20R, HRO and an R1155.

#### **Detailed Research**

Although I'm always pleased to hear from readers, I'm sorry, but I do not have time for detailed research. However, I trust that the following general information, from my memory, will help Leslie Hewitt (Aberystwyth, Wales) with his particular project.

Generally speaking Leslie, the British Army mainly used Wireless-Sets (WS), WS-18 (back-pack), 38 (side-pack) and 19 (installed in armoured cars & tanks). Each of these had the transmitter and receiver inside the same metal case.

The WS-18 and 38 were run from large dry batteries. But the WS-19, Fig. 1, used the vehicle's own (12 or 24 volt) supply, via a rotary transformer. The WS-18 and 38 covered 6-9MHz, and the WS-19, 2-8MHz.

#### Clandestine Operations

Both Leslie and Richard Williams (Deddington, Oxfordshire) asked if I had any information about the sets used in clandestine operations by allied agents during the Second World War.

Actually, there were a variety of sets for special operations like the 'A' and 'B' series. I suggest you try your library, or book shop, for a copy of Secret Warfare by Pierre Lorain, from Orbis publishing. (ISBN 0-85613-586-0). The book has a green cover with a 'Boyes Rifle' on the front and covers much of the equipment used by the resistance movements. Another among the many books dedicated to clandestine operations is The Secret War Of Charles Fraser-Smith (ISBN 0-7181-2035-3).

#### Knickebein Beams

Leslie also asked Knickebein, a system of navigation beams used by the Luftwaffe to guide their bombers. I can't remember the title but I feel sure a BBC producer, Brian Johnston, researched and produced interesting book about Knickebein (Battle of the Beams ?). There are also books such as Most Secret War. by Professor R.V. Jones, ISBN 0-241-89746-7. (Highly recommended: Editor) and War Planes Of The Third Reich by Graham Green.

Don't forget readers that in addition to your public library, establishments like The Royal Signals Museum at Blandford in Dorset (they've got a comprehensive collection of 'spy' sets), The Royal Air Force museum at Hendon and The Imperial War Museum in London are good sources for research material.

#### Air Ministry Manual

My thanks go to Mike Turnbull (Whitley Bay) for sending me an original Air Ministry manual for the v.h.f. communications receiver R.1132A, Fig. 2. I'll pass this document on to the wireless library at the Amberley museum in due course Mike.

Firstly, although this manual was published in June 1945, the valves

two chrome handles; was designed for standard rack mounting. This straightforward superheterodyne receiver has two VR65 (r.f. amplifier and frequency-changer respectively) and a VR66 (local oscillator) in the front end., A VS70




Fig.1: The famous 19 set.

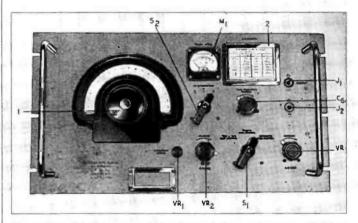


Fig.2: The 1132A, one of the few v.h.f. receivers available during the Second World War.

are listed under their service numbers and not the CV equivalent. During the Second World War tuneable v.h.f. receivers were rare. Hallicrafters made the S-27 and S-36 for air to 'carrier' communications for the United States Navy and the R.1132 was built, in the UK, for the RAF's air to ground communications.

The R.1132A measures 748 x 413 x 413mm and, complete with

neon stabiliser is used to supply the local oscillator. The intermediate frequency, around 12MHz, is amplified by three VR53s followed by a VR54 double-diode for signal and a.g.c. rectification.

The 1132's main chassis is rugged to say the least, and well laid out. The three-valve front end has its own screened compartment with an Eddystone coupler to connect the tuning capacitor shaft to

# Vintage Haun

the dial mechanism spindle. The b.f.o. unit, using another VR53, is also self-contained in a screened box

The audio signal from the VR54 is fed to an octode valve VR57 (CV1057) Mullard EK32. It's then fed to a triode VR67 (CV1067) Osram L63 or American 6J5G. The triode feeds a 600Ω impedance output transformer.

While we're on the subject of v.h.f., take another look at the WS-19 in Fig. 1. You'll see a thumb-wheel dial to the lower left of the meter movement and immediately below that, a Pye coaxial socket. The former is scribed 'Tuning B' and the latter 'Aerial B'.

Whereas the two main dials on the right of the meter are for tuning the 2-8MHz transmitter and receiver, the 'B' set is a v.h.f. transceiver, using a CV6 (DET20) valve, working on 235MHz. This was designed for short range communications between tanks in action with minimal risk of their conversations being overheard.

#### **Pilot Receivers**

Although the manufacturer Pilot made a wide-variety of radio and television broadcast receivers most people's minds go back to the popular 'Little' and 'Major' Maestro series of sets.

The 'Little Maestros' were frequently seen on a kitchen shelf or on the bedside table while the 'Major' was the family set in the living room. Pilot used both Bakelite and wooden cabinets and utilised most of the popular ranges of valves.

'Valve & Vintage' reminded Mr H. Hughes that he had a Pilot 'Major Maestro' stored in his loft. He purchased this Five valved superhet in 1949 when he moved to a house with a mains supply.

The 'Major Maestro' longmedium and short wave receiver has a Bakelite cabinet and a typical valve layout of the period. It had a 6K8G (frequency changer), 6K7G (i.f. amplifier), 6Q7G (double-diode triode), 6V6G (output) and a 6X5GT (rectifier). These particular valves were the 'work-horses' of radio for many years and proved themselves very reliable.

#### **Octal Valves**

Incidentally, the difference in the international octal range of valves is denoted by the letters 'G' and 'GT'. The letters refers to the physical shape and size of the glass (Glass or Glass Tube.

(double diode triode), 7C5 (output valve) and 7Y4 rectifier.

#### **Dried Out**

My mention of the Bush DAC90 recently, reminded B.M. Hugh (Poynton, Cheshire) of the old adage that if a set was unused for any length of time the electrolytic smoothing capacitors 'dried out' and became faulty. Like many of us, B.M. often ran a 100W lamp in

remembered 'wet' electrolytics? I most certainly do, they went on for years. He added, "I have seen one of these imbedded in a workshop ceiling 6ft above the chassis!"



On a recent visit to the Amberley museum, I saw an old friend, Ron Weller (Worthing), Fig. 3. Ron was replacing an output transformer in a immediate post-war Philips receiver. Although Philips sets have a very high standard of reliability, some of the early valve models were not the easiest to handle when they required service.

Ron, a radio engineer for over 45 years, has carefully removed the chassis and loud-speaker from the cabinet and replaced the knobs on the spindles. This is a protection against losing the knob retaining grub-screws, and gives something to grip when checking the movement of the controls.

Care must be taken not to disturb the dial drive assembly. This is important on receivers with 'Bowden' type linkages, when removing the chassis for service.



Brook Verrall (London) is renovating a 'burnt out' Hallicrafters Skyrider SX28. He's already replaced the mains transformer.

Before you spend much more time on the SX28 Brook, have a close study of all the wave-change switch contacts. I say this because the last one of those I serviced, I couldn't complete the repair. After tracing the fault to the coil switching, I found a couple of segments on one of the innex contact wipers had broken away.

Unfortunately we've run out of space, and it's time to close the 'Valve & Vintage' shop. But you can be sure I'll be open again next month. Cheerio for now and keep writing to me at 'Faraday', Greyfriars, Storrington, West Sussex RH20 2HE.



Fig.3: Ron Weller working on a receiver in the Chalk Pits Museum.  $\label{eq:museum} % \begin{center} \begin{$ 

Pilot's later models, released in the early 1950s, used loctal based valves and a typical superhet comprised a 787 (frequency changer), 7B7 (i.f. amplifier), 7C6 series with the mains lead and left it on for several hours before connecting the set direct to the 240V supply.

Finally, B.M. asked if I

# SUMMER 1993 CATALOGUE



# The new enlarged Cirkit Catalogue is out now!

- ➤ 32 more pages
- ➤ New range of Kenwood 'scopes
- ➤ The latest scanning receivers and accessories
- New section of low cost security products
- Extended range of Velleman kits including: 250W 12Vdc to 220Vac inverter, in-car amplifier power supply, 200 and 400W amplifiers, suppressed lamp dimmer, halogen lamp dimmer, day/night thermostat and telephone remote control unit
- ➤ New test equipment, includes: 2.3GHz bench frequency counter, EPROM emulator/programmer, portable 'scopes and bench function generators
- ➤ Host of new components, including: compression trimmers, variable capacitors, connectors, fuses, and fuseholders, potentiometers, IC's, soldering irons and lead free solder
- ➤ Published 27th May 1993

 Available from most large newsagents or directly from Cirkit

➤ Send for your copy today!







#### CIRKIT DISTRIBUTION LTD

Park Lane · Broxbourne · Hertfordshire · EN10 7NQ Telephone (0992) 444111 · Fax (0992) 464457



Thinking QRP? call

#### KANGA

We have the largest range of QRP kits in the whole country, many from the G-QRP Club and the pages of SPRAT

Why not check out the ONER, the SUDDEN or perhaps the OXO. We have several transmitters, receivers and several items of test equipment for you to build and enjoy.

Send an A5 SAE for our free catalogue

#### KANGA PRODUCTS

Seaview House, Crete Road East Folkestone CT18 7EG Tel/Fax: 0303 891106



#### AFFORDABLE PACKET

COMMODORE 64/128...ATARI ST...IBM COMPATIBLE PC...SPECTRUM

It is now possible to use the above computers to run Packet Radio with an outlay of much less than £100!!

Spectrum Modem £75.00
Spectrum Modem with printer port £85.00
S.A.E. for details. £3 Post & Packing

#### J. B.P. ELECTRONICS LTD



Unit 45. Meadowmill Estate, Dixon Street, Kidderminster DY10 1HH Tel: (0562) 753893



#### Airband listening



AOR - Specialist manufacturer of communications equipment

AR1500EX - One of many receivers & products produced by AOR. The very compact AR1500EX hand-held wide range receiver offers all mode reception including SSB as standard. Newly designed printed circuit boards have been incorporated to ensure this new version offers the very best performance. Frequency range is 500 kHz ~ 1300 MHz without gaps, all mode reception AM, FM(N), FM(W) & SSB (USB, LSB &CW - with BFO). The AR1500EX offers full coverage of the VHF. UHF and Shortwave Airbands plus Broadcast, Amateur band, Utility

services etc. Many accessories included: NiCad pack, Charger, Dry battery case, DC lead, Soft case, Belt hook, DA900 VHF-UHF aerial, SW-wire aerial, Earphone,

Comprehensive Operating manual... Suggested Retail Price of £349.00 inc VAT. (UK Carriage free)

#### New ABF~125

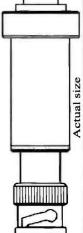


Many other receivers and products are available from the AOR range. Please phone or send a large S.A.E. (34p) for full details. Dealers throughout Europe.... fast mail order available for direct orders.

AOR UK Ltd is a subsidiary of AOR Ltd Japan. E&OE.



AOR (UK) Ltd. Adam Bede High Tech Centre, Derby Road, Wirksworth, Derbys. DE4 4BG. Tel: 0629 - 825926 Fax: 0629 - 825927



0



Peter Hunter GOGSZ has been surprised to find out how many 'Bits & Bytes' readers use the Amstrad PCW computer. He's also planning a new 'Program Listings Database' for all computers.

The Competed Welcome to the July edition of 'Bits & Bytes'. You've certainly kept me busy with requests for the packet program I mentioned in the May PW. I had no idea that so many of you were using Amstrad PCW computers!

Many thanks go to our anonymous benefactor John for offering, and providing the program in the first place. I'm also grateful to lan G7HXI for helping out with the copying of the 3in disks.

#### **Best Computer**

I've had a lot of letters and phone calls asking me "what's the best computer for the shack?". This is a bit like the famous question 'how long is a piece of string?

Fortunately, with computers there's a simple answer. It's an IBM or compatible.

However, if you already

written in BASIC, they can often be suitably changed to run on the 'not so popular' computers.

However, your needs may be much more complex and varied than this. For example, you may wish to run a packet BBS, or a multi-satellite tracking station that controls your antennas as well as your receiving/transmitting equipment.

A lot of computers will meet your needs. But the flexibility and expandability of the PCs, as well as the availability of software, makes the PC the ideal choice

#### **IBM Or** Compatible

Just mentioning the 'IBM or Compatible' (typically called a PC), frightens a lot of people. The main reason for this is the (supposed) cost. However, if you go into

or (0850) 616050 (between 10am & 7pm). The TR stands for Tim Rustige. Tim specialises in 'second user' computers and peripherals at very low prices.

Here's an example of what TR can supply: an IBM XT with 640K RAM, one 5.25in 360k floppy drive, 10Mb hard disk, keyboard and green screen monitor, for just £115.

Or how about a '286 machine? These are available with a high density floppy drive, but no hard disk, for just £130, plus about £100 if you want to add a 40Mb hard disk. Tim informs me that, although his stock is constantly changing, this is an example of goods that are "constantly" available.

If you can't afford to build your own computer from a kit or individual components at the moment, (see the Computing In Radio supplement inside the May PW), then this could be an

especially with amateur radio programs, you can assume that they will work on most PCs

The sheer volume of software available for the PC is another good reason for this choice of machine. Apart from all the advertised commercial programs, there are thousands of others available under the shareware banner.

I was amazed at the number of CDROMs (compact disks to you and me) containing shareware. I'll be telling you more about this next month, but just to emphasise the software availability, I have a disk with over 200 megabytes of **AMATEUR RADIO ONLY** programs!

#### **Popular Demand**

Because of popular demand, I've decided to set up a 'Program Listings Database'. Let me know if you have any programs (for amateur radio) that you've written yourself, or have any that are in the Public Domain

Either send me information about what you have, or the program listing (code) as a 'readable' printout. I'll pass this information, or a copy, onto anyone requesting it (s.a.e. with request please!).

The new facility is for ANY computer, in ANY (computer) language. I'll print a list of what's available, from time to time, in 'Bits & Bytes'

Don't forget I enjoy your letters, phone calls, and packet messages, so please keep them coming. So, until next month, 73 DE Peter GOGSZ.

'Bits & Bytes' readers can contact Peter Hunter GOGSZ, at 2, Mayes Close, **Bowthorpe, Norwich, NR5** 9AR, tel. or FAX on (0603) 748338. Packet: G0GSZ @ GB7LDI.#35.GBR.EU.

> Ν D



The IBM compatible PC comes in all sizes, and prices to suit almost everyone and their pockets.

own a computer (regardless of make or model) you want. to use it for general tasks, (packet, RTTY, AMTOR, etc., Log keeping and mathematical calculations). Then your existing machine can be suitably adapted for any and all of those jobs.

There's an abundance of amateur radio-related programs for the more popular machines. And, as a lot of these programs are

your local W H Smiths or other good newsagent, and pick up a copy of the weekly Micro Computer Mart (it's like the famous Exchange & Mart and specialises in computers), you'll see pages and pages of adverts from people selling secondhand computers and computer bits.

You will also come across: such companies as TR Computers tel. (0565) 830475

ideal starting point.

Unlike any other make of computer on the market, software written for the PC will run on virtually any PC. There are exceptions to this of course (before you all start writing to me, Hi!).

If a program was written specifically for the 80386 or '486 then you can't expect it to run properly, if at all, on an XT or '286 machine, But generally speaking,

Paul Essery GW3KFE says conditions have been very up-anddown in recent weeks. Seemingly there is some restructuring going on in the sun, but he says no doubt we shall survive!

Report

This month's DX tip. Be a listener! Be a reader!

By listening, you not only get hold of the 'pattern of the bands' but also get to know about the mistakes the 'bum ops' make and the way the savvy ones get the contact.

By reading, you get to know what is currently about. Everyone's 'wanted countries' list is different.

Those 'boring old lists of callsigns' are in fact the very stuff you must analyse. If, for example ZZ1ZZ is resident in country Y and appears in every DX list, either s.w.l. or transmitter, then you know that if you look for ZZ1 at the appropriate times you will in due course come across the station.

Those long lists of calls are meant to help the newcomer - and other DXers - know what's about. Even an obituary notice can alert you that a country now has no resident amateurs, for example 9N1MM, until someone sets up an expedition there or a resident gets a 'ticket'.

Summing up I say that listening is the key to good operating. And your reading tells you if a particular country you want is available or not.

Try any or all of the following: the DX Column in Radcom, RSGB's weekly DX News Sheet. The DX Bulletin, the local DX-cluster network. Alas, this column is, by editorial decree, no longer useful to a serious DX chaser.

#### **Your Letters**

Now to your letters. Firstly, there's John G3BDQ (Hastings) who runs a TS-850S and TL-922 linear.

His TS-850S now has two 270Hz crystal filters fitted, and this can be followed up by an audio filter to give 30Hz bandwidth. To 'drive' such a 'sharp' receiver set-up needs very slow tuning, but it pays

For 1.8MHz, John uses a chicken-wire earth mat of several square metres, and over it an arrangement comprising a five-wire

grounded cage steeple, tri-wire top of some 25 metres, and single-wire feed.

On 3.5 and 7MHz the classic 3.5MHz doublet is fed with openwire line, while for the 14, 21, and 28MHz hand there is a G3KBR triband dipole at about 13 metres.

John's score on 1.8MHz is well over the 100 countries. While

for 21MHz this month's pick were S21ZM, N90QS/T5 and his buddy K30QF/T5 (both Mogadishu), and ET3YU on s.s.b.; plus 9G1AA on c.w. Turning to 28MHz, C91J was booked in....then the 'flu bug bit!

Our other transmitting reporter is Eric GOKRT (Worcester Park, Greater London). Eric has a Lake DTR7 with about 1W out on 7MHz (pictured in this column last month).

Up aloft is the upper half of the W3EDP design antenna, but the lower half is now a quarter-wave radial. If the latter is detuned by contact with snow or foliage no contacts result!

The best of the contacts SP7GIQ worked on a daylight path, and ON5AG for a twoway QRP contact. However, two new ones have been confirmed by way of cards from UB5JBB and W1KM.

Luciano Marquardt in Hereford has been pleased by cards from 5N00BA, AP2JZB, and ZB2JI. Luciano has logged 123 countries since the start of the year. For the current period, there are Europeans on 1.8MHz, while on 3.5MHz I see LU6FFL for South America, several parts of North America, and some ZLs. Perhaps the best on 7MHz was YS1AG.

Without a doubt, C31SD has to be favourite on 14MHz. Scrappy conditions didn't help on 21MHz where UZ9MYL, 3X0HLU and ZLs were heard.

Iceland is the place from



If you have an interesting QSL card or report, make sure you send it to Paul at 287 Heoly-Y-Coleg, Vaynor, Newtown, Powys, Wales SY16 1RA.

> where Geoff Crowley now listens from Hafnarfjordur. He notes how the higher bands have clammed up. and the lower ones came into their own this time.

Geoff is now learning Morse with a view to a 'ticket' to join the 200 other TF callsigns on the air. But perhaps the most interesting one for Geoff was hearing G4RQZ working ZP5XHP from his farm tractor - not bad, a hobby which lets you chat to Paraguay while you work!

Out of the past comes Dennis Shephard in Earl Shilton (Leicestershire). He has got hold of a Trio 9R59DS receiver.

The antenna is a Windom arrangement, single wire fed, one third along the top. The length of the top is three half-waves (some 32m long) on 14MHz.

On 3.5MHz the Windom presented Dennis with a string of ZLs, ZP5JCY, YS1RRD, Z22JE for Africa, and a couple of TI stations. Over on 28MHz ET3DX was maybe the rarest. This and all the others being N-S oriented, show us how the sunspot level has deteriorated since the peak of the cycle.

#### Correspondents Puzzled

One or two correspondents were puzzled by SORASD. The SO prefix for the West Sahara Republic. The route for cards is to the Lynx DX Group in

Spain(EA2JG). Gordon Robertson in Saltash (Cornwall) mentioned this one, heard between the hours studying for the RAE -Good Luck!

Another hearing of SORASD was by Tim Allison, also in Saltash, with his HF225. Tim listens to the Desert Storm Net on 14.280MHz, now at 1700Z on Tuesday and Saturday.

An Eddystone 870A is the tool used by John Collins in Birmingham. John is mainly a night-owl, listening from around 2300 onwards.

Our next two listeners have to be lumped together: Andy Wright is in Sawley, and has an R2000, a.t.u., 25 metres of wire, and a BP34 audio filter as back-up. Gerald Bramwell in Swinton (Greater Manchester) is a dedicated s.w.l. and says he has no intention of taking a licence - but he certainly catches most of what's about, on sideband, f.m., RTTY, and c.w.

Finally, there's Viv Franklin in Swindon. Viv has occupied time since being made redundant rebuilding the shack in a box room. This is now done, and all continents are noted in the log with 3X0HLU possible the pick of the crop. I hope Viv is 'fixed up' as soon as possible. That's all for now, usual mid-month deadline, and address as in the picture caption above. 'Bye now!

> Ш Ν D

This month in his monthly look into the world of amateur radio in orbit, Pat Gowen G3IOR provides the latest MIR news and information on both current and coming amateur satellites.



SCRINE

control of MIR, the future plan is still for Vassily Zibliev R3MIR and Alexander Serebrov R4MIR to man the space station from 1st July to 24th November. For the first three weeks of this mission they will play host to visitor Jean-Pierre Haignere who will be using his French callsign.

The MIR crews will continue to use the on-board gear, including the Yaesu FT-290R 144MHz f.m. 2.5W and the Icom IC228A/H 5/25W transceivers. These work into the external hullmounted ground plane antenna.

The crews will also have a TNC-PacComm HANDIPACKET packet controller (pictured in 'Packet Panorama') with an PC/AT Laptop. Also on board, there's the Austrian AREMIR system, a OJ-120 ALINCO transceiver, and a TNC-2 plus packet controller.

#### More New Satellites

The AMSAT Argentina oganisation are adding to their already operational LUSAT-1 with a new satellite AMSAT-LU-2. The new satellite, which should be launched by the end of this year, will include a programmable digitalker. This facility will provide up to two minutes of digital voice recording time.

The AMSAT-LU-2 will also carry an f.m. transponder repeater that will operate on Mode 'B', uplink in the 435MHz spaceband, downlinking in the 145MHz spaceband.

The satellite's beacon will downlink telemetry in




Fig. 1: A mock up of the prosed PANSAT satellite

standard 1200bps AX.25 packet format. The digitalker will also be very similar to AMSAT Brazil's 'Dove' OSCAR-17 and the Russo-German RS-14/OSCAR-21. The plan is to attach LU-2 to a Russian satellite primary mission

Further details and frequencies will be published in 'Satellite Scene' as they are made available. But in the meanwhile any comments, suggestions, requests or proposals are welcomed by AMSAT Argentina. Packet mail sent to LU7AA @ LU7AA.CAST.ARG.SOAM will find them, or you can send it @LUSAT, @PACSAT or via UD-22.

full duplex facilities on 435.250MHz with 1MHz bandwidth. In addition to evaluating the performance of spread spectrum within the amateur radio community, PANSAT will investigate low jamming and low intercept possibilities while providing low cost over-the-horizon message exchange and orbital mailbox facilities.

#### Transmitter Output

The PANSAT transmitter's output is planned to be some 5W (7dBW) to a 0dB gain tangential turnstile antenna. Intending users should

There's also a kit for a simple low cost modem and r.f. package under development

Editorial reminder: See 'Spreading The Spectrum -Amateur Communications Of The Future?', by Phil Cadman G4JCP published in the April issue of PW.

#### Intermittent And Postponed Satellites

Leo Labutin UA3CR, reports that RS-15, the new amateur satellite expected to be in its 2300km altitude 67° inclination orbit by now, may now have its launch postponed to the end of this year. Well, as the old adage says, 'All good things are worth waiting for'!

The second Japanese 'FUJI' satellite, better known as OSCAR-20, has been intermittent in operation in both of its modes for many months. Now, with the eclipse period diminishing more transponder activity is possible.

In June FO-20 will be in full sunlight. The JARL FUJI Command station, pictured in Fig. 2, has every hope that the battery condition will then permit the simultaneous

#### Navy Satellite

The United States Naval Postgraduate School (NPS) in Monteray California, is developing PANSAT. The acronym stands for 'Petite Amateur Navy Satellite'.

In effect PANSAT takes the form of yet another store-andforward packet radio satellite, but this

time with a difference. The difference is that the signals used to access the satellite will employ direct sequence modulation Spread Spectrum techniques.

The proposed PANSAT will be a 150lb weight, 19in diameter spacecraft, as seen in the mock-up in Fig. 1. It will run AX.25 1200bps with




Fig. 2: The Japanese Amateur Radio League's (JARL) FUJI satellite command station

require no more than 1W (0dBW) to a simple quarterwave ground plane (2.15dBi). Or for even better results, a simple turnstile antenna should work well.

Because spread spectrum techniques are relatively unknown in amateur radio, NPS intend to make details available. and continuous operation of both the 'JD' digital and 'JA' analogue transponders.

That's the lot for this look at amateur radio in orbit, see you next time.

E N D



This month David Butler G4ASR has news of recent openings via tropo, aurora and Sp-E on the v.h.f. bands. There's also details about Sp-E propagation and how you can use it to make long distance contacts on the 144MHz band. If you're a 50MHz operator you can read about the many Russian expeditions taking place this summer.

This month I've news of recent openings via tropo, aurora and Sp-E on the v.h.f. bands. There's also details about Sp-E propagation and how you can use it to make long distance contacts on the 144MHz band. If you're a 50MHz operator you can read about the many Russian expeditions taking place this summer.

During the period April 27-28 there was some good tropo conditions to Scandinavia and to the far north of the UK. But other than that, the v.h.f. bands have been generally uninspiring.

The operator at OZ1BUR (J046) was reported to have worked over 100 G-stations on the 144MHz band during the evening of April 27. Conditions were also good on the 430MHz band and many contacts were being made into DL, ON and PA. Other notables included OZ9FW (J065) and OZ9IT (J046).

By the evening of April 28, the north-south path was giving the best results and v.h.f. operators in central England reported 'rockcrushing' signals on the 144MHz band from a number of GM stations including GM4IPK (1099) and GM0ILB (IP90) up on the Shetland Isles. Over in the rare locator square of 1097 the stations of GM1TDU, GM4NHI and GM7EEY/M were kept busy giving away contacts

#### Auroral Openings

I've had reports of a number of auroral openings during April. At my QTH I noted events on April 4, 5, 6, 8, 9, 13 and 21. The event on April 4 without doubt being the best of the period.

Reports indicate that the event started around 1600UTC. It continued for some four hours before fading out at 2000UTC.

A second phase commenced at 2200UTC.

This rumbled on through the night with auroral signals still being heard at 0700UTC the next morning

Activity during the main event was quite high with many QSOs being made on the 50MHz and 144MHz bands. Contacts were made all around the UK on the 50MHz band, and a number of operators also reported making contacts with OH3MF, SM3JGG, SM7BAE and SM7FJE.

Up on the 144MHz band, one of the loudest stations to be heard was GM4IPK (IP90) located on the Shetland Isles. He is using a group of four 9-element OZ5HF Yagis to good effect.

Highlight of the event however, was UZ2FWA (K004) who was putting in a tremendous c.w. signal. He was worked by many operators around the UK.

Other stations of note included LA2PHA (J038), OZ8ZS (J055), SM4HFI (JP70), and SM7ATL (J086). There was also OH1AWW (KP10), OH2BNH (KP20), YL2MB (K027) and the usual crop of DL, ON and PAs.

The event on April 5 was relatively unexciting. If you were prepared to dig deep, a small number of LA and SM stations could be found. Other events during the month were fairly weak and mainly of the 'Scottish' type.

"What luck!" reports
Gavin Stirling GM7LVI
(Edinburgh). Being a student
in Aberdeen, Gavin normally
misses most auroras but
because of the Easter
holidays he was fortunate to
catch the event on April 4.

After dashing up the road to borrow a Morse key from a friend, he put out a call at 8w.p.m. and was immediately called by an OZ station. Unfortunately he was sending too fast and Gavin couldn't remember the Q-code for slow down. (It's QRS by the way).

By the time he had found the information (from a local station on f.m.) the OZ had disappeared. After a few CQ calls he got a reply from GI40WA and his first ever c.w. auroral contact was in the log. Gavin says the bug has now bitten and the c.w. will be improved.

Good luck Gavin with the c.w. Keep it up and then you'll discover how easy it is to work the real DX!

#### Sporadic-E

During the summer months, especially between May to August, the E layer of the ionosphere becomes charged up. Patches or 'clouds' of ionised metals sporadically form (hence the name Sporadic-E) creating a reflecting 'mirror' at a height of approximately 110km.

Signals, sometimes as high in frequency as 220MHz, can be reflected off these clouds to create spectacular openings on the v.h.f. bands. When Sp-E appears on the 50MHz band, it's normal to find one-hop signals on an almost daily basis from stations up to 2000km away. The number of openings on the 144MHz band will be much less, but the skip distance will be generally the same.

On the 144MHz band most openings (but not all) will be to the south-east of the UK. So keep a look out for stations in EA, HG, I, IS, IT, YU and 9H. And, if you're lucky enough you might even hear Seghir 7X2DS (Algiers) who is now active on s.s.b. and c.w. from locator JM16SP.

Conditions on the 144MHz band during the 1992 Sp-E season were not very good. Despite this, there were many auroras to compensate.

Looking back in the log I noted only six openings at my QTH. Contacts were made with Italy on May 30, June 6 (two openings) and June 7.

On June 22 I made 103 s.s.b. contacts in 100 minutes with stations in 9 countries. These included 60 x YU, 17 x I, 12 x 0E, 5 x DL, 4 x SP, 2 x HG, LZ, SV and YO. On the following day c.w. contacts were made into Russia with RA3LW and UC2CBZ. Note the predominance of stations to the south-east. On the 50MHz band you'll hear signals from all over Europe, sometimes all at the same time!

If you're really clued up, you'll be looking for the real DX from other continents such as Africa, Asia, South America and North America. Looking at the log book I noted many Sp-E openings during June and July with stations around Europe.

Contacts were also made with stations in other continents. These included CN, EH9, OD, TA, VE, W, ZC4, 4X4, 5B4 and 9K2. So, don't forget to look out for mixed-mode propagation such as Sp-E extending into the trans-equatorial (t.e.p.) path. Typically, contacts can be expected with stations in Southern Africa and South America.

OK, so now you know what to expect. But when will it happen and what preparations should you make?

Although I'll concentrate on the 144MHz band, it's worth remembering that openings on the 50MHz band are exactly the same. However, they occur about 20 times more frequently and are of longer duration. The general exception to is the mixed-mode propagation path where openings can be quite short maybe 10 minutes or so.

As I've already mentioned, most openings will occur during the summer months of June and July. Statistically the best times to listen on the band will be between 1100-1300UTC and 1700-2000UTC.

#### Seconds To Hours

Openings can last literally from tens of seconds (most likely meteor enhanced though) through to a few hours. Normally the opening will be 10-20 minutes in duration, giving you sufficient time to point the antennas in the right direction.

I've briefly mentioned already that most of the openings will be to the south-east of the UK. So, if you park your beam on a great-circle heading of 140°, you won't be far out.

However, always be aware that openings can be in totally different directions. The easiest way to sense this and to monitor the rise in maximum usable frequency (m.u.f.), is to listen on the lower frequency bands.

Start on the 28MHz band and note all the stations and beacons you can hear. This will give you a good idea in which direction (or directions) the propagation path lies.

Now move up to the 50MHz and/or 70MHz bands and repeat the exercise. Signals should be heard in the same general direction. While listening on the 28MHz and 50MHz, bands you should make a mental note of the location of the stations being heard.

As the m.u.f. rises towards the 144MHz band, the skip distance on the lower frequencies decreases. So, for example, if you initially hear 50MHz stations in OK, then DL and then PA you know that the m.u.f. is on the way up and it's time to listen on the 144MHz band.

Some people also like to monitor Band II f.m. frequencies and beacons on the 144MHz band. Personally, I think this is a waste of time and you won't go far wrong by monitoring the calling frequency on 144.300MHz.

Apart from directly monitoring the band, you may also find it useful to keep a note of the sun's geomagnetic activity. And keep an eye on the weather maps too.

Some 'experts' claim that a K index of 3 or less is required for the formation of Sp-E. Jet streams, upper ridge patterns and thunderstorms are weather features which, although at a much lower height (10km) than Sp-E (110km), have also been suspected as being a trigger for this mode of propagation.

#### A Few Surprises

Normally most contacts will be made on s.s.b. But don't

discount using f.m., as this mode can provide a few surprises.

Not many operators use c.w. during these type of openings. Despite this, it's useful when working stations who can't speak English!

The important thing to

thing to remember though, is that the distant station must understand what you're saying. You must be clear and concise and know what you want to say. Don't use 'fancy' phonetics.

Some operators like to tune around the band and then call any DX station they hear. Personally, I prefer to call CQ and see what comes back.

Even if you run low power I believe the latter method will give you more contacts. Try it and see!

#### The 50MHz Band

Now it's time to look at 50MHz in detail. But, apart from the auroras that I've already mentioned, very little in the way of DX was reported on this band during April.


One solitary Sp-E opening on April 27 between 1430 to 1630UTC was all that appears to have occurred. Terry Chaplin G1UGH (J002) reported making five s.s.b. contacts with stations in Malta, a similar number in Italy and S59AM in Slovenia.

Dave Storrs G8GXP (1093) worked a handful of Italian stations and was also fortunate to find SV10E. Many other operators also reported working 9A2MP in Croatia.

Now I've got news of some expeditions and other 50MHz activity that will be taking place this summer. Stations to look out for during Sp-E openings include C31HK (Andorra), JW5E (Svalbard), JX3EX (Jan Mayen), HV4NAC (Vatican City), OD5SK (Lebanon), RA3A (Russia).

Others include: UC2AAA (Belarus Republic), UL8GC/RL2B (Kazkhstan), and UW0ST (Asiatic Russia). There's also 7X2KT (Algeria), 9K2USA, 9K2WR and 9K2ZR (Kuwait).

In addition to the fixed stations which I've just mentioned, there will also



be a number of expeditions. Larry Khavronin UC2AAA will operate from the southeast corner of Belarus (K051) during early June using the callsigns EW8/UC2AA (correct call sign!), UV8/UC2AAA and EV80

Last month, I gave details of the proposed activity by DL5BAC and DL9YE from the Belarus Republic. This expedition is now scheduled to run between June 20 and July 3 on both the 50MHz and 144MHz bands.

It has been rumoured that the Ukrainian club station UT4UXU has applied for a 50MHz permit. They may possibly be QRV soon.

Finally, there's news from Derrick Dance GM4CXP who mentions that he has 'signed up' for a Lithuanian expedition LY93BDX between July 24 to August 4. Further news of this multi-band activity next month.

#### Moonbounce

You'll recall the original 10GHz moonbounce e.m.e. tests (see May issue of *PW*) carried out by Charlie G3WDG and Petra Suckling G4KGC. Well, they've been at it again and a number of improvements have been made to the system.

Elevation and azimuth read-outs have been fitted to the 3 metre diameter dish. The antenna can now be controlled from the comfort of the shack.

A new low-noise amplifier, a waveguide version of the WDG004 preamplifier, has been fitted reducing the overall receiver noise figure to 0.85dB. Tests were carried out on April 2/3 when the moon was at perigee.

By the way, 'perigee' means the closest point a body orbiting the earth comes to the earth. The opposite of this is apogee which is the most distant point from the Earth for a body orbiting the earth. Fig. 1: A QSL

Swedish station

SM4DHN, who

part with the

e.m.e. tests in

G3WDG and

G4ZKCG.

has been taking

conjunction with

card from

Signals are theoretically 2dB stronger when the moon is at perigee compared to apogee. That's not the full story of course, and the best e.m.e. conditions are when full moon, night-time, perigee and a high northerly declination all coincide. Incidentally this won't happen until 1999/2000!

Charlie G3WDG reports that his own echoes (running 22W output) were much stronger at perigee. Charlie calculates that they should have been audible with only 10W output.

Following a brief c.w. QSO with SM4DHN on April 2, a long test was set up with WA7CJO (Arizona) on April 3. It was arranged that he would transmit at power levels of 300W, 100W, 50W, 25W and 10W.

During the tests, at the QTH of G3WDG/G4KGC signals could be copied down to the 25W level. The American station was barely detectable at 10W, nearly 15dB down on the 300W level. This means that it should be possible to copy WA7CJO on a 1.2M dish antenna.

Well, that's the lot for this month. Don't forget that photographs of your shack, antennas or any v.h.f. activity are especially welcome. Other pictorial items such as QSL cards, awards, certificates etc. are also required. They will all be returned to you. Please send your news to me at: 'Yew Tree Cottage', Lower Maescoed Herefordshire, HR2 OHP or via packet radio @ GB7MAD (the new BBS at Madley Satellite Earth Station) or via the DX Cluster system.

E N D

# 'RadCom

Radio Communication is internationally recognised as one of the world's leading journals for the radio amateur and short-wave listener. Published monthly by the Radio Society of Great Britain, it is circulated exclusively to members of the Society and carries wide

ranging and authoritative articles,

technical reviews and data essential to those seeking to keep themselves briefed on the most up to date developments in the hobby. Regular columns cater for HF, VHF/UHF, microwaves, satellite, data transmission and QRP enthusiasts. Regular constructional articles are supported by a PCB service.

#### JOIN THE RSGB TODAY

Membership services include a QSL Bureau, advice on planning permission for aerials and EMC problems, discounts on books and much, much more!

#### FOR YOUR FREE 'RadCom'

(Now 100 Pages Every Month! Many in Colour)

and a membership pack, post the coupon today, or

#### CALL 0707 659015

P = PLEASE SEND YOUR PUBLICITY PACK	. — — -
Name	***************************************
Call Sign	**********
Address	
	······ A
PW	$\Delta$
To <b>RADIO SOCIETY OF GREAT BRITAIN</b> Lambda House, Cranborne Road Potters Bar, Herts EN6 3JE	RSGB

#### SOLAR PANELS

Special offer: 12" x 6" 12v 80mA Asi pre-wired panels. 1 - £4.50 5 - £18.00 + £1.50 P&P per order

Info sheets - 2 x 1st class stamps

Many other sizes/output panels available. Wind generators 25-250W Solar Chargers made to your specifications All standard sizes in stock.

Orders/info from R.KEYES, KEY SOLAR SYSTEMS, 4 GLANMOR CRESCENT, NEWPORT, GWENT NP9 8AX.

THE INTERNATIONAL GROUP FOR APT, HRPT, ETC. INNOVATIONS, CONSTRUCTION, HARDWARE, SOFTWARE

#### REMOTE For All **IMAGING G**ROUP®

JOURNAL PUBLISHED QUARTERLY WEATHER SATELLITE

For a Free Information Pack and Membership details send a large SAE to the Membership Secretary, Ray Godden, Rig-Sub, P.O. Box 142, Rickmansworth, Hertfordshire, WD3 4RQ, England

AERIAL EQUIP. Army lightweight 27ft telescopic mast manual operation 5ft closed suitable whip or long wire. £48. Accessory kit. £12. U.H.F. Helical monopole 600/950 Megs in fibreglass ass 31" by 4" dai. by Seimens. £18. DUMMY LOAD RES. 300 ohm 100 watt non inductive supplied in sets of 6 with clips. £16.50. VARIAC GENERAL PURPOSE 240/270v at 2 amps for int mounting new. £26.50. REMOTE BEARING IND. Desyn type for 24v DC give full 360' Ind suitable Ae or Wind direction Ind Tx unit & Rx supplied with info. £19. VOLTMETER ELECTROSTATIC A.M. standard portable unit reads 6 to 18Kv DC in carry case. £28:50. ADVANCE FREQ COUNTERS TC.8 bench unit freq to 32 Megs 7 digit for 240v old but good quality unit tested with book. £34.50. **HEAD & MIKE SET** Amplivox with boom mike 100/500 ohm modern style in grey new condition. £25, also old DLR.5 phones. £7.50. Hand mike No. 3 carbon. £5.50. MORSE KEYS. Army adjustable. £8.50, AMMETER. M.I. Mil Patt for panel mt 2 to 10 amps 50c flg dia 3¼" new. £7.50. TABLE CASE ASS modern style inst case with drop down front ext size 17½ x 5 x 10" was used as p.u. load contains fan comp type 4%" 18/30v DC, 13 x 4mm insul term, 3x min swts, 24x misc. W.W. res, LEDs etc new condition. £18.50. CT542 FM DEV & MOD Meters 3/300 Megs good condition with info for callers at £25.

Above prices are inclusive, goods ex equipment unless stated new

A. H. SUPPLIES

Unit 12 Bankside Works, Darnali Road, Sheffield S9 5HA Phone: (0742) 444278



FROM BARKER AND WILLIAMSON INC MODEL £89.50 inc. VAT +£3.50 p+p

Designed for Apartments — Motels — Vacations
Quick Simple Installation, Operates on 70cms, 2, 6, 10, 15, 20, 30 and 40 metres. All coits supplied. Folds to only 22½ inches long. Weighs less than 2lbs. Supplied with 10ft. RG 58 coax and counter poise. Stainless steel whip extends to 57 inches. Handles up to 300 watts. VSWR -1.1.1 when luned.

COMMERCIAL QUALITY COAX SWITCHES as supplied to the BBC. Portable and permanent aerials — HF + 2m + 8m filters. Linear amplifier plate and filament chokes.


THE WORLD FAMOUS BAW AIR WOUND INDUCTOR STOCK and much much more in the BAW catalogue. Send 50p to the appointed UK distributor for your copy

#### IL Tame ENGINEERING LTD

Woeful Lake, Sherborne, Gloucestershire, UK GL54 3PR. Tel: 0451 844237 Fax: 0451 844253

Our stockists include Waters & Stanton, Dee-Comm,





Send long S.A.E. for price list or visit agents at Ham Radio Store, Hendon

Jaycee in Scotland

- hand mics - extension mobile speakers from £5.50 Ring and speak to: ELAINE · SIMON · ANGELA · WENDY

#### HEATHERLITE MICROPHONES

75 St Catherines Drive, Leconfield, North Humberside HU17 7NY Telephone: 0964 550577

This month Roger Cooke G3LD1, looks at two new books before bringing you the latest news of another packet group.



Fig. 1: Joe Kasser G3ZCZ/W3 with Jim Stone 4X1RU, and myself centre, seen at the last year's Amsat Colloquium at the University of Surrey.

Two very good, tutorial style books about packet have been published recently. The first of these books is NOSINTRO TCP/IP Over Packet Radio, An introduction to the KA90 Network Operating System by lan Wade, G3NRW.

To the average packet user, TCP/IP has always been shrouded in mystique. Admittedly, it's a professional networking tool, and most amateurs have been dissuaded from trying it due to the lack of instructional information.

Look no further than this hands-on operational book. For the beginner, lan describes all terms and operation. There's not one page of solid text in the book, as these can be quite discouraging to the newcomer!

Two chapters deal with the principles of NOS, including TNC parameters, clients and servers. Then there's a full hardware checkout of your own system. The third chapter, is installation of the software and then learning before going on-air.

#### **Jargon Explained**

Jargon, such as FTP and POP, PING and HOP, are all explained in full. Once you're familiar with the system, Ian explains how to set up your own files and put the system on the air.

The book has 40 pages of appendices, containing valuable reference material. lan's advice is to speed-read first, then take a more leisurely read, possibly making notes along the way.

The software is available from lan. But PLEASE include a formatted 3.5 inch HD disk with return mailer PLUS return postage. This book providing information about a growing networking protocol, is available from the PW Book Service, at £11.50 plus £1 p+p UK (£1.75 p+p overseas).

The second book is Basic Packet Radio by Joe Kasser G3ZCZ/W3, (Joe is shown in Fig. 1). Printed and published in the USA, the book is now available from the *PW* Book Service, at £19.95 plus £1 p+p UK (£1.75 p+p overseas).

The book is practical and leans heavily toward Lan-Link written, of course, by Joe. There are some 150 pages devoted to the set-up and operation of Lan-Link.

The first few chapters describe how to get started, and to get the best from a BBS, and international mail. However, I feel that the F6FBB server could have been given more space. This software is rapidly gaining popularity and the servers are not used to their fullest extent.

Joe discusses DX-Clusters, some of the more commonly used servers, such as REQDIR and REQFIL. There is an area devoted to Elmer, a Smart-server supplied with Lan-Link. This is an interactive program, in which responses from the program allow the user to obtain information almost as if talking to the sysop.

Both books are a very valuable addition to

anyone's book shelf and I am very pleased to add them to mine.

#### Kent Packet Group

The Kent and Essex Packet group (KEPAC) is the latest to be featured here. And it's thanks to Stan G4EGH @ GB7ICE for the information.

The initial aim of the group is to set up four nodes, at present two are in service. The node alias's represent KEPAC, N, S, E, or W

The first node to go into service, was KEPS22 located near Wrotham in Kent, KEPE22 is located at Minster, on the Isle of Sheppey. Node KEPN22 is planned and awaiting equipment, and will be located in South Essex, some 100m above sea level. The other node, KEPW22, will be at Barnehurst, about 8km west of the south end of the Dartford tunnel.

The group is young, with the usual problem of funds But there's no lack of enthusiasm, judging by the progress so far...!

When the group has been formally adopted, the members will be consulted for requirements, in order to plan for the future. For the moment however, the efforts are being concentrated into supplying user links, as distinct from BBS mail forwarding routes.

The group is currently run by a 'caretaker committee'. This consists of **Jim G6FCL**, and the secretary is **Kurt G7NCV**.

#### **Unusual System**

I've also had news of an unusual system that relies upon the 'Bratrush Six' transceiver. These transceivers run just 0.5W a.m. on the 50MHz band, and employ a super-regenerative receiver.

The transceiver service area is only 3 or 4km at most. So nodes, linked on 70MHz a.m. are provided to interlink the clusters, with gateways out to the normal network frequencies. Completing the LAN are three private BBSs, all running FBB5.14d software, and handling only mail to/from the sysop.

Well, that's it for another month. Keep the news coming, it really is appreciated. Contact G3LDI @ GB7LDI - QTHR - or (0508) 70278.

73 and Happy Packeting!



Stuck for space? Why not try this small Handipacket from PacComm?

E N D

#### **ELECTRONICS VALVES** & SEMICONDUCTORS

Phone for a most courteous quotation

081-743 0899 Fax: 081-749 3934 Telex: 917257

We are one of the largest stockists of valves etc, in the U.K.

COLOMOR (ELECTRONICS) LTD.

Why pay over \$200 to join in the fun of the latest HF PACTOR Why pay over \$200 to join in the fun of the latest HF digital mode? This user friendly system includes all the unique PACTOR features like data compression, Memory-ARQ and automatic 100/200 Baud operation. Pactor is much better on HF than Packet Radio. Complete RX & TX system for IBM PC/AT (286 or faster)

AMTOR + PACTOR + RTTY

Modem and G4RMK software: ONLY \$129 PACTOR to your existing BMK-MULTY: ONLY \$35 State callsign, disk size, and 9 or 25 pin RS232 Also available: CW, FAX, SSTV, TUNER

GROSVENOR SOFTWARE (PW)

2 Beacon Close, SEAFORD, East Sus BN25 2JZ. Tel: (0323) 893378

#### Adapt-A-Mast

- Lifts to 25ft Wall mounting
- · Complete with all brackets, cable and winch
- Accepts 2in stub mast
   Adaptable to tilt-over
- · Available bare steel or hot dip galvanised BS729
- Simple four bolt installation

Only £150 (self finish) £180 (galvanised)

Call 05055 3824

TENNAMAST SCOTLAND **81 MAINS ROAD** 

**BEITH, AYRSHIRE KA15 2HT** 

**G6XBH** G1RAS **G8UUS** 

#### VISIT YOUR LOCAL EMPORIUM

Large selection of New/Used Equipment on Show

AGENTS FOR:
YAESU • AZDEN • ICOM • KENWOOD • ALINCO Accessories, Welz Range, Adonis, Mics, Mutek Pre-Amps Barenco Mast Supports, DRAE Products, BNOS Linears & PSU's \* ERA Microreader & BPS4 Filter, SEM Products \*

\* Full range of Scanning Receivers \*

AERIALS, Tonna, Full Range of Mobile Ants, Jaybeam BRING YOUR S/H EQUIPMENT IN FOR SALE

JUST GIVE US A RING

#### Radio Amateur Supplies

3 Farndon Green, Wollaton Park, Nottingham NG8 1DU Off Ring Rd., between A52 (Derby Road) & A609 (likeston Road) Monday: CLOSED. Tuesday-Friday 10.00am to 5.00pm. Saturday 9am to 4pm

Tel: 0602 280267



#### LATEST CATALOGUE

Send £1 for our glossy 34 page catalogue, which you will receive back by return of

- \* Multi-standard
- TVs & VCRs Satellite
- Signal Strength Meters
- Equipment
- Rotators
- Amplifiers

Accessories



11 Kent Road,

Parkstone, Poole, Dorset BH12 2EH.



#### THREE BAND SSB/CW RECEIVER: £58.30

- 10, 12 & 15M Bands Printed and punched front panel. All aluminium case "S Meter" Slow-motion Dial
   SL6440 Mixer
   Active Filter
   1W AF output for 'speaker or 'phones · very sensitive · wide dynamic range · Matching transmitter kits available to enable
- expansion into transceiver . Modules also available ready built. DXR10 Receiver kit (£27.50) + DCS2 Meter kit (£10.90) + HA10R Hardware (£19.90) = £58.30

#### MONO BAND SSB/CW RECEIVER: £48.70

· Easy to build · Printed and punched front panel. · All aluminium case · "S Meter" · Slowmotion Dial • FET Balanced Mixer • 1W AF output for 'speaker or 'phones • Matching transmitter kits available to enable expansion into transceiver • Available for 20/30, 40, 80 or 160M amateur bands + 5.45MHz HF

Airband. . Modules also available ready

DcRx Receiver kit (£16.90) + DCS2 Meter kit (£10.90) + HA80R Hardware = £48.70



When you build a HOWES kit, you know that you are dealing with well designed equipment that has full technical support, and a wide range of matching accessory kits to enable you to build up your station in easy stages!

#### Mail Order to: Eydon, Daventry, **Northants NN11 6PT** Tel: 0327 60178 **ACTIVE ANTENNAS** Assembled

AA2	150kHz to 30MHz Broad-band, IP3 +38dBm	£8.90	£13.90
AA4	25 to 1300MHz Broad-band neat, compact antenna	£19.90	£27.90
AB118	High Performance VHF Air-band Antenna	£18.80	£25.90
ACCES	SORIES		
DFD4	Digital Read-out for superhet radios	£49.90	£69.90
CTU30	All HF bands + 6M ATU for receiving or 30W TX	£39.90	£46.90
CV100	Adds Medium & Shortwave to VHF scanners	£27.50	39.90
TRANS	MITTERS		
CTX	40 or 80M Band versions very popular QRP TX	£15.50	£22.90
MTX20	20M 10W CW TX - work the World!	£29.90	£39.90
AT160	Dual Band 80 & 160M AM/DSB/CW .5 to 10W PEP	£39.90	£62.90
HTX10	10 & 15M SSB/CW Exciter (matching PA etc. available)	£49.90	£79.90



**SUPER** RECEIVER ACCESSORY!

#### **DUAL BANDWIDTH AF FILTER: £29.80**

• Hot up your radio's selectivity • Sharp SSB/Speech filter with faster roll-off than IF crystal filters! • 300Hz bandwidth CW filter • Printed and punched front panel • All aluminium case • Simply connects between radio and external 'speaker or 'phones • Suits all general coverage receivers and transceivers • Excellent receiver upgrade!

ASL5 Filter Kit (£15.90) + HA50R Hardware (£13.90) = £29.80

PLEASE ADD £4.00 P&P, or £1.50 if only ordering electronic kits.

HOWES KITS contain good quality printed circuit boards with screen printed parts locations, full, clear instructions and all board mounted components. Sales, constructional and technical advice are available by phone during office hours. Please send an SAE for our free catalogue and specific product data sheets. We have lots more kits in the range! Delivery is normally within seven days

73 from Dave G4KQH, Technical Manager.

Peter Shore reports on the month's broadcasting on the short wave bands.

What benefits accrue to countries which spend the equivalent of millions of pounds on a broadcasting service which goes overseas? It's a question taxing several governments at the moment, notably those in Stockholm and London.

ownote

Radio Sweden faces a cut of up to one third of its operating budget of around 45 000 000 Swedish kroner (£4.5 million) which could severely curtail its output, including the ending of some of its language services such as French and Spanish. The station's English service has a reasonably faithful following, particularly to its weekly Mediascan programme, hosted by George Wood

But does this following think highly of Sweden as a result of listening to the station, and can it influence opinion makers? The point is debatable, for while it is pleasant for listeners like you and I to tune in to find out what is happening in Sweden, I doubt whether Warren Christopher, US Secretary of State, or Douglas Hurd, the British Foreign Secretary, ever tune in.

So why should the Swedish government continue to support an English service, or any other service? There may be a case for retaining Swedish for Swedes abroad, and the Estonian and Latvian services, however, and these are unlikely to close.

Another station which can count listeners amongst cabinet ministers and prime ministers the world over is our own BBC World Service. Its budget, from the Foreign Office, is around £170 million.

#### World Service Funding

World Service funding for the three years from 1994 to 1997 is currently being discussed. And, as part of overall savings to be made by all government departments, the Foreign Office wants to lop somewhere between £8 million and £13 million from the World Service's annual budget.

Members of Parliament are protesting against the proposals and an unprecedented number - more than 260 - signed an Early Day Motion at the end of April. This action gained quite significant coverage in the British press, including some very supportive leaders.

As a result of one leader in the London Evening Standard, a Foreign Office Minister was moved to respond. The Minister stated that the World Service's budget has increased significantly in the past few years and that efficiency has improved so much that cuts of the order suggested would not make a great impact. Time will tell whether this is the case!

Radio Vilnius in Lithuania continues to have problems affording Russian transmitter hire as the price keeps going up! The station has now cut back considerably and mostly uses its own low-powered short wave transmitter which radiates just 50kW.

The current schedule of Radio Vilnius is: 1900-1930 in English on 9.71; 2100-2130 in Lithuanian on 9.71; 2130-2200 in English, also on 9.71; 2300-2330 in English, also on 9.71; Monday to Friday only, on 11.75 MHz and 2330-0000 on Saturday and Sunday in Lithuanian on 11.75 MHz.

But it is not all doom and gloom this month, for there's news of a new English language service from the overseas service of Tajik Radio in the former Soviet Republic of Tajikistan. Radio Tajikistan already operated an overseas service in the Dari and Persian languages, and added English at the beginning of May.

The station announced that English would be heard at 2145 local time (1745 GMT), presumably on the

existing external service frequencies of 4.635 and 7.245 MHz. If you hear this station, please drop a line to me at the *PW* Editorial Offices

#### Radio Australia

Radio Australia's summer schedule has suggestions for listeners in Europe including 0730-0900 GMT on 21.595 MHz; 0900-1300 on 21.725; 0730-0830 on 15.24; 1430-1800 on 9.56 and 13.755 and 1800-2300 on 5.88 and 7.26 MHz.

Correspondent Laurence Mason in Hassocks, West Sussex reports good reception on the 13MHz frequency during the afternoon throughout the winter months. Perhaps this will continue during summer in the northern hemisphere.

Radio New Zealand has introduced a new frequency for the Pacific, using its new antenna array which can work on frequencies as low as 6MHz. The station now uses 6.035MHz between 1650 and 2130 GMT.

Bulgaria may soon be using two out-of-band frequencies following tests in April. Keep an ear on 15.675 and 15.72MHz during the European daytime for a signal from one of the 50kW transmitters the station owns.

Radio Korea is now being heard more clearly in Europe as a result of the introduction of relays from the BBC's Skelton transmitting station near Penrith in Cumbria. The programmes are fed from Seoul by satellite and then relayed on 6.035MHz between 2030 and 2230 GMT, with English heard daily at 2030, followed by French and then German.

English to Europe from Korea is also heard at 0800 on 7.55 and 13.67MHz, direct from Asia. Radio Korea is also relayed by Radio Canada to North America. from the Sackville transmitting station.

#### **Changed Frequency**

The World Service of the Christian Science Monitor changed some frequencies at the beginning of May. European transmissions are now heard at 0600-0800 on 9.87 and 9.84MHz; 0800-1000 on 11.705; 1400-1600 on 15.665; 1800-2000 on 17.51 and 15.665; 2000-2200 on 15.665 and 17.51 and 2200-0000 on 15.665MHz.

Radio Portugal, report that they have changed frequencies. The new frequencies are: Europe 9.870MHz at 1800UTC, Middle East 21.515MHz at 1430UTC, and Africa on 17.900MHz at 1900UTC. Services to the Americas are as previously announced.

A while ago I mentioned that basic equipment could often work very well for international reception, a view heartily endorsed by Laurence Mason. Laurence wrote to say that he has listened on less expensive domestic equipment for the last 40 years.

Laurence spent 20 years repairing the Soviet-made Astrad and Vega radios as a profitable hobby. He still has quite a collection of old sets and unused spare parts, together with circuit diagrams and p.c.b. plans. Laurence says that anyone seriously interested in these sets would be welcome to anything he has, as he is no longer able to undertake repair work. If you are interested, contact Laurence on (0273) 844414.

And that wraps up this month's tour of the broadcast bands. If you have any comments or suggestions, please drop me a line at the *PW* offices and let me know. Until next time, good listening.

E N D













The PW Shopping Arcade

Welcome to the Practical Wireless 'Arcade'. In this section of the magazine, you'll be able to find all those important services 'under one roof' - just like the shopping arcades you see in the High Street.

Let you eyes 'stroll through' the Arcade every month and you'll find all departments open for business including: The Book Service, PCB Service, Binders and details of other PW Services. Make a regular habit of 'visiting' the Arcade, because in future, you'll have the chance of seeing special book offers and other bargains. And don't forget, this Arcade is open wherever you're reading PW!

#### Services

#### Queries:

Practical Wireless. PW Publishing Ltd., Arrowsmith Court, Station Approach, Broadstone, Dorset BH18 8PW.

We will always try to help readers having difficulties with Practical Wireless projects, but please note the following simple rules:

- 1: We cannot deal with technical queries over the telephone.
- 2: We cannot give advice on modifications either to our designs,
- to commercial radio, TV or electronic equipment.
- 3: All letters asking for advice must be accompanied by a stamped self-addressed envelope (or envelope plus IRCs for overseas readers).
- 4: Make sure you describe the problem adequately, with as much detail as you can possibly supply.
- 5: Only one problem per letter please.

#### **Back Numbers**

Limited stocks of many issued of PW for past years are available at £2.00 each including post and packing. If the issue you want is not available, we can photocopy a specific article at a cost of 85p per article or part of article.

Over the years, PW has reviewed many items of radio related equipment. A list of all the available reviews and their cost can be obtained from the Editorial Offices ar Arrowsmith Court, Station Approach, Broadstone, Dorset BH18 8PW for a stamped selfaddressed envelope.

#### Binders

PW can provide a choice of binders for readers' use. Plain blue binders are available, each holding 12 issues of any A4 format magazine. Alternatively, blue binders embossed with the PW logo in silver can be supplied. The price for either type of binder is £5.50 each (£1 p&p for one, £2 for two or more). Send all orders to PW Publishing Ltd., FREEPOST, Arrowsmith Court, Station Approach, Broadstone, Dorset BH18 8PW.

#### **Constructional Projects**

Components for PW projects are usually readily available from component suppliers. For unusual or specialised components, a source or sources will be quoted.

Each constructional project is given a rating to guide readers as to the complexity.

Beginner: A project that can be tackled by a beginner who is able to identify components and handle a soldering iron.

Intermediate: A fair degree of experience of building radio or electronic projects is assumed, but only basic test equipment will be needed to complete any tests and adjustments.

Advanced: A project likely to appeal to the experienced constructor. Access to workshop facilities and test equipment will often be required. Definitely not for the beginner to attempt without assistance.

#### Mail Order

All items from PW are available Mail Order, either by post or using the 24hr Mail Order Hotline (0202) 659930. Payment should be by cheque, postal order, money order or credit card (Mastercard and Visa only). All payments must be in sterling and overseas orders must be drawn on a London Clearing Bank.

#### **PW PCB Service**

Enquiries, orders and remittances should be sent to: Badger Boards, 87 Blackberry Lane, Four Oaks, Sutton Coldfield B74 4JF. Tel: 021-353 9326, marking your envelope PW PCB Service. Cheques should be crossed and made payable to Badger Boards. When ordering please state the

article title as well as the board number. Please print your name and address clearly in block capitals and do not enclose any other correspondence with your order.

We have talked to Badger Boards about the club and group discount on orders, and they are happy to continue this service. Club secretaries and group leaders should contact Badger Boards direct for the new discount rates.

Please allow 28 days for delivery.

Board	Article (Project) Title	Issue		
WR314	UHF Pre-Amplifier	Dec 92	C	
WR313	10MHz Transmitter	Nov 92	Ä	
WR312	Receive/Mixer (Getting Started)	Nov 92	2	
WR311	Oscillator BFO (Getting Started)	Sept 92	F	
WR310	1.2GHz Pre-scaler	Aug 92		
WR309	Volt Reg/Divide by 100	Aug 92	BA	
WR308	TTL 1MHz Oscillator (Getting Started)	July 92	≥	
WR307	Crystal Checker (Getting Started)	June 92	DG	
SET	WR303/304/305/306	Apr 92	Ω	
	Inductance Bridge	1,4,5	m	
WR302	GDO (Getting Started)	Apr 92	Z	
WR301	Challenger Receiver	Feb 92	ВО	
WR300a	OSCAMP Oscillator	Mar 92	Ö	
WR300	OSCAMP Amplifier	Feb 92	Ď	
WR299	Multivibrator (Getting Started)	Jan 92	10	
WR297/298	Additional Beaver boards		ARDS ON	
SET	WR295/296 PW Beaver	Oct 91	ŭ	
SET	WR292/293/294 Chatterbox	Aug 91	_	
SET	WR290/291 Robin Freg. Counter	Aug 91	9	
SET	WR292/293/294 Chatterbox	Aug 91	Z	
WR289	Meon-4 (Control)	Jul 91	0	
WR288	Morse Master	Jun 91	Ŋ	
WR286	Meon-4 (RF PA)	Jun 91	021-353	
WR287	Morse (Speedbrush)	May 91	ယ္	
WR255	Meon-4	May 91	မ	
WR285	Scope Probe PSU	Apr 91		
WR284	Scope Probe	Apr 91	9326	
WR283	Sudden Receiver	Mar 91	Ñ	
WR282	Repeater Toneburst	Feb 91	0	
WR281	High Voltage PSU	Jan 91	71	
SET	WR263/264 +WR276-80	Jul 90	Ô	
	Marland Transmitter	Sep 90	FOR	
WR272	NiCad Recycler	Jun 90		
WR275	Low Voltage Alarm	Jun 90	Jun 90 Jun 90 May 90 May 90 Apr 90 Apr 90 Apr 90 Feb 90 Feb 90 Feb 90	
WR273	Valve PSU	May 90		
WR274	RX Attenuator	May 90	May 90 -	
WR271	Product Detector	Apr 90	0	
WR270	Badger Cub	Apr 90	÷	
WR269	Glynme	Feb 90	$\simeq$	
WR268	Irwell (RF PA)	Feb 90	4	
WR264	Irwell (Relay)	Feb 90	m	
WR263	Irwell (VFO)	Jan 90		
WR267	PW 49'er	Jan 90	-	
WR266	Tuned Active Antenna	Jan 90	20	
WR265	Tuned Active Antenna (PSU)	Jan 90	PRICE	
WR199	Meon 50MHz Transverter	Oct 85	П	
WR161	Marchwood 12V 30A PSU	Jul 83	S	

Please use the order form on page 65 for all items in the PW arcade.

# RGAIN BASEM

#### For Sale

Brand new CBs sale: Jesan KT2202 and Uniden PRO 620 base set. Altai base power mic. Wanted: RTTY board for NRD-525. Light-weight rotator. Log periodic antenna. G4MH mini beam or similar. Tom, Kettering. Tel: (0536) 522007 anytime.

Eddystone models EC10, £75. 730/4, 770/R, 770U/2, £95 each all v.g.c. I still need an 870/AEB35 and Panadapter any model. Also S-meter and round speakers. Mr Lepino, Surrey, Tel: (0374) 128170 or FAX: (0372) 454381.

Farnell oscilloscope DTV20, g.w.o. Dual trace, 20MHz, component tester, x-v-z modes with service manual. £220 o.n.o. Wanted 1947 ZenithTransoceanic suit case receiver and Bush AC3 any condition. Mr Banks. Luton, Beds, Tel: (0582) 419154 evenings.

Hallicrafters Skyrider Defiant SX24, two Cossor oscilloscopes, several boxes of assorted valves, moving coil meters, 1940s utility war-time valve radio, five-valve Marconi leather suit case radio, two Grundig reel-to-reel tape recorders and various other items, offers please. Tel: (0993) 702684.

Heathkit transceiver SB-104A complete. New a.t.u. HC-400L. G5RV antenna. Eddystone RX940 and many kits and components, etc., £500 o.n.o. Exchange for all band QRP station equipment considered. Andrew G4RCY, North Petherton, Somerset. Tel: (0278) 662592.

Write your advertisement in BLOCK CAPITALS - up to a maximum of 30 words plus 12 words for your address - and send it together with your payment of £2.35 (cheques payable to PW Publishing Ltd.), or subscriber despatch label and corner flash to: Donna Vincent, PW Publishing Ltd., Bargain Basement, Arrowsmith Court, Station Approach,

Subscribers must include the despatch label bearing their address and subscription number to qualify for their free

Adverts published on a first-come, first-served basis, all queries to Donna Vincent on (0202) 659910.

Advertisements from traders, or for equipment that is illegal to possess, use or which cannot be licensed in the UK, will not be accepted.
No responsibility will be taken for errors.

#### Kenwood Trio 144MHz

hand-held transceiver with mobile power supply, two battery cases and soft cover, extended range, £130. Tel: (0384) 258549.

PC internal modem card with comms software, £100 o.n.o. Epson FX1050 9-pin wide carridge printer, £130. HP 7475A 6-pen plotter, £100. HP Laserjet, £150. Tel: (0482) 815625

PCSWL and PCFAX by Comar Electronics, brand new, duplicated gift, never used, cost £180 will accept £130. ICS FAX-1 as new 14 months old, can be seen working, £200. G6XNQ, Bristol, Tel: (0272) 615713.

R216 v.h.f receiver 19 -157MHz a.m., f.m, c.w. complete with original mains nower supply unit and manual, £65. Buyer collects/inspects. Tel: (0684)

Racal RA17W (0.5 - 30MHz) valved receiver, in excellent working order, with l.f. converter (12 - 980kHz) in a metal cabinet, photocopy of manual, £150 o.n.o. May take R209/210 receiver in part exchange. Tel: Warrington (0925) 726903.

RCA 88D one owner from new, manual, full set of spare unused spare valves not used to excess, £75. Mr Green, 29 Packman Drive. Ruddington, Notts NG11 6GF. Tel: (0602) 841147

T4188 p.a. unit, Ex-air Ministry, designed for 200W a.m. (600W p.e.p.), pair 4X150s with manual, Roller Coaster input/output tuned. tuning scale meter, case. Buyer collects. 8 x 8 x 12in, £50. Derek, Stratford-upon-Avon. Tel: (0789) 297158.

Tektronix oscilloscopes: Type 453, £250. Type 465B with DM44 multimeter, £500. Tel: 041-942 8263.

Yaesu 767B, 2 years old, excellent condition all modules (144, 50 & 430MHz) fitted, 100W on h.f. Mains powered, £700 off list at £1350. Possible part exchange for Kenwood 790E. Graham GOSUB. Tel: (0525) 840415.

Yaesu FRG-7000 general coverage receiver. Nice condition, must sell to make way for new hobby!, £125 o.n.o. F. M. Wilson, Witney, Oxon. Tel: (0993) 775881 evenings.

Yaesu FT-101E excellent condition, £260 or exchange FT-290 or similar. Allan. Tel: (0246) 824972

Yaesu FT-707, FP-707, FC-707, FV-707DM complete, £550. ERA Microreader MkII with computer terminal for pages of read-out, £150. Part exchange for u.h.f./v.h.f. multi-mode or separates. Harry G4FEQ. Tel: (0977) 552862.

Yaesu FT-902DM, £550. FT-101E, £275, FT-101EX, £275. FRG-7700, £295. Icom IC-210, £150. TR-2200G, £95. YC-601. £100, FT-227R, £195, 2kW linear, £850. 1.2kW, £475. 1kW, £450. 600W, £250. All pristine condition. Richard, Nr Taunton, Tel: (03986) 215 anytime

#### Wanted

3m/5m surplus TVRO dish with or without feed and/or mount. Write with details of price and specs. All respondands acknowledged, w.h.v.? Bill Ward, Kirkela East, Old Road, Elderslie, Scotland PA5 9EH.

B40 or AR88 RX in good condition, good price paid. Tel: (0762) 350027.

Marconi Electra receiver wanted for spares, coils or slugs, valves, etc. Ken GOPZG, QTHR. Tel: (0279) 622154 day or (0277) 625349 evening.

Morse tutor tape(s) to learn Morse, cash or exchange for Icelandic Linguaphone

records (with books) or sell these seperately. Geoff Crowley, Midcvangur 10, 220 Hafnarfjordur, Iceland. Tel/FAX: 010-354 1 650 337.

Normende portable s.w. radio, reasonable price. Tel: 051-648 3031

Racal TA349 linear amp, complete with cabinet and wiring trays. Any Racal table top or picture frame cabinets with vents. Creed 75 teleprinter parts or complete units, manuals. sales info. Nigel Boyd, 2 Church Close, Lower Willington, Eastbourne, East Sussex BN20 9QY.

SEM or KW Zmatch or KW-107 or KW-109. Cash waiting. Richard. Tel: (03986) 215 anytime.

#### Exchange

EX RAF T1154M with Jones plugs, working, requires a.e. meter, for 62 set in good order, required for c.w work. Regret callers only. Item heavy, write first please. T. Heslop, 75 Alder Park, Brandon, Durham DH7 8TJ.

Kenwood TR-2600A 144MHz f.m transciever, c.w., battery charger, instructions, for Scanner HP-2000E or similar h.f band not necessary, cash either way if appropriate. Ron Swinden, Oxon. Tel: (0993) 881116.

Lowe HF-225 fitted with D-225 narrow band f.m. and synchronous a.m. mode detector, as new, boxed, for Medium Format s.l.r. camera or 35mm Leica or Nikon camera. Tel: (0246) 204412.

BARGAIN BASEMENT ORDER FORM PLEASE WRITE IN Please insert this advertisement in the next available issue of Practical Wireless.			
I enclose Cheque/P.O. for £(£2.35) made payable to PW Publishing Ltd.	EXCHANGE		
Name	e e e e e e e e e e e e e e e e e e e		
Address			
Access, Visa and Mastercard accepted	CONTACT DETAILS		
Card number Expiry date of card	FOR ADVERT	(30)	
Signature			
Subscription Number (free ad for subscribers)			(12) Baseme
A photocopy of this form is acceptable, but you must still send in the corner flash as proof of purchase.			1811 7 19











The books listed have been selected as being of special interest to our readers. They are supplied direct to your door. Some titles are overseas in origin.

#### HOW TO ORDER. PLEASE USE THE ORDER FORM ON PAGE 65.

POST AND PACKING; add £1.00 for one book, £2.00 for two or more books, orders over £40 post and packing free, (overseas readers add £1.75 for one book, £3.50 for two or more for surface mail postage) and send a postal order, cheque or international money with your order to PW Publishing Ltd, FREEPOST, Arrowsmith Court, Broadstone, Dorset BH18 8PW. Please make your cheques payable to PW Publishing Ltd. Payment by Access, Mastercard, Eurocard or Visa also accepted on telephone orders to Poole (0202) 659930. Books are normally despatched by return of post but please allow 28 days for delivery. Prices correct at time of going to press. Please note: all payments must be made in Sterling.

#### LISTENING GUIDES

#### AIR BAND RADID HANDBOOK (4th

David J. Smith
Extensively revised & updated
(October 1992). Air band radio listening enables you to listen-in on the conversations between aircraft and those on the ground who control them, and is an increasingly popular and fascinating hobby. A new chapter on military air band has been added. The author, an air traffic controller, explains more about this listening hobby. 190 pages. £7.99

#### AIR TRAFFIC RADIO 8th Edition

Compiled by Ken Davies
Completely revised (early 1992) to
make this a comprehensive guide to **UK** airband communications Frequencies and abbreviations used in UK air traffic control. Where to listen for tower, ground and radar control in civilian and other airports. Includes a section on off-shore oil related use. 72 pages, £4.50

#### VHF/UHF SCANNING FREQUENCY GUIDE (THE)

GUIDE (THE)
This book gives details of frequencies
from 26MHz to 12GHz with no gaps
and who uses what. Completely
revised and enlarged (February 1993), there are chapters on equipment requirements as well as antennas, the aeronautical bands, as well as the legal aspect of listening using a scanner. 156 pages. £9.95

#### DIAL SEARCH 1992/94

UIAL SCANCH 1992/34 George Wilcox The listener's check list and guide to European radio broadcasting. Covers m.w., Lw., Vh.f. & s.w., including two special fold-out maps. Also includes a full list of British stations, a select list of European station, broadcasts in English and 'Making the Most of Your Portable'. 46 pages. £4.25

#### FLIGHT ROUTINGS 1993

Compiled by T.T. & S.J. Williams
This guide was produced with the
sole aim of assisting airband listeners
to quickly find details of a flight, once they have identified an aircraft's callsign. Identifies the flights of airlines, schedule, charter, cargo and mail, to and from the UK and Eire and overflights between Europe and America. 122 pages. £5.95

#### GUIDE TO FACSIMILE STATIONS 12th Edition

Joerg Klingenfuss This manual is the

Joerg Klingenfusch
This manual is the basic reference
book for everyone interested in FAX.
Fraquency, callsign, station name, ITU
country/geographical symbol,
technical parameters of the emission
are all listed. All frequencies have
been measured to the nearest 100Hz.
Included are 300 sample charts and
their interpretation. their interpretation 416 pages. £18.00

#### **GUIDE TO UTILITY STATIONS 11th**

Edition Joerg Klingenfuss

Joerg Kingenruss
This book covers the complete short
wave range from 3 to 30MHz together
with the adjacent frequency bands
from 0 to 150kHz and from 1.6 to
3MHz. It includes details on all types
of utility stations including FAX and
RTTY. There are 19549 entries in the
frequency list and 3590 in the frequency list and 3590 in the alphabetical callsign list plus press services and meteorological stations.
Included are RTTY & FAX press and

meteo schedules. There are 11800 changes since the 10th edition. 534 pages. £24.00

#### HF OCEANIC AIRBAND COMMUNICATIONS 4th Edition

Bill Laver HF aircraft channels by frequency and band, main ground radio stations, European R/T networks and North Atlantic control frequencies 31 pages. £3.95

#### INTERNATIONAL RADIO STATIONS GUIDE BP255

Peter Shore
As in 'Broadcast Roundup', his column in PW, Peter Shore has laid this book out in world areas, providing the listener with a reference work designed to guide around the ever-more complex radio bands. There are sections covering English language transmissions, programmes for DXers and s.w.l.s. Along with sections on European medium wave and UK f.m. stations. 266 pages. £5.95

#### INTERNATIONAL VHF FM GUIDE

7th Edition

7th Edition.
Julian Baldwin G3UHK & Kris
Partridge G8AUU
This book gives concise details of
repeaters & beacons world-wide plus
coverage maps & further information
on UK repeaters. 70 pages. £2.85

#### MARINE UK RADID FREQUENCY

Bill Laver
A complete guide (reprinted January 1993) to the UK s.w. and v.h.f. marine radio networks. Useful information, frequency listings and the World Marine Coastal Phone Stations.

#### **NEWNES SHORT WAVE LISTENING** HAND BOOK

Joe Pritchard G1UQW

Joe Pritchard GTUUWA
A technical guide for all short wave
listeners. Covers construction and
use of sets for the s.w.l. who wants to
explore the bands up to 30MHz. Also
covers the technical side of the hobby from simple electrical principles the way to simple receivers 276 pages. £15.95

#### POCKET GUIDE TO RTTY AND FAX STATIONS (THE) Bill Laver

Bill Laver
A handy reference book listing RTTY
and FAX stations, together with
modes and other essential
information. The listing is in
ascending frequency order, from 1,6
to 26.8MHz. 57 pages. £3.95

#### **RADIO LISTENERS GUIDE 1993**

Clive Woodyear This is the third edition of this radio listener's quide. Simple-to-use maps and charts show the frequencies for and charts since the UK. Organised so that the various station types are listed separately, the maps are useful for the travelling listener. Articles included in the guide discuss v.h.f aerials, RDS, the Radio Authority and developments from Blaupunkt 56 pages. £2.95

#### SHORT WAVE INTERNATIONAL

FREQUENCY HANDBOOK
Formerly the Confidential Frequency
List and re-published in April 93, this
book covers 500kHz-30MHz. It contains duplex and channel lists callsigns, times and modes, broadcast

#### SOUNDS EASY The complete quide to Britain's radio stations Compiled by Ken Davies

A guide to the numerous local radio stations throughout the UK. If you do a lot of travelling this book is invaluable. Itemised by areas, it makes finding your kind of sounds easy. 52 pages. £2.95

#### VHEATHE AIRBAND FREQUENCY

GUIDE 4th Edition
A complete guide to civil & military airband frequencies including how to receive the signals, the frequencies and services. VOLMET, receiver and services, voluntal, received requirements, aerials and much more about the interesting subject of airband radio are included.

123 pages. £6.95

#### **WORLD RADIO TV HANDBOOK 1993**

Country-by-country listing of l.w., m.w. & s.w. broadcast and TV stations. Receiver test reports, English language broadcasts. The s.w.l.s 'bible'. £15.95.

#### **ANTENNAS (AERIALS)**

#### AERIAL PROJECTS BP105

Practical designs including active, loop and ferrite antennas plus accessory units. 96 pages. £2.50

#### ANTENNA EXPERIMENTER'S GUIDE

Peter Dodd G3LDO

Although written for radio amateurs, this book will be of interest to anyone who enjoys experimenting with antennas. You only need a very basic antennas. You only need a very basic knowledge of radio & electronics to get the most from this book. Chapters include details on measuring resonance, impedance, field strength and performance, mats and materials and experimental antennas. 200 pages. £8.90

#### ANTENNA IMPEDANCE

MATCHING Wilfred N. Caron

Proper impedance matching of an antenna to a transmission line is of concern to antenna engineers and to every radio amateur. A properly matched antenna as the termination for a line minimises feed-line losses Power can be fed to such a line without the need for a matching network at the line input. There is no mystique involved in designing even the most complex multi-element networks for broadband coverage. 195 pages. £11.95

#### ARRI ANTENNA BODK (THE)

Antican Book (1965)
A station is only as effective as its antenna system. This book covers propagation, practical constructional details of almost every type of antenna, test equipment and formulas and programs for beam heading calculations. 789 pages. £14.50

#### ARRL ANTENNA COMPENDIUM (THE)

Volume One Fascinating and hitherto unpublished material. Among the topics discussed are quads and loops, log periodic arrays, beam and multi-band antennas, verticals and reduced size antennas. 175 pages. £9.50

#### ARRL ANTENNA COMPENDIUM (THE)

Because antennas are a topic of great interest among radio amateurs ARRL HQ continues to receive many

more papers on the subject than can possibly be published in QST. Those papers are collected in this volume. 208 pages. £9.5

#### ARRI ANTENNA COMPENDIUM (THES Volume Three Edited by Jerry Hall K1TD As the title suggests, this book is the

As the title suggests, this book is the third in the continuing series on practical antennas, theory and accessories produced by the ARRL. The book reflects the tremendous interest and activity in antenna work, and provides a further selection of antennas and related projects you can build can build. 236 pages. £9.50

BEAM ANTENNA HANDBOOK
W. I. Orr W6SAI & S. D. Cowan W2LX
Design, construction, adjustment and
installation of h.f. beam antennas. The nformation this book contains has been complied from the data obtained in experiments conducted by the authors, and from information provided by scientists and engineers working on commercial and m antenna ranges. 268 pages, £7.50

#### **G-QRP CLUB ANTENNA HANDBOOK**

#### Compiled and edited by P. Linsley G3POL & T. Nicholson KASWRI/GWOLNO

This book is a collection of antenna and related circuits taken from *Sprat*, the G-QRP Club's journal. Although most of the circuits are aimed at the most of the circuits are aimed at the low-power fraternity, many of the interesting projects are also useful for general use. Not intended as a text book, but offers practical and proven circuits. 155 pages. £5.00

#### HF ANTENNA COLLECTION

Edited by Erwin David G4LQI

useful, and interesting h.f. antenna articles, first published in the RSGB's Radio Communication magazine, between 1968 and 1989, along with other useful information on ancillary topics such as feeders, tuners baluns, testing and mechanics for the antenna builder. 233 pages. £9.50.

#### INTRODUCTION TO ANTENNA THEORY (AN) BP198

H. C. Wright This book deals with the basic concepts relevant to receiving and concepts relevant to receiving and transmitting antennas, with emphasis on the mechanics and minimal use of mathematics. Lots of diagrams help with the understanding of the subjects dealt with. Chapters include information on efficiency, impedance, parasitic elements and a variety of different antennas. 86 pages. £2.95

NOVICE ANTENNA NOTEBOOK
Doug DeMaw W1FB
Another book from the pen of W1FB,
this time offering "new ideas for
beginning hams". All the drawings are
large and clear and each chapter large and clear and each chapter ends with a glossary of terms. It is written in plain language and you don't need to be a mathematician to build and erect the support structures that are presented in this book. 124 pages. £6.95

#### PRACTICAL ANTENNA HANDBOOK

As the name suggests, this book

offers a practical quide at everything to do with antennas from h f to microwaves. It also has section propagation, transmission lines,

antenna fundamentals and a helpful introduction to radio broadcasting and communication. The book neatly balances a practical approach with the minimum of mathematics, good diagrams and a lively text. 437 pages. £20.95

SIMPLE, LOW-COST WIRE ANTENNAS FOR RADIO AMATEURS W. I. Orr W6SAI & S. D. Cowen W2LX Efficient antennas for Top Band to 2m, including "invisible" antennas for difficult station locations. Clear difficult station locations. explanations of resonance, radiation resistance, impedance, s.w.r., balanced and unbalanced antennas

are also included.

188 pages, £7.50

W1FB'S ANTENNA NOTEBOOK Doug DeMaw W1FB This book provides lots of designs, in simple and easy to read terms, for simple wire and tubing antennas. All drawings are large and clear making construction much easier. There is no high-level mathematics in this book. just simple equations only when necessary to calculate the length of an antenna element or its matching section. 123 pages. £6.95

#### WIRES & WAVES Collected Antenna Articles from PW 1980-1984

1980-1984
Antenna and propagation theory, including NBS Yagi design data. Practical designs for antennas from medium waves to microwaves, plus accessories such as a.t.u.s, s.w.r. an power meters and a noise bridge. Dealing with TVI is also covered. 160 pages. £3.00

YAGI ANTENNA DESIGN
Dr James. L Lawson W2PV
This book is a polished and expanded version of a series of articles first published in Ham Radio following on from a series of lectures by the author, who was well-known as the expert on Yagi design. Chapters include simple Vani antennas Iona antennas effect Yagi antennas, loop antennas, effect of ground, stacking and practical antenna design. 210 pages. £10.95

#### 25 SIMPLE AMATEUR BAND AERIALS BP125

E. M. Noll
How to build 25 simple and
inexpensive amateur band aerials,
from a simple dipole through beam and triangle designs to a mini-rhombic. Dimensions to a receific spot frequencies including the WARC bands are also given. 63 pages. £1.95

#### 25 SIMPLE INDOOR AND WINDOW

Designs for people who live in flats or Designs for people who live in flats of have no gardens, etc., giving surprisingly good results considering their limited dimensions. Information is also given on short wave bands, aerial directivity, time zones and dimensions. 50 pages. £1.75

#### 25 SIMPLE SHORT WAVE BROADCAST BAND AERIALS *BP132* E. M. NoII

Designs for 25 different short wave broadcast band aerials, from a simple dipole through helical designs to a multi-band umbrella. Information is also given on short wave bands aerial directivity, time zones and dimension tables that will help spot an aerial on a particular frequency. 63 pages. £1.95







#### 25 SIMPLE TROPICAL AND MW BAND AERIALS *BP145* E. M. Noll

Simple and inexpensive aerials for the broadcast bands from medium wave to 49m. Information is also given on band details, directivity, time zones and dimensions. 54 pages. £1.75

#### MORSE

INTRODUCING MORSE INTRODUCING MORSE
Collected Articles from PW 1982-1985
Ways of learning the Morse Code,
followed by constructional details of a
variety of keys including lambic,
Triambic and an Electronic Bug with a

528-bit memory as well as a practice oscillator and Morse tutor.
48 pages. £1.25

#### SECRET OF LEARNING MORSE CODE Mark Francis

Updates for the Novice Licence.
Designed to make you proficient in
Morse code in the shortest possible time, this book points out many of the pitfalls that beset the student.

#### SATELLITES

#### NEWNES GUIDE TO SATELLITE TV

Oerek Stephenson This book, the 2nd edition, is a hard bound volume, printed on high quality paper. The author is a satellite repair and installation engineer and the book covers all information needed by the installation engineer, the hobbyist and the service engineer to understand the service engineer to uncerstand the theoretical and practical aspects of satellite reception with dish installation and how to trouble-shoot when picture quality is not up to anticipated reception. Mathematics has been kept to a minimum. 284 pages, £17.95

#### SATELLITE BOOK (THE) - A complete quide to satellite TV theory and

John Breeds This book deals almost exclusively with television broadcast satellites and is a comprehensive collection of and is a comprehensive collection of chapters on topics, each written by a expert in that field. It appears to be aimed at the professional satellite system installer, for whom it is invaluable, but it will be appreciated by a much wider audience – anyone interested in satellite technology. 280 pages. £30.00

# SATELLITE EXPERIMENTER'S HANDBOOK (THE) 2nd Edition Martin Oavidoff K2UBC The book is divided into four main sections - History, Getting Started,

Technical Topics and Appendices. It provides information on spacecraft built by, and for, radio amateurs. In addition, it discusses weather, TVbroadcast and other satellites of interest to amateurs. 313 pages. £14.50

#### SATELLITE TELEVISION A layman's

#### guide Peter Pearson

Peter Pearson
Pictures from space, that's what
satellite television is all about.
Orbiting satellites, 35000km high,
receive TV signals from stations on
the earth and re-transmit them back
again. This book explains all you need To know to set up your own satellite TV terminal at home, dish and accessories, cable and tuner. 73 pages. £1.00

#### SATELLITE TELEVISION

SATELLITE TELEVISION
INSTALLATION GUIDE 2nd Ed
John Breeds
A practical guide to satellite
television. Detailed guide-lines on
installing and aligning dishes based on
practical experience. 56 pages. £13.00

#### WEATHER SATELLITE HANDBOOK

4th edition
Dr Ralph E. Taggart WB80QT
This book explains all about weather
satellites, how they work and how you
can receive and decode their signals to provide the fascinating pictures of the world's weather. Plenty of circuit diagrams and satellite predicting programs. 192 pages. £14.50

#### **AMATEUR RADIO**

#### ALL ABOUT VHF AMATEUR RADID

W. I. Orr W6SAI
Written in non-technical language, this book provides information this book provides information covering important aspects of v.h.f. radio and tells you where you can find additional data. If you have a scanner, you'll find a lot of interesting signals in the huge epan of frequencies covered, 100-300MHz & 50, 420, 902 & 1250MHz bands. 163 pages. £9.50

#### AMATEUR RADIO CALL BOOK (RSGB)

AMATER RADIO CALL BOOK (RSGE 1993 Edition Over 60000 callsigns are listed including El stations. Now incorporates a 122-page section of useful information for amateur radio enthusiasts and a new novice callsign ection. 444 pages. £9.50

#### ARRL HANDBOOK FOR RADIO

AMATEURS (THE) 1993
This is the 70th edition of this handbook and contains the best information from previous issues New for this edition is some information on feedback-loop design information on reedback-loop design for power supplies, a new gel-cell charger project, updates on antenna systems and new coverage of baluns propagation programs are compared and colour SSTV and telephone FAX and colour SSIV and telephone FAX machines are also covered. Finally there's a new section on 'for the workbench' with new projects for the reader to build.

1214 pages. £18.95

#### ARRL OPERATING MANUAL (THE)

Another very useful ARRL book. Although written for the American anthough written for the America.

amateur, this book will also be of use and interest to the UK amateur. Topics covered range from short wave listening through operating awards to repeaters, operating and satellites.

684 pages . £12.95

#### ARRL SATELLITE ANTHOLOGY (THE)

The best from the Amateur Satellite News column and articles out of 31 issues of QST have been gathered together in this book. The latest together in this book. The latest information on OSCARs 9 through 13 as well as the RS satellites is included. Operation on Phase 3 satellites (OSCAR 10 and 13) is covered in detail. 97 pages. £5.95

#### ARRL UHF/MICROWAVE EXPERIMENTER'S MANUAL (THE)

Various Authors
A truly excellent manual for the keen microwave enthusiast and for the budding 'microwaver'. With contributions from over 20 specialist authors. Chapters covering techniques, theory, projects, methods and mathematics. 446 pages. £14.50

#### COMPLETE DX'ER (THE) CD

Bob Locher
This book covers equipment and operating techniques for the DX operating techniques for the DX chaser, from beginner to advanced. Every significant aspect of DXing is covered, from learning how to really listen, how to snatch the rare ones out of the pile-ups and how to secure that elusive QSL card. 204 pages. £7.95

HINTS AND KINKS FOR THE RADIO AMATEUR Edited by Charles L. Hutchinson and David Newkirk A collection of practical ideas gleaned from the pages of QST magazine. Plenty of projects to build, hints and tips on interference, c. w. and operating and snippets of information from amateurs who've tried and tested the idea.

129 pages. £4.95

## HOW TO PASS THE RADIO AMATEURS' EXAMINATION (RSGB) Clive Smith G4FZH and George Benbow G3HB

Benbow G3HB
The background to multiple choice exams and how to study for them with sample RAE paper for practice plus maths revision and how to study for the exam. The majority of this book is given to sample examination papers so that candidates can familiarise themselves with the examination and assess their ability. 88 pages. £6.70.

#### INTRODUCTION TO AMATEUR COMMUNICATIONS SATELUTES (AN) BP290. A Pickard This book describes several currently

available systems, their connection to an appropriate computer and how they can be operated with suitable software. The results of decoding signals containing such information as telemetry data and weather pictures are demonstrated. 102 pages. £3.95

#### INTRODUCTION TO AMATEUR RADIO

(AN) BP257
L. D. Poole
This book gives the newcomer a comprehensive and easy to understand guide through amateur radio. Topics include operating procedures, jargon, propagation and setting up a station.

150 pages. £3.50

#### INTRODUCTION TO RADIO WAVE PROPAGATION (AN) BP293

J.G. Lee
How does the sun and sunspots affect
the propagation of the radio waves, the propagation or the radio waves, which are the basis of our hobby? They affect the ionosphere, but differing frequencies are treated differently. Find out how to use charts to predict frequencies that will be the most profitable. What effect will noise have on the signal? Find out with this

book. *116 pages.* **£3.9**5

#### INTRODUCTION TO VHF/UHF FOR RADIO AMATEURS (AN) 8P281

RADIO AMATEURS (AN) BP281
I.D. Poole
An excellent book to go with the new
Novice or full callsign. Nine chapters
and an appendix deal with all aspects
and frequencies from 50 to 1300MHz. Topics include propagation, descriptions of the bands, antennas, receivers, transmitters and a special chanter on scanners. 102pages. £3.50

PASSPORT TO AMATEUR RADIO Reprinted from PW 1981-1982
The famous series by GW3JGA, used by thousands of successful RAE candidates in their studies. Plus other useful articles for RAE students including pairs is no codes. including emission codes, explanations of diodes, s.s.b. and 87 pages. £1.50

#### PRACTICAL GUIDE TO PACKET OPERATION IN THE UK Mike Mansfield G6AWD

Introduces the concept of packet radio to the beginner. Problem areas are discussed and suggestions made for solutions to minimise them. Deals with the technical aspects of packet taking the reader through setting up and provides a comprehensive guide to essential reference material.

205 pages. £8.95

#### ORP CLASSICS

Edited by Bob Schetgen
Operating QRP is fun. The equipment is generally simple and easy to build, but often performs like more sophisticated commercial equipment.
Some QRP Field Day stations operate
a full 27 hours on a car battery - it's the perfect equipment for emergency communication when the power fails. Extracts from QST and the ARRL Handbook. 274 pages. £9.95

#### RADIO AMATEUR CALLBOOK INTERNATIONAL LISTINGS 1993 71st

The only publication listing licensed radio amateurs throughout the world. Also includes OXCC Countries list, standard time chart, beacon lists and Over 1400 pages. £19.50

#### RADIO AMATEUR CALLBOOK NÖRTH AMERICAN LISTINGS 1993 71st Edition

Edition
Listings of US amateurs (including Hawaii). Also contains standard time chart, census of amateur licences of the world, world-wide QSL bureau, etc. Over 1400 pages. £19.50

# RADIO AMATEUR'S QUESTIONS & ANSWER REFERENCE MANUAL (THE) 4th Edition. R. E. G. Petri GBCCJ

This book has been compiled especially for students of the City and Guilds of London Institute RAE. It is outing of condition institute TARE. It is structured with carefully selected multiple choice questions, to progress with any recognised course of instruction, although is is not intended as a text book 280 pages. £7.95

#### RAE MANUAL (THE) RSGR

G.L.Benbow G3HB
The latest edition of the standard aid to studying f or the Radio Amateurs' Examination. Updated to cover the latest revisions to the syllabus. Takes the candidate step-by-step through the course. 127 pages. £6.70

RAE REVISION NOTES George Benbow G3HB If you're studying for the Radio Amateur's Examination, this book could be useful. It's a summary of the salient points of the Radio Amateurs' Examination Manual, the standard textbook for the exam. It's A5 size and therefore can be carried with you wherever you go. Easy-to-read, it's divided into 13 chapters with topics like receivers, power supplies, measurements, operating procedures, licence conditions and a summary of the formulae all dealt with. 92 pages. £4.00

#### VHE/LIHE DX BOOK (THE )

Edited Ian White G3SEK
An all round source of inspiration for
the v.h.f./u.h.f. enthusiast. Written by acknowledged experts this book covers just about everything you need to know about the technicalities of v.h.f./u.h.f. operating. 270 pages. £18.00

W1FB's DESIGN NOTEBOOK
Doug DeMAW W1FB
This book is aimed at the nontechnical amateur who wants to build
simple projects and obtain a basic
understanding of amateur electronics.
Your workshop does not need to be
equipped like an engineering lab to be
successful as an experiment. Don't successful as an experimenter. Don't from enjoying the thrills of experimentation.

195 pages. £8.50

W1FB'S HELP FOR NEW HAMS
Doug DeMaw W1FB
This book covers everything from
getting acquainted with new
equipment to constructing antennas,
station layout, interference and
operating problems to on-the-air
conduct and procedures. conduct and procedures. 155 pages. £6.95

#### W1FB's QRP NOTEBOOK

Zond Edition
Doug De Maw WIFB
The new improved and updated 2nd edition of this book, covers the introduction to QRP, construction methods, receivers and transmitters for QRP. This workshop-notebook style publication, which is packed with new designs for the keen QRP operator, also covers techniques, accessories and has a small technical reference section. 175 pages. £7.95

#### YOUR GATEWAY TO PACKET RADIO

YOUR GATEWAY TO PACKET RADIO Stan Horzepa WAILOU What is packet radio good for and what uses does it have for the "average" amateur? What are protocols? where, why, when? Lots of the most asked questions are answered in this useful book. It included details of networking and space computing ations using packet. space communications using packet. 278 pages. £8.95

#### **THEORY**

#### ARRL ELECTRONICS DATA BOOK

#### Doug DeMaw W1FB

Doug bemaw WIFB
Back by popular demand, completely
revised and expanded, this is a handy
reference book for the r.f. designer,
technician, amateur and
experimenter. Topics include
components and materials, inductors
and transformers, activates, & filters and transformers, networks & filters, digital basics and antennas and transmission lines. 260 pages. £8.95

#### AUDIO (Elements of electronics book 6) BP111 F. A. Wilson This book studies sound and hearing,

and examines the operation of microphones, loudspeakers, amplifiers, oscillators, and both disk and magnetic recording. Intended to give the reader a good understanding of the subject without getting involved in the more complicated theory and mathematics. 308 pages. £3.95

#### **BEGINNERS GUIDE TO MODERN**

BEGINNERS GUIDE 10 MODERN ELECTRONIC COMPONENTS (A) BP285. R.A. Penfold This book covers a wide range of modern components. The basic functions of the components are described, but this is not a book on electronic theory and does not assume the reader has an in-depth knowledge of electronics. It is concerned with practical aspects such as colour codes, deciphering code numbers and the suitability. 166 pages. £3.95

#### **EVERYDAY ELECTRONICS DATA**

#### BOOK Mike Tooley BA

This book is an invaluable source of information of everyday relevance in the world of electronics. It contains not only sections which deal with the essential theory of electronic circuits, but it also deals with a wide range of practical electronic applications. 250 pages. £8.95

#### FILTER HANDBOOK A practical design guide Stefan Niewiadomski A practical book, describing the

A practical book, describing the design process as applied to filters of all types. Includes practical examples and BASIC programs. Topics include passive and active filters, worked examples of filter design, switched capacitor and switched resistor filters and includes a comprehensive catalogue of pre-calculated tables. 195 pages. £30.00

#### FROM ATOMS TO AMPERES BP254 F.A.Wilson

Explains in simple terms the absolute capiants in simple terms the absolute fundamentals behind electricity and electronics. Topics include the use of SI units, gravity, magnetism, light, the electron, conduction in solids and electrical generators. 244 pages. £3.50

#### NEWNES PRACTICAL RF HANDBOOK lan Hickman

lan Hickman
This book provides an easy-to-read introduction to modern r.f. circuit design. It's aimed at those learning to design r.f. circuitry and users of r.f. equipment such as signal generators and sweepers, spectrum and network analysers. 320 pages. £16.95

#### PRACTICAL ELECTRONICS

CALCULATIONS AND FORMULAE
BP53. F. A. Wilson
This has been written as a workshop
manual for the electronics enthusiast. There is a strong practical bias and higher mathematics have been avoided where possible. 249 pages. £3.95

#### REFLECTIONS Transmission Lines &

M.Walter Maxwell W2011

This will help dispel the half-truths and outright myths that many people believe are true about transmission lines, standing waves, antenna matching, reflected power and antenna tuners. 323 pages. £14.50

#### SOLIO STATE DESIGN FOR THE RADIO AMATEUR Les Hayward W7ZOI and Doug DeMaw W1FB

Back in print by popular demand! A revised and corrected edition of this revise and corrected edition of this useful reference book covering all aspects of solid-state design. Topics include transmitter design, power amplifiers and matching networks, receiver design, test equipment and portable gear. 256 pages. £10.95

#### TRANSMISSION LINE TRANSFORMERS Jerry Sevick W2FMI

This is the second edition of this book, which covers a most intriguing and confusing area of the hobby. It should enable anyone with a modicum of skill











to make a balun, etc. Topics include analysis, characterisation, transformer parameters, baluns, multimatch transformers and simple test equipment. 270 pages. £13.50

#### **RADIO**

AIR & METEO CODE MANUAL
12th Edition
Joerg Klingenfuss
Detailed descriptions of the World
Meteorological Organisation Global
Telecommunication System operating FAX and RTTY meteo stations, and its message format with decoding examples. Also detailed description of the Aeronautical Fixed Telecommunication Network amongst others. 358 pages. £18.00

#### HIGH POWER WIRELESS EQUIPMENT Articles from Practical Electricity

Edited by Henry Walter Young
A reprint of interesting practical
articles from the very early days of
radio, when materials and methods described are from another era.
Subjects covered ranges from aerials through detectors to things like Tesla and his wireless age. 39 pages. £7.70

#### MARINE SSB OPERATION

J. Michael Gale
How do you stay in touch when you sail off over the horizon and into the san of over the noticol and into the blue? What you need is a single sideband radio, a marine s.s.b. This book explains how the system works, how to choose and install your set and how to get the best out of it. There is also a chapter on amateur radio with the emphasis on the increasingly important maritime mobile nets. 96 pages. £9.95

#### MARINE VHF OPERATION

MARINE VHF OPERATION
Michael Gale
A v.h.f. radiotelephone is essential
equipment for any sea-going boat, but
what can you do with it? Who can you
call, and how do you make contact?
Which channel do you use, and why?
What is the procedure for calling
another boat, calling the family
through the telephone system, or
making a distress call? This book will
tell you. 47 pages. £6.95.

#### PASSPORT TO WORLD BAND RADIO

This book gives you the information to Inis book gives you the information to explore and enjoy the world of broadcast band listening. It includes features on different international radio stations, receiver reviews and advice as well as the hours and language of broadcast stations by frequency. The 'blue pages' provide a channel-to-channel guide to world band schedules. 416 pages. £14.50.

#### **RADIOTELETYPE CODE MANUAL 12th**

Edition
Joerg Klingenfuss
This book gives detailed descriptions of the characteristics of telegraph transmission on short waves, with all commercial modulation types including voice frequency telegraphy and comprehensive information on all RTTY systems and c.w. alphabets. 96 pages. £11.00

#### SCANNERS (Third Edition) Peter Rouse GU1DKD

reter Mouse GUTDKD
A guide for users of scanning
receivers, covering hardware,
antennas, accessories, frequency
allocations and operating procedures:
245 pages. O/P

#### SCANNERS 2

Peter Rouse GU1DKD
The companion to Scanners, this provides even more information on the use of the v.h.f. and u.h.f. communications hand and nives constructional details for accessories to improve the performance of scanning equipment. 261 pages. £10.95

SHORT WAVE COMMUNICATIONS
Peter Rouse GU10KD
Covers a very wide area and so
provides an ideal introduction to the hobby of radio communications. International frequency listings for aviation, marine, military, space launches, search and rescue, etc. Chapters on basic radio propagation, how to work your radio and what the controls do, antennas and band plans

#### SHORT WAVE RADID LISTENERS' HANDBOOK Arthur Miller

In easy-to-read, non-technical language, the author guides the reader through the mysteries of amateur, broadcast and CB transmissions. Topics cover equipment needed, identification of stations heard & the peculiarities of the various bands. 207 pages. £7.99

#### WORLDWIDE HF RADIO HANDBOOK Martyn R. Cooke This book lists high frequencies used

by aircraft and aeronautical ground stations. Divided into sections, Military, Civil, etc. The book should be easy to use. 124 pages. £6.95

#### WRTH EQUIPMENT BUYERS GUIDE

Willem Bos & Jonathan Marks
A complete and objective buyer's
guide to the curent short wave receiver market. For the novice and the experienced listener, this guide explains how to make sense of the specifications and select the right radio for your listening needs. 270 pages. £15.95

#### 1934 OFFICIAL SHORT WAVE RADIO

MANUAL Edited by Hugo Gernsback A fascinating reprint from a bygone age with a directory of all the 1934 s.w. receivers, servicing information, constructional projects, circuits and ideas on building vintage radio sets with modern parts. 260 pages. £11.60

#### **BEGINNERS**

#### BEGINNER'S GUIDE TO RADIO 9th

Gordon J. Kina

The book takes you in logical steps from the theory of electricity and magnetism to the sound you hear from the loudspeaker. Radio signals. transmitters, receivers, antennas, components, valves & semiconductors, CB & amateur radio are all dealt with . 266 pages. £14.95

#### ELECTRONICS SIMPLIFIED - CRYSTAL SET CONSTRUCTION BP92 F. A. Wilson Especially written for those who wish

to take part in basic radio building. All the sets in the book are old designs updated with modern components. It is designed for all ages upwards from the day when one can read intelligently and handle simple tools. 72 pages. £1.75

#### **INTERFERENCE**

INTERFERENCE HANDBOOK (USA)

William R. Nelson WA6FQG How to locate & cure r.f.i. for radio amateurs, CBers, TV & stereo owners. Types of interference covered are spark discharge. electrostatic, power line many 'cures' are suggested. 250 pages. £9.50

#### **DATA REFERENCE**

#### **NEWNES AUDIO & HI-FI ENGINEER'S** POCKET BOOK Vivian Capel

This is a concise collection of practical and relevant data for anyone working on sound systems. The topics covered include microphones, gramophones, CDs to name a few. 190 pages. Hardback £10.95

#### **NEWNES COMPUTER ENGINEER'S**

POCKET BOOK
This is an invaluable compendium of facts, figures, circuits and data and is indispensable to the designer, student, service engineer and all those interested in computer and microprocessor systems. 255 pages. Hardback £12.95

#### NEWNES ELECTRONICS POCKET

NEWNES ELECTRONICS POCKET BOOK 5th Edition Presenting all aspects of electronics in a readable and largely non-mathematical form for both the enthusiast and the professional engineer. 315 pages. Hardback £12.95

#### NEWNES RADIO AND ELECTRONICS ENGINEER'S POCKET BOOK

18th Edition Keith Brindley Useful data covering math, abbreviations, codes, symbols. frequency bands/allocations. UK broadcasting stations, semi-conductors, components, et 325 pages Hardback. £10.95

#### POWER SELECTOR GUIDE BP235

This guide has the information on all kinds of power devices in useful categories (other than the usual alpha numeric sort) such as voltage and power properties making selection of replacements easier. 160 pages. £4.95

#### **FAULT FINDING**

#### GETTING THE MOST FROM YOUR MULTIMETER BP239

R. A. Penfold
This book is primarily aimed at beginners. It covers both analogue and digital multi-meters and their respective limitations. All kinds of testing is explained too. No previou knowledge is required or assumed. 102 pages. £2.95

#### HOW TO USE OSCILLOSCOPES & OTHER TEST EQUIPMENT BP267 R.A. Penfold

Hints and ideas on how to use the test rints and loeas on now to use the test equipment you have, to check out, or fault find on electronic circuits. Many diagrams of typical waveforms and circuits, including descriptions of what waveform to expect with particular faults, or distortion in audio amplifiers. 104 pages. £3.50

#### MORE ADVANCED TEST EQUIPMENT CONSTRUCTION BP249 R.A. Penfold

R.A. Penfold
A follow on from Test Equipment
Construction (BP248) this book looks
at digital methods of measuring
resistance, voltage, current,
capacitance and frequency. Also
covered is testing semi-conductors,
along with test gear for general radio
related topics.
102 pages £3.50

#### MORE ADVANCED USES OF THE

MORE ADVANCED USES OF THE MULTIMETER BP265
R.A. Penfold
This book is primarily intended as a follow-up to BP239, *Getting the most from your Multi-meter*. By using the techniques described in this book you can test and analyse the performance of a range of components with just a multi-meter follus a your few. multi-meter (plus a very few inexpensive components in some

cases). The simple add-ons described extend the capabilities of a multimeter to make it even more useful. 96 pages. £2.95.

#### OSCILLOSCOPES HOW TO USE THEM, HOW THEY WORK

This book describes oscilloscopes ranging from basic to advanced models and the accessories to go with them. Oscilloscopes are essential tools for checking circuit operation and diagnosing faults, and an enormous range of models is available. 248 pages. £15.95

#### **TELEVISION**

#### ATV COMPENDIUM (THE)

Mike Wooding G61QM
This book is for those interested in amateur television, particularly the home construction aspect. There isn't a 70cm section as the author felt this was covered in other books. Other fields such as 3cm TV, are covered depth. A must for the practical ATV enthusiast. 104 pages. £3.00

#### GUIDE TO WORLD-WIDE TELEVISIDN TEST CARDS

Edition 3 Keith Hamer & Garry Smith Completely revised and expanded, this is a very handy and useful reference book for the DXTV enthusiast. Over 200 photographs of Test Cards, logos, etc., world wide. 60 pages. £4.95

#### CONSTRUCTION

#### SHORT WAVE SUPERHET RECEIVER CONSTRUCTION BP276 R.A. Penfold

A general purpose receiver to build, from antenna to audio, described in understandable English. 80 pages. £2.95

#### COIL DESIGN AND CONTRUCTION MANUAL BP160

MANUAL BP160
B.B. Babani
Covering audio to r.f. frequencies, this book has designs for almost everything. Sections cover such topics as mains and audio output transformers, chokes and r.f. coils. What is the required turns ratio? This book will show you how to find out. Text and tables 106 pages. £2.50

#### **HOW TO DESIGN AND MAKE YOUR** OWN PCBs BP121 R. A. Penfold The purpose of this book is to

The purpose of this book is to familiarise the reader with both simple and more sophisticated methods of producing p.c.b.s. The emphasis of the book is very much on the practical aspects of p.c.b. design and construction. 66 pages. £2.50

#### MORE ADVANCED POWER SUPPLY PROJECTS BP192

R. A. Penfold
The practical and theoretical aspects
of the circuits are covered in some
detail. Topics include switched mode power supplies, precision regulators, dual tracking regulators and computer controlled power supplies, etc. *92 pages*. £2.95

#### POWER SUPPLY PROJECTS RP76

R. A. Penfold This book gives a number of power supply designs including simple unstabilised types, fixed voltage regulated types and variable voltage stabilised designs. 89 pages. £2.50

RADIO/ TECH MODIFICATIONS NUMBER 3
This book is intended as a reference guide for the experienced radio technician. Produced for the US market it contains modification instructions for a wide variety of scanners, CB rigs and amateur equipment including Alinco, Icom "Kenwood, Yaesu and other makes. 160 pages. £9.95

TEST EQUIPMENT CONSTRUCTION BP248. R.A.Penfold Describes, in detail, how to construct some simple and inexpensive, but extremely useful, pieces of test equipment. Stripboard layouts are second of the support of the s provided for all designs, together with wiring diagrams where appropriate, plus notes on their construction and se. 104 pages. £2.95

#### 50 (FET) FIELD EFFECT TRANSISTOR PROJECTS BP39

F.G.Raver

50 circuits for the s.w.l., radio amateur. experimenter or audio enthusiast using f.e.t.s. Projects include r.f. amplifiers and converters, test equipment and receiver aids, tuners, receivers, mixers and tone controls 104 pages. £2.95

#### COMPUTING

#### INTRODUCTION TO COMPUTER COMMUNICATIONS (AN) BP177 R. A. Penfold

Details of various types of modern and their applications, plus how to interconnect computers, modems and the telephone system. Also networking systems and RTTY. 72 pages. £2.95

NEWNES AMATEUR RADIO COMPUTING HAND BOOK Joe Pritchard GTUQW Shows how radio amateurs and listeners can "listen" to signals by reading text on a computer screen. This book also covers the application of permitters to redict such as log-keeping, QSL cards, satellite predictions and antenna design as well as showing how to control a radio with a computer 363 pages. £15.95

#### UPGRADE YOUR IBM COMPATIBLE AND SAVE A BUNDLE Second Edition

Second Edition
Aubrey Pilgrim
Aimed at the owners of the IBM
compatible computer, this book
provides a very straightforward and
easy to read guide on upgrading. The
author has adopted a friendly and
informative style and the there are
many excellent illustrations. Typically
American in approach and style the American in approach and style, the book provides much information and an excellent read. 245 pages. £16.95

#### MAPS

NDRTH ATLANTIC ROUTE CHART

This is a five-colour chart designed for the use of ATC in monitoring transatlantic flights. Supplied folded. 740 x 520mm. £6.50

### RADIO AMATEUR'S MAP OF NDRTH AMERICA (USA) Shows radio amateur prefix boundaries, continental boundaries

and zone boundaries. 760 x 636mm. £3.50

#### RADIO AMATEUR'S PREFIX MAP DE THE WDRLD (USA)

Showing prefixes and countries, plus listings by order of country and of

prefix. 1014 x 711mm. £3.50
















# Sulfe Stelle 12 SUBS Milling Stelle 12 SUBS CLUB

Be sure of your copy of *Practical Wireless* every month and qualify for the Subscribers' Club as well. Special offers and discounts are normally available to all members, including those abroad.



We've got a QRP theme to PW this month, and it seemed natural to select a good book to encourage more readers to try low power operating. So, what better book could there be to recommend than W1FB's QRP Notebook? With that in mind, I asked Kathy Moore from our Book Service, to see if she could come up with a special deal - and she has!

Doug DeMaw W1FB's book (Second edition) is excellent value for money. It has all new projects and has chapters including: Introduction to QRP, Construction methods, Receivers, Transmitters and techniques, accessories, and technical 'bits and pieces'.

Doug W1FB has provided the reader with many incentives, and a p.c.b. layouts are included so you can make your own boards. Personally, this notebook is a firm favourite of mine.

#### Rob Mannion G3XFD.

Subscribers' Club Members can get their copy for the special offer price of £5.95 (normal price £7.95) plus £1 p&p (UK) or £1.75 p&p (overseas).

Don't miss your chance to rediscover the thrill of amateur radio through QRP!





#### ORDER FORM FOR ALL MAIL ORDER PURCHASES IN PRACTICAL WIRELESS

#### CREDIT CARD ORDERS TAKEN ON (0202) 659930 FAX ORDERS TAKEN ON (0202) 659950

Or please fill in the details ticking the relevent boxes, a photo copy will be acceptable to save you cutting your beloved copy!

To: PW Publishing Ltd., FREEPOST, Arrowsmith Court, Station Approach, Broadstone, Dorset BH18 8PW.

AYMENT DETAILS	
GRAND TOTAL	£
Postal charges. £1 for one, £2 for two or m	nore £
ja	
D Please send me the following book Postal charges. £1 for one, £2 for two	o or more.
☐ Please send me <i>PW</i> Binder(s) @ Postal charges. £1 for one, £2 for two BOOKS	
BINDERS	
My Subscriber Number is	
@ £5.95 (UK) inc p&p	£
I Please send meW1FBs QRP N	otebook £
□ £36.00 (UK) □ £39.00 (Europe) □ £41.00  \$ cheques only please.	
SPECIAL JOINT SUBSCRIPTION WITH SHO	
Please start my subscription with theissue.	☐ £23.00 (Europe) ☐ £25.00 (Rest of World)
PRACTICAL WIRELESS 1 YEAR	

ame,
ddress
Postcode
elephone No
enclose cheque/PO (Payable to PW Publishing Ltd) £
r harge to my Access/Visa Card the amount of £
\$
ard No.
alid fromtơtơ

# Classified Ads

To advertise on this page see booking form below.

Service Sheets and Servicing

#### TECHNICAL INFORMATION SERVICES (PW)

76, CHURCH STREET, LARKHALL, LANARKSHIRE ML9 THE
Phone: (0698) 884585, Mon-Fri, 9am-5pm. OR Phone: (0698) 883334 any other time. IMMEDIATE despatch on all ACCESS & VISA orders
PHONE OR WRITE NOW FOR FREE QUOTE AND FREE CATALOGUE with every S.A.E.

SERVICE MANUALS AND SERVICE SHEETS

Remember, not only do we have EVERY Service Sheet ever made, but we also have ONE OF THE WORLD'S LARGEST SELECTION OF SERVICE MANUALS

Note:- Over 200 separate titles of technical books are always in stock, over half are exclusive to TIS!

CTV SERVICING by KING - £14.95, VCR SERVICING by BEECHINGS - £25.00, Ku-BAND SATELLITE TV - £25.00

#### SERVICE MANUALS

We can supply Service Manuals for almost any type of equipment,
Televisions, Video Recorders, Amateur Radio, Test Equipment,
Vintage Valve, any type of Audio Equipment,
Military Surplus etc. etc.
All makes and models supplied from the 1930's to the present,
Originals or photostats supplied as available.
FREE repair and Data Guide with all orders or SAE for your copy.



#### Service Sheets

TECHNICAL MANUALS, AR88, CR100, R210, HRO, £5 each. Cirkits only. 150 pence, plus S.A.E., lists thousands. Bentley, 27 De Vere Gardens, Ilford Essex IG1 3EB. Phone: 081 554 6631

#### Holidays

FLORIDA Gulf Coast. Two luxury villas. Private beach, pools, water frontage, golf course. Sleeps six, £350 p.w. G1GTO, Tel: 0502 732382.

#### Miscellaneous

DIY Inexpensive radio projects. Easy to make, SAE, RYLANDS, 39 Parkside Avenue, Southampton SO1 9AF

P.C.B. ARTWORK (C.A.D.) DESIGN SERVICE and circuit design. Experienced industry professional designer. Neat solutions fast. Write G. N. Slee, P.O. Box 58, Barnsley, S71 3YZ, or phone 0226-297615.

#### DISCLAIMER

Some of the products offered for sale in advertisements in this magazine may have been obtained from abroad or from unauthorised sources. Practical Wireless advises readers contemplating mail order to enquire whether the products are suitable for use in the UK and have full after-sales back-up available

The publishers of *Practical Wireless* wish to point out that it is the responsibility of readers to ascertain the legality or otherwise of items offered for sale by advertisers in this magazine.

#### For Sale

VALVES GALORE Most valves available from stock. Otherwise obtained quickly. Please send SAE stating requirements or telephone. VALVE & ELECTRONIC **SUPPLIES** Chevet Books, 157 Dickson Road, Blackpool FY1 2EU. Tel: (0253) 751858 or (0253) 302979.

JAPANESE SEMICONDUCTORS and Transmitting Tubes for broadcasting, communication and industrial use. Quotation sent on request. TSUTOM YOSHIHARA, OSAKA, JAPAN Fax: 81-6-338-3381.

THE VINTAGE WIRELESS BOOK LISTING Published regularly containing 100s of out of print, old and collectable wireless and TV books and magazines etc. Send five first class stamps for next issue or £3.50 for next four issues. Chevet Books, Dept PW, 157 Dickson Road, Blackpool FY1 2EU.

VALVE SOUND! Six valve amplifier, 3 gains, base, treble, unboxed with separate boxed transformer ex. professional projector, heavy! £19.00 + carriage. Mr. W. H. Jarvis, No. 6 Peggy's Mill Road, Edinburgh EH4 6JY. Tel: 031 336 4502

#### from non-current issues of the magazine. Computer

Whilst prices of goods shown in

advertisements are correct at the time of going to press, readers are advised to check both prices and availability of goods with the advertiser before ordering

ULTIMATE MORSE TUTOR for PC's and ATARI £30,00. Interface cable supplied. Free demo, PLEASE state computer type and disk size.

Software & Hardware

16 Aytoun Grove. BOSCAD Itd Baldridgeburn Dunfermline, FIFE KY12 9TA. Tel: 0383 729584, evenings.

SHACKLOG V3 The PC logging system. Real time QSO logging, DXCC needs alert, QSL labels, rig control, database analysis, reports etc. Simultaneous packet operation. Optional on-line IOTA database (G3KMA). Plus lots more! £27.50 inc comprehensive manual. SASE for full details to G3PMR, 30 West Street, Great Gransden, Sandy, SG19 3AU, Tel; (0767) 677913.

#### **COULD YOU PASS THE RAE?**

Test yourself with this multi-choice programme Suitable for P.C.'s with CGA/EGA/VGA

Novice Test £9.95

Normal Test £14.95

ZEST SOFTWARE ENGINEERS 217-219 Hamsel Road, Southend-on-Sea, Essex, SS2 4LB

Tel: (0702) 465761

#### PC TECHNICAL SHAREWARE

Would you like to see the best range of low cost technical and scientific public domain and shareware for IBM PC in the UK?

public domain and shareware for IBM PC. in the UK."

HUGE RANGE includes: PACKET, FAX, RX/TX control, PCB.
design. Circuit and ANTENNA analysis, QSO logging, CAD
ELECTRONIC AND MECH engineering, SCIENTIFIC, MATHS
AND STATS, MEDICAL, PROGRAMMING, SOURCE CODE,
DATA, EDUCATION, WINDOWS, BUSINESS and lots more.

Write phone or fax today for your free 124 page printed catalogue.

The Public Domain Software Library
Winscombe House, Bearon Road
Crowborough, Susset TV6 1L L
Tel 0892 663298, Fax 0892 667473



PC SHAREWARE only £2.50 per disk

Many titles including superb Morse Tutor (send/receive), Wave Propogation Predictor, full featured Log Book etc. For immediate despatch of details phone

ARC SOFTWARE ITD (0489) 782110 24 hours

ORDER	FORM FOR	CLASSIFIED	<b>ADS</b> PLEASE WRITE IN BLOCK CAPITALS
UNDER		CLAJJII ILD	THE PLEASE WRITE IN BLUCK CAPITALS

The prepaid rate for classified advertisements is 42 pence per word (minimum 12 words), box number 70p extra. Semi-display setting £13.90 per single column centimetre (minimum 2.5cm). Please add 17.5% VAT to the total. All cheques, postal orders, etc., to be made payable to the PW Publishing. Treasury notes should always be sent by registered post. Advertisements, together with remittance should be sent to the Classified

Advertisement Dept., Practical Wireless, Arrowsmith Court, Station Approach, Broadstor	ne, Dorset Brita arvv. 181: (0202) 659920, Fax: (0202) 659950
Please insert this advertisement in the issue of Prac	ctical Wireless (if you do not specify an issue we
will insert it in the next available issue of PW) for insertion/s. I enclose	Cheque/P.O. for £(42p per word,
12 minimum, please add 17.5% VAT to total).	
Name:	
Address:	
Telephone No.:	
Box Number @ 70p: Tick if appropriate	
Category heading:	

#### Educational

COURSE FOR CITY AND GUILDS Radio Amateurs Examination. Pass this important examination and obtain your licence, with an RRC Home Study Course. For details of this and other courses (GCSE, career and professional examinations, etc) write or phone - THE RAPID RESULTS COLLEGE, DEPT JX110, Tuition House, London SW19 4DS. Tel: 081-947 7272 (9am-5pm) or use our 24hr Recordacall service 081-946 1102 quoting JX111.

HEATHKIT EDUCATIONAL PRODUCTS/UK DISTRIBUTOR Spares and Service Centre. Cedar Electronics. 12 Isbourne Way, Broadway Road, Winchcombe, Cheltenham. Glos. GL54 5NS. Tel: (0242) 602402.

#### Receivers

TRANSCEIVER P.R.C. 316 HF AM CW 4 Watts. Output with speaker/mic and manual £135.00 Megger, crank handle type 500v £45.00. AVO minor multimeter £25.00 HF Wattmeter CT211 25 watt 70 $\Omega$  and 1 watt 50 $\Omega$  £12.00 Last few. All prices include P+P. Send SAE for list C.P. Surplus 56a Worcester Street, Wolverhampton WV2 4LL.

B.F.O. KITS Resolves single side-band on almost any radio, £16.49. H. CORRIGAN, 7 York Street, Ayr KA8 8AR.

#### Wanted

WANTED FOR CASH Valve communication receivers and domestic valve radios (working or not). Items of Government surplus wireless equipment and obsolete test equipment. Pre-1965 wireless and audio components and accessories. Pre-1975 wireless and TV books and magazines. Also, most valves wanted for cash. Must be unused and boxed. CBS, 157 Dickson Road, Blackpool, FY1 2EU. Tel: (0253) 751858 or (0253) 302979.

#### SURPLUS STOCK

New unused enclosures, 19" sub-racking and top quality instrument cases. plus many components.

Send S.A.E. for list box number 29

#### Motoring

PRACTICAL MOTORIST The DIV magazine motorists. See the July edition on sale June 17. Features include EXHAUSTS – Replacements and Emissions plus THE DIESEL ALTERNATIVE – New Models and Technology. Look out for advance details of our great new competition

#### IS YOUR CLUB **PLANNING OR HOLDING** AN EVENT OR RALLY?



659920

to find out the **SPECIAL ADVERTISING RATES** available for

**RADIO CLUBS** 

#### **ADVERTISERS**

To advertise in the AUGUST issue please send copy by 21st JUNE

# CLASSIFIED ADS

This page is seen by thousands, be sure they see you. Ailsa on 0202 659920

#### **IMPROVE YOUR YAESU** FT101MK1, - E Double balanced mixer for quieter receiver £24.00

10, 18, & 24 MHz kit £23.00 CW filters for FT101E/B/ZD, 707, 107, 902, 102 - State which

P.A. & Driver valves. Also repairs. Enquiries s.a.e. please P&P £1.50 per order New & S.H. p. exch. - kom Yaesu & AOR on de

G3LLL HOLDINGS, AMATEUR ELECTRONICS

## SUSSEX AMATEUR RA

Sunday 11th July - 10.30 to 4.00

#### Brighton Racecourse

Trade Stands \* Bring and Buy Stall Picnic Area \* Refreshments \* Car Park

Free Shuttle

To Brighton Sea Front

Special Rates for OAPs and Disabled

Details (0273) 5401100



AVAILABLE IN EUROPE

**EASTERN** COMMUNICATIONS CAVENDISH HOUSE HAPPISBURGH NORFOLK

0692-650077

The ABC allows professional buyers and sellers of advertising space in national and regional newspapers and consumer magazines to buy and sell better. It does so by providing an independent.

authoritative circulation audit that is the single most obvious indicator of a magazine's self esteem and a publisher's confidence in his title.

An ABC certificate is your guarantee of integring So, if your next schedule includes titles that aren't audited - ask why. For details of ABC's activities relating to the consumer press and the benefits of ABC membership

contact Anthony Peacham Consumer Press Manager, on

AUDIT BUREAU OF CIRCULATIONS Audit Bureau of Circulations Ltd., Black Prince Yard, 207-209 High Street, Berkhamsted, Herts., HP41AD. Tel: 0442 870800 Fax: 0442 877408

#### **YOUR LOCAL DEALERS**

SOUTH WALES

#### ELECTRO MART

Receivers, Scanners, Howes, ERA, CB. Marine radio etc. part exchange welcome.

Full Service & Repair Facilities 96 High St, Clydach, Swansea Tel: 0792 842135

SOUTHAMPTON

#### South Midlands Communications

Official Yaesu Importer

S.M. House, School Close, Chandlers Ford Industrial Estate, Eastleigh, Hants SO5 3BY. Tel: 0703 255111

PORTSMOUTH

#### Nevada Communications

Visit our showrooms for Icom, Kenwood, amateur radio products and a large range of scanning receivers. New and part exchange welcome

> 189 London Road. North End, Portsmouth, Hants, PO2 9AE Tel: 0705 662145

**DERBYSHIRE** RILEY'S T.V. SERVICES LTD.

SUPPLIERS OF: SCANNERS - C.B. 27-934 MHz AERIALS – TEST METERS – TOOLS – TELEPHONES KITS AND CABLES

125 LANGWITH ROAD HILLSTOWN **CHESTERFIELD S44 6LX** PHONE 0246 826578

CLOSED WEDNESDAY

HERNE BAY

#### COM **ICOM (UK) LIMITED**

The Official Icom Importer Unit 8, Sea Street Herne Bay, Kent CT6 8LD Tel: 0227 741741 Fax: 0227 360 155 Open Mon-Fri 9am-5.30 pm (Lunch 1-2) SCOTLAND

#### **JAYCEE ELECTRONICS LTD**

20 Woodside Way, Glenrothes, Fife KY7 5DF Tel: 0592 756962 (Day or Night) Fax No. (0592) 610451 Onen: Tues-Fri 9-5: Sat 9-4

KENWOOD, YAESU & ICOM APPROVED BEALERS A good stock of new and secondhand equipment always in stock

IRELAND



All your requirements under one roof

RECEIVERS - TRANSCEIVERS - ACCESSORIES Open Monday-Saturday 9am-5.30pm

Midleton Enterprise Park, Midleton, County Cork 021/632725 + 613241

DEVON

#### Reg. Ward & Co. Ltd.

The South-West's largest amateur radio stockist. Approved dealer for Kenwood. Yaesu and Icom

> 1 Western Parade, West Street, Axminster, Devon, EX13 5NY Tel: 0297 34918

(Closed 1.00-2.00 and all day Monday)

#### BUCKINGHAMSHIRE

#### Photo-Acoustics Ltd.

Approved Kenwood, Yaesu and Icom dealer (part exchange always welcome)

58 High Street, Newport Pagnell, Buckinghamshire MK16 8AQ Tel: 0908 610625

(Mon-Frf 9.30-5.30, Sat 9.30-4.30)

TYNE + WEAR

#### SUPERTECH **Communications Specialists**

YUPITERU SONY.



PAMA

Official Nevada and Kernow stockists

Full range of CBs. Scanners + Accessories

Mail Order -Branches throughout the North East

32 RUSSELL WAY GATESHEAD METRO CENTRE NE11 9YZ TEL: (091) 4932316

Open: Monday-Friday 10am - 8pm Thursday 10am - 9pm Saturday 9am - 7pm

**Contact Lynn** on the **Advertising** Hotline (0202) 659920 YORKSHIRE

YAESU

COM Kenwood

#### Alan Hooker

**Radio Communications** 

42. Netherhall Road, Doncaster Tel: 0302 325690

Open Mon-Sat 10-5 pm Closed Thursdays

CORNWALL

#### 24hr. 7 days a week SKYWAVE

**RADIO AMATEUR AND MARINE COMMUNICATIONS SERVICES** 

ICOM, YAESU, NAVICO, JAYBEAM, etc.

Slades Road, St. Austell. Cornwall Pl 25 4HG Tel: 0726 70220 Voice Bank: 0426 961909 KENT

#### KANGA PRODUCTS

777

#### For QRP kits

A variety of kits for RECEIVERS, TRANSMITTERS & TEST GEAR.

Send an AS SAE for a free copy of our catalogue

Seaview House, Crete Road East, Folkestone, CT18 7EG 0900 - 1900 Only Tel/Fax 0303 891106

WEST SUSSEX MAIL ORDER RETAIL

#### BREDHURST ELECTRONICS LTD.

High St., Handcross, West Sussex Tel: (0444) 400786 Fax: (0444) 400604

Situated at the Southern end of M23 Easy access to M25 and South London.

Open Mon-Fri 9am-5pm Sat 9.30am-4.30pm.

#### ADVERTISERS INDEX

AERIAL TECHNIQUES58
A. H. SUPPLIES56
AMATEUR RADIO COMMS43
AOR (UK)50
BIRKETT24
CIRKIT50
COLOMOR58
DATONG37
DEWSBURY ELECTRONICS37
EASTERN COMMUNICATIONS67
GROSVENOR SOFTWARE58
HAYDON COMMUNICATIONS29
HEATHERLITE MICROPHONES56
<b>HOLDINGS AMATEUR ELECTRONICS67</b>

HOWES, C.M	58
ICOM (UK)	COVER III, 8
J & P ELECTRONICS	50
KANGA PRODUCTS	50
KENWOOD	3
KEY SOLAR SYSTEMS	56
LANGREX SUPPLIES	43
LEE ELECTRONICS	2
LOWE ELECTRONICS	6 & 7
MAPLIN	COVER IV
MARTIN LYNCH	14,15
NEVADA	18,19
PHOTO ACOUSTICS	27
QUARTSLAB	42

RAS NOTTINGHAM	58
REG WARD	24
REMOTE IMAGING GROUP	56
R.F. ENGINEERING	56
RSGB	56
SISKIN ELECTRONICS	43
SMĆ	COVER II
SOUTH ESSEX COMMS	42
SPECIALIST ANTENNA SYS	TEMS29
SRP TRADING	
SUREDATA	
TENNAMAST	58
WALFORD ELECTRONICS	24
WATERS & STANTON	4,5

# DEVASTATING DX

1C-781 We are definitely falking flagships here, the IC-781 is technical excellence without compromise, a master-model HF all-band transcelver that all Amateurs aspire to Features (short list) include: 5' CRT central information display spectrum scope, twin passband tuning, dual-watch auto-antenna tuning, 105dB dynamic range, DDS, 99 memory channels and 150W of sutput power!

1C-735 The size and weight of ICOM's IC-735 HF transceiver make it ideal for both base-station and mobile operations. The IC-735 has a 105dB dynamic range, passband tuning, noise blanker 12 memory channels, CW full/semirbreak-in plus attenuator and preamp. Optional features include an electronic keyer and auto-antenna tuner. See why the IC-735 is as popular today as it ever was.



10-72 A 50MHz/HF transceiver that allows you to discover the fun that can be had worldwide on the increasingly popular 80MHz band. Eeatures include: 1.8-50MHz, simple all-mode operation, compact size, AF speech compressor, passband tuning, DD8, 105dB dynamic range and band stacking registers, 30kHz-33MHz and 46.2-611MHz Rx is possible but not guaranteed.



1C-765 DX enthusiasts will love this HF allbander. By using the DFM (Direct Feed Mixer) the Rx circuit ensures (05aB dynamic range and a high +23dBm intercept point allowing weak signals to be received even during competition. Other features include, auto-antenna tuning with tuning data memory. Built-in CW narrow filter (500Hz to -6dB, CW pitch control and IF shift,



1C-737 This is ICOM's latest HF transceiver, a compact design using state-of-the-cit technology to introduce for the first time; memo pad DBSR, auto-antenna selector and quick split functions. These new functions will excite HF beginners who want to take the next step up and users keen on portable or mobile operations. The IC-737 is an ideal transceiver or taking on the DX world.



ICOM manufacture a full range of Amateur base stations, transceivers and receivers capable of operating on all popular requirements and beyond. No matter what your requirement ICOM have the radio for you.

ICOM

For more information and location of your local from dealer contact: Icom (UK) Ltd. Dept PW Sea Street Herne Bay Kent CT6 &LD Telephone: 0227 741741 (24hr). Fax: 0227 741742

#### **HIGH QUALITY PROFESSIONAL 100W POWER AMPLIFIER KIT - SAVE £30**

★ Ideal for Instrument Amplification ★ Stage Foldback ★ Small Venue P.A. ★ Studio Monitor Amplifier



his superb amplifier kit brings together five of the best and most popular 'Audio Building Blocks', to produce an amplifier of unrivalled sound quality at the price. The Power Output Stage is an excellent 150W MOSFET design which is currently Maplin's Best Selling Audio Kit. It is complemented by the excellent performance of the SSM2016 Differential Preamplifier which has also featured in Maplin's 'Top 20' kits. The superb audio stages are supported by a High Quality Power Supply Unit, sophisticated Monitoring Circuitry and a Thermal Protection System. Housed in a rugged 19in. rack mounting case, this outstanding amplifier is designed for longevity, purity of sound reproduction and ease of integration with other professional equipment.

The kit contains everything you need to build this superb amplifier and is supplied complete with comprehensive constructional

information.

For a friendly welcome and the best of service, visit your local Maplin store: BIRMINGHAM; Sutton New Road, Erdington. BRIGHTON; 65 London Road. BRISTOL; 302 Gloucester Road, CARDIFF; 29-31 City Road. CHATHAM; 2 Luton Road. COVENTRY; 12 Bishop Street. EDINBURGH; 126 Dalry Road. GLASGOW; 264-266 Great Western Road. ILFORD; 302-304 Green Lane. LEEDS; Carpet World Building, Burton Street. LONDON; 146-148 Burnt Oak Broadway, Edgware. 107-113 Stanstead Road, Forest Hill. 120-122 King Street, Hammersmith. MANCHESTER; 8 Oxford Road. NEWCASTLE-UPON-TYNE; Unit 4, Allison Court, The Metro Centre, Gateshead. NOTTINGHAM; 86-88 Lower Parliament Street. PORTSMOUTH; 98-100 Kingston Road. READING; 129-131 Oxford Road. SHEFFIELD; 413 Langsett Road, Hillsborough. SOUTHAMPTON; 46-48 Bevols Valley Road. SOUTHEND-ON-SEA; 282-284 London Road. Westcliff, Plus a NEW STORE opening soon in MIDDLESBROUGH. Phone 0702 552911 for further details. Subject to availability. Price subject to change. Price inclusive of VAT. H indicates a carriage charge of £5.50.

#### Features:

- ★ Standard 19in. 2U Rack Mounting Case
- ★ 100W RMS Power Output
- \* Balanced Line Input
- ★ Loudspeaker Protection
- ★ Switch-on Mute
- **★ Thermal Protection**

Typical Specification:

Rated Load Impedance: 4 to  $8\Omega$ 

Maximum Power Output:

105W RMS  $4\Omega$ 

 $8\Omega$ **90W RMS** 

THD @ 75W (1kHz): 0.02%

10Hz to 40kHz, -1dB Frequency Response:

